TASKNORM: Rethinking Batch Normalization for Meta-Learning

John Bronskill *1 Jonathan Gordon *1 James Requeima 12 Sebastian Nowozin 3 Richard E. Turner 14

Abstract

Modern meta-learning approaches for image classification rely on increasingly deep networks to achieve state-of-the-art performance, making batch normalization an essential component of meta-learning pipelines. However, the hierarchical nature of the meta-learning setting presents several challenges that can render conventional batch normalization ineffective, giving rise to the need to rethink normalization in this setting. We evaluate a range of approaches to batch normalization for meta-learning scenarios, and develop a novel approach that we call TASKNORM. Experiments on fourteen datasets demonstrate that the choice of batch normalization has a dramatic effect on both classification accuracy and training time for both gradient based- and gradientfree meta-learning approaches. Importantly, TAS-KNORM is found to consistently improve performance. Finally, we provide a set of best practices for normalization that will allow fair comparison of meta-learning algorithms.

1. Introduction

Meta-learning, or learning to learn (Thrun & Pratt, 2012; Schmidhuber, 1987), is an appealing approach for designing learning systems. It enables one to construct models and training procedures that explicitly target desirable charateristics such as sample-efficiency and out-of-distribution generalization. In particular, meta-learning systems have been demonstrated to excel at complex learning tasks such as few-shot (Snell et al., 2017; Finn et al., 2017) and continual learning (Nagabandi et al., 2019; Requeima et al., 2019a; Jerfel et al., 2019).

Recent approaches to meta-learning rely on increasingly deep neural network based architectures to achieve state-of-the-art performance in a range of benchmark tasks (Finn et al., 2017; Mishra et al., 2018; Triantafillou et al., 2020;

Requeima et al., 2019a). When constructing very deep networks, a standard component is the use of normalization layers (NL). In particular, in the image-classification domain, batch normalization (BN; Ioffe, 2017) is crucial to the successful training of very deep convolutional networks.

However, as we discuss in Section 3, standard assumptions of the meta-learning scenario violate assumptions of BN and vice-versa, complicating the deployment of BN for meta-learning models. Many papers proposing novel metalearning approaches employ different forms of BN for the proposed models, and some forms make implicit assumptions that, while improving benchmark performance, may result in potentially undesirable behaviours. Moreover, as we demonstrate in Section 5, performance of the models can vary significantly based on the form of BN employed, confounding comparisons across methods. Further, naive adoption of BN for meta-learning fails to consider standard assumptions of the data-distribution. In contrast, we propose a novel variant of BN - TASKNORM - that explicitly accounts for these assumptions. We demonstrate that by doing so, TASKNORM further accelerates training of meta-learning models while achieving improved test-time performance. Our main contributions are as follows:

- We identify and highlight several issues with BN schemes used in the recent meta-learning literature.
- We propose TASKNORM, a novel variant of BN which is tailored for the meta-learning setting.
- In experiments with fourteen datasets, we demonstrate that TASKNORM consistently outperforms competing methods, while making less restrictive assumptions than its strongest competitor.

2. Background and Related Work

In this section we lay the necessary groundwork for our investigation of batch normalization in the meta-learning scenario. Our focus in this work is on image classification scenarios. We denote images $\boldsymbol{x} \in \mathbb{R}^{C \times W \times H}$ where W is the image width, H the image height, C the number of image channels. Each image is associated with a label $y \in \{1,\ldots,M\}$ where M is the number of image classes. Finally, a dataset is denoted $D = \{(\boldsymbol{x}_n,y_n)\}_{n=1}^N$.

^{*}Equal contribution ¹University of Cambridge ²Invenia Labs ³Google Research Berlin ⁴Microsoft Research. Correspondence to: John Bronskill <jfb54@cam.ac.uk>.

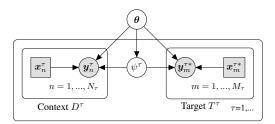


Figure 1. Directed graphical model for multi-task meta-learning.

2.1. Meta-Learning

We consider the meta-learning classification scenario. Rather than a single, large dataset D, we assume access to a dataset $\mathcal{D} = \{\tau_t\}_{t=1}^K$ comprising a large number of training tasks τ_t , drawn iid from a distribution $p(\tau)$. The data for a task τ consists of a context set $D^{\tau} = \{(\boldsymbol{x}_n^{\tau}, y_n^{\tau})\}_{n=1}^{N_{\tau}}$ with N_{τ} elements with the inputs \boldsymbol{x}_n^{τ} and labels y_n^{τ} observed, and a target set $T^{\tau} = \{(\boldsymbol{x}_m^{\tau*}, y_m^{\tau*})\}_{m=1}^{M_{\tau}}$ with M_{τ} elements for which we wish to make predictions. Here the inputs $\boldsymbol{x}^{\tau*}$ are observed and the labels $y^{\tau*}$ are only observed during metatraining (i.e., training of the meta-learning algorithm). The examples from a single task are assumed iid, but examples across tasks are not. Note that the target set examples are drawn from the same set of labels as the examples in the context set.

At meta-test time, the meta-learner is required to make predictions for target set inputs of unseen tasks. Often, the assumption is that test tasks will include classes that have not been seen during meta-training, and $D^{\tau *}$ will contain only a few observations. The goal of the meta-learner is to process $D^{\tau *}$, and produce a model that can make predictions for any test inputs $\boldsymbol{x}^{\tau *} \in T^{\tau *}$ associated with the task.

Meta-Learning as Hierarchical Probabilistic Modelling

A general and useful view of meta-learning is through the perspective of hierarchical probabilistic modelling (Heskes, 2000; Bakker & Heskes, 2003; Grant et al., 2018; Gordon et al., 2019). A standard graphical representation of this modelling approach is presented in Figure 1. Global parameters θ encode information shared across all tasks, while local parameters ψ^{τ} encode information specific to task τ . This model introduces a *hierarchy* of latent parameters, corresponding to the hierarchical nature of the data distribution.

A general approach to meta-learning is to design inference procedures for the task-specific parameters $\psi^{\tau} = f_{\phi}(D^{\tau})$ conditioned on the context set (Grant et al., 2018; Gordon et al., 2019), where f is parameterized by additional parameters ϕ . Thus, a meta-learning algorithm defines a predictive distribution parameterized by θ and ϕ as $p\left(y_m^{\tau*}|x_m^{\tau*},f_{\phi}\left(D^{\tau}\right),\theta\right)$. This perspective relates to the *inner* and *outer* loops of meta-learning algorithms (Grant et al., 2018; Rajeswaran et al., 2019): the inner loop uses f_{ϕ}

to provide local updates to ψ , while the outer loop provides predictions for target points. Below, we use this view to summarize a range of meta-learning approaches.

Episodic Training The majority of modern meta-learning methods employ *episodic* training (Vinyals et al., 2016). During meta-training, a task τ is drawn from $p(\tau)$ and randomly split into a context set D^{τ} and target set T^{τ} . The meta-learning algorithm's inner-loop is then applied to the context set to produce ψ^{τ} . With θ and ψ^{τ} , the algorithm can produce predictions for the target set inputs $\boldsymbol{x}_m^{\tau*}$.

Given a differentiable loss function, and assuming that f_{ϕ} is also differentiable, the meta-learning algorithm can then be trained with stochastic gradient descent algorithms. Using log-likelihood as an example loss function, we may express a meta-learning objective for θ and ϕ as

$$\mathcal{L}(\boldsymbol{\theta}, \boldsymbol{\phi}) = \mathbb{E}_{p(\tau)} \left[\sum_{m=1}^{M_{\tau}} \log p\left(y_m^{\tau*} | \boldsymbol{x}_m^{\tau*}, f_{\boldsymbol{\phi}}\left(D^{\tau}\right), \boldsymbol{\theta}\right) \right]. \quad (1)$$

Common Meta-Learning Algorithms There has been an explosion of meta-learning algorithms proposed in recent years. For an in-depth review see Wang et al. (2019). Here, we briefly introduce several methods, focusing on those that are relevant to our experiments. Arguably the most widely used is the gradient-based approach, the canonical example for modern systems being MAML (Finn et al., 2017). MAML sets θ to be the initialization of the neural network parameters. The local parameters ψ^{τ} are the network parameters after applying one or more gradient updates based on D^{τ} . Thus, f in the case of MAML is a gradient-based procedure, which may or may not have additional parameters (e.g., learning rate).

Another widely used class of meta-learners are amortized-inference based approaches e.g, VERSA (Gordon et al., 2019) and CNAPs (Requeima et al., 2019a). In these methods, θ parameterizes a shared feature extractor, and ψ a set of parameters used to adapt the network to the local task, which include a linear classifier and possibly additional parameters of the network. For these models, f is implemented via hyper-networks (Ha et al., 2016) with parameters ϕ . An important special case of this approach is PROTOTYPICAL NETWORKS (Snell et al., 2017), which replace ψ with nearest neighborhood classification in the embedding space of a learned feature extractor g_{θ} .

2.2. Normalization Layers in Deep Learning

Normalization layers (NL) for deep neural networks were introduced by Ioffe & Szegedy (2015) to accelerate the training of neural networks by allowing the use of higher learning rates and decreasing the sensitivity to network initialization. Since their introduction, they have proven to be crucial

components in the successful training of ever-deeper neural architectures. Our emphasis is the few-shot image classification setting, and as such we focus on NLs for 2D convolutional networks. The input to a NL is $A = (a_1, \ldots, a_B)$, a batch of B image-shaped activations or pre-activations, to which the NL is applied as

$$a'_n = \gamma \left(\frac{a_n - \mu}{\sqrt{\sigma^2 + \epsilon}} \right) + \beta,$$
 (2)

where μ and σ are the *normalization moments*, γ and β are learned parameters, ϵ is a small scalar to prevent division by 0, and operations between vectors are element-wise. NLs differ primarily by how the normalization moments are computed. The first such layer – batch normalization (BN) – was introduced by Ioffe & Szegedy (2015). A BN layer distinguishes between training and test modes. At training time, BN computes the moments as

$$\mu_{BN_c} = \frac{1}{BHW} \sum_{b=1}^{B} \sum_{w=1}^{W} \sum_{b=1}^{H} a_{bwhc},$$
 (3)

$$\sigma_{BN_c}^2 = \frac{1}{BHW} \sum_{b=1}^{B} \sum_{w=1}^{W} \sum_{b=1}^{H} (a_{bwhc} - \mu_{BN_c})^2.$$
 (4)

Here, μ_{BN} , σ_{BN}^2 , γ , $\beta \in \mathbb{R}^C$. As μ_{BN} and σ_{BN}^2 depend on the batch of observations, BN can be susceptible to failures if the batches at test time differ significantly from training batches, e.g., for streaming predictions. To counteract this, at training time, a running mean and variance, μ_r , $\sigma_r \in \mathbb{R}^C$, are also computed for each BN layer over all training tasks and stored. At test time, test activations a are normalized using Equation (2) with the statistics μ_r and σ_r in place of the batch statistics. Importantly, BN relies on the implicit assumption that D comprises iid samples from some underlying distribution.

More recently, additional NLs have been introduced. Many of these methods differ from standard BN in that they normalize each instance independently of the remaining instances in the batch, making them more resilient to batch distribution shifts at test time. These include instance normalization (Ulyanov et al., 2016), layer normalization (Ba et al., 2016), and group normalization (Wu & He, 2018). These are discussed further in Section 3.3.

2.3. Desiderata Meta-Learning Normalization Layers

As modern approaches to meta-learning systems routinely employ deep networks, NLs become essential for efficient training and optimal classification performance. For BN in the standard supervised settings, iid assumptions about the data distribution imply that estimating moments from the training set will provide appropriate normalization statistics for test data. However, this does not hold in the meta-learning scenario, for which data points are only assumed

to be iid within a specific task. Therefore, the choice of what moments to use when applying a NL to the context and target set data points, during both meta-training and meta-test time, is key.

As a result, recent meta-learning approaches employ several normalization procedures that differ according to these design choices. A range of choices are summarized in Figure 2. As we discuss in Section 3 and demonstrate with experimental results, some of these have implicit, undesirable assumptions which have significant impact on both predictive performance and training efficiency. We argue that an appropriate NL for the meta-learning scenario requires consideration of the data-generating assumptions associated with the setting. In particular, we propose the following desiderata for a NL when used for meta-learning:

- 1. Improves speed and stability of training without harming test performance (accuracy or log-likelihood);
- 2. Works well across a range of context set sizes;
- 3. Is non-transductive, thus supporting inference at metatest time in a variety of circumstances.

A non-transductive meta-learning system makes predictions for a single test set label conditioned only on a single input and the context set, while a transductive meta-learning system conditions on additional samples from the test set:

$$p(y_i^{\tau*}|\boldsymbol{x}_i^{\tau*}, D^{\tau}) \quad ; \quad p(y_i^{\tau*}|\boldsymbol{x}_{i=1:m}^{\tau*}, D^{\tau}). \tag{5}$$
non-transductive

We argue that there are two key issues with transductive meta-learners. The first is that transductive learning is sensitive to the distribution over the target set used during meta-training, and as such is less generally applicable than non-transductive learning. For example, transductive learners may fail to make good predictions if target sets contain a different class balance than what was observed during meta-training, or if are required to make predictions for one example at a time. Another example is when making predictions while respecting some privacy constraints. In Appendix C, we provide empirical demonstrations of these failure cases.

The second issue is that transductive learners have more information available than non-transductive learners at prediction time, which may lead to unfair comparisons. It is worth noting that some meta-learning algorithms are specifically designed to leverage transductive inference (e.g., Ren et al., 2018; Liu et al., 2019), though we do not discuss them in this work. In Section 5 we demonstrate that there are significant performance differences for a model when trained transductively versus non-transductively.

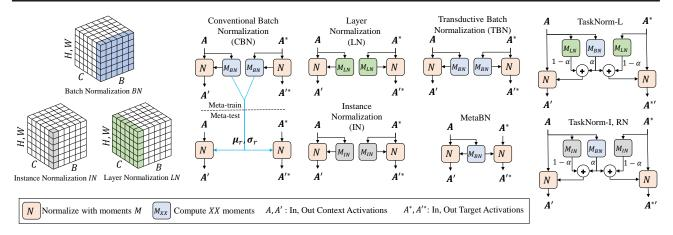


Figure 2. A range of options for batch normalization for meta-learning. The cubes on the left depict the dimensions over which different moments are calculated for normalization of 2D convolutional layers. The computational diagrams on the right show how context and target activations are processed for various normalization methods. For all methods except conventional BN (CBN), the processing is identical at meta-train and meta-test time. Cube diagrams are derived from Wu & He (2018).

3. Normalization Layers for Meta-learning

In this section, we discuss several normalization schemes that can and have been applied in the recent meta-learning literature, highlighting the modelling assumptions and effects of different design choices. Throughout, we assume that the meta-learning algorithm is constructed such that the context-set inputs are passed through every neural-network module that the target set inputs are passed through at prediction time. This implies that moments are readily available from both the context and target set observations for any normalization layer, and is the case for many widely-used meta-learning models (e.g., Finn et al., 2017; Snell et al., 2017; Gordon et al., 2019).

To illustrate our arguments, we provide experiments with MAML running simple, but widely used few-shot learning tasks from the Omniglot (Lake et al., 2011) and miniImagenet (Ravi & Larochelle, 2017) datasets. The results of these experiments are provided in Table 1, and full experimental details in Appendix B.

3.1. Conventional Usage of Batch Normalization (CBN)

We refer to *conventional* batch normalization (CBN) as that defined by Ioffe & Szegedy (2015) and as outlined in Section 2.2. In the context of meta-learning, this involves normalizing tasks with computed moments at meta-train time, and using the accumulated running moments to normalize the tasks at meta-test time (see CBN in Figure 2).

We highlight two important issues with the use of CBN for meta-learning. The first is that, from the graphical model perspective, this is equivalent to lumping μ and σ with the global parameters θ , i.e., they are learned from the meta-training set and shared across all tasks at meta-test

time. We might expect CBN to perform poorly in meta-learning applications since the running moments are *global* across all tasks while the task data is only iid *locally* within a task, i.e., CBN does not satisfy desiderata 1. This is corrobarated by our results (Table 1), where we demonstrate that using CBN with MAML results in very poor predictive performance - no better than chance. The second issue is that, as demonstrated by Wu & He (2018), using small batch sizes leads to inaccurate moments, resulting in significant increases in model error. Importantly, the small batch setting may occur often in meta-learning, for example in the 1-shot scenario. Thus, CBN does not satisfy desiderata 2.

Despite these issues, CBN is sometimes used, e.g., by Snell et al. (2017), though testing was performed only on Omniglot and miniImagenet where the distribution of tasks is homogeneous (Triantafillou et al., 2020). In Section 5, we show that Batch renormalization (BRN; Ioffe, 2017) also exhibits poor predictive performance in meta-learning scenarios (see Appendix A.1 for further details).

3.2. Transductive Batch Normalization (TBN)

Another approach is to do away with the running moments used for normalization at meta-test time, and replace these with context / target set statistics. Here, context / target set statistics are used for normalization, both at meta-train *and* meta-test time. This is the approach taken by the authors of MAML (Finn et al., 2017), and, as demonstrated in our experiments, seems to be crucial to achieve the reported performance. From the graphical model perspective, this implies associating the normalization statistics with neither θ nor ψ , but rather with a special set of parameters that is

¹See for example (Finn, 2017) for a reference implementation.

local for each set (i.e., normalization statistics for T^{τ} are independent of D^{τ}). We refer to this approach as *transductive* batch normalization (TBN; see Figure 2).

Unsurprisingly, Nichol et al. (2018) found that using TBN provides a significant performance boost in all cases they tested, which is corroborated by our results in Table 1. In other words, TBN achieves desiderata 2, and, as we demonstrate in Section 5, desiderata 1 as well. However, it is transductive. Due to the ubiquity of MAML, many competetive meta-learning methods (e.g. Gordon et al., 2019) have adopted TBN. However, in the case of TBN, transductivity is rarely stated as an explicit assumption, and may often confound the comparison among methods (Nichol et al., 2018). Importantly, we argue that to ensure comparisons in experimental papers are rigorous, meta-learning methods that are transductive must be labeled as such.

3.3. Instance-Based Normalization Schemes

An additional class of non-transductive NLs are *instance-based* NLs. Here, both at meta-train and meta-test time, moments are computed separately for each instance, and do not depend on other observations. From a modelling perspective, this corresponds to treating μ and σ as local at the *observation* level. As instance-based NLs do not depend on the context set size, they perform equally well across context-set sizes (desiderata 2). However, as we demonstrate in Section 5, the improvements in predictive performance are modest compared to more suitable NLs and they are worse than CBN in terms of training efficiency (thus not meeting desiderata 1). Below, we discuss two examples, with a third discussed in Appendix A.2.

Layer Normalization (LN; Ba et al., 2016) LN (see Figure 2) has been shown to improve performance compared to CBN in recurrent neural networks, but does not offer the same gains for convolutional neural networks (Ba et al., 2016). The LN moments are computed as:

$$\mu_{LN_b} = \frac{1}{HWC} \sum_{w=1}^{W} \sum_{b=1}^{H} \sum_{c=1}^{C} a_{bwhc}, \tag{6}$$

$$\sigma_{LN_b}^2 = \frac{1}{HWC} \sum_{w=1}^{W} \sum_{h=1}^{H} \sum_{c=1}^{C} (a_{bwhc} - \mu_{LN_b})^2$$
 (7)

where μ_{LN} , $\sigma_{LN}^2 \in \mathbb{R}^B$. While non-transductive, Table 1 demonstrates that LN falls far short of TBN in terms of accuracy. Further, in Section 5 we demonstrate that LN lacks in training efficiency when compared to other NLs.

Instance Normalization (IN; Ulyanov et al., 2016) IN (see Figure 2) has been used in a wide variety of image

generation applications. The IN moments are computed as:

$$\mu_{IN_{bc}} = \frac{1}{HW} \sum_{w=1}^{W} \sum_{h=1}^{H} a_{bwhc},$$
(8)

$$\sigma_{IN_{bc}}^{2} = \frac{1}{HW} \sum_{w=1}^{W} \sum_{h=1}^{H} (a_{bwhc} - \mu_{IN_{bc}})^{2}$$
 (9)

where $\mu_{IN}, \sigma_{IN}^2 \in \mathbb{R}^{B \times C}$. Table 1 demonstrates that IN has superior predictive performance to that of LN, but falls considerably short of TBN. In Section 5 we show that IN lacks in training efficiency when compared to other NLs.

4. Task Normalization

In the previous section, we demonstrated that it is not immediately obvious how NLs should be designed for metalearning applications. We now develop TASKNORM, the first NL that is specifically tailored towards this scenario. TASKNORM is motivated by the view of meta-learning as hierarchical probabilistic modelling, discussed in Section 2.1. Given this hierarchical view of the model parameters, the question that arises is, how should we treat the normalization statistics μ and σ ? Figure 1 implies that the data associated with a task τ are iid only when conditioning on both θ and ψ^{τ} . Thus, the normalization statistics μ and σ should be local at the task level, i.e., absorbed into ψ^{τ} . Further, the view that ψ^{τ} should be inferred conditioned on D^{τ} implies that the normalization statistics for the target set should be computed directly from the context set. Finally, our desire for a non-transductive scheme implies that any contribution from points in the target should not affect the normalization for other points in the target set, i.e., when computing μ and σ for a particular observation $x^{\tau*} \in T^{\tau}$, the NL should only have access to D^{τ} and $x^{\tau*}$.

4.1. Meta-Batch Normalization (METABN)

This perspective leads to our definition of METABN, which is a simple adaptation of CBN for the meta-learning setting. In METABN, the context set alone is used to compute the normalization statistics for *both* the context and target sets, both at meta-train and meta-test time (see Figure 2). To our knowledge, METABN has not been described in any publication, but concurrent to this work, it is used in the implementation of Meta-Dataset (Triantafillou et al., 2019).

METABN meets almost all of our desiderata, it (i) is non-transductive since the normalization of a test input does not depend on other test inputs in the target set, and (ii) as we demonstrate in Section 5, it improves training speed while maintaining accuracy levels of meta-learning models. However, as we demonstrate in Section 5, METABN performs less well for small context sets. This is because estimating moments can be high-variance when there is little data, and

is similar to the difficulty of using BN with small-batch training (Wu & He, 2018). To address this issue, we introduce the following extension to METABN, which yields our proposed normalization scheme – TASKNORM.

4.2. TASKNORM

The key intuition behind TASKNORM is to normalize a task with the context set moments in combination with a set of non-transductive, secondary moments computed from the input being normalized. A blending factor α between the two sets of moments is learned during meta-training. The motivation for TASKNORM is as follows: when the D^{τ} is small (e.g. 1-shot or few-shot learning) the context set alone will lead to noisy and inaccurate estimates of the "true" task statistics. In such cases, a secondary set of moments may improve the estimate of the moments, leading to better training efficiency and predictive performance in the low data regime. Further, this provides information regarding $\boldsymbol{x}^{\tau*}$ at prediction time while maintaining non-transductivity. The pooled moments for TASKNORM are computed as:

$$\mu_{TN} = \alpha \mu_{BN} + (1 - \alpha) \mu_{+},$$

$$\sigma_{TN}^{2} = \alpha \left(\sigma_{BN}^{2} + (\mu_{BN} - \mu_{TN})^{2} \right)$$

$$+ (1 - \alpha) \left(\sigma_{+}^{2} + (\mu_{+} - \mu_{TN})^{2} \right),$$
(11)

where $\mu_{TN}, \sigma_{TN} \in \mathbb{R}^{B \times C}$, μ_+ , σ_+^2 are additional moments from a non-transductive NL such as LN or IN computed using activations from the example being normalized (see Figure 2), and μ_{BN} and σ_{BN} are computed from D^{τ} . Equation (11) is the standard pooled variance when combining the variance of two Gaussian estimators. Importantly, we parameterize $\alpha = \text{SIGMOID}(\text{SCALE}|D^{\tau}| + \text{OFFSET}),$ where the SIGMOID function ensures that $0 \le \alpha \le 1$, and the scalars SCALE and OFFSET are learned during metatraining. This enables us to learn how much each set should contribute to the estimate of task statistics as a function of the context-set size $|D^{\tau}|$. Figure 3 depicts the value of α as a function of context set size $|D^{\tau}|$ for a representative set of trained TASKNORM layers. In general, when the context size is suitably large $(N_{\tau} > 25)$, α is close to unity, i.e., normalization is carried out entirely with the context set in those layers. When the context size is smaller, there is a mix of the two sets of moments. Allowing each TASKNORM layer to separately adapt to the size of the context set (as opposed to learning a fixed α per layer) is crucial in the meta-learning setting, where we expect the size of D^{τ} to vary, and are often particularly interested in the "few-shot" regime. In Appendix D, we provide an ablation study demonstrating the importance of our proposed parameterization of α .

The computational cost of TASKNORM is marginally greater than CBN's. As a result, per-iteration time increases only slightly. However, as we demonstrate in Section 5, TASKNORM converges faster than CBN. Finally, we note that

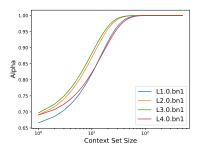


Figure 3. Plot of α versus context set size for a subset of normalization layers for the TASKNORM-I model associated with Table 2.

Reptile (Nichol et al., 2018) uses a non-transductive form of task normalization that involves normalizing examples from the target set one example at a time with the moments of the context set augmented with the single example. We refer to this approach as reptile normalization or RN. It is easy to show that RN is a special case of TASKNORM augmented with IN when $\alpha = |D^\tau|/(1+|D^\tau|)$. In Section 5, we show that reptile normalization falls short of TASKNORM, supporting the intuition that learning the value of α is preferable to fixing a value.

5. Experiments

In this section, we evaluate TASKNORM along with a range of competitive normalization approaches.² The goal of the experiments is to evaluate the following hypotheses: (i) Meta-learning algorithms are sensitive to the choice of NL; (ii) TBN will, in general, outperform non-transductive NLs; and (iii) NLs that consider the meta-learning data assumptions (TASKNORM, METABN, RN) will outperform ones that do not (CBN, BRN, IN, LN, etc.).

5.1. Small Scale Few-Shot Classification Experiments

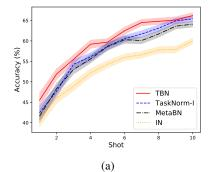
We evaluate TASKNORM and a set of NLs using the first order MAML algorithm on the Omniglot and miniImageNet datasets under various way (the number of classes used in each task) and shot (the number of context set examples used per class) configurations. This setting is smaller scale, and considers only fixed-sized context and target sets. We use the codebase provided by the MAML authors (Finn, 2017) with only minor modifications to enable addition normalization techniques. For each configuration, we use the default set of hyper-parameters provided in the code. Further details can be found in Appendix B.

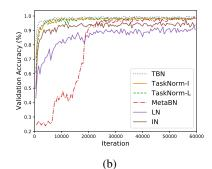
Accuracy Table 1 shows accuracy results for various normalization methods on the Omniglot and miniImageNet datasets using the first order MAML algorithm. We com-

²Source code will be made available upon publication.

Table 1. Accuracy results for different few-shot settings on Omniglot and miniImageNet using the MAML algorithm. All figures are percentages and the \pm sign indicates the 95% confidence interval. Bold indicates the highest scores. The numbers after the configuration name indicate the way and shots, respectively. The vertical lines in the TBN column are to emphasize that this method is transductive.

Configuration	TBN	CBN	BRN	LN	IN	RN	MetaBN	TaskNorm-L	TaskNorm-I
Omniglot-5-1	98.4±0.7	20.1±0.0	20.0±0.0	83.0±1.3	87.4±1.2	92.6±0.9	91.8±0.9	94.0±0.8	94.4±0.8
Omniglot-5-5	99.2±0.2	20.0±0.0	20.0 ± 0.0	91.0 ± 0.8	93.9 ± 0.5	98.2 ± 0.2	98.1 ± 0.3	98.0 ± 0.3	98.6 ± 0.2
Omniglot-20-1	90.9±0.5	5.0±0.0	5.0 ± 0.0	78.1 ± 0.7	80.4 ± 0.7	89.0 ± 0.6	89.6 ± 0.5	89.6 ± 0.5	$90.0 {\pm} 0.5$
Omniglot-20-5	96.6±0.2	5.0±0.0	5.0 ± 0.0	92.3 ± 0.2	92.9 ± 0.2	96.8 ± 0.2	96.4 ± 0.2	96.4 ± 0.2	96.3 ± 0.2
miniImageNet-5-1	45.5±1.8	20.1±0.0	20.4 ± 0.4	41.2 ± 1.6	40.7 ± 1.7	40.7 ± 1.7	41.6 ± 1.6	42.0 ± 1.7	42.4 ± 1.7
miniImageNet-5-5	59.7±0.9	20.2±0.2	20.7 ± 0.5	52.8 ± 0.9	54.3 ± 0.9	57.6 ± 0.9	58.6 ± 0.9	$58.1 {\pm} 0.9$	58.7 ± 0.9
Average Rank	1.0	8.0	8.2	6.3	5.7	3.2	2.5	2.2	2.0





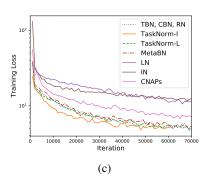


Figure 4. (a) Accuracy vs shot for MAML on 5-way miniImagenet classification. (b) Plot of validation accuracy versus training iteration using MAML for Omniglot 5-way, 5-shot corresponding to the results in Table 1. (c) Training Loss versus iteration corresponding to the results using the CNAPS algorithm in Table 2. Note that TBN, CBN, and RN all share the same meta-training step.

pute the average rank for each method by ranking the classification accuracy from 1 to the number of methods for each configuration and averaging over the settings. If the confidence bounds for any two methods overlap, they are considered tied and are assigned the same rank.

Transductive batch normalization (TBN) is clearly the best method in terms of classification accuracy. The best nontransductive approach is TASKNORM that uses IN augmentation (TASKNORM-I). The two methods using instance-based normalization (LN, IN) do significantly less well than methods designed with meta-learning desiderata in mind (i.e. TASKNORM, MetaBN, and RN). The methods using running averages at meta-test time (CBN, BRN) fare the worst. Figure 4a compares the performance of MAML on unseen tasks from miniImageNet when trained with TBN, IN, METABN, and TASKNORM, as a function of the number of shots per class in D^{τ} , and demonstrates that these trends are consistent across the low-shot range.

Training Speed Figure 4b plots validation accuracy versus training iteration for the first order MAML algorithm training on Omniglot 5-way-5-shot. TBN is the most efficient in terms of training convergence. The best non-transductive method is again TASKNORM-I, which is only

marginally worse than TBN and just slightly better than TASKNORM-L. Importantly, TASKNORM-I is superior to either of MetaBN and IN alone in terms of training efficiency.

The experimental results support our hypotheses. Performance varies significantly across NLs. TBN outperformed all methods in terms of classification accuracy and training efficiency, and TASKNORM is the best non-transductive approach. Finally, The meta-learning specific methods outperformed the more general ones.

5.2. Large Scale Few-Shot Classification Experiments

Next, we evaluate NLs on a demanding few-shot classification challenge called Meta-Dataset, composed of thirteen (eight train, five test) image classification datasets (Triantafillou et al., 2020). Experiments are carried out with CNAPs, which achieves state-of-the-art performance on Meta-Dataset (Requeima et al., 2019a). The challenge constructs few-shot learning tasks by drawing from the following distribution. First, one of the datasets is sampled uniformly; second, the "way" and "shot" are sampled randomly according to a fixed procedure; third, the classes and context / target instances are sampled. As a result, the context size D^{τ} will vary in the range between 5 and 500 for

Table 2. Few-shot classification results on META-DATASET using the CNAPs algorithm. Meta-training performed on datasets above the dashed line. All figures are percentages and the \pm sign indicates the 95% confidence interval over tasks. Bold text indicates the scores within the confidence interval of the highest score. Datasets below the dashed line are entirely held out. Vertical lines in TBN column emphasize that this method is transductive. Numbers in the CNAPs column are from (Requeima et al., 2019a).

Dataset	TBN	CNAPs	CBN	BRN	LN	IN	RN	MetaBN	TaskNorm-L	TaskNorm-I
ILSVRC	50.2±1.0	51.3±1.0	24.8±0.7	19.2±0.7	45.5±1.1	46.7±1.0	49.7±1.1	51.3±1.1	51.2±1.1	50.4±1.1
Omniglot	91.4 ± 0.5	88.0±0.7	47.9 ± 1.4	60.0 ± 1.6	87.4 ± 0.8	79.7 ± 1.0	91.0 ± 0.6	90.9 ± 0.6	90.6 ± 0.6	91.3 ± 0.6
Aircraft	81.6 ± 0.6	76.8 ± 0.8	29.5 ± 0.9	56.3 ± 0.8	76.5 ± 0.8	74.7 ± 0.7	82.4 ± 0.6	83.9 ± 0.6	81.9 ± 0.6	83.8 ± 0.6
Birds	74.5 ± 0.8	71.4±0.9	42.1 ± 1.0	32.6 ± 0.8	67.3 ± 0.9	64.9 ± 1.0	72.4 ± 0.8	73.2 ± 0.9	72.4 ± 0.8	74.4 ± 0.9
Textures	59.7 ± 0.7	62.5±0.7	37.5 ± 0.7	50.5 ± 0.6	60.1 ± 0.6	59.7 ± 0.7	58.6 ± 0.7	58.9 ± 0.8	57.2 ± 0.7	61.1 ± 0.7
Quick Draw	70.8 ± 0.8	71.9 ± 0.8	44.5 ± 1.0	56.7 ± 1.0	71.6 ± 0.8	68.2 ± 0.9	74.3 ± 0.8	74.1 ± 0.7	74.3 ± 0.8	74.7 ± 0.7
Fungi	46.0 ± 1.0	46.0 ± 1.1	21.1 ± 0.8	26.1 ± 0.9	39.6 ± 1.0	37.8 ± 1.0	49.0 ± 1.0	47.9 ± 1.0	47.1 ± 1.1	50.6 ± 1.1
VGG Flower	86.6 ± 0.5	89.2±0.5	79.0 ± 0.7	75.7 ± 0.7	84.4 ± 0.6	82.6 ± 0.6	86.9 ± 0.6	85.9 ± 0.6	87.3 ± 0.5	87.8 ± 0.5
Traffic Signs	$\bar{66.6}\pm \bar{0.9}$	$\overline{60.1\pm0.9}$	$\bar{38.3}\pm \bar{0.9}$	38.8 ± 1.2	57.3±0.8	$-6\overline{2}.\overline{5}\pm0.8$	66.6 ± 0.8	58.9±0.9	$-6\overline{2}.\overline{0}\pm\overline{0}.\overline{8}$	64.8±0.8
MSCOCO	41.3 ± 1.0	42.0 ± 1.0	14.2 ± 0.7	19.1 ± 0.8	32.9 ± 1.0	$40.8 {\pm} 1.0$	42.1 ± 1.0	41.6 ± 1.1	41.6 ± 1.0	42.2 ± 1.0
MNIST	92.1 ± 0.4	88.6±0.5	65.9 ± 0.8	82.5 ± 0.6	86.8 ± 0.5	89.8 ± 0.5	91.3 ± 0.4	92.1 ± 0.4	90.5 ± 0.4	91.3 ± 0.4
CIFAR10	$70.1 {\pm} 0.8$	60.0 ± 0.8	26.1 ± 0.7	29.1 ± 0.6	55.8 ± 0.8	65.9 ± 0.8	69.7 ± 0.7	$69.6 {\pm} 0.8$	70.3 ± 0.8	70.0 ± 0.8
CIFAR100	55.6 ± 1.0	48.1±1.0	16.7 ± 0.8	16.7 ± 0.7	37.9 ± 1.0	52.9 ± 1.0	55.0 ± 1.0	54.2 ± 1.1	$59.5 {\pm} 1.0$	54.6 ± 1.0
Average Rank	2.2	4.2	9.6	9.2	6.7	6.1	2.0	2.1	2.6	1.3

each task. In the meta-test phase, the identity of the original dataset is not revealed and tasks must be treated independently (i.e. no information can be transferred between them). The meta-training set comprises a disjoint and dissimilar set of classes from those used for meta-test. Details provided in Appendix B and Triantafillou et al. (2020).

Accuracy Table 2 shows classification accuracy results for CNAPs using several different NLs on Meta-Dataset. Here, the NLs specifically designed for meta-learning scenarios outperform TBN in terms of classification accuracy based on their average rank over all the datasets. This may be as $|D^{\tau}|$ (i) is quite large in Meta-Dataset, and (ii) may be imbalanced wrt classes, making prediction harder with transductive NLs. TASKNORM-I comes out as the clear winner ranking first in 10 of the 13 datasets. This supports the hypothesis that augmenting the BN moments with a second, instance based set of moments and learning the blending factor α as a function of context set size is superior to fixing α to a constant value (as is the case with RN). The instance based NLs fall short of the meta-learning specific ones, but outperform the running average based methods (CBN, BRN), which perform poorly. The CNAPs column in Table 2 is taken from (Requeima et al., 2019a), where CNAPs reported state-of-the-art results on Meta-Dataset. The original CNAPs algorithm used the running moments learned during pre-training of its feature extractor for normalization. Using meta-learning specific NLs (in particular TASKNORM) achieves significantly improved accuracy.

Training Speed Figure 4c plots training loss versus training iteration for the models in Table 2. The fastest training convergence is achieved by TASKNORM-I. The instance based methods (IN, LN) are the slowest to converge. Note

that TASKNORM converges within 60k iterations while the original CNAPS takes 110k iterations and IN takes 200k.

Our results demonstrate that TASKNORM is the best approach for normalizing tasks on the large scale Meta-Dataset benchmark in terms of classification accuracy and training efficiency. Here too, we see high sensitivity of performance across NLs. Interestingly, in this setting TASKNORM-I outperformed TBN in classification accuracy, as did both RN and METABN. This refutes the hypothesis that TBN will always outperform other methods due to its transductive property, and implies that designing NL methods specifically for meta-learning has significant value. Finally, the meta-learning specific methods outperformed more general NLs, supporting our third hypothesis. We suspect the reason that TASKNORM outperforms other methods is due to its ability to adaptively leverage information from both D^{τ} and $x^{\tau*}$ when computing moments, based on the size of D^{τ} .

6. Conclusions

We have identified and specified several issues and challenges with NLs for the meta-learning setting. We have introduced a novel variant of batch normalization – that we call TASKNORM – which is geared towards the meta-learning setting. Our experiments demonstrate that TASKNORM achieves performance gains in terms of both classification accuracy and training speed, sometimes exceeding transductive batch normalization. We recommend that future work in the few-shot / meta-learning community adopt TASKNORM, and if not, declare the form of normalization used and implications thereof, especially where transductive methods are applied.

References

- Abadi, M., Agarwal, A., Barham, P., Brevdo, E., Chen, Z., Citro, C., Corrado, G. S., Davis, A., Dean, J., Devin, M., Ghemawat, S., Goodfellow, I., Harp, A., Irving, G., Isard, M., Jia, Y., Jozefowicz, R., Kaiser, L., Kudlur, M., Levenberg, J., Mané, D., Monga, R., Moore, S., Murray, D., Olah, C., Schuster, M., Shlens, J., Steiner, B., Sutskever, I., Talwar, K., Tucker, P., Vanhoucke, V., Vasudevan, V., Viégas, F., Vinyals, O., Warden, P., Wattenberg, M., Wicke, M., Yu, Y., and Zheng, X. TensorFlow: Large-scale machine learning on heterogeneous systems, 2015. URL https://www.tensorflow.org/. Software available from tensorflow.org.
- Ba, J. L., Kiros, J. R., and Hinton, G. E. Layer normalization. *arXiv preprint arXiv:1607.06450*, 2016.
- Bakker, B. and Heskes, T. Task clustering and gating for Bayesian multitask learning. *Journal of Machine Learning Research*, 4:83–99, May 2003.
- Finn, C., Abbeel, P., and Levine, S. Model-agnostic meta-learning for fast adaptation of deep networks. In Precup, D. and Teh, Y. W. (eds.), *Proceedings of the 34th International Conference on Machine Learning*, volume 70 of *Proceedings of Machine Learning Research*, pp. 1126–1135, International Convention Centre, Sydney, Australia, 06–11 Aug 2017. PMLR. URL http://proceedings.mlr.press/v70/finn17a.html.
- Finn, C. B. Code for "Model-agnostic meta-learning for fast adaptation of deep networks". https://github.com/cbfinn/maml, 2017.
- Gordon, J., Bronskill, J., Bauer, M., Nowozin, S., and Turner, R. Meta-learning probabilistic inference for prediction. In *International Conference on Learning Representations*, 2019. URL https://openreview.net/forum?id=HkxStoC5F7.
- Grant, E., Finn, C., Levine, S., Darrell, T., and Griffiths, T. Recasting gradient-based meta-learning as hierarchical bayes. In *International Conference on Learning Representations*, 2018. URL https://openreview.net/forum?id=BJ_UL-k0b.
- Ha, D., Dai, A., and Le, Q. V. Hypernetworks. In *International Conference on Learning Representations*, 2016. URL https://openreview.net/forum?id=rkpACe1lx.
- Heskes, T. Empirical bayes for learning to learn. In Proceedings of the Seventeenth International Conference on Machine Learning, ICML '00, pp. 367–374, San Francisco, CA, USA, 2000. Morgan Kaufmann Publishers Inc.

- ISBN 1-55860-707-2. URL http://dl.acm.org/citation.cfm?id=645529.658133.
- Ioffe, S. Batch renormalization: Towards reducing minibatch dependence in batch-normalized models. In Guyon, I., Luxburg, U. V., Bengio, S., Wallach, H., Fergus, R., Vishwanathan, S., and Garnett, R. (eds.), Advances in Neural Information Processing Systems 30, pp. 1945–1953. Curran Associates, Inc., 2017.
- Ioffe, S. and Szegedy, C. Batch normalization: Accelerating deep network training by reducing internal covariate shift. In Bach, F. and Blei, D. (eds.), Proceedings of the 32nd International Conference on Machine Learning, volume 37 of Proceedings of Machine Learning Research, pp. 448–456, Lille, France, 07–09 Jul 2015. PMLR. URL http://proceedings.mlr.press/v37/ioffel5.html.
- Jerfel, G., Grant, E., Griffiths, T., and Heller, K. A. Reconciling meta-learning and continual learning with online mixtures of tasks. In Wallach, H., Larochelle, H., Beygelzimer, A., dÁlché-Buc, F., Fox, E., and Garnett, R. (eds.), Advances in Neural Information Processing Systems 32, pp. 9119–9130. Curran Associates, Inc., 2019.
- Krizhevsky, A. and Hinton, G. Learning multiple layers of features from tiny images. Technical report, Citeseer, 2009.
- Lake, B., Salakhutdinov, R., Gross, J., and Tenenbaum, J. One shot learning of simple visual concepts. In *Proceedings of the annual meeting of the cognitive science society*, volume 33, 2011.
- LeCun, Y., Cortes, C., and Burges, C. MNIST handwritten digit database. *AT&T Labs [Online]. Available: http://yann. lecun. com/exdb/mnist*, 2:18, 2010.
- Liu, Y., Lee, J., Park, M., Kim, S., Yang, E., Hwang, S., and Yang, Y. Learning to propagate labels: transductive propagation network for few-shot learning. In *International Conference on Learning Representations*, 2019. URL https://openreview.net/forum?id=SyVuRiC5K7.
- Luo, C., Zhan, J., Xue, X., Wang, L., Ren, R., and Yang, Q. Cosine normalization: Using cosine similarity instead of dot product in neural networks. In *International Conference on Artificial Neural Networks*, pp. 382–391. Springer, 2018.
- Mishra, N., Rohaninejad, M., Chen, X., and Abbeel, P. A simple neural attentive meta-learner. In *International Conference on Learning Representations*, 2018. URL https://openreview.net/forum?id=B1DmUzWAW.

- Nagabandi, A., Finn, C., and Levine, S. Deep online learning via meta-learning: Continual adaptation for model-based RL. In *International Conference on Learning Representations*, 2019. URL https://openreview.net/forum?id=HyxAfnA5tm.
- Nichol, A., Achiam, J., and Schulman, J. On first-order meta-learning algorithms. *arXiv preprint arXiv:1803.02999*, 2018.
- Paszke, A., Gross, S., Massa, F., Lerer, A., Bradbury, J., Chanan, G., Killeen, T., Lin, Z., Gimelshein, N., Antiga, L., Desmaison, A., Kopf, A., Yang, E., DeVito, Z., Raison, M., Tejani, A., Chilamkurthy, S., Steiner, B., Fang, L., Bai, J., and Chintala, S. Pytorch: An imperative style, high-performance deep learning library. In Wallach, H., Larochelle, H., Beygelzimer, A., d' Alché-Buc, F., Fox, E., and Garnett, R. (eds.), Advances in Neural Information Processing Systems 32, pp. 8024–8035. Curran Associates, Inc., 2019.
- Rajeswaran, A., Finn, C., Kakade, S. M., and Levine, S. Meta-learning with implicit gradients. In Wallach, H., Larochelle, H., Beygelzimer, A., d' Alché-Buc, F., Fox, E., and Garnett, R. (eds.), Advances in Neural Information Processing Systems 32, pp. 113–124. Curran Associates, Inc., 2019.
- Ravi, S. and Larochelle, H. Optimization as a model for fewshot learning. In *Proceedings of the International Conference on Learning Representations*, 2017. URL https: //openreview.net/pdf?id=rJY0-Kcll.
- Ren, M., Ravi, S., Triantafillou, E., Snell, J., Swersky, K., Tenenbaum, J. B., Larochelle, H., and Zemel, R. S. Metalearning for semi-supervised few-shot classification. In *International Conference on Learning Representations*, 2018. URL https://openreview.net/forum?id=HJcSzz-CZ.
- Requeima, J., Gordon, J., Bronskill, J., Nowozin, S., and Turner, R. E. Fast and flexible multi-task classification using conditional neural adaptive processes. In Wallach, H., Larochelle, H., Beygelzimer, A., dÁlché-Buc, F., Fox, E., and Garnett, R. (eds.), Advances in Neural Information Processing Systems 32, pp. 7957–7968. Curran Associates, Inc., 2019a.
- Requeima, J., Gordon, J., Bronskill, J., Nowozin, S., and Turner, R. E. Code for "Fast and flexible multi-task classification using conditional neural adaptive processes". https://github.com/cambridge-mlg/cnaps, 2019b.
- Salimans, T. and Kingma, D. P. Weight normalization: A simple reparameterization to accelerate training of deep neural networks. In *Advances in neural information processing systems*, pp. 901–909, 2016.

- Schmidhuber, J. Evolutionary principles in self-referential learning, or on learning how to learn: the meta-meta-... hook. PhD thesis, Technische Universität München, 1987.
- Singh, S. and Krishnan, S. Filter response normalization layer: Eliminating batch dependence in the training of deep neural networks. *arXiv preprint arXiv:1911.09737*, 2019.
- Snell, J., Swersky, K., and Zemel, R. Prototypical networks for few-shot learning. In Guyon, I., Luxburg, U. V., Bengio, S., Wallach, H., Fergus, R., Vishwanathan, S., and Garnett, R. (eds.), Advances in Neural Information Processing Systems 30, pp. 4077–4087. Curran Associates, Inc., 2017.
- Thrun, S. and Pratt, L. *Learning to learn*. Springer Science & Business Media, 2012.
- Triantafillou, E., Zhu, T., Dumoulin, V., Lamblin, P., Xu, K., Goroshin, R., Gelada, C., Swersky, K., Manzagol, P.-A., and Larochelle, H. Code for "Metadataset: A dataset of datasets for learning to learn from few examples". https://github.com/google-research/meta-dataset, 2019.
- Triantafillou, E., Zhu, T., Dumoulin, V., Lamblin, P., Evci, U., Xu, K., Goroshin, R., Gelada, C., Swersky, K., Manzagol, P.-A., and Larochelle, H. Meta-dataset: A dataset of datasets for learning to learn from few examples. In *International Conference on Learning Representations*, 2020. URL https://openreview.net/forum?id=rkqAGAVKPr.
- Ulyanov, D., Vedaldi, A., and Lempitsky, V. Instance normalization: The missing ingredient for fast stylization. *arXiv* preprint arXiv:1607.08022, 2016.
- Vinyals, O., Blundell, C., Lillicrap, T., kavukcuoglu, k., and Wierstra, D. Matching networks for one shot learning. In Lee, D. D., Sugiyama, M., Luxburg, U. V., Guyon, I., and Garnett, R. (eds.), *Advances in Neural Information Processing Systems* 29, pp. 3630–3638. Curran Associates, Inc., 2016.
- Wang, Y., Yao, Q., Kwok, J., and Ni, L. M. Generalizing from a few examples: A survey on few-shot learning, 2019.
- Wu, Y. and He, K. Group normalization. In *Proceedings of the European Conference on Computer Vision (ECCV)*, pp. 3–19, September 2018.

A. Additional Normalization Layers

Here we discuss various additional NLs that are relevant to meta-learning.

A.1. Batch Renormalization (BRN)

Batch renormalization (BRN; Ioffe, 2017) is intended to mitigate the issue of non-identically distributed and/or small batches while retaining the training efficiency and stability of CBN. In BRN, the CBN algorithm is augmented with an affine transform with batch-derived parameters which correct for the batch statistics being different from the overall population. The normalized activations of a BRN layer are computed as follows:

$$a'_n = \gamma \left(r \left(\frac{a_n - \mu_{BN}}{\sigma_{BN} + \epsilon} \right) + d \right) + \beta,$$

where

$$\begin{split} r = & \texttt{stop_grad}\left(\texttt{clip}_{[1/r_{max}, r_{max}]}\left(\frac{\pmb{\sigma}_{BN}}{\pmb{\sigma}_r}\right)\right), \\ d = & \texttt{stop_grad}\left(\texttt{clip}_{[-d_{max}, d_{max}]}\left(\frac{\pmb{\mu}_{BN} - \pmb{\mu}_r}{\pmb{\sigma}_r}\right)\right). \end{split}$$

Here $stop_grad(\cdot)$ denotes a gradient blocking operation, and $clip_{[a,b]}$ denotes an operation returning a value in the range [a,b]. Like CBN, BRN is not well suited to the meta-learning scenario as it does not map directly to the hierarchical form of meta-learning models. In Section 5, we show that using BRN can improve predictive performance compared to CBN, but still performs significantly worse than competitive approaches. Table 1 shows that batch renormalization performs poorly when using MAML.

A.2. Group Normalization (GN)

A key insight of Wu & He (2018) is that CBN performance suffers with small batch sizes. The goal of Group Normalization (GN; Wu & He, 2018) is thus to address the problem of normalization of small batch sizes, which, among other matters, is crucial for training large models in a data-parallel fashion. This is achieved by dividing the image channels into a number of groups G and subsequently computing the moments for each group. GN is equivalent to LN when there is only a single group (G=1) and equivalent to IN when the number of groups is equal to the number of channels in the layer (G=C).

A.3. Other NLs

There exist additional NLs including Weight Normalization (Salimans & Kingma, 2016), Cosine Normalization

(Luo et al., 2018), Filter Response Normalization (Singh & Krishnan, 2019), among many others.

Weight normalization reparameterizes weight vectors in a neural network to improve the conditioning for optimization. Weight normalization is non-transductive, but we don't consider this approach further in this work as we focus on NLs that modify activations as opposed to weights.

Filter Response Normalization (FRN) is another non-transductive NL that performs well for all batch sizes. However we did not include it in our evaluation as FRN also encompasses the activation function as an essential part of normalization making it difficult to be a drop in replacement for CBN in pre-trained networks as is the case for some of our experiments.

Cosine normalization replaces the dot-product calculation in neural networks with cosine similarity for improved performance. We did not consider this method further in our work as it is not a simple drop-in replacement for CBN in pre-existing networks such as the ResNet-18 we use in our experiments.

B. Experimental Details

In this section, we provide the experimental details required to reproduce our experiments. The experiments using MAML (Finn et al., 2017) were implemented in TensorFlow (Abadi et al., 2015), while the experiments using CNAPs (Requeima et al., 2019a) were implemented using a combination of TensorFlow (Abadi et al., 2015) and Pytorch (Paszke et al., 2019). All experiments were executed on NVIDIA Tesla P100-16GB GPUs.

B.1. MAML Experiments

We evaluate MAML using a range of normalization layers on:

- 1. Omniglot (Lake et al., 2011): a few-shot learning dataset consisting of 1623 handwritten characters (each with 20 instances) derived from 50 alphabets.
- 2. *mini*ImageNet (Vinyals et al., 2016): a dataset of 60,000 color images that is sub-divided into 100 classes, each with 600 instances.

For all the MAML experiments, we used the codebase provided by the MAML authors (Finn, 2017) with only small modifications to enable additional normalization techniques. Note that we used the first-order approximation version of MAML for all experiments. MAML was invoked with the command lines as specified in Table 3. These were derived from the main.py file in the MAML codebase. No hyperparameter tuning was performed and we took the results

Table 3. Command lines used in the MAML experiments. The numbers after the configuration name indicate the way and shots, respectively. NL in the --norm option should be one of TBN, CBN, BRN, IN, LN, RN, meta_bn, task_norm-i, task_norm-i, task_norm-i_ch, or None. For testing, add the --train False --test_set True options to the command lines.

Configuration	Command Line
Omniglot-5-1	<pre>main.pydatasource omniglotmetatrain_iterations 60000norm <nl> meta_batch_size 32update_batch_size 1num_classes 5update_lr 0.4 num_updates 1stop_grad Truelogdir ./logs/omniglot-5way-1shot/</nl></pre>
Omniglot-5-5	<pre>main.pydatasource omniglotmetatrain_iterations 60000norm <nl> meta_batch_size 32update_batch_size 5num_classes 5update_lr 0.4 num_updates 1stop_grad Truelogdir ./logs/omniglot-5way-5shot/</nl></pre>
Omniglot-20-1	<pre>main.pydatasource omniglotmetatrain_iterations 60000norm <nl> meta_batch_size 16update_batch_size 1num_classes 20update_lr 0.1 num_updates 5stop_grad Truelogdir ./logs/omniglot-20way-1shot/</nl></pre>
Omniglot-20-5	<pre>main.pydatasource omniglotmetatrain_iterations 60000norm <nl> meta_batch_size 16update_batch_size 5num_classes 20update_lr 0.1 num_updates 5stop_grad Truelogdir ./logs/omniglot-20way-5shot/</nl></pre>
miniImageNet-5-1	<pre>main.pydatasource miniimagenetmetatrain_iterations 60000norm <nl> meta_batch_size 4update_batch_size 1num_classes 5update_lr 0.01 num_updates 5stop_grad Truelogdir ./logs/miniimagenet-5way-1shot/</nl></pre>
miniImageNet-5-5	<pre>main.pydatasource miniimagenetmetatrain_iterations 60000norm <nl> meta_batch_size 4update_batch_size 5num_classes 5update_lr 0.01 num_updates 5stop_grad Truelogdir ./logs/miniimagenet-5way-5shot/</nl></pre>

from a single run. All models were trained for 60,000 iterations and then tested. No early stopping was used. We did not select the model based on validation accuracy or other criteria. The MAML code employs ten gradient steps at test time and computes classification accuracy after each step. We report the maximum accuracy across those ten steps. To generate the plot in Figure 4a, we use the same command line as Omniglot-5-1, but vary the update batch size from one to ten.

B.2. CNAPs Experiments

We evaluate CNAPs using a range of normalization layers on a demanding few-shot classification challenge called Meta-Dataset (Triantafillou et al., 2020). Meta-Dataset is composed of ten (eight train, two test) image classification datasets. We augment Meta-Dataset with three additional held-out datasets: MNIST (LeCun et al., 2010), CIFAR10 (Krizhevsky & Hinton, 2009), and CIFAR100 (Krizhevsky & Hinton, 2009). The challenge constructs few-shot learning tasks by drawing from the following distribution. First, one of the datasets is sampled uniformly; second, the "way" and "shot" are sampled randomly according to a fixed procedure; third, the classes and context / target instances are sampled. Where a hierarchical structure exists in the data (ILSVRC or OMNIGLOT), task-sampling respects the hierarchy. In the meta-test phase, the identity of the original dataset is not revealed and the tasks must be treated independently (i.e. no information can be transferred between them). Notably, the meta-training set comprises a disjoint and dissimilar set of classes from those used for meta-test. Full details are available in Triantafillou et al. (2020).

For all the CNAPs experiments, we use the code provided by the the CNAPs authors (Requeima et al., 2019b) with only small modifications to enable additional normalization techniques. We follow an identical dataset configuration and training process as prescribed in Requeima et al. (2019b). To generate results in Table 2, we used the following CNAPs options: FiLM feature adaptation, a learning rate of 0.001, and TBN, CBN, BRN, and RN used 70,000 training iterations, IN used 200,000 iterations, LN used 110,000 iterations, and TASKNORM used 60,000 iterations. The CNAPs code generates two models: fully trained and best validation. We report the better of the two. We performed no hyperparameter tuning and report the test results from the first run. Note that CBN, TBN, and RN share the same trained model. They differ only in how meta-testing is done.

C. Transduction Tests

A non-transductive meta-learning system makes predictions for a single test set label conditioned only on a single input and the context set. A transductive meta-learning system also conditions on additional samples from the test set.

Table 4. Few-shot classification results for TBN and TASKNORM-I on META-DATASET using the CNAPs algorithm. For each NL, the first column of results "All" reports accuracy when meta-testing is performed on the entire target set at once. The second column of results "Example" reports accuracy when meta-testing is performed one example at a time. The third column of results "Class" reports accuracy when meta-testing is performed one class at a time. All figures are percentages and the \pm sign indicates the 95% confidence interval over tasks. Meta-training is performed on datasets above the dashed line, while datasets below the dashed line are entirely held out.

		TBN		TASKNORM-I			
Dataset	All	Example	Class	All	Example	Class	
ILSVRC	50.2±1.0	$9.5{\pm}0.3$	11.8 ± 0.4	50.4±1.1	50.4±1.1	50.4±1.1	
Omniglot	91.4 ± 0.5	7.5 ± 0.4	9.6 ± 0.4	91.3±0.6	91.3 ± 0.6	91.3 ± 0.6	
Aircraft	81.6 ± 0.6	11.8 ± 0.4	14.4 ± 0.4	83.8±0.6	83.8 ± 0.6	83.8 ± 0.6	
Birds	74.5 ± 0.8	7.6 ± 0.4	8.4 ± 0.4	74.4±0.9	74.4 ± 0.9	74.4 ± 0.9	
Textures	59.7 ± 0.7	17.0 ± 0.2	18.1 ± 0.4	61.1±0.7	61.1 ± 0.7	61.1 ± 0.7	
Quick Draw	70.8 ± 0.8	5.6 ± 0.4	8.8 ± 0.4	74.7±0.7	74.7 ± 0.7	74.7 ± 0.7	
Fungi	46.0 ± 1.0	5.0 ± 0.3	6.5 ± 0.4	50.6±1.1	50.6 ± 1.1	50.6 ± 1.1	
VGG Flower	86.6 ± 0.5	11.2 ± 0.4	12.6 ± 0.4	87.8±0.5	87.8 ± 0.5	87.8 ± 0.5	
Traffic Signs	66.6 ± 0.9	6.0±0.3	8.1 ± 0.4	64.8 ± 0.8	64.8 ± 0.8	64.8 ± 0.8	
MSCOCO	41.3 ± 1.0	6.1 ± 0.3	7.9 ± 0.4	42.2±1.0	42.2 ± 1.0	42.2 ± 1.0	
MNIST	92.1 ± 0.4	14.4 ± 0.3	19.3 ± 0.4	91.3±0.4	91.3 ± 0.4	91.3 ± 0.4	
CIFAR10	70.1 ± 0.8	14.4 ± 0.3	16.4 ± 0.4	70.0±0.8	70.0 ± 0.8	70.0 ± 0.8	
CIFAR100	55.6 ± 1.0	5.6 ± 0.3	7.7 ± 0.4	54.6±1.0	54.6 ± 1.0	54.6 ± 1.0	

Table 4 demonstrates failure modes for transductive learning. In addition to reporting the classification accuracy results when the target set is evaluated all at once (first column of results for each NL), we report the classification accuracy when meta-testing is performed one target-set *example* at a time (second column of results for each NL), and one target-set *class* at a time (third column of results for each NL). Table 4 demonstrates that classification accuracy drops dramatically for TBN when testing is performed one example or one class at a time.

Importantly, in the case of TASKNORM-I (or any non-transductive NL – i.e. all of NLs evaluated in this work apart from TBN), the evaluation results are identical whether they are meta-tested on the entire target set at once, one example at a time, or one class at a time. This shows that transductive learning is sensitive to the distribution over the target set used during meta-training, demonstrating that transductive learning is less generally applicable than non-transductive learning. In particular, transductive learners may fail to make good predictions if target sets contains a different class balance than what was observed during meta-training, or if they are required to make predictions for one example at a time (e.g. in streaming applications).

D. Ablation Study: Choosing the best parameterization for α

There are a number of possibilities for the parameterization of the TASKNORM blending parameter α . We consider four different configurations for each NL:

1. α is learned separately for each channel (i.e. channel

Table 5. Few-shot classification results for two α parameterizations on Omniglot and miniImageNet using the MAML algorithm. All figures are percentages and the \pm sign indicates the 95% confidence interval over tasks. Bold text indicates the scores within the confidence interval of the highest score.

	Independent				
Configuration	Channel Specific	Shared			
Omniglot-5-1	90.7±1.0	94.4±0.8			
Omniglot-5-5	98.3 ± 0.2	98.6 ± 0.2			
Omniglot-20-1	$90.6 {\pm} 0.5$	$90.0 {\pm} 0.5$			
Omniglot-20-5	96.4 ± 0.2	96.3 ± 0.2			
miniImageNet-5-1	42.6 ± 1.8	42.4 ± 1.7			
miniImageNet-5-5	$58.8 {\pm} 0.9$	58.7 ± 0.9			
Average Rank	1.2	1.0			

specific) as an independent parameter.

- 2. α is learned shared across all channels as an independent parameter.
- 3. α is learned separately for each channel (i.e. channel specific) as a function of context set size (i.e. $\alpha = \text{SIGMOID}(\text{SCALE}|D^{\tau}| + \text{OFFSET}))$.
- 4. α is learned shared across all channels as a function of context set size (i.e. $\alpha = \text{SIGMOID}(\text{SCALE}|D^{\tau}| + \text{OFFSET}))$.

Accuracy Table 5 and Table 6 show classification accuracy for the various parameterizations for MAML and the CNAPs algorithms, respectively using the TASKNORM-I NL.

Table 6. Few-shot classification results for various α parameterizations on META-DATASET using the CNAPs algorithm. All figures are percentages and the \pm sign indicates the 95% confidence interval over tasks. Bold text indicates the scores within the confidence interval of the highest score. Meta-training performed on datasets above the dashed line, while datasets below the dashed line are entirely held out.

	Independe	ent	Functional			
Dataset	Channel Specific	Shared	Channel Specific	Shared		
ILSVRC	45.3±1.0	49.6±1.1	49.8±1.1	50.4±1.1		
Omniglot	$90.8 {\pm} 0.6$	$90.9 {\pm} 0.6$	90.1 ± 0.6	91.3 ± 0.6		
Aircraft	82.3 ± 0.7	84.6 ± 0.6	$84.4 {\pm} 0.6$	83.8 ± 0.6		
Birds	70.1 ± 0.9	73.2 ± 0.9	73.1 ± 0.9	74.4 ± 0.9		
Textures	54.8 ± 0.7	58.5 ± 0.7	$61.0 {\pm} 0.8$	61.1 ± 0.7		
Quick Draw	73.0 ± 0.8	73.9 ± 0.7	74.2 ± 0.7	74.7 ± 0.7		
Fungi	43.8 ± 1.0	47.6 ± 1.0	48.0 ± 1.0	50.6 ± 1.1		
VGG Flower	85.9 ± 0.6	86.3 ± 0.5	86.5 ± 0.7	87.8 ± 0.5		
Traffic Signs	-62.6 ± 0.8	-62.6 ± 0.8	- 60.1±0.8	$\overline{64.8\pm0.8}$		
MSCOCO	38.3 ± 1.1	40.9 ± 1.0	$40.2 {\pm} 1.0$	42.2 ± 1.0		
MNIST	92.6 ± 0.4	91.7 ± 0.4	91.1 ± 0.4	91.3 ± 0.4		
CIFAR10	65.7 ± 0.9	67.7 ± 0.8	67.3 ± 0.9	$70.0 {\pm} 0.8$		
CIFAR100	48.1 ± 1.2	52.1 ± 1.1	$53.3 {\pm} 1.0$	54.6±1.0		
Average Rank	3.2	1.7	1.8	1.1		

When using the MAML algorithm, there are only two options to evaluate as the context size is fixed for each configuration of dataset, shot, and way and thus we need only evaluate the independent options (1 and 2 above). Table 5 indicates that the classification accuracy for the channel specific and shared parameterizations are nearly identical, but the shared parameterization is better in the Omniglot-5-1 benchmark and hence has the best ranking overall.

When using the CNAPs algorithm on the Meta-Dataset benchmark, the best parameterization option in terms of classification accuracy is α shared across channels as a function of context size. One justification for having α be a function of context size can be seen in Figure 5. Here we plot the line SCALE $|D^{\tau}|+$ OFFSET on a linear scale for a representative set of NLs in the ResNet-18 used in the CNAPs algorithm. The algorithm has learned that the SCALE parameter is non-zero and the OFFSET is almost zero in all cases. If a constant α would lead to better accuracy, we would see the opposite (i.e the SCALE parameter would be at or near zero and the OFFSET parameter being some non-zero value). From Table 6 we can also see that accuracy is better when the parameterization is a shared α opposed to having a channel-specific α .

Training Speed Figure 6a and Figure 6b show the learning curves for the various parameterization options using the MAML and the CNAPs algorithms, respectively with a TASKNORM-I NL.

For the MAML algorithm the training efficiency of the shared and channel specific parameterizations are almost identical. For the CNAPs algorithm, Figure 6b indicates the training efficiency of the independent parameterization

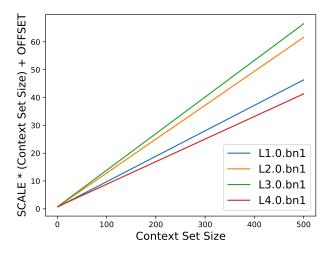


Figure 5. Plot of SCALE $|D^{\tau}|$ + OFFSET versus $|D^{\tau}|$ for a subset of normalization layers for the TASKNORM-I model that parameterizes α as a function of context size per NL.

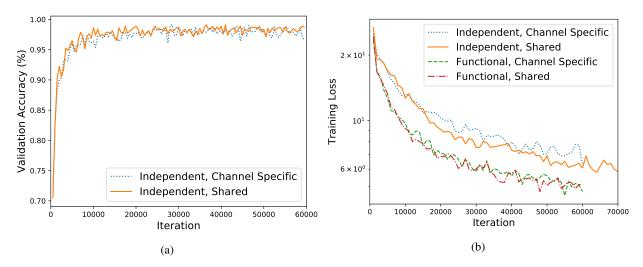


Figure 6. (a) Plots of validation accuracy versus training iteration corresponding to the parameterization experiments using the MAML algorithm in Table 5. (b) Plot of training loss versus iteration corresponding to the parameterization experiments using the CNAPS algorithm in Table 6.

is considerably worse than the functional one. The two functional representations for the CNAPs algorithm have almost identical training curves. Based on Figure 6a and Figure 6b, we conclude that the training speed of the functional parameterization is superior to that of the independent parameterization and that there is little or no difference in the training speeds between the functional, shared parameterization and the functional, channel specific parameterization.

In summary, the best parameterization for α when it is learned shared across channels as a function of context set size (option 4, above). We use this parameterization in all of the CNAPs experiments in the main paper. For the MAML experiments, the functional parameterization is meaningless given that all the test configurations have a fixed context size. In that case, we used the independent, shared across channels parameterization for α for the experiments in the main paper.