# EXPLOITING VERIFIED NEURAL NETWORKS VIA FLOATING POINT NUMERICAL ERROR

TECHNICAL REPORT

Kai Jia MIT CSAIL jiakai@mit.edu Martin Rinard MIT CSAIL rinard@csail.mit.edu

## ABSTRACT

We show how to construct adversarial examples for neural networks with exactly verified robustness against  $\ell_{\infty}$ -bounded input perturbations by exploiting floating point error. We argue that any exact verification of real-valued neural networks must accurately model the implementation details of any floating point arithmetic used during inference or verification.

## 1 Introduction

It has been discovered that deep neural networks (DNNs) are susceptible to adversarial examples [1], which are images indistinguishable to humans that cause a DNN to give substantially different results. There is a large body of research on attacking (i.e., finding such adversarial examples) and defending neural networks [2, 3, 4, 5, 6]. The robustness of a network on a specific input can be formally proved by adopting exact verification techniques, mostly based on Satisfiability Modulo Theories (SMT) solvers [7, 8, 9, 10] or Mixed Integer Linear Programming (MILP) [11, 12, 13, 14, 15, 16]. An exact verification (a.k.a. complete verification) algorithm should either prove that a specification is satisfied or produce a counter example that violates the specification. Another approach to provable robustness is via inexact verification (a.k.a. certification) based on the idea of over-approximation, that may fail to prove or disprove the desired properties in certain cases [17, 18, 19, 20, 21, 22, 23, 24].

In practice the computation of both the verifier and the neural network is performed on physical computers that use an approximated representation of real numbers. Although it is theoretically possible to use exact arithmetic for DNN verification, to achieve reasonable performance, the solvers use floating point arithmetic [9]. The use of floating point arithmetic renders the solver inexact. The existence of multiple software and hardware systems for DNN inference, such as accelerated convolution algorithms of FFT [25] or Winograd [26], further complicates the situation, because different implementations exhibit different error characteristics. We are not aware of any efforts to ensure that the solver error is completely aligned with the error of a particular inference implementation.

Floating point error has been accounted for in some certification frameworks [27] by maintaining upper and lower rounding bounds for sound floating point arithmetic [28]. Such frameworks should be extensible to model numerical error in implementations like Winograd convolution but the effectiveness of this extension remains to be studied. And these techniques only aspire to verify an over-approximation of robustness.

On the contrary, very little attention has been paid to floating point error in the literature of exact verification of neural networks. In this work, we argue that this issue should not be overlooked by presenting practical techniques to construct adversarial examples for verified neural networks.

## 2 **Problem Definition**

Let NN  $(\cdot, W)$  denote the computation of a neural network with weight W. In this work we consider 2D image classification problems. For an input image  $x \in \mathbb{R}_{[0,1]}^{m \times n \times c}$  which has m rows and n columns of pixels each containing c color channels normalized to the range [0, 1], the logits vector  $y = NN(x, W) \in \mathbb{R}^k$  is a vector containing the

classification scores for each of the k classes. The class with the highest score is the classification result of the neural network.

For a logits vector y and a target class number t, we define the Carlini-Wagner (CW) loss [2] as the score of the target class subtracted by the maximal score of other classes:

$$L_{\rm CW}\left(y,\,t\right) = y_t - \max_{i \neq t} y_i \tag{1}$$

Therefore the neural network classifies x as an instance of class t if and only if  $L_{\text{CW}}(\text{NN}(x, W), t) > 0$ , assuming no two classes have equal scores.

Adversarial robustness of a neural network is defined for an input  $x_0$  and a perturbation bound  $\epsilon$ , such that the classification result is stable within allowed perturbations:

$$x \in \operatorname{Adv}_{\epsilon}(x_0) : L_{\operatorname{CW}}(\operatorname{NN}(x, W), t_0) > 0$$
where  $t_0 = \operatorname{argmax} \operatorname{NN}(x_0, W)$ 
(2)

In this work we focus on  $\ell_{\infty}$ -bounded perturbations:

$$\operatorname{Adv}_{\epsilon}(x_{0}) = \{x \mid \|x - x_{0}\|_{\infty} \le \epsilon \land \min x \ge 0 \land \max x \le 1\}$$

$$(3)$$

Exact verification checks for given  $x_0$  and W whether (2) holds. We adopt the small convolutional neural network architecture from [29] and the MIPVerify verifier of [15], since they are both open source and deliver the fastest exact verification that we are aware of for real-valued neural networks. In MIPVerify the computation of NN (x, W) is formulated as a set of MILP constraints. The objective can be encoded in two ways:

- *Closest*: checking if  $(\min \|x x_0\|_{\infty}) \le \epsilon$  under the constraint  $L_{CW}(NN(x, W), t_0) \le 0$  and  $0 \le x \le 1$ .
- *Worst*: checking if  $(\min L_{CW}(NN(x, W), t_0)) > 0$  under the constraint  $x \in Adv_{\epsilon}(x_0)$ .

The robustness condition of (2) is satisfied if and only if the solver reports that the MILP formulation is infeasible. An adversarial example x can be extracted from a feasible solution.

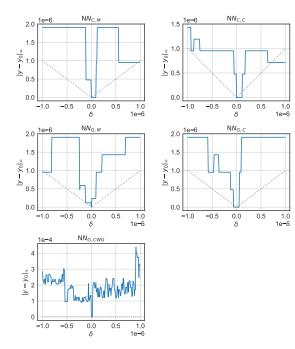
Due to the inevitable presence of numerical error in both the network inference system and the MILP solver, the exact specification (i.e., a bit-level accurate description of the underlying computation) of  $NN(\cdot, W)$  is not clearly defined in (2). We consider the following implementations that are accessible from the PyTorch [30] framework:

- $NN_{C,M}(\cdot, W)$ : A matrix multiplication based implementation on x86/64 CPUs. Note that [29] reformulates convolutions in the TensorFlow [31] model as matrix multiplications when invoking the verifier in their open source code.
- $NN_{C,C}(\cdot, W)$ : The default convolution implementation on x86/64 CPUs.
- $NN_{G,M}(\cdot, W)$ : A matrix multiplication based implementation on NVIDIA GPUs.
- $NN_{G,C}(\cdot, W)$ : A convolution implementation using the IMPLICIT\_GEMM algorithm from the cuDNN library [32] on NVIDIA GPUs. It has similar numerical error as CPU algorithms.
- $NN_{G,CWG}(\cdot, W)$ : A convolution implementation using the WINOGRAD\_NONFUSED algorithm from the cuDNN library [32] on NVIDIA GPUs. It is based on the Winograd [26] fast convolution algorithm, which has much higher numerical error compared to others.

All these implementations use single precision floating point arithmetic for inputs and outputs of each layer while exhibiting different numerical error behavior. We present in the following section our techniques for constructing adversarial examples for all of them. Specifically, for a given implementation  $NN_{impl}(\cdot, W)$ , our algorithm finds pairs of  $(x_0, x_{adv})$  represented as single precision floating point numbers such that

- 1.  $0 \le x_0 \le 1$  and  $0 \le x_{adv} \le 1$
- 2.  $\|x_{adv} x_0\|_{\infty} \leq \epsilon$
- 3. The MIPVerify verifier claims that (2) holds for  $x_0$
- 4.  $L_{CW}(NN_{impl}(x_{adv}, W), t_0) < 0$

Note that the first two conditions can be accurately specified for an implementation compliant with the IEEE-754 standard, because the computation only involves element-wise subtraction and max-reduction which incurs no accumulated error. MIPVerify adopts a commercial solver Gurobi [33] for solving the MILP problem with double precision. Therefore to ensure that our adversarial examples satisfy the constraints considered by the solver, we also require that the first two conditions hold for  $x'_{adv} = float64(x_{adv})$  and  $x'_0 = float64(x_0)$  that are double precision representations of  $x_{adv}$  and  $x_0$ .



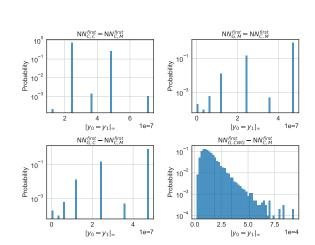


Figure 2: Distribution of Difference Relative to  $\rm NN_{C,M}$  of First Layer on MNIST Test Images

Figure 1: Change of Logits Vector Due to Small Singleelement Input Perturbations

## **3** Constructing Adversarial Examples

### 3.1 Empirical Characterization of Implementation Numerical Error

To guide the design of our attack algorithm we present statistics about numerical error of different implementations.

To investigate local error behavior, we select the first robust test image x verified by MIPVerify on MNIST and present in Figure 1 a plot of  $\|NN(x + \delta, W) - NN(x, W)\|_{\infty}$  against  $-10^{-6} \le \delta \le 10^{-6}$ , where the addition of  $x + \delta$  is only applied on the single input element that has the largest gradient magnitude. We observe that the change of the logits vector is highly nonlinear with respect to the change of the input, and a small perturbation could result in a large fluctuation. The WINOGRAD\_NONFUSED algorithm on NVIDIA GPU is much more unstable and its variation is two magnitudes larger than the others.

We also evaluate all the implementations on the whole MNIST test set and compare the outputs of the first layer (i.e., with only one linear transformation applied to the input) against that of  $NN_{C,M}$ , and present the histogram in Figure 2. It is clear that different implementations usually have different error behavior, and again  $NN_{G,CWG}$  induces much higher numerical error than others.

These observations inspire us to construct adversarial images for each implementation independently by applying small random perturbations on an image close to the robustness decision boundary. We present the details of our method in Section 3.2.

#### 3.2 A Method for Constructing Adversarial Examples

Given a network and weights NN  $(\cdot, W)$ , a natural image  $x_{\text{seed}}$  from the test set that is provably robust under  $\epsilon$ -bounded  $\ell_{\infty}$  perturbations, and an actual implementation of the network NN<sub>impl</sub>  $(\cdot, W)$ , we construct an adversarial input pair  $(x_0, x_{\text{adv}})$  in three steps:

1. We search for a coefficient  $\alpha \in [0, 1]$  such that  $x_0 = \alpha x_{\text{seed}}$  is provably robust but  $(\alpha - \delta)x_{\text{seed}}$  is not robust for a small positive value  $\delta$ . Thus  $x_0$  is still a naturally looking image because  $\alpha x_{\text{seed}}$  is roughly adjusting brightness of the image, but  $x_0$  is close to the decision boundary of robustness. In an ideal situation a binary search is sufficient to minimize  $\delta$ , but we find that in many cases the MILP solver becomes extremely slow

	#quasi-adv / #tested	NN <sub>C,M</sub>	$NN_{C,C}$	$\mathrm{NN}_{\mathrm{G,M}}$	NN <sub>G,C</sub>	$\mathrm{NN}_{\mathrm{G},\mathrm{CWG}}$
MNIST	18/32	2	3	1	3	7
CIFAR10	26/32	16	12	7	6	25

Table 1: Number of Successful Adversarial Attacks for Different Implementations

Table 2: Adversarial Attacks for Different Implementations Allowing Modifying Softmax Bias

$\mid \text{NN}_{\text{C},\text{M}} \mid \text{NN}_{\text{C},\text{C}} \mid \text{NN}_{\text{G},\text{M}} \mid \text{NN}_{\text{G},\text{C}} \mid \text{NN}_{\text{G},\text{CWG}}$								
MNIST	# attack	4	5	2	3	17		
	min test acc	98.40%	97.83%	98.57%	97.83%	97.83%		
CIFAR10	# attack	20	16	14	8	26		
	min test acc	58.74%	58.74%	58.74%	58.74%	58.74%		

when  $\delta$  is small enough, so we start with a binary search and switch to a grid search if the solver exceeds a time limit. We set the target of  $\delta$  to be 1e-7 in our experiments and divide the best known  $\delta$  to 16 intervals if grid search is needed.

- 2. We find an adversarial image  $x_1$  that is close to the robustness decision boundary by using the MILP solver and a binary search to find  $\tau_0$ ,  $\tau_1$  and  $x_1$  such that:
  - $x_0$  is still robust given a tolerance of  $\tau_0$ :

$$\forall x \in \operatorname{Adv}_{\epsilon}(x_0) : L_{\operatorname{CW}}(\operatorname{NN}(x, W), t_0) - \tau_0 > 0$$

•  $x_1$  is an adversarial image given a tolerance of  $\tau_1$ :

$$x_1 \in \operatorname{Adv}_{\epsilon}(x_0) \land L_{\operatorname{CW}}(\operatorname{NN}(x_1, W), t_0) - \tau_1 < 0$$

•  $\tau_0$  and  $\tau_1$  are close:

$$\tau_1 - \tau_0 < 1e - 7$$

For an ideal solver we could simply find the values by minimizing  $L_{CW}$  (NN (x, W),  $t_0$ ) with the *worst* objective without the need of running a binary search. However in practice we have observed that doing a binary search is more reliable in finding close  $\tau_0, \tau_1$  pairs due to the numerical error in the solver. Another issue is that the solver exceeds the time limit in some cases. We simply discard  $x_0$  if this happens at the beginning of the binary search, and abort the search process if this happens later. We call the tuple  $(\tau_0, \tau_1, x_1)$  that can be found within the time limit a *quasi-adversarial input*.

3. We apply small random perturbations (on the scale of 2e-7) on  $x_1$  while projecting back to  $Adv_{\epsilon}(x_0)$ . If  $\delta$  in step 1 is small enough, then  $\tau_0$  should be very close to zero and there is a good chance that such a perturbation results in a negative CW loss, giving us the desired adversarial example. Algorithm 1 presents the details of applying such perturbations.

## 3.3 Experiments

We conduct our experiments on a workstation equipped with two GPUs (NVIDIA Titan RTX and NVIDIA GeForce RTX 2070 SUPER), 128 GiB of RAM and an AMD Ryzen Threadripper 2970WX 24-core processor. We train the small architecture from [29] with the PGD adversary and the RS Loss on MNIST and CIFAR10 datasets. The trained networks achieve 94.63% and 44.73% provable robustness with perturbations of  $\ell_{\infty}$  norm bounded by 0.1 and 2/255 on the two datasets respectively, similar to the results reported in [29]. All of our code is available at https://github.com/jia-kai/realadv.

Since our method needs multiple invocations of the computationally intensive verifier, for each dataset we only test it on 32 images randomly sampled from the robust test images to demonstrate its effectiveness within a reasonable total running time. The time limit of MILP solving is 360 seconds. Out of these 32 images, we have successfully found quasi-adversarial inputs for 18 images on MNIST and 26 images on CIFAR10. We apply random perturbations outlined in Algorithm 1 to these quasi-adversarial inputs ( $x_1$  from Section 3.2 Step 2) to obtain adversarial inputs for the verified robust input image ( $x_0 = \alpha x_{seed}$  from Section 3.2 Step 1). All the implementations that we have considered are successfully attacked. We present the detailed numbers in Table 1. Algorithm 1 Attacking by Small Random Perturbations

```
Input: natural image x_0
Input: target class number t
Input: initial quasi-adversarial image x_1
Input: input perturbation bound \epsilon
Input: random perturbation bound u (default value 2e-7)
Input: number of iterations N (default value 1000)
Input: a neural network inference implementation NN_{impl}(\cdot, W)
Output: an adversarial image x_{adv} or FAILED
if NN_{impl}(\cdot, W) is NN_{G,CWG}(\cdot, W) then
   offset \leftarrow 4
   stride \leftarrow 9
else
   offset \leftarrow 0
   stride \leftarrow 4
end if
x_l \leftarrow \max(x_0 - \epsilon, 0)
x_u \leftarrow \min(x_0 + \epsilon, 1)
while \|x_0 - x_l\|_{\infty} > \epsilon or \|\text{float64}(x_0) - \text{float64}(x_l)\|_{\infty} > \epsilon do
   x_l \leftarrow \text{nextafter}(x_l, 1)
end while
while ||x_u - x_0||_{\infty} > \epsilon or ||float64 (x_u) - float64 (x_0)||_{\infty} > \epsilon do
   x_u \leftarrow \text{nextafter}(x_u, 0)
end while
for i \leftarrow 1 to N do
   for (h, w) \leftarrow (0, 0) to height(x_1) \times \text{width}(x_1) step (stride, stride) do
      x'_1 \leftarrow uniform\_perturb(x_1, h + offset : h + stride, w + offset : w + stride, -u, u)
      x_1' \leftarrow \min(x_1', x_u)
      x_1' \leftarrow \max(x_1', x_l)
      if L_{\text{CW}}(\text{NN}_{\text{impl}}(x'_1, W), t) < L_{\text{CW}}(\text{NN}_{\text{impl}}(x_1, W), t) then
         x_1 \leftarrow x_1'
      end if
   end for
end for
if L_{\text{CW}}(\text{NN}_{\text{impl}}(x_1, W), t) < 0 then
   return x_{adv} \leftarrow x_1
else
   return FAILED
end if
```

{For NN<sub>G,CWG</sub> (·, W), the convolutional layers in the network have  $5 \times 5$  filters, and the Winograd algorithm in cuDNN produces  $9 \times 9$  output tiles for  $13 \times 13$  input tiles. Therefore we set this stride and offset value to make the error at each location independent. For other implementations, we work on small  $4 \times 4$  tiles because the output error are likely to get canceled if too many inputs are changed at once. }

Furthermore, since a large  $\tau_0$  in the quasi-adversarial inputs makes our method less likely to succeed and it can result from a large value of  $\delta$  in step 1 due to the solver exceeding the time limit, we also evaluate the performance of our attack algorithm when modifying the bias of the softmax layer is allowed. We decrease the bias of the target class by  $\tau_0$  to obtain a model that is still verifiably robust but easier to be attacked. Since modifying the bias would affect test accuracy, we also evaluate the minimal test accuracy of modified models of the successful attacks for each implementation. The results are presented in Table 2, showing that attack success rate is improved. Therefore our method can be more effective if the verifier could be more efficient for images close to robustness boundaries.

We also present in Figure 3 the verified robust images on which our attack method succeeds for all implementations and the corresponding adversarial images.




Figure 3: Adversarial Images Found by Our Method

## **4 Possible Resolutions**

Unless the verifier is able to model an exact specification of floating point arithmetic in the neural network inference implementation, verification of NNs in the strictly exact sense is impossible in the presence of numerical error. Moreover we have shown that because of numerical error, practical adversarial examples can be constructed for verified robust networks. We propose two possible solutions:

- 1. Adopting over-approximation that is close to exact verification. For example the verifier could add an error term bounded by maximum implementation error to variables for all the hidden units, similar to the approach adopted by certification frameworks with sound floating point arithmetic [27, 24]. However this may significantly complicate the verification problem. It is also not clear how to estimate a tight error bound for a practical implementation with many engineering optimizations.
- 2. Quantizing the computations so the verifier and the implementation can be aligned. For example, if we require all activations to be multiples of  $s_0$  and all weights to be multiples of  $s_1$ , where  $s_0s_1 > 2E$  and E is a very loose bound of possible implementation error, then the output can be rounded to multiples of  $s_0s_1$  to completely eliminate numerical error. Binarized neural networks [34] are a family of extremely quantized networks, and their verification [35, 36] can be easily aligned with any sane implementation.

## References

- [1] Christian Szegedy, Wojciech Zaremba, Ilya Sutskever, Joan Bruna Estrach, Dumitru Erhan, Ian Goodfellow, and Robert Fergus. Intriguing properties of neural networks. In 2nd International Conference on Learning Representations, ICLR 2014, 2014.
- [2] Nicholas Carlini and David Wagner. Towards evaluating the robustness of neural networks. In 2017 ieee symposium on security and privacy (sp), pages 39–57. IEEE, 2017.
- [3] Anish Athalye, Nicholas Carlini, and David Wagner. Obfuscated gradients give a false sense of security: Circumventing defenses to adversarial examples. In Jennifer Dy and Andreas Krause, editors, *Proceedings of the* 35th International Conference on Machine Learning, volume 80 of Proceedings of Machine Learning Research, pages 274–283, Stockholmsmässan, Stockholm Sweden, 10–15 Jul 2018. PMLR.
- [4] Aleksander Madry, Aleksandar Makelov, Ludwig Schmidt, Dimitris Tsipras, and Adrian Vladu. Towards deep learning models resistant to adversarial attacks. In *International Conference on Learning Representations*, 2018.

- [5] Harini Kannan, Alexey Kurakin, and Ian Goodfellow. Adversarial logit pairing. arXiv preprint arXiv:1803.06373, 2018.
- [6] Florian Tramer, Nicholas Carlini, Wieland Brendel, and Aleksander Madry. On adaptive attacks to adversarial example defenses. *arXiv preprint arXiv:2002.08347*, 2020.
- [7] Karsten Scheibler, Leonore Winterer, Ralf Wimmer, and Bernd Becker. Towards verification of artificial neural networks. In *MBMV*, pages 30–40, 2015.
- [8] Xiaowei Huang, Marta Kwiatkowska, Sen Wang, and Min Wu. Safety verification of deep neural networks. In *International Conference on Computer Aided Verification*, pages 3–29. Springer, 2017.
- [9] Guy Katz, Clark Barrett, David L Dill, Kyle Julian, and Mykel J Kochenderfer. Reluplex: An efficient smt solver for verifying deep neural networks. In *International Conference on Computer Aided Verification*, pages 97–117. Springer, 2017.
- [10] Ruediger Ehlers. Formal verification of piece-wise linear feed-forward neural networks. In *International Symposium on Automated Technology for Verification and Analysis*, pages 269–286. Springer, 2017.
- [11] Alessio Lomuscio and Lalit Maganti. An approach to reachability analysis for feed-forward relu neural networks. *arXiv preprint arXiv:1706.07351*, 2017.
- [12] Chih-Hong Cheng, Georg Nührenberg, and Harald Ruess. Maximum resilience of artificial neural networks. In International Symposium on Automated Technology for Verification and Analysis, pages 251–268. Springer, 2017.
- [13] Matteo Fischetti and Jason Jo. Deep neural networks and mixed integer linear optimization. *Constraints*, 23(3):296–309, 2018.
- [14] Souradeep Dutta, Susmit Jha, Sriram Sankaranarayanan, and Ashish Tiwari. Output range analysis for deep feedforward neural networks. In NASA Formal Methods Symposium, pages 121–138. Springer, 2018.
- [15] Vincent Tjeng, Kai Y. Xiao, and Russ Tedrake. Evaluating robustness of neural networks with mixed integer programming. In *International Conference on Learning Representations*, 2019.
- [16] Yichen Yang and Martin Rinard. Correctness verification of neural networks. *arXiv preprint arXiv:1906.01030*, 2019.
- [17] Eric Wong and J Zico Kolter. Provable defenses against adversarial examples via the convex outer adversarial polytope. *arXiv preprint arXiv:1711.00851*, 2017.
- [18] Lily Weng, Huan Zhang, Hongge Chen, Zhao Song, Cho-Jui Hsieh, Luca Daniel, Duane Boning, and Inderjit Dhillon. Towards fast computation of certified robustness for ReLU networks. In *International Conference on Machine Learning*, pages 5276–5285, 2018.
- [19] Timon Gehr, Matthew Mirman, Dana Drachsler-Cohen, Petar Tsankov, Swarat Chaudhuri, and Martin Vechev. Ai2: Safety and robustness certification of neural networks with abstract interpretation. In 2018 IEEE Symposium on Security and Privacy (SP), pages 3–18. IEEE, 2018.
- [20] Huan Zhang, Tsui-Wei Weng, Pin-Yu Chen, Cho-Jui Hsieh, and Luca Daniel. Efficient neural network robustness certification with general activation functions. In S. Bengio, H. Wallach, H. Larochelle, K. Grauman, N. Cesa-Bianchi, and R. Garnett, editors, *Advances in Neural Information Processing Systems 31*, pages 4939–4948. Curran Associates, Inc., 2018.
- [21] Aditi Raghunathan, Jacob Steinhardt, and Percy S Liang. Semidefinite relaxations for certifying robustness to adversarial examples. In S. Bengio, H. Wallach, H. Larochelle, K. Grauman, N. Cesa-Bianchi, and R. Garnett, editors, Advances in Neural Information Processing Systems 31, pages 10877–10887. Curran Associates, Inc., 2018.
- [22] Krishnamurthy Dvijotham, Sven Gowal, Robert Stanforth, Relja Arandjelovic, Brendan O'Donoghue, Jonathan Uesato, and Pushmeet Kohli. Training verified learners with learned verifiers. arXiv preprint arXiv:1805.10265, 2018.
- [23] Matthew Mirman, Timon Gehr, and Martin Vechev. Differentiable abstract interpretation for provably robust neural networks. In Jennifer Dy and Andreas Krause, editors, *Proceedings of the 35th International Conference on Machine Learning*, volume 80 of *Proceedings of Machine Learning Research*, pages 3578–3586, Stockholmsmässan, Stockholm Sweden, 10–15 Jul 2018. PMLR.
- [24] Gagandeep Singh, Timon Gehr, Markus Püschel, and Martin Vechev. An abstract domain for certifying neural networks. Proc. ACM Program. Lang., 3(POPL), January 2019.
- [25] Nicolas Vasilache, Jeff Johnson, Michael Mathieu, Soumith Chintala, Serkan Piantino, and Yann LeCun. Fast convolutional nets with fbfft: A gpu performance evaluation. In 3rd International Conference on Learning Representations, ICLR 2015, 2015.

- [26] Andrew Lavin and Scott Gray. Fast algorithms for convolutional neural networks. In *Proceedings of the IEEE Conference on Computer Vision and Pattern Recognition*, pages 4013–4021, 2016.
- [27] Gagandeep Singh, Timon Gehr, Matthew Mirman, Markus Püschel, and Martin Vechev. Fast and effective robustness certification. In S. Bengio, H. Wallach, H. Larochelle, K. Grauman, N. Cesa-Bianchi, and R. Garnett, editors, *Advances in Neural Information Processing Systems 31*, pages 10802–10813. Curran Associates, Inc., 2018.
- [28] Antoine Miné. Relational abstract domains for the detection of floating-point run-time errors. In *European Symposium on Programming*, pages 3–17. Springer, 2004.
- [29] Kai Y. Xiao, Vincent Tjeng, Nur Muhammad (Mahi) Shafiullah, and Aleksander Madry. Training for faster adversarial robustness verification via inducing reLU stability. In *International Conference on Learning Representations*, 2019.
- [30] Adam Paszke, Sam Gross, Francisco Massa, Adam Lerer, James Bradbury, Gregory Chanan, Trevor Killeen, Zeming Lin, Natalia Gimelshein, Luca Antiga, Alban Desmaison, Andreas Kopf, Edward Yang, Zachary DeVito, Martin Raison, Alykhan Tejani, Sasank Chilamkurthy, Benoit Steiner, Lu Fang, Junjie Bai, and Soumith Chintala. PyTorch: An imperative style, high-performance deep learning library. In H. Wallach, H. Larochelle, A. Beygelzimer, F. d'Alché-Buc, E. Fox, and R. Garnett, editors, *Advances in Neural Information Processing Systems 32*, pages 8024–8035. Curran Associates, Inc., 2019.
- [31] Martín Abadi, Paul Barham, Jianmin Chen, Zhifeng Chen, Andy Davis, Jeffrey Dean, Matthieu Devin, Sanjay Ghemawat, Geoffrey Irving, Michael Isard, et al. Tensorflow: A system for large-scale machine learning. In *12th {USENIX} Symposium on Operating Systems Design and Implementation ({OSDI} 16)*, pages 265–283, 2016.
- [32] Sharan Chetlur, Cliff Woolley, Philippe Vandermersch, Jonathan Cohen, John Tran, Bryan Catanzaro, and Evan Shelhamer. cudnn: Efficient primitives for deep learning. *arXiv preprint arXiv:1410.0759*, 2014.
- [33] LLC Gurobi Optimization. Gurobi optimizer reference manual, 2020.
- [34] Itay Hubara, Matthieu Courbariaux, Daniel Soudry, Ran El-Yaniv, and Yoshua Bengio. Binarized neural networks. In D. D. Lee, M. Sugiyama, U. V. Luxburg, I. Guyon, and R. Garnett, editors, *Advances in Neural Information Processing Systems 29*, pages 4107–4115. Curran Associates, Inc., 2016.
- [35] Nina Narodytska, Shiva Kasiviswanathan, Leonid Ryzhyk, Mooly Sagiv, and Toby Walsh. Verifying properties of binarized deep neural networks. In *Thirty-Second AAAI Conference on Artificial Intelligence*, 2018.
- [36] Andy Shih, Adnan Darwiche, and Arthur Choi. Verifying binarized neural networks by angluin-style learning. In *International Conference on Theory and Applications of Satisfiability Testing*, pages 354–370. Springer, 2019.