TROPICAL SUPPORT VECTOR MACHINE AND ITS APPLICATIONS TO PHYLOGENOMICS

By Xiaoxian Tang¹, Houjie Wang² and Ruriko Yoshida³

¹School of Mathematical Sciences, Beihang University, xiaoxian@buaa.edu.cn

Most data in genome-wide phylogenetic analysis (phylogenomics) is essentially multidimensional, posing a major challenge to human comprehension and computational analysis. Also, we can not directly apply statistical learning models in data science to a set of phylogenetic trees since the space of phylogenetic trees is not Euclidean. In fact, the space of phylogenetic trees is a tropical Grassmannian in terms of max-plus algebra. Therefore, to classify multi-locus data sets for phylogenetic analysis, we propose tropical support vector machines (SVMs). Like classical SVMs, a tropical SVM is a discriminative classifier defined by the tropical hyperplane which maximizes the minimum tropical distance from data points to itself in order to separate these data points into sectors (half-spaces) in the tropical projective torus. Both hard margin tropical SVMs and soft margin tropical SVMs can be formulated as linear programming problems. We focus on classifying two categories of data, and we study a simpler case by assuming the data points from the same category ideally stay in the same sector of a tropical separating hyperplane. For hard margin tropical SVMs, we prove the necessary and sufficient conditions for two categories of data points to be separated, and we show an explicit formula for the optimal value of the feasible linear programming problem. For soft margin tropical SVMs, we develop novel methods to compute an optimal tropical separating hyperplane. Computational experiments show our methods work well. We end this paper with open problems.

1. Introduction. Multi-locus data sets in phylogenomics are essentially multidimensional. Thus, we wish to apply tools from data science to analyse how phylogenetic trees of different genes (loci) are distributed over the space of phylogenetic trees. For example, in many situations in systematic biology, we wish to classify multi-locus phylogenetic trees over the space of phylogenetic trees. In order to apply tools from Phylogenomics to multi-locus data sets, systematists exclusively select alignments of protein or DNA sequences whose evolutionary histories are congruent to these respective of their species. In order to see how alignments with such evolutionary events differ from others and to extract important information from these alignments, systematists compare sets of multiple phylogenetic trees generated from different genomic regions to assess concordance or discordance among these trees across genes [1].

This problem appears not only in analysis on multi-locus phylogenetic data but also assessing convergence of Markov Chain Monte Carlo (MCMC) analyses for the Bayesian inference on phylogenetic tree reconstruction. When we conduct an MCMC analysis on phylogenetic tree reconstruction, we run independent multiple chains on the same data and we have to ensure they converge to the same posterior distribution of trees. Often this process is done by comparing summary statistics computed from sampled trees, however, naturally computing a summary statistic from a sample loses information about the sample [11].

²Department of Statistics, Texas A&M University, wanghoujie@tamu.edu

³Department of Operations Research, Naval Postgraduate School, ryoshida@nps.edu

Keywords and phrases: Phylogenetic Tree, Phylogenomics, Tropical Geometry, Supervised Learning, Non-Euclidean Data

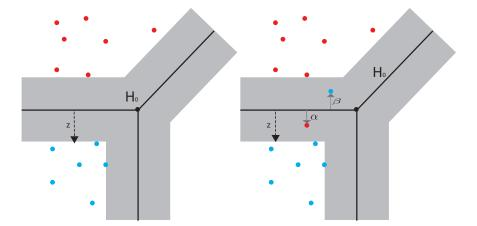


FIG 1. Picture of a hard margin tropical SVM (LEFT) and a soft margin tropical SVM (RIGHT) with two categories. A hard margin tropical SVM assumes that data points are separated by a tropical hyperplane and a hard margin tropical SVM maximizes the margin z which is the width of the grey area from the tropical hyperplane in this figure. A soft margin tropical SVM maximizes a margin and minimizes the sum of α and β at the same time.

In a Euclidean space, we apply a supervised learning method to classify data points into different categories. A support vector machine (SVM) is one of the most popular supervised learning models for classification. In a Euclidean space, an SVM is a linear classifier, a hyperplane which separates data into half-spaces and maximizes the minimum distances from data points to the hyperplane. A space of all possible phylogenetic trees with the same set of labels on their leaves is unfortunately not Euclidean. In addition, this space is a union of lower dimensional polyhedral cones inside of a Euclidean space [15]. Therefore we cannot directly apply a classical SVM to a set of phylogenetic trees.

In 2004, Speyer and Sturmfels showed a space of phylogenetic trees with a given set of labels on their leaves is a tropical Grassmanian [15], which is a tropicalization of a linear space defined by a set of linear equations [17] with the max-plus algebra. Therefore, in this paper, we propose applying a tropical SVM to the data sets of phylogenetic trees.

Similar to a classical SVM over a Euclidean space, a hard margin tropical SVM introduced by [3] is a tropical hyperplane which maximizes the margin, the minimum tropical distance from data points to the tropical hyperplane (which is z in Figure 1), to separate these data points into open sectors over a tropical projective torus. Similar to the classical hard margin SVMs, hard margin tropical SVMs assume that there is a tropical hyperplane which separates all points from different categories into each open sector (see the left figure in Figure 1). By the ideas proposed in [3], we formulate hard margin tropical SVMs as linear programming problems (see (4)–(7)). Since a hard margin tropical SVM assumes all data points from different categories are clearly separated by a tropical hyperplane, we have to check which points are in which sector. To do so, we have to go through possibly exponentially many linear programming problems in terms of the dimension of the data and the sample size of the input data set. In practice, many of these linear programming problems might be infeasible. Here, we study a special case when the data points from the same category stay in the same sector of a separating tropical hyperplane. For this simpler case, we show the necessary and sufficient conditions for each linear programming problem to be feasible and an explicit formula for the optimal value of a feasible linear programming problem (see Theorems 4.15-4.18).

As a classical SVM, the assumption of a hard margin tropical SVM, such that all data points from different categories are clearly separated, is not realistic in general. It rarely

happens that all data points from different categories are clearly separated by a tropical hyperplane. In a Euclidean space, we use soft margin SVMs if some data points from different categories are overlapped. In this paper, we introduce soft margin tropical SVMs and show the soft margin tropical SVMs can be formulated as linear programming problems by adding slacker variables into the hard margin topical SVMs (see (18)–(21)). We show these linear programming problems are feasible (see Proposition 4.20), and for proper scalar constants, the objective functions of these linear programming problems have bounded optimal values (see Theorem 4.21).

Based on our theorems, we develop algorithms to compute a tropical SVM implemented in \mathbb{R} (see Algorithms 1–4). Finally we apply our methods to simulated data generated by the multispecies coalescent processes [8]. Computational results show our methods are efficient in practice and the accuracy rates of soft margin tropical SVMs are much higher than those of the classical SVMs implemented in the \mathbb{R} package e1071 [9] for the simulated data with a small ratio of the species depth to the population size (see Figure 6).

This paper is organized as follows: In Section 2, we remind readers basics in tropical geometry with max-plus algebra. In Section 3, we discuss the space of phylogenetic trees with a fixed set of labels on leaves as a tropical Grassmannian with max-plus algebra. In Section 4.1, we formulate a hard margin tropical SVM as an optimal solution of a linear programming problem. When the data points from the same category stay in the same open sector of a separating tropical hyperplane, we discuss the necessary and sufficient conditions for data points from different categories to be separated via a tropical hard SVM. In addition, we show the explicit formulae for the optimal values of feasible linear programming problems. In Section 4.2, we formulate a soft margin tropical SVM as linear programming problems. Then we prove properties of soft margin tropical SVMs. In Section 5, we develop algorithms based on theorems in Section 4.2, and we apply them to simulated data generated under the multispecies coalescent processes in Section 6. Finally in Section 7, we conclude our results and propose open problems. The proofs of Theorems 4.15–4.18 are presented in Appendix A. Our software implemented in R and simulated data can be downloaded at https://github.com/HoujieWang/Tropical-SVM, see Appendix B.

2. Tropical Basics. Here we review some basics of tropical arithmetic and geometry, as well as setting up the notation through this paper. For more details, see [6] or [4].

DEFINITION 2.1 (Tropical Arithmetic Operations). Throughout this paper we will perform arithmetic in the max-plus tropical semiring ($\mathbb{R} \cup \{-\infty\}, \boxplus, \odot$). In this tropical semiring, the basic tropical arithmetic operations of addition and multiplication are defined as:

$$a \boxplus b := \max\{a, b\}, \quad a \odot b := a + b \quad \text{where } a, b \in \mathbb{R} \cup \{-\infty\}.$$

Note that $-\infty$ is the identity element under addition and 0 is the identity element under multiplication.

DEFINITION 2.2 (Tropical Scalar Multiplication and Vector Addition). For any scalars $a, b \in \mathbb{R} \cup \{-\infty\}$ and for any vectors $v = (v_1, \dots, v_e), w = (w_1, \dots, w_e) \in (\mathbb{R} \cup -\{\infty\})^e$, we define tropical scalar multiplication and tropical vector addition as follows:

$$a\odot v:=(a+v_1,\ldots,a+v_e),$$

$$a\odot v\boxplus b\odot w:=(\max\{a+v_1,b+w_1\},\ldots,\max\{a+v_e,b+w_e\}).$$

Throughout this paper we consider the *tropical projective torus*, that is, the projective space $\mathbb{R}^e/\mathbb{R}\mathbf{1}$, where $\mathbf{1}:=(1,1,\ldots,1)$, the all-one vector. In $\mathbb{R}^e/\mathbb{R}\mathbf{1}$, any point (v_1,\ldots,v_e) is equivalent to (v_1+a,\ldots,v_e+a) for any scalar $a\in\mathbb{R}$.

EXAMPLE 2.3. Consider \mathbb{R}^e/\mathbb{R} 1. Then let

$$v = (1, 2, 3), w = (1, 1, 1).$$

Also let a = -1, b = 3. Then we have

$$a\odot v \boxplus b\odot w = (\max(-1+1,3+1),\max(-1+2,3+1),\max(-1+3,3+1)) = (4,4,4) = (0,0,0).$$

DEFINITION 2.4 (Generalized Hilbert Projective Metric). For any two points $v, w \in \mathbb{R}^e/\mathbb{R}$ 1, the tropical distance $d_{tr}(v, w)$ between v and w is defined as:

$$d_{\mathrm{tr}}(v, w) = \max_{i,j} \{ |v_i - w_i - v_j + w_j| : 1 \le i < j \le e \} = \max_i \{ v_i - w_i \} - \min_i \{ v_i - w_i \},$$

where $v = (v_1, \dots, v_e)$ and $w = (w_1, \dots, w_e)$. This distance measure is a metric in $\mathbb{R}^e/\mathbb{R}1$.

EXAMPLE 2.5. Suppose $u_1, u_2 \in \mathbb{R}^3/\mathbb{R}\mathbf{1}$ such that

$$u_1 = (0,0,0), u_2 = (0,3,1).$$

Then the tropical distance between u_1 , u_2 is

$$d_{tr}(u_1, u_2) = \max(0, -3, -1) - \min(0, -3, -1) = 0 - (-3) = 3.$$

DEFINITION 2.6 (Tropical Convex Hull). The tropical convex hull or tropical polytope of a given finite subset $V = \{v_1, \dots, v_s\} \subset \mathbb{R}^e/\mathbb{R}\mathbf{1}$ is the smallest tropically-convex subset containing $V \subset \mathbb{R}^e/\mathbb{R}\mathbf{1}$: it is written as the set of all tropical linear combinations of V such that:

$$tconv(V) = \{a_1 \odot v_1 \boxplus a_2 \odot v_2 \boxplus \cdots \boxplus a_s \odot v_s \mid v_1, \dots, v_s \in V \text{ and } a_1, \dots, a_s \in \mathbb{R}\}.$$

A tropical line segment between two points v_1 , v_2 is the tropical convex hull of $\{v_1, v_2\}$.

EXAMPLE 2.7. Suppose we have a set $V = \{v_1, v_2, v_3\} \subset \mathbb{R}^3/\mathbb{R}\mathbf{1}$ where

$$v_1 = (0,0,0), v_2 = (0,3,1), v_3 = (0,2,5).$$

Then we have the tropical convex hull tconv(V) of V is shown in Figure 2.

3. Phylogenetic Trees. A phylogenetic tree is a tree representation of evolutionary relationship between taxa. More formally a phylogenetic tree is a weighted tree with unlabeled internal nodes and labeled leaves. Weights on edges in a phylogenetic tree represent evolutionary time multiplied by an evolutionary rate. For more details on evolutionary models on phylogenetic trees, see [14]. A phylogenetic tree can be rooted or unrooted. In this paper we focus on rooted phylogenetic trees. Let $N \in \mathbb{N}$ be the number of leaves and $[N] := \{1, \ldots, N\}$ be the set of labels for leaves.

REMARK 3.1. There exist

$$(2N-3)!! = (2N-3) \cdot (2N-5) \cdots 3 \cdot 1$$

many binary rooted phylogenetic tree topologies.

EXAMPLE 3.2. Suppose N=4. Then there are 15 many different tree topologies for rooted phylogenetic trees.

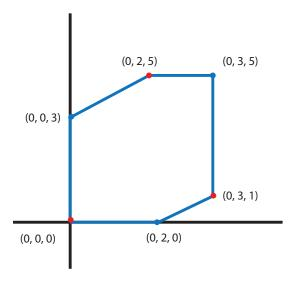


FIG 2. Tropical polytope of three points (0,0,0), (0,3,1), (0,2,5) in $\mathbb{R}^3/\mathbb{R}\mathbf{1}$.

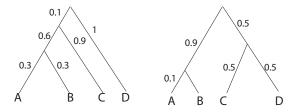


FIG 3. Examples of equidistant trees with 4 leaves and with their height equal to 1.

If a total of weights of all edges in a path from the root to each leaf $i \in [N]$ in a rooted phylogenetic tree T is the same for all leaves $i \in [N]$, then we call a phylogenetic tree T equidistant tree. Through this paper we focus on equidistant trees with leaves with labels [N]. The *height* of an equidistant tree is the total weight of all edges in a path from the root to each leaf in the tree. Through the manuscript we assume that all equidistant trees have the same height. In phylogenetics this assumption is fairly mild since the multispecies coalescent model assumes that all gene trees have the same height.

EXAMPLE 3.3. Suppose N=4. Rooted phylogenetic trees shown in Figure 3 are equidistant trees with their height equal to 1.

DEFINITION 3.4 (Dissimilarity Map). A dissimilarity map w is a function $w:[N] \times [N] \to \mathbb{R}_{\geq 0}$ such that

$$w(i, i) = 0$$
 and $w(i, j) = w(j, i) \ge 0$

for every $i, j \in [N]$. If a dissimilarity map w additionally satisfies the triangle inequality, $w(i,j) \leq w(i,k) + w(k,j)$ for all $i, j, k \in [N]$, then w is called a metric. If there exists a phylogenetic tree T such that w(i,j) corresponds a total branch length of the edges in the unique path from a leaf i to a leaf j for all leaves $i,j \in [N]$, then we call w a tree metric. If a metric w is a tree metric and w(i,j) corresponds the total branch length of all edges in the path from a leaf i to a leaf j for all leaves $i,j \in [N]$ in a phylogenetic tree T, then we say w realises a phylogenetic tree T.

In this paper, we interchangeably write $w_{ij} = w(i, j)$. Since w is symmetric, i.e., w(i, j) = w(j, i) and since w(i, j) = 0 if i = j, we write

$$w = (w(1,2), w(1,3), \dots, w(N-1,N)).$$

DEFINITION 3.5 (Three Point Condition). *If a metric* w *satisfies the following condition:* For every distinct leaves $i, j, k \in [N]$,

$$\max\{w(i,j), w(i,k), w(j,k)\}$$

achieves twice, then we say a metric w satisfies the three point condition.

DEFINITION 3.6 (Ultrametrics). If a metric w satisfies the three point condition then we call w an ultrametric.

THEOREM 3.7 (Proposition 12 in [10]). A dissimilarity map $w : [N] \times [N]$ is an ultrametric if and only if w is realisable of an equidistant tree with labels [N]. Also there is one-to-one relation between an ultrametric $w : [N] \times [N]$ and an equidistant tree with labels [N].

EXAMPLE 3.8. For equidistant trees in Figure 3, the dissimilarity map for the left tree in Figure 3 is

and the dissimilarity map for the right tree in Figure 3 is

Note that these dissimilarity maps are tree metrics since these dissimilarity maps are computed from trees and they are also ultrametrics since they satisfy the three point condition.

From Theorem 3.7 we consider the space of ultrametrics with labels [N] as a space of all equidistant trees with labels [N]. Let \mathcal{U}_N be the space of ultrametrics for the equidistant trees with leaf labels [N]. In fact we can write \mathcal{U}_N as the tropicalization of the linear space generated by linear equations.

Let $d := \binom{N}{2}$, and let $L_N \subseteq \mathbb{R}^d$ be the linear subspace defined by the linear equations such that

$$(1) x_{ij} - x_{ik} + x_{jk} = 0$$

for $1 \le i < j < k \le N$. For the linear equations (1) spanning L_N , their max-plus tropicalization $Trop(L_N)$ is the set of points w such that $\max\{w_{ij}, w_{ik}, w_{jk}\}$ achieves at least twice for all $i, j, k \in [N]$ (see e.g., [5]). This is the three point condition defined in Definition 3.6.

THEOREM 3.9 (Theorem 3 in [17]). The image of U_N in the tropical projective torus $\mathbb{R}^d/\mathbb{R}1$ coincides with $\text{Trop}(L_N)$, where $d=\binom{N}{2}$.

EXAMPLE 3.10. For N=3, then there are three tree topologies for equidistant trees. The space of ultrametrics U_3 corresponding to the equidistant trees with 3 leaves is a union of polyhedral cones C_1 , C_2 , C_3 in \mathbb{R}^3 defined by:

$$C_1:\left\{(x_{11},x_{12},x_{23})|x_{11}=x_{12},x_{11}\geq x_{23},x_{12}\geq x_{13},x_{11}\geq 0,x_{12}\geq 0,x_{23}\geq 0,)\right\},\\ C_2:\left\{(x_{11},x_{12},x_{23})|x_{11}=x_{23},x_{11}\geq x_{12},x_{23}\geq x_{12},x_{11}\geq 0,x_{12}\geq 0,x_{23}\geq 0,)\right\},\\ C_3:\left\{(x_{11},x_{12},x_{23})|x_{12}=x_{23},x_{12}\geq x_{11},x_{23}\geq x_{11},x_{11}\geq 0,x_{12}\geq 0,x_{23}\geq 0,)\right\}.$$

 C_1, C_2, C_3 are the 1-dimensional cones in \mathbb{R}^3 .

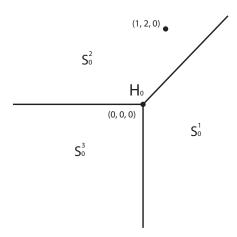


FIG 4. The tropical hyperplane H_0 in $\mathbb{R}^3/\mathbb{R}\mathbf{1}$

4. Tropical SVMs. Since the image of an equidistant tree with labels [N] under the dissimilarity map is a point in the tropical projective torus $\mathbb{R}^d/\mathbb{R}\mathbf{1}$ (see e.g., Example 3.8), in this section, we consider $\mathbb{R}^d/\mathbb{R}\mathbf{1}$ and introduce topical SVMs in $\mathbb{R}^d/\mathbb{R}\mathbf{1}$.

DEFINITION 4.1 (Tropical Hyperplane). For any $\omega := (\omega_1, \dots, \omega_d) \in \mathbb{R}^d$, the tropical hyperplane defined by ω , denoted by H_{ω} , is the set of points $x \in \mathbb{R}^d/\mathbb{R}\mathbf{1}$ such that

$$\max\{\omega_1+x_1,\ldots\omega_d+x_d\}$$

is attained at least twice. We call ω the normal vector of H_{ω} .

DEFINITION 4.2 (Sectors of Tropical Hyperplane). Each tropical hyperplane H_{ω} divides the tropical projective torus $\mathbb{R}^d/\mathbb{R}\mathbf{1}$ into n connected components, which are open sectors

$$S_{\omega}^{i} := \{ x \in \mathbb{R}^{d} / \mathbb{R} \mathbf{1} \mid \omega_{i} + x_{i} > \omega_{j} + x_{j}, \forall j \neq i \}, i = 1, \dots, d.$$

Accordingly, we define closed sectors as

$$\overline{S}_{\omega}^{i} := \{ x \in \mathbb{R}^{d} / \mathbb{R} \mathbf{1} \mid \omega_{i} + x_{i} \geq \omega_{i} + x_{i}, \forall j \neq i \}, i = 1, \dots, d.$$

DEFINITION 4.3 (Tropical Distance to a Tropical Hyperplane). The tropical distance from a point $x \in \mathbb{R}^d/\mathbb{R}$ 1 to a tropical hyperplane H_{ω} is defined as

$$d_{\mathrm{tr}}(x, H_{\omega}) := \min\{d_{\mathrm{tr}}(x, y) \mid y \in H_{\omega}\}.$$

PROPOSITION 4.4 (Lemma 2.1 in [3]). Let H_0 denote the tropical hyperplane defined by the zero vector $\mathbf{0} \in \mathbb{R}^d$. For any $x \in \mathbb{R}^d/\mathbb{R}\mathbf{1}$, the tropical distance $d_{\mathrm{tr}}(x, H_0)$ is the difference between the largest and the second largest coordinate of x.

COROLLARY 4.5 (Corollary 2.3 in [3]). For any $\omega \in \mathbb{R}^d$, and for any $x \in \mathbb{R}^d/\mathbb{R}\mathbf{1}$, the tropical distance $d_{\mathrm{tr}}(x, H_{\omega})$ is equal to $d_{\mathrm{tr}}(\omega + x, H_{\mathbf{0}})$.

EXAMPLE 4.6. Suppose $x = (1, 2, 0) \in \mathbb{R}^3/\mathbb{R}$ 1. By Proposition 4.4, $d_{tr}(x, H_0) = 2 - 1 = 1$. See x and H_0 in Figure 4.

Assume P and Q ($P \cap Q = \emptyset$ and |P| = |Q| = n) are subsets of $\mathbb{R}^d/\mathbb{R}\mathbf{1}$. Suppose we have a dataset $\{(x^{(1)},y_1),\ldots(x^{(2n)},y_{2n})\}$, where $x^{(1)},\ldots,x^{(2n)} \in \mathbb{R}^d/\mathbb{R}\mathbf{1}$, and y_k is a binomial

response variable such that if $y_k = 0$, then $x^{(k)} \in P$ and if $y_k = 1$, then $x^{(k)} \in Q$. Our goal is to find a tropical hyperplane H_ω such that P and Q can be separated by the hyperplane and the minimum distance from the points in $P \cup Q$ to the hyperplane H_ω can be maximized. Recall that in Euclidean spaces, two categories of data might be linearly separable (i.e., two categories can be strictly separated by a hyperplane, see [18, Page 514]) or nonseparable. So a classical SVM in a Euclidean space has two versions of formulations: hard margin and soft margin. Similarly, in this section, we discuss two formulations of tropical SVMs: hard margin (Section 4.1) and soft margin (Section 4.2).

4.1. Hard Margin. In this section, we introduce hard margin tropical SVMs for classifying two "separable" sets in $\mathbb{R}^d/\mathbb{R}1$. First, we formally define tropically separable sets and tropical separating hyperplanes in $\mathbb{R}^d/\mathbb{R}1$ (see Deifnition 4.7). Similar to linearly separable data in Euclidean spaces, each point in $\mathbb{R}^d/\mathbb{R}1$ from tropically separable sets should stay in an open sector of a tropical separating hyperplane (see (i) in Definition 4.7), and any two points from different categories should stay in different open sectors (see (ii) in Definition 4.7).

DEFINITION 4.7 (Tropically Separable Sets and Tropical Separating Hyperplane). For any two finite sets P and Q in $\mathbb{R}^d/\mathbb{R}\mathbf{1}$, if there exists $\omega \in \mathbb{R}^d$ such that

(i) for any $\xi \in P \cup Q$, there exists an index $i \in \{1, ..., d\}$ such that

for any
$$j \in \{1, ..., d\} \setminus \{i\}$$
, $\omega_i + \xi_i > \omega_j + \xi_j$, and

(ii) for any $p \in P$, and for any $q \in Q$, we have

$$\underset{1 \le k \le d}{\operatorname{argmax}} \{\omega_k + p_k\} \neq \underset{1 \le k \le d}{\operatorname{argmax}} \{\omega_k + q_k\},$$

then we say P and Q are tropically separable, and we say H_{ω} is a tropical separating hyperplane for P and Q.

We introduce hard margin tropical SVMs as follows. Given two finite and tropically separable sets P and Q in $\mathbb{R}^d/\mathbb{R}\mathbf{1}$, assume |P|=|Q|=n>0 (remark that all our results can be directly extended when $|P|\neq |Q|$). For any $\xi\in P\cup Q$, we denote by $i(\xi)$ and $j(\xi)$ two indices in terms of ξ , which are integers in the set $\{1,\ldots,d\}$. We denote the two sets of indices $\{i(\xi)|\xi\in P\cup Q\}$ and $\{j(\xi)|\xi\in P\cup Q\}$ by $\mathcal I$ and $\mathcal J$, respectively. We also assume that

(2)
$$\forall \xi \in P \cup Q, i(\xi) \neq j(\xi)$$
, and (3) $\forall p \in P, \forall q \in Q, i(p) \neq i(q)$.

We formulate an optimization problem¹ for solving the normal vector ω of an optimal tropical separating hyperplane H_{ω} for P and Q:

$$\begin{split} \max_{\omega \in \mathbb{R}^d} \min_{\xi \in P \cup Q} \left\{ \xi_{i(\xi)} + \omega_{i(\xi)} - \xi_{j(\xi)} - \omega_{j(\xi)} \right\} \\ \text{s.t. } \forall \xi \in P \cup Q, \ \forall l \neq i(\xi), j(\xi), \ \ (\xi + \omega)_l \leq (\xi + \omega)_{j(\xi)} \leq (\xi + \omega)_{i(\xi)}. \end{split}$$

By the constraints above we mean that $i(\xi)$ and $j(\xi)$ respectively give the largest and the second largest coordinate of the vector $\xi + \omega$ for each $\xi \in P \cup Q$ (the assumption (2) ensures these two indices are different), and the object is to maximize the minimum distance

$$d_{\rm tr}(\xi, H_{\omega}) = \xi_{i(\xi)} + \omega_{i(\xi)} - \xi_{j(\xi)} - \omega_{j(\xi)}.$$

¹Our formulation is modified from the original formulation proposed in [3, Section 3.1], which computes an optimal tropical hyperplane through one set of data points in tropical projective spaces. Notice that in their setting, they are using min-plus algebra while we are using max-plus algebra.

Note that this optimization problem can be explicitly written as a linear programming problem (4)–(7) below, where the optimal solution z means the *margin* of the tropical SVM (i.e., the shortest distance from the data point to the tropical separating hyperplane):

$$\max_{z \in \mathbb{R}} z$$

(5) s.t.
$$\forall \xi \in P \cup Q, \ z + \xi_{j(\xi)} + \omega_{j(\xi)} - \xi_{i(\xi)} - \omega_{i(\xi)} \le 0,$$

(6)
$$\forall \xi \in P \cup Q, \ \omega_{j(\xi)} - \omega_{i(\xi)} \le \xi_{i(\xi)} - \xi_{j(\xi)},$$

(7)
$$\forall \xi \in P \cup Q, \forall l \neq i(\xi), j(\xi), \ \omega_l - \omega_{j(\xi)} \leq \xi_{j(\xi)} - \xi_l.$$

REMARK 4.8. It is straightforward to see (5) and (6) imply that the maximum z must be non-negative. So, we do not add the constraint $z \ge 0$ into the above linear programing problem.

DEFINITION 4.9 (Feasibility and Optimal Solution (hard margin)). Suppose we have two sets P and Q in $\mathbb{R}^d/\mathbb{R}\mathbf{1}$, and assume sets of indices $\mathcal{I} := \{i(\xi) | \xi \in P \cup Q\}$ and $\mathcal{J} := \{j(\xi) | \xi \in P \cup Q\}$ satisfy the conditions (2)–(3). If there exists $(z;\omega) \in \mathbb{R}^{d+1}$ such that the inequalities (5)–(7) hold, then we say $(z;\omega) \in \mathbb{R}^{d+1}$ is a feasible solution to the linear programming problem (4)–(7), and we say P and Q are feasible with respect to (w.r.t.) \mathcal{I} and \mathcal{J} . If $(z;\omega) \in \mathbb{R}^{d+1}$ is a feasible solution such that the objective function in (4) reaches its maximum value, then we say $(z;\omega)$ is an optimal solution to the linear programming problem.

Note that if P and Q are not tropically separable, then they might not be feasilbe w.r.t. any sets of indices \mathcal{I} and \mathcal{J} . On the other hand, if P and Q are tropically separable, Theorem 4.10 below ensures that they are feasible w.r.t. some \mathcal{I} and \mathcal{J} , which also explains why the hard margin tropical SVMs we propose here are indeed the analogies of hard margin SVMs in Euclidean spaces.

THEOREM 4.10. If two finite sets P and Q in $\mathbb{R}^d/\mathbb{R}\mathbf{1}$ are tropically separable, then there exist $\omega \in \mathbb{R}^d$ and two sets of indices $\mathcal{I} := \{i(\xi) | \xi \in P \cup Q\}$ and $\mathcal{J} := \{j(\xi) | \xi \in P \cup Q\}$ such that the constraints (2)–(3) and (5)–(7) are satisfied. More than that, if $(z^*; \omega^*)$ is an optimal solution to (4)–(7) w.r.t. \mathcal{I} and \mathcal{J} , then the margin z^* (i.e., the optimal value of (4)) is positive, and H_{ω^*} is a separating tropical hyperplane for P and Q.

PROOF. In fact, by Definition 4.7, there exist indices $\mathcal I$ and $\mathcal J$ and a tropical separating hyperplane H_ω such that (2)–(3) and (5)–(7) are satisfied. The condition (i) in Definition 4.7 ensures that the distance $d_{\mathrm{tr}}(\xi,H_\omega)$ is nonzero for any $\xi\in P\cup Q$, and hence, the value of z corresponding to ω (i.e., the minimum distance from the points in $P\cup Q$ to H_ω) is positive. If $(z^*;\omega^*)$ is an optimal solution w.r.t. $\mathcal I$ and $\mathcal J$, then $z^*\geq z>0$. Note $(z^*;\omega^*)$ is also a feasible solution, so (5)–(7) also hold for ω^* w.r.t. $\mathcal I$ and $\mathcal J$. So, the condition (i) in Definition 4.7 holds for ω^* . By (3), any two points p and q from different sets will be located in different open sectors $S^{i(p)}_{\omega^*}$ and $S^{i(q)}_{\omega^*}$. So, the the condition (ii) in Definition 4.7 is also satisfied for ω^* . Therefore, H_{ω^*} is a separating tropical hyperplane for P and Q.

EXAMPLE 4.11. Here we demonstrate how to formulate the linear programming (4)–(7) for a pair of tropically separable sets P and Q. Suppose we have four trees (with four leaves each) shown in Figure 5, which form two categories $P = \{p^{(1)}, p^{(2)}\}$ and $Q = \{q^{(1)}, q^{(2)}\}$. The corresponding ultrametrics are

$$p^{(1)}: (4, 10, 20, 10, 20, 20), \ p^{(2)}: (8, 16, 20, 16, 20, 20)$$

 $q^{(1)}: (2, 20, 20, 20, 20, 10), \ q^{(2)}: (6, 20, 20, 20, 20, 18).$

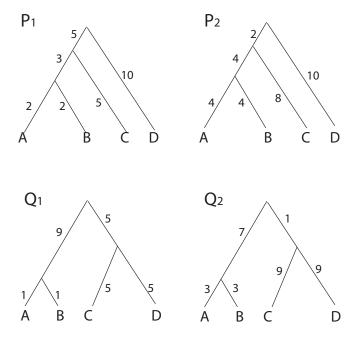


FIG 5. Four trees in Example 4.11.

Here, for k = 1, 2, we set $i(p^{(k)}) = 5$, $j(p^{(k)}) = 6$, $i(q^{(k)}) = 4$ and $j(q^{(k)}) = 2$. The linear programming (4)–(7) becomes the following:

```
 \begin{array}{c} z+20+\omega_{6}-20-\omega_{5} \leq 0, \ z+20+\omega_{6}-20-\omega_{5} \leq 0, \ z+20+\omega_{2}-20-\omega_{4} \leq 0, \ z+20+\omega_{2}-20-\omega_{4} \leq 0, \\ \omega_{6}-\omega_{5} \leq 20-20, & \omega_{6}-\omega_{5} \leq 20-20, & \omega_{2}-\omega_{4} \leq 20-20, \\ \omega_{1}-\omega_{6} \leq 20-4, & \omega_{1}-\omega_{6} \leq 20-8, & \omega_{1}-\omega_{2} \leq 20-2, \\ \omega_{2}-\omega_{6} \leq 20-10, & \omega_{2}-\omega_{6} \leq 20-16, & \omega_{3}-\omega_{2} \leq 20-20, \\ \omega_{3}-\omega_{6} \leq 20-20, & \omega_{3}-\omega_{6} \leq 20-20, & \omega_{5}-\omega_{2} \leq 20-20, \\ \omega_{4}-\omega_{6} \leq 20-10, & \omega_{4}-\omega_{6} \leq 20-16, & \omega_{6}-\omega_{2} \leq 20-20, \\ \omega_{4}-\omega_{6} \leq 20-10, & \omega_{4}-\omega_{6} \leq 20-16, & \omega_{6}-\omega_{2} \leq 20-10. \end{array}
```

By solving this linear programming via the 1pSolve package in R [2], we would obtain the optimal solution $(z^*; \omega^*)$, where $z^* = 2$ and $\omega^* = (0, 2, 0, 4, 2, 0)$. It is straightforward to check that points in P and Q are located in the open sectors $S^5_{\omega^*}$ and $S^4_{\omega^*}$, respectively.

EXAMPLE 4.12. The sets P and Q in Example 4.11 might not be feasible w.r.t. some sets of indices \mathcal{I} and \mathcal{J} . For instance, if we replace the indices in Example 4.11 with

$$i(p^{(k)}) = 5, \ j(p^{(k)}) = 6, \ i(q^{(k)}) = 4 \ and \ j(q^{(k)}) = 2 \ (k = 1, 2),$$

then the linear programming will have no feasible solution.

REMARK 4.13. Example 4.11 and Example 4.12 show that even tropically separable sets P and Q might not be feasible for some sets of indices \mathcal{I} and \mathcal{J} . Theorem 4.10 shows feasible sets of indices must exist for two tropically separable sets (for instance, the sets P and Q in 4.11 are feasible w.r.t. the indices shown in that example). But Theorem 4.10 does not say how to find \mathcal{I} and \mathcal{J} such that P and Q are feasible w.r.t. \mathcal{I} and \mathcal{J} . In general, in order to find the feasible indices, we need go over all possible choices for those indices. That means we need to solve $d^{2n}(d-1)^{2n}$ linear programming problems in d+1 variables with dn constraints (recall that $d=\binom{N}{2}$), where N is the number of leaves, and recall that n is the cardinality of P and Q).

In order to avoid computations on the non-feasible cases, we would like to ask under what conditions (tropically separable) sets P and Q will be feasible w.r.t. two sets of indices \mathcal{I} and

 \mathcal{J} ? In the rest of this section, we answer this question when for all $p \in P$, i(p) and j(p) are constants, say i_P and j_P and for all $q \in Q$, i(q) and j(q) are constants, say i_Q and j_Q (as what has been shown in Example 4.11). Geometrically, this means that the data points in P and those in Q will respectively stay in the same sector determined by a tropical separating hyperplane. Notice that if the four indices i_P, j_P, i_Q and j_Q satisfy the assumptions (2)–(3) (i.e. $i_P \neq j_P, i_Q \neq j_Q$ and $i_P \neq i_Q$), then there are four cases:

(Case 1). the four indices i_P, j_P, i_Q and j_Q are pairwise distinct;

(Case 2). $i_P = j_Q$ and $i_Q \neq j_P$, or, $i_Q = j_P$ and $i_P \neq j_Q$;

(Case 3). $i_P = j_Q$ and $i_Q = j_P$;

(Case 4). $j_Q = j_P$.

For each case above, we provide a sufficient and necessary condition for the feasibility of the sets P and Q, and an explicit formula for the optimal value z. See Theorems 4.15–4.18. We present the proofs in Appendix. If the given sets are not tropically separable (it indeed happens a lot in practice), then we should apply the soft margin SVMs discussed in Section 4.2.

REMARK 4.14. Remark that in Theorems 4.15–4.18, we do not require P and Q to be tropically separable.

THEOREM 4.15. Suppose P and Q are two finite sets in $\mathbb{R}^d/\mathbb{R}\mathbf{1}$. For all $p \in P$, assume i(p) and j(p) are constants, say i_P and j_P . For all $q \in Q$, assume i(q) and j(q) are constants, say i_Q and j_Q . If the four numbers i_P, j_P, i_Q and j_Q are pairwise distinct, then the linear programming (4)–(7) has a feasible solution if and only if

(8)
$$\max\{-F, -A - E\} \le \min\{D + B, C\}.$$

If a feasible solution exists, then the optimal value z is given by

(9)
$$\min \{ A + C + E, D + B + F, \frac{1}{2} (A + B + D + E) \},$$

where

(10)
$$A = \min_{p \in P} \{ p_{i_P} - p_{j_P} \}, C = \min_{p \in P} \{ p_{j_P} - p_{j_Q} \}, E = \min_{q \in Q} \{ q_{j_Q} - q_{i_P} \}, B = \min_{p \in P} \{ p_{j_P} - p_{i_Q} \}, D = \min_{q \in Q} \{ q_{i_Q} - q_{j_Q} \}, F = \min_{q \in Q} \{ q_{j_Q} - q_{j_P} \}.$$

THEOREM 4.16. Suppose P and Q are two finite sets in $\mathbb{R}^d/\mathbb{R}\mathbf{1}$. For all $p \in P$, assume i(p) and j(p) are constants, say i_P and j_P . For all $q \in Q$, assume i(q) and j(p) are constants, say i_Q and j_Q .

(i) If $i_P = j_Q$ and $i_Q \neq j_P$, then linear programming (4)–(7) has a feasible solution if and only if

$$(11) A+B+C>0.$$

If a feasible solution exists, then the optimal value z is given by

min
$$\{A+B+C, \frac{1}{2}(A'+B+C)\},\$$

where

$$A' = \min_{p \in P} \{ p_{i_P} - p_{j_P} \}, A = \min_{\xi \in P \cup Q} \{ \xi_{i_P} - \xi_{j_P} \},$$

$$B = \min_{p \in P} \{ p_{j_P} - p_{i_Q} \}, C = \min_{q \in Q} \{ q_{i_Q} - q_{i_P} \}.$$

(ii) If $i_Q = j_P$ and $i_P \neq j_Q$, then linear programming (4)–(7) has a feasible solution if and only if

$$(12) A + B + C \ge 0.$$

If a feasible solution exists, then the optimal value z is given by

min {
$$A + B + C$$
, $\frac{1}{2} (A' + B + C)$ },

where

$$A' = \min_{q \in Q} \{q_{i_Q} - q_{j_Q}\}, A = \min_{\xi \in P \cup Q} \{\xi_{i_Q} - \xi_{j_Q}\},$$

$$B = \min_{q \in Q} \{q_{j_Q} - q_{i_P}\}, C = \min_{p \in P} \{p_{i_P} - p_{i_Q}\}.$$

THEOREM 4.17. Suppose P and Q are two finite sets in $\mathbb{R}^d/\mathbb{R}\mathbf{1}$. If for all $p \in P$, we have $i(p) = j(q) = k_1$, and for all $q \in Q$, $i(q) = j(p) = k_2$, then the linear programming (4)–(7) has a feasible solution if and only if

(13)
$$\max_{p \in P} \{ p_{k_2} - p_{k_1} \} \le \min_{q \in Q} \{ q_{k_2} - q_{k_1} \}$$

If a feasible solution exists, then the optimal value z is given by

(14)
$$\frac{1}{2} \left(\min_{p \in P} \{ p_{k_1} - p_{k_2} \} + \min_{q \in Q} \{ q_{k_2} - q_{k_1} \} \right)$$

THEOREM 4.18. Suppose P and Q are two finite sets in $\mathbb{R}^d/\mathbb{R}\mathbf{1}$. If for all $p \in P$ and for all $q \in Q$, the indices i(p) and i(q) are respectively constants, say i_P and i_Q , and for all $\xi \in P \cup Q$, $j(\xi)$ is a constant, say j, then the linear programming (4)–(7) has a feasible solution if and only if

(15)
$$\max_{q \in Q} \{q_{i_P} - q_j\} \le \min_{p \in P} \{p_{i_P} - p_j\}$$

and

(16)
$$\max_{p \in P} \{ p_{i_Q} - p_j \} \le \min_{q \in Q} \{ q_{i_Q} - q_j \}.$$

If a feasible solution exists, then the optimal value z is given by

(17)
$$\min \{ \min_{p \in P} \{ p_{i_P} - p_j \} + \min_{q \in Q} \{ q_j - q_{i_P} \}, \min_{q \in Q} \{ q_{i_Q} - q_j \} + \min_{p \in P} \{ p_j - p_{i_Q} \} \}.$$

4.2. *Soft Margin*. We introduce a tropical soft margin SVM in (18)–(22) by adding nonnegative slacker variables α_{ξ} , β_{ξ} and $\gamma_{\xi,l}$ into each constraint in the hard margin tropical SVM (4)–(7).

(18)
$$\max_{(z;\alpha;\beta;\gamma)\in\mathbb{R}^{2dn+1}} z - \mathcal{C} \sum_{\xi\in P\cup Q} \left(\alpha_{\xi} + \beta_{\xi} + \sum_{l\neq i(\xi),j(\xi)} \gamma_{\xi,l}\right)$$

(19) s.t.
$$\forall \xi \in P \cup Q, \ z + \xi_{j(\xi)} + \omega_{j(\xi)} - \xi_{i(\xi)} - \omega_{i(\xi)} \le \alpha_{\xi},$$

(20)
$$\forall \xi \in P \cup Q, \ \omega_{j(\xi)} - \omega_{i(\xi)} \le \xi_{i(\xi)} - \xi_{j(\xi)} + \beta_{\xi},$$

(21)
$$\forall \xi \in P \cup Q, \ \forall l \neq i(\xi), j(\xi), \ \omega_l - \omega_{j(\xi)} \leq \xi_{j(\xi)} - \xi_l + \gamma_{\xi,l},$$

$$(22) \hspace{1cm} \forall \xi \in P \cup Q, \ \forall l \neq i(\xi), j(\xi), \ \alpha_{\xi} \geq 0, \ \beta_{\xi} \geq 0, \ \gamma_{\xi,l} \geq 0, \ \text{and} \ z \geq 0,$$

where
$$n=|P|=|Q|$$
, the term $\sum_{\xi\in P\cup Q}\left(\alpha_{\xi}+\beta_{\xi}+\sum_{l\neq i(\xi),j(\xi)}\gamma_{\xi,l}\right)$ gives the $\mathit{Hinge loss}$ (i.e., a

linear estimate of the deviation from the tropically separable case), and C is a positive scalar that controls the trade-off between maximizing the margin z or minimizing the loss (see e.g., [18, Page 524, Formula (21.24)]).

DEFINITION 4.19 (Feasibility and Optimal Solution (soft margin)). Suppose we have two sets P and Q in $\mathbb{R}^d/\mathbb{R}\mathbf{1}$ (n=|P|=|Q|), and assume two sets of indices $\mathcal{I}:=\{i(\xi)|\xi\in P\cup Q\}$ and $\mathcal{J}:=\{j(\xi)|\xi\in P\cup Q\}$ satisfy the conditions (2)–(3). If there exists $(z;\alpha;\beta;\gamma;\omega)\in\mathbb{R}^{2dn+d+1}$ such that the inequalities (19)–(22) hold, then we say $(z;\alpha;\beta;\gamma;\omega)$ is a feasible solution to the linear programming (19)–(22). If $(z;\alpha;\beta;\gamma;\omega)\in\mathbb{R}^{2dn+d+1}$ is a feasible solution such that the objective function in (19) reaches its maximum value, then we say $(z;\alpha;\beta;\gamma;\omega)$ is an optimal solution to the linear programming problem.

PROPOSITION 4.20. Given two sets P and Q in $\mathbb{R}^d/\mathbb{R}\mathbf{1}$ (n=|P|=|Q|), assume two sets of indices \mathcal{I} and \mathcal{J} satisfy the conditions (2)–(3). Then, the linear programming (18)–(22) has infinitely many feasible solutions.

PROOF. In fact, for any $\omega^* \in \mathbb{R}^n$, let $z^* = 0$, and let

$$\alpha_{\xi}^* = \beta_{\xi}^* = \max\{0, \left(\omega_{j(\xi)}^* - \omega_{i(\xi)}^*\right) - \left(\xi_{i(\xi)} - \xi_{j(\xi)}\right)\}, \text{ for any } \xi \in P \cup Q,$$

$$\gamma_{\xi,l}^* = \max\{0, \left(\omega_l^* - \omega_{j(\xi)}^*\right) - \left(\xi_{j(\xi)} - \xi_l\right)\}, \text{ for any } \xi \in P \cup Q, \text{ for any } l \neq i(\xi), j(\xi).$$

It is straightforward to check that $(z^*; \alpha^*; \beta^*; \gamma^*; \omega^*) \in \mathbb{R}^{2dn+d+1}$ satisfies the inequalities (19)–(22).

THEOREM 4.21. Given two finite sets P and Q in $\mathbb{R}^d/\mathbb{R}\mathbf{1}$ (n=|P|=|Q|), assume two sets of indices \mathcal{I} and \mathcal{J} satisfy the conditions (2)–(3). If both P and Q are non-empty, and if $C \geq 1$, then the objective function in the linear programming (18)–(22) is upper bounded for any feasible solution $(z; \alpha; \beta; \gamma; \omega) \in \mathbb{R}^{2dn+d+1}$, which means the maximum of the objective function is a finite real number.

PROOF. Since both P and Q are non-empty, pick p and q from P and Q respectively. By the assumptions (2)–(3), we know $i(p) \neq j(p)$, $i(q) \neq j(q)$, and $i(p) \neq i(q)$. Below, we prove the conclusion for the two cases: $i(p) \neq j(q)$ and i(p) = j(q).

(Case A). If $i(p) \neq j(q)$, then by (21), we have

(23)
$$\omega_{i(p)} - \omega_{j(q)} \le q_{j(q)} - q_{i(p)} + \gamma_{q,i(p)}.$$

(Case A.1). If j(q) = j(p), then (23) becomes

(24)
$$\omega_{i(p)} - \omega_{j(p)} \le q_{j(p)} - q_{i(p)} + \gamma_{q,i(p)}.$$

Then, by (19) and (24),

$$z \le p_{i(p)} - p_{j(p)} + q_{j(p)} - q_{i(p)} + \gamma_{q,i(p)} + \alpha_p.$$

So, if $C \ge 1$, then we have an upper bound for the objective function

$$z - \mathcal{C} \sum_{\xi \in P \cup Q} \left(\alpha_{\xi} + \beta_{\xi} + \sum_{l \neq i(\xi), j(\xi)} \gamma_{\xi, l} \right) \leq z - \alpha_{p} - \gamma_{q, i(p)} \leq p_{i(p)} - p_{j(p)} + q_{j(p)} - q_{i(p)}.$$

(Case A.2). If $j(q) \neq j(p)$, then by (21), we have

(25)
$$\omega_{j(q)} - \omega_{j(p)} \le p_{j(p)} - p_{j(q)} + \gamma_{p,j(q)}.$$

By summing up (23) and (25), we have

(26)
$$\omega_{i(p)} - \omega_{j(p)} \le q_{j(q)} - q_{i(p)} + \gamma_{q,i(p)} + p_{j(p)} - p_{j(q)} + \gamma_{p,j(q)}.$$

So if $C \ge 1$, then by (19) and (26), we have an upper bound for the objective function

$$z - \mathcal{C} \sum_{\xi \in P \cup Q} \left(\alpha_{\xi} + \beta_{\xi} + \sum_{l \neq i(\xi), j(\xi)} \gamma_{\xi, l} \right) \leq z - \alpha_p - \gamma_{q, i(p)} - \gamma_{p, j(q)} \leq q_{j(q)} - q_{i(p)} + p_{i(p)} - p_{j(q)}.$$

(Case B). If i(p) = j(q), then by (19),

(27)
$$\omega_{i(p)} - \omega_{i(q)} \le q_{i(q)} - q_{i(p)} + \alpha_q.$$

(Case B.1). If i(q) = j(p), then (27) becomes

(28)
$$\omega_{i(p)} - \omega_{j(p)} \le q_{j(p)} - q_{i(p)} + \alpha_q.$$

So if C > 1, then by (19) and (28), we have an upper bound for the objective function

$$z - \mathcal{C} \sum_{\xi \in P \cup Q} \left(\alpha_{\xi} + \beta_{\xi} + \sum_{l \neq i(\xi), j(\xi)} \gamma_{\xi, l} \right) \leq z - \alpha_{q} - \alpha_{p} \leq q_{j(p)} - q_{i(p)} + p_{i(p)} - p_{j(p)}.$$

(Case B.2). If $i(q) \neq j(p)$, then by (21), we have

(29)
$$\omega_{i(q)} - \omega_{j(p)} \le p_{j(p)} - p_{i(q)} + \gamma_{p,i(q)}.$$

By summing up (27) and (29),

(30)
$$\omega_{i(p)} - \omega_{j(p)} \le q_{i(q)} - q_{i(p)} + \alpha_q + p_{j(p)} - p_{i(q)} + \gamma_{p,i(q)}.$$

So if $C \ge 1$, then by (19) and (30), we have an upper bound for the objective function

$$z - \mathcal{C} \sum_{\xi \in P \cup Q} \left(\alpha_{\xi} + \beta_{\xi} + \sum_{l \neq i(\xi), j(\xi)} \gamma_{\xi, l} \right) \leq z - \alpha_q - \alpha_p - \gamma_{p, i(q)} \leq q_{i(q)} - q_{i(p)} + p_{i(p)} - p_{i(q)}.$$

REMARK 4.22. Although we have assumed from the every beginning that |P| = |Q|, it is easily seen that Theorem 4.21 still holds if $|P| \neq |Q|$. We emphasize the hypothesis "both P and Q are non-empty" in Theorem 4.21 because if one of P and Q is empty, then the objective function in the linear programming (18)–(22) might not be upper bounded for $C \geq 1$. For instance, if $P = \{p\}$ where p = (5, 5, 4, 3, 2, 1) with i(p) = 1 and j(p) = 2, and if Q is empty, then it is directly to check that the objective function is not upper bounded. However, the sets P and Q associated with a real dataset should be both non-empty.

REMARK 4.23. We remark that if the assumption $C \ge 1$ in Theorem 4.21 is not satisfied, then the objective function in the linear programming (18)–(22) might not be upper bounded. And, for C < 1, it is also possible for the objective function to be upper bounded. For instance, for one pair of simulated sets P and Q we have tested (see "unbounded.RData" in Table 2), the objective function is not upper bounded when C < 0.00625, and it is upper bounded when $C \ge 0.00625$.

REMARK 4.24. Similarly to the hard margin tropical SVMs, for fixed sets of indices \mathcal{I} and \mathcal{J} , we can get an optimal tropical hyperplane H_{ω} for these indices by solving the linear programming problem (18)–(22). In general, if we go over all possible choices for these indices, then we will get $d^{2n}(d-1)^{2n}$ linear programming problems in 2dn+d+1 variables with 3dn+1 constraints.

In order to save computational time, we again consider the simpler case discussed in Section 4.1. We assume for all $p \in P$, i(p) and j(p) are constants, say i_P and j_P and for all $q \in Q$, i(q) and j(q) are constants, say i_Q and j_Q . In this case, it is possible for us to simplify (18)–(22) by removing the slacker variables $\gamma_{\xi,l}$ for $l \neq i_P, j_P, i_Q, j_Q$, see Proposition 4.25.

PROPOSITION 4.25. For all $p \in P$, assume i(p) and j(p) are constants, say i_P and j_P . For all $q \in Q$, assume i(q) and j(q) are constants, say i_Q and j_Q . If $(z^*; \alpha^*; \beta^*; \gamma^*; \omega^*)$ is an optimal solution to the linear programming (18)–(22), then for any $l \neq i_P, j_P, i_Q, j_Q$, we have $\gamma_{\xi,l}^* = 0$ for all $\xi \in P \cup Q$.

PROOF. Assume that there exists $\tilde{l} \neq i_P, j_P, i_Q, j_Q$ such that $\gamma_{\xi,\tilde{l}}^* > 0$ for some $\xi \in P \cup Q$. By (21),

$$\omega_{\tilde{l}}^* - \omega_{j(\xi)}^* \le \xi_{j(\xi)} - \xi_{\tilde{l}} + \gamma_{\xi,\tilde{l}}^*.$$

Let $\hat{\omega}_{\tilde{l}}^* = \omega_{\tilde{l}}^* - \gamma_{\xi,\tilde{l}}^*$, and let $\hat{\gamma}_{\xi,\tilde{l}}^* = 0$. We replace the coordinates $\omega_{\tilde{l}}^*$ and $\gamma_{\xi,\tilde{l}}^*$ of the vector $(z^*;\alpha^*;\beta^*;\gamma^*;\omega^*)$ with $\hat{\omega}_{\tilde{l}}^*$ and $\hat{\gamma}_{\xi,\tilde{l}}^*$, and we call the resulting vector $(z^*;\alpha^*;\beta^*;\hat{\gamma}^*;\hat{\omega}^*)$. Then $(z^*;\alpha^*;\beta^*;\hat{\gamma}^*;\hat{\omega}^*)$ is still a feasible solution, for which the objective function has the value

$$z^* - \mathcal{C} \sum_{\xi \in P \cup Q} \left(\alpha_{\xi}^* + \beta_{\xi}^* + \sum_{l \neq i(\xi), j(\xi)} \gamma_{\xi, l}^* \right) + \gamma_{\xi, \tilde{l}}^* > z^* - \mathcal{C} \sum_{\xi \in P \cup Q} \left(\alpha_{\xi}^* + \beta_{\xi}^* + \sum_{l \neq i(\xi), j(\xi)} \gamma_{\xi, l}^* \right).$$

That means $(z^*; \alpha^*; \beta^*; \hat{\gamma}^*; \hat{\omega}^*)$ gives a larger function value to the objective function, which is a contradiction to the fact that the objective function reaches its maximum at $(z^*; \alpha^*; \beta^*; \gamma^*; \omega^*)$.

COROLLARY 4.26. For all $p \in P$, assume i(p) and j(p) are constants, say i_P and j_P . For all $q \in Q$, assume i(q) and j(q) are constants, say i_Q and j_Q . Then any point in P is located in the closed sector $\overline{S}_{\omega^*}^{i_P}$ or in $\overline{S}_{\omega^*}^{j_P}$, and any point in Q is located in the closed sector $\overline{S}_{\omega^*}^{i_Q}$ or in $\overline{S}_{\omega^*}^{j_Q}$ of an optimal tropical hyperplane H_{ω^*} .

PROOF. Suppose $(z^*; \alpha^*; \beta^*; \gamma^*; \omega^*)$ is a feasible solution to the linear programming (18)–(22) such that the objective function reaches its maximum. By Proposition 4.25, for any $p \in P$, we have

$$\omega_l^* - \omega_{j_P}^* \le p_{j_P} - p_l \Leftrightarrow (p + \omega^*)_l \le (p + \omega^*)_{j_P},$$

for any $l \neq i_P, j_P$. Then the maximum coordinate of vector $p + \omega^*$ can be indexed by i_P or j_P . So, any point in P is located in the closed sector $\overline{S}^{i_P}_{\omega^*}$ or in $\overline{S}^{j_P}_{\omega^*}$. Similarly, we can show that any point in Q is located in the closed sector $\overline{S}^{i_Q}_{\omega^*}$ or in $\overline{S}^{j_Q}_{\omega^*}$.

Below, for the four cases (Case 1)–(Case 4) list in Section 4.1, we respectively simplify (18)–(22) as four linear programing problems (LP 1)-(LP 4) (for (Case 2), we only show the

simplified linear programming problem for $i_P = j_Q$ and $i_Q \neq j_P$). Notice that we remove the slacker variables $\gamma_{\xi,l}$ for $l \neq i_P, j_P, i_Q, j_Q$ by Proposition 4.25. Also, by Theorem 4.21, we set C = 1 for making sure these linear programming problems have bounded optimal values.

$$\max_{(z;\alpha;\beta;\gamma) \in \mathbb{R}^{2n+1}_{\geq 0}} z - \sum_{\xi \in P \cup Q} (\alpha_{\xi} + \beta_{\xi})$$

$$- \sum_{p \in P, l = i_Q, j_Q} \gamma_{p,l} - \sum_{q \in Q, l = i_P, j_P} \gamma_{q,l}$$

$$\text{s.t. } \forall p \in P, z + p_{j_P} + \omega_{j_P} - p_{j_P} - \omega_{i_P} \leq \alpha_p,$$

$$\omega_{j_P} - \omega_{i_P} \leq p_{i_P} - p_{j_P} + \beta_p,$$

$$\omega_{i_Q} - \omega_{j_P} \leq p_{j_P} - p_{j_Q} + \gamma_{p,i_Q},$$

$$\omega_{l_Q} - \omega_{j_P} \leq p_{j_P} - p_{j_Q} + \gamma_{p,i_Q},$$

$$\omega_{l_Q} - \omega_{j_P} \leq p_{j_P} - p_{j_Q} + \gamma_{p,i_Q},$$

$$\omega_{l_Q} - \omega_{j_P} \leq p_{j_P} - p_{j_Q} + \gamma_{p,i_Q},$$

$$\omega_{l_Q} - \omega_{j_P} \leq p_{j_P} - p_{j_Q} + \gamma_{p,i_Q},$$

$$\omega_{l_Q} - \omega_{j_Q} \leq q_{j_Q} - q_{i_Q} \leq \alpha_q,$$

$$\omega_{j_Q} - \omega_{i_Q} \leq q_{i_Q} - q_{i_Q} \leq \alpha_q,$$

$$\omega_{j_P} - \omega_{j_Q} \leq q_{j_Q} - q_{j_Q} + \beta_q,$$

$$\omega_{l_Q} - \omega_{l_Q} \leq q_{j_Q} - q_{j_P} + \gamma_{q,i_P},$$

$$\omega_{l_Q} - \omega_{l_Q} \leq q_{j_Q} - q_{j_P} + \gamma_{q,i_P},$$

$$\omega_{l_Q} - \omega_{l_Q} \leq q_{j_Q} - q_{j_P} + \gamma_{q,i_P},$$

$$\omega_{l_Q} - \omega_{l_Q} \leq q_{j_Q} - q_{j_P} + \gamma_{q,i_P},$$

$$\omega_{l_Q} - \omega_{l_Q} \leq q_{j_Q} - q_{j_P} + \gamma_{q,i_P},$$

$$\omega_{l_Q} - \omega_{l_Q} \leq q_{j_Q} - q_{j_P} + \gamma_{q,i_P},$$

$$\omega_{l_Q} - \omega_{l_Q} \leq q_{j_Q} - q_{j_P} + \gamma_{q,i_P},$$

$$\omega_{l_Q} - \omega_{l_Q} \leq q_{j_Q} - q_{j_P} + \gamma_{q,i_P},$$

$$\omega_{l_Q} - \omega_{l_Q} \leq q_{j_Q} - q_{j_P} + \gamma_{q,i_P},$$

$$\omega_{l_Q} - \omega_{l_Q} \leq q_{j_Q} - q_{j_P} + \gamma_{q,i_P},$$

$$\omega_{l_Q} - \omega_{l_Q} \leq q_{j_Q} - q_{j_P} + \gamma_{q,i_P},$$

$$\omega_{l_Q} - \omega_{l_Q} \leq q_{j_Q} - q_{j_Q} + \beta_q,$$

$$\omega_{l_Q} - \omega_{l_Q} \leq q_{j_Q} - q_{j_Q} + \beta_q,$$

$$\omega_{l_Q} - \omega_{l_Q} \leq q_{j_Q} - q_{j_Q} + \beta_q,$$

$$\omega_{l_Q} - \omega_{l_Q} \leq q_{j_Q} - q_{j_Q} + \beta_q,$$

$$\omega_{l_Q} - \omega_{l_Q} \leq q_{l_Q} - q_{l_Q} - \omega_{l_Q} \leq q_{l_Q} - \omega_{l_Q} \leq$$

5. Algorithms. In this section, we develop Algorithms 1–4 according to the simplified linear programmings (**LP 1**)–(**LP 4**) respectively for computing an optimal tropical hyperplane, which separates two categories of phylogenetic trees. More details on the performance of these algorithms can be found in Section 6.

(LP 4)

 $(\forall l \neq i_P, j, i_Q).$

Briefly, the input of each algorithm includes a pair of sets P and Q ($P \cap Q = \emptyset$ and |P| = |Q| = n), a test set T and indices i_P, j_P, i_Q, j_Q for formulating the corresponding

linear programming. As what has been defined in Section 4, the sets P and Q are associated with a training dataset $\{(x^{(1)},y_1),\ldots,(x^{(2n)},y_{2n})\}\subset \mathbb{R}^d/\mathbb{R}\mathbf{1}\times\{0,1\}$ such that if $y_k=0$, then $x^{(k)}\in P$ and if $y_k=1$, then $x^{(k)}\in Q$. Here, in these algorithms, we simply call P and Q training sets. The test set T is a finite subset of $\mathbb{R}^d/\mathbb{R}\mathbf{1}$. The indices i_P,j_P,i_Q,j_Q are all from $\{1,\ldots,d\}$ and they satisfy $i_P\neq j_P,i_Q\neq j_Q$, and $i_P\neq i_Q$. There are two main steps in each algorithm:

Step 1. In Algorithms 1–4, for the input sets P and Q and indices i_P, j_P, i_Q, j_Q , we solve the corresponding linear programming ((**LP 1**)–(**LP 4**) respectively) and obtain the normal vector ω of an optimal tropical hyperplane, which separates the two categories of data P and Q.

Step 2. After that, for each point t from the test set T, we add t into the set \tilde{P} or \tilde{Q} (that means we classify the point t as the category P or Q) according to which sector of H_{ω} the point t is located in. As a result, the test set T will be divided into two subsets \tilde{P} and \tilde{Q} , and the output of each algorithm is the optimal normal vector ω and a partition of the test set: \tilde{P} and \tilde{Q} .

Below, we give more details for the above Step 2. The key of this step is to decide which category a point t from the test set should go once we have the optimal H_{ω} solved from the linear programming. The point t might be located in a closed sector, or on an intersection of many different closed sectors of H_{ω} (in comparison, for a soft margin classical SVM, a point from the test set might be simply in one of two open half-spaces determined by an optimal hyperplane, or on the hyperplane). Remark that for a tropical hyperplane in $\mathbb{R}^d/\mathbb{R}1$, there are d closed sectors and $2^d - d - 1$ possible intersections of different closed sectors. So far, we do not prove any criteria on how to classify a point according to its location. Here, according to substantial experiments on simulated data generated by the multispecies coalescent process, we propose an effective strategy in Algorithms 1-4 as follows. Since our input training data P and Q are generated by the multispecies coalescent process, we also input two numbers C and η to these algorithms, where C denotes the ratio of the depth of the species tree to the effective population size in the multispecies coalescent process (see (31) in Section 6), and η is a threshold (experiments show that a real number between 4 and 5 is a good choice for η). In each algorithm, for the input data P and Q, we provide two ways to classify a point from the test set according to the relative values of C and η . For instance, in Algorithm 3, the variable \mathcal{I}^* in Line 6 has 4 possible values: $\{k_1, k_2\}, \{k_1\}, \{k_2\}, \text{ or } \emptyset$. That respectively means the current point $t\in T$ read by Line 4 is located on the intersection of $\overline{S}^{k_1}_{\omega}$ and $\overline{S}^{k_2}_{\omega}$, in the difference $\overline{S}^{k_2}_{\omega}\backslash \overline{S}^{k_2}_{\omega}$, or other cases. When the input C is not larger than the input η , we apply one method to classify t (see Lines 8–9), and when Cis larger than η , we apply another method (see Lines 11–12). The other three algorithms are similarly designed. Experimental results show that our algorithms give good accuracy rate for random simulated data (see Figure 6 in Section 6).

6. Implementation and Experiment. In this section, we apply Algorithms 1–4 implemented in R (see "Algorithm 1. R"-"Algorithm 4. R" in Table 2) and a classical SVM in the R package e1071 [9] to simulated data sets of gene trees generated by the multispecies coalescent process.

First, we describe how we generated the simulated data. We set the parameters for the multispecies coalescent process, species depth (Depth) under the multispecies coalescent model and effective population size (Population) as:

$$(31) Depth = Population \times C,$$

where C is a constant, which takes a given value from

$$\{0.2, 0.4, 0.6, 0.8, 1, 1.2, 2.4, 3.6, 4.8, 6, 8, 10\}.$$

Algorithm 1: Tropical Classifier via LP 1

```
input: Training sets: P,Q; Test set: T; Indices: pairwise distinct i_P,i_Q,j_P,j_Q; Threshold: \eta>0; Parameter: C>0 (for the multispecies
                                              coalescent process)
                output: Optimal normal vector: \omega; A partition of T: \tilde{P}, \tilde{Q} such that \tilde{P} \cup \tilde{Q} = T and \tilde{P} \cap \tilde{Q} = \emptyset
    1 Solve the linear programming (LP 1) for input data sets P,Q and indices i_P,i_Q,j_P,j_Q
               \omega \leftarrow optimal \omega such that the objective function in (LP 1) reaches its optimal value
                \tilde{P} \leftarrow \emptyset, \tilde{Q} \leftarrow \emptyset
    4 for each t \in T do
                                       \begin{array}{l} \mathcal{I} \\ \mathcal{I} \leftarrow \text{the set of indices } \{i | \omega_i + t_i = \max\{\omega_k + t_k | 1 \leq k \leq d\}, 1 \leq i \leq d\} \\ \mathcal{I}^* \leftarrow \mathcal{I} \cap \{i_P, i_Q, j_P, j_Q\} \end{array}
                                        if C < \eta then
                                                                \overset{-}{\text{if}} \, \mathcal{I}^* = \{i_P\}, \{j_P\}, \{i_P, j_P\}, \{i_P, i_Q\}, \{j_P, i_Q\}, \{j_P, j_Q\}, \{j_P, i_Q, j_Q\}, \text{ or } \{i_P, j_P, i_Q, j_Q\} \text{ then } \text{Add } t \text{ into } \tilde{P} \} 
                                                              \text{if } \mathcal{I}^* = \{i_Q\}, \{j_Q\}, \{i_Q, j_Q\}, \{i_P, j_Q\}, \{i_P, j_P, i_Q\}, \{i_P, j_P, j_Q\}, \{i_P, i_Q, j_Q\}, \text{or } \emptyset \text{ then } \text{Add } t \text{ into } \tilde{Q} \}
    9
 10
11
                                                               \text{if } \mathcal{I}^* = \{i_P\}, \{j_P\}, \{i_P, j_P\}, \{i_P, i_Q\}, \{j_P, j_Q\}, \{i_P, i_Q, j_Q\}, \{j_P, i_Q, j_Q\}, \text{or } \{i_P, j_P, i_Q, j_Q\} \text{ then } \mathsf{Add} \ t \text{ into } \tilde{P} = \{i_P\}, \{i
                                                               \text{if } \mathcal{I}^* = \{i_Q\}, \{j_Q\}, \{i_Q, j_Q\}, \{i_P, j_Q\}, \{j_P, i_Q\}, \{i_P, j_P, i_Q\}, \{i_P, j_P, j_Q\}, \text{or } \emptyset \text{ then } \text{Add } t \text{ into } \tilde{Q} \}
13 return \omega, \tilde{P}, \tilde{Q}
```

Algorithm 2: Tropical Classifier via LP 2

```
input: Training sets: P, Q; Test set: T; Indices: pairwise distinct i_P, i_Q, j_P (j_Q = i_P); Threshold: \eta > 0; Parameter: C > 0 (for the multispecies
                   coalescent process)
  output: Optimal normal vector: \omega; A partition of T: \tilde{P}, \tilde{Q} such that \tilde{P} \cup \tilde{Q} = T and \tilde{P} \cap \tilde{Q} = \emptyset

1 Solve the linear programming (LP 2) for input data sets P, Q and indices i_P, i_Q, j_P
      \omega \leftarrow optimal \omega such that the objective function in (LP 2) reaches its optimal value
       \tilde{P} \leftarrow \emptyset, \quad \tilde{Q} \leftarrow \emptyset
      for each t \in T do
                  \mathcal{I} \leftarrow \text{the set of indices } \{i|\omega_i + t_i = \max\{\omega_k + t_k | 1 \leq k \leq d\}, 1 \leq i \leq d\}   \mathcal{I}^* \leftarrow \mathcal{I} \cap \{i_P, i_Q, j_P\} 
                 if C \leq \eta then
                           if \mathcal{I}^*=\{i_P\},\{j_P\},\{i_Q\}, or \{i_Q,j_P\} then Add t into \tilde{P}
                          if \mathcal{I}^*=\{i_P,j_P\},\{i_P,i_Q\},\{i_P,i_Q,j_P\}, or \emptyset then Add t into \tilde{Q}
  9
10
                           if \mathcal{I}^*=\{i_P\},\{i_P,j_P\},\{i_P,i_Q,j_P\}, or \emptyset then Add t into \tilde{P}
11
12
                           if \mathcal{I}^*=\{j_P\},\{i_Q\},\{i_P,i_Q\}, or \{i_Q,j_P\} then \operatorname{Add}\,t into \tilde{Q}
13 return \omega, \tilde{P}, \tilde{Q}
```

Algorithm 3: Tropical Classifier via LP 3

```
input : Training sets: P, Q; Test set: T; Indices: distinct k_1, k_2 (i_P = j_Q = k_1, i_Q = j_P = k_2); Threshold: \eta > 0; Parameter: C > 0 (for the multispecies coalescent process)

output: Optimal normal vector: \omega; A partition of T: \tilde{P}, \tilde{Q} such that \tilde{P} \cup \tilde{Q} = T and \tilde{P} \cap \tilde{Q} = \emptyset

1 Solve the linear programming (LP 3) for input data sets P, Q and indices k_1, k_2

\omega \leftarrow optimal \omega such that the objective function in (LP 3) reaches its optimal value

3 \tilde{P} \leftarrow \emptyset, \tilde{Q} \leftarrow \emptyset

4 for each t \in T do

5 \mathcal{I} \leftarrow the set of indices \{i|\omega_i + t_i = \max\{\omega_k + t_k | 1 \le k \le d\}, 1 \le i \le d\}

7 i if C \le \eta then

if \mathcal{I}^* = \{k_1\}, or \{k_1, k_2\} then Add t into \tilde{P}

if C > \eta then

if \mathcal{I}^* = \{k_2\}, or \emptyset then Add t into \tilde{Q}

if C > \eta then

if \mathcal{I}^* = \{k_1\}, or \emptyset then Add t into \tilde{Q}

if C > \eta then Add t into \tilde{Q}

if C > \eta then Add t into \tilde{Q}
```

In this simulation studies, we fixed Population = 10,000 and determine Depth by Equation (31). For each value of C, we generate a pair of simulated data sets P and Q by the following steps:

- 1. We generate 100 species trees with 5 leaves under the Yule process by Mesquite [7].
- 2. Given a species tree generated in Step 1, we generate 100 gene trees with 5 leaves each under the coalescent model. We set P a set of these 100 gene trees.

Algorithm 4: Tropical Classifier via LP 4

```
\begin{array}{ll} \text{input}: \text{Training sets: } P, Q; \text{ Test set: } T; \text{ Indices: pairwise distinct } i_P, i_Q, j \ (j_P = j_Q = j); \text{ Threshold: } \eta > 0; \text{ Parameter: } C > 0 \ (\text{for the multispecies coalescent process})} \\ \text{output: Optimal normal vector: } \omega; \text{ A partition of } T : \tilde{P}, \tilde{Q} \text{ such that } \tilde{P} \cup \tilde{Q} = T \text{ and } \tilde{P} \cap \tilde{Q} = \emptyset \\ \text{Solve the linear programming } (\mathbf{LP4}) \text{ for input data sets } P, Q \text{ and indices } i_P, i_Q, j \\ 2 \quad \omega \leftarrow \text{ optimal } \omega \text{ such that the objective function in } (\mathbf{LP4}) \text{ reaches its optimal value} \\ 3 \quad \tilde{P} \leftarrow \emptyset, \quad \tilde{Q} \leftarrow \emptyset \\ 4 \quad \text{for } each \ t \in T \text{ do} \\ 5 \quad \mathcal{I} \leftarrow \text{ the set of indices } \{i|\omega_i + t_i = \max\{\omega_k + t_k | 1 \leq k \leq d\}, 1 \leq i \leq d\} \\ 6 \quad \mathcal{I}^* \leftarrow \mathcal{I} \cap \{i_P, i_Q, j\} \\ 6 \quad if \quad \mathcal{I}^* \leftarrow \mathcal{I} \cap \{i_P, i_Q, j\} \\ 7 \quad if \quad C \leq \eta \text{ then} \\ & \quad | \quad \text{if } \mathcal{I}^* = \{i_Q\}, \{i_P, i_Q\}, \{i_P, j\}, \text{ or } \{j\} \text{ then Add } t \text{ into } \tilde{P} \\ 9 \quad | \quad \text{if } \mathcal{I}^* = \{i_Q\}, \{i_P, i_Q\}, \{i_P, i_Q, j\}, \text{ or } \emptyset \text{ then Add } t \text{ into } \tilde{Q} \\ 10 \quad | \quad \text{if } \mathcal{I}^* = \{i_P\}, \{i_P, i_Q\}, \{i_P, i_Q, j\}, \text{ or } \emptyset \text{ then Add } t \text{ into } \tilde{P} \\ 11 \quad | \quad \text{if } \mathcal{I}^* = \{i_Q\}, \{i_P, j\}, \{i_Q, j\}, \text{ or } \emptyset \text{ then Add } t \text{ into } \tilde{Q} \\ 13 \quad \text{return } \omega, \tilde{P}, \tilde{Q} \\ \end{cases}
```

- 3. By repeating Step 2 with another species tree generated in Step 1, we obtain another set of 100 gene trees and we set this set of gene trees Q.
- 4. We convert gene trees in P generated by Step 2 and gene trees in Q generated by Step 3 into ultrametrics of length $\binom{5}{2} = 10$ by the R package ape [13].

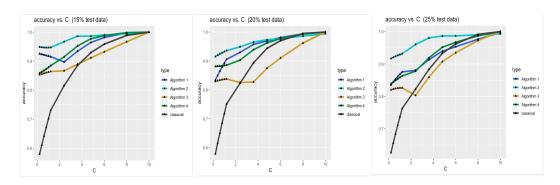


FIG 6. Accuracy rates for different proportions of points: 15%, 20% and 25%, respectively. The y-axis represents the accuracy rates. All of them are based on simulated data sets generated under the multispecies coalescent processes via Mesquite. The x-axis shows the ratios of the species depth to effective population size of the coalescent processes. We used the ggplot2 package [16] to plot them. All lines were smoothed by the Lowess function in R.

We applied (soft margin) tropical SVMs and classical SVMs to the simulated data sets generated by the procedure described above and computational results are shown in Figure 6. For each pair of sets P and Q, we chose a proportion (15%, 20%, or 25%) of random points from P and Q respectively as our test set, and the rest points in P and Q form a training dataset. To obtain the curve marked as "classical" in Figure 6, we applied classical SVMs to the simulated data sets and we recorded their accuracy rates. To obtain the curves marked as "Alogirhm 1"-"Algorithm 4" in Figure 6, for each training dataset (according to its related C), we applied Algorithms 1 to 4 respectively to obtain classifications with the test set, where the input threshold η is 4.8. Note that for each C and for each proportion (15%, 20%, or 25%), we randomly sampled the test sets 10 different times, and we recorded the best accuracy rate among the 10 times of computation. Figure 6 can be produced by running "Graph Producer.R" (see Table 2). The input training sets, test set and indices (i_P, j_P, i_Q, j_Q) of these algorithms can be found online (see the folders "Genetree Data" and "Assignment" in Table 2).

Figure 6 shows that when the value of C is small, tropical SVMs give much higher accuracy rates than that of classical SVMs. More specifically, in all three figures, all Algorithms 1–4 have much better accuracy rates than that of classical SVMs when C is between 0 and 2. And Algorithm 2 has the best accuracy rate when C is less than 6. Algorithm 3 does not behave as well as the other three Algorithms. A possible reason is that it only uses two sectors (indexed by $\{k_1, k_2\}$) to classify the training dataset, while Algorithm 1, Algorithm 2 and Algorithm 4 use four, three and three sectors (indexed by $\{i_P, i_Q, j_P, j_Q\}$, $\{i_P, j_P, i_Q\}$ and $\{i_P, i_Q, j\}$), respectively. One may ask why Algorithm 1 does not behave better than Algorithm 2 even though Algorithm 1 uses more sectors. Our explanation is that the method of classifying test points presented in Algorithm 1 (Lines 7-12) might not be the best way for the corresponding linear programming problem (LP 1).

From Figure 6, we observed that accuracy rates tend to improve as C increased in overall. This can be explained by the nature of the multispecies coalescent process. When C is small, then a gene tree generated by the coalescent process is not constrained by the tree topology of the species tree so that a gene tree becomes a random tree. Therefore, the two sets P and Q of gene trees tend to be overlapped over the space of ultrametrics. When C is large, then the tree topologies of gene trees under a fixed species tree tend to be strongly correlated. Therefore, the two sets P and Q of gene trees tend to be well separated in the space of ultrametrics.

Also, in order to show the performance of algorithms in Section 5, we recorded the computation time in seconds for each algorithm and classical SVMs shown in Table 1. Each computational time in Table 1 is the average time over 10 times of computation for the same input. Here, the input training data sets P and Q have 170 gene trees with 5 leaves in total, and the test set T have 30 gene trees. These data sets are generated by the same multispecies coalescent process (for C=10 and Population=10,000) as before.

TABLE 1
Computational time (s: second) of each method.

Algorithm 1	Algorithm 2	Algorithm 3	Algorithm 4	Classical
0.052s	0.033s	0.012s	0.037s	0.0041s

7. Discussion. Here we focused on a tropical SVM, a tropical hyperplane over the tropical projective torus, which separates data points from different categories into sectors. We formulated both hard margin and soft margin tropical SVMs as linear programming problems. For tropical SVMs, we need to go through exponentially many linear programming problems in terms of the dimension of the tropical projective torus and the sample size of the input data to separate data points. Therefore, in this paper, we explored a simper case when all points from the same category are staying in the same sector of a separating tropical hyperplane. For the hard margin tropical SVMs, we proved the necessary and sufficient conditions to separate two tropically separable sets and we showed the explicit formula of an optimal solution for a feasible linear programming problem. For soft margin tropical SVMs, we simplified the linear programming problems by studying their properties, and we developed algorithms to compute a soft margin tropical SVM from data in the tropical projective torus. We compared our methods (implemented in R) with the svm() funciton from the e1071 package [9] for the simulated data generated by the multispecies coalescent processes [8].

In general we have to go through exponentially many linear programming problems to find soft margin and hard margin tropical SVMs in our algorithms. However, we do not know exactly the time complexity of a tropical SVM.

PROBLEM 7.1. What is the time complexity of a hard margin tropical SVM over the tropical projective torus? How about the time complexity of a soft margin tropical SVM over the tropical projective torus? Is it a NP-hard problem?

In addition, in this paper, we focused on tropical SVMs over the tropical projective torus $\mathbb{R}^{\binom{N}{2}}/\mathbb{R}\mathbf{1}$ not over the space of ultrametrics. Recall that the space of ultrametrics is an union of N-2 dimensional polyhedral cones in $\mathbb{R}^{\binom{N}{2}}/\mathbb{R}\mathbf{1}$. In our simulation studies, we generated points using the multispecies coalescent model. These trees are equidistant trees and then they are converted to ultrametrics in the space of ultrametrics. Our algorithms return tropical SVMs with dimension $\binom{N}{2}-2$ over the tropical projective torus $\mathbb{R}^{\binom{N}{2}}/\mathbb{R}\mathbf{1}$ and then we used them to separate points within the space of ultrametrics, the union of N-2 dimensional polyhedral cones subset of $\mathbb{R}^{\binom{N}{2}}/\mathbb{R}\mathbf{1}$. In the previous section, our simulations showed tropical SVMs over $\mathbb{R}^{\binom{N}{2}}/\mathbb{R}\mathbf{1}$ worked very well to separate points living inside of the union of N-2 dimensional polyhedral cones while the classical SVMs did not work well. We think there must be some geometrical explanations why tropical SVMs worked well.

PROBLEM 7.2. Can we describe a tropical SVM over the tropical projective torus $\mathbb{R}^{\binom{N}{2}}/\mathbb{R}\mathbf{1}$ geometrically how it separates points in the space of ultrametrics, the union of N-2 dimensional polyhedral cones?

Also we are interested in developing algorithms to compute hard margin tropical and soft margin SVMs over the space of ultrametrics, the union of N-2 dimensional polyhedral cones, subset of the tropical projective torus $\mathbb{R}^{\binom{N}{2}}/\mathbb{R}\mathbf{1}$. Since the space of ultrametrics is a tropical linear space over the tropical projective torus $\mathbb{R}^{\binom{N}{2}}/\mathbb{R}\mathbf{1}$, tropical SVMs should be a tropical linear space with the dimension N-2. As Yoshida et. al in [17] defined a tropical principal components over the space of ultrametrics as vertices of a tropical polytope over the space of ultrametrics and Page et. al showed properties of tropical PCAs over the space of ultrametrics in [12], we might be able to define a tropical SVM over the space of ultrametrics as a tropical polytope over the space of ultrametrics.

PROBLEM 7.3. Can we define hard and soft margin tropical SVMs over the space of ultrametrics? If so then how can we formulate them as an optimization problem?

APPENDIX A: TECHNICAL DETAILS

A.1. Proof of Theorem 4.15.

PROOF. For any $p \in P$, by the assumptions $i(p) = i_P$ and $j(p) = j_P$, and by (6)–(7), we have:

$$\omega_{j_P} - \omega_{i_P} \leq p_{i_P} - p_{j_P}$$
, and $\omega_l - \omega_{j_P} \leq p_{j_P} - p_l$, $\forall l \neq i_P, j_P$.

By the assumption that the four numbers i_P, j_P, i_Q and j_Q are pairwise distinct, there exists $l \neq i_P, j_P$ such that $l = i_Q$ or $l = j_Q$. Similarly, for any $q \in Q$, by (6)–(7), we have

$$\omega_{j_Q} - \omega_{i_Q} \le q_{i_Q} - q_{j_Q}$$
, and $\omega_l - \omega_{j_Q} \le q_{j_Q} - q_l$, $\forall l \ne i_Q, j_Q$,

and there exists $l \neq i_Q, j_Q$ such that $l = i_P$ or $l = j_P$. So for any $p \in P$, we have

(32)
$$\omega_{j_P} - \omega_{i_P} \le p_{i_P} - p_{j_P}, \qquad \omega_{i_Q} - \omega_{j_P} \le p_{j_P} - p_{i_Q}, \qquad \omega_{j_Q} - \omega_{j_P} \le p_{j_P} - p_{j_Q}.$$

and for any $q \in Q$,

(35)
$$\omega_{j_Q} - \omega_{i_Q} \le q_{i_Q} - q_{j_Q}, \qquad \omega_{i_P} - \omega_{j_Q} \le q_{j_Q} - q_{i_P}, \qquad \omega_{j_P} - \omega_{j_Q} \le q_{j_Q} - q_{j_P}.$$

By adding (33) and (35), we have

(38)
$$\omega_{j_Q} - \omega_{j_P} \le \min_{q \in Q} \{ q_{i_Q} - q_{j_Q} \} + \min_{p \in P} \{ p_{j_P} - p_{i_Q} \}.$$

By adding (32) and (36), we have

(39)
$$\max_{p \in P} \{ p_{j_P} - p_{i_P} \} + \max_{q \in Q} \{ q_{i_P} - q_{j_Q} \} \le \omega_{j_Q} - \omega_{j_P}.$$

By (34), (37), (38) and (39), the inequality (8) holds. Therefore, if the linear programming (4)–(7) has a feasible solution, then we have (8).

On the other hand, if we have (8), then there exist real numbers ω_{j_Q} and ω_{j_P} such that the inequalities (34), (37), (38) and (39) hold. Notice that the inequality (38) is equivalent to

$$\omega_{j_Q} - \min_{q \in Q} \{q_{i_Q} - q_{j_Q}\} \le \omega_{j_P} + \min_{p \in P} \{p_{j_P} - p_{i_Q}\}.$$

So, there exists a number $\omega_{i_{\mathcal{O}}}$ such that

(40)
$$\omega_{j_Q} - \min_{q \in Q} \{q_{i_Q} - q_{j_Q}\} \le \omega_{i_Q},$$
 (41) $\omega_{i_Q} \le \omega_{j_P} + \min_{p \in P} \{p_{j_P} - p_{i_Q}\}.$

Symmetrically, the inequality (39) is equivalent to

$$\max_{p \in P} \{p_{j_P} - p_{i_P}\} + \omega_{j_P} \le \omega_{j_Q} - \max_{q \in Q} \{q_{i_P} - q_{j_Q}\}.$$

So, there exists a number ω_{i_P} such that

(42)
$$\max_{p \in P} \{ p_{j_P} - p_{i_P} \} + \omega_{j_P} \le \omega_{i_P}, \qquad (43) \qquad \omega_{i_P} \le \omega_{j_Q} - \max_{q \in Q} \{ q_{i_P} - q_{j_Q} \}.$$

The inequality (42) can be rewritten as

(44)
$$\max_{p \in P} \{ p_{j_P} - p_{i_P} \} \le \omega_{i_P} - \omega_{j_P} \iff \omega_{j_P} - \omega_{i_P} \le \min_{p \in P} \{ p_{i_P} - p_{j_P} \}.$$

The inequality (43) can be rewritten as

(45)
$$\omega_{i_P} - \omega_{j_Q} \le -\max_{a \in Q} \{q_{i_P} - q_{j_Q}\} \iff \omega_{i_P} - \omega_{j_Q} \le \min_{a \in Q} \{q_{j_Q} - q_{i_P}\}.$$

By (40) and (44), the inequality (6) holds. By (34), (37), (41) and (45), the inequality (7) holds for $l=i_Q,j_Q$ when $\xi\in P$, or for $l=i_P,j_P$ when $\xi\in Q$. For $l\neq i_Q,j_Q$ when $\xi\in P$, or for $l\neq i_P,j_P$ when $\xi\in Q$, there always exist sufficiently small numbers for ω_l such that the inequality (7) holds. So the inequality (8) guarantees the feasibility of the inequalities (6) and (7). Notice that once (6) and (7) are feasible, there is always a non-negative number z such that (5) holds. So, if we have (8), then the linear programming (4)–(7) has a feasible solution.

If a feasible solution exists, then by (5), for any feasible solution $(\omega; z)$,

(46)
$$z \leq \min_{p \in P} \{ p_{i_P} - p_{j_P} \} + \omega_{i_P} - \omega_{j_P}, \ z \leq \min_{q \in Q} \{ q_{i_Q} - q_{j_Q} \} + \omega_{i_Q} - \omega_{j_Q}.$$

So, by (33) and (36), and by summing up the above two inequalities, we have

$$(47) 2z \leq \min_{p \in P} \{p_{i_{P}} - p_{j_{P}}\} + \min_{q \in Q} \{q_{i_{Q}} - q_{j_{Q}}\} + \omega_{i_{P}} - \omega_{j_{P}} + \omega_{i_{Q}} - \omega_{j_{Q}}$$

$$= \min_{p \in P} \{p_{i_{P}} - p_{j_{P}}\} + \min_{q \in Q} \{q_{i_{Q}} - q_{j_{Q}}\} + (\omega_{i_{Q}} - \omega_{j_{P}}) + (\omega_{i_{P}} - \omega_{j_{Q}})$$

$$\leq \min_{p \in P} \{p_{i_{P}} - p_{j_{P}}\} + \min_{q \in Q} \{q_{i_{Q}} - q_{j_{Q}}\} + \min_{p \in P} \{p_{j_{P}} - p_{i_{Q}}\} + \min_{q \in Q} \{q_{j_{Q}} - q_{i_{P}}\}$$

$$= A + D + B + E.$$

Also, by (34), (36) and the first inequality in (46), we have

(49)
$$z \leq \min_{p \in P} \{p_{i_{P}} - p_{j_{P}}\} + \omega_{i_{P}} - \omega_{j_{P}}$$

$$= \min_{p \in P} \{p_{i_{P}} - p_{j_{P}}\} + \omega_{i_{P}} - \omega_{j_{Q}} + \omega_{j_{Q}} - \omega_{j_{P}}$$

$$= \min_{p \in P} \{p_{i_{P}} - p_{j_{P}}\} + (\omega_{j_{Q}} - \omega_{j_{P}}) + (\omega_{i_{P}} - \omega_{j_{Q}})$$

$$\leq \min_{p \in P} \{p_{i_{P}} - p_{j_{P}}\} + \min_{p \in P} \{p_{j_{P}} - p_{j_{Q}}\} + \min_{q \in Q} \{q_{j_{Q}} - q_{i_{P}}\} = A + C + E.$$
(50)

Symmetrically, by (33), (37) and the second inequality in (46), we have

(51)
$$z \leq \min_{q \in Q} \{q_{i_Q} - q_{j_Q}\} + \omega_{i_Q} - \omega_{j_Q}$$
$$= \min_{q \in Q} \{q_{i_Q} - q_{j_Q}\} + (\omega_{i_Q} - \omega_{j_P}) + (\omega_{j_P} - \omega_{j_Q})$$
$$\leq \min_{q \in Q} \{q_{i_Q} - q_{j_Q}\} + \min_{p \in P} \{p_{j_P} - p_{i_Q}\} + \min_{q \in Q} \{q_{j_Q} - q_{j_P}\} = D + B + F.$$

Hence, all the values $\frac{1}{2}(A+B+D+E)$, A+C+E and B+D+F are upper bounds for z.

If $\frac{1}{2}(A+B+D+E) \leq \min\{A+C+E,B+D+F\}$, then we can choose a feasible ω such that

$$\omega_{i_{Q}} - \omega_{j_{P}} = -B, \ \omega_{i_{P}} - \omega_{j_{Q}} = -E,$$

$$\omega_{j_{P}} - \omega_{i_{P}} = \frac{1}{2} (A - B - D - E), \ \omega_{j_{Q}} - \omega_{i_{Q}} = \frac{1}{2} (D - A - B - E)$$

which imply $\omega_{j_Q} - \omega_{j_P} = \frac{1}{2} (B + D - E - A)$. For this ω , the equalities in (46), (47) and (48) hold, and z reaches its optimal value $\frac{1}{2} (A + B + D + E)$.

If $A+C+E < \min\{\frac{1}{2}(A+B+D+E), B+D+F\}$, then we can choose a feasible ω such that

$$\omega_{j_Q} - \omega_{j_P} = C$$
, and $\omega_{i_P} - \omega_{j_Q} = E$,

which imply $\omega_{j_P} - \omega_{i_P} = -C - E$. For this ω , the equalities in (49) and (50) hold, and z reaches its optimal value A + C + E. Symmetrically, if

$$B+D+F < \min\{\frac{1}{2}(A+B+D+E), A+C+E\},\$$

then we can choose a feasible ω such that

$$\omega_{j_P} - \omega_{j_Q} = F$$
, and $\omega_{i_Q} - \omega_{j_P} = B$,

which imply $\omega_{j_Q} - \omega_{i_Q} = -B - F$. For this ω , the equalities in (51) and (52) hold, and z reaches its optimal value B + D + F. \square

A.2. Proof of Theorem 4.16.

PROOF. We only need to prove part (i) since part (ii) can be symmetrically argued. For any $p \in P$, by the assumptions $i(p) = i_P$ and $j(p) = j_P$, and by (6)–(7), we have:

$$\omega_{j_P} - \omega_{i_P} \leq p_{i_P} - p_{j_P}$$
, and $\omega_l - \omega_{j_P} \leq p_{j_P} - p_l$, $\forall l \neq i_P, j_P$.

By (2), $i_P \neq i_Q$. Note that we assume $i_Q \neq j_P$. So, there exists $l \neq i_P, j_P$ such that $l = i_Q$. For any $q \in Q$, by (6)–(7), we have

$$\omega_{j_Q} - \omega_{i_Q} \le q_{i_Q} - q_{j_Q}$$
, and $\omega_l - \omega_{j_Q} \le q_{j_Q} - q_l$, $\forall l \ne i_Q, j_Q$.

By the definition of i(p) and j(p), we have $i_P \neq j_P$. So we have $j_Q \neq j_P$ since we assume that $i_P = j_Q$. Notice again that we assume $i_Q \neq j_P$. Hence, there exists $l \neq i_Q, j_Q$ such that $l = j_P$. So, for any $p \in P$,

(53)
$$\omega_{j_P} - \omega_{i_P} \le p_{i_P} - p_{j_P},$$
 (54) $\omega_{i_Q} - \omega_{j_P} \le p_{j_P} - p_{i_Q},$

and for any $q \in Q$,

(55)
$$\omega_{j_O} - \omega_{i_O} \le q_{i_O} - q_{j_O},$$
 (56) $\omega_{j_P} - \omega_{j_O} \le q_{j_O} - q_{j_P}.$

If $i_P = j_Q$, then by (53) and (56), we have

(57)
$$\max_{\xi \in P \cup Q} \{\xi_{j_P} - \xi_{i_P}\} \leq \omega_{i_P} - \omega_{j_P}.$$

If $i_P = j_Q$, then by adding (54) and (55), we have

(58)
$$\omega_{i_P} - \omega_{j_P} \le \min_{p \in P} \{ p_{j_P} - p_{i_Q} \} + \min_{q \in Q} \{ q_{i_Q} - q_{i_P} \}.$$

So, if $i_P = j_Q$, then by (57) and (58), we have (11).

On the other hand, if we have (11), then there exist real numbers ω_{i_P} and ω_{j_P} such that (57) and (58) hold. By (57), we have (53) and (56). Let $\omega_{i_Q} = \omega_{i_P} + \min_{p \in P} \{p_{j_P} - p_{i_Q}\}$. Then we have the inequality (54), and by (58), we have

$$\max_{q \in Q} \{q_{i_P} - q_{i_Q}\} \le \omega_{i_Q} - \omega_{i_P},$$

which is equivalent to (55). By (53), (54), (55) and (56), the inequality (6) holds, and the the inequality (7) holds for $l=i_Q$ when $\xi\in P$, or for $l=j_P$ when $\xi\in Q$. For $l\neq i_Q$ when $\xi\in P$, or for $l\neq j_P$ when $\xi\in Q$, there always exist sufficiently small numbers for ω_l such that the inequality (7) holds. So the inequality (11) guarantees the feasibility of the inequalities (6) and (7). Notice that once (6) and (7) are feasible, there is always a non-negative number z such that (5) holds. So, if we have (11), then the linear programming (4)–(7) has a feasible solution.

If a feasible solution exists, then by (5),

(59)
$$z \leq \min_{p \in P} \{ p_{i_P} - p_{j_P} \} + \omega_{i_P} - \omega_{j_P}, \ z \leq \min_{q \in Q} \{ q_{i_Q} - q_{j_Q} \} + \omega_{i_Q} - \omega_{j_Q}.$$

Note $i_P = j_Q$. So, by summing up the above two inequalities and by (54),

(60)
$$2z \le \min_{p \in P} \{p_{i_P} - p_{j_P}\} + \min_{q \in Q} \{q_{i_Q} - q_{j_Q}\} + \omega_{i_Q} - \omega_{j_P}$$

(61)
$$\leq \min_{p \in P} \{ p_{i_P} - p_{j_P} \} + \min_{q \in Q} \{ q_{i_Q} - q_{j_Q} \} + \min_{p \in P} \{ p_{j_P} - p_{i_Q} \} = A' + C + B.$$

Also, by (54), (57) and the second inequality in (59), we have

(62)
$$z \leq \min_{q \in Q} \{q_{i_{Q}} - q_{j_{Q}}\} + \omega_{i_{Q}} - \omega_{j_{Q}}$$

$$= \min_{q \in Q} \{q_{i_{Q}} - q_{j_{Q}}\} + \omega_{i_{Q}} - \omega_{j_{P}} + \omega_{j_{P}} - \omega_{j_{Q}}$$

$$= \min_{q \in Q} \{q_{i_{Q}} - q_{j_{Q}}\} + (\omega_{i_{Q}} - \omega_{j_{P}}) + (\omega_{j_{P}} - \omega_{i_{P}})$$

$$\leq \min_{q \in Q} \{q_{i_{Q}} - q_{j_{Q}}\} + \min_{p \in P} \{p_{j_{P}} - p_{i_{Q}}\} + \min_{\xi \in P \cup Q} \{\xi_{i_{P}} - \xi_{j_{P}}\} = C + B + A.$$

Hence, both values $\frac{1}{2}(A'+B+C)$ and A+B+C are upper bounds for z.

If $\frac{1}{2}(A'+B+C) \leq A+B+C$, then we can choose a feasible ω such that

$$\omega_{i_P}-\omega_{j_P}=\frac{1}{2}\left(B+C-A'\right), \text{ and } \omega_{i_Q}=\omega_{j_P}+B,$$

which imply $\omega_{i_Q} - \omega_{j_Q} = \frac{1}{2} (A' + B - C)$. For this ω , the equalities in (59)–(61) hold, and z reaches its optimal value $\frac{1}{2} (A' + B + C)$.

If $A+B+C<\frac{1}{2}(A'+B+C)$, then we can choose a feasible ω such that

$$\omega_{i_O} - \omega_{j_O} = A + B$$
, and $\omega_{i_O} = \omega_{j_P} + B$,

which imply $\omega_{i_P} - \omega_{j_P} = -A$. For this ω , the equalities in (62)–(63) hold, and z reaches its optimal value A + B + C. \square

A.3. Proof of Theorem 4.17.

PROOF. For any $p \in P$, and for any $q \in Q$, by the assumptions $i(p) = j(q) = k_1$ and $i(q) = j(p) = k_2$, and by (6), we have:

$$\omega_{k_2} - \omega_{k_1} \le p_{k_1} - p_{k_2}$$
, and $\omega_{k_1} - \omega_{k_2} \le q_{k_2} - q_{k_1}$

Therefore,

(64)
$$\max_{p \in P} \{ p_{k_2} - p_{k_1} \} \le \omega_{k_1} - \omega_{k_2} \le \min_{q \in Q} \{ q_{k_2} - q_{k_1} \}.$$

So if the linear programming (4)–(7) has a feasible solution, then we have (13).

On the other hand, if we have (13), then there exist real numbers ω_{k_1} and ω_{k_2} such that (64), and hence (6) holds. For $l \neq k_1, k_2$, there always exist sufficiently small numbers for ω_l such that the inequality (7) holds. So inequalities (13) guarantees the feasibility of the inequalities (6) and (7). Notice that once (6) and (7) are feasible, there is always a non-negative number z such that (5) holds. So, if we have (13), then the linear programming (4)–(7) has a feasible solution.

If a feasible solution exists, then by (5),

(65)
$$z \leq \min_{p \in P} \{ p_{k_1} - p_{k_2} \} + \omega_{k_1} - \omega_{k_2}, \ z \leq \min_{q \in Q} \{ q_{k_2} - q_{k_1} \} + \omega_{k_2} - \omega_{k_1}.$$

By summing up the above two inequalities,

$$2z \leq \min_{p \in P} \{p_{k_1} - p_{k_2}\} + \min_{q \in Q} \{q_{k_2} - q_{k_1}\}.$$

So the value (14) is an upper bound for z. Note that we can choose a feasible ω such that

$$\omega_{k_1} - \omega_{k_2} = \frac{1}{2} \left(\min_{q \in Q} \{ q_{k_2} - q_{k_1} \} + \max_{p \in P} \{ p_{k_2} - p_{k_1} \} \right),$$

which satisfies the inequality (64). For this ω , the equalities in (65) hold, and z reaches its the optimal value (14). \square

A.4. Proof of Theorem 4.18.

PROOF. For any $p \in P$, by the assumptions $i(p) = i_P$ and j(p) = j, and by (6)–(7), we have:

$$\omega_j - \omega_{i_P} \le p_{i_P} - p_j$$
, and $\omega_l - \omega_j \le p_j - p_l$, $\forall l \ne i_P, j$.

By (2), $i_P \neq i_Q$. By the definition of i(q) and j(q), $i(q) \neq j(q)$, and hence $i_Q \neq j$. So, there exists $l \neq i_P$, j such that $l = i_Q$. Similarly, for any $q \in Q$, we have

$$\omega_j - \omega_{i_Q} \le q_{i_Q} - q_j$$
, and $\omega_l - \omega_j \le q_j - q_l$, $\forall l \ne i_Q, j$,

and there exists $l \neq i_O$, j such that $l = i_P$. So we have

(66)
$$\forall p \in P, \ \omega_j - \omega_{i_P} \leq p_{i_P} - p_j, \text{ and } \omega_{i_Q} - \omega_j \leq p_j - p_{i_Q},$$

and

(67)
$$\forall q \in Q, \ \omega_j - \omega_{i_Q} \le q_{i_Q} - q_j, \text{ and } \omega_{i_P} - \omega_j \le q_j - q_{i_P}.$$

Therefore,

(68)
$$\max_{q \in Q} \{q_{i_P} - q_j\} \le \omega_j - \omega_{i_P} \le \min_{p \in P} \{p_{i_P} - p_j\}$$

and

(69)
$$\max_{p \in P} \{ p_{i_Q} - p_j \} \le \omega_j - \omega_{i_Q} \le \min_{q \in Q} \{ q_{i_Q} - q_j \}.$$

So, if the linear programming (4)–(7) has a feasible solution, then we have (15) and (16).

On the other hand, if we have (15) and (16), then there exist real numbers ω_j, ω_{i_P} and ω_{i_Q} such that (68) and (69) hold, and hence (66) and (67) hold. For $l \neq i_P, j, i_Q$, there always exist sufficiently small numbers for ω_l such that the inequality (7) holds. So inequalities (15) and (16) guarantee the feasibility of the inequalities (6) and (7). Notice that once (6) and (7) are feasible, there is always a non-negative number z such that (5) holds. So, if we have (15) and (16), then the linear programming (4)–(7) has a feasible solution.

If a feasible solution exists, then by (5) and the first inequality in (68),

$$z \leq \min_{p \in P} \{p_{i_P} - p_j\} + \omega_{i_P} - \omega_j \leq \min_{p \in P} \{p_{i_P} - p_j\} + \min_{q \in Q} \{q_j - q_{i_P}\}, \text{ and }$$

by (5) and the first inequality in (69),

$$z \le \min_{q \in Q} \{q_{i_Q} - q_j\} + \omega_{i_Q} - \omega_j \le \min_{q \in Q} \{q_{i_Q} - q_j\} + \min_{p \in P} \{p_j - p_{i_Q}\}.$$

So the maximum z is given by (17), and this optimal value is reached when either $\omega_{i_P}-\omega_j=\min_{q\in Q}\{q_j-q_{i_P}\}$, or $\omega_{i_Q}-\omega_j=\min_{p\in P}\{p_j-p_{i_Q}\}$. \square

APPENDIX B: FILES IN THE ONLINE REPOSITORY

Table 2 lists all files at the online repository: https://github.com/HoujieWang/Tropical-SVM

TABLE 2
Supporting Information files

Name	File Type	Results
unbounded.RData	RData	Remark 4.23
Algorithm1.R	R	Algorithm 1
Algorithm2.R	R	Algorithm 2
Algorithm3.R	R	Algorithm 3
Algorithm4.R	R	Algorithm 4
graph producer.R	R	Figure 6
Genetree Data	folder	Figure 6
Genetree Data/data_15%.RData	R Data	Figure 6
Genetree Data/data_20%.RData	R Data	Figure 6
Genetree Data/data_25%.RData	R Data	Figure 6
Assignment	folder	Figure 6
Assignment/asgn_1_15%.RData	R Data	Figure 6
Assignment/asgn_2_15%.RData	R Data	Figure 6
Assignment/asgn_3_15%.RData	R Data	Figure 6
Assignment/asgn_4_15%.RData	R Data	Figure 6
Assignment/asgn_1_20%.RData	R Data	Figure 6
Assignment/asgn_2_20%.RData	R Data	Figure 6
Assignment/asgn_3_20%.RData	R Data	Figure 6
Assignment/asgn_4_20%.RData	R Data	Figure 6
Assignment/asgn_1_25%.RData	R Data	Figure 6
Assignment/asgn_2_25%.RData	R Data	Figure 6
Assignment/asgn_3_25%.RData	R Data	Figure 6
Assignment/asgn_4_25%.RData	R Data	Figure 6

REFERENCES

- [1] ANÉ, C., LARGET, B., BAUM, D. A., SMITH, S. D. and ROKAS, A. (2007). Bayesian estimation of concordance among gene trees. *Mol. Biol. Evol.* 24 412–426.
- [2] BERKELAAR, M. and OTHERS (2020). lpSolve: Interface to Lp_solve version 5.5 to Solve Linear/Integer Programs. R package version 5.6.15. https://CRAN.R-project.org/package=lpSolve.
- [3] GÄRTNER, B. and JAGGI, M. (2006). Tropical support vector machines. ACS Technical Report. No.: ACS-TR-362502-01.
- [4] JOSWING, M. (2017). Essentials of Tropical Combinatorics. Springer, Berlin.
- [5] LIN, B., STURMFELS, B., TANG, X. and YOSHIDA, R. Convexity in Tree Spaces. (2017). SIAM J. Discrete Math. 31 2015–2038.
- [6] MACLAGAN, D. and STURMFELS, B. (2015). *Introduction to Tropical Geometry. Grad. Stud. Math.* **161** American Mathematical Society, Providence.
- [7] MADDISON, W. P. and MADDISON, D. R. (2019). Mesquite: A modular system for evolutionary analysis. Version 3.61. http://www.mesquiteproject.org.
- [8] MADDISON, W. P. (1997). Gene trees in species trees. Syst. Biol. 46 523-536.
- [9] MEYER, D., DIMITRIADOU, E., HORNIK, K., WEINGESSEL, A. and LEISCH, F. (2019). e1071: Misc Functions of the Department of Statistics, Probability Theory Group (Formerly: E1071), TU Wien. R package version 1.7-3. https://CRAN.R-project.org/package=e1071.
- [10] MONOD, A., LIN, B., YOSHIDA, R. and KANG, Q.(2019). Tropical geometry of phylogenetic tree space: a statistical perspective. *Arxiv: https://arxiv.org/abs/1805.12400*.
- [11] NYLANDER, J., WILGENBUSCH, J., WARREN, D. L. and SWOFFORD, D. L. (2007). AWTY: A system for graphical exploration of MCMC convergence in Bayesian phylogenetic inference. *Bioinformatics*. 24 581–583.
- [12] PAGE, R., ZHANG, L. and YOSHIDA, R. (2019). Tropical principal component analysis on the space of ultrametrics. *Arxiv: https://arxiv.org/abs/1911.10675*.
- [13] PARADIS, E. and SCHLIEP, K. (2018). ape 5.0: an environment for modern phylogenetics and evolutionary analyses in R. *Bioinformatics*. **35** 526–528.
- [14] SEMPLE, C. and STEEL, M. (2003). *Phylogenetics. Oxford Lecture Ser. Math. Appl.* **24** Oxford University Press, Oxford.
- [15] SPEYER, D. and STURMFELS, B. (2009). Tropical Mathematics. Math. Mag. 82 163–173.
- [16] WICKHAM, H. (2016). ggplot2: Elegant Graphics for Data Analysis. Springer-Verlag, New York. https://ggplot2.tidyverse.org.
- [17] YOSHIDA, R., ZHANG, L. and ZHANG, X. (2019). Tropical principal component analysis and its application to phylogenetics. *Bull. Math. Biol.* **81** 568–597.
- [18] ZAKI, M. J. and MEIRA, W, JR. (2014). *Data Mining and Analysis: Fundamental Concepts and Algorithms*. Cambridge University Press, Cambridge.