Extreme-Scale Density Functional Theory High Performance Computing of DGDFT for Tens of Thousands of Atoms using Millions of Cores

Wei ${\rm Hu},^{1,\,*}$ Xinming Qin,¹ Qingcai Jiang,² Junshi Chen,² Hong An,²

Weile Jia,³ Fang Li,⁴ Xin Liu,⁴ Dexun Chen,⁴ and Jinlong Yang^{1, †}

¹Hefei National Laboratory for Physical Sciences at the Microscale, Department of Chemical Physics,

and Synergetic Innovation Center of Quantum Information and Quantum Physics,

²School of Computer Science and Technology, University of Science and Technology of China, Hefei, Anhui 230026, China

³Department of Mathematics, University of California, Berkeley, California 94720, United States

⁴National Supercomputing Center, Wuxi, Jiangsu 214072, China

(Dated: April 20, 2020)

High performance computing (HPC) is a powerful tool to accelerate the Kohn-Sham density functional theory (KS-DFT) calculations on modern heterogeneous supercomputers. Here, we describe a massively extreme-scale parallel and portable implementation of discontinuous Galerkin density functional theory (DGDFT) method on the Sunway TaihuLight supercomputer. The DGDFT method uses the adaptive local basis (ALB) functions generated on-the-fly during the self-consistent field (SCF) iteration to solve the KS equations with the high precision of plane-wave basis set. In particular, the DGDFT method adopts a two-level parallelization strategy that deals with various types of data distribution, task scheduling, and data communication schemes, and combines with the feature of master-slave multi-thread heterogeneous parallelism of SW26010 processor, resulting in extreme-scale HPC KS-DFT calculations on the Sunway TaihuLight supercomputer. We show that the DGDFT method can scale up to 8,519,680 processing cores (131,072 core groups) on the Sunway TaihuLight supercomputer for investigating the electronic structures of two-dimensional (2D) metallic graphene systems that contain tens of thousands of carbon atoms. Furthermore, we perform ab-initio molecular dynamics simulations (AIMD) to study the process of water adsorption on silicene by using the DGDFT method on the Sunway TaihuLight supercomputer. We find that water molecules are chemically dissociated on silicene at room temperature without the need to introduce dopants or defects. Our AIMD results on water molecules dissociation on silicene provide potential applications for silicene-based water molecule sensors and metal-free catalysts for the oxygen reduction reaction.

I. INTRODUCTION

The Kohn-Sham density functional theory (KS-DFT)[1, 2] is the most powerful methodology to perform first-principles calculations and materials simulations for investigating the electronic structures of molecules and solids. However, conventional KS-DFT calculations show a cubic computational complexity $\mathcal{O}(N^3)$ with respect to the system size N. The computational cost and memory usage of the KS-DFT calculations increases rapidly as the system size and only limited to small systems containing hundreds of atoms. Therefore, the KS-DFT calculations become prohibitively expensive for the first-principles materials simulations on large-scale systems that contain thousands of atoms.

There are several low-scaling methods have been proposed for reducing the computational cost of KS-DFT calculations, such as linear scaling $\mathcal{O}(N)$ methods,[3– 5] divide-and-conquer (DAC) methods[6] and fragment molecular orbital (FMO) methods.[7] These low scaling methods principally rely on the nearsightedness principle in molecules and semiconductors and have been widely implemented with small localized basis sets in real-space, such as Gaussian[8] and numerical atomic orbitals,[4] resulting in the sparse Hamiltonian in real space, although they are not valid for metallic systems. Based on these low scaling methods, several highly efficient KS-DFT materials simulation software packages have been developed, such as SIESTA,[9] OPENMX,[10] CP2K,[11] and CONQUEST,[12] and HONPAS,[13] which are beneficial to take full advantage of the massive parallelism available on modern high performance computing (HPC) architectures due to the local data communication of the sparse Hamiltonian generated in small localized basis sets.

However, the accuracy of these low scaling methods strongly depends on the parameters of localized basis sets, and is difficult to be improved systematically, compared to large uniform basis sets with high accuracy, such as plane-waves. Several famous KS-DFT materials simulation software have been developed using plane wave basis set, such as VASP,[14] QUANTUM ESPRESSO[15] and ABINIT.[16] But such plane wave basis set always requires large number of basis functions for the high accuracy and is difficult to take advantage of the HPC calculations on modern heterogeneous supercomputers due to the large all-to-all data communications of the dense Hamiltonian.[17]

University of Science and Technology of China, Hefei, Anhui 230026, China

^{*}whuustc@ustc.edu.cn (Wei Hu)

 $^{^{\}dagger}$ jlyang@ustc.edu.cn (Jinlong Yang)

It should be noticed that massively parallel KS-DFT calculations increasingly require more complicated software packages to achieve better parallel performance and scalability across the vastly diverse ecosystem of modern heterogeneous supercomputers, especially, the widely used X86 CPU (Central Processing Unit) architectures. In particular, large-scale KS-DFT calculations have been performed for simulating 96,000 water molecules on 46.656 cores in CP2K[11] and 2.000.000atoms on 4,096 cores in CONQUEST[12] on the Cray supercomputer with X86 architecture. It is well known that there are two new generation of Chinese supercomputers, Sunway TaihuLight and Tianhe, which are among the fastest supercomputers in the world. In particular, the Sunway TaihuLight supercomputer use the Chinese home-grown SW26010 processors based on a new Sunway master-slave heterogeneous architecture different from X86 CPU architecture. Such hardware advantage requires previous KS-DFT software to be reoptimized and ported into the new Sunway TaihuLight supercomputer.

The recently developed discontinuous Galerkin density functional theory (DGDFT)[18–22] aims to combine the advantages of small localized and large uniform basis sets, which can reduce the number of basis functions similar to numerical atomic basis sets, while maintaining the high precision comparable to that of plane-wave basis set. The DGDFT method is discretized on an adaptive local basis (ALB) set.[18] One unique feature of the ALB set is that each ALB function is strictly localized in a certain element in the real space, which results in the sparse Hamiltonian with unchanged block-tridiagonal structures for both metallic and semiconducting systems, superior to small localized basis sets. Therefore, the DGDFT method is beneficial to take full advantage of the massive parallelism available on modern heterogeneous supercomputers.[19, 20]

In the present work, we describe a massively extremescale parallel and portable implementation of the DGDFT method on the Sunway TaihuLight supercomputer. We demonstrate that the DGDFT method adopts a two-level parallelization strategy that makes use of different types of data distribution, task scheduling, and data communication schemes, and combines with the feature of master-slave multi-thread heterogeneous parallelism of SW26010 processors, resulting in extreme-scale HPC KS-DFT calculations on the Sunway TaihuLight supercomputer.

II. METHODOLOGY

In this section, we describe the theoretical algorithms and parallel implementation of the DGDFT method on the Sunway TaihuLight supercomputer in detail. The key spirit of the DGDFT method is to discretize the global KS equations by using the adaptive local basis (ALB) set in discontinuous Galerkin (DG) framework.[18] That is why we call this method as discontinuous Galerkin density functional theory (DGDFT).[19] In this work, we utilize the Chebyshev polynomial filtered subspace iteration (CheFSI) method^[21] to diagonalize the block-tridiagonal spare DG Hamiltonian in the DGDFT method. We present the scalable implementation of the DGDFT method based on the two-level parallelization strategy combines with the multi-thread parallelism and acceleration of Sunway master-slave heterogeneous architecture, resulting in extreme-scale HPC DFT calculations on the Sunway TaihuLight supercomputer. Finally, we use the DGDFT method to perform first-principles KS-DFT calculations and materials simulations for investigating the electronic structures and ab initio molecular dynamics (AIMD) of ultra-large-scale metallic systems containing tens of thousands atoms.[21]

A. Discontinuous Galerkin density functional theory

The basic idea of DGDFT is the domain decomposition algorithm for generating a new type of basis sets to solve the KS equations.[18] In the DGDFT method, we partition the global computational domain Ω into a number of subdomains (called elements), denoted by $\mathcal{T} = \{E_k\}_{k=1}^M$ to a collection of all elements (M is the total number of elements). In the current version of DGDFT, we use periodic boundary conditions to treat both molecule and solids. Therefore, each surface of the element must be shared between two neighboring elements, and S denotes the collection of all the surfaces.

An example of partitioning the global domain of a graphene system into a number of elements is given in Figure 1. This is a 2D graphene system G180 containing 180 carbon atoms. The global domain is partitioned into 16 equal-sized elements in a 2D 4 \times 4 mesh along the X and Y directions, respectively. An extended element Q_6 associated with the central element E_6 , and Q_6 includes 9 elements, E_1 , E_2 , E_3 , E_5 , E_6 , E_7 , E_9 , E_{10} , and E_{11} . There are four surfaces surrounding the central element E_6 with boundary integrals highlighted by green arrows. We solve small-scale local KS equations on this extended element Q_6 only containing few of atoms and obtain a set of eigenfunctions. Then we restrict and truncate these eigenfunctions into the central element E_6 and obtain a new set of ALB functions only localized on the element E_6 , which are adaptive to change according to the atomic and environmental information during the SCF iterations when solving the global KS equations. For example, the first ALB function belonging to the element E_4 is plotted in Figure 1(a) and (b). This ALB function is strictly localized inside E_4 and is therefore discontinuous across the boundary of elements, resulting in four surfaces surround this element with boundary integrals. Therefore, the ALB functions can be acted as a new type of localized and orthogonal basis set to discretize the global KS equations, resulting in a spare block-tridiagonal structure of DG Hamiltonian matrix [19] as shown in Figure 1(c).

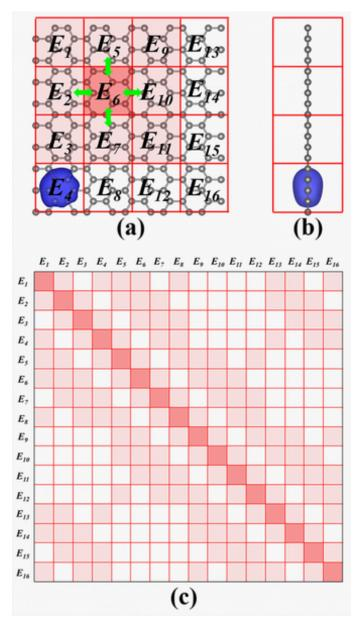


FIG. 1: A 2D graphene system G180 system in 2D partitioned into 16 (4 × 4) equal-sized elements. (a) An extended element Q_6 associated with the central element E_6 , and Q_6 includes 9 elements in a 2D mesh (E_1 , E_2 , E_3 , E_5 , E_6 , E_7 , E_9 , E_{10} , and E_{11}). There are four surfaces surrounding the central element E_6 with boundary integrals highlighted by green arrows. The first ALB function belonging to the element E_4 is plotted with blue isosurfaces (0.01 Hartree/Bohr³) in top and (b) side views. (c) The block-tridiagonal spare structure of DG Hamiltonian matrix. The blocks with nonzero values are highlighted with red areas.

It should be noticed that the framework of DGDFT to solve the global KS equations is similar to the standard DFT methods discretized on atomic localized basis sets, such as numerical atomic basis orbitals implemented in the SIESTA[9] software package. The key spirit of

DGDFT is to use the ALB functions to discretize the Kohn-Sham equations. In particular, the ALB functions are orthogonal, localized, and complete basis set that combines with the advantages of both numerical atomic basis orbitals (localization) and plane waves (orthogonality and completeness). Furthermore, such features make the DG Hamiltonian keep unchanged in a spare block-tridiagonal structure during the SCF iterations even for metallic systems. [21] Furthermore, there are several new diagonalization methods, such as CheFIS[21] and PEXSI,[36] to take advantage of such block-spare DG Hamiltonian in the framework of DGDFT. Therefore, there are four time-consuming parts in DGDFT, including generating the ALB functions, constructing and diagonalizing the DG Hamiltonian, as well as computing the electron density, total energy and atomic forces.[19] For the flowchart of DGDFT, except for the first step to generate the ALB functions on-the-fly during the SCF iterations, other three parts of DGDFT are similar to SIESTA. The flowchart of the DGDFT method for solving the global KS equations is given in Figure 2.

1. Generating ALB functions

The key spirit of DGDFT is to generate the ALB functions on-the-fly, which are adaptive to change according to the atomic and environmental information during the SCF iterations when solving the global KS equations. In order to generate the ALB functions on each element E_k , we construct an extended element Q_k consisting of a central element E_k and surrounding a set of buffer elements surrounding E_k . An example of partitioning the global domain of a 2D graphene system is shown in the Figure 1(a).

On each extended element Q_k , we solve the local KS equations defined as

$$H^{Q_k}\phi_{k,j}^{Q_k} = \left(-\frac{1}{2}\Delta + V_{\text{eff}}^{Q_k} + V_{\text{nl}}^{Q_k}\right)\phi_{k,j}^{Q_k} = \lambda_{k,j}^{Q_k}\phi_{k,j}^{Q_k} \quad (1)$$

where H^{Q_k} and $\phi_{k,j}^{Q_k}$ are the local Humilation and wavefunctions on the extended element Q_k . These local wavefunctions $\phi_{k,j}^{Q_k}$ satisfy the orthonormality condition. $V_{\text{eff}}^{Q_k} = V_{\text{loc}}^{Q_k} + V_{H}^{Q_k} + V_{\text{xc}}^{Q_k}$ is the effective potential on the extended element Q_k , including the local pseudopotential $V_{\text{loc}}^{Q_k}$, the Hartree potential $V_H^{Q_k}$ and the exchangecorrelation potential $V_{\text{xc}}^{Q_k}$. $V_{\text{nl}}^{Q_k} = \sum_{I,\ell}^{Q_k} \gamma_{I,\ell} |b_{I,\ell}\rangle \langle b_{I,\ell}|$ is the nonlocal pseudopotential $(|b_{I,\ell}\rangle)$ is the ℓ th projected function of the atom I and $\gamma_{I,\ell}$ is corresponding real scalar).

In the current framework of DGDFT, these local KS equations are discretized on the standard plane-wave basis set with the same accuracy to VASP,[14] QUAN-TUM ESPRESSO[15] and ABINIT.[16] We implement a self-contained module called PWDFT (Plane-wave density functional theory) [23–26] in the DGDFT software. When using plane wave basis set, it is viable to use

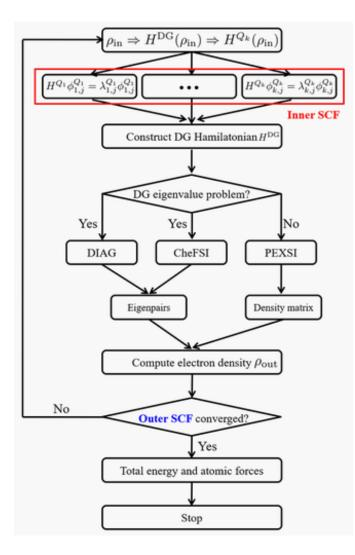


FIG. 2: Flowchart of the DGDFT method. There are four time-consuming parts in DGDFT, including generating the ALB functions in the inner SCF iterations, constructing and diagonalizing the DG Hamiltonian (DIAG, CheFSI and PEXSI), computing the electron density, total energy and atomic forces in the outer SCF iterations. H^{DG} and H^{Q_k} represent the global and local Q_k KS Hamiltonian, respectively.

the iterative algorithms to solve the KS-DFT equations HX = XE. Because the dimension of Hamiltonian matrix H is above $N_r^{Q_k} = 10^6 (N_r^{Q_k}$ is the number of grid points in real space of Q_k), only a percent of amounts to more than 100 eigenvalues even for small systems containing tens of atoms. There are several iterative algorithms have been developed to solve the KS-DFT equations discretized on the standard plane-wave basis set, such as Davidson[27], Lanczos[28], LOBPCG,[29] and PPCG[30] algorithms.

We compute the lowest J_k eigenvalues $\{\lambda_{k,j}^{Q_k}\}_{j=1}^{J_k}$ and corresponding eigenfunctions $\{\phi_{k,j}^{Q_k}\}_{j=1}^{J_k}$ on each extended element Q_k in PWDFT. We restrict and truncate

 $\{\phi_{k,j}^{Q_k}\}_{j=1}^{J_k}$ from the extended element Q_k to the element E_k , and obtain the truncated and orthogonal vectors $\{\phi_{k,j}\}_{j=1}^{J_k}$ on each element E_k , which are the so-called ALB functions. In the current framework of DGDFT, we set the same number $J_k = J_b = N_b/M$ of ALB functions on each element, where N_b is the total number of ALB functions and M is the number of elements partitioned in the global domain. Furthermore, the number of ALB functions used in each element is $J_b \approx 4 \sim 40 N_e/M$, similar to the case of Gaussian and numerical atomic basis sets. It should be noticed that the ALB functions $\{\phi_{k,j}\}_{j=1}^{J_b}$ are truncated to zero outside of E_k and normalized orthogonally on corresponding local element E_k , which lead to their discontinuity across the boundary of E_k . Therefore, the ALB functions are orthogonal, localized, and complete basis sets that combine with the advantages of both atomic localized basis sets (localization) and plane-wave basis sets (orthogonality, completeness and high-precision), although they are discontinuous basis sets. By using the ALB functions to represent the global KS equations, we call it discontinuous Galerkin density functional theory (DGDFT).

In PWDFT, our default choice of the KS-DFT eigensolver is the LOBPCG algorithm[29] for small systems always containing less than 20 atoms. The LOBPCG algorithm iteratively solves the KS-DFT eigenvalue problem of $HX = XE \ (X = \{x_i(r)\}_{i=1}^{J_b} \in \mathbb{R}^{N_r^{Q_k} \times J_b})$ by searching the minimum of the $\text{Tr}[X^T HX]$ with the orthogonality constraint $X^T X = I \in \mathbb{R}^{J_b \times J_b}$ in a subspace spanned by $3J_b$ vectors $[X, W, P] \in \mathbb{R}^{N_r^{Q_k} \times 3J_b}$. The eigenvectors Xcan be updated as

$$X = XC_X + WC_W + PC_P \tag{2}$$

where W is a preconditioned residual defined as

$$W = TR = T(HX - X(X^T HX))$$
(3)

where $R = HX - X(X^T HX)$ is the residual, and T is the Teter preconditioner widely used in the plane-wave basis set. P is the conjugate direction. The coefficients C_X , C_W and C_P can be computed with the lowest J_b eigenpairs of the projected $3J_b \times 3J_b$ generalized eigenvalue problem

$$S^T HSC = S^T SCE \tag{4}$$

where S = [X, W, P] is the trial subspace and $C = [C_X, C_W, C_P]^T$ are the optimal coefficients. The LOBPCG algorithm is outlined in Algorithm 1.

5

Algorithm 1 The LOBPCG algorithm for iteratively solving the KS-DFT eigenvalue problem $Hx_i = \epsilon_i x_i, i = 1, 2, \ldots, J_b$.

Input: Hamiltonian H and initial wavefunctions $\{x_i\}_{i=1}^{J_b}$.

- **Output:** Eigenvalues $\{\varepsilon_i\}_{i=1}^{J_b}$ and wavefunctions $\{x_i\}_{i=1}^{N_e}$.
- 1: Initialize X by $\{x_i\}_{i=1}^{J_b}$ and orthonormalize X.
- 2: while convergence not reached do
- 3: Compute the preconditioned residual $W \leftarrow T(HX X(X^THX))$, where T is the Teter preconditioner of the Laplacian operator.
- 4: Update the trial subspace $S \leftarrow [X, W, P]$.
- 5: Solve the projected eigenvalue problem $S^T HSC = S^T SC\Lambda$ and obtain the coefficients $C = [C_X, C_W, C_P]^T$.
- 6: Compute the conjugate gradient direction $P \leftarrow WC_W + PC_P$.
- 7: Compute $X \leftarrow XC_X + P$.
- 8: end while
- 9: Update $\{x_i\}_{i=1}^{J_b} \leftarrow X$.

It should be noticed that when J_b is relatively small $(J_b \sim 100)$, the computational cost of the $3J_b \times 3J_b$ projected eigenvalue problem in the Rayleigh-Ritz step in the LOBPCG algorithm is negligible. Although the computational cost for solving such $3J_b \times 3J_b$ projected eigenvalue problem become expensive and can no longer be ignored when J_b is relatively large $(J_b \sim 1000-10000)$.

2. Constructing DG Hamiltonian

For the global KS equations, the wavefunctions $\psi_i(r)$ are expanded into a linear combination of ALB functions $\{\phi_{k,j}\}_{i=1}^{J_b}$ defined as

$$\psi_i(r) = \sum_{k=1}^M \sum_{j=1}^{J_b} C_{i;k,j} \phi_{k,j}(r)$$
(5)

Under the ALB functions, solving the global Kohn-Sham equations becomes a linear eigenvalue problem

$$\sum_{k,j} H^{\mathrm{DG}}_{k',j';k,j} C_{i;k,j} = \lambda_i C_{i;k',j'} \tag{6}$$

where H^{DG} is the discrete KS Hamiltonian matrix defined as

$$H_{k',j';k,j}^{\mathrm{DG}} = \left(\frac{1}{2} \langle \nabla \phi_{k,j'}, \nabla \phi_{k,j} \rangle_{\mathcal{T}} + \langle \phi_{k,j'}, V_{\mathrm{eff}} \phi_{k,j} \rangle_{\mathcal{T}} \right) \delta_{k,k'} \\ + \left(\sum_{I,\ell} \gamma_{I,\ell} \langle \phi_{k',j'}, b_{I,\ell} \rangle_{\mathcal{T}} \langle b_{I,\ell}, \phi_{k,j} \rangle_{\mathcal{T}} \right) \\ + \left(-\frac{1}{2} \langle [[\phi_{k',j'}]], \{\{\nabla \phi_{k,j}\}\} \rangle_{\mathcal{S}} \\ - \frac{1}{2} \langle \{\{\nabla \phi_{k',j'}\}\}, [[\phi_{k,j}]] \rangle_{\mathcal{S}} \\ + \alpha \langle [[\phi_{k',j'}]], [[\phi_{k,j}]] \rangle_{\mathcal{S}} \right)$$
(7)

where V_{eff} denotes the effective one-body potential at the outer SCF iterations, including local pseudopotential V_{loc} , Hartree potential V_H and the exchange-correlation potential $V_{\text{xc}}[\rho]$. $b_{I,\ell}$ and $\gamma_{I,\ell}$ correspond to the nonlocal pseudopotential. For each atom I, there are L_I functions $b_{I,\ell}$, called the projection vector of the nonlocal pseudopotential. The parameter $\gamma_{I,\ell}$ is a real valued scalar. $\langle \cdot, \cdot \rangle_{\mathcal{T}}$ is the sum of the inner product on each element, and $\langle \cdot, \cdot \rangle_{\mathcal{S}}$ is the sum of the inner product on each surface. The symbols $\{\{\cdot\}\}$ and $[[\cdot]]$ represent the average and the jump operators across surfaces respectively used to account for the discontinuity of the basis functions.

In particular, the submatrix $H_{k',j';k,j}^{\mathrm{DG}}$ is the (k',k)-th matrix block of $H^{\mathrm{DG}} \in \mathbb{R}^{J_b \times J_b}$. These three group terms in Eq. (7) reflect different contributions to the DG Hamiltonian. The first group term represents the kinetic energy and the local pseudopotential, and only contributes to the diagonal blocks $H_{k',j';k,j}^{DG}$. The second group term represents the nonlocal pseudopotentials, and contributes to both the diagonal and off-diagonal blocks of H^{DG} . These two group terms are similar to the case of atomic localized basis sets, such as numerical atomic basis orbitals implemented in the SIESTA software package. However, the third group term consists of the contributions from boundary integrals different from SIESTA, and contributes to both the diagonal and off-diagonal blocks of H^{DG} as well. Each boundary term involves only two neighboring elements by definition as plotted in Figure 1(a). Therefore, H^{DG} is a block-tridiagonal spare matrix and the nonzero matrix blocks correspond to interactions between neighboring elements as shown in Figure 1(c).

3. Diagonalizing DG Hamiltonian

After the DG Hamiltonian is constructed by using the ALB functions, the next step is to solve a standard eigenvalue problem to diagonalize the DG Hamiltonian and obtain other basic physical quantities, such as electron density, total energy and atomic forces. Conventional method is to directly and explicitly diagonalize the DG Hamiltonian by using the standard parallel linear algebra software packages for dense matrices, such as the ScaLAPACK subroutine PDSYEVD (referred as DIAG). The DIAG method is expensive and not scalable on modern heterogeneous supercomputers, because its computational cost scales as $\mathcal{O}(N_h^3)$ and its parallel scalability is limited to thousands of processors. [19, 20] In the current framework of DGDFT, we utilize the Chebyshev polynomial filtered subspace iteration (CheFSI)[31-33] algorithm to solve the DG eigenvalue problem $H^{\text{DG}}C = \Lambda C$, where H^{DG} and $C \in \mathbb{R}^{N_b \times N_e}$.[21]

The CheFSI algorithm uses a Chebyshev polynomial $p_m(\lambda)$ to construct the map eigenvalues at the low end of occupied states H^{DG} to the dominant eigenvalues of $p_m(H^{\text{DG}})$. The exponential growth property of the Chebyshev polynomials outside the region [-1,1] can be

used to obtain the wanted occupied states, while other unwanted regions is damped in comparison.

During each CheFSI iteration, $p_m(H^{\mathrm{DG}}) \in \mathbb{R}^{N_b \times N_b}$ can be applied to a block of vectors $X = \{x_i\}_{i=1}^{N_e} \in \mathbb{R}^{N_b \times N_e}$ by using the three-term recurrence satisfied by Chebyshev polynomials, written as

$$y_{i;k,j} = \sum_{k'=1}^{M} \sum_{j'}^{J_b} H_{k,j;k',j'}^{\mathrm{DG}} x_{i;k',j'}$$
$$= \sum_{k'\in\mathcal{N}(k)} \sum_{j'}^{J_b} H_{k,j;k',j'}^{\mathrm{DG}} x_{i;k',j'}$$
(8)

where $\mathcal{N}(k)$ denotes the collection of the neighboring elements of the element E_k . These dense matrix-matrix multiplication can be carried out independently over the various columns of X, which takes advantage of the embarrassingly parallel nature of the problem by distributing the columns among separate processing elements.

The key step in the CheFSI algorithm is to project the DG Hamiltonian H^{DG} onto the occupied subspace

$$\widehat{H} = \widehat{Y}^T H^{\mathrm{DG}} \widehat{Y} \tag{9}$$

where \widehat{Y} is the orthonormal vectors for the Chebyshev polynomial fltered block of vectors $Y = \{y_i\}_{i=1}^{N_e} \in \mathbb{R}^{N_b \times N_e}$. The eigenvalues Λ and eigenvectors $X \in \mathbb{R}^{N_b \times N_e}$ can be computed by directly diagonalizing the projected DG Hamiltonian $\widehat{H} \in \mathbb{R}^{N_e \times N_e}$. The pseudocode of the CheFSI algorithm to diagonalize the DG Hamiltonian H^{DG} is shown in Algorithm 2.

Algorithm 2 The CheFSI algorithm for solving the global KS-DFT eigenvalue problem $H^{\text{DG}}X = \Lambda X, X = \{x_i\}_{i=1}^{N_e} \in \mathbb{R}^{N_b \times N_e}$.

Input: DG Hamiltonian $H^{\text{DG}} \in \mathbb{R}^{N_b \times N_b}$.

Output: Eigenvalues Λ and eigenvectors $X \in \mathbb{R}^{N_b \times N_e}$.

- 1: Compute lower bound b_{low} by using previous Ritz values and the upper bound b_{up} by using the Lanczos algorithm.
- 2: Perform Chebyshev polynomial filtering $\tilde{Y} = p_m(H^{\rm DG})X$ (m = 10 ~ 40 is the filer order) with [$b_{\rm low}$, $b_{\rm up}$] mapped to [-1; 1].
- 3: Orthonormalize columns of \tilde{Y} , set $S = \tilde{Y}^T \tilde{Y}$, compute $U^T U = S$, and solve $\hat{Y} U^= \tilde{Y}$.
- 4: Diagonalize the projected DG Hamiltonian $\hat{H} = \hat{Y}^T H^{\text{DG}} \hat{Y}$ and solve the small eigenvalue problem $\hat{H}V = DV$.
- 5: Perform a subspace rotation step $Y = \widehat{Y}V$.
- 6: Update $X \leftarrow Y$.

There are three advantages for the CheFSI algorithm to take advantage of the features of ALB functions (Orthogonality and localization) and DGDFT framework (Block-tridiagonal spare m DG Hamiltonian matrix). Firstly, because the ALB functions are orthogonal, we can readily employ the orthogonal CheFSI algorithm, which avoids to compute and orthogonalize the overlap matrix. Secondly, because the ALB functions are localized and completed basis sets, the number (N_b) of ALB functions is much smaller than other localized basis sets, such as Gaussian and atomic numerical basis sets. Compared to the cubic scaling $O(N_b^3)$ of the DIAG method, the CheFSI method can reduce the computational cost to $O(N_b^3 N_e^2 + N_e^3)$. It should be noticed that $N_b \approx 40N_e$ for the ALB functions in DGDFT. Therefore, the CheFSI method can speed up more than two orders of magnitude faster than the DIAG method. Finally, orthogonal and localized ALB functions result in the block-spare structure of the DG Hamiltonian matrix even for metallic systems. This feature can reduce the computational cost of the DG Hamiltonian matrix applied to a block of dense vectors with low data communications.

The third method for diagonalizing the blocktridiagonal spare DG Hamiltonian H^{DG} is the pole expansion and selected inversion (PEXSI) technique.[34– 36] The PEXSI method is more efficient and scalable than the DIAG and CheFSI methods, because the PEXSI method does not require computing eigenvalues and eigenvectors of H^{DG} . The PEXSI method is designed for sparse matrix operations to take advantage of massively parallel supercomputer with the high scalability, which can scale up to 100,000 processors.[19, 20] But the PEXSI method is difficult to be reoptimized and ported on the Sunway TaihuLight supercomputer. Therefore, we choose the CheFSI method to diagonalize the DG Hamiltonian in this work.

4. Computing electron density

After constructing the $H^{\rm DG}$ matrix and solving the eigenvalue problem, the electron density can be readily evaluated from

$$\rho(r) = \sum_{i=1}^{N_e} |\psi_i(r)|^2$$

= $\sum_{k=1}^{M} \sum_{j=1}^{J_b} \sum_{k'=1}^{M} \sum_{j'=1}^{J_b} \phi_{k,j}(r) \phi_{k',j'}(r) \left(\sum_{i=1}^{N_e} C_{i;k,j} C_{i;k',j'}\right)$
= $\sum_{k=1}^{M} \sum_{j=1}^{J_b} \sum_{j'=1}^{J_b} \phi_{k,j}(r) \phi_{k,j'}(r) P_{k,j;k,j'}$
(10)

where P is the density matrix approximated as a matrix function of H_{DG} without knowing $C_{i;k,j}$ explicitly, defined as

$$P_{k,j;k',j'} = \sum_{i=1}^{N_e} C_{i;k,j} C_{i;k',j'}$$
(11)

where, each ALB function $\phi_{k,j}(x)$ is strictly localized in the element E_k to eliminate the cross terms involving both k and k'. As a result, the selected blocks, or more specifically, the diagonal blocks of the density matrix $P_{k,j;k,j'}$ are needed to evaluate the electron density. Note that the calculation of these blocks can be done individually on each element.

Other cheap parts, such as total energy[18] and atomic forces,[22] can be rapidly computed in the formwork of DGDFT. The total energy in the formwork of DGDFT can be written as

$$E_{\rm DG}(\{\psi_i\}) = \frac{1}{2} \sum_{i=1}^{N_e} \langle \nabla \psi_i, \nabla \psi_i \rangle_{\mathcal{T}} + \langle V_{\rm eff}, \rho \rangle_{\mathcal{T}} + \sum_{I=1}^{N_A} \sum_{\ell=1}^{L_I} \gamma_{I,\ell} \sum_{i=1}^{N_e} |\langle b_{I,\ell}, \psi_i \rangle_{\mathcal{T}}|^2 - \sum_{i=1}^{N_e} \langle \{\{\nabla \psi_i\}\}, [\![\psi_i]\!] \rangle_{\mathcal{S}} + \alpha \sum_{i=1}^{N_e} \langle [\![\psi_i]\!], [\![\psi_i]\!] \rangle_{\mathcal{S}}$$
(12)

The atomic forces in the DGDFT method are computed with the Hellmann-Feynman theory, and the Hellmann-Feynman force can be compactly written as

$$F_{I}^{\rm HF} = \int \rho_{\rm loc,I}(r - R_{I}) \nabla V_{H}(r) \, \mathrm{d}r + 2 \sum_{\ell=1}^{L_{I}} \operatorname{Tr}[V_{\rm nl,I,\ell}P] + \sum_{J \neq I} \frac{Z_{I} Z_{J}}{|R_{I} - R_{J}|^{3}} (R_{I} - R_{J})$$
(13)

where $\rho_{\text{loc},I}$ is the local pseudocharge of atom I. It should be noticed that the computational cost of the Hellmann-Feynman force in DGDFT is linear scaling $\mathcal{O}(N)$ with respect to the system size.[22]

We have demonstrated that high plane-wave accuracy in the total energy and atomic forces can be achieved with a very small number $(4 \sim 40)$ of basis functions per atom in the formwork of DGDFT, compared to fully converged plane-wave calculations.[19]

B. Two level parallelization strategy of DGDFT

In the framework of DGDFT, there is two-level of parallelization that deals with different types of data distribution and communication, and task scheduling schemes as shown in Figure 3, resulting in extreme-scale HPC parallelism on modern heterogeneous supercomputers. The DGDFT method use the Message Passing Interface (MPI) for parallel programming to deal with the data communications between different MPI processes.

The first main level is called inter-element parallelization between neighboring elements. The main computation of this level is to construct the DG Hamiltonian matrix by using the ALB functions as shown in Figure 3(a), which uses the column block MPI grid partition for the

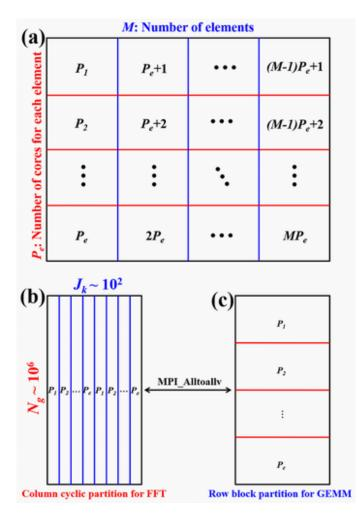


FIG. 3: (a) 2D MPI process grid for two level parallelization strategy of DGDFT, especially for constructing and diagonalizing the DG Hamiltonian matrix $H^{\text{DG}} \in \mathbb{R}^{N_b \times N_b}$. Mis the number of elements partitioned in the system. P_e is the number of MPI processes used in each element. (b) Band parallelization with column cyclic partition (for FFT) and (c) grid parallelization with row block partition (for GEMM), especially for the tall-and-skinny wavefunction matrix $\Phi^{Q_k} \in \mathbb{R}^{N_r^{Q_k} \times J_k}$ $(J_k = J_b \approx 4 \sim 40N_e/M)$ on the extended element Q_k in PWDFT.

global 2D MPI process grid. Because the ALB functions are orthogonal and localized basis sets, the DG Hamiltonian matrix can keep in a sparse block-tridiagonal structure unchanged during the outer SCF iterations even for metallic systems. The local data communication between neighboring elements is dealt with the MPI programming. In the current framework of DGDFT, the number of MPI processes can be used in this level which is fixed and equal to the number M of elements partitioned in the system. It should be noticed that this level of interelement parallelization in DGDFT is highly scalable due to the local data communication between neighboring elements for constructing the block-tridiagonal DG Hamiltonian matrix on tens of thousands of cores on modern heterogeneous HPC supercomputers.

The secondary level is called intra-element parallelization on each element. This level parallelization uses the row block MPI grid partition for the global 2D MPI process grid. The generation of ALB functions for solving the local Kohn-Sham equations on each element in the inner SCF iterations can be efficiently parallelized similar to the case of conventional standard plane-wave DFT software packages, such as VASP,[14] QUANTUM ESPRESSO[15] and ABINIT.[16] The DGDFT software includes a self-contained module called PWDFT[23] for performing conventional standard plane-wave based electronic structure calculations. It should be noticed that plane-wave basis sets always require relatively large number of basis functions for high-accuracy KS-DFT calculations. There are two types of parallelization, called the band and grid parallelization (Figure 3(b) and (c)),[17] in the inner SCF iterations of PWDFT for each row block MPI process P_e in the global 2D MPI process grid. In particular, for the tall-and-skinny wavefunction matrix $\Phi^{Q_k} \in \mathbb{R}^{N_r^{Q_k} \times J_b}$ on the extended element Q_k in PWDFT, the band parallelization is to use the column cyclic partition especially for matrix operations of FFTs, while the grid parallelization is to use row block partition especially for matrix operations of matrix multiplications of GEMMs. We use the MPI_Alltoallv function to transfer two types of data partition between the band and grid parallelization. However, large basis sets are not conducive to take full advantage of HPC on modern heterogeneous supercomputers due to the high all-to-all data communication of the dense Hamiltonian matrix generated in large uniform plane-wave basis sets. Therefore, PWDFT can only deal with small-scale systems containing hundreds of atoms and scale to thousands of cores. [23] Because each element only contains less than tens of atoms in DGDFT, in the intra-element parallelization, we perform the small-scale KS-DFT calculations for solving the local KS equations by using $P_e < 200$ cores on each element with ultrahigh parallel efficiency of 95% in the inner SCF iterations of PWDFT. In the current framework of DGDFT, the maximum number can be used this level for PWDFT is $J_b = N_b/M$, thus, $1 \le P_e \le N_b/M$. It should be noticed that this level of intra-element parallelization in DGDFT only requires to scale to hundreds of cores for such small-scale KS-DFT calculations on modern heterogeneous HPC supercomputers.

For the global outer SCF iterations, diagonalizing the DG Hamiltonian matrix is the most expensive part of DGDFT for large-scale materials simulations, three diagonalization methods (DIAG, CheFSI and PEXSI)[19, 21] can directly take advantage of such two-level parallelization strategy of 2D MPI process grid in the DGDFT method. From such two-level parallelization strategy, the minimum number $N_{\rm min}$ and maximum number $N_{\rm max}$ of MPI processes used in DGDFT are computed as $N_{\rm min} = M$ and $N_{\rm max} = MJ_b = N_b$. By using this two-level parallelization strategy, DGDFT is highly scalable

on hundreds of thousands of cores on modern heterogeneous HPC supercomputers.[19]

C. DGDFT on Sunway TaihuLight supercomputer

The Sunway TaihuLight is the new generation of Chinese home-grown supercomputer, and it ranks the No. 3 on the top500 list in 2019. It consists of 40960 domestic-designed SW26010 processors, which is based on a master-slave heterogeneous architecture. It should be noted that Sunway processor uses a Reduced Instruction Set Computer (RISC) design, different from the widely used X86 Complex Instruction Set Computer (CISC) architecture. The architecture of the SW26010 processor chip contains 4 core groups (CGs), and each CG acts as a master-slave many-core module. In a single CG module, one management processing element (MPE) works as the master core and 64 computing processing elements (CPEs) arranged in an 8×8 grid serve as the slave cores.

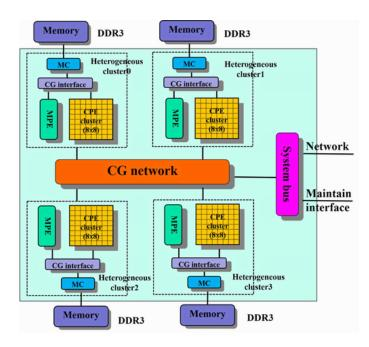


FIG. 4: The SW26010 processor architecture in the Sunway TaihuLight supercomputer.

We have implemented the DGDFT software package in the C/C++ programming language and uses the message passing interface (MPI) for parallel programming. For DGDFT, each MPI process runs on a CG with MPE as a master processing core and can be effectively multithread accelerated by 64 PCEs as slave processing cores on the SW26010 processor, similar to the graphics processing unit (GPU) parallel programming.

In particular, the two-level parallelization strategy of DGDFT acts as a process-level parallelism between the MPEs of CGs and the slave processing acceleration can be considered as a thread-level parallelism by using the 64 slave processing cores on each CG on the Sunway TaihuLight supercomputer. Therefore, the minimum and maximum numbers of processing cores used in DGDFT for the KS-DFT calculations respectively are 65M and $65N_b$, where M is the number of elements and N_b is the number of the ALB functions used in the system.

The time-consuming cost in DGDFT is spent in the matrix operations, such as the vector-vector, matrix-vector, and matrix-matrix multiplications (DGEMM), matrix diagonalization (DSYEVD), matrix Cholesky factorization (DPOTRF) and fast Fourier transform (FFT). All of these matrix operations can be realized though the Basic Linear Algebra Subprograms (BLAS), Linear Algebra PACKage (LAPACK) and Fastest Fourier Transform in the West (FFTW) libraries. Fortunately, most of these subroutines in the BLAS and LAPACK libraries have been well optimized and accelerated by the slave processing CPEs on each CG of SW26010 processors through the thread-level parallelism on the Sunway TaihuLight supercomputer.

For example, for each CG with 65 processing cores (1 MPE and 64 PCEs), the non-transposed and transposed matrix multiplication DGEMM subroutines in BLAS can be accelerated by factors of 3.99 and 51.53, respectively. The DSYEVD subroutine in LAPACK can been accelerated by a factor of 8.30. It should be noticed that their corresponding parallel libraries, PBLAS and ScaLAPACK, can be also accelerated automatically at the same time, similar to the cases of BLAS and LAPACK. Unfortunately, the real-to-complex FFTs used in DGDFT have not been optimized yet on the Sunway TaihuLight supercomputer.

III. RESULTS AND DISCUSSION

In this section, we demonstrate the computational efficiency and parallel scalability of the DGDFT method to accelerate large-scale KS-DFT calculations on the Sunway TaihuLight supercomputer. We have implemented the DGDFT method as software package also called DGDFT, [19] which has been written in the C/C++ programming language with the message passing interface (MPI) for parallel programming. The DGDFT software supports the Hartwigsen-Goedecker-Hutter (HGH)[37] norm-conserving pseudo-potential. In this work, we use the exchange-correlation functional of local density approximation of Goedecker-Teter-Hutter (LDA-PZ)[38] to describe the electronic structures of metallic graphene systems. It should be noticed that the computational accuracy of the DGDFT method is comparable to standard plane-wave KS-DFT calculations, such as QUANTUM ESPRESSO[15] and ABINIT, [16] which has already been validated in our previous works.[18–22] In this work, we focus on its computational efficiency and parallel scalability of the DGDFT method accelerated by the extremescale HPC master-slave multi-thread heterogeneous parallelism on the Sunway TaihuLight supercomputer.

We use the DGDFT method to investigate the electronic structures of three graphene systems, G180, G2880 and G11520, containing 180, 2880 and 11520 carbon atoms, respectively. The geometric structures and total densities of states (DOS) of G180 are computed and plotted in Figure 5. The DOS calculations show that the G180 system is metallic. The G2880 and G11520 systems are generated from extending the G180 system in the x and y directions with 4×4 and 8×8 supercells, respectively. All these systems are closed shell systems, and the number of occupied states is $N_o = N_e/2$.

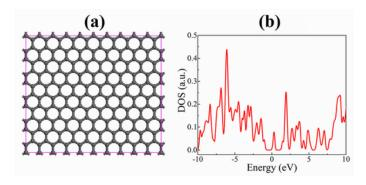


FIG. 5: (a) Geometric structures and (b) and total density of states (DOS) of metallic graphene system G180. The gray balls denote carbon atoms. The Fermi level is set to zero.

In order to check the acceleration performance of the master-slave multi-thread heterogeneous parallelism of SW26010 processors on the Sunway TaihuLight supercomputer, we set a high kinetic energy cutoff $E_{\rm cut}$ for three metallic graphene systems ($E_{\rm cut} = 65$ Ha for G180 and G2880, and $E_{\rm cut} = 55$ Ha for G11520). We set $1 \sim 10$ times inner SCF iterations in PWDFT to generate the ALB functions with high accuracy for metallic graphene systems.

Table I lists the computational parameters of graphene (G180, G2880 and G11520) systems used in the DGDFT method, including the number N_r of grid points, the numbers N_A of carbon atoms, the numbers N_e of electrons, the number J_b of the ALB functions used in each element, the numbers M of elements, the numbers N_b of the ALB functions, and the minimum $N_{\min} = M$ and maximum $N_{\max} = MJ_b = N_b$ numbers of CGs used on the Sunway TaihuLight supercomputer. The total number of grid points N_g in real space is determined from the kinetic energy cutoff $E_{\rm cut}$ defined as $(N_r)_i = \sqrt{2E_{\rm cut}L_i/\pi}$, where L_i is the length of supercells along the *i*-th (x, y and z) coordinate direction.

To illustrate the computational efficiency and parallel scalability of the DGDFT method, we demonstrate the computational time of four time-consuming parts for 2D metallic graphene system (G2880 and G11520) without or with the master-slave multi-thread parallelism on the Sunway TaihuLight supercomputer, including generating

TABLE I: Computational parameters of graphene (G180, G2880 and G11520) systems in DGDFT, including the numbers N_A of carbon atoms, the numbers N_e of electrons, the number N_r of grid points in real space, the number J_b of the ALB functions used in each element, the numbers M of elements, the numbers N_b of the ALB functions, and the minimum $(N_{\min} = M)$ and maximum $(N_{\max} = MJ_b = N_b)$ numbers of MPI processes (CGs) used on the Sunway TaihuLight supercomputer.

Systems	N_A	N_e	N_r	J_b	$N_{\min} = M$	$N_{\rm max} = N_b$
G180	180	720	$633,\!600$	200	16	3,200
G2880	$2,\!880$	$11,\!520$	$183,\!500,\!800$	128	1,024	$131,\!072$
G11520	11,520	46,080	552,075,264	100	2,304	230,400

the ALB functions, constructing and diagonalizing the DG Hamiltonian, and computing the electron density, as shown in Figure 6 and Figure 7. There are some additional steps such as computing total energy and atomic forces, which are all included in the total wall clock time of outer SCF iterations in the DGDFT method.

A. Master process parallelism

We first validate the parallel scalability of DGDFT when only using the master process parallelism on the CGs of Sunway architecture but without slave multithread acceleration for the G2880 system. In this case, each CG acts as a MPI process similar to a core in the CPU processor of the widely used X86 architecture. For the G2880 system, we set a large number (45.5) of ALB functions per atom ($J_b = 128$, M = 1,024 and $N_b =$ 131,072) and 5 times inner SCF iterations to generate the ALB functions for achieving high accuracy. In this case, generating the ALB functions becomes the most expensive part in the KS-DFT calculations by using the DGDFT method.

The total time of the DGDFT calculations for the G2880 system is 5024.35 and 257.45 s by using $N_{\rm min} =$ 1,024 and $N_{\rm max} = 131,072$ CGs, respectively. The parallel efficiency is only 15.24% (The speedup is 19.51) when using 131,072 master CGs. In detail, when using 1,024 master CGs, the time for four expensive parts are 4296.46 s for generating the ALB functions, 227.19 and 201.33 s for constructing and diagonalizing the DG Hamiltonian, and 201.33 s for computing the electron density, respectively. The time of generating the ALB functions, constructing the DG Hamiltonian, and computing the electron density is reduced to 33.79, 3.05 and 2.44 s, respectively, when using 131,072 master CGs. And corresponding parallel efficiencies can achieve as high as 99.33%, 58.19%, and 64.46%, respectively.

The main part of reducing the total parallel efficiency is to diagonalize the DG Hamiltonian by using the CheFSI method in DGDFT. It should be noticed that the time of

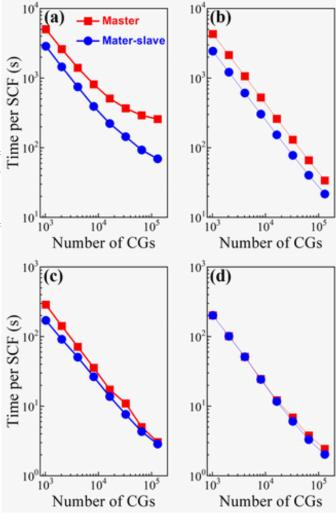


FIG. 6: The wall clock time with respect to the number of CGs without or with the master-slave multi-thread parallelism on the Sunway TaihuLight supercomputer used for 2D metallic graphene system Si2880 containing 2880 carbon atoms. Strong scaling of (a) total computational time per outer SCF iteration, including the time for (b) generating the ALB functions, (c) constructing the DG Hamiltonian, and (d) computing the electron density.

diagonalizing the DG Hamiltonian is only reduced from 227.19 to 210.61 s when increasing the number of master CGs from 1,024 to 131,072. The major bottleneck of the CheFSI method is to solve the projected subspace eigenvalue problem, which can only use the column block MPI grid partition (1,024 MPI processes) in the global 2D MPI process grid. The time for solving this small eigenvalue problem is almost unchanged and dominated in the CheFSI method for the G2880 system. Other parts in the CheFSI method only require the block-matrix multiplications, which can ideally take advantage of the global 2D MPI process grid. Therefore, the computation of these parts is highly scalable parallelized by using the master

process parallelism of CGs and the time is negligible in this case for the G2880 system.

B. Master-slave multi-thread parallelism

The major advantage of Chinese home-grown SW26010 processors is based on a new Sunway masterslave heterogeneous architecture, which can be efficiently accelerated by the master-slave multi-thread parallelism on the Sunway TaihuLight supercomputer.

In this case, when using the master-slave multi-thread parallelism for the G2880 system, the total time can be further reduced to 2863.05 and 69.17 s by using $N_{\rm min} = 1,024$ and $N_{\rm max} = 131,072$ CGs, respectively, which is much faster than the case (5024.35 and 257.45 s) of the master process parallelism. Furthermore, the total parallel efficiency increases to 32.33% (The speedup is 41.39) when using 131,072 CGs with the master-slave multi-thread parallelism.

In detail, when using 1,024 CGs (66560 processing cores), the time for four expensive parts are 2434.22 s for generating the ALB functions, 170.54 and 36.90 s for constructing and diagonalizing the DG Hamiltonian, and 200.89 s for computing the electron density, respectively. In particular, three parts of generating the ALB functions, constructing and diagonalizing the DG Hamiltonian have been accelerated by factors of 1.76, 1.33 and 5.45 by using the master-slave multi-thread parallelism.

But the part of computing the electron density has not been accelerated by using such master-slave multi-thread parallelism, that is because that most matrix operations of this part are real-to-complex FFTs and MPI data commutations between CGs, which can not benefit from the master-slave multi-thread parallelism on the Sunway TaihuLight supercomputer.

C. Tens of thousands of atoms materials simulations

As we know that it is a major challenge to perform the KS-DFT calculations for first-principles materials simulations on ultra-large-scale systems containing tens of thousands of atoms, especially for metallic systems. The computational cost and memory usage of such ultralarge-scale KS-DFT calculations becomes prohibitively expensive for tens of thousands of atoms materials simulations. We demonstrate that DGDFT can be used to push the envelope to investigate the electronic structures of ultra-large-scale metallic systems containing tens of thousands of atoms by combing with the theoretical algorithms and two-level parallelization strategy of DGDFT, and the master-slave multi-thread heterogeneous parallelism of the Sunway TaihuLight supercomputer.

Figure 7 shows the wall clock time with respect to the number of cores by using the master-slave multi-thread parallelism on the Sunway TaihuLight supercomputer for the G11520 system containing 11520 carbon atoms. Because these KS-DFT calculations are ultra-large-scale materials simulations, we only set a small number (20.0) of ALB functions per atom ($J_b = 100$, M = 2,304 and $N_b = 230,400$) and once inner SCF iteration to generate the ALB functions for the G11520 system. In this case, diagonalizing the DG Hamiltonian becomes the most expensive part in such ultra-large-scale KS-DFT calculations by using the DGDFT method. Other three parts become much cheaper and more scalable than that of diagonalizing the DG Hamiltonian.

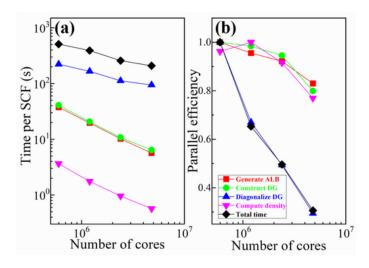


FIG. 7: The wall clock time with respect to the number of cores by using the master-slave multi-thread parallelism on the Sunway TaihuLight supercomputer used for 2D metallic graphene system G11520 containing 11520 carbon atoms. (a) Strong scaling and (b) parallel efficiency of total computational time per SCF iteration, including the time for generating the ALB functions, constructing and diagonalizing the DG Hamiltonian, and computing the electron density.

The total time of the DGDFT calculations for the G11520 system is 509.90 and 208.2 s when respectively using 9,216 and 73,728 CGs (599,040 and 4,792,320 cores) with the master-slave multi-thread parallelism. The parallel efficiency is 30.61% (The speedup is 2.45) when using 73,728 CGs (4,792,320 cores). In detail, when using 599,040 cores, the time for four expensive parts is 37.51 s for generating the ALB functions, 40.80 and 221.75 s for constructing and diagonalizing the DG Hamiltonian, and 3.63 s for computing the electron density, respectively. These time is reduced to 5.65, 1.38, 94.16, and 0.56 s, respectively, when using 4,792,320 cores. It should be noticed that three cheap parts, including generating the ALB functions, constructing the DG Hamiltonian, and computing the electron density, show high parallel efficiencies up to 82.99%, 79.90%, and 76.95%, respectively, when using 4,792,320 cores. But the parallel efficiency of the expensive part to diagonalize the DG Hamiltonian by using the CheFSI method is only 29.43% when using 4,792,320 cores.

D. Applications to water dissociation on silicene

It is well known that 2D graphene has a much larger reactive contact area for water adsorption[39] than conventional 3D metals and metal oxides, making it ideal for use as a surface catalyst for water chemisorption and dissociation.[40] However, water molecules are physically adsorbed on graphene with small adsorption energies via weak van der Waals interactions.[41–43] Fortunately, silicene, as a 2D silicon monolayer analogous to graphene but with a buckled honeycomb structure, exhibits a much higher chemical reactivity than graphene for water adsorption.[44]

We perform ab-initio molecular dynamics simulations (AIMD) to study the process of water adsorption on silicene by using the DGDFT method on the Sunway TaihuLight supercomputer. We use the generalized gradient approximation of Perdew-Burke-Ernzerhof (GGA-PBE)[?] exchange-correlation functional with semiempirical long-range dispersion correction proposed by Grimme (DFT-D2)?] to describe the electronic structures of water adsorption on silicene. The AIMD simulations are performed for about 1.0 ps with a time step of 1.0 fs at a temperature of 300 K, controlled by a Nose-Hoover thermostat. [45] The AIMD simulations are used to study three systems, $Si_{32}H_{96}O_{48}$ (Figure 8), $Si_{128}H_{384}O_{192}$, and $Si_{512}H_{1536}O_{768}$, including 176, 704, and 2816 atoms, respectively. The density of liquid water $(H_{96}O_{48}, H_{384}O_{192}, \text{ and } H_{1536}O_{768})$ is about 1.0 g·cm⁻³.

We find that the AIMD simulations of these three systems give similar results. The AIMD simulations of liquid water adsorption on silicene for the $Si_{32}H_{96}O_{48}$ system are shown in Figure 8. In the initial configuration (t = 0.0 ps), water molecules are set to be physically adsorbed on silicene. At t = 0.3 ps, one water molecule is chemically adsorbed on silicene. At t = 0.5 ps, more water molecules are chemically adsorbed, and some have even dissociated on silicene at room temperature. We find that more water molecules have become chemically adsorbed and dissociated on silicene at room temperature after t = 1.0 ps.

To further confirm that water molecules are chemically adsorbed and dissociated on silicene at room temperature (300 K), the silicon-oxygen radial distribution function of liquid water adsorption on silicene is computed from the AIMD snapshots. Figure 8 (d) shows that more Si-O chemical bonds are formed during the AIMD process from 0.3 to 1.0 ps. Therefore, the chemisorption of water molecules on silicene and the hydrophilicity of silicene provide potential applications for silicene-based water molecule sensors and metal-free catalysts for the oxygen reduction reaction and water dissociation without the need to introduce dopants or defects.

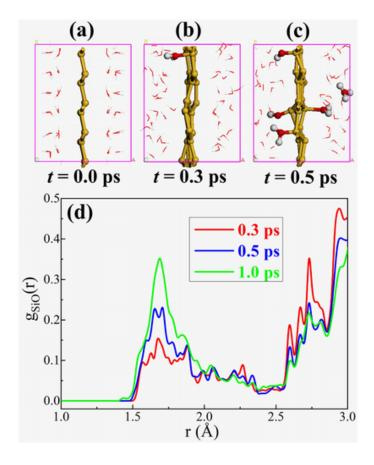


FIG. 8: AIMD simulations of liquid water adsorption on silicene. Three snapshots of liquid water adsorption on silicene $Si_{32}H_{96}O_{48}$ are shown at the time of (a) t = 0.0 ps, (b) t = 0.3 ps, (c) t = 0.5 ps. Water molecules chemically adsorbed and dissociated on silicene are highlighted. The yellow, red, and white balls denote silicon, oxygen, and hydrogen atoms, respectively. (d) The silicon-oxygen radial distribution function $g_{SiO}(r)$ of liquid water adsorption on silicene is computed from AIMD simulations at T = 300 K.

IV. CONCLUSION AND OUTLOOK

In summary, we demonstrate that the DGDFT method can achieve extreme-scale HPC KS-DFT calculations on the Sunway TaihuLight supercomputer. The DGDFT method uses the ALB functions generated on-the-fly during the SCF iteration to solve the KS equations with the high precision of plane-wave basis set. In particular, the DGDFT method adopts a two-level parallelization strategy that makes use of different types of data distribution, task scheduling, and data communication schemes, and combines with the feature of master-slave multi-thread heterogeneous parallelism of SW26010 processor, resulting in extreme-scale HPC master-slave multi-thread heterogeneous parallelism on the Sunway TaihuLight supercomputer. We show that DGDFT can achieve a high parallel efficiency up to 32.3% (Speedup as high as 42382.9) by using 8,519,680 processing cores (131,072 core groups)

on the Sunway TaihuLight supercomputer for studying the electronic structures of two-dimensional (2D) metallic graphene systems containing tens of thousands of (2,880 and 11,520) carbon atoms.

For diagonalizing the block-tridiagonal spare DG Hamiltonian in the DGDFT method, the PEXSI method is more efficient and scalable than the CheFSI method. The PEXSI method is designed for sparse matrix operations to take advantage of massively parallel supercomputer with the high scalability, which can scale up to 100,000 processors.[19, 20] But the PEXSI method is difficult to be reoptimized and ported on modern heterogeneous supercomputers. In the future work, we try to optimize and port the parallel implementation of the PEXSI method on the Sunway TaihuLight supercomputer.

Acknowledgments

This work is partly supported by National Natural Science Foundation of China (21688102, 21803066), by

- P. Hohenberg and W. Kohn, Phys. Rev. 136, B864 (1964).
- [2] W. Kohn and L. J. Sham, Phys. Rev. 140, A1133 (1965).
- [3] S. Goedecker, Rev. Mod. Phys. **71**, 1085 (1999).
- [4] H. Shang, H. Xiang, Z. Li, and J. Yang, Int. Rev. Phys. Chem. 29, 665 (2010).
- [5] D. R. Bowler and T. Miyazaki, Rep. Prog. Phys. 75, 036503 (2012).
- [6] W. Yang, J. Mol. Struct.: THEOCHEM 255, 461 (1992).
- [7] Z. Zhao, J. Meza, and L. Wang, J. Phys. Condens. Matter 20, 294203 (2008).
- [8] M. J. Frisch, J. A. Pople, and J. S. Binkley, J. Chem. Phys. 80, 3265 (1984).
- [9] J. M. Soler, E. Artacho, J. D. Gale, A. García, J. Junquera, P. Ordejón, and D. Sánchez-Portal, J. Phys.: Condens. Matter 14, 2745 (2002).
- [10] T. Ozaki and H. Kino, Phys. Rev. B 72, 045121 (2005).
- [11] J. VandeVondele, U. Borstnik, and J. Hutter, J. Chem. Theory Comput. 8, 3565 (2012).
- [12] M. J. Gillan, D. R. Bowler, A. S. Torralba, and T. Miyazaki, Comput. Phys. Commun. **177**, 14 (2007).
- [13] X. Qin, H. Shang, H. Xiang, Z. Li, and J. Yang, J. Chem. Theory Comput. **115**, 64 (2014).
- [14] G. Kresse and J. Hafner, Phys. Rev. B 47, 558 (1993).
- [15] P. Giannozzi, S. Baroni, N. Bonini, M. Calandra, R. Car, C. Cavazzoni, D. Ceresoli, G. L. Chiarotti, M. Cococcioni, I. Dabo, et al., J. Phys.: Condens. Matter 21, 395502 (2009).
- [16] X. Gonze, B. Amadon, P.-M. Anglade, J.-M. Beuken, F. Bottin, P. Boulanger, D. C. F. Bruneval, R. Caracas, M. Côté, T. Deutsch, et al., Comput. Phys. Commun. 180, 2582 (2009).
- [17] F. Bottin, S. Leroux, A. Knyazev, and G. Zérah, Comp. Mater. Sci. 42, 329 (2008).
- [18] L. Lin, J. Lu, L. Ying, and W. E, J. Comput. Phys. 231,

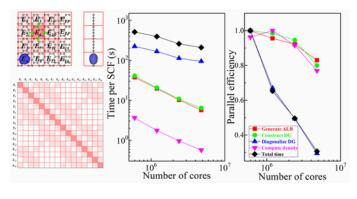
2140(2012).

- [19] W. Hu, L. Lin, and C. Yang, J. Chem. Phys. 143, 124110 (2015).
- [20] W. Hu, L. Lin, and C. Yang, Phys. Chem. Chem. Phys. 17, 31397 (2015).
- [21] A. S. Banerjee, L. Lin, W. Hu, C. Yang, and J. E. Pask, J. Chem. Phys. **145**, 154101 (2016).
- [22] G. Zhang, L. Lin, W. Hu, C. Yang, and J. E. Pask, J. Comput. Phys. **335**, 426 (2017).
- [23] L. Lin, J. Chem. Theory Comput. **12**, 2242 (2016).
- [24] W. Hu, L. Lin, and C. Yang, J. Chem. Theory Comput. 13, 5420 (2017).
- [25] K. Dong, W. Hu, and L. Lin, J. Chem. Theory Comput. 14, 1311 (2018).
- [26] W. Hu, L. Lin, and C. Yang, J. Chem. Theory Comput. 13, 5458 (2017).
- [27] E. Davidson, J. Comput. Phys. 17, 87 (1975).
- [28] C. Lanczos, Applied analysis (Dover, New York, 1988).
- [29] A. V. Knyazev, SIAM J. Sci. Comput. 23, 517 (2001).
- [30] E. Vecharynski, C. Yang, and J. E. Pask, J. Comput. Phys. 290, 73 (2015).
- [31] Y. Zhou, Y. Saad, M. L. Tiago, and J. R. Chelikowsky, J. Comput. Phys. 219, 172 (2006).
- [32] Y. Zhou, Y. Saad, M. L. Tiago, and J. R. Chelikowsky, Phys. Rev. E 74, 066704 (2006).
- [33] Y. Zhou, J. R. Chelikowsky, and Y. Saad, J. Comput. Phys. 274, 770 (2014).
- [34] L. Lin, J. Lu, L. Ying, R. Car, and W. E, Comm. Math. Sci. 7, 755 (2009).
- [35] L. Lin, M. Chen, C. Yang, and L. He, J. Phys.: Condens. Matter 25, 295501 (2013).
- [36] L. Lin, A. García, G. Huhs, and C. Yang, J. Phys.: Condens. Matter 26, 305503 (2014).
- [37] C. Hartwigsen, S. Goedecker, and J. Hutter, Phys. Rev. B 58, 3641 (1998).

Program (KJ2340000031), by National Key Research and Development Program of China (2016YFA0200604), Anhui Initiative in Quantum Information Technologies (AHY090400), Strategic Priority Research Program of Chinese Academy of Sciences (XDC01040100), Research Start-Up Grants (KY2340000094) and Academic Leading Talents Training Program (KY2340000103) from University of Science and Technology of China. The authors thank the National Supercomputing Center in Wuxi, the Supercomputing Center of Chinese Academy of Sciences, the Supercomputing Center of USTC, and Tianjin, Shanghai, and Guangzhou Supercomputing Centers for the computational resources.

Chinese Academy of Sciences Pioneer Hundred Talents

- [38] S. Goedecker, M. Teter, and J. Hutter, Phys. Rev. B 54, 1703 (1996).
- [39] F. Schedin, A. K. Geim, S. V. Morozov, E. W. Hill, P. Blake, M. I. Katsnelson, and K. S. Novoselov, Nature Mater. 6, 652 (2007).
- [40] A. Verdaguer, G. M. Sacha, H. Bluhm, and M. Salmeron, Chem. Rev. 106, 1478 (2006).
- [41] O. Leenaerts, B. Partoens, and F. M. Peeters, Phys. Rev. B 77, 125416 (2008).
- [42] O. Leenaerts, B. Partoens, and F. M. Peeters, Phys. Rev. B 79, 235440 (2009).
- [43] X. Li, J. Feng, E. Wang, S. Meng, J. Klimeš, and A. Michaelides, Phys. Rev. B 85, 085425 (2012).
- [44] W. Hu, Z. Li, and J. Yang, Nano Research 10, 2223 (2017).
- [45] W. G. Hoover, Phys. Rev. A **31**, 1695 (1985).



TOC