Redshift-space streaming velocity effects on the Lyman- α forest baryon acoustic oscillation scale

Jahmour J. Givans^{1,2,*} and Christopher M. Hirata^{1,2,3}

¹Center for Cosmology and AstroParticle Physics, The Ohio State University, 191 West Woodruff Avenue, Columbus, Ohio 43210, USA ²Department of Physics, The Ohio State University, 191 West Woodruff Avenue, Columbus, Ohio 43210, USA ³Department of Astronomy, The Ohio State University, 140 West 18th Avenue, Columbus, Ohio 43210, USA (Dated: May 28, 2022)

The baryon acoustic oscillation (BAO) scale acts as a standard ruler for measuring cosmological distances and has therefore emerged as a leading probe of cosmic expansion history. However, any physical effect that alters the length of the ruler can lead to a bias in our determination of distance and expansion rate. One of these physical effects is the streaming velocity, the relative velocity between baryons and dark matter in the early Universe, which couples to the BAO scale due to their common origin in acoustic waves at recombination. In this work, we investigate the impact of streaming velocity on the BAO feature of the Lyman- α forest auto-power spectrum, one of the main tracers being used by the recently commissioned DESI spectrograph. To do this, we develop a new perturbative model for Lyman- α flux density contrast which is complete to second order for a certain set of fields, and applicable to any redshift-space tracer of structure since it is based only on symmetry considerations. We find that there are 8 biasing coefficients through second order. We find streaming velocity-induced shifts in the BAO scale of 0.081–0.149% (transverse direction) and 0.053-0.058% (radial direction), depending on the model for the biasing coefficients used. These are smaller than, but not negligible compared to, the DESI Lyman- α BAO error budget, which is 0.46% on the overall scale. The sensitivity of these results to our choice of bias parameters underscores the need for future work to measure the higher-order biasing coefficients from simulations, especially for future experiments beyond DESI.

I. INTRODUCTION

The standard Λ CDM model of cosmology presents a dynamical picture of the Universe dominated by two mysterious components: cold dark matter and dark energy. Cold dark matter (hereafter dark matter) forms the building blocks of large-scale structure and comprises 84% of the total matter content [1]; its dynamics occur atop an expanding spacetime background. Just before the turn of the millennium, two independent research groups [2, 3] discovered that spacetime expansion has accelerated over the last few billion years. This acceleration has been attributed to dark energy, a constant energy density component of the Universe frequently referred to as the cosmological constant Λ .

Baryon acoustic oscillations (BAOs) are one probe for determining the expansion history of the Universe (see [4] for a review of this and other probes). During matter-radiation equality the Universe existed as an ionized plasma of cosmic microwave background photons, baryons, and electrons coupled via Thomson scattering and Coulomb interactions, with primordial dark matter inhomogeneities seeded throughout. These dark matter perturbations had an energy density roughly three times that of the photon-baryon fluid and thus governed its gravitational dynamics [5]. Gravity caused the fluid to infall toward dark matter overdensities until a critical point was reached and increased pressure pushed the fluid outward. Cycles of compression and rarefaction generating standing sound waves called BAOs continued as the Universe expanded. These could travel a comoving distance of $r_d = 147.09 \pm 0.26$ Mpc before decoupling [1], carrying along an excess of baryons and depositing them in a spherical shell of radius r_d around the overdensities. Consequently all tracers of the matter density field show a distinct signature in their correlation functions and power spectra at a scale set by r_d . The BAO feature thus acts as a standard ruler we can use at a variety of known redshifts to determine the angular diameter distance $D_A(z)$ and Hubble parameter H(z).

A preponderance of the literature (both theoretical and observational in nature) which focused on using BAOs to investigate dark energy addressed its applicability to galaxies [6–18]. To search for the BAO signature at higher redshifts a different tracer is required. In the post-reionization Universe at redshifts $z \lesssim 6$, we can use fluctuations in Lyman- α forest flux to probe the intergalactic medium (IGM). Following recent detections of the BAO feature in

^{*} Electronic address: givans.2@osu.edu

Lyman- α forest autocorrelations and in Lyman- α forest-quasar cross-correlations [19–24], as measured by the Baryon Oscillation Spectroscopic Survey (BOSS) and extended BOSS (eBOSS), the Lyman- α forest now stands alongside other tools of precision cosmology [25]. The Dark Energy Spectroscopic Instrument (DESI) will allow us to determine shifts in the BAO peak position down to 0.46% precision when data from all redshift bins are combined [26]. With such a fine measurement expected, even small systematics which can alter the BAO scale should be properly understood.

Oscillations in the early Universe which lead to the BAO feature also give baryons a root-mean-square velocity of 33 km/s, coherent over the Silk damping scale [27] of several comoving Mpc, relative to dark matter at decoupling. This "streaming velocity" turns out to be supersonic since the sound speed in neutral hydrogen at decoupling is 6 km/s [28]. Streaming velocity directly affects small-scale structure (\leq few $\times 10^6 M_{\odot}$) [29] by setting the scale on which baryons become trapped in dark matter potential wells and changing the abundance of (and gas fraction within) early minihalos [30], but feedback processes during reionization could impact subsequent evolution of more massive galaxies [31]. If streaming velocity effects on early baryonic structure can leave an imprint on low-redshift tracers of the matter density field, then the BAO scale measured at low redshifts could be shifted [25]. Previous works based on perturbation theory found that the BAO peak shifts to smaller (larger) physical scales when the streaming velocity bias $b_v > 0$ ($b_v < 0$) [29, 32–34].

The purpose of this work is to quantify the streaming velocity-induced BAO peak shift measured in the Lyman- α forest auto-power spectrum. This is the follow-up investigation to [25] in which the author used a base power spectrum model from [35] but included only the dominant term arising from streaming velocity bias, namely, the advection term. Ours is the first paper to present and account for all allowed streaming velocity contributions, up to one-loop in perturbation theory, to the Lyman- α forest auto power spectrum in redshift space. We accomplish this by introducing a new density contrast expansion applicable to any redshift-space tracer, including all non-streaming velocity terms with matter density and velocity fields to second order (see Eqs. B2 and B3).

This paper is organized as follows: Section II reviews the basics of cosmological perturbation theory, and then presents bias models used for galaxies and the Lyman- α forest. In Section III, we work through the more familiar case of calculating the galaxy power spectrum in redshift space, presenting terms arising from streaming velocity that were shown previously in [36]¹. In Section IV, we calculate the Lyman- α forest power spectrum, including streaming velocity contributions not previously noted in the literature. In Section V, we demonstrate how to rewrite the galaxy density contrast in a form that matches the generalized tracer density contrast. Here we also provide the corresponding mapping from generalized bias coefficients to those for galaxies. Section VI is where we outline our BAO model-fitting procedure and calculate the peak shift caused by a nonzero streaming velocity bias. In Section VII we summarize our findings and discuss their relevancy to current and future BAO surveys.

II. PRINCIPLES AND FORMALISM

We begin by introducing the general principles behind cosmological perturbation theory in Section II A. This provides the basis for our galaxy and Lyman- α forest biasing models in Section II B and Section II C, respectively.

A. Perturbation theory basics

The underpinnings of cosmological perturbation theory lie in the physics of the matter field. We assume this field consists exclusively of collisionless cold dark matter particles with such an enormous density that it can be treated as smooth. These particles obey the Vlasov equation for their phase space distribution function. At sufficiently large scales, the density contrast, peculiar velocity, and cosmological gravitational potential are small perturbations to the local cosmic density, particle velocity, and Newtonian potential, respectively. We can therefore linearize the Poisson, continuity, and Euler equations to solve for the evolution of the density and velocity divergence fields [37].

Nonlinear perturbation theory is built on the assumption that we can find higher order solutions to the density contrast δ (i.e. the deviation of a region from the mean density of the Universe) and peculiar velocity divergence $\theta = \nabla \cdot \mathbf{v}$, by expanding δ and θ about their linear solutions. Here ∇ is the comoving derivative operator. The full velocity field is determined by θ as long as the vorticity $\nabla \times \mathbf{v}$ remains zero, which is guaranteed for CDM with gravitational forces only and in the perturbative limit (no stream crossing). The full fields can be written as

$$\delta(\mathbf{r}) = \sum_{n=1}^{\infty} \delta^{(n)}(\mathbf{r}), \ \theta(\mathbf{r}) = \sum_{n=1}^{\infty} \theta^{(n)}(\mathbf{r}),$$
 (1)

¹ Appendix A demonstrates the equality between our power spectrum terms and theirs.

where $\delta^{(1)}$ (i.e. δ_{lin}) and $\theta^{(1)}$ are linear in the initial density contrast, $\delta^{(2)}$ and $\theta^{(2)}$ are quadratic in the initial density contrast, and so on [37]. Our convention is that the absence of a subscript implies that the matter field itself, as opposed to a particular tracer, is being referenced.

To perform calculations in Sections III and IV we will need 3D Fourier space representations of different configuration space fields. Our Fourier transform convention is

$$\tilde{f}(\mathbf{k}) = \int d^3 \mathbf{r} \, e^{-i\mathbf{k}\cdot\mathbf{r}} f(\mathbf{r}) \leftrightarrow f(\mathbf{r}) = \int \frac{d^3 \mathbf{k}}{(2\pi)^3} \, e^{i\mathbf{k}\cdot\mathbf{r}} \tilde{f}(\mathbf{k}). \tag{2}$$

Additionally we will need the convolution of two functions $f(\mathbf{k})$ and $g(\mathbf{k})$. Defining $\mathbf{k}_2 \equiv \mathbf{k} - \mathbf{k}_1$ allows us to write the convolution as

$$(f * g)(\mathbf{k}) = \int \frac{d^3 \mathbf{k}_1}{(2\pi)^3} f(\mathbf{k}_1) g(\mathbf{k}_2)$$
(3)

Expressed in Fourier space, the fields in the summations of Eq. (1) are

$$\tilde{\delta}^{(n)}(\mathbf{k}) = \int \frac{d^3 \mathbf{k}_1 \dots d^3 \mathbf{k}_n}{(2\pi)^{3(n-1)}} \delta_D^{(3)}(\mathbf{k} - \mathbf{k}_{1\dots n}) F_n(\mathbf{k}_1, \dots, \mathbf{k}_n) \tilde{\delta}^{(1)}(\mathbf{k}_1) \dots \tilde{\delta}^{(1)}(\mathbf{k}_n)$$
(4)

and

$$\tilde{\theta}^{(n)}(\mathbf{k}) = -aH \int \frac{d^3 \mathbf{k}_1 \dots d^3 \mathbf{k}_n}{(2\pi)^{3(n-1)}} \delta_D^{(3)}(\mathbf{k} - \mathbf{k}_{1\dots n}) G_n(\mathbf{k}_1, \dots, \mathbf{k}_n) \tilde{\delta}^{(1)}(\mathbf{k}_1) \dots \tilde{\delta}^{(1)}(\mathbf{k}_n), \tag{5}$$

where $\mathbf{k}_{1...n} = \mathbf{k}_1 + \cdots + \mathbf{k}_n$, and F_n and G_n are kernels built from mode coupling functions in such a way that $F_1 = G_1 = 1$. Note that these equations are slightly modified from their forms in [37]. With these definitions $\theta^{(1)} = -aH\delta^{(1)}$, which differs from the more common convention where θ and δ are constructed to be equal at first order. The kernels we will use explicitly are

$$S_{2}(\mathbf{k}_{1}, \mathbf{k}_{2}) = \mu_{12}^{2} - \frac{1}{3},$$

$$F_{2}(\mathbf{k}_{1}, \mathbf{k}_{2}) = \frac{5}{7} + \frac{1}{2}\mu_{12} \left(\frac{k_{1}}{k_{2}} + \frac{k_{2}}{k_{1}}\right) + \frac{2}{7}\mu_{12}^{2}, \quad \text{and}$$

$$G_{2}(\mathbf{k}_{1}, \mathbf{k}_{2}) = \frac{3}{7} + \frac{1}{2}\mu_{12} \left(\frac{k_{1}}{k_{2}} + \frac{k_{2}}{k_{1}}\right) + \frac{4}{7}\mu_{12}^{2},$$

$$(6)$$

where $\mu_{12} = \hat{\mathbf{k}}_1 \cdot \hat{\mathbf{k}}_2$.

B. Galaxy biasing model

We cannot directly probe δ or θ since the majority of matter responsible for the dynamics of these fields is dark matter. To overcome this issue we use nonlinear biasing [38] in which some luminous cosmological tracer is written as an expansion of terms all dependent on δ , where each term in the expansion comes with an unknown bias coefficient.

Consider what terms can be present in the expansion of $\delta_g(\mathbf{r})$. Nonlinear galaxy biasing assumes galaxy formation is an exclusively local phenomenon, with gravity being the only long-range physics at play. At distances large compared to galaxy formation scales, the galaxy density contrast should depend only on the matter density field, the tidal field, the local streaming velocity, and their respective histories. The traceless-symmetric tidal tensor is given by

$$s_{ij}(\mathbf{r}) = \left(\nabla_i \nabla_j \nabla^{-2} - \frac{1}{3} \delta_{ij}\right) \delta(\mathbf{r}). \tag{7}$$

If galaxy formation is local and depends only on gravitational clustering, then the biasing model will be based on δ , s_{ij} , and (at higher orders) other combinations of the density and velocity fields. If galaxy formation also remembers the streaming velocity, we must include streaming velocity terms. The streaming velocity $\mathbf{v}_{bc} \equiv \mathbf{v}_b - \mathbf{v}_c$ is normalized to be

$$\mathbf{v}_s(\mathbf{r}) = \frac{\mathbf{v}_{bc}(\mathbf{r}, a)}{\sigma_{bc}},\tag{8}$$

where σ_{bc} is the root-mean-square value of \mathbf{v}_{bc} [29, 34].

Density contrast is a scalar under rotations in real space. This implies that the tidal tensor and streaming velocity fields may only enter the expansion in combinations that make each term a scalar. Our goal in later sections will be to calculate streaming velocity corrections, ΔP , to a base power spectrum. Streaming velocity is a second-order contribution (at lowest order) to the density contrast. Our correlations will be of two types: (i) between second-order streaming velocity terms and second-order non-streaming velocity terms, and (ii) between third-order streaming velocity terms and first-order non-streaming velocity terms. With these restrictions on order of perturbation, we build the galaxy density contrast

$$\delta_{g}(\mathbf{r}) = b_{1}\delta(\mathbf{r}) + \frac{b_{2}}{2} \left[\delta^{2}(\mathbf{r}) - \left\langle \delta^{2} \right\rangle \right] + \frac{b_{s}}{2} \left[s^{2}(\mathbf{r}) - \left\langle s^{2} \right\rangle \right] + \cdots + b_{v} \left[v_{s}^{2}(\mathbf{x}) - 1 \right] + b_{1v}\delta(\mathbf{r}) \left[v_{s}^{2}(\mathbf{x}) - 1 \right] + b_{sv}s_{ij}(\mathbf{r})v_{s,i}(\mathbf{x})v_{s,j}(\mathbf{x}) + \cdots ,$$

$$(9)$$

where \mathbf{r} is the Eulerian position and \mathbf{x} is the Lagrangian position. At a given conformal time η the two coordinates are related by $\mathbf{r}(\mathbf{x}, \eta) = \mathbf{x} + \Psi(\mathbf{x}, \eta)$, where the Lagrangian displacement is $\Psi = -\nabla \nabla^{-2} \delta_{\text{lin}}(\mathbf{r}, \eta)$ to leading order. Streaming velocities most naturally enter as functions of \mathbf{x} since they are an early Universe effect – at decoupling, the gas is near its Lagrangian position \mathbf{x} . (A fully Eulerian treatment and investigation of Eulerian vs. Lagrangian approaches can be found in Appendix C of Ref. [29]².) Any field φ of order N given in Lagrangian coordinates can be mapped to order N+1 and expressed in Eulerian coordinates by

$$\varphi(\mathbf{x}) = \varphi(\mathbf{r}) + \nabla \varphi(\mathbf{r}) \cdot \nabla \nabla^{-2} \delta_{\text{lin}}(\mathbf{r}, \eta) + \cdots, \tag{10}$$

from which it follows

$$v_s^2(\mathbf{x}) = v_s^2(\mathbf{r}) + [\nabla_i \nabla^{-2} \delta_{\text{lin}}(\mathbf{r})] [\nabla_i v_s^2(\mathbf{r})]. \tag{11}$$

This allows us to perform our analysis using Eulerian perturbation theory [29]. In Eq. (9) we have included terms up to $\mathcal{O}(\delta_{\text{lin}}^3)$ since leading corrections to the galaxy 2-point correlation function arise from terms of $\mathcal{O}(\delta_{\text{lin}}^4)$.

Our job is to now determine $\delta_g(\mathbf{r})$ as a function of redshift-space coordinate \mathbf{s} instead of real-space coordinate \mathbf{r} . The total number of galaxies in a given region is conserved in transformations between real and redshift space. Mathematically this is described by $n_s(\mathbf{s})d^3\mathbf{s} = n(\mathbf{r})d^3\mathbf{r}$, where n_s is the redshift-space number density and n is the real-space number density. From this equation we immediately find the Jacobian $J \equiv |d^3\mathbf{r}/d^3\mathbf{s}|$ which gives the relationship between \mathbf{s} and \mathbf{r} ,

$$\mathbf{s} = \mathbf{r} + \frac{v_z}{aH}\hat{\mathbf{e}}_z,\tag{12}$$

where the subscript z indicates the line-of-sight direction, a is the scale factor, and H is the Hubble parameter. Combining the preceding equations and using the arguments of [39] yields

$$1 + \delta_g(\mathbf{s}) = \frac{1}{1 + \frac{1}{aH} \frac{\partial v_z}{\partial r_z}} [1 + \delta_g(\mathbf{r})]. \tag{13}$$

The line-of-sight velocity is given in terms of the velocity divergence by

$$\tilde{v}_z(\mathbf{k}) = -\frac{ik_z}{k^2}\tilde{\theta}(\mathbf{k}). \tag{14}$$

C. Lyman-alpha forest biasing model

Neutral hydrogen (H_I) gas clouds abound throughout the IGM after reionization ends. Background quasars emit radiation which can interact with H_I in all foreground clouds along a given line of sight. When this radiation has a wavelength of 1216 Å in the rest frame of a hydrogen atom it will be absorbed and prompt a Lyman- α transition. Since several H_I gas clouds lie at different redshifts along the line of sight between us and a given quasar, we see

² The Physical Review Letters version of this work has appendices as part of the supplemental material, not the main text.

TABLE I. Comparison of first-order fields and biasing coefficients in Ref. [35] to those in this work.

Quantity appearing in Ref. [35]	Equivalent quantity in this work
δ	δ
η	$ f(s_{zz} + \frac{1}{3}\delta) c_1 - \frac{1}{3}c_2 c_2/f $
$ b_{F_\delta} $	$c_1 - \frac{1}{3}c_2$
$egin{array}{l} b_{F_{\eta}} \ b_{F_{\delta}} + rac{1}{3}fb_{F_{\eta}} \ eta b_{F_{\delta}} = fb_{F_{\eta}} \end{array}$	c_2/f
$b_{F_{\delta}} + \frac{1}{3}fb_{F_{\eta}}$	$ c_1 $
$\beta b_{F_{\delta}} = f b_{F_{\eta}}$	$ c_2 $

an entire "Lyman- α forest" of absorption features in the fraction of transmitted flux for each quasar spectrum. This probes a 1D skewer through the Universe and allows us to investigate its matter distribution [40].

The relation between observed flux F and the matter field is not as straightforward as connection between galaxies and the matter field. In the Lyman- α forest case, hydrogen atoms track the underlying dark matter distribution through some nonlinear relation. Those atoms then undergo a redshift-space distortion (RSD) transformation akin to Eq. (13). Optical depth τ is proportional to this H I density, but the quantity we measure is $F = \exp(-\tau)$ [41], a nonlinear function of τ . In contrast, galaxies trace the dark matter distribution and undergo an RSD transformation; there are no further transformations required to obtain an observable. This is why our treatment of the Lyman- α forest must differ from that of galaxies (see Section 9.3.2 of [?]). Note that Ref. [41] derived a set of biasing formulas for the Lyman- α forest, but with additional physical assumptions (e.g., analytic approximations for the peak-background split) beyond the symmetries.

Once again we consider which terms can be present in $\delta_F(\mathbf{s})$ and then apply symmetry arguments to build the final expansion. Similarly to Eq. (7) we introduce the traceless-symmetric tensor [38]

$$t_{ij}(\mathbf{r}) = \left(\nabla_i \nabla_j \nabla^{-2} - \frac{1}{3} \delta_{ij}\right) \left[\frac{-1}{aH} \theta(\mathbf{r}) - \delta(\mathbf{r})\right], \tag{15}$$

which is constructed to be zero at first order. With this addition we now have every quantity which can contribute to the density contrast. The redshift-space transmitted flux density contrast has as a requirement rotational invariance along the line of sight (i.e. azimuthal symmetry); each term need not possess spherical symmetry. The complete expansion, including all second-order gravitational terms as well as the streaming velocity terms needed to build a 1-loop power spectrum correction, is

$$\delta_{F}(\mathbf{s}) = c_{1}\delta(\mathbf{r}) + c_{2}s_{zz}(\mathbf{r}) + c_{3}\delta^{2}(\mathbf{r}) + c_{4}s^{2}(\mathbf{r})$$

$$+ c_{5}\delta(\mathbf{r})s_{zz}(\mathbf{r}) + c_{6}t_{zz}(\mathbf{r}) + c_{7}s_{zz}^{2}(\mathbf{r}) + c_{8}[s_{xz}^{2}(\mathbf{r}) + s_{yz}^{2}(\mathbf{r})]$$

$$+ c_{0} + b_{v}[v_{s}^{2}(\mathbf{x}) - 1] + b_{1v}\delta(\mathbf{r})[v_{s}^{2}(\mathbf{x}) - 1]$$

$$+ b_{sv}s_{ij}(\mathbf{r})v_{s,i}(\mathbf{x})v_{s,j}(\mathbf{x}) + \cdots ,$$

$$(16)$$

where c_0 is a constant counterterm chosen to ensure $\delta_F(\mathbf{s})$ has zero average value (see Section IV D). The overdensities, velocity gradients, and tidal fields are native to real space whereas the flux fluctuation field exists only in redshift space – the optical depth to flux transformation $F = \exp(-\tau)$ makes sense only in redshift space. Equation (16) is the most general second-order expansion possible subject to the symmetries of the Lyman- α forest, applicable to any redshift-space tracer (see Appendix B for a proof). Table I gives the correspondence between our first-order coefficients and fields and those used in the traditional description of Lyman- α forest perturbation theory, such as seen in Ref. [35].

The above biasing analysis applies to total matter. The difference between baryonic and dark matter perturbations could be important in two ways. At small scales, the baryons are smoothed by pressure effects that can be parameterized by the filtering scale $k_{\rm F}$ [42] and in redshift space they are smeared by thermal broadening; this is very important at $k \sim k_{\rm F}$ (in 3D; in the 1D power spectrum the effect extends to all k because of the projection integrals, e.g., [43]), but should have little effect on the large scale correlation function or BAOs. The other difference is that the BAO feature is not present with the same amplitude and morphology in both the dark matter and baryons. This is because the BAO feature is present in the baryons at decoupling, and then appears in the dark matter because there is a combined growing mode of the baryons and dark matter. The difference in BAO feature amplitudes decays slowly and is still significant at low z (see Fig. 1 of Ref. [44]). We have only considered the streaming velocity itself, and not its gradients, although the latter has been suggested to be of comparable significance to the streaming velocity itself for galaxies [?]. These complications are not treated in this paper, but could be handled through the addition of more biasing coefficients.

III. GALAXIES ANALYSIS

Define the power spectrum by

$$\left\langle \tilde{\delta}(\mathbf{k})\tilde{\delta}^*(\mathbf{k}') \right\rangle = (2\pi)^3 P(k)\delta_D^{(3)}(\mathbf{k} - \mathbf{k}'),$$
 (17)

where $\langle \dots \rangle$ denotes an ensemble average. When necessary we will specify whether our ensemble average is taken in real space or redshift space with a subscript \mathbf{r} or \mathbf{s} , respectively. The Fourier transform of Eq. (13) is, to second order in perturbation theory,

$$\tilde{\delta}_{g}^{(s)}(\mathbf{k}) = \int d^{3}\mathbf{s} \left| \frac{d^{3}\mathbf{r}}{d^{3}\mathbf{s}} \right| [1 + \delta_{g}^{(r)}(\mathbf{r})] e^{-i\mathbf{k}\cdot\mathbf{s}} - \int d^{3}\mathbf{s} e^{-i\mathbf{k}\cdot\mathbf{s}}
= \int d^{3}\mathbf{r} \, \delta_{g}^{(r)}(\mathbf{r}) e^{-i\mathbf{k}\cdot\mathbf{r}} e^{-ik_{z}v_{z}/aH} + \int d^{3}\mathbf{r} \, e^{-i\mathbf{k}\cdot\mathbf{r}} e^{-ik_{z}v_{z}/aH} - (2\pi)^{3} \delta_{D}^{(3)}(\mathbf{k})
= \int d^{3}\mathbf{r} \, \delta_{g}^{(r)}(\mathbf{r}) \left[1 - \frac{ik_{z}v_{z}}{aH} - \frac{(k_{z}v_{z})^{2}}{2(aH)^{2}} \right] e^{-i\mathbf{k}\cdot\mathbf{r}} + \int d^{3}\mathbf{r} \left[-\frac{ik_{z}v_{z}}{aH} - \frac{(k_{z}v_{z})^{2}}{2(aH)^{2}} + \frac{i(k_{z}v_{z})^{3}}{6(aH)^{3}} \right] e^{-i\mathbf{k}\cdot\mathbf{r}}.$$
(18)

Taking its autocorrelation generates power spectrum components of P_g . In this section we list only those pieces with a single power of b_v ; if b_v is expected to be small then b_v^2 ought to be negligible. Any terms containing $\mathbf{k}=0$, i.e. those with $\delta_D^{(3)}(\mathbf{k})$, will be disregarded since those modes feed back into the mean number density of galaxies in the Universe; they contribute to overall shot noise [38] which doesn't affect shifts in BAO peak position. As is true in real space, correlations proportional to b_{1v} or b_{sv} vanish by parity considerations in redshift space [29]. What remains at one-loop is

$$P_{g,b_{v} \text{ only}}(k,\mu) = 2b_{1}b_{v} \left[P_{\delta|v^{2}}(k) + P_{\text{adv}|\delta}(k) + f\mu^{2}P_{\delta v_{z}|v^{2}}(k) + f\mu^{2}P_{v_{z}v^{2}|\delta}(k) \right] + 2b_{2}b_{v}P_{\delta^{2}|v^{2}}(k) + 2b_{s}b_{v}P_{s^{2}|v^{2}}(k) + 2f\mu^{2}b_{v} \left[P_{\text{adv}|v_{z}}(k) + P_{v_{z}|v^{2}}(k) + fP_{v_{z}^{2}|v^{2}}(k) + fP_{v_{z}^{2}|v^{2}}(k) + fP_{v_{z}|v^{2}v_{z}}(k) \right].$$

$$(19)$$

Here the subscripts indicate which contributions to δ_g give rise to each term in the power spectrum, and "adv" indicates the advection term (second term of Eq. (11), see [29] for further discussion). As examples, we will detail how to calculate three of the power spectra in Eq. (19) and put them in a format consistent for use in FAST-PT, an algorithm to calculate convolution integrals of scalar and tensor quantities in cosmological perturbation theory [45, 46]. These examples are chosen to illustrate the range of mathematical techniques that are used.

A. Galaxy example term I: $P_{\delta^2|_{v^2}}$

We begin with the correlation function

$$\left\langle (\tilde{\mathbf{v}}_s * \tilde{\mathbf{v}}_s)^* (\mathbf{k}) (\tilde{\delta} * \tilde{\delta}) (\mathbf{k}') \right\rangle.$$
 (20)

Using the equation

$$\mathbf{v}_s(\mathbf{k}) = -iT_v(k)\delta_{\text{lin}}(\mathbf{k})\widehat{\mathbf{k}},\tag{21}$$

where T_v is the velocity transfer function, and defining $\mathbf{k}_2 \equiv \mathbf{k} - \mathbf{k}_1$ and $\mathbf{k}_2' \equiv \mathbf{k}' - \mathbf{k}_1'$, we can recast Eq. (20):

$$\left\langle (\tilde{\mathbf{v}}_{s} * \tilde{\mathbf{v}}_{s})^{*}(\mathbf{k})(\tilde{\delta} * \tilde{\delta})(\mathbf{k}') \right\rangle = \left\langle -\int \frac{d^{3}\mathbf{k}_{1}}{(2\pi)^{3}} \mu_{12} T_{v}(k_{1}) T_{v}(k_{2}) \tilde{\delta}_{\text{lin}}^{*}(\mathbf{k}_{1}) \tilde{\delta}_{\text{lin}}^{*}(\mathbf{k}_{2}) \int \frac{d^{3}\mathbf{k}_{1}'}{(2\pi)^{3}} \tilde{\delta}_{\text{lin}}(\mathbf{k}_{1}') \tilde{\delta}_{\text{lin}}(\mathbf{k}_{2}') \right\rangle
= -\int \frac{d^{3}\mathbf{k}_{1}}{(2\pi)^{3}} \int \frac{d^{3}\mathbf{k}_{1}'}{(2\pi)^{3}} \mu_{12} T_{v}(k_{1}) T_{v}(k_{2}) \left\langle \tilde{\delta}_{\text{lin}}^{*}(\mathbf{k}_{1}) \tilde{\delta}_{\text{lin}}^{*}(\mathbf{k}_{2}) \tilde{\delta}_{\text{lin}}(\mathbf{k}_{1}') \tilde{\delta}_{\text{lin}}(\mathbf{k}_{2}') \right\rangle.$$
(22)

We apply Wick's theorem to the four-point function:

$$\left\langle \tilde{\delta}_{\text{lin}}^{*}(\mathbf{k}_{1})\tilde{\delta}_{\text{lin}}^{*}(\mathbf{k}_{2})\tilde{\delta}_{\text{lin}}(\mathbf{k}_{1}')\tilde{\delta}_{\text{lin}}(\mathbf{k}_{2}')\right\rangle = (2\pi)^{6}P_{\text{lin}}(k_{1})P_{\text{lin}}(k_{2})\delta_{D}^{(3)}(\mathbf{k})\delta_{D}^{(3)}(\mathbf{k}') + (2\pi)^{6}P_{\text{lin}}(k_{1})P_{\text{lin}}(k_{2})\delta_{D}^{(3)}(\mathbf{k}_{1} - \mathbf{k}_{1}')\delta_{D}^{(3)}(\mathbf{k}_{2} - \mathbf{k}_{2}') + (2\pi)^{6}P_{\text{lin}}(k_{1})P_{\text{lin}}(k_{2})\delta_{D}^{(3)}(\mathbf{k}_{1} - \mathbf{k}_{2}')\delta_{D}^{(3)}(\mathbf{k}_{2} - \mathbf{k}_{1}').$$

$$(23)$$

As mentioned previously we disregard the first term on the right-hand side. The second and third terms are identical under the exchange $\mathbf{k}'_1 \leftrightarrow \mathbf{k}'_2$ so we combine these. Eq. (20) may then be written as

$$\left\langle (\tilde{\mathbf{v}}_{s} * \tilde{\mathbf{v}}_{s})^{*}(\mathbf{k})(\tilde{\delta} * \tilde{\delta})(\mathbf{k}') \right\rangle = -2(2\pi)^{6} \int \frac{d^{3}\mathbf{k}_{1}}{(2\pi)^{3}} \int \frac{d^{3}\mathbf{k}_{1}'}{(2\pi)^{3}} \mu_{12} T_{v}(k_{1}) T_{v}(k_{2}) P_{\text{lin}}(k_{1}) P_{\text{lin}}(k_{2}) \delta_{D}^{(3)}(\mathbf{k}_{1} - \mathbf{k}_{2}') \delta_{D}^{(3)}(\mathbf{k}_{2} - \mathbf{k}_{1}')$$

$$= -2 \int d^{3}\mathbf{k}_{1} \mu_{12} T_{v}(k_{1}) T_{v}(k_{2}) P_{\text{lin}}(k_{1}) P_{\text{lin}}(k_{2}) \delta_{D}^{(3)}(\mathbf{k} - \mathbf{k}'), \tag{24}$$

from which we read off the non-renormalized (NR) power spectrum

$$P_{\delta^2|v^2,NR}(k) = -2 \int \frac{d^3 \mathbf{k}_1}{(2\pi)^3} \mu_{12} T_v(k_1) T_v(k_2) P_{lin}(k_1) P_{lin}(k_2).$$
 (25)

To renormalize the power spectrum we take the $\mathbf{k} \to 0$ limit and subtract off that constant piece. This is sensible since there should be no power on arbitrarily large physical scales. The constant power contribution looks like shot noise and can be absorbed into an overall shot noise term [38]. The final answer is

$$P_{\delta^2|v^2}(k) = -2 \int \frac{d^3 \mathbf{k}_1}{(2\pi)^3} T_v(k_1) P_{\text{lin}}(k_1) [\mu_{12} T_v(k_2) P_{\text{lin}}(k_2) + T_v(k_1) P_{\text{lin}}(k_1)]. \tag{26}$$

B. Galaxy example term II: $P_{v_z^2|v^2}$

Determining $P_{v_z^2|v^2}$ proceeds in similar fashion. Note that v_z at linear order is given by the linear term in Eq. (14):

$$\tilde{v}_z(\mathbf{k}) = \frac{iaHk_z}{k^2}\tilde{\delta}(\mathbf{k}). \tag{27}$$

We write the correlation function

$$\frac{-k'^2}{2(aH)^2} \left\langle (\tilde{\mathbf{v}}_s * \tilde{\mathbf{v}}_s)^* (\mathbf{k}) (\tilde{v}_z * \tilde{v}_z) (\mathbf{k}') \right\rangle = \frac{-k'^2}{2(aH)^2} \left\langle -\int \frac{d^3 \mathbf{k}_1}{(2\pi)^3} \mu_{12} T_v(k_1) T_v(k_2) \tilde{\delta}_{\text{lin}}^* (\mathbf{k}_1) \tilde{\delta}_{\text{lin}}^* (\mathbf{k}_2) \int \frac{d^3 \mathbf{k}_1'}{(2\pi)^3} \tilde{v}_z(\mathbf{k}_1') \tilde{v}_z(\mathbf{k}_2') \right\rangle \tag{28}$$

and read off the power spectrum

$$P_{v_z^2|v^2} = -k^2 \int \frac{d^3 \mathbf{k}_1}{(2\pi)^3} \frac{\mu_{12}}{k_1 k_2} \hat{k}_{1z} \hat{k}_{2z} T_v(k_1) T_v(k_2) P_{\text{lin}}(k_1) P_{\text{lin}}(k_2). \tag{29}$$

As written, this equation is not in the form of Eq. (1.1) in Ref. [46] since it contains specific components of wave vectors. We will resolve this issue below.

A general symmetric tensor may be written as

$$A_{ij}(\mathbf{k}) = \int \frac{d^3 \mathbf{k}_1}{(2\pi)^3} \hat{k}_{1i} \hat{k}_{2j} f(k_1) f(k_2) g(k_1, k_2, \mu_{12}) = \int \frac{d^3 \mathbf{k}_1}{(2\pi)^3} \frac{\mu_{12}}{3} \delta_{ij} f(k_1) f(k_2) g(k_1, k_2, \mu_{12}) + \int \frac{d^3 \mathbf{k}_1}{(2\pi)^3} \left(\hat{k}_{1i} \hat{k}_{2j} - \frac{\mu_{12}}{3} \delta_{ij} \right) f(k_1) f(k_2) g(k_1, k_2, \mu_{12})$$

$$(30)$$

to explicitly show its spin-0 component $A_{ij}^{(0)}$ and spin-2 component $A_{ij}^{(2)}$, given by the first and second integral on the right-hand side, respectively. Note that f and g depend on the size and shape of the $\mathbf{k}_1, \mathbf{k}_2, \mathbf{k}$ triangle but not its 3D orientation. In any coordinate system the spin-0 component takes the form

$$A_{zz}^{(0)}(\mathbf{k}) = \int \frac{d^3 \mathbf{k}_1}{(2\pi)^3} \frac{\mu_{12}}{3} f(k_1) f(k_2) g(k_1, k_2, \mu_{12}).$$
 (31)

We now build a new coordinate system where **k** lies on the \overline{z} -axis and consider the spin-2 component. Since $A_{ij}^{(2)}$ is traceless by construction and there is rotational symmetry of the integral around the \overline{z} axis, it follows that $A_{\overline{xx}}^{(2)} = 0$

 $A_{\overline{y}\overline{y}}^{(2)}=-\frac{1}{2}A_{\overline{z}\overline{z}}^{(2)}$ and $A_{\overline{i}\overline{j}}^{(2)}=0$ for $\overline{i}\neq\overline{j}$. With these conditions we find

$$\begin{split} A_{zz}^{(2)}(\mathbf{k}) &= \sum_{\bar{i}\bar{j}} R_{\bar{i}z} R_{\bar{j}z} A_{\bar{i}\bar{j}}^{(2)}(\mathbf{k}) \\ &= A_{\overline{z}z}^{(2)}(\mathbf{k}) \left[-\frac{1}{2} R_{\overline{x}z}^2 - \frac{1}{2} R_{\overline{y}z}^2 + R_{\overline{z}z}^2 \right] \\ &= A_{\overline{z}z}^{(2)}(\mathbf{k}) \left[-\frac{1}{2} + \frac{3}{2} R_{\overline{z}z}^2 \right] \\ &= A_{\overline{z}z}^{(2)}(\mathbf{k}) \mathcal{P}_2(\mu), \end{split} \tag{32}$$

where R_{ij} is the rotation matrix between axes i and j, \mathcal{P}_n is the Legendre polynomial of order n, and μ is the cosine of the angle between the wave vector \mathbf{k} and the line of sight $\hat{\mathbf{e}}_z$. In going from the second to third line we used the relation $R_{\overline{z}z}^2 + R_{\overline{y}z}^2 + R_{\overline{z}z}^2 = 1$ and in going from the third to fourth line we identified $R_{\overline{z}z} = \mu$. Then Eq. (29) simplifies to

$$P_{v_z^2|v^2} = -k^2 \left[\int \frac{d^3 \mathbf{k}_1}{(2\pi)^3} \frac{\mu_{12}^2}{3k_1 k_2} T_v(k_1) T_v(k_2) P_{\text{lin}}(k_1) P_{\text{lin}}(k_2) + \mathcal{P}_2(\mu) \int \frac{d^3 \mathbf{k}_1}{(2\pi)^3} \left(\mu_1 \mu_2 - \frac{\mu_{12}}{3} \right) \frac{\mu_{12}}{k_1 k_2} T_v(k_1) T_v(k_2) P_{\text{lin}}(k_1) P_{\text{lin}}(k_2) \right],$$
(33)

where $\mu_1 = \hat{\mathbf{k}}_1 \cdot \hat{\mathbf{k}}$ and $\mu_2 = \hat{\mathbf{k}}_2 \cdot \hat{\mathbf{k}}$.

C. Galaxy example term III: $P_{adv|\delta}$

An advection term arises from the real-space correlation

$$\langle \delta | \nabla_i [v_{s,j} v_{s,j}] [\nabla_i \nabla^{-2} \delta] \rangle = 2 \langle \delta | v_{s,j} (\nabla_i v_{s,j}) \nabla_i \nabla^{-2} \delta \rangle. \tag{34}$$

Using the definition $\mathbf{k}_3 \equiv \mathbf{k} - \mathbf{k}_1 - \mathbf{k}_2$ and Fourier transforming the above equation gives

$$\left\langle \tilde{\delta}^{*}(\mathbf{k}')|\operatorname{adv}(\mathbf{k}) \right\rangle = 2 \left\langle \int \frac{d^{3}\mathbf{k}_{1}}{(2\pi)^{3}} \frac{d^{3}\mathbf{k}_{2}}{(2\pi)^{3}} \tilde{\delta}_{\operatorname{lin}}^{*}(\mathbf{k}') v_{s,j}(\mathbf{k}_{1}) i k_{2,i} v_{s,j}(\mathbf{k}_{2}) \frac{i k_{3,i}}{-k_{3}^{2}} \tilde{\delta}_{\operatorname{lin}}(\mathbf{k}_{3}) \right\rangle
= -2 \int \frac{d^{3}\mathbf{k}_{1}}{(2\pi)^{3}} \frac{d^{3}\mathbf{k}_{2}}{(2\pi)^{3}} \left(\hat{\mathbf{k}}_{1} \cdot \hat{\mathbf{k}}_{2} \right) \frac{\mathbf{k}_{2} \cdot \mathbf{k}_{3}}{k_{3}^{2}} T_{v}(k_{1}) T_{v}(k_{2}) \left\langle \tilde{\delta}_{\operatorname{lin}}^{*}(\mathbf{k}') \tilde{\delta}_{\operatorname{lin}}(\mathbf{k}_{1}) \tilde{\delta}_{\operatorname{lin}}(\mathbf{k}_{2}) \tilde{\delta}_{\operatorname{lin}}(\mathbf{k}_{3}) \right\rangle$$
(35)

The four-point function can be simplified using Wick's theorem:

$$\left\langle \tilde{\delta}^{*}(\mathbf{k}')\tilde{\delta}_{\text{lin}}(\mathbf{k}_{1})\tilde{\delta}_{\text{lin}}(\mathbf{k}_{2})\tilde{\delta}_{\text{lin}}(\mathbf{k}_{3}) \right\rangle = (2\pi)^{6}P_{\text{lin}}(k')P_{\text{lin}}(k_{3})\delta_{D}^{(3)}(\mathbf{k}' - \mathbf{k}_{1})\delta_{D}^{(3)}(\mathbf{k}_{2} + \mathbf{k}_{3}) + (2\pi)^{6}P_{\text{lin}}(k')P_{\text{lin}}(k_{3})\delta_{D}^{(3)}(\mathbf{k}' - \mathbf{k}_{2})\delta_{D}^{(3)}(\mathbf{k}_{1} + \mathbf{k}_{3}) + (2\pi)^{6}P_{\text{lin}}(k')P_{\text{lin}}(k_{1})\delta_{D}^{(3)}(\mathbf{k}' - \mathbf{k}_{3})\delta_{D}^{(3)}(\mathbf{k}_{1} + \mathbf{k}_{2}).$$
(36)

Substituting these results into Eq. (35) and integrating gives

$$\left\langle \tilde{\delta}^*(\mathbf{k}')|\operatorname{adv}(\mathbf{k}) \right\rangle = -2 \int d^3\mathbf{k}_3 \left(\hat{\mathbf{k}} \cdot \hat{\mathbf{k}}_3 \right) T_v(k) T_v(k_3) P_{\operatorname{lin}}(k) P_{\operatorname{lin}}(k_3) \delta_D^{(3)}(\mathbf{k} - \mathbf{k}')$$

$$+ 2 \int d^3\mathbf{k}_1 \left(\hat{\mathbf{k}}_1 \cdot \hat{\mathbf{k}} \right) \frac{\mathbf{k} \cdot \mathbf{k}_1}{k_1^2} T_v(k_1) T_v(k) P_{\operatorname{lin}}(k_1) P_{\operatorname{lin}}(k) \delta_D^{(3)}(\mathbf{k} - \mathbf{k}')$$

$$- 2 \int d^3\mathbf{k}_1 \frac{\mathbf{k}_1 \cdot \mathbf{k}}{k^2} T_v(k_1)^2 P_{\operatorname{lin}}(k) P_{\operatorname{lin}}(k_1) \delta_D^{(3)}(\mathbf{k} - \mathbf{k}').$$

$$(37)$$

To proceed we will simplify the integrals above. Each integral is a 3D volume integral over either \mathbf{k}_3 (or \mathbf{k}_1), which depends on both the magnitude and direction (on S^2) of that wave vector. Because the dependence on the direction is simple (involving only dot products), we can simplify by taking an angular average; the integral of the angular average is equal to the integral of the original function: $\int d^3\mathbf{k}_3 f(\mathbf{k}_3) = \int d^3\mathbf{k}_3 \langle f(\mathbf{k}_3) \rangle_{S^2}$. We denote the average over

direction $\hat{\mathbf{k}}_3$ (or $\hat{\mathbf{k}}_1$) using the symbol $\langle \rangle_{S^2}$, where S^2 is the unit sphere. Letting $\hat{\mathbf{k}} \cdot \hat{\mathbf{k}}_3 = \mu_3$, the dot product in the first term on the right-hand-side of Eq. (37) simplifies to

$$\langle \mu_3 \rangle_{S^2} = \frac{1}{4\pi} \int_0^{2\pi} d\zeta \int_{-1}^1 \mu_3 \, d\mu_3 = 0,$$
 (38)

where ζ is the angular rotation variable in the plane perpendicular to **k**. The same is true for μ_1 appearing in the third term. From the second term we get

$$\left\langle \left(\widehat{\mathbf{k}}_1 \cdot \widehat{\mathbf{k}} \right) \frac{\mathbf{k} \cdot \mathbf{k}_1}{k_1^2} \right\rangle_{S^2} = \left\langle \frac{k}{k_1} \mu_1^2 \right\rangle_{S^2} = \frac{k}{4\pi k_1} \int_0^{2\pi} d\zeta \int_{-1}^1 \mu_1^2 d\mu_1 = \frac{k}{3k_1}. \tag{39}$$

The power spectrum can now be read from Eq. (37) as

$$P_{\text{adv}|\delta}(k) = \frac{2}{3}kT_v(k)P(k)\int \frac{d^3\mathbf{k}_1}{(2\pi)^3} \frac{T_v(k_1)}{k_1} P(k_1). \tag{40}$$

D. Remaining terms

Each remaining power spectrum in Eq. (19) may be computed similarly. We find:

$$\begin{split} P_{\delta|v^2}(k) &= -2\int \frac{d^3\mathbf{k}_1}{(2\pi)^3} \mu_{12} F_2(\mathbf{k}_1, \mathbf{k}_2) T_v(k_1) T_v(k_2) P_{\mathrm{lin}}(k_1) P_{\mathrm{lin}}(k_2), \\ P_{s^2|v^2}(k) &= -2\int \frac{d^3\mathbf{k}_1}{(2\pi)^3} T_v(k_1) P_{\mathrm{lin}}(k_1) \left[\mu_{12} S_2(\mathbf{k}_1, \mathbf{k}_2) T_v(k_2) P_{\mathrm{lin}}(k_2) + \frac{2}{3} T_v(k_1) P_{\mathrm{lin}}(k_1) \right], \\ P_{\delta v_z|v^2}(k) &= -2k \int \frac{d^3\mathbf{k}_1}{(2\pi)^3} \frac{\mu_{12} \mu_2}{k_2} T_v(k_1) T_v(k_2) P_{\mathrm{lin}}(k_1) P_{\mathrm{lin}}(k_2), \\ P_{v_z|v^2}(k) &= -2 \int \frac{d^3\mathbf{k}_1}{(2\pi)^3} \mu_{12} G_2(\mathbf{k}_1, \mathbf{k}_2) T_v(k_1) T_v(k_2) P_{\mathrm{lin}}(k_1) P_{\mathrm{lin}}(k_2), \\ P_{\mathrm{adv}|v_z}(k) &= P_{\mathrm{adv}|\delta}(k), \text{ and} \\ P_{v_z v^2|\delta}(k) &= P_{v_z v^2|v_z}(k) = -P_{\mathrm{adv}|\delta}(k). \end{split}$$

IV. LYMAN- α FOREST ANALYSIS

We now turn our attention to the Lyman- α forest. The determination of the power spectrum proceeds similarly to the case of galaxies, with the exception that we must do our Fourier integrals in **s**-space, rather than writing the Fourier integrals in **r**-space and using conversion factors of $e^{-ik_z v_z/aH}$. To find the flux fluctuation power spectrum we need the Fourier transform of Eq. (16), given by

$$\tilde{\delta}_F^s(\mathbf{k}) = \int d^3 \mathbf{s} \, \delta_F^s(\mathbf{s}) e^{-i\mathbf{k}\cdot\mathbf{s}}.\tag{41}$$

The right-hand-side of Eq. (16) is written in terms of \mathbf{r} , which we rewrite in terms of \mathbf{s} via Eq. (12). Each field transforms according to a Taylor series. Since we are restricting our analysis to streaming velocity correlations that are net fourth-order in the matter field, only the c_1, c_2 , and b_v terms pick up an additional contribution. For all others we may make the substitution $\mathbf{r} \to \mathbf{s}$.

We now work through the detailed transformation for the three terms specified. The c_1 term is

$$\delta\left(\mathbf{s} - \frac{v_z}{aH}\hat{\mathbf{e}}_z\right) = \delta(\mathbf{s}) - \frac{v_z}{aH}[\partial_z \delta(\mathbf{s})]. \tag{42}$$

Similarly the c_2 term becomes

$$s_{zz}\left(\mathbf{s} - \frac{v_z}{aH}\hat{\mathbf{e}}_z\right) = s_{zz}(\mathbf{s}) - \frac{v_z}{aH}[\partial_z s_{zz}(\mathbf{s})]. \tag{43}$$

The b_v term first maps according to Eq. (11) and then can be Taylor expanded,

$$v_s^2(\mathbf{x}) = v_s^2 \left(\mathbf{s} - \frac{v_z}{aH} \hat{\mathbf{e}}_z \right) + \left[\nabla v_s^2 \left(\mathbf{s} - \frac{v_z}{aH} \hat{\mathbf{e}}_z \right) \right] \cdot \left[\nabla \nabla^{-2} \delta \left(\mathbf{s} - \frac{v_z}{aH} \hat{\mathbf{e}}_z \right) \right]$$

$$= v_s^2(\mathbf{s}) - \frac{v_z}{aH} [\partial_z v_s^2(\mathbf{s})] + \left[\nabla v_s^2(\mathbf{s}) \right] \cdot \left[\nabla \nabla^{-2} \delta(\mathbf{s}) \right].$$
(44)

The full power spectrum containing a base term and pieces with a contribution from b_v is

$$P_{F}(k,\mu) = P_{\text{base}}(k,\mu) + 2b_{v} \left[c_{1} + c_{2}f \left(\mu^{2} - \frac{1}{3} \right) \right] \left[P_{\delta|v^{2}}(k) + (1 + f\mu^{2}) P_{\text{adv}|\delta}(k) \right]$$

$$+ 2b_{v}f \left(c_{1} - \frac{1}{3}c_{2} \right) \left[P_{v^{2}|-\frac{v_{z}}{aH}\partial_{z}\delta,I}(k) + \mathcal{P}_{2}(\mu) P_{v^{2}|-\frac{v_{z}}{aH}\partial_{z}\delta,II}(k) \right] + 2c_{2}b_{v}f P_{v^{2}|-\frac{v_{z}}{aH}\partial_{z}s_{zz}, \text{ other}}(k,\mu)$$

$$+ 2c_{3}b_{v}P_{\delta^{2}|v^{2}}(k) + 2c_{4}b_{v}P_{s^{2}|v^{2}}(k) + 2c_{5}b_{v}f P_{\delta s_{zz}|v^{2}}(k,\mu) + 2c_{6}b_{v}f P_{t_{zz}|v^{2}}(k,\mu)$$

$$+ 2c_{7}b_{v}f^{2}P_{s_{zz}^{2}|v^{2}}(k,\mu) + 2c_{8}b_{v}P_{s_{xz}^{2}+s_{yz}^{2}|v^{2}}(k,\mu) + b_{v}^{2}P_{v^{2}|v^{2}}(k),$$

$$(45)$$

where P_{base} is given by Eqs. (3.3) and (3.6) in [35]. (Note that the power spectrum in Ref. [35] is based on fits to simulations and not to perturbation theory; however it still serves the purpose of a P_{base} that does not contain streaming velocity contributions.) Subscripts I and II denote the spin-0 and spin-2 contributions, respectively, to $P_{v^2|-\frac{v_z}{aH}\partial_z\delta}$. The term $P_{v^2|-\frac{v_z}{aH}\partial_z\delta_z s_{zz}}$ has three components, two of which are identical to I and II (up to a constant prefactor) and third term is what we label "other." Streaming velocity corrections are built from the autocorrelation of Eq. (16).

A. Lyman- α flux example term: $P_{s_{xx}^2 + s_{yx}^2 \mid v^2}$

Here we will detail how to calculate the $P_{s_{xz}^2+s_{yz}^2|v^2}$ term listed above. The procedure followed applies to all kernels with directionally-dependent wave vectors.

We start with the correlation functions

$$\langle (\tilde{\mathbf{v}}_s * \tilde{\mathbf{v}}_s)^* (\mathbf{k}) (\tilde{s}_{xz} * \tilde{s}_{xz}) (\mathbf{k}') \rangle + \langle (\tilde{\mathbf{v}}_s * \tilde{\mathbf{v}}_s)^* (\mathbf{k}) (\tilde{s}_{yz} * \tilde{s}_{yz}) (\mathbf{k}') \rangle \tag{46}$$

which by the methods used in Section III can have its power spectrum put into the form

$$P_{c_8b_v}(k) = -2\int \frac{d^3\mathbf{k}_1}{(2\pi)^3} \mu_{12} \left(\hat{k}_{1x} \hat{k}_{1z} \hat{k}_{2x} \hat{k}_{2z} + \hat{k}_{1y} \hat{k}_{1z} \hat{k}_{2y} \hat{k}_{2z} \right) T_v(k_1) T_v(k_2) P_{\text{lin}}(k_1) P_{\text{lin}}(k_2). \tag{47}$$

As before, we want to simplify these wave vectors by taking an angular average. Unlike the case of Eq. (37), here both \mathbf{k}_1 and \mathbf{k}_2 appear non-trivially in the integrand, so a full angular average $\langle \rangle_{S^2}$ will not result in a simplification. However, the integrand does behave in a straightforward way if we rotate around the vector \mathbf{k} ; therefore, we consider an angular average $\langle \rangle_{S^1}$ over the ring swept out as we rotate the $\mathbf{k}_1, \mathbf{k}_2, \mathbf{k}$ triangle around \mathbf{k} . Writing the wave vectors in terms of the spherical harmonics yields

$$\left\langle \hat{k}_{1x}\hat{k}_{1z}\hat{k}_{2x}\hat{k}_{2z} + \hat{k}_{1y}\hat{k}_{1z}\hat{k}_{2y}\hat{k}_{2z} \right\rangle_{S^{1}} = \left\langle \frac{8\pi}{15} \left[\frac{Y_{21}(\hat{\mathbf{k}}_{1}) - Y_{2,-1}(\hat{\mathbf{k}}_{1})}{2} \times \frac{Y_{21}(\hat{\mathbf{k}}_{2}) - Y_{2,-1}(\hat{\mathbf{k}}_{2})}{2} + \frac{Y_{21}(\hat{\mathbf{k}}_{1}) + Y_{2,-1}(\hat{\mathbf{k}}_{1})}{2i} \times \frac{Y_{21}(\hat{\mathbf{k}}_{2}) + Y_{2,-1}(\hat{\mathbf{k}}_{2})}{2i} \right] \right\rangle_{S^{1}} \\
= -\frac{8\pi}{15} \operatorname{Re} \left[\left\langle Y_{21}(\hat{\mathbf{k}}_{1})Y_{2,-1}(\hat{\mathbf{k}}_{2}) \right\rangle_{S^{1}} \right]. \tag{48}$$

Just as we did in Section IIIB we need to represent each unit wave vector, currently expressed in the observer's coordinate system, in the barred coordinate system where the \bar{z} -axis points in the direction $\hat{\mathbf{k}}$. We do this using Eulerian angles, following the convention outlined in Section 11.8 of [47]. The first rotation is done counterclockwise through an angle θ about the z-axis. Next, rotate counterclockwise through an angle θ about the new "y-axis." Last,

rotate counterclockwise through an angle ψ about the new "z-axis." This series of rotations from unbarred to barred coordinates is given by the rotation matrix

$$\mathbf{R}_{\text{Euler}} = \begin{bmatrix} \cos \psi \cos \phi - \cos \theta \sin \phi \sin \psi & \cos \psi \sin \phi + \cos \theta \cos \phi \sin \psi & \sin \psi \sin \theta \\ -\sin \psi \cos \phi - \cos \theta \sin \phi \cos \psi & -\sin \psi \sin \phi + \cos \theta \cos \phi \cos \psi & \cos \psi \sin \theta \\ \sin \theta \sin \phi & -\sin \theta \cos \phi & \cos \theta \end{bmatrix}. \tag{49}$$

Rotation of spherical harmonics from the unbarred to barred coordinate system is carried out via the relation

$$Y_{lm}(\hat{\mathbf{k}}) = \sum_{\overline{m}} D_{m\overline{m}}^{\dagger(l)}(\phi, \theta, \psi) Y_{l\overline{m}}(\overline{\hat{\mathbf{k}}})$$
(50)

where $D_{m\overline{m}}^{\dagger(l)}$ is the (adjoint) Wigner *D*-matrix defined by

$$D_{m,-s}^{\dagger(l)}(\phi,\theta,\psi) = (-1)^s \sqrt{\frac{4\pi}{2l+1}} \, {}_{s}Y_{lm}(\theta,\phi) e^{-is\psi}. \tag{51}$$

Here $\overline{m} = -s$ and $_sY_{lm}$ are the spin-weighted spherical harmonics³. With these relations we simplify the product of spherical harmonics:

$$\left\langle Y_{21}(\hat{\mathbf{k}}_{1})Y_{2,-1}(\hat{\mathbf{k}}_{2})\right\rangle_{S^{1}} = \left\langle \sum_{\overline{m_{1}},\overline{m_{2}}} D_{1,\overline{m_{1}}}^{\dagger(2)} D_{-1,\overline{m_{2}}}^{\dagger(2)} Y_{2\overline{m_{1}}}(\overline{\hat{\mathbf{k}}}_{1}) Y_{2\overline{m_{2}}}(\overline{\hat{\mathbf{k}}}_{2})\right\rangle_{S^{1}}$$

$$= \sum_{\overline{m_{1}}} D_{1,\overline{m_{1}}}^{\dagger(2)} D_{-1,-\overline{m_{1}}}^{\dagger(2)} Y_{2\overline{m_{1}}}(\overline{\hat{\mathbf{k}}}_{1}) Y_{2,-\overline{m_{1}}}(\overline{\hat{\mathbf{k}}}_{2})$$

$$= -\frac{15}{64\pi} (1 - \mu^{4}) (1 - \mu_{1}^{2}) (1 - \mu_{2}^{2}) - \frac{15}{16\pi} \frac{k_{2}}{k_{1}} (3\mu^{2} - 4\mu^{4} - 1) (1 - \mu_{2}^{2}) \mu_{1} \mu_{2}$$

$$-\frac{15}{32\pi} \mu^{2} (1 - \mu^{2}) (3\mu_{1}^{2} - 1) (3\mu_{2}^{2} - 1).$$
(52)

In going from the first to second line we used the fact that averaging forces all terms for which $m'_1 \neq -m'_2$ to equal zero. Substituting the above equations into the kernel and renormalizing the resultant integral (i.e., subtracting the contribution at $\mathbf{k} = 0$) yields the power spectrum

$$P_{s_{xz}^2 + s_{yz}^2 | v^2}(k, \mu) = -\int \frac{d^3 \mathbf{k}_1}{(2\pi)^3} T_v(k_1) P_{\text{lin}}(k_1) \left\{ \mu_{12} \left[\frac{(1 - \mu^4)(1 - \mu_1^2)(1 - \mu_2^2)}{4} + (3\mu^2 - 4\mu^4 - 1)(1 - \mu_2^2) \frac{k_2}{k_1} \mu_1 \mu_2 \right. \right. \\ \left. + \frac{\mu^2 (1 - \mu^2)(3\mu_1^2 - 1)(3\mu_2^2 - 1)}{2} \right] T_v(k_2) P_{\text{lin}}(k_2) + \left[\frac{(1 - \mu^4)(1 - \mu_1^2)^2}{4} + (3\mu^2 - 4\mu^4 - 1)(1 - \mu_1^2)\mu_1^2 + \frac{\mu^2 (1 - \mu^2)(3\mu_1^2 - 1)^2}{2} \right] T_v(k_1) P_{\text{lin}}(k_1) \right\}.$$

$$(53)$$

B. Remaining terms

The other new contributions are

$$P_{v^2|-\frac{v_z}{aH}\partial_z\delta,I}(k) = 2\int \frac{d^3\mathbf{k}_1}{(2\pi)^3} T_v(k_1) P_{\text{lin}}(k_1) \left[\frac{k_2}{k_1} \frac{\mu_{12}^2}{3} T_v(k_2) P_{\text{lin}}(k_2) + \frac{1}{3} T_v(k_1) P_{\text{lin}}(k_1) \right], \tag{54}$$

$$P_{v^2|-\frac{v_z}{aH}\partial_z\delta,\text{II}}(k) = 2\int \frac{d^3\mathbf{k}_1}{(2\pi)^3} \frac{k_2}{k_1} \mu_{12} \left(\mu_1\mu_2 - \frac{\mu_{12}}{3}\right) T_v(k_1) T_v(k_2) P_{\text{lin}}(k_1) P_{\text{lin}}(k_2), \tag{55}$$

³ We made use of the SpinWeightedSpheroidalHarmonics package, part of the Black Hole Perturbation Toolkit [48], to calculate these functions.

$$P_{v^{2}|-\frac{v_{z}}{aH}\partial_{z}s_{zz}, \text{ other}}(k,\mu) = -\int \frac{d^{3}\mathbf{k}_{1}}{(2\pi)^{3}} \frac{k_{2}}{k_{1}} \mathcal{P}_{1}(\mu_{12}) \left[\frac{6}{35} (1-\mu^{2})(5\mu^{2}-1) \frac{k_{2}}{k_{1}} [\mathcal{P}_{2}(\mu_{2}) - \mathcal{P}_{4}(\mu_{2})] \right]$$

$$+ \frac{2}{5} (5\mu^{2}-3) \mathcal{P}_{1}(\mu_{1}) \mathcal{P}_{3}(\mu_{2}) + \frac{2}{5} \frac{k_{2}}{k_{1}} (1-\mu^{2})(1-\mathcal{P}_{2}(\mu_{2}))$$

$$+ \frac{3}{10} \mu^{2} \mathcal{P}_{1}(\mu_{1}) \mathcal{P}_{1}(\mu_{2}) \right] T_{v}(k_{1}) T_{v}(k_{2}) \mathcal{P}_{\text{lin}}(k_{1}) \mathcal{P}_{\text{lin}}(k_{2})$$

$$- \frac{8\pi}{5} (1-\mu^{2}) \int \frac{dk_{1}}{(2\pi)^{3}} k_{1}^{2} T_{v}^{2}(k_{1}) \mathcal{P}_{\text{lin}}^{2}(k_{1}) - \frac{2\pi}{5} \mu^{2} \int \frac{dk_{1}}{(2\pi)^{3}} k_{1}^{2} T_{v}^{2}(k_{1}) \mathcal{P}_{\text{lin}}^{2}(k_{1}),$$

$$(56)$$

$$P_{\delta s_{zz}|v^2}(k,\mu) = -2\left(\mu^2 - \frac{1}{3}\right) \int \frac{d^3\mathbf{k}_1}{(2\pi)^3} T_v(k_1) P_{\text{lin}}(k_1) [\mu_{12} \mathcal{P}_2(\mu_2) T_v(k_2) P_{\text{lin}}(k_2) + \mathcal{P}_2(\mu_1) T_v(k_1) P_{\text{lin}}(k_1)], \tag{57}$$

$$P_{t_{zz}|v^2}(k,\mu) = -4\mathcal{P}_2(\mu) \int \frac{d^3\mathbf{k}_1}{(2\pi)^3} [G_2(\mathbf{k}_1,\mathbf{k}_2) - F_2(\mathbf{k}_1,\mathbf{k}_2)] \mu_{12} T_v(k_1) T_v(k_2) P_{\text{lin}}(k_1) P_{\text{lin}}(k_2), \tag{58}$$

$$P_{s_{zz}|v^{2}}(k,\mu) = -2\int \frac{d^{3}\mathbf{k}_{1}}{(2\pi)^{3}} T_{v}(k_{1}) P_{\text{lin}}(k_{1}) \left\{ \left[\frac{1}{8} (1-\mu^{2})^{2} (1-\mu_{1}^{2}) (1-\mu_{2}^{2}) - 2\mu^{2} (1-\mu^{2}) (1-\mu_{2}^{2}) \mu_{1} \mu_{2} \frac{k_{2}}{k_{1}} + \frac{4}{9} \mathcal{P}_{2}(\mu)^{2} \mathcal{P}_{2}(\mu_{1}) \mathcal{P}_{2}(\mu_{2}) \right] \mu_{12} T_{v}(k_{2}) P_{\text{lin}}(k_{2}) + \left[\frac{1}{8} (1-\mu^{2})^{2} (1-\mu_{1}^{2})^{2} - 2\mu^{2} (1-\mu^{2}) (1-\mu_{1}^{2}) \mu_{1}^{2} \right] + \frac{4}{9} \mathcal{P}_{2}(\mu)^{2} \mathcal{P}_{2}(\mu_{1})^{2} T_{v}(k_{1}) P_{\text{lin}}(k_{1}) \right\}, \text{ and}$$

$$(59)$$

$$P_{v^2|v^2}(k) = 2 \int \frac{d^3 \mathbf{k}_1}{(2\pi)^3} T_v^2(k_1) P_{\text{lin}}(k_1) \left[\mu_{12}^2 T_v^2(k_2) P_{\text{lin}}(k_2) - T_v^2(k_1) P_{\text{lin}}(k_1) \right]. \tag{60}$$

C. Bias coefficient estimation

Different methods exist for determining the bias parameters $\{c_i, b_v\}$. The most direct way is by comparing measured auto- and cross-correlations of appropriate tracers. This method is excellent at leading order but becomes increasingly difficult to implement in practice as more unique cross-correlations are needed. Alternatively, given physical model parameters and an observed flux one point distribution function, there are analytic expressions for certain coefficients [41]. Unfortunately these expressions exist in literature only for c_1 and c_2 .

For the analysis in Section VI we use smoothed particle hydrodynamics (SPH) simulation results from [35] for c_1 and c_2 and from [25] for b_v , both of which ran GADGET-2 code [49]. Additionally, we use the fluctuating Gunn-Peterson approximation (FGPA) [50, 51] as a guide for determining bias coefficients. The FGPA is only a crude approximation, but should be a useful qualitative guide to what to expect for the 2nd order coefficients. Later in Section VI we will show how much the choice of these coefficients matters for determining the BAO peak shift. In the FGPA (without thermal broadening) the optical depth in redshift space is

$$\tau(\mathbf{s}) = \frac{A(1+\delta)^{2-0.7(\gamma-1)}}{1 + \frac{1}{aH} \frac{\partial v_z}{\partial r_z}},\tag{61}$$

where $A \approx 0.3$ at z = 2.4 [41], $\gamma \approx 1.6$, and $\gamma - 1$ is the slope of the IGM temperature-density relation. We Taylor expand the denominator

$$\left(1 + \frac{1}{aH} \frac{\partial v_z}{\partial r_z}\right)^{-1} = 1 - \frac{1}{aH} \frac{\partial v_z}{\partial r_z} + \left(\frac{1}{aH} \frac{\partial v_z}{\partial r_z}\right)^2, \tag{62}$$

and make use of the relation

$$-\frac{1}{aH}\frac{\partial v_z}{\partial r_z} = f\left(t_{zz} + s_{zz} - \frac{1}{3aH}\theta\right),\tag{63}$$

where f is the dimensionless linear growth rate which is approximately unity at this redshift. At first and second order θ is not an independent variable [38]. Instead it can be expressed as

$$-\frac{1}{aH}\theta = \delta + \frac{2}{7}s^2 - \frac{4}{21}\delta^2. \tag{64}$$

With the preceding results Eq. (61) can be expressed as

$$\tau(\mathbf{s}) = 0.32\delta^2 + 0.68\delta s_{zz} + 0.58\delta + 0.029s^2 + 0.3(t_{zz} + s_{zz} + s_{zz}^2 + 1). \tag{65}$$

The transmitted flux is nonlinearly related to the optical depth via

$$F(\mathbf{s}) = \exp[-\tau(\mathbf{s})],\tag{66}$$

which we Taylor expand to second order. Ultimately the statistical quantity we care about is transmitted flux density contrast

$$\delta_F(\mathbf{s}) = \frac{F(\mathbf{s})}{\langle F(\mathbf{s}) \rangle_{\mathbf{s}}} - 1. \tag{67}$$

Ref. [35] gives $\langle F(\mathbf{s}) \rangle_{\mathbf{s}} = 0.8185$, therefore

$$\delta_F(\mathbf{s})_{\text{FGPA}} = -0.137\delta^2 - 0.46\delta s_{zz} - 0.52\delta - 0.026s^2 - 0.27t_{zz} - 0.27s_{zz} - 0.23s_{zz}^2 - 0.09. \tag{68}$$

Our plan is to use FGPA estimations for unknown bias parameters while relying on simulation results for the others. Simulations performed at z=2.4 using a first-order bias expansion found $c_1=-0.183$ and $c_2=-0.1714$ [35]. In that work, $b_{F_{\delta}}=b_{\tau_{\delta}}\ln\overline{F}$, $b_{F_{\eta}}=b_{\tau_{\eta}}\ln\overline{F}$, and parameter values come from Table 4. Ref. [25] found $b_v=-3.7\times10^{-4}$ at z=2.5. More recent work which included a single second-order term in the expansion of δ_F found $c_3\simeq0.05$ at z=2.3 [52]. For our purposes we can ignore differences in the redshifts and treat them all as occurring at z=2.4. Therefore the values we choose for bias parameters are

$$\begin{bmatrix} c_{1, \text{ sim}} \\ c_{2, \text{ sim}} \\ c_{3, \text{ sim}} \\ c_{4, \text{ FGPA}} \\ c_{5, \text{ FGPA}} \\ c_{6, \text{ FGPA}} \\ c_{7, \text{ FGPA}} \\ c_{8, \text{ FGPA}} \\ b_{v} \end{bmatrix} = \begin{bmatrix} -0.183 \\ -0.1714 \\ 0.05 \\ -0.026 \\ -0.46 \\ -0.27 \\ -0.23 \\ 0 \\ -3.7 \times 10^{-4} \end{bmatrix}.$$

$$(69)$$

D. Counterterm expression

In this section we provide an analytic expression for the components of the counterterm c_0 introduced in Eq. (16). The key idea is that c_0 is a constant that must be added to ensure the mean tracer fluctuation (δ_F in the case of the Lyman- α forest) is zero. This is a simple exercise in real space to second order (e.g., δ^2 has a counterterm $-\sigma^2$, where σ^2 is the variance of the density field). In redshift space, it is more complicated. It is generally true that

$$\langle \delta_F(\mathbf{s}) \rangle_{\mathbf{s}} = \left\langle \delta_F(\mathbf{s}) \left| \frac{\partial \mathbf{s}}{\partial \mathbf{r}} \right| \right\rangle_{\mathbf{r}} = \left\langle \delta_F(\mathbf{s}) \left[1 + \frac{1}{aH} \frac{\partial v_z}{\partial r_z} \right] \right\rangle_{\mathbf{r}}.$$
 (70)

Proceeding term-by-term in the expansion above we find the following, keeping only second-order terms at the end:

$$\langle c_1 \delta \rangle_{\mathbf{s}} = c_1 \langle \delta \rangle_{\mathbf{r}} - c_1 f \left\langle \delta \left(s_{zz} + \frac{1}{3} \delta \right) \right\rangle_{\mathbf{r}} = -\frac{1}{3} f c_1 \sigma^2,$$
 (71)

$$\langle c_2 s_{zz} \rangle_{\mathbf{s}} = -c_2 f \langle s_{zz}^2 \rangle_{\mathbf{r}},\tag{72}$$

$$\langle c_3 \delta^2 \rangle_{\mathbf{s}} = c_3 \langle \delta^2 \rangle_{\mathbf{r}} + c_3 f \left\langle \delta^2 \left(-t_{zz} - s_{zz} + \frac{1}{3aH} \theta \right) \right\rangle_{\mathbf{r}} = c_3 \sigma^2, \tag{73}$$

General coefficient	Galaxy bias equivalent
c_1	$b_1 + \frac{1}{3}f$
c_2	f
c_3	$\frac{1}{2}b_2 - \frac{4}{63}f + \frac{1}{9}f^2 + \frac{1}{3}b_1f$
c_4	$\frac{1}{2}b_s + \frac{2}{21}f$
c_5	$\left \frac{2}{3}f^2 + b_1f \right $
c_6	f
c_4 c_5 c_6 c_7	$ f^2 $
c_8	0

TABLE II. Mapping between generalized coefficients and galaxy bias parameters. These are obtained by rewriting Eq. (13) to match Eq. (16) and making a term-by-term comparison.

$$\langle c_4 s^2 \rangle_{\mathbf{s}} = c_4 \langle s^2 \rangle_{\mathbf{r}},\tag{74}$$

$$\langle c_5 \delta s_{zz} \rangle_{\mathbf{s}} = \mathcal{O}(\delta^3),$$
 (75)

$$\langle c_6 t_{zz} \rangle_{\mathbf{s}} = \mathcal{O}(\delta^3),$$
 (76)

$$\langle c_7 s_{zz}^2 \rangle_{\mathbf{s}} = c_7 \langle s_{zz}^2 \rangle_{\mathbf{r}}, \text{ and}$$
 (77)

$$\langle c_8(s_{xz}^2 + s_{yz}^2) \rangle_{\mathbf{s}} = c_8 \langle (s_{xz}^2 + s_{yz}^2) \rangle_{\mathbf{r}}. \tag{78}$$

The sum of each of these terms equals $-c_0$ since the streaming velocity contributions in Eq. (16) already have zero mean.

V. BIAS COEFFICIENT MAPPING

In Section II C we introduced a generalized density contrast applicable to any redshift-space tracer of the matter field. As an example of its utility, we will show how the redshift-space version of Eq. (9) can be made to look like Eq. (16) given some algebraic manipulation and the correct choice of c coefficients.

Expanding Eq. (13) gives

$$\delta_{g}(\mathbf{s}) = \delta_{g}(\mathbf{r}) - \frac{1}{aH} \frac{\partial v_{z}}{\partial r_{z}} + \left(\frac{1}{aH} \frac{\partial v_{z}}{\partial r_{z}}\right)^{2} - \frac{1}{aH} \frac{\partial v_{z}}{\partial r_{z}} \delta_{g}(\mathbf{r}) + \left(\frac{1}{aH} \frac{\partial v_{z}}{\partial r_{z}}\right)^{2} \delta_{g}(\mathbf{r})$$

$$= \delta_{g}(\mathbf{r}) + f \left[t_{zz} + s_{zz} + \frac{1}{3} \left(\delta + \frac{2}{7}s^{2} - \frac{4}{21}\delta^{2}\right)\right] + f^{2} \left[t_{zz} + s_{zz} + \frac{1}{3} \left(\delta + \frac{2}{7}s^{2} - \frac{4}{21}\delta^{2}\right)\right]^{2}$$

$$+ f \left[t_{zz} + s_{zz} + \frac{1}{3} \left(\delta + \frac{2}{7}s^{2} - \frac{4}{21}\delta^{2}\right)\right] \delta_{g}(\mathbf{r}) + f^{2} \left[t_{zz} + s_{zz} + \frac{1}{3} \left(\delta + \frac{2}{7}s^{2} - \frac{4}{21}\delta^{2}\right)\right]^{2} \delta_{g}(\mathbf{r})$$

$$= \left(b_{1} + \frac{1}{3}f\right) \delta + f s_{zz} + \left(\frac{1}{2}b_{2} - \frac{4}{63}f + \frac{1}{9}f^{2} + \frac{1}{3}b_{1}f\right) \delta^{2} + \left(\frac{1}{2}b_{s} + \frac{2}{21}f\right) s^{2} + \left(\frac{2}{3}f^{2} + b_{1}f\right) \delta s_{zz}$$

$$+ f t_{zz} + f^{2}s_{zz}^{2} - \frac{1}{2}b_{2}\langle\delta^{2}\rangle - \frac{1}{2}b_{s}\langle s^{2}\rangle + b_{v} \left[v_{s}^{2}(\mathbf{x}) - 1\right] + b_{1v}\delta(\mathbf{r}) \left[v_{s}^{2}(\mathbf{x}) - 1\right] + b_{sv}s_{ij}(\mathbf{r})v_{s,i}(\mathbf{x})v_{s,j}(\mathbf{x}).$$

$$(79)$$

The prefactors of each field $(\delta, s_{zz}, \text{ etc.})$ can be identified as $c_1 \dots c_8$. Their values, written in terms of b, are provided in Table II.

VI. BAO PEAK SHIFT

To determine the BAO peak shift induced by streaming velocity we fit a model power spectrum template to Eq. (45) using χ^2 minimization, following the method used in Appendix B of [29] which draws from [33, 53]. This template

is given by

$$P_{\text{model}}(k) = \sum_{j=0}^{2} a_j k^j P_{\text{evo}}(k/\alpha) + \sum_{j=0}^{5} b_j k^j,$$
(80)

where α parameterizes the BAO peak shift and the coefficients a_j and b_j are marginalized over. We account for nonlinear BAO damping with the evolved power spectrum

$$P_{\text{evo}}(k) = [P_{\text{ww}}(k) - P_{\text{nw}}(k)]e^{-k^2 \Sigma^2 / 2} + P_{\text{nw}},$$
(81)

where $P_{\rm ww}$ is the baryonic linear power spectrum "with wiggles," $P_{\rm nw}$ is the no-wiggle baryonic linear power spectrum from [54], and Σ is a damping parameter. The χ^2 integral is

$$\chi^2 = V \int_{k_{\min}}^{k_{\max}} \frac{d^3k}{(2\pi)^3} \frac{[P_F(k) - P_{\text{model}}(k)]^2}{2[P_F(k) + 1/\overline{n}_{\text{eff}}]^2},\tag{82}$$

where the effective density of quasar sight lines is $\overline{n}_{\rm eff} = 5.6 \times 10^{-5} \, {\rm Mpc}^{-3}$, quoting the value in [25] which is based on DESI forecasts. The integration range we fit over is $0.02 \, h \, {\rm Mpc}^{-1} < k < 0.35 \, h \, {\rm Mpc}^{-1}$. $P_F(k)$ is given by Eq. (45). The choice of volume V is inconsequential since it cancels out with volume in the effective number density.

Our minimizer performs the required fits in the χ^2 integral using a Nelder-Mead optimizer. It starts by searching parameter space for $[\alpha, \Sigma]$ and for a given pair uses least squares fitting to find a_j and b_j . If the minimizer ventures outside an acceptable region, it forces the integral to return a divergent answer. This kicks the minimizer back to an allowed region of parameter space. We ran this fit for different values of μ to account for anisotropic damping.

Table III displays the percentage shift in BAO position for three different choices of μ . We calculated these shifts using the bias coefficients from Eq. (69). To see how much the choice of coefficients affects the results, we also tested two cases where only simulational values were used and all unknown coefficients were set to zero. Our results show a noticeable dependence of BAO peak shift magnitude on choice of bias coefficients; this dependence is strongest when the power spectrum is evaluated perpendicular to the line of sight. This is also the case for which we see the greatest BAO peak shift. In other words, RSD has the effect of diminishing the BAO peak shift relative to what one would expect in real space.

It is important to note that the FGPA overestimated, in terms of absolute value, the bias coefficients c_1 and c_2 relative to simulations in [35]. These simulations included thermal broadening—an effect which FGPA ignores—which decreases the magnitude of leading order bias coefficients. This gives us reason to believe that other coefficients may be similarly overestimated, causing greater values for $\Delta \alpha$ in the last column of Table III than we see in the other columns.

As mentioned in Section I, DESI will achieve Lyman- α forest BAO peak measurements down to a precision of 0.46% over 2 < z < 2.7, the range of redshifts used in forecasting. Results in Table III make clear that streaming velocity effects alone can account for anywhere from $\sim 11-32\%$ of the total error budget allotted to this measurement. While a $< 1\sigma$ effect, future work should be done to better quantify the BAO peak shift and account for this effect in the DESI analysis pipeline. This will be even more true if a more ambitious Lyman- α forest mapping experiment takes place in the future (e.g., [55]).

	$c_1, c_2, \text{ and } c_3 \text{ from simulations,}$	c_1 and c_2 from simulations,	c_1 and c_2 from simulations,
	all others are zero	all others are zero	all others from FGPA
	0.081%	0.088%	0.149%
$\mu = 1/\sqrt{3}$	0.066%	0.070%	0.093%
$\mu = 1$	0.053%	0.054%	0.058%

TABLE III. The BAO peak shift for three different μ values and three different choices of bias coefficients.

VII. DISCUSSION

In the era of precision cosmology it is imperative that researchers have a grasp of systematics that affect our data. In this work we explored the impact of one systematic – namely, early universe streaming velocity – on the BAO signature in the Lyman- α forest. To do this we introduced, for the first time noted in literature, a completely generalized second-order perturbative expansion for an arbitrary cosmological tracer in redshift space. Applying this

new expansion to the Lyman- α forest auto-power spectrum, we found shifts in the transverse BAO scale of 0.081–0.149% and shifts in the radial BAO scale of 0.053–0.058%. This can be compared with the expected aggregate DESI precision of Lyman- α forest (+ quasar) BAO of 0.46% [26]. The range of estimated peak shifts in the columns of Table III demonstrates the importance of accurately knowing bias coefficients.

In future work we will focus on determining all second-order bias coefficients, which will lead to a more accurate predicted peak shift. A plethora of information also exists outside of the BAO region. By expanding our perturbative framework to third-order, we can create a fully analytic model of the 1-loop Lyman- α forest power spectrum. We gain additional independent information by modeling the bispectrum, which lets us break degeneracies between the IGM and cosmological parameters. Additionally we plan to extend our power spectrum model to handle cross-correlations. This work should be regarded as our first step toward creating these models. Having these broadband models complete with all bias coefficients will allow researchers to better extract cosmological results (e.g. Ω_m , σ_8 , and $\Sigma_{\nu} m_{\nu}$) from DESI data.

We have ignored astrophysical effects such as patchy reionization [56] and fluctuations in the UV background which can impact the distribution of H_I on scales of $\mathcal{O}(10-100)$ Mpc [57, 58]. These effects are not inherently coupled to BAO physics, but their impact on the large-scale 3D power spectrum of the Lyman- α forest is significant and may affect broadband fitting. Another source of potential bias arises from the fact that our biasing model applies to total matter, making no distinction between baryonic and dark matter perturbations; this may be important since the BAO feature is somewhat different in total versus baryonic matter, even at low redshift (e.g., [44]). We leave as future work an investigation into biasing terms involving the difference $\delta_{\rm b} - \delta_{\rm m}$ between baryonic and total matter perturbations, and their potential impact on BAO scale measurements. We also leave to future work the treatment of the streaming velocity correction to cross-correlation BAO measurements, such as Lyman- α forest × quasars, which are a significant contributor to the BOSS and DESI constraining power at z > 2 [21, 59].

The DESI instrument is currently being commissioned and is planned to begin its survey this year. The statistical power of DESI, both for BAOs and broadband applications of the Lyman- α forest, is impressive [26], but that hinges on us having the correct tools to analyze, and framework in which to interpret, the data. Here we have offered a new tool for Lyman- α surveys like DESI and the 4MOST Cosmology Redshift Survey (4MOST CRS) [60], and one which can be readily adapted to 21 cm surveys such as the Canadian Hydrogen Intensity Mapping Experiment (CHIME) [61].

ACKNOWLEDGEMENTS

We thank Joe McEwen and Jonathan Blazek for providing the scripts used to calculate the BAO peak shift. We thank Paulo Montero-Camacho, Andreu Font-Ribera, and Jonathan Blazek for useful comments on the draft. JG thanks Emmanuele Castorina for fruitful discussions during his visit to Ohio State. JG also thanks Florian Beutler for his assistance in replicating results from [36] and Xiao Fang for general help with FAST-PT.

We acknowledge support from Simons Foundation award 60052667; US Department of Energy award DE-SC0019083; and NASA award 15-WFIRST15-0008.

Appendix A: Comparison of galaxy power spectra terms

Results we provide in Section IIB—while in some cases appearing different at first glance—are identical to those in [36]. As an example case, we compare Eq. (33) presented above to the analogous equations in [36], Eqs. (A24)-(A26)⁴. Recall that the full power spectrum Eq. (19) contains an overall factor of $f^2\mu^2$ in front of I_1 and a factor of $f^2\mu^4$ in front of I_2 . This fact will be necessary for making the final comparison. Focus now on the kernel of I_1 . Start with Eq. (A25) which is the piece of $P_{v_z^2|v^2}$ with a prefactor of μ^0 . Written in notation consistent with Fig. 1 and our conventions, the integral is

$$I_1(k) = -\int \frac{d^3 \mathbf{k}_1}{(2\pi)^3} \frac{k^2 (1 - \mu_1)(k_1 - k\mu_1)}{k_2^3} T_v(k_1) T_v(k_2)$$

$$\times P_{\text{lin}}(k_1) P_{\text{lin}}(k_2).$$
(A1)

⁴ There is a minor discrepancy between the two works—to wit, there is an additional factor of k^2 multiplying Eqs. (A25) and (A26). We believe this to be a typo and will disregard the factor in our comparison.

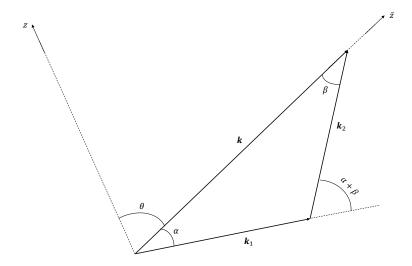


FIG. 1. Diagram showing the relationship between different wave vectors. The angles shown are related to $\mu's$ in the following way: $\mu = \cos \theta$, $\mu_1 = \cos \alpha$, $\mu_2 = \cos \beta$, and $\mu_{12} = \cos (\alpha + \beta)$.

Under symmetrization we have

$$\frac{k^{2}(1-\mu_{1})(k_{1}-k\mu_{1})}{k_{2}^{3}} \to \frac{k^{2}}{2k_{2}^{3}}\sin^{2}\alpha(k_{1}-k\cos\alpha) + \frac{k^{2}}{2k_{1}^{3}}\sin^{2}\beta(k_{2}-k\cos\beta) \tag{A2}$$

which by the law of sines reduces to

$$\frac{1}{2}\sin^2(\alpha+\beta)\left[\frac{k_1-k\cos\alpha}{k_2}+\frac{k_2-k\cos\beta}{k_1}\right].$$
 (A3)

Applying the law of cosines gives the kernel

$$-\frac{k^2}{k_1 k_2} \cos(\alpha + \beta) \sin \alpha \sin \beta. \tag{A4}$$

We follow a similar line of steps with Eq. (A26). The integral is

$$I_{2}(k) = -\int \frac{d^{3}\mathbf{k}_{1}}{(2\pi)^{3}} k^{2} \left[\frac{2k^{2}\mu_{1}^{2} - 3kk_{1}\mu_{1}^{3} - kk_{1}\mu_{1}}{k_{1}k_{2}^{3}} + \frac{3k_{1}^{2}\mu_{1}^{2} - k_{1}^{2}}{k_{1}k_{2}^{3}} \right] T_{v}(k_{1})T_{v}(k_{2})P_{\text{lin}}(k_{1})P_{\text{lin}}(k_{2}).$$
(A5)

Turning attention to the kernel of I_2 and repeatedly applying the law of sines gives

$$k^{2} \left[\frac{2\sin^{2}(\alpha+\beta)\cos^{2}\alpha}{k_{2}^{2}\sin\alpha\sin\beta} - \frac{3\sin(\alpha+\beta)\cos^{3}\alpha}{k_{2}^{2}\sin\alpha} \right]$$

$$- \frac{\sin(\alpha+\beta)\cos\alpha - 3\cos^{2}\alpha\sin\beta + \sin\beta}{k_{2}^{2}\sin\alpha}$$

$$= k^{2} \left[\frac{2\sin^{2}(\alpha+\beta)\cos^{2}\alpha + \sin^{2}\beta\left(3\cos^{2}\alpha - 1\right)}{k_{1}k_{2}\sin^{2}\alpha} \right]$$

$$- \frac{\cos\alpha\sin\beta\sin(\alpha+\beta)\left(3\cos^{2}\alpha + 1\right)}{k_{1}k_{2}\sin^{2}\alpha}$$

$$= k^{2} \left[\frac{\cos(\alpha+\beta)\left(\sin\alpha\sin\beta + 2\cos\alpha\cos\beta\right)}{k_{1}k_{2}} \right].$$
(A6)

Now we focus on the kernel of Eq. (33). Complete with the factor of 2 from Eq. (19), the kernel is

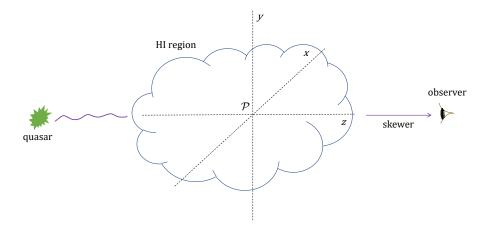


FIG. 2. Cartoon showing the relative spatial orientation between a quasar, a region of neutral hydrogen, and the observer. The origin at point \mathcal{P} will remain fixed for all transformations.

$$2k^{2} \left[\frac{\cos^{2}(\alpha+\beta)}{3k_{1}k_{2}} + \left(\frac{3}{2}\mu^{2} - \frac{1}{2} \right) \frac{\cos(\alpha+\beta)}{k_{1}k_{2}} \left(\cos\alpha\cos\beta - \frac{1}{3}\cos(\alpha+\beta) \right) \right]$$

$$= 2k^{2} \frac{\cos(\alpha+\beta)}{4k_{1}k_{2}} \left[3\mu^{2}\cos(\alpha-\beta) + \mu^{2}\cos(\alpha+\beta) - \cos(\alpha-\beta) + \cos(\alpha+\beta) \right]$$

$$= \frac{k^{2}\mu^{2}}{k_{1}k_{2}}\cos(\alpha+\beta) \left(\sin\alpha\sin\beta + 2\cos\alpha\cos\beta \right) - \frac{k^{2}}{k_{1}k_{2}}\cos(\alpha+\beta)\sin\alpha\sin\beta,$$
(A7)

which agrees with results from Eqs. (A4) and (A6) after all prefactors are included.

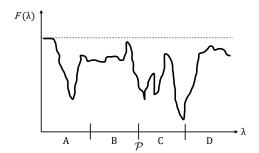
Appendix B: Proof of universality of Equation 16

A perturbative expansion for δ_F is necessary to calculate the streaming velocity-induced BAO scale shift. Previous literature such as [35] provides an analytic model applicable at linear order in δ but which relies on simulation and model-fitting to obtain a functional form of the nonlinear power spectrum. Streaming velocity terms (i.e. those with b_v , b_{1v} , or b_{sv}) contribute at second- and third-order in δ ; since we want correlations with streaming velocity terms that go up to fourth-order in δ , we need the *non-streaming velocity* terms in δ_F up to second order in δ .

We want to find the most general perturbative expansion possible for δ_F by constraining what terms it can have. To do this, we will write down exact and approximate symmetries of the Lyman- α system then use these to build a group theoretic framework. In the proceeding discussion we assume that we're looking at a snippet of the H I region sufficiently small such that $\Delta \lambda/\lambda \ll 1$ (i.e. the entire snippet is at approximately the same redshift) but large enough that $\Delta \lambda/\lambda \gg \sqrt{k_B T/m_H/c}$ (i.e., large compared to the thermal broadening and Jeans length so that the snippet contains many Lyman- α clouds). Clouds in our snippet should not evolve significantly during the time it takes light to pass through them.

We start with an H_I region oriented as in Figure 2. It has a transmitted flux spectrum shown in the left-hand plot of Figure 3 (hereafter, "3L"). We are interested in the symmetry group under which δ_F at a particular point \mathcal{P} remains fixed. The following are all possible symmetry operations:

- (i) Do nothing. This is the identity operation \hat{E} .
- (ii) Reflect the snippet across the xy-plane. The resulting flux spectrum looks like the right-hand plot of Figure 3 (hereafter, "3R"). This is the symmetry operation $\hat{\sigma}_h$.



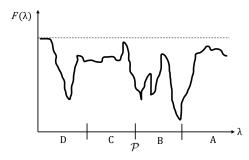


FIG. 3. Lyman- α transmitted flux as a function of wavelength. Labels A—D indicate different spatial positions along the z-axis. The left plot describes an H I region in its default orientation while the right plot shows the same region after a given transformation occurs which sends $z \to -z$ but leaves the origin \mathcal{P} fixed.

- (iii) Reflect the snippet across any plane containing the z-axis. There are an infinite number of such planes each making a unique angle with the x-axis. This infinite set of symmetry operations forms the conjugacy class $\infty \hat{\sigma}_v$. The flux spectrum we obtain is that of Figure 3L.
- (iv) Perform (ii) and (iii) in either order. The combination of these actions makes it clear that the snippet has a center of symmetry. This corresponds to the symmetry operation \hat{i} .
- (v) Consider a parcel of gas in the snippet with position vector $\mathbf{r} = (r_x, r_y, r_z)$. We can rotate this by an angle π around the axis $(\cos \varphi, \sin \varphi, 0)$, which is in the plane of the sky at position angle φ (range: $0 \le \varphi < \pi$). The matrix describing this rotation is

$$\mathbf{R} = \begin{bmatrix} \cos 2\varphi & \sin 2\varphi & 0\\ \sin 2\varphi & -\cos 2\varphi & 0\\ 0 & 0 & -1 \end{bmatrix}. \tag{B1}$$

The net result of all these restrictions is the transformation $\mathbf{R}(0,0,r_z)=(0,0,-r_z)$, i.e., we start with the transmitted flux in Figure 3L and end with Figure 3R. There are an infinite number of position angles φ that can be chosen. We call this collection of symmetry operations the conjugacy class $\infty \hat{C}_2$.

- (vi) Rotate the snippet about the z-axis by an angle φ . We can rotate clockwise or counterclockwise by any infinite number of angles. These two symmetry operations are the conjugacy class $2\hat{C}_{\infty}^{\varphi}$.
- (vii) Perform (vi) and (ii) in either order (they commute). This is the conjugacy class $2\hat{S}_{\infty}^{\varphi}$.

We have demonstrated that the Lyman- α system possesses the conjugacy classes of the $D_{\infty h}$ point group. The observable quantity in our analysis is the Lyman- α transmitted flux at \mathcal{P} , which is identical in either Figure 3L or Figure 3R. This is true for F so it necessarily holds for δ_F . Therefore δ_F must belong to the irreducible representation Σ_g^+ .

These symmetries are general properties of any of the commonly considered tracers in redshift space, whether they are continuous (e.g. Lyman- α forest flux and 21 cm flux) or discrete (e.g., galaxies and voids). Herein lies the true power of Eq. (16): given the proper choice of bias coefficients we can find any P_{11} - or P_{22} -type correlation between tracers, as well as some P_{13} -type correlations. We note that in principle it is possible to build a more complete expansion that covers all P_{13} -type correlations, but the number of correlations becomes intractable.

TABLE IV. $D_{\infty h}$ character table. Conjugacy classes are given across the top row and irreducible representations are given down the leftmost column. The last two columns list basis representations according to their transformation properties. Parentheses indicate that the entries separated by a comma must be considered together. This table is adapted from those appearing in [62, 63].

$D_{\infty h}$	Ê	$2\hat{C}^{\varphi}_{\infty}$		$\infty \hat{\sigma}_v$	\hat{i}	$\hat{\sigma}_h$	$2\hat{S}^{\varphi}_{\infty}$		$\infty \hat{C}_2$	linear functions & rotations	quadratic functions
Σ_g^+	+1	+1		+1	+1	+1	+1		+1	_	$x^2 + y^2, z^2$
Σ_g^-	+1	+1		-1	+1	+1	+1		-1	R_z	_
Π_g	+2	$+2\cos\varphi$		0	+2	-2	$-2\cos\varphi$		0	(R_x, R_y)	(xz, yz)
Δ_g	+2	$+2\cos2\varphi$		0	+2	+2	$+2\cos2\varphi$		0	_	$(x^2 - y^2, xy)$
Φ_g	+2	$+2\cos3\varphi$		0	+2	-2	$-2\cos3\varphi$		0	_	_
										_	_
E_{ng}	+2	$+2\cos n\varphi$		0	+2	$(-1)^n 2$	$(-1)^n 2\cos n\varphi$		0	_	_
										_	_
Σ_u^+	+1	+1		+1	-1	-1	-1		-1	z	_
Σ_u^-	+1	+1		-1	-1	-1	-1		+1	_	_
Π_u	+2	$+2\cos\varphi$		0	-2	+2	$+2\cos\varphi$		0	(x,y)	_
Δ_u	+2	$+2\cos 2\varphi$		0	-2	-2	$-2\cos 2\varphi$		0	_	_
Φ_u	+2	$+2\cos3\varphi$		0	-2	+2	$+2\cos3\varphi$		0	_	_
										_	_
E_{nu}	+2	$+2\cos n\varphi$		0	-2	$(-1)^{n+1}2$	$(-1)^{n+1}2\cos n\varphi$		0	_	_
• • •	• • •	• • • •	• • •	• • • •	• • •		•••	• • •	• • • •	_	_

How does one build the non-streaming velocity components of δ_F ? We begin by considering all unique fields in our problem, up to second order:

First order:
$$\delta, s_{ij}$$
 (B2)

and

Second order:
$$-\frac{1}{aH}\theta - \delta, t_{ij}$$
. (B3)

The local velocity field $\mathbf{v}(\mathbf{r})$ and local gravitational potential $\phi(\mathbf{r})$ are not included because homogeneous changes in them—and in the gravitational force—should not be observable [38]. Next, decompose each field into a direct sum of its irreducible representations. For the moment let's focus on the two first-order fields.

Matter density ρ is a scalar so $\delta = \rho/\overline{\rho} - 1$ must also be a scalar; it decomposes into Σ_g^+ . The tidal tensor s_{ij} is traceless and symmetric, meaning that only five of its nine components are independent. Which five components we choose is arbitrary—indeed one could rotate from our choice of components to any other—but only one choice gives a matrix representation of s_{ij} in block-diagonal form (i.e. a matrix built from an orthogonal basis) which is the most useful format for finding its decomposition. We determine this basis with the aide of Table IV, the $D_{\infty h}$ character table. In its last column are six quadratic basis functions (read: the basis functions for a symmetric rank-2 tensor) which give the desired result. For instance, the appearance of $x^2 + y^2$ in the first row implies that $s_{xx} + s_{yy}$ transforms under a representation of Σ_g^+ . From Table IV it is clear that s_{ij} decomposes into $\Sigma_g^+ \oplus \Pi_g \oplus \Delta_g$.

Knowing the decomposition into irreducible representations, we now turn our attention to finding the linear combination of terms describing the first-order flux overdensity.

$$\delta_F^{(1)} = \begin{bmatrix} a_1 \mid a_2 \mid a_3 \quad a_4 \mid a_5 \quad a_6 \end{bmatrix} \begin{bmatrix} \frac{\delta}{s_{zz}} \\ \frac{s_{xz}}{s_{yz}} \\ \frac{s_{yz}}{s_{xy}} \end{bmatrix}, \tag{B4}$$

where bars are used both to separate components according to their irreducible representation and to separate the two fields. Symmetries of the Lyman- α system are such that it doesn't matter whether we first perform a transformation in (i)–(vii) on the initial fields then act with a coefficient matrix on the resultant fields, or first act with the coefficient matrix on the initial fields then perform a transformation in (i)–(vii) on the resultant fields; both cases result in $\delta_F^{(1)}$. We write the group theoretic version of this statement as

$$\Gamma_{\Sigma_a^+}(g) = f\Gamma_a(g)\mathbf{x} = \Gamma_b(g)f\mathbf{x},\tag{B5}$$

where $\Gamma_i(g)$ is the irreducible representation i for all group elements g, f is a linear mapping between the vector spaces of irreducible representations a and b, and \mathbf{x} is any block of the vertical vector in Eq. (B4) we're considering. Suppose $a \neq b$. Schur's lemma applied to the second equality in Eq. (B5) tells us that either f = 0 or f is an equivalence between a and b. However since a and b are irreducible, there cannot be an equivalence between them, so f = 0. The first equality in Eq. (B5) implies no term is contributed to the expansion for $\delta_F^{(1)}$. Alternatively, suppose a = b. This implies $a = \Sigma_g^+$, the representation for which all transformations are given by the identity matrix. Therefore the map f must go from one vector space to itself (i.e. $f: V \to V$). By Schur's lemma, f must be equal to a constant times the identity matrix. Taken together, the preceding results mean that $a_3 - a_6$ in Eq. (B4) are all zero.

We now turn our attention to the second-order fields and write

$$\delta_F^{(2)} = \begin{bmatrix} a_1' \mid a_2' \mid a_3' \quad a_4' \mid a_5' \quad a_6' \end{bmatrix} \begin{bmatrix} -\theta/aH - \delta \\ t_{zz} \\ t_{xz} \\ t_{yz} \\ t_{xy} \end{bmatrix}. \tag{B6}$$

All arguments previously given to find the linear combination of terms that build $\delta_F^{(1)}$ apply to building $\delta_F^{(2)}$ as well. Therefore $a_3'-a_6'$ in Eq. (B6) are all zero.

Other second-order contributions are built from products of first-order elements. Take these products and decompose them into irreducible representations:

$$\delta^2: \Sigma_q^+ \otimes \Sigma_q^+ = \Sigma_q^+, \tag{B7}$$

$$\delta s_{ij}: \Sigma_q^+ \otimes (\Sigma_q^+ \oplus \Pi_g \oplus \Delta_g) = \Sigma_q^+ \oplus \Pi_g \oplus \Delta_g,$$
 (B8)

and

$$s_{ij}s_{kl}: (\Sigma_g^+ \oplus \Pi_g \oplus \Delta_g) \otimes (\Sigma_g^+ \oplus \Pi_g \oplus \Delta_g) = 3\Sigma_g^+ \oplus 2[\Sigma_g^-] \oplus 2\Pi_g \oplus [2\Pi_g] \oplus 2\Delta_g \oplus [\Delta_g] \oplus \Phi_g \oplus [\Phi_g] \oplus E_{4g}$$

$$\to 3\Sigma_g^+ \oplus 2\Pi_g \oplus 2\Delta_g \oplus \Phi_g \oplus E_{4g}. \tag{B9}$$

The direct sums and products above are calculated using the characters in Table IV. (Some representations appear in brackets in Eq. B9 because they arise from the antisymmetric part of the direct product; since s_{ij} and s_{kl} are the same tidal field, we will not have these terms. Alternatively the symmetrical part of the product of the dimension 5 representation $\Sigma_g^+ \oplus \Pi_g \oplus \Delta_g$ with itself has dimension $5 \times 6/2 = 15$ instead of $5^2 = 25$.) As before, Schur's lemma tells us that only the pieces of terms in δ^2 , δs_{ij} , and $s_{ij}s_{kl}$ which transform as Σ_g^+ may have a nonzero coefficient. Two of these are obvious: δ^2 and δs_{zz} . Eq. (B9) shows that there are three independent terms in the expansion of s^2 which may have nonzero coefficients. Note that $s^2 = s_{ij}s_{ij}$ is a rank-4 tensor. Just as quadratic basis functions in Table IV describe various components of the rank-2 tensor s_{ij} , products of these same functions should describe pieces of s^2 . However not every possible product will contribute. Products of irreducible representations which can be decomposed into direct sums involving Σ_g^+ are $\Sigma_g^+ \otimes \Sigma_g^+$, $\Pi_g \otimes \Pi_g$, and $\Delta_g \otimes \Delta_g$. These correspond to basis functions of the form s_{zz}^2 , $s_{xz}^2 + s_{yz}^2$, and $(s_{xx} - s_{yy})^2 + s_{xy}^2$, respectively⁵. The full expansion for s^2 written in a format consistent with a quartic basis is

$$s^{2} = s_{xx}^{2} + s_{yy}^{2} + s_{zz}^{2} + 2(s_{xy}^{2} + s_{xz}^{2} + s_{yz}^{2})$$

$$= s_{zz}^{2} + 2(s_{xz}^{2} + s_{yz}^{2}) + \frac{1}{2}(s_{xx} - s_{yy})^{2} + \frac{1}{2}(s_{xx} + s_{yy})^{2} + 2s_{xy}^{2}$$

$$= \frac{3}{2}s_{zz}^{2} + 2(s_{xz}^{2} + s_{yz}^{2}) + \frac{1}{2}(s_{xx} - s_{yy})^{2} + 2s_{xy}^{2}.$$
(B10)

Without loss of generality we choose $a_1''s^2$, $\frac{3}{2}a_2''s_{zz}^2$, and $2a_3''(s_{xz}^2+s_{yz}^2)$ as the three independent terms (with coefficients) in Eq. (B10).

⁵ For simplicity we've simply added the squares of the elements for each two-tuple in the last column of Table IV, but the correct linear combination to build quartic basis functions is more elaborate. Do not get perturbed when, for example, we give different coefficients to $(s_{xx} - s_{yy})^2$ and s_{xy}^2 in Eq. (B10).

We make note of Eq. (64) which allows us to absorb the $-\theta/aH - \delta$ contribution from Eq. (B6) into δ^2 and s^2 contributions. Taking the results of this appendix and redefining constants, we obtain

$$\delta_{F,\text{no bv}}(\mathbf{s}) = c_1 \delta(\mathbf{r}) + c_2 s_{zz}(\mathbf{r}) + c_3 \delta^2(\mathbf{r}) + c_4 s^2(\mathbf{r}) + c_5 \delta(\mathbf{r}) s_{zz}(\mathbf{r}) + c_6 t_{zz}(\mathbf{r}) + c_7 s_{zz}^2(\mathbf{r}) + c_8 [s_{xz}^2(\mathbf{r}) + s_{yz}^2(\mathbf{r})]. \quad (B11)$$

- [1] Planck Collaboration, N. Aghanim, Y. Akrami, M. Ashdown, J. Aumont, C. Baccigalupi, M. Ballardini, et al., ArXiv e-prints, arXiv:1807.06209 (2018), arXiv:1807.06209 [astro-ph.CO].
- [2] A. G. Riess, A. V. Filippenko, P. Challis, A. Clocchiatti, A. Diercks, P. M. Garnavich, R. L. Gilliland, et al., Astron. J. 116, 1009 (1998), astro-ph/9805201.
- [3] S. Perlmutter, G. Aldering, G. Goldhaber, R. A. Knop, P. Nugent, P. G. Castro, S. Deustua, et al., Astrophys. J. 517, 565 (1999), astro-ph/9812133.
- [4] D. H. Weinberg, M. J. Mortonson, D. J. Eisenstein, C. Hirata, A. G. Riess, and E. Rozo, Phys. Rep. 530, 87 (2013), arXiv:1201.2434.
- [5] B. S. Ryden, Introduction to Cosmology (Addison Wesley, 2003).
- [6] W. J. Percival, C. M. Baugh, J. Bland-Hawthorn, T. Bridges, R. Cannon, S. Cole, M. Colless, C. Collins, W. Couch, and G. Dalton, Mon. Not. R. Astron. Soc. 327, 1297 (2001), arXiv:astro-ph/0105252 [astro-ph].
- $[7] \ C. \ Blake \ and \ K. \ Glazebrook, \ Astrophys. \ J. \ {\bf 594}, \ 665 \ (2003), \ arXiv:astro-ph/0301632 \ [astro-ph].$
- [8] W. Hu and Z. Haiman, Phys. Rev. D 68, 063004 (2003), arXiv:astro-ph/0306053 [astro-ph].
- [9] E. V. Linder, Phys. Rev. D **68**, 083504 (2003), arXiv:astro-ph/0304001 [astro-ph].
- [10] H.-J. Seo and D. J. Eisenstein, Astrophys. J. 598, 720 (2003), arXiv:astro-ph/0307460 [astro-ph].
- [11] S. Cole, W. J. Percival, J. A. Peacock, P. Norberg, C. M. Baugh, C. S. Frenk, I. Baldry, J. Bland-Hawthorn, T. Bridges, and R. Cannon, Mon. Not. R. Astron. Soc. 362, 505 (2005), arXiv:astro-ph/0501174 [astro-ph].
- [12] D. J. Eisenstein, I. Zehavi, D. W. Hogg, R. Scoccimarro, M. R. Blanton, R. C. Nichol, R. Scranton, H.-J. Seo, M. Tegmark, and Z. Zheng, Astrophys. J. 633, 560 (2005), arXiv:astro-ph/0501171 [astro-ph].
- [13] F. Beutler, C. Blake, M. Colless, D. H. Jones, L. Staveley-Smith, L. Campbell, Q. Parker, W. Saunders, and F. Watson, Mon. Not. R. Astron. Soc. 416, 3017 (2011), arXiv:1106.3366 [astro-ph.CO].
- [14] C. Blake, E. A. Kazin, F. Beutler, T. M. Davis, D. Parkinson, S. Brough, M. Colless, C. Contreras, W. Couch, and S. Croom, Mon. Not. R. Astron. Soc. 418, 1707 (2011), arXiv:1108.2635 [astro-ph.CO].
- [15] F. Beutler, H.-J. Seo, A. J. Ross, P. McDonald, S. Saito, A. S. Bolton, J. R. Brownstein, C.-H. Chuang, A. J. Cuesta, and D. J. Eisenstein, Mon. Not. R. Astron. Soc. 464, 3409 (2017), arXiv:1607.03149 [astro-ph.CO].
- [16] A. J. Ross, F. Beutler, C.-H. Chuang, M. Pellejero-Ibanez, H.-J. Seo, M. Vargas-Magaña, A. J. Cuesta, W. J. Percival, A. Burden, and A. G. Sánchez, Mon. Not. R. Astron. Soc. 464, 1168 (2017), arXiv:1607.03145 [astro-ph.CO].
- [17] S. Alam, M. Ata, S. Bailey, F. Beutler, D. Bizyaev, J. A. Blazek, A. S. Bolton, J. R. Brownstein, A. Burden, and C.-H. Chuang, Mon. Not. R. Astron. Soc. 470, 2617 (2017), arXiv:1607.03155 [astro-ph.CO].
- [18] S.-F. Chen, E. Castorina, and M. White, J. Cosmol. Astropart. Phys. 2019 (6), 006, arXiv:1903.00437 [astro-ph.CO].
- [19] N. G. Busca, T. Delubac, J. Rich, S. Bailey, A. Font-Ribera, D. Kirkby, J. M. Le Goff, M. M. Pieri, A. Slosar, and É. Aubourg, Astron. Astrophys. **552**, A96 (2013), arXiv:1211.2616 [astro-ph.CO].
- [20] A. Slosar, V. Iršič, D. Kirkby, S. Bailey, N. G. Busca, T. Delubac, J. Rich, É. Aubourg, J. E. Bautista, and V. Bhardwaj, J. Cosmol. Astropart. Phys. **2013** (4), 026, arXiv:1301.3459 [astro-ph.CO].
- [21] A. Font-Ribera, D. Kirkby, N. Busca, J. Miralda-Escudé, N. P. Ross, A. Slosar, J. Rich, É. Aubourg, S. Bailey, and V. Bhardwaj, J. Cosmol. Astropart. Phys. 2014 (5), 027, arXiv:1311.1767 [astro-ph.CO].
- [22] T. Delubac, J. E. Bautista, N. G. Busca, J. Rich, D. Kirkby, S. Bailey, A. Font-Ribera, A. Slosar, K.-G. Lee, and M. M. Pieri, Astron. Astrophys. 574, A59 (2015), arXiv:1404.1801 [astro-ph.CO].
- [23] J. E. Bautista, N. G. Busca, J. Guy, J. Rich, M. Blomqvist, H. du Mas des Bourboux, M. M. Pieri, A. Font-Ribera, S. Bailey, and T. Delubac, Astron. Astrophys. 603, A12 (2017), arXiv:1702.00176 [astro-ph.CO].
- [24] V. de Sainte Agathe, C. Balland, H. du Mas des Bourboux, N. G. Busca, M. Blomqvist, J. Guy, J. Rich, A. Font-Ribera, M. M. Pieri, J. E. Bautista, K. Dawson, J.-M. Le Goff, A. de la Macorra, N. Palanque-Delabrouille, W. J. Percival, I. Pérez-Ràfols, D. P. Schneider, A. Slosar, and C. Yèche, Astron. Astrophys. 629, A85 (2019), arXiv:1904.03400 [astro-ph.CO].
- [25] C. M. Hirata, Mon. Not. R. Astron. Soc. 474, 2173 (2018).
- [26] DESI Collaboration, A. Aghamousa, J. Aguilar, S. Ahlen, S. Alam, L. E. Allen, C. Allende Prieto, J. Annis, S. Bailey, and C. Balland, arXiv e-prints, arXiv:1611.00036 (2016), arXiv:1611.00036 [astro-ph.IM].
- [27] J. Silk, Astrophys. J. **151**, 459 (1968).
- [28] D. Tseliakhovich and C. Hirata, Phys. Rev. D 82, 083520 (2010), arXiv:1005.2416 [astro-ph.CO].
- [29] J. A. Blazek, J. E. McEwen, and C. M. Hirata, Phys. Rev. Lett. 116, 121303 (2016).
- [30] D. Tseliakhovich, R. Barkana, and C. M. Hirata, Mon. Not. R. Astron. Soc. 418, 906 (2011), arXiv:1012.2574 [astro-ph.CO].
- [31] N. Dalal, U.-L. Pen, and U. Seljak, J. Cosmol. Astropart. Phys. 2010 (11), 007, arXiv:1009.4704 [astro-ph.CO].
- [32] J. Yoo, N. Dalal, and U. Seljak, J. Cosmol. Astropart. Phys. 2011 (7), 018, arXiv:1105.3732 [astro-ph.CO].
- [33] J. Yoo and U. Seljak, Phys. Rev. D 88, 103520 (2013), arXiv:1308.1401 [astro-ph.CO].
- [34] Z. Slepian and D. J. Eisenstein, Mon. Not. R. Astron. Soc. 448, 9 (2015), arXiv:1411.4052 [astro-ph.CO].

- [35] A. Arinyo-i-Prats, J. Miralda-Escudé, M. Viel, and R. Cen, J. Cosmol. Astropart. Phys. 2015 (12), 017, arXiv:1506.04519 [astro-ph.CO].
- [36] F. Beutler, U. Seljak, and Z. Vlah, Mon. Not. R. Astron. Soc. 470, 2723 (2017).
- [37] F. Bernardeau, S. Colombi, E. Gaztañaga, and R. Scoccimarro, Phys. Rep. 367, 1 (2002), arXiv:astro-ph/0112551 [astro-ph].
- [38] P. McDonald and A. Roy, J. Cosmol. Astropart. Phys. 2009 (8), 020, arXiv:0902.0991 [astro-ph.CO].
- [39] N. Kaiser, Mon. Not. R. Astron. Soc. 227, 1 (1987).
- [40] M. Rauch, Ann. Rev. Astron. Astrophys. 36, 267 (1998), arXiv:astro-ph/9806286 [astro-ph].
- [41] U. Seljak, J. Cosmol. Astropart. Phys. 2012 (3), 004, arXiv:1201.0594 [astro-ph.CO].
- [42] N. Y. Gnedin and L. Hui, Mon. Not. R. Astron. Soc. 296, 44 (1998), arXiv:astro-ph/9706219 [astro-ph].
- [43] M. McQuinn and M. White, Mon. Not. R. Astron. Soc. 415, 2257 (2011), arXiv:1102.1752 [astro-ph.CO].
- [44] D. J. Eisenstein, H.-J. Seo, and M. White, Astrophys. J. 664, 660 (2007), arXiv:astro-ph/0604361 [astro-ph].
- [45] J. E. McEwen, X. Fang, C. M. Hirata, and J. A. Blazek, J. Cosmol. Astropart. Phys. 2016 (9), 015, arXiv:1603.04826 [astro-ph.CO].
- [46] X. Fang, J. A. Blazek, J. E. McEwen, and C. M. Hirata, J. Cosmol. Astropart. Phys. 2017 (2), 030, arXiv:1609.05978 [astro-ph.CO].
- [47] S. T. Thornton and J. B. Marion, Classical Dynamics of Particles and Systems, 5th ed. (Brooks/Cole—Thomson Learning, 2004).
- [48] Black Hole Perturbation Toolkit, (bhptoolkit.org) (2016).
- [49] V. Springel, Mon. Not. R. Astron. Soc. **364**, 1105 (2005), arXiv:astro-ph/0505010 [astro-ph].
- [50] J. E. Gunn and B. A. Peterson, Astrophys. J. 142, 1633 (1965).
- [51] D. H. Weinberg, L. Hernsquit, N. Katz, R. Croft, and J. Miralda-Escudé, in Structure and Evolution of the Intergalactic Medium from QSO Absorption Line System, edited by P. Petitjean and S. Charlot (1997) p. 133, arXiv:astro-ph/9709303 [astro-ph].
- [52] S. S. Tie, D. H. Weinberg, P. Martini, W. Zhu, S. Peirani, T. Suarez, and S. Colombi, Mon. Not. R. Astron. Soc. 487, 5346 (2019).
- [53] H.-J. Seo, E. R. Siegel, D. J. Eisenstein, and M. White, Astrophys. J. 686, 13 (2008), arXiv:0805.0117 [astro-ph].
- [54] D. J. Eisenstein and W. Hu, Astrophys. J. 496, 605 (1998), arXiv:astro-ph/9709112 [astro-ph].
- [55] D. Schlegel, J. A. Kollmeier, and S. Ferraro, in Bulletin of the American Astronomical Society, Vol. 51 (2019) p. 229, arXiv:1907.11171 [astro-ph.IM].
- [56] P. Montero-Camacho, C. M. Hirata, P. Martini, and K. Honscheid, Mon. Not. R. Astron. Soc. 487, 1047 (2019), arXiv:1902.02892 [astro-ph.CO].
- [57] A. Pontzen, Phys. Rev. D 89, 083010 (2014), arXiv:1402.0506 [astro-ph.CO].
- [58] S. Gontcho A Gontcho, J. Miralda-Escudé, and N. G. Busca, Mon. Not. R. Astron. Soc. 442, 187 (2014), arXiv:1404.7425 [astro-ph.CO].
- [59] H. du Mas des Bourboux, J.-M. Le Goff, M. Blomqvist, N. G. Busca, J. Guy, J. Rich, C. Yèche, J. E. Bautista, É. Burtin, K. S. Dawson, D. J. Eisenstein, A. Font-Ribera, D. Kirkby, J. Miralda-Escudé, P. Noterdaeme, N. Palanque-Delabrouille, I. Pâris, P. Petitjean, I. Pérez-Ràfols, M. M. Pieri, N. P. Ross, D. J. Schlegel, D. P. Schneider, A. Slosar, D. H. Weinberg, and P. Zarrouk, Astron. Astrophys. 608, A130 (2017), arXiv:1708.02225 [astro-ph.CO].
- [60] J. Richard, J. P. Kneib, C. Blake, A. Raichoor, J. Comparat, T. Shanks, J. Sorce, M. Sahlén, C. Howlett, E. Tempel, R. McMahon, M. Bilicki, B. Roukema, J. Loveday, D. Pryer, T. Buchert, C. Zhao, and CRS Team, The Messenger 175, 50 (2019), arXiv:1903.02474 [astro-ph.CO].
- [61] K. Bandura, G. E. Addison, M. Amiri, J. R. Bond, D. Campbell-Wilson, L. Connor, J.-F. Cliche, G. Davis, M. Deng, N. Denman, et al., Canadian Hydrogen Intensity Mapping Experiment (CHIME) pathfinder, in Proc. SPIE, Society of Photo-Optical Instrumentation Engineers (SPIE) Conference Series, Vol. 9145 (2014) p. 914522.
- [62] J. R. Ferraro and J. S. Ziomek, Introductory Group Theory and Its Application to Molecular Structure, 2nd ed. (Springer US, 1975).
- [63] A. Gelessus, Character table for the point group d_{∞h}, http://symmetry.jacobs-university.de/cgi-bin/group.cgi? group=1001&option=4 (2018), [Accessed: 13-January-2020].