Random Projection and Recovery for High Dimensional Optimization With Arbitrary Outliers

Hu Ding¹

Jiawei Huang¹

Ruizhe Qin¹

Fan Yang¹

¹School of Computer Science and Technology, University of Science and Technology of China, He Fei, China,

Abstract

Robust optimization problems have attracted considerable attention in recent years. In this paper, we focus on two fundamental robust optimization problems: SVM with outliers and k-center clustering with outliers. The key obstacle is that the outliers can be located arbitrarily in the space (e.g., by an attacker), and thus they are actually quite challenging combinatorial optimization problems. Their computational complexities can be very high especially in high dimensional spaces. The Johnson-Lindenstrauss (JL) Transform is a popular random projection method for dimension reduction. Though the JL transform has been widely studied in the past decades, its effectiveness for dealing with high-dimensional optimizations with outliers has never been investigated before (to the best of our knowledge). Based on some novel insights from the geometry, we prove that the complexities of these two problems can be significantly reduced through the JL transform. Moreover, we prove that the solution in the dimensionality-reduced space can be efficiently recovered in the original \mathbb{R}^d while the quality is still preserved. To study its performance in practice, we compare different JL transform methods with several other well known dimension reduction methods in our experiments.

1 INTRODUCTION

Johnson-Lindenstrauss (JL) Transform is a popular random projection method for solving high-dimensional problems in different areas [Durrant and Kabán, 2012]. Compared with the *data-aware* dimension reduction techniques (*e.g.*, PCA and feature selection) [Cunningham and Ghahramani, 2015], JL transform is a *data-oblivious* technique that is more convenient to implement in practice, especially for distributed computing and streaming data. **Lemma 1** ([Johnson and Lindenstrauss, 1984]). Given $\varepsilon > 0$, $n \in \mathbb{Z}^+$, and $\tilde{d} = O(\frac{\log n}{\varepsilon^2})$, for any set *P* of *n* points in \mathbb{R}^d , there exists a mapping $f \colon \mathbb{R}^d \to \mathbb{R}^{\tilde{d}}$ such that for all $p, q \in P$,

$$\left| ||p-q||^2 - ||f(p) - f(q)||^2 \right| \le \varepsilon ||p-q||^2.$$
 (1)

Here, we use $|| \cdot ||$ to denote the Euclidean distance. The mapping f in Lemma 1 is called the "JL transform".

The lemma shows that only $O(\frac{\log n}{\epsilon^2})$ dimensions, which is independent of *d*, are sufficient to approximately preserve their pairwise distances. In the past decades, a large amount of articles focused on the construction of "*f*". Actually, a simple way is to build a $\tilde{d} \times d$ matrix *A* where each entry is an independent Gaussian $\mathcal{N}(0,1)$ random variable [Dasgupta and Gupta, 2003]. Achlioptas [2003] proposed a much easier implementation with entries belonging in $\{0,\pm1\}$. Inspired by *Heisenberg's Uncertainty Principle*, Ailon and Chazelle [2009] provided a faster implementation via *Walsh-Hadamard* matrix. Furthermore, a number of improvements on the sparsity of the matrix *A* have been proposed, such as [Kane and Nelson, 2014, Dasgupta et al., 2010].

1.1 OUR CONTRIBUTIONS

In this paper, we study the effectiveness of JL transform for the optimization problems with outliers in high dimensions. A real-world dataset often contains a significant amount of outliers that can seriously affect the final result in machine learning [Zimek et al., 2012]. Moreover, an attacker can inject a small set of outliers to the dataset so as to make the decision boundary severely deviate and cause unexpected mis-classification [Biggio and Roli, 2018]. Therefore, designing robust machine learning algorithms are urgently needed to meet these challenges. We consider two fundamental optimization problems in high dimensions: **support vector machine (SVM) with outliers** and *k*-center clustering with outliers. Also, we assume that the outliers can be located arbitrarily in the space (*e.g.*, by an attacker). Both of the two problems have many important applications for classification and data analysis [Tan et al., 2006].

Because we cannot impose any restriction on the outliers, existing methods for these two problems often have high complexities (more related works are shown in Section 1.2). In the past years, we are aware that JL transform has been widely studied for reducing the time complexities for the clustering [Kerber and Raghvendra, 2014, Boutsidis et al., 2014, Cohen et al., 2015, Makarychev et al., 2019] and SVM [Arriaga and Vempala, 2006, Balcan et al., 2006, Kumar et al., 2008, Shi et al., 2012, Paul et al., 2014] problems. But its effectiveness for the case with arbitrary outliers has never been studied, to the best of our knowledge.

Another key issue concerned in this paper is the "recovery" step. One may seek to recover the solution from the dimensionality-reduced space to the original \mathbb{R}^d with preserving the quality (*e.g.*, the radius for *k*-center clustering or the separating margin for SVM). The recovery step is important for clustering/classifying new coming data and extracting other useful information from the original space [Zhang et al., 2013]. For example, the normal vector of the SVM separating hyperplane in the original input space can provide us useful information on the features and their relations to classification. It is worth to emphasize that most of the previous articles on JL transform (even only for the case without outliers, *e.g.*, [Balcan et al., 2006, Shi et al., 2012, Paul et al., 2014]) are in lack of the discussion on the recovery step.

To analyze the quality for dimension reduction and recovery, **the major challenge** is that the outliers and inliers are mixed and an outlier can even become an inlier (and vice versa) in the dimensionality-reduced space (this is also the key difference that has never been considered in the previous articles on dimension reduction). In this paper, we provide a unified framework for dimension reduction and recovery with provable quality guarantee. **The framework can be summarized as the following three steps:**

- 1. Apply the JL transform f to reduce the dimensionality of the input dataset P.
- 2. Run any existing algorithm \mathscr{A} in the dimensionalityreduced space and obtain the solution $\bar{\mathbf{x}}$.
- 3. Recover the solution $f^{-1}(\bar{\mathbf{x}})$ in the original space by using the sparse approximation techniques.

The whole complexity consists of three parts corresponding to the above three steps. In practice, the time complexities of the first and third steps are neglectable. Also, since we reduce the dimension in step 2, the whole complexity is reduced consequently. We will discuss the time complexities in Section 3 and 4 with more details. Another highlight is that any existing algorithm for SVM with outliers or *k*center clustering with outliers can be used as the black box in step 2. Hence the efficiency of our framework can be always improved if any new algorithm is proposed in future.

1.2 OTHER RELATED WORKS

SVM and robust SVM. SVM is a popular model for classification [Chang and Lin, 2011]. A number of methods have been proposed, such as [Cortes and Vapnik, 1995, Platt, 1999, Crisp and Burges, 1999, Scholkopf et al., 2000], for the SVM problem. One-class SVM has also been used as an efficient approach for anomaly detection [Erfani et al., 2016, Schölkopf et al., 1999]. In recent years, a number of algorithms were also developed for dealing with the case that a significant fraction of outliers are mixed in the dataset [Xu et al., 2006, Yang et al., 2010, Suzumura et al., 2014, Ding and Xu, 2015, Xu et al., 2017]. But these algorithms usually are super-linear and cannot efficiently deal with large datasets in high dimensions. Also, several defending strategies for SVM against adversarial attacks were summarized in the recent survey paper [Biggio and Roli, 2018].

Beyond the aforementioned JL transform based dimension reduction methods in Section 1.1, a number of other methods (*e.g.*, feature selection) were also proposed for speeding up SVM training [Rahimi and Recht, 2008, Paul et al., 2015]. However, to the best of our knowledge, it is still unclear about their quality guarantees in the presence of outliers.

k-center clustering with outliers. Charikar et al. [2001] proposed a 3-approximation algorithm for *k*-center clustering with outliers in arbitrary metrics. The time complexity of their algorithm is quadratic in data size. A following streaming $(4 + \varepsilon)$ -approximation algorithm was proposed by [Mc-Cutchen and Khuller, 2008]. Chakrabarty et al. [2016] gave a 2-approximation algorithm for metric *k*-center clustering with outliers based on the LP relaxation techniques. Bădoiu et al. [2002] proposed a coreset based approach but having an exponential time complexity if *k* is not a constant. Recently, Ding et al. [2019] provided a greedy algorithm that yields a bi-criteria approximation (returning more than *k* clusters). The distributed algorithms include [Malkomes et al., 2015, Ceccarello et al., 2019].

2 PRELIMINARIES

As mentioned before, we do not impose any restriction on the outliers. We define the following combinatorial optimization problems following the "**trimming**" idea from robust statistics [Rousseeuw and Leroy, 1987].

For the SVM problem, we consider one-class and two-class separately. Let *o* be the origin of the \mathbb{R}^d space. Given a point *x*, denote by \mathscr{H}_x the hyperplane passing through *x* and being orthogonal to the vector x - o. We define \mathscr{H}_x^+ to be the closed half space that is bounded by \mathscr{H}_x and excludes the origin *o*. We use $|\cdot|$ to denote the size of a given point set.

Definition 1 (One-class SVM with Outliers). Given a set P of n points in \mathbb{R}^d and $\gamma \in (0, 1)$, the problem of one-class SVM with outliers is to find a point x such that $|P \cap \mathscr{H}_x^+| = (1 - \gamma)n$ and the (Euclidean) norm ||x|| is maximized. "||x||" actually is the margin width separating o and \mathscr{H}_x .

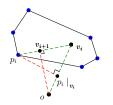


Figure 1: An illustration of step 2 in Algorithm 1. After finding the point p_i , the algorithm updates v_i to v_{i+1} .

Definition 2 (Two-class SVM with Outliers). Given two point sets P_1 and P_2 in \mathbb{R}^d and two small parameters $\gamma_1, \gamma_2 \in$ (0,1), the problem of two-class SVM with outliers is to find two subsets $P'_1 \subset P_1$ and $P'_2 \subset P_2$ with $|P'_1| = (1 - \gamma_1)|P_1|$ and $|P'_2| = (1 - \gamma_2)|P_2|$, and a margin separating P'_1 and P'_2 , such that the width of the margin is maximized. The margin is the region bounded by two parallel hyperplanes.

Definition 3 (*k*-Center Clustering with Outliers). Given a set *P* of *n* points in \mathbb{R}^d , $k \in \mathbb{Z}^+$, and $\gamma \in (0,1)$, *k*-center clustering with outliers is to find a subset $P' \subseteq P$, where $|P'| = (1 - \gamma)n$, and *k* centers $\{c_1, \dots, c_k\} \subset \mathbb{R}^d$, such that $\max_{p \in P'} \min_{1 \le j \le k} ||p - c_j||$ is minimized.

We use $\mathbb{B}(c, r)$ to denote the ball centered at a point *c* with radius r > 0. The problem of Definition 3 in fact is to find *k* equal-sized balls, $\{\mathbb{B}(c_1, r), \dots, \mathbb{B}(c_k, r)\}$, to cover at least $(1 - \gamma)n$ points of *P*, and the radius *r* is minimized.

Obviously, in the above definitions, if we set $\gamma = 0$ ($\gamma_1 = \gamma_2 = 0$), the problems should be equivalent with the ordinary one-class (two-class) SVM and *k*-center clustering.

Approximation ratio. We also need to clarify the "approximation ratio" for a solution. Let $\lambda \ge 1$. For the SVM with outliers problems, denote by w_{opt} the width of the optimal margin. Then, for any solution having the margin width $w \ge \frac{1}{\lambda} w_{opt}$, we say that it is a $\frac{1}{\lambda}$ -approximate solution. For *k*-center clustering with outliers, denote by r_{opt} the radius of the optimum solution. Then, for any solution having radius $r \le \lambda r_{opt}$, we say that it is a λ -approximate solution.

2.1 SPARSE APPROXIMATION ALGORITHMS

We introduce two sparse approximation algorithms which will be used as the sub-routines in our framework.

Gilbert's algorithm [Gilbert, 1966]. The algorithm is designed for solving the following *polytope distance problem*. Assume *o* is the origin and let *S* be a given set of points in \mathbb{R}^d . The problem is to find a point *q* inside the convex hull of *S* (denoted as $\operatorname{conv}(S)$) such that the norm ||q|| is minimized. The obtained norm, $\min_{q \in \operatorname{conv}(S)} ||q||$, is called the polytope distance between *o* and *S*.

Before presenting the algorithm, we introduce the following definition first. For any two points p and $q \in \mathbb{R}^d$, denote by $p \mid_q$ the orthogonal projection of p on the supporting line of segment \overline{oq} . The norm $||p|_q||$ is called the "projection distance" of p to the origin o on \overline{oq} .

Definition 4 (ε -Approximation of Polytope Distance). Let $q \in \text{conv}(S)$ and $\varepsilon \in (0,1)$. The point q is an ε -approximation of the polytope distance if $||q|| \le \frac{1}{1-\varepsilon} ||p||_q ||$ for any $p \in S$.

Obviously, $\min_{p \in S} \{ ||p|_q| |\}$ is no larger than the real polytope distance. Thus, if q is an ε -approximation, its norm ||q|| is no larger than $\frac{1}{1-\varepsilon}$ times the real polytope distance. Gilbert's algorithm (Algorithm 1) is a standard greedy algorithm that improves the current solution by selecting the point $p_i \in S$ having the smallest projection distance in each iteration, until an ε -approximation is achieved.

Algorithm 1 Gilbert's Algorithm [Gilbert, 1966]

Input: A point set *S* in \mathbb{R}^d , the origin *o*, and $\varepsilon \in (0, 1)$.

- 1. Select the point v_1 that is the closest point in *S* to *o*.
- 2. Initialize i = 1. Iteratively perform the following steps until v_i is an ε -approximation as Definition 4.
 - (a) Find the point p_i ∈ S who has the smallest projection distance to o on ov_i, *i.e.*, p_i = argmin_{p∈S}{||p |_{vi} ||} (see Figure 1).
 - (b) Let v_{i+1} be the point on segment $\overline{v_i p_i}$ closest to the origin *o*; update i = i + 1.

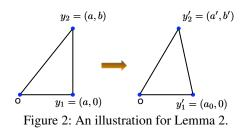
Output: v_i .

Proposition 1 ([Gärtner and Jaggi, 2009, Clarkson, 2010]). Suppose $D = \max_{p,q \in S} ||p - q||$ and $\rho \ge 0$ is the polytope distance between o and S, and let $E = D^2/\rho^2$. For any $\varepsilon \in (0, 1)$, Algorithm 1 takes at most $2\lceil 2E/\varepsilon \rceil$ steps to achieve an ε -approximation of polytope distance.

The selected set of points $T = \{p_i \mid 1 \le i \le 2\lceil 2E/\epsilon \rceil\}$ in Algorithm 1 is called the "coreset" of polytope distance.

BC's Algorithm[**Bădoiu and Clarkson, 2003**]. Let $0 < \varepsilon < 1$ and *S* be a set of points in \mathbb{R}^d . The BC's algorithm is an iterative procedure for computing an approximate center of MEB(*S*) (we use MEB(·) to denote the minimum enclosing ball of a given point set). Initially, it selects an arbitrary point from *S* and places it into an initially empty set *T*. In each of the following $\lceil 2/\varepsilon \rceil$ iterations, the algorithm updates the center of MEB(*T*) and adds to *T* the farthest point from the current center of MEB(*T*). Finally, the center of MEB(*T*) yields a $(1 + \varepsilon)$ -approximation for MEB(*S*). The selected set of $\lceil 2/\varepsilon \rceil$ points (*i.e.*, *T*) is called the "coreset" of MEB.

Remark 1. (sparse approximation) A benefit of these two algorithms is that the solution, the point v_i inside conv(S)or the approximate ball center of S, can always be represented by a convex combination of the obtained coreset T (which in fact is a sparse approximation of the optimal solution). Moreover, the coefficients of this convex combination have been simultaneously generated after running the algorithm (since these coefficients are always recorded in each iteration). In our following algorithms, we will use these coefficients to recover the solution from the JL transform.



3 SVM WITH OUTLIERS

To solve the SVM with outliers problems, we introduce an important geometric result below. Let Δoy_1y_2 be a right triangle in a two-dimensional plane, where *o* is the origin, $y_1 = (a,0)$, and $y_2 = (a,b)$ with a,b > 0 (see Figure 2). Suppose the points y_1 and y_2 are moved to the new locations $y'_1 = (a_0,0)$ and $y'_2 = (a',b')$, respectively. Consequently, they form a new triangle $\Delta oy'_1y'_2$.

Lemma 2. (triangle preservation) Let δ be a small positive value. If the three sides of the new triangle $\Delta oy'_1 y'_2$ satisfy

$$||y_{1}' - o||^{2} \in ||y_{1} - o||^{2} \pm \delta, ||y_{2}' - o||^{2} \in ||y_{2} - o||^{2} \pm \delta, ||y_{1}' - y_{2}'||^{2} \in ||y_{1} - y_{2}||^{2} \pm \delta,$$

$$(2)$$

then we have $a' \geq \frac{2a^2 - 3\delta}{2\sqrt{a^2 + \delta}}$.

Proof. From (2), we directly know

$$a_0^2 \in a^2 \pm \delta;$$
 (3)
 $(-a_0)^2 + (b')^2 \in b^2 \pm \delta;$ (4)

$$\begin{array}{cccc} (a'-a_0) + (b') &\in & b \pm b, \\ (a')^2 + (b')^2 &\in & (a^2 + b^2) \pm \delta. \end{array}$$

Through (4) and (5), we obtain

$$(a^{2}+b^{2})-\delta \leq (a')^{2}+(b')^{2} = (a'-a_{0})^{2}+(b')^{2}+2a_{0}a'-(a_{0})^{2} \leq b^{2}+\delta+2a_{0}a'-(a_{0})^{2}. \Longrightarrow a^{2}+a_{0}^{2} \leq 2a_{0}a'+2\delta.$$
(6)

Further, we have

$$2a^{2}-3\delta \underbrace{\leq}_{\text{by (3)}} a^{2}-2\delta + a_{0}^{2}$$
$$\underbrace{\leq}_{\text{by (6)}} 2a_{0}a' \underbrace{\leq}_{\text{by (3)}} 2\sqrt{a^{2}+\delta}a'.$$
(7)

Finally, we have the inequality $a' \ge \frac{2a^2 - 3\delta}{2\sqrt{a^2 + \delta}}$ from (7). \Box

3.1 ONE-CLASS SVM WITH OUTLIERS

To present our result, we need to relate polytope distance to one-class SVM through the following proposition. Let $S \subset \mathbb{R}^d$ and *x* be a point in \mathbb{R}^d . **Proposition 2** ([Gärtner and Jaggi, 2009, Clarkson, 2010]). (*i*) If x is the optimal solution of the polytope distance from o to S, then x also corresponds to the optimal solution for the one-class SVM on S, i.e., the hyperplane \mathcal{H}_x yields the maximum margin separating the origin and S.

(ii) Suppose x is an ε -approximation of the polytope distance from the origin o to S (see Definition 4). Let $y = (1 - \varepsilon)x$. Then the hyperplane \mathscr{H}_y separates o and S, and its width, i.e., ||y||, is at least $(1 - \varepsilon)$ times the maximum width.

Proposition 2 (ii) suggests that we can find an approximate solution for one-class SVM through Gilbert's Algorithm. We further show how to apply it to the case with outliers. Given an instance (P, γ) of one-class SVM with outliers, we suppose that x_{opt} is the point yielding the optimal separating margin for the instance (P, γ) , and suppose P_{opt} is the set of induced inliers; that is, the hyperplane $\mathscr{H}_{x_{opt}}$ separates the origin *o* and P_{opt} . Similar with the notations defined in Proposition 1, we let $D = \max_{p,q \in P} ||p - q||$, $\rho = ||x_{opt}||$, and $E = D^2/\rho^2$.

Our algorithm (Algorithm 2) follows the generic framework introduced in Section 1.1. The high-level idea is as follows. First, we apply the JL transform f to P and solve the new instance $(f(P), \gamma)$ by any existing algorithm for one-class SVM with outliers. Suppose the obtained solution is \bar{x} and it can be represented by a convex combination of a subset of f(P) through Gilbert's algorithm. Then, we transform the solution \bar{x} back to the original space \mathbb{R}^d by using the coefficients of the convex combination (see Remark 1).

Theorem 1. (margin preservation) We set $\varepsilon_0 \in (0, 1)$ and $\varepsilon = \frac{1}{5} \frac{\varepsilon_0}{E+1}$ in Algorithm 2. Suppose $\lambda \ge 1$ and the algorithm \mathscr{A} used in Step 1 yields a $1/\lambda$ -approximate solution of one-class SVM with outliers. The returned vector $f^{-1}(\bar{x})$ of Algorithm 2 yields a $\frac{1}{\lambda}(1-\varepsilon_0)^3$ -approximate solution for the instance (P, γ) with constant probability¹.

Remark 2. (the recovery step) The mapping f is not a bijection, so we cannot directly define f^{-1} for an arbitrary point in the space. However we can view f as a bijection if restricting the domain to be the input set: from P to f(P). So f^{-1} can be well defined for the points in f(P) (i.e., $f^{-1}(f(p)) = p$ for any $p \in P$). For an arbitrary point q in the dimensionality-reduced space, if it can be represented as a convex combination of the points in f(P), we can define $f^{-1}(q)$ as well based on the coefficients because f is linear (e.g., if $q = \frac{1}{3}f(p_1) + \frac{2}{3}f(p_2)$ with p_1 and $p_2 \in P$, then $f^{-1}(q) = f^{-1}(\frac{1}{3}f(p_1) + \frac{2}{3}f(p_2)) = \frac{1}{3}p_1 + \frac{2}{3}p_2$). By

¹The "constant probability" directly comes from the success probability of JL transform. Let $\eta \in (0, 1)$. If we set the reduced dimensionality $\tilde{d} = O(\frac{1}{\epsilon^2} \log \frac{n}{\eta})$, the success probability will be $1 - \eta$ [Dasgupta and Gupta, 2003]. For simplicity, in this paper we always assume η is a fixed small constant and say that the JL transform achieves a constant success probability.

Algorithm 2 ONE-CLASS SVM WITH OUTLIERS

Input: A set *P* of *n* points in \mathbb{R}^d , ε , $\varepsilon_0 > 0$, and $\gamma \in (0, 1)$.

- 1. Apply the JL transform f to reduce the dimensionality d to be $O(\frac{1}{\epsilon^2} \log n)$, and run any existing algorithm \mathscr{A} for SVM with outliers on the new instance $(f(P), \gamma)$.
- 2. Suppose the normal vector returned by \mathscr{A} is *v*. Then, we project all the points f(P) to the vector *v*, and find the margin along *v* such that exactly $(1 \gamma)n$ points of f(P) are separated from the origin. These $(1 \gamma)n$ points form the set of inliers f(S).
- 3. Compute an ε_0 -approximate solution for the polytope distance problem of f(S) through Gilbert's algorithm, and denote by \bar{x} the obtained point in $\operatorname{conv}(f(S))$.
 - In Gilbert's algorithm, \bar{x} is represented as a convex combination of the points of f(S), say $\bar{x} = \sum_{q \in f(S)} \alpha_q q$ where $\sum_{q \in f(S)} \alpha_q = 1$ and $\alpha_q \ge 0$ for $\forall q \in f(S)$.
 - Let $f^{-1}(\bar{x}) = \sum_{q \in f(S)} \alpha_q f^{-1}(q)$ (see Remark 2 for the explanation on f^{-1}).

Output: $f^{-1}(\bar{x})$ as the solution.

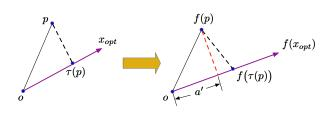


Figure 3: Because the JL transform f is linear mapping, the point $f(\tau(p))$ is located on the line determined by the vector $f(v_{opt})$. The point f(p) has projection distance a' to the origin o.

this way, we can define $f^{-1}(\bar{x})$ as the final output of Algorithm 2.

Before proving Theorem 1, we first introduce the following lemma that was proved in [Agarwal et al., 2007, Sheehy, 2014]. The result can be viewed as an extension of the original JL Lemma (Lemma 1). A key of Lemma 3 is that it relaxes the error bound to be a unified $\varepsilon \operatorname{rad}(S)^2$ (we use $\operatorname{rad}(S)$ to denote the radius of the minimum enclosing ball of *S*), rather than the bound $\varepsilon ||p - q||^2$ in the inequality (1).

Lemma 3. Let f be the JL transform of P from \mathbb{R}^d to $\mathbb{R}^{O(\frac{1}{\epsilon^2} \log n)}$. With constant probability, for any subset $S \subseteq P$, any point $p \in S$, and any point q inside $\operatorname{conv}(S)$, we have

$$\left| ||p-q||^2 - ||f(p) - f(q)||^2 \right| \le \varepsilon \, \operatorname{rad}(S)^2. \tag{8}$$

Proof. (of Theorem 1) For any point $p \in P_{opt}$, denote by $\tau(p)$ the projection of p on the vector x_{opt} . Then,

we focus on the right triangle $\Delta o\tau(p)p$ and its image, $\Delta of(\tau(p))f(p)$, in the lower dimensional space induced by the JL transform f(w.l.o.g.), we assume the two spaces share the same origin o). See Figure 3. From Proposition 2, we know that x_{opt} should be inside $conv(P_{opt})$. Consequently, the triangle $\Delta o\tau(p)p$ is inside the convex hull of $\{o\} \cup P_{opt}$. Moreover, the set $\{o\} \cup P_{opt}$ is covered by a ball with radius no larger than $D + \rho$. Therefore, through Lemma 3, we have

$$\begin{aligned} ||f(\tau(p)) - o||^2 &\in ||\tau(p) - o||^2 \pm \varepsilon (D + \rho)^2; \\ ||f(p) - o||^2 &\in ||p - o||^2 \pm \varepsilon (D + \rho)^2; \\ |f(\tau(p)) - f(p)||^2 &\in ||\tau(p) - p||^2 \pm \varepsilon (D + \rho)^2. \end{aligned}$$

We apply Lemma 2 to $\Delta \sigma \tau(p)p$ by letting $y_1 = \tau(p)$, $y_2 = p$, $y'_1 = f(\tau(p))$, $y'_2 = f(p)$, and $\delta = \varepsilon (D + \rho)^2$. For convenience, we use the same notations as Lemma 2 and have

$$a' \ge \frac{2a^2 - 3\delta}{2\sqrt{a^2 + \delta}} = \sqrt{a^2 + \delta} - \frac{5\delta}{2\sqrt{a^2 + \delta}}.$$
(9)

Note that $a = ||\tau(p)|| \ge \rho$ and $\varepsilon = \frac{1}{5} \frac{\varepsilon_0}{E+1}$ with $E = D^2/\rho^2$; then we have

$$a' \geq \sqrt{\rho^2 + \delta} - \frac{5\delta}{2\sqrt{\rho^2 + \delta}}$$

$$\geq \rho - \frac{5}{2}\frac{\delta}{\rho}$$

$$\underset{\text{plug the values of } \delta \text{ and } \varepsilon}{=} \rho - \frac{\varepsilon_0}{2} \cdot \frac{(D+\rho)^2}{E+1} \cdot \frac{1}{\rho}$$

$$\geq \rho - \frac{\varepsilon_0}{2} \cdot \frac{2D^2 + 2\rho^2}{E+1} \cdot \frac{1}{\rho}$$

$$= (1-\varepsilon_0)\rho. \quad (10)$$

(10) implies that for any point $p \in P_{opt}$, f(p)'s projection on the vector $f(x_{opt})$ has distance $\geq (1 - \varepsilon_0)\rho$ to the origin. That is, the vector $f(x_{opt})$ yields a solution for the instance $(f(P), \gamma)$ with separating margin width at least $(1 - \varepsilon_0)\rho$. Further, because v yields a $\frac{1}{\lambda}$ -approximate solution for $(f(P), \gamma)$ (step 2 of Algorithm 2), we have

$$w_{\nu} \ge \frac{1}{\lambda} (1 - \varepsilon_0) \rho \tag{11}$$

where w_v denotes the margin width induced by v. Also, since \bar{x} is an ε_0 -approximation of the polytope distance problem for the instance f(S), through Proposition 2 we know that the vector \bar{x} yields a margin separating the origin and f(S) with the width

$$||(1-\varepsilon_0)\bar{x}|| \ge (1-\varepsilon_0)w_{\nu} \ge \frac{1}{\lambda}(1-\varepsilon_0)^2\rho.$$
(12)

Then, we consider the inverse mapping f^{-1} from $\mathbb{R}^{O(\frac{1}{\epsilon^2}\log n)}$ to \mathbb{R}^d . For any $q \in f(S)$, consider the right triangle $\Delta o \tau(q)q$ and its image, $\Delta o f^{-1}(\tau(q))f^{-1}(q)$ in \mathbb{R}^d , where $\tau(q)$ is the

projection of q on the vector \bar{x} . Since $\tau(q) \in \operatorname{conv}(\{o\} \cup f(S))$, it can be represented as a convex combination of $\{o\} \cup f(S)$; therefore, we can define its image $f^{-1}(\tau(q))$ as the convex combination of $\{o\} \cup S$ (see Remark 2). So we can apply the same manner for proving the above (10) with replacing f and P_{opt} by f^{-1} and f(S) respectively. For any point $q \in f(S)$, $f^{-1}(q)$'s projection on the vector $f^{-1}(\bar{x})$ has distance at least

$$(1-\varepsilon_0)||(1-\varepsilon_0)\bar{x}|| \ge \frac{1}{\lambda}(1-\varepsilon_0)^3\rho \tag{13}$$

to the origin by (12). In other words, if we let *S* be the set of inliers, the vector $f^{-1}(\bar{x})$ yields a $\frac{1}{\lambda}(1-\varepsilon_0)^3$ -approximation for the instance (P, γ) .

Time complexity. Suppose the black box algorithm \mathscr{A} of Algorithm 2 has the time complexity $\Gamma(n,d)$ for an instance of *n* points in *d*-dimensional space. We reduce the dimensionality from *d* to $\tilde{d} = O(\frac{1}{\varepsilon^2} \log n) = O(\frac{E^2}{\varepsilon_0^2} \log n)$ (since we require $\varepsilon = \frac{1}{5} \frac{\varepsilon_0}{E+1}$). Obviously, the total time complexity of Algorithm 2 consists of three parts:

$$\operatorname{Time}_{JL} + \Gamma(n, \tilde{d}) + \operatorname{Time}_{rec},$$
 (14)

where Time_{JL} indicates the time complexity of JL transform, and $\operatorname{Time}_{rec}$ indicates the time complexity of the recovery step (Step 3). For JL transform, if we simply use the random Gaussian matrix [Dasgupta and Gupta, 2003], Time_{JL} will be $O(n \cdot d \cdot \tilde{d})$; the time complexity can be further improved by using the techniques like [Ailon and Chazelle, 2009]. For the recovery step, we run Gilbert's algorithm in the dimensionality-reduced space and compute $f^{-1}(\bar{x})$ based on the coefficients in the original space; therefore, according to Proposition 1, $\operatorname{Time}_{rec} = O(\frac{E}{\epsilon_0} \cdot (n \cdot \tilde{d} + d))$ (there are only $O(\frac{E}{\epsilon_0})$ non-zero coefficients). It is worth noting that Time_{JL} and $\operatorname{Time}_{rec}$ are usually much lower than the second term $\Gamma(n, \tilde{d})$. For example, most of the existing robust SVM algorithms (see Section 1.2) take the time complexity at least quadratic in the number of input points n.

3.2 TWO-CLASS SVM WITH OUTLIERS

Consider the connection between polytope distance and two-class SVM. Let Q_1 and Q_2 be two point sets in \mathbb{R}^d . The **Minkowski Difference** MD (Q_1, Q_2) is the set of all difference vectors from $\operatorname{conv}(Q_1)$ and $\operatorname{conv}(Q_2)$, *i.e.*, MD $(Q_1, Q_2) = \{u - v \mid u \in \operatorname{conv}(Q_1), v \in \operatorname{conv}(Q_2)\}$. Note that MD (Q_1, Q_2) is also a convex polytope. Gärtner and Jaggi [2009] showed that finding the shortest distance between two polytopes $\operatorname{conv}(Q_1)$ and $\operatorname{conv}(Q_2)$ is equivalent to finding the polytope distance from the origin to MD (Q_1, Q_2) . In other words, to find the maximum margin separating two point sets Q_1 and Q_2 , we only need to find the maximum margin separating the origin and MD (Q_1, Q_2) . However, directly computing MD (Q_1, Q_2) takes quadratic time $O(|Q_1||Q_2|d)$. Actually, we do not need to explicitly compute $MD(Q_1, Q_2)$ for obtaining its polytope distance to the origin. In each iteration of the Gilbert's algorithm, we just select the point p_i that has the closest projection to o. In $MD(Q_1, Q_2)$, this point " p_i " should be the difference vector $q_i - q'_i$, where $q_i \in Q_1$ and $q'_i \in Q_2$, and

$$p_i|_{v_i} = q_i|_{v_i} - q'_i|_{v_i}$$
.

Therefore, q_i should be the point having the closest projection to o from Q_1 and q'_i should be the point having the farthest projection to o from Q_2 . As a consequence, we just need to select the points q_i and q'_i in each iteration, and thus the complexity for computing the polytope distance is still linear. The following theorem can be proved through the similar idea for the one-class case in Section 3.1.

Theorem 2. Let $\varepsilon_0 \in (0,1)$ and $\varepsilon = \frac{1}{5} \frac{\varepsilon_0}{E+1}$. Suppose $\lambda \ge 1$ and the algorithm \mathscr{A} used in Step 1 of Algorithm 3 yields a $1/\lambda$ -approximate solution of SVM with outliers. The returned vector $f^{-1}(\bar{x})$ of Algorithm 3 yields a $\frac{1}{\lambda}(1-\varepsilon_0)^3$ approximate solution for the instance $(P_1, P_2, \gamma_1, \gamma_2)$ with constant probability.

Algorithm 3 TWO-CLASS SVM WITH OUTLIERS

Input: Two point sets P_1 and P_2 in \mathbb{R}^d with $n = |P_1 \cup P_2|$, $\varepsilon, \varepsilon_0 > 0$, and $\gamma_1, \gamma_2 \in (0, 1)$.

- 1. Apply the JL transform f to reduce the dimensionality d to be $O(\frac{1}{\epsilon^2} \log n)$, and run any existing algorithm \mathscr{A} for SVM with outliers on the new instance $(f(P_1), f(P_2), \gamma_1, \gamma_2)$.
- 2. Suppose the normal vector returned by \mathscr{A} is *v*. Then, we project all the points of $f(P_1)$ and $f(P_2)$ to the vector *v*, and find the margin along *v* such that exactly $(1 \gamma_1)|P_1|$ points of $f(P_1)$ and $(1 \gamma_2)|P_2|$ points of $f(P_2)$ are separated. These points form the sets of inliers $f(S_1)$ and $f(S_2)$, respectively.
- 3. Compute an ε_0 -approximate solution for the polytope distance between $f(S_1)$ and $f(S_2)$ through Gilbert's algorithm, and denote by \bar{x} the obtained point in MD $(f(S_1), f(S_2))$.
 - In Gilbert's algorithm, \bar{x} is represented as a convex combination of the points of f(S) where $S = S_1 \cup S_2$, say $\bar{x} = \sum_{q \in f(S)} \alpha_q q$ where $\sum_{q \in f(S)} \alpha_q = 1$ and $\alpha_q \ge 0$ for $\forall q \in f(S)$.

• Let
$$f^{-1}(\bar{x}) = \sum_{q \in f(S)} \alpha_q f^{-1}(q)$$
.

Output: $f^{-1}(\bar{x})$ as the final solution.

4 K-CENTER CLUSTERING WITH OUTLIERS

In this section, we also follow the generic framework introduced in Section 1.1 and present our algorithm for k-center clustering with outliers (Algorithm 4). To explain our idea

Algorithm 4 *k*-CENTER CLUSTERING WITH OUTLIERS

Input: A set *P* of *n* points in \mathbb{R}^d , $k \in \mathbb{Z}^+$, and $\gamma, \varepsilon \in (0, 1)$.

- 1. Apply the JL transform f to reduce the dimensionality d to be $O(\frac{1}{\epsilon^2} \log n)$, and run any existing algorithm \mathscr{A} for *k*-center clustering with outliers on the new instance $(f(P), \gamma)$.
- 2. Let $f(C_1), f(C_2), \dots, f(C_k)$ be the *k* clusters of f(P) obtained by the algorithm \mathscr{A} . $\sum_{j=1}^k |f(C_j)| = (1 \gamma)n$.
- 3. Compute a $(1+\varepsilon)$ -approximate MEB for each $f(C_j)$ through BC's algorithm, and denote by \bar{c}_j the obtained ball center.
 - Each center \bar{c}_j is represented as a convex combination of the points of $f(C_j)$, say $\bar{c}_j = \sum_{q \in f(C_j)} \alpha_q q$ where $\sum_{q \in f(C_j)} \alpha_q = 1$ and $\alpha_q \ge 0$ for $\forall q \in f(C_j)$.
 - Let the k points $f^{-1}(\bar{c}_j) = \sum_{q \in f(C_j)} \alpha_q f^{-1}(q)$ for $1 \le j \le k$ (see Remark 2 for the explanation on f^{-1}).

Output: $f^{-1}(\bar{c}_i), 1 \leq j \leq k$, as the *k* cluster centers.

more clearly, we first consider the minimum enclosing ball (MEB) with outliers problem (*i.e.*, the case k = 1), and then extend the result to the general *k*-center clustering with outliers problem.

Theorem 3. (*radius preservation*) Let k = 1 and $\lambda \ge 1$. Suppose the algorithm \mathscr{A} used in Step 1 of Algorithm 4 yields a λ -approximate solution of MEB with outliers. The returned point $f^{-1}(\bar{c}_1)$ of Algorithm 4 yields a $\lambda \sqrt{\frac{(1+\varepsilon)^3}{1-\varepsilon}}$ approximate solution for the original instance (P, γ) in \mathbb{R}^d with constant probability.

Proof. We use P_{opt} and r_{opt} to denote the optimal subset and radius for the instance (P, γ) . Let c_{opt} be the center of MEB (P_{opt}) . Obviously c_{opt} is inside the convex hull of P_{opt} . Thus, using the inequality (8) in Lemma 3, we have

$$\begin{aligned} \forall p \in P_{opt}, \quad ||f(p) - f(c_{opt})||^2 &\leq ||p - c_{opt}||^2 + \varepsilon r_{opt}^2 \\ &\leq (1 + \varepsilon) r_{opt}^2 \\ \implies \max_{p \in P_{opt}} ||f(p) - f(c_{opt})||^2 &\leq (1 + \varepsilon) r_{opt}^2. \end{aligned}$$
(15)

That is, the ball $\mathbb{B}(f(c_{opt}), \sqrt{1 + \varepsilon}r_{opt})$ covers the whole set $f(P_{opt})$. Therefore, if we denote the optimal radius of the instance $(f(P), \gamma)$ as r'_{opt} , we have

$$r'_{opt} \le \sqrt{1 + \varepsilon} \cdot r_{opt}. \tag{16}$$

Next, we prove the upper bound of the radius induced by $f^{-1}(\bar{c}_1)$. Since \bar{c}_1 is inside the convex hull of $f(C_1)$, the point $f^{-1}(\bar{c}_1)$ should be inside the convex hull of C_1 . Also, because the JL transform f is linear,

$$f(f^{-1}(\bar{c}_1)) = \sum_{q \in f(C_1)} \alpha_q f(f^{-1}(q)) = \bar{c}_1.$$
(17)

Applying the inequality (8) again, $\forall p \in C_1$, we have

$$||p - f^{-1}(\bar{c}_{1})||^{2}$$

$$\leq ||f(p) - \bar{c}_{1}||^{2} + \varepsilon \operatorname{rad}(C_{1})^{2}$$

$$\leq \max_{q \in C_{1}} ||f(q) - \bar{c}_{1}||^{2} + \varepsilon \operatorname{rad}(C_{1})^{2}$$

$$\leq \max_{q \in C_{1}} ||f(q) - \bar{c}_{1}||^{2} + \frac{\varepsilon}{1 - \varepsilon} \operatorname{rad}(f(C_{1}))^{2}$$

$$\leq \frac{1}{1 - \varepsilon} \max_{q \in C_{1}} ||f(q) - \bar{c}_{1}||^{2}, \quad (18)$$

where the last inequality comes from the fact $\operatorname{rad}(f(C_1))^2 \leq \max_{q \in C_1} ||f(q) - \bar{c}_1||^2$ (otherwise, we can let \bar{c}_1 be the center of $f(C_1)$ and the resulting radius $\max_{q \in C_1} ||f(q) - \bar{c}_1||^2 < \operatorname{rad}(f(C_1))^2$, which is a contradiction). Recall that \bar{c}_1 is a $(1 + \varepsilon)$ -approximate center of the λ -approximate solution of the instance $(f(P), \gamma)$. So $\max_{q \in C_1} ||f(q) - \bar{c}_1|| \leq (1 + \varepsilon) \cdot \lambda \cdot r'_{opt}$. Thus, (18) implies that

$$\begin{aligned} \forall p \in C_1, \quad ||p - f^{-1}(\bar{c}_1)||^2 &\leq \frac{(1 + \varepsilon)^2}{1 - \varepsilon} \,\lambda^2 (r'_{opt})^2 \\ &\leq \frac{(1 + \varepsilon)^3}{1 - \varepsilon} \lambda^2 r_{opt}^2, \end{aligned} \tag{19}$$

where the last inequality comes from (16). The inequality (19) indicates that the ball $\mathbb{B}(f^{-1}(\bar{c}_1), \sqrt{\frac{(1+\varepsilon)^3}{1-\varepsilon}}\lambda r_{opt})$ covers the whole set C_1 , *i.e.*, $f^{-1}(\bar{c}_1)$ yields a $\sqrt{\frac{(1+\varepsilon)^3}{1-\varepsilon}}\lambda$ approximate solution for the instance (P, γ) .

From MEB to *k*-center. The proof of Theorem 3 can be extended for *k*-center clustering. We also use r_{opt} and r'_{opt} to denote the optimal radii of the instances (P, γ) and $(f(P), \gamma)$, respectively. Then, we have the same claim as (16), $r'_{opt} \leq \sqrt{1+\varepsilon}r_{opt}$. Consequently, the inequality (19) is replaced by: for any $1 \leq j \leq k$ and any $p \in C_j$,

$$||p-f^{-1}(\bar{c}_j)||^2 \leq \frac{(1+\varepsilon)^3}{1-\varepsilon}\lambda^2 r_{opt}^2.$$
 (20)

Thus, the set $\cup_{j=1}^{k} C_{j}$ is covered by the union of the *k* balls $\cup_{j=1}^{k} \mathbb{B}(f^{-1}(\bar{c}_{j}), \sqrt{\frac{(1+\varepsilon)^{3}}{1-\varepsilon}}\lambda r_{opt})$, *i.e.*, $\{f^{-1}(\bar{c}_{1}), f^{-1}(\bar{c}_{2}), \cdots, f^{-1}(\bar{c}_{k})\}$ yields a $\sqrt{\frac{(1+\varepsilon)^{3}}{1-\varepsilon}}\lambda$ approximate solution for the instance (P, γ) .

Time complexity. The time complexity of Algorithm 4 also consists of the three parts as (14). We reduce the dimensionality *d* to be $\tilde{d} = O(\frac{\log n}{\epsilon^2})$. If the black box algorithm \mathscr{A} of Algorithm 4 has the time complexity $\Gamma(n,d)$ for an instance of *n* points in *d*-dimensional space, the total complexity of Algorithm 4 should be

$$\operatorname{Time}_{JL} + \Gamma(n, \tilde{d}) + \operatorname{Time}_{rec},$$
 (21)

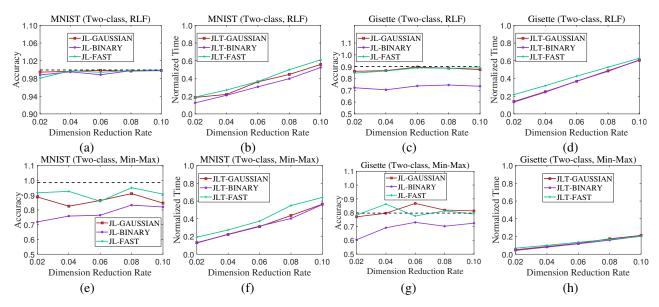


Figure 4: The comparison on different JL transform methods for two-class SVM under RLF attack and MIN-MAX attack (averaged across 15 trials). The horizontal lines indicates the obtained classification accuracy without dimension reduction. For each instance, the runtimes are normalized over the time of directly running \mathscr{A} without dimension reduction.

where $\operatorname{Time}_{JL} = O(\frac{1}{\varepsilon^2}nd\log n)$ and $\operatorname{Time}_{rec} = O(\frac{1}{\varepsilon} \cdot (n \cdot \tilde{d} + k \cdot d))$ (because BC's algorithm runs in $O(\frac{1}{\varepsilon})$ steps in the \tilde{d} -dimensional space). Similar with (14), the second term $\Gamma(n,\tilde{d})$ often dominates the whole complexity in practice.

5 EXPERIMENTS

All the experimental results were obtained on a Windows workstation with 2.8GHz Intel Core i5-840 and 8GB main memory; the algorithms were implemented in Matlab R2018b. We compare the three representative JL transform methods from [Dasgupta and Gupta, 2003, Achlioptas, 2003, Ailon and Chazelle, 2009] that are mentioned in Section 1; we name them as JLT-GAUSSIAN, JLT-BINARY, and JLT-FAST, respectively.

We consider two-class SVM first. We use the popular implementation of linear SVM from [Chang and Lin, 2011] as the black box algorithm \mathscr{A} . We run the experiments on two widely used high dimensional real datasets. Gisette [Guyon et al., 2005] contains two classes of n = 13,500vectors in \mathbb{R}^{5000} . **MNIST** [Y.LeCun and P.Haffner, 1998] contains n = 60,000 handwritten digit images from 0 to 9, where each image is represented by a 784-dimensional vector (so any pair of two digits can form an instance of twoclass SVM). Each instance is randomly partitioned into two equal-sized parts respectively for training and testing. We apply two methods to generate the outliers. (1) We randomly select 10% pairs from the data and flip their labels (termed RLF). (2) Further, we use the publicly available adversarial attack software [Koh et al., 2018] (termed MIN-MAX) to generate 10% adversarial outliers for each instance.

We vary the dimension reduction rate from 2% to 10% (*e.g.*, if the rate is 2%, that means we reduce the dimension from *d*

to $\tilde{d} = 2\% * d$). Their results are shown in Figure 4. We can see the three methods can achieve roughly the same runtimes that are significantly lower than those without dimension reduction (we count the runtime for all the three parts as (14)). And meanwhile, for most cases JLT-GAUSSIAN and JLT-FAST are very effective and can achieve close accuracies to the ones without dimension reduction, even when the dimension reduction rate is only 2%. An interesting observation is that for the higer dimensional dataset **Gisette**, the accuracies of some instances are improved after dimension reduction. We believe that one possible reason is that dimension reduction can slightly relieve the data redundancy issue which may potentially mislead classification.

We also try to run other dimension reduction methods such as PCA, approximate PCA [Boutsidis et al., 2014], and the importance sampling based feature selection [Paul et al., 2015]. However, the PCA and approximate PCA methods both take too long runtimes that their normalized running time ratios are even larger than 1; that means we do not gain any benefit from the dimension reduction. In addition, the feature selection method often yields poor classification results (*e.g.*, around 70% accuracy for **MNIST** under RLF attack), and we believe the reason is that importance sampling may incur high distortion when outliers exist.

Due to the space limit, we leave more experimental results to our appendix.

6 FUTURE WORK

In future, we can consider applying random projection to other robust optimization problems with (potentially adversarial) outliers. Also, it is interesting to study the theoretical quality guarantees of the (approximate) PCA and feature selection methods when input dataset contains outliers.

References

- Dimitris Achlioptas. Database-friendly random projections: Johnson-Lindenstrauss with binary coins. *Journal of computer and System Sciences*, 66(4):671–687, 2003.
- Pankaj K. Agarwal, Sariel Har-Peled, and Hai Yu. Embeddings of surfaces, curves, and moving points in euclidean space. In *Proceedings of the 23rd ACM Symposium on Computational Geometry*, pages 381–389, 2007.
- Nir Ailon and Bernard Chazelle. The fast Johnson– Lindenstrauss transform and approximate nearest neighbors. *SIAM Journal on computing*, 39(1):302–322, 2009.
- Rosa I. Arriaga and Santosh S. Vempala. An algorithmic theory of learning: Robust concepts and random projection. *Machine Learning*, 63(2):161–182, 2006.
- Maria-Florina Balcan, Avrim Blum, and Santosh Vempala. Kernels as features: On kernels, margins, and lowdimensional mappings. *Machine Learning*, 65(1):79–94, 2006.
- Battista Biggio and Fabio Roli. Wild patterns: Ten years after the rise of adversarial machine learning. *Pattern Recognition*, 84:317–331, 2018.
- Christos Boutsidis, Anastasios Zouzias, Michael W Mahoney, and Petros Drineas. Randomized dimensionality reduction for *k*-means clustering. *IEEE Transactions on Information Theory*, 61(2):1045–1062, 2014.
- Mihai Bădoiu and Kenneth L. Clarkson. Smaller core-sets for balls. In *SODA*, pages 801–802, 2003.
- Mihai Bădoiu, Sariel Har-Peled, and Piotr Indyk. Approximate clustering via core-sets. In *STOC*, pages 250–257, 2002.
- Matteo Ceccarello, Andrea Pietracaprina, and Geppino Pucci. Solving k-center clustering (with outliers) in mapreduce and streaming, almost as accurately as sequentially. *Proc. VLDB Endow.*, 12(7):766–778, 2019.
- Deeparnab Chakrabarty, Prachi Goyal, and Ravishankar Krishnaswamy. The non-uniform k-center problem. In *ICALP*, pages 67:1–67:15, 2016.
- Chih-Chung Chang and Chih-Jen Lin. LIBSVM: A library for support vector machines. *ACM TIST*, 2(3), 2011.
- Moses Charikar, Samir Khuller, David M Mount, and Giri Narasimhan. Algorithms for facility location problems with outliers. In *SODA*, pages 642–651, 2001.
- Kenneth L. Clarkson. Coresets, sparse greedy approximation, and the Frank-Wolfe algorithm. *ACM Transactions on Algorithms*, 6(4):63, 2010.

- Michael B Cohen, Sam Elder, Cameron Musco, Christopher Musco, and Madalina Persu. Dimensionality reduction for k-means clustering and low rank approximation. In *Proceedings of the forty-seventh annual ACM symposium on Theory of computing*, pages 163–172, 2015.
- Corinna Cortes and Vladimir Vapnik. Support-vector networks. *Machine Learning*, 20:273, 1995.
- David J. Crisp and Christopher J. C. Burges. A geometric interpretation of v-SVM classifiers. In *NIPS*. The MIT Press, 1999.
- John P Cunningham and Zoubin Ghahramani. Linear dimensionality reduction: Survey, insights, and generalizations. *The Journal of Machine Learning Research*, 16(1):2859– 2900, 2015.
- Anirban Dasgupta, Ravi Kumar, and Tamás Sarlós. A sparse Johnson: Lindenstrauss transform. In *STOC*, pages 341– 350, 2010.
- Sanjoy Dasgupta and Anupam Gupta. An elementary proof of a theorem of Johnson and Lindenstrauss. *Random Structures & Algorithms*, 22(1):60–65, 2003.
- Hu Ding and Jinhui Xu. Random gradient descent tree: A combinatorial approach for svm with outliers. In *AAAI*, pages 2561–2567, 2015.
- Hu Ding, Haikuo Yu, and Zixiu Wang. Greedy strategy works for k-center clustering with outliers and coreset construction. In *ESA*, pages 40:1–40:16, 2019.
- Robert J. Durrant and Ata Kabán. Random projections for machine learning and data mining: Theory & applications. *ECML PKDD 2012 tutorial*, 2012.
- Sarah M. Erfani, Sutharshan Rajasegarar, Shanika Karunasekera, and Christopher Leckie. High-dimensional and large-scale anomaly detection using a linear one-class SVM with deep learning. *Pattern Recognition*, 58:121– 134, 2016.
- Bernd Gärtner and Martin Jaggi. Coresets for polytope distance. In *SoCG*, pages 33–42, 2009.
- Elmer G. Gilbert. An iterative procedure for computing the minimum of a quadratic form on a convex set. *SIAM Journal on Control*, 4(1):61–80, 1966.
- Isabelle Guyon, Steve Gunn, Asa Ben-Hur, and Gideon Dror. Result analysis of the nips 2003 feature selection challenge. In *Advances in neural information processing systems*, pages 545–552, 2005.
- William B Johnson and Joram Lindenstrauss. Extensions of lipschitz mappings into a hilbert space. *Contemporary mathematics*, 26(189-206):1, 1984.

- Daniel M. Kane and Jelani Nelson. Sparser Johnson-Lindenstrauss transforms. J. ACM, 61(1):4:1–4:23, 2014.
- Michael Kerber and Sharath Raghvendra. Approximation and streaming algorithms for projective clustering via random projections. *arXiv preprint arXiv:1407.2063*, 2014.
- Pang Wei Koh, Jacob Steinhardt, and Percy Liang. Stronger data poisoning attacks break data sanitization defenses. *CoRR*, abs/1811.00741, 2018.
- Alex Krizhevsky. Learning multiple layers of features from tiny images. 2009.
- Krishnan Kumar, Chiru Bhattacharya, and Ramesh Hariharan. A randomized algorithm for large scale support vector learning. In *Advances in Neural Information Processing Systems*, pages 793–800, 2008.
- Konstantin Makarychev, Yury Makarychev, and Ilya Razenshteyn. Performance of Johnson-Lindenstrauss transform for k-means and k-medians clustering. In *Proceedings of the 51st Annual ACM SIGACT Symposium on Theory of Computing*, pages 1027–1038, 2019.
- Gustavo Malkomes, Matt J Kusner, Wenlin Chen, Kilian Q Weinberger, and Benjamin Moseley. Fast distributed kcenter clustering with outliers on massive data. In *Ad*vances in Neural Information Processing Systems, pages 1063–1071, 2015.
- Richard Matthew McCutchen and Samir Khuller. Streaming algorithms for k-center clustering with outliers and with anonymity. In *Approximation, Randomization and Combinatorial Optimization. Algorithms and Techniques*, pages 165–178. Springer, 2008.
- Saurabh Paul, Christos Boutsidis, Malik Magdon-Ismail, and Petros Drineas. Random projections for linear support vector machines. *TKDD*, 8(4):22:1–22:25, 2014.
- Saurabh Paul, Malik Magdon-Ismail, and Petros Drineas. Feature selection for linear svm with provable guarantees. In *Artificial Intelligence and Statistics*, pages 735–743, 2015.
- J. Platt. Fast training of support vector machines using sequential minimal optimization. In Advances in Kernel Methods — Support Vector Learning, pages 185–208. MIT Press, 1999.
- Ali Rahimi and Benjamin Recht. Random features for largescale kernel machines. In *Advances in neural information processing systems*, pages 1177–1184, 2008.
- Peter J. Rousseeuw and Annick Leroy. *Robust Regression* and Outlier Detection. Wiley, 1987.

- B. Scholkopf, A. J. Smola, K. R. Muller, and P. L. Bartlett. New support vector algorithms. *Neural Computation*, 12: 1207–1245, 2000.
- Bernhard Schölkopf, Robert C. Williamson, Alexander J. Smola, John Shawe-Taylor, and John C. Platt. Support vector method for novelty detection. In Advances in Neural Information Processing Systems, pages 582–588, 1999.
- Donald R. Sheehy. The persistent homology of distance functions under random projection. In *SOCG*, page 328, 2014.
- Qinfeng Shi, Chunhua Shen, Rhys Hill, and Anton van den Hengel. Is margin preserved after random projection? In *Proceedings of the 29th International Conference on Machine Learning, ICML*, 2012.
- Shinya Suzumura, Kohei Ogawa, Masashi Sugiyama, and Ichiro Takeuchi. Outlier path: A homotopy algorithm for robust svm. In *ICML*, pages 1098–1106. JMLR Workshop and Conference Proceedings, 2014.
- Pang-Ning Tan, Michael Steinbach, and Vipin Kumar. Introduction to Data Mining. 2006.
- Guibiao Xu, Zheng Cao, Bao-Gang Hu, and José C. Príncipe. Robust support vector machines based on the rescaled hinge loss function. *Pattern Recognition*, 63:139–148, 2017.
- Linli Xu, Koby Crammer, and Dale Schuurmans. Robust support vector machine training via convex outlier ablation. AAAI Press, 2006.
- Min Yang, Linli Xu, Martha White, Dale Schuurmans, and Yao-liang Yu. Relaxed clipping: A global training method for robust regression and classification. In *Advances in neural information processing systems*, pages 2532–2540, 2010.
- Y.Bengio Y.LeCun, L.Bottou and P.Haffner. Gradient-based learning applied to document recognition. *Proceedings* of the IEEE, 86(11):2278-2324, November, 1998.
- Lijun Zhang, Mehrdad Mahdavi, Rong Jin, Tianbao Yang, and Shenghuo Zhu. Recovering the optimal solution by dual random projection. In *Conference on Learning Theory*, pages 135–157, 2013.
- Arthur Zimek, Erich Schubert, and Hans-Peter Kriegel. A survey on unsupervised outlier detection in highdimensional numerical data. *Statistical Analysis and Data Mining: The ASA Data Science Journal*, 5(5):363–387, 2012.

A MORE EXPERIMENTAL RESULTS

One-class SVM with outliers. We use the one-class SVM algorithm and its implementation from [Chang and Lin, 2011] as the algorithm \mathscr{A} . As same as the two-class case, we also use the real datasets GISETTE and MNIST. To generate the outliers, we first compute the hyperplane \mathscr{H} by running the algorithm \mathscr{A} on the training data, and randomly add 10% outliers on the other side of \mathscr{H} . The results of the three JL transform methods are shown in Figure 5. Similar with the experimental results for two-class SVM, JLT-GAUSSIAN and JLT-FAST are very effective and can achieve comparable (or even higher) accuracies with the ones without dimension reduction.

k-center clustering with outliers. We use the popular 3approximation algorithm [Charikar et al., 2001] as the algorithm \mathscr{A} . We consider two real-world datasets. **CIFAR-10** [Krizhevsky, 2009] consists of n = 60,000 color images of k = 10 classes (*e.g.*, airplane, bird), with each class having 6000 images and each image being represented by a 3072-dimensional vector. **MNIST** [Y.LeCun and P.Haffner, 1998] contains n = 60,000 handwritten digit images from 0 to 9 (*i.e.*, k = 10), where each image is represented by a 784-dimensional vector. For each dataset, we randomly add 10%*n* outliers outside the MEBs of the clusters (we use the aforementioned BC's algorithm from [Bădoiu and Clarkson, 2003] to compute an approximate MEB for each cluster).

We compare the three different JL transforms and show the resulting normalized radius and running time in Figure 6. The "normalized radius" (*resp.*, "normalized running time") indicates the obtained radius (*resp.*, running time) normalized over the one without dimension reduction. The experimental results suggest that JLT-GAUSSIAN and JLT-FAST achieve better clustering qualities than JLT-BINARY; but JLT-BINARY is faster than the other two methods, due to its simplicity by using random ± 1 entries.

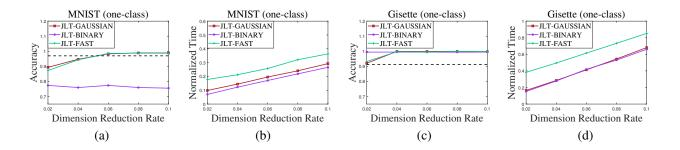


Figure 5: The comparison on different JL transform methods for one-class SVM with outliers. The horizontal lines in (a) and (c) indicate the obtained classification accuracies without dimension reduction.

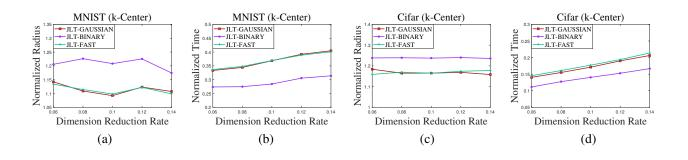


Figure 6: The comparison on different JL transform methods for k-center clustering with outliers.