γ -Reward: A Novel Multi-Agent Reinforcement Learning Method for Traffic Signal Control

Junjia Liu[†], Huimin Zhang[‡], Zhuang Fu[†]*, Yao Wang[†]

[†]State Key Laboratory of Mechanical System and Vibration, Shanghai Jiao Tong University

[‡]National Engineering Laboratory for Automotive Electronic Control Technology, Shanghai Jiao Tong University

Shanghai, 200240, China

junjialiu@sjtu.edu.cn, zhanghm1819@sjtu.edu.cn, zhfu@sjtu.edu.cn, sjtuyao@sjtu.edu.cn

Abstract—The intelligent control of traffic signal is critical to the optimization of transportation systems. To solve the problem in large-scale road networks, recent research has focused on interactions among intersections, which have shown promising results. However, existing studies pay more attention to the sensation sharing among agents and do not care about the results after taking each action. In this paper, we propose a novel multi-agent interaction mechanism, defined as γ -Reward that includes both original γ -Reward and γ -Attention-Reward, which use the space-time information in the replay buffer to amend the reward of each action, for traffic signal control based on deep reinforcement learning method. We give a detailed theoretical foundation and prove the proposed method can converge to Nash Equilibrium. By extending the idea of Markov Chain to the road network, this interaction mechanism replaces the graph attention method and realizes the decoupling of the road network. which is more in line with practical applications. Simulation and experiment results demonstrate that the proposed model can get better performance than previous studies, by amending the reward. To our best knowledge, our work appears to be the first to treat the road network itself as a Markov Chain.

Index Terms—Multi-agent, interaction mechanism, γ -Reward, deep reinforcement learning, traffic signal control

I. INTRODUCTION

Traffic congestion has been an increasingly critical matter. It not only leads to increased traffic time and reduces the efficiency of travel, but also exacerbates noise and environmental pollution due to frequent acceleration and deceleration. According to relevant research, almost all collisions and delays in urban traffic are concentrated at intersections [1]. Unreasonable signal control significantly leads to waste of traffic resource and traffic delays. Therefore, the key to solving urban congestion is to dredge the intersection.

Deep Reinforcement Learning (DRL) methods [2] [3] [4] have been well applied in the traffic signal regulation of singleintersection and shown a better performance than traditional methods, such as Max-pressure [5]. Recent works began to try to apply RL algorithms, especially multi-agent Reinforcement Learning (MARL), to multi-intersection and even large-scale road networks. Different from the single-intersection problem, the intelligent regulation of large-scale road networks needs to achieve synergistic control between various intersections. In other words, multiple agents need to interact with each other. They need to ensure their own intersection unobstructed, and at the same time, pay attention to the traffic flow status of surrounding or even remote intersections, so that they can ultimately improve the efficiency of overall road network. Latest research introduced the graph attention network [6] to share sensation with each other, and get a inspired result.

A. Related work and Motivation

The existing traffic signal control (TSC) methods can be divided into two categories: rule-based methods and learningbased methods. The former transforms the problem into a rule-based optimization problem, the later one seeks control strategy from the traffic flow data.

For the rule-based method, such as Webster [7], GreenWave [8] and Max-pressure, a traffic signal plan usually consists of a pre-timed cycle length, fixed cycle-based phase sequence, and phase split.

Webster is used for an isolated intersection which is a widely-used method in traffic signal control. It calculates the cycle length and phase split for a single intersection that minimizes the travel time of all vehicles passing the intersection. GreenWave is a classical method in transportation field to implement coordination, which aims to optimize the offsets to reduce the number of stops for vehicles traveling along one certain direction. Max-pressure aims to reduce the risk of over-saturation by balancing queue length between neighboring intersections by minimizing the pressure of the phases for an intersection.

Recently, reinforcement learning technique, as a popular learning-based method, has been proposed to control traffic signals for their capability of online optimization without prior knowledge about the given environment.

At present, DRL has been successfully applied to the singleintersection regulation of traffic signal [3]. The results of various state-of-the-art DRL algorithms are compared in Ref. [9], showing that Deep Q-learning algorithm is more suitable for the solution of traffic signal control tasks. However, the problem with multiple intersections is still a current frontier. Existing MARL algorithms focus on collaboration between

The first two authors Junjia Liu and Huimin Zhang contributed equally to this paper. * Correspondence: zhfu@sjtu.edu.cn (Z. F.), Tel.: +86-138 1649 6926 (Z. F.)

agents and can be divided into centralized and distributed methods according to different way of computing.

Independent Q-learning (IQL) directly perform a Q-learning algorithm for each agent. However, the environment is shared in MARL and it will change with policy and state of each agent [10]. For one of the agents, the environment is dynamic and non-stationary, so this algorithm can't converge, but it may also have better results in some applications. Ming Tan [11] compared IQL with Value Decomposition Networks (VDN). VDN algorithm integrates the value function of each agent to obtain a joint action value function. The integration method is to directly add the summation method. Moreover, QMIX [12], as a extend of VDN, uses state information and integrates them in a nonlinear way and gets a stronger approximation ability VDN Both QMIX and VDN are typical centralized MARL algorithm.

On the basis of these centralized methods, Colight [6] introduced the concept of attention mechanism, and realized the communication and cooperation between agents with more interpretable. However, as mentioned in Ref. [6], the neighborhood scope is a constant, so the traffic flow information among intersections can't be utilized to determine the range of the neighborhood. Except for sharing sensation like Colight, some other studies also try to share actions for jointly modeling [13].

Although Colight achieved immense success, we have some thoughts on this: Is graph attention network which calculates the whole road network together the best method to implement interaction? Is sensation sharing the only way to build cooperative agents?

B. Main contributions

In this paper, we use the DRL algorithm to build agents that control the intersections, and also regard the road network itself as a Markov Chain. We multiply the state of distant intersections by the discount rate γ (Note that it represents the space-time discount among multi-agents information, not the common meaning used in RL, and it will be distinguished in detail) and add it to the consideration of the current intersection. These information is used as a penalty to correct the calculation of current rewards, so that the agents have the ability of communication and collaboration. Due to the various traffic volume of each roads, the influence of the surrounding intersections may be different. Therefore, attention mechanism is introduced in this paper to correct the influence weight of the surrounding intersections.

To summarize our main contributions as follows:

- We propose a interaction mechanism, called γ-Reward, which collects the space-time information to amend the current reward, and has the ability to connect with neighbor agents or even further.
- We also use attention just in neighborhood for distinguishing various significance, imitate the idea of offpolicy learning to update the attention score parameters in γ -*Reward* formula.
- It is found in the test results of various road networks that the γ-Reward series, including original γ-Reward and γ-

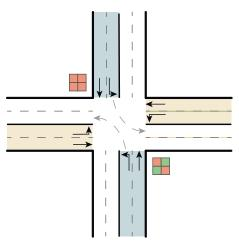
Attention-Reward, are superior to either the traditional methods or the current multi-agent control methods.

II. PROBLEM FORMULATION & PROPOSED MARL METHOD

In this section, we introduce the basic knowledge of TSC problem and propose our MARL method.

A. Preliminary & Formulation

- Lane: Lane is part of a roadway that is designated to be used by a single line of vehicles [14]. There are two kinds of lanes: entering lane and exiting lane [15]. Each intersection consists of multiple lanes.
- **Phase:** A phase is a combination of movement signals [4]. Figure 1(a) shows eight main directions of vehicles at the intersection. Note that the direction of turning right is usually ignored in these problem, since it can execute every time without caring the traffic signal. The directions in the same phase need not to be conflict which is shown in Figure 1(b). Phase is the unit of traffic signal control, only one phase can turn green at a time.
- **Neighbor intersection:** The intersections which directly connect to the current intersection. In a common road network, each intersection usually have at most four neighbors.
- Waiting vehicle: If a vehicle on an entering lane have a speed lower than a threshold, then we define it as a *waiting vehicle*, which means it is slowing down to wait for the red light.



(a) Eight main directions in a single intersection

| ¹ ← | ² ↓ ↓ | ³ | 4 ↓ ↓ | |
|----------------|--------------|-----------------------|---------|--|
| ⁵↓↑ | ∱ ↓ | ⁷ <u>↓</u> | ° • • • | |

(b) Eight kinds of basic phases

Fig. 1. The basic knowledge of traffic problem

In order to use RL, we regard the traffic signal control problem as Markov Decision Process (MDP). Each intersection in the system is controlled by an unique RL agent. They need to observe part of the environmental state \mathcal{O} , and get actions \mathcal{A} according to these states to determine which phase in the intersection needs to turn green. The effect of control is fed back from the environment in the form of reward \mathcal{R} . The goal of RL agent is to maximize the reward function by continuously exploring and utilizing on the basis of constant interaction with the environment. In this paper, the problem is to reduce the length of the queue q_l or the travel time T_w in the road network. To make this problem more suitable for RL, we can first abstract it into these parts $< S, \mathcal{O}, \mathcal{A}, \mathcal{P}, \mathcal{R}, \pi, \gamma >$:

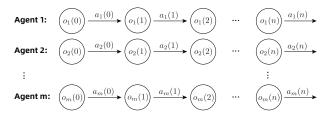


Fig. 2. The traffic signal control problem regarding as MDP

- **Observation** $o_t^i : o_t^i = (o_1^i, \dots, o_t^i)$, where $o_t^i \in \mathcal{O}_t^i$. Every agents observe the length of the vehicle queue on entering lanes of their own intersection. Moreover, in order to cater to the design of the proposed γ -*Reward* algorithm, we also need to observe the number of vehicle on the exiting lanes which connect to neighbor intersections.
- Action aⁱ_t: aⁱ_t = (aⁱ₁,...,aⁱ_t), where aⁱ_t ∈ Aⁱ_t. Action can be easily set as the number of phase which is chosen to be green.
- Transition probability $\mathcal{P}: \mathcal{P}(o_{t+1}{}^i|o_t{}^i,a_t{}^i)$ describes the probability from state o_t^i to the next potential state $o_{t+1}{}^i$.
- **Reward** r_t^i : After executing each action a_t^i , we can get a return information to judge whether a_t^i is good enough for o_t^i . We use the number of waiting vehicle on the entering lanes as a raw reward. For amendatory reward, we use R_t^i as a representation.
- Policy π: Policy is what agents need to learn in RL. It represents the goal of reducing travel time and increasing average speed. For a single agent, πⁱ : O_tⁱ → Aⁱ_t.
- Discount rate γ': This factor is the common meaning used in RL. To avoid confusion with γ-Reward, we use γ' here to replace the original symbol γ.

B. Proposed γ -Reward Function

Interaction play a critical role in MARL algorithms, either centralized or decentralized. In this paper, we propose an interaction mechanism among distributed agents, each agent is based on Double-Dueling-Deep Q Network (3DQN) [16] [17] [18], which is one of the best Q value based model until now. A detailed description of it can be found in Appendix A. We found that some studies already directly use 3DQN on TSC problem recently [19], but it can only be used as an IQL method in multi-intersection problem. For these problems, which we really need is an interaction mechanism. Therefore, we propose γ -*Reward* for interaction.

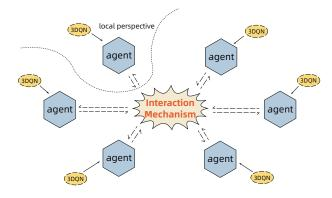


Fig. 3. An interaction mechanism proposed based on 3DQN

The idea was inspired by the basic theory of reinforcement learning. For the traffic signal problem, not only the timing decision should be regarded as MDP, road network itself is more like a Markov Chain. Since the decision of current intersection will have an effect on other intersections in future. So it should consider not only the TD-error (see Appendix A) in time, but also the 'TD-error' in space.

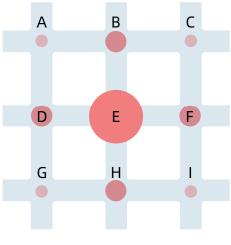


Fig. 4. Diagram for γ -Reward

Figure 4 shows a diagram of multi-intersection road network with 3×3 intersections. Since the decision of intersection Eat time t will affect the next intersection F at time t + n, the result of intersection E at time t should be affected not only by the current intersection reward $r_{E,t}$, but also by the reward $r_{j,t+n}$ of the surrounding intersections at time t + n, where $j \in B, D, F, H$. The formula of basic γ -Reward is as follows:

$$R_E(t) = r_E(t) \cdot \left\{ 1 + \gamma \cdot \left[\text{Sigmoid} \left(\sum_{j \in \mathcal{F}} \left(\frac{R_j(t+n)}{r_j(t)} - 1 \right) \right) - 0.5 \right] \right\}_{(1)}$$

Sigmoid(x) = $\frac{1}{1 + e^{-x}}$

Where $\mathcal{F} = \{B, D, F, H\}$ represents the four intersections around intersection E. The parameter n is called *delay span* which represents the time span of most vehicles reach the next intersection after current action a_t . It is related to the length of the road and the average velocity on the exiting lane. Meanwhile, we also need to pay attention to the sampling interval of the algorithm at the time of sampling in simulator.

In Equation 1, $\frac{R_j(t+n)}{r_j(t)}$ shows the change of traffic capacity at intersection j between time t and t + n. If $\frac{R_j(t+n)}{n}$ is greater than 1, it indicates that the traffic capacity $r_i(t)$ of the intersection j is deteriorated, that is, the decision of the intersection E at the time of t will cause the intersection jconnected to it to be more congested; conversely, $\frac{R_j(t+n)}{dt}$ $r_i(t)$ less than 1 indicates that the capacity of intersection j is improved, and the decision of the intersection E at time tis a good decision for intersection j. Subtracting this ratio by 1 and summing up, gets the total impact of the intersection of E at the time of t on its surrounding intersections. In order to make this value as a penalty, the sigmoid function need to be used to limit its range to (0, 1), and then subtracting 0.5, which is finally modified to the interval of (-0.5, 0.5). After these transformations, if the penalty is greater than 0, it means that the surrounding traffic capacity will deteriorate in the future. In contrast, it means the traffic capacity is improved. The penalty finally multiplies by a discount factor γ as a amendment to reward. Since the training goal of RL is to maximize the reward function, the existence of the penalty item forces the agent to pay attention to the situation around the intersection while improving its own policy.

Although the future reward value is used in Equation 1, it is achievable in the program. Since we use Q-learning as a basic model which is off-policy and will save the trajectory of stateaction pair and the obtained reward into a replay buffer, and then sample to train. In this way, the raw reward $r_i(t)$ is saved first, and then corrected after n steps, therefore the calculation process can be realized (see Appendix B for pseudocode).

C. Attention Mechanism for γ -Reward

The formula of γ -Reward proposed in the previous section is based on that each intersection in the road network have same situation, or in other words, the level of them is equal. But in reality, the levels of the intersections in the road network are different, some have only one or two lanes, and others may have four to six. Imagine if the intersection E in Figure 4 is a two-way road which has eight lanes, the intersection F is same as E, while on the other side, the intersection G is a two-way which only has two lanes. The decision of intersection E in $E \Rightarrow F$ and $E \Rightarrow G$ is inevitably different. The discharge of intersection E can easily lead to excessive congestion at intersection G, but it may not be very serious for intersection F. In addition to the number of lanes at the intersection, the length between each intersection is different, which means that the maximum congestion length each intersection can accept is also different. In summary, when using a γ -*Reward* formula correction at an intersection, there are different influence weights for different intersections.

It is true that the above mentioned problems can be solved by setting different thresholds to get weights, like Ref. [20]. However, the actual road network situation is very complicated, there is no way to include all parameters into consideration. Therefore, we can learn the rules from the traffic data. In this respect, attention mechanism gives us a good solution.

Attention mechanism [21]–[23] is an algorithm first proposed to solve 'seq2seq' translation problem in NLP. Attention can be interpreted broadly as a vector of importance weights: To predict an element, such as a word in a sentence, attention vector can be used to estimate how strongly it is related to other elements, and the sum of its values can be used as an approximation of the target. It breaks the limits of Euclidean distance between data, captures long-range dependencies in the sentences, and provides smoother translations.

In addition to sequence data, Attention can also be used for other types of problem. In the graphics world, the Graph Convolution Network (GCN) [24] tells us that combining local graph structures with node features can achieve good performances in node classification tasks. However, the way GCN combines the characteristics of neighboring nodes is closely related to the structure of the graph, which limits the generalization ability of the trained model on other graph structures. The Graph Attention Network (GAT) [25] proposes a weighted summation of neighboring node features using the attention mechanism. The weights of the neighboring node features completely depend on the node characteristics and is independent of the graph structure.

Recent research has begun to introduce Attention's ideas into MARL algorithms. Ref. [26] proposed a Multi-Agent Actor-Critic (MAAC) algorithm that combines attention mechanism. MAAC encodes the state of the surrounding agents, and obtains the contribution value of the surrounding agents to the current agent through the attention network, together with (s, a) of the current agent as an input, the Q value is obtained through an MLP. While the Q network is updated in reverse, the attention network is updated and the attention scores of the surrounding agents for the current agent are also corrected. Colight applied attention mechanism to the traffic signal control problem of large-scale road network, it encodes the state and directly obtains the Q value through the Multiheads Attention network.

1) Attention: Every agents can interact with their environment and get the observation on time. In this paper, the raw observation contains the number of car on the each lane at the current intersection. We first need to embed the observation from environment by applying a layer of Multi-layer Perception (MLP):

$$z_i = W_l o_i + b \tag{2}$$

In order to get the weight of the intersection i to the adjacent intersection j, we need to combine their hidden variables z_i, z_j by following dot product:

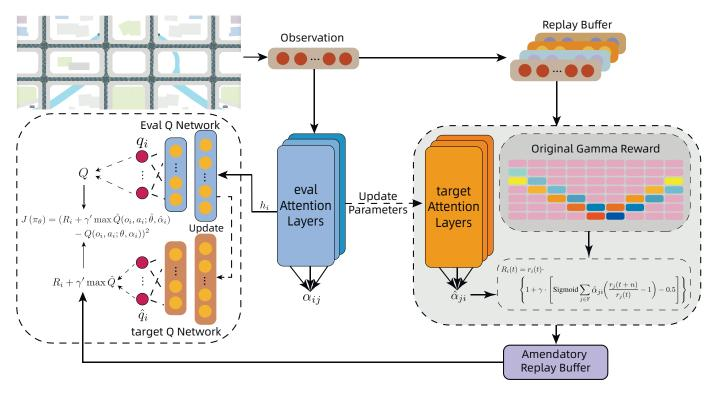


Fig. 5. Framework of the proposed γ -Attention-Reward model

$$e_{ij} = z_j^T W_k^T W_q z_i \tag{3}$$

 e_{ij} , represents the influence of the adjacent intersection j on the current intersection i. It should be noted that the influence between them may not be necessarily equal. Then we normalize them by softmax function:

$$\alpha_{ij} = \frac{\exp\left(e_{ij}\right)}{\sum_{k \in \mathcal{N}i} \exp\left(e_{ik}\right)} \tag{4}$$

Impact value v_{ij} can be calculate as $v_{ij} = \alpha_{ij}z_j$, which means the value *i* needs to consider from *j*. Finally, adding them together and passing the RELU activation function, the final characterization of the intersection *i* is obtained:

$$h_i = \sigma\left(\sum_{j\in\mathcal{N}_i} \alpha_{ij} z_j\right) \tag{5}$$

2) γ -Attention-Reward: We use attention mechanism to consummate γ -Reward function by adding an attention score before the sum operation.

$$R_{i}(t) = r_{i}(t) \cdot \left\{ 1 + \gamma \cdot \left[\text{Sigmoid} \sum_{j \in \mathcal{F}} \hat{\alpha}_{ji} \left(\frac{r_{j}(t+n)}{r_{j}(t)} - 1 \right) - 0.5 \right] \right\}$$
(6)

Attention score is updated with the policies:

$$\mathcal{J}(\pi_{\theta}) = (R_i + \gamma' \max \hat{Q}(o_i, a_i; \hat{\theta}, \hat{\alpha}_i) - Q(o_i, a_i; \theta, \alpha_i))^2$$
(7)

It is worth emphasizing that α_{ij} represents the importance from j to i, but for γ -*Reward* we seek the influence from i to j. So in Equation 6 and 7, we need to use α_{ji} for amending rewards of agent i.

Since the attention score α_{ji} is a real-time updated value, this paper uses it as an evaluation metric to dynamically assess the impact of surrounding intersections based on dynamic traffic data. While reward is also an evaluation indicator, which is a timely feedback obtained after performing an action at a certain state, used to evaluate the quality of the state-action pair. If we introduce α_{ij} into the calculation of reward and update it in real time, there is bound to be a problem. This causes the Attention layer to intentionally update the direction which reduces the impact of important neighbor intersections and increases those with less traffic flow in order to increase reward. If we do like this, the introduction of the attention score will be even worse than the original γ -Reward. To solve this problem, we can follow the Q-learning algorithm and use the off-policy idea to get target attention scores $\hat{\alpha}_{ii}$ in the reward calculation using target Attention layers. Its network parameters are updated with target Q parameters θ . The whole framework of the proposed γ -Attention-Reward model is shown in Figure 5.

In Colight, there is a section devoted to the selection of the hyper-parameter Neighbor Number. It is found through experiments that the larger the $|\mathcal{N}_i|$ is, the better the performance is. But when it is greater than 5, it takes more time to learn. This is because intersections within the scope of Colight's $|\mathcal{N}_i|$ needs to aggregate all the observations into one agent, and

the total number of agents is still equal to the intersection, which will inevitably lead to an increase in the amount of calculation. However, unlike Colight, γ -reward does not need to consider the size setting of the neighbor number. We can just consider the neighbor number as a constant 5, which contains the current intersection and the four intersections directly connected to it. Note that, we do not need to employ Multi-heads Attention which leads to centralization. For the information of further intersections, recursiveness in the γ -*Reward* formula can work.

From the original γ -Reward part in Figure 5, we can figure the principle of it. The row in the figure represents the state information collected in time series. The column represents each agent. In order to prevent too much confusion, only the γ -Reward process of the red and blue agents is shown as a demonstration, and the interval of the scale variable nis also not shown here. Take the red agent at the bottom as an example, the orange-red block on the upper side of the diagonal represents the future observation of the agent. The orange block above the orange-red block affects the red block with γ^2 . By analogy, the further away from the current intersection, the smaller the effect of correction is. It is worth noting that only two-dimensional Replay Buffer is drawn here, in fact the real intersection has four or more surrounding intersections, so it should be a three-dimensional gradient figure.

III. THEORETICAL RESULTS

In this section, we establish theoretical results for the proposed algorithms. The key challenge of MARL algorithm is that the decision process may be non-stationary [27] [28]. Since an agent is not aware actions of the other agents or limited to communicate, the transition probabilities $\mathcal{P}(o_{t+1}^i|o_t^i \in \mathcal{O}_t^i, a_t^i \in \mathcal{A}_t^i)$ are not stationary and change as the other agents change. So we first need to demonstrate the decision process is stationary by using proposed algorithms. Specifically, we prove that they can converge to a Nash equilibrium. The argument is started with the following definitions.

Definition 3.1: A decentralized MARL decision process is *stationary* (or homogeneous), *iff*, for each agent *i* and all $p, q \in \mathbb{N}$, $o^i \in \mathcal{O}^i$, $a^i \in \mathcal{A}^i$ [27]

$$\sum_{\boldsymbol{a}_{p}^{-i} \in \boldsymbol{A}_{p}^{-i}} \mathcal{P}_{i}\left(\boldsymbol{o}_{p+1}^{i} | \boldsymbol{o}_{p}^{i}, \left\langle \boldsymbol{a}_{p}^{i}, \boldsymbol{a}_{p}^{-i} \right\rangle\right) = \sum_{\boldsymbol{a}_{q}^{-i} \in \boldsymbol{A}_{q}^{-i}} \mathcal{P}_{i}\left(\boldsymbol{o}_{q+1}^{i} | \boldsymbol{o}_{q}^{i}, \left\langle \boldsymbol{a}_{q}^{i}, \boldsymbol{a}_{q}^{-i} \right\rangle\right)$$

$$(8)$$

and \mathcal{P} for global state $s \in \mathcal{S}$ must be stationary either.

$$\sum_{\boldsymbol{a}_{p}^{-i} \in \boldsymbol{A}_{p}^{-i}} \mathcal{P}\left(s_{p+1}^{i} | s_{p}^{i}, \langle a_{p}^{i}, \boldsymbol{a}_{p}^{-i} \rangle\right) = \sum_{\boldsymbol{a}_{q}^{-i} \in \boldsymbol{A}_{q}^{-i}} \mathcal{P}\left(s_{q+1}^{i} | s_{q}^{i}, \langle a_{q}^{i}, \boldsymbol{a}_{q}^{-i} \rangle\right)$$
(9)

where $\boldsymbol{a}^{-i} = \boldsymbol{a} \setminus \{a^i\}.$

Based on the stationary MDP, we can give a definition of global optimal reward for proving the astringency of proposed methods by extending the definition by Ref. [29].

Definition 3.2: For a stationary MDP, the global optimal reward can be decomposed into a sum of local optimal reward for each reward function $f_i \in \mathcal{F}$

$$\rho^* = \sum_{i=1}^{m} \rho_i^*$$
 (10)

Proof Sketch For a given stationary MDP, there must exists a stationary $\mathcal{P}_i^{\pi_*^i}$, where π_*^i is the optimal policy of agent *i*

$$\rho_i^{\pi_*^i} = \sum_{o^i \in \mathcal{O}^i} \mathcal{P}_i^{\pi_*^i}(o^i) f_i(o^i, a^i | a^i = \pi_*^i(o^i))$$
(11)

Definition 3.3: In stochastic game, a Nash equilibrium point is a tuple of m strategies $(\pi_*^1, \ldots, \pi_*^m)$ such that for all $s \in S$ and $i = 1, \ldots, m$ [30]

$$\nu^{i}(s|\pi_{*}^{1},\ldots,\pi_{*}^{m}) \leq \nu^{i}(s|\pi_{*}^{1},\ldots,\pi^{i},\pi_{*}^{i+1},\ldots,\pi_{*}^{m})$$
(12)

for all $\pi^i_* \in \Pi^i$, where Π^i is the set of policies of total m agents.

A. Stationarity of γ -Reward series

First we give the proof of stationarity. Unless the MDP is stationary, the model cannot guarantee convergence to the optimal.

Assumption 3.1: The original reward function can be represented as

$$r_t^i = f(\boldsymbol{o}_t^i, \boldsymbol{a}_t^i) \tag{13}$$

where o^i, a^i include state-action pair from time step 1 to t. Assume that γ -*Reward* series are special reward function f(o, a).

$$R_t^i = f\left(\left\langle \boldsymbol{o}_t^i, \boldsymbol{o}_k^{-i} \right\rangle, \left\langle \boldsymbol{a}_t^i, \boldsymbol{a}_k^{-i} \right\rangle\right) \tag{14}$$

 $k \in [1, \mathbb{N}].$

Assumption 3.2: As a continuing task without definite ending, the excepted reward \mathcal{G}_t^i of TSC problem is defined as follow with a discount rate γ'

$$\mathcal{G}_{t} \doteq r_{t+1} + \gamma' r_{t+2} + (\gamma')^{2} r_{t+3} + \dots = \sum_{k=0}^{\mathbb{N}-t} (\gamma')^{k} r_{t+k+1}$$
(15)

Assumption 3.3: The Q function is based on trajectory of expected return.

$$Q(o, a|\pi) = \sum \mathcal{P}(path_{o,a}|\pi) * \mathcal{G}(path_{o,a})$$
(16)

$$a_t = \operatorname{argmax} \, Q_{\max}(o, a | \pi) \tag{17}$$

Theorem 3.1: With γ -*Reward* as an interaction mechanism, the decision process of distributed DQN algorithm (\mathcal{RP}) is stationary.

Proof Sketch According to Assumption 3.2 and Assumption 3.3, Q value function with γ -Reward ($\mathcal{R}Q$) can be written as follow

$$(\mathcal{RQ})_{t}^{i}(o,a|\pi) = \sum_{t=0}^{\mathbb{N}} (\mathcal{RP})_{t}^{i}(path_{o^{i},a^{i}}|\pi) * (\mathcal{RG})_{i}(path_{o^{i},a^{i}})$$
$$= Q\left(\left\langle \boldsymbol{o}_{t}^{i}, \boldsymbol{o}_{k}^{-i}\right\rangle, \left\langle \boldsymbol{a}_{t}^{i}, \boldsymbol{a}_{k}^{-i}\right\rangle |\pi\right)$$
(18)

The calculation of (\mathcal{RQ}) is related to the except reward path. $(\mathcal{RG})_t^i$ is a discounted sum of amendatory reward R_t^i , which is bound up with not only (o^i, a^i) , but also (o^{-i}, a^{-i}) from the other agents. Since $(\mathcal{RG})_t^i$ records the future trajectory of amendatory reward from time step t to the end of episode, it must contain the previous and posterior state-action pair as a vector, like Equation 14 shown in Assumption 3.1. According to the above two properties, we can decompose (\mathcal{RP}) by using Equation 17.

$$(\mathcal{RP})_{t}^{i}(o_{t+1}^{i}|o_{t}^{i},a_{t}^{i}) = \mathcal{P}_{t}^{i}(o_{t+1}^{i}|o_{t}^{i}, \operatorname{argmax}(\mathcal{RQ})_{t\,\max}^{i}(\boldsymbol{o},\boldsymbol{a}))$$
$$= \mathcal{P}_{t}^{i}\left(o_{t+1}^{i}|o_{t}^{i}, \left\langle a_{t}^{i}, \boldsymbol{a}_{k}^{-i} \right\rangle \right)$$
(10)

where $k \in [1, \mathbb{N}]$. Obviously, (\mathcal{RP}) satisfy the property in Definition 3.1. Thus, the process with γ -*Reward* series is a stationary process.

B. Convergence of γ -Reward series

Assumption 3.4: Let the local optimal except reward $\mathcal{G}_i^* = \rho_i^*$, then the limitation of original reward is also equal to ρ_i^* due to the negative reward we set.

$$\lim_{t \to \mathbb{N}} r_t^i = \rho_i^* \tag{20}$$

Theorem 3.2: γ -*Reward* formula can converge to local optimal reward.

Proof Sketch On the basis of Assumption 3.4, both r_t^j and r_{t+n}^j approach to ρ_i^* , and the penalty term will disappear.

$$\lim_{t \to \mathbb{N}} R_t^i = \rho_i^* * \left\{ 1 + \gamma \cdot \left[\text{Sigmoid } \left(\sum_{j \in \mathcal{F}} \left(\frac{\rho_j^*}{\rho_j^*} - 1 \right) \right) - 0.5 \right] \right\} \\ \to \rho_i^*$$
(21)

Thus, γ -*Reward* formula converges to local optimal reward. Obviously, γ -*Attention-Reward* has the same property.

C. Optimality of γ -Reward model

For a stochastic game with multi-agent, the optimal point of the whole system is actually a Nash equilibrium point which is declared in Definition 3.3. $\nu^i(s|\pi_*^1, \ldots, \pi_*^m)$ can be interpreted as the discounted except reward \mathcal{G} . According to previous two theorems, we can draw the following conclusions.

Theorem 3.3: With γ -*Reward* model, the multi-agent system can converge to a Nash equilibrium point.

TABLE I SITUATION OF DATASETS

| DataSet | Intersections | Mean | Std | Max | Min |
|-----------------------------------|---------------|--------|-------|-----|-----|
| $Arterial_{1 \times 6}^{\dagger}$ | 6 | 300 | - | - | - |
| $Grid_{3 \times 3} uni^{\dagger}$ | 9 | 300 | - | - | - |
| $Grid_{3 \times 3} bi^{\dagger}$ | 9 | 300 | - | - | - |
| $NewYork_{16\times 3}$ | 48 | 240.79 | 10.08 | 274 | 216 |
| $Jinan_{3 \times 4}$ | 12 | 526.63 | 86.70 | 676 | 256 |
| $Hangzhou_{4 \times 4}$ | 16 | 250.79 | 38.21 | 335 | 208 |

[†] Traffic flow from synthetic data are uniform, so there is no need to count another three values.

Proof Sketch First we give the definition of optimal ν^* with Definition 3.2

$$\nu^{i}(s|\pi^{1}_{*},\ldots,\pi^{m}_{*}) = \rho^{*} = \sum_{i=1}^{m} \rho^{*}_{i}$$
(22)

From Equation 21, we can figure that the local optimal reward of R^i is depend on local optimal of the other agents ρ_j^* . In other words, if there is an agent which does not converge to local optimal reward, the other will also not be optimal. From this we can make a conclusion that γ -*Reward* forces agents to care about the others and let the whole system finally converge to a Nash equilibrium point.

IV. EXPERIMENT

We use a simulator called Cityflow [31] rather than common SUMO [32], since it is more than twenty times faster than SUMO. Moreover, we use Ray [33] framework for the RL algorithm, the algorithm is based on Double-Dueling-Deep Q Network (3DQN).

A. Datasets

In the experiment, we use both synthetic data and real world data. We share the same real world dataset with Colight for convenience. The datasets mainly include two parts, roadnet and flow. Roadnet describes the number of intersections in the road network, the coordinates, and the number of lanes owned by each intersection. Flow is based on vehicles and lists thousands of vehicles, each vehicle has its own property, such as length, width, max of accuracy, max of speed and, the most importantly, trajectory. The experiment used the real world data of Hangzhou, Nanjing in China and also New York in USA. Meanwhile, we used two kinds of synthetic data, arterial and grid type. We counted their characteristics and presented them in Table I. $Grid_{3\times 3}uni$ is a one-way traffic and $Grid_{3\times 3}bi$ is two-way with same road network.

B. Baseline Methods

In Chapter II we have already introduced methods for traffic signal control, including traditional rule-based methods and learning-based methods. The most primitive rule-based methods are still the most common methods nowadays. As a mature rule-based method, Max-Pressure can be used as a representative.

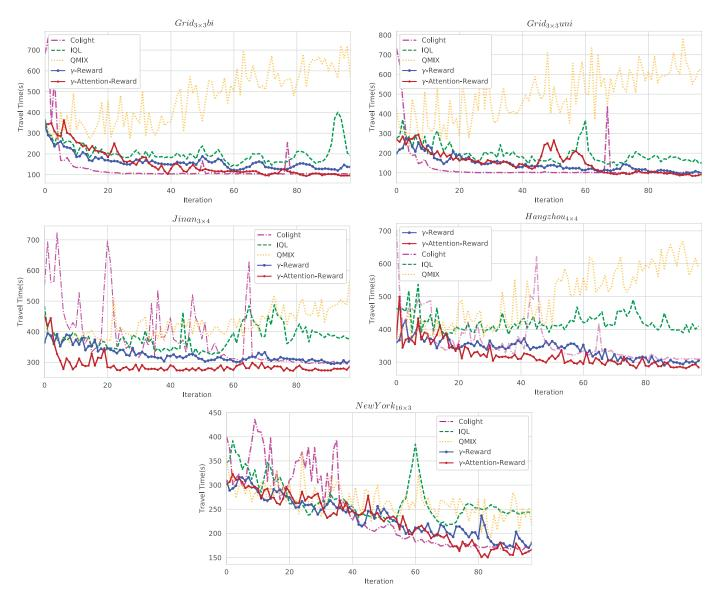


Fig. 6. Evaluation Performance Compared among Baselines, proposed γ -Reward and γ -Attention-Reward

Learning-based methods have been prosperous under the development of deep learning and data science in recent years. They are characterized by the use of large-scale data to approximate optimal strategies through iterative learning. We have chosen several methods as baseline:

- *IQL*: Since γ -*Reward* is based on the decoupling idea of IQL, and introduces an interaction mechanism, so it can demonstrate the impact of interaction mechanism compared to IQL. Here we use original 3DQN, like Ref. [19], for comparison.
- QMIX: This is a mature MARL algorithm, which integrates all agents into the same model and concentrates on the learning of joint action reward functions. As a typical one-model method, comparing it with γ-Reward can effectively observe the advantages and disadvantages of joint learning and independent learning for interaction.
- Colight: Unlike γ -Reward, Colight is more like QMIX,

but not learns a joint action. It uses Attention layers to train the surrounding observation code to replace the current intersection's observation. Due to its fully collection of observation, it can apply Multi-heads Attention. By this way, the interaction between agents is realized. γ -Attention-Reward has made some improvements on this basis. The method of Replay Buffer Amendment is employed to introduce the effect of the current intersection on the surrounding intersection, replacing the hyperparameter $|\mathcal{N}_i|$ in Colight and adding consideration of the impact of time and space on the action.

C. Evaluation Performance

Figure 6 and Table II shows the performance comparison between γ -*Reward* and the more powerful γ -*Attention-Reward* and baselines. Each model has trained 100 iterations, and each iteration run 3600 time steps in the simulator. Each action in them lasts at least 10 seconds for avoiding rapid switching phase impracticably.

We use the average transit time of the vehicle to evaluate the performance of the model, which is the standard evaluation method in the field of traffic signal regulation.

The performance of Learning-based methods is significantly better than rule-based Max-Pressure (Table II), which is widely proved in many researches.

Among the independent learning RL model, the performance of γ -*Reward* series far exceeds the IQL model. This demonstrates the importance of interaction between agents for global performance improvement.

It is worth noting that, in all road network, the independent learning RL model shows a stronger astringency than onemodel OMIX. That probably because for a single model excessive dimensions can make the policy more difficult to learn. However, Colight does not show divergence, while achieved good results. This may benefits from that it does not make joint decisions through the joint action function, but by sharing network parameters, so that all agents generate independent actions. Since the agents share the model parameters, they will undoubtedly ignore individual differences and sacrifice some performance. Compared to the proposed model, intense oscillations sometimes occur in Colight during training, this is also a result of sharing parameters. Once the model iterating into a wrong direction, it will misleading all agents and lead to a horrible congestion in the whole road network. The performance of proposed methods are even better than Colight, which means sharing sensation is not the only way to realize interaction. Sharing results can also help to focus on the whole road network for a single intersection.

In real world road networks, γ -Reward and γ -Attention-Reward do not show gigantic difference. The reason is that all real world road networks we used are two-way road. We will detailed introduce the study about the attention score later and can be figured in Figure 9, Attention does not play an important role. It shown its effect in specifically synthetic road networks. Compared $Grid_{6\times 6}bi$ and $Grid_{6\times 6}uni$ in Figure 6, Attention layers distinguish one-way and two-way, and assist agents to achieve a better performance. This will also describe later by revealing the detail of Attention layers.

D. Study of hyperparameter γ

We use $Arterial_{1\times 6}$ road network to study the impact of different γ value. We have chosen [0.3 0.5 0.7 0.9] four γ values and compared the results. As shown in Figure 7, 0.5 may be a balance point of the penalty item. So for the hyperparameter γ , we all set it to 0.5.

E. Visualization of Proposed method

The core idea of the γ -Reward algorithm is to correct the reward in the Replay buffer. In this section, we use the $Arterial_{1\times 6}$ road network as an example to show how the reward values between different intersections affect each other. Compare the $Grid_{3\times 3}uni$ and $Grid_{3\times 3}bi$ road networks to demonstrate the role of the attention mechanism in the γ -*Reward* algorithm improvement.

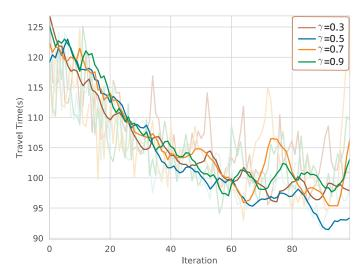


Fig. 7. Study of hyperparameter γ ; dark lines represent results after smoothing, light lines represent raw results

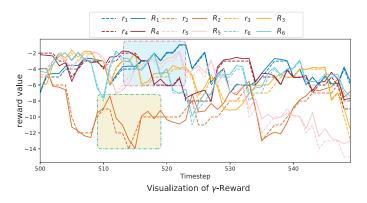


Fig. 8. Visualization of the reward changing by γ -*Reward*; r_i represents raw reward from 3DQN, R_i represents the Rewards after amendment

1) Visualization of γ -Reward Function: In Figure 8, dashed lines represent the original reward, and solid lines represent the corrected Reward. Since the linear road network is selected, there are no more than two adjacent intersections, so it is easier to observe the influence between the intersections.

Observe the red line in the light yellow area, which represents the reward for the second intersection. It can be found that the solid line in this area is almost above the dashed line, meaning that after amendment, rewards become better. The reason is shown in the light blue area, dark blue and orange lines are getting rise, which means the traffic situation is getting better both in intersection 1 and 3. We believe that in the process of getting better at these two intersections, some of efforts are contributed by intersection 2. The lag between light yellow and blue area is up to the delay span n.

From Figure 8 we can see that in the actual training, the γ -*Reward* algorithm, like what we expected, introduces future changes in nearby intersections.

2) Effect of Attention Mechanism: Figure 9 shows attention scores from Hangzhou road network. We can find that except current intersection 6, others are declined and tending to the

| Model | $Grid_{3\times 3}bi$ | $Grid_{3 \times 3} uni$ | $NewYork_{16\times 3}$ | $Jinan_{3 \times 4}$ | $Hangzhou_{4 \times 4}$ |
|---|----------------------|-------------------------|------------------------|----------------------|-------------------------|
| Max-Pressure | 204.72 | 186.06 | 405.69 | 359.81 | 431.53 |
| IQL | 191.05 | 157.51 | 248.46 | 371.74 | 406.27 |
| QMIX | 565.70 | 619.32 | 216.56 | 571.78 | 587.46 |
| Colight | 104.89 | 100.96 | 169.66 | 301.78 | 311.15 |
| γ -Reward γ -Attention-Reward | 135.38 | 96.44 | 162.18 | 303.97 | 304.90 |
| | 96.14 | 93.93 | 141.16 | 286.27 | 284.24 |

TABLE II PERFORMANCE COMPARISON

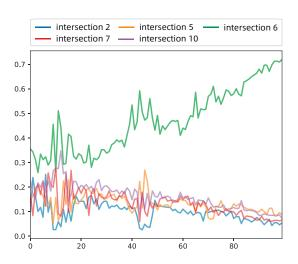


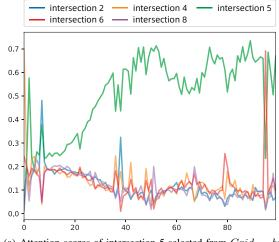
Fig. 9. Attention score of intersection 6 selected from $Hangzhou_{4\times 4}$ road network

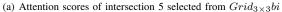
same value. Therefore, Attention does not play an important role in real world datasets. The reason could be that all of them are two-way road and have same number of lanes. In order to highlight its effect, we need to compare the situation between one-way and two-way traffic in a same road network. Thus, we use $Grid_{3\times 3}uni$ and $Grid_{3\times 3}bi$ for visualization. Figure 10 shows the comparison between one-way and two-way 3×3 network. Comparing Fig. 10(a) with Fig. 10(b), the score change of intersection 5 in Fig. 10(a) is the equalization of surrounding intersection 2, 4, 6 and 8. While in Fig. 10(b), the intersection from the direction of exiting is obviously holding a commanding edge. This means that attention mechanism does have a significant effect in understanding the structure of the road network. With the attention mechanism, the reward amendment is more concerned with the results of its actions, which is crucial in the revision of reward.

V. DISCUSSION FOR REAL WORLD APPLICATION

Traffic signal control is a practical problem, and the proposed control plan should aim at solving practical problems. Therefore, it is necessary to take into account the limitations that may exist in practice.

Real-time traffic communication may cause communication delay, information security problem and risk of packet loss [34]. At this time, it is necessary to decouple the road





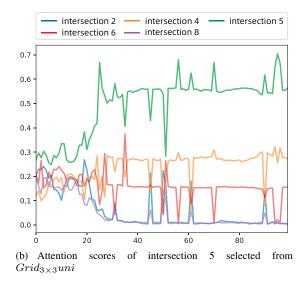


Fig. 10. Attention layers learn the different of surrounding from traffic flow; $Grid_{3\times 3}bi$ and $Grid_{3\times 3}uni$ road network are used for comparison to show the effect of attention layers.

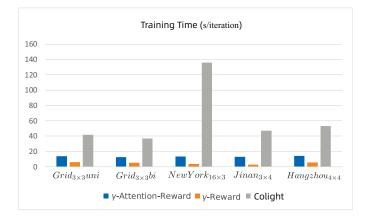


Fig. 11. Training time among γ -*Reward* series and Colight; Note that in order to show the difference between centralize and decentralize algorithm, we illustrate training time of one agent in γ -*Reward* series.

network calculation. It is worth noting that decentralized is the inclination in TSC problem [20] [35].

Colight, while using Multi-heads Attention technology and parameter sharing, summarizes the relationship of the global road network and reduces the time complexity and space complexity of training. However, if you want to apply it to the actual application, you need to obtain the global road network information in real time to the central server for calculation, and the resulting joint action is sent to each intersection signal light. Note that it is not just transmitting actions of each traffic signal, but also their sensor observations!

Another disadvantage of this is that if there is a new intersection adding to the road network, or if the control center want to extend the coverage of the road network, retrain is unavoidably. Decoupling the road network like the γ -Reward series algorithm allows each agent to focus on itself and up to four intersections. From Figure 11, we can compare the complexity. The computational complexity of a single agent is much smaller than the global one, and can even run directly on intelligent traffic which has embedded edge computing devices. In addition, if the road network structure is simple, original γ -Reward can be used directly for convenience.

If the road network structure changes, you only need to train the newly added intersections separately. Thus, the idea of road network decoupling provides a scalability solution for traffic signal control problems.

VI. CONCLUSION

In this paper, we propose the γ -Reward method and its variant γ -Attention-Reward that introduces the attention mechanism to solve the problem of intelligent control of traffic signal. Specially, we give a detailed proof of them and show that they can converge to Nash equilibrium. We conduct comprehensive experiments using both real-world and synthetic data. They confirm that our proposed methods have a superior performance over state-of-the-art methods. In asymmetry road network, γ -Attention-Reward show inspired results than γ -Reward by adding attention mechanism. Moreover, we in-

vestigate thoroughly the effect of reward amendment and attention mechanism in achieving interaction. Compared to the recently proposed Colight, γ -*Reward* series replaces the graph convolution with recursion, decoupling the road network, and is more suitable for practical applications.

ACKNOWLEDGMENT

This project is derived from the 46th project of Deecamp 2019, which won the Best Technology Award, and we thanks for the effort of our teammates in "Multi-Commander"¹. Thanks to the practice platform provided by Dr. Kai-Fu Lee and the support of APEX Lab of Shanghai Jiaotong University. We also gratefully acknowledge the support from the National Natural Science Foundation of China (Grant No. 61973210), the projects of SJTU (Grant Nos. YG2019ZDA17; ZH2018QNB23).

REFERENCES

- [1] H. R. TO and M. M. Barker, "White paper european transport policy for 2010: time to decide," 2001.
- [2] X. Liang, X. Du, G. Wang, and Z. Han, "Deep reinforcement learning for traffic light control in vehicular networks," *arXiv preprint arXiv:1803.11115*, 2018.
- [3] H. Wei, G. Zheng, H. Yao, and Z. Li, "Intellilight: A reinforcement learning approach for intelligent traffic light control," in *Proceedings* of the 24th ACM SIGKDD International Conference on Knowledge Discovery & Data Mining, pp. 2496–2505, ACM, 2018.
- [4] H. Wei, G. Zheng, V. V. Gayah, and Z. Li, "A survey on traffic signal control methods," *CoRR*, vol. abs/1904.08117, 2019.
- [5] P. Varaiya, "The max-pressure controller for arbitrary networks of signalized intersections," in Advances in Dynamic Network Modeling in Complex Transportation Systems, pp. 27–66, Springer, 2013.
- [6] H. Wei, N. Xu, H. Zhang, G. Zheng, X. Zang, C. Chen, W. Zhang, Y. Zhu, K. Xu, and Z. Li, "Colight: Learning network-level cooperation for traffic signal control," arXiv preprint arXiv:1905.05717, 2019.
- [7] P. Koonce and L. Rodegerdts, "Traffic signal timing manual.," tech. rep., United States. Federal Highway Administration, 2008.
- [8] J. Török and J. Kertész, "The green wave model of two-dimensional traffic: Transitions in the flow properties and in the geometry of the traffic jam," *Physica A: Statistical Mechanics and its Applications*, vol. 231, no. 4, pp. 515–533, 1996.
- [9] S. S. Mousavi, M. Schukat, and E. Howley, "Traffic light control using deep policy-gradient and value-function-based reinforcement learning," *IET Intelligent Transport Systems*, vol. 11, no. 7, pp. 417–423, 2017.
- [10] J. Foerster, I. A. Assael, N. de Freitas, and S. Whiteson, "Learning to communicate with deep multi-agent reinforcement learning," in *Advances in Neural Information Processing Systems*, pp. 2137–2145, 2016.
- [11] M. Tan, "Multi-agent reinforcement learning: Independent vs. cooperative agents," in *Proceedings of the tenth international conference on machine learning*, pp. 330–337, 1993.
- [12] T. Rashid, M. Samvelyan, C. S. De Witt, G. Farquhar, J. Foerster, and S. Whiteson, "Qmix: monotonic value function factorisation for deep multi-agent reinforcement learning," arXiv preprint arXiv:1803.11485, 2018.
- [13] Y. Yang, R. Luo, M. Li, M. Zhou, W. Zhang, and J. Wang, "Mean field multi-agent reinforcement learning," *arXiv preprint arXiv:1802.05438*, 2018.
- [14] Wikipedia contributors, "Lane Wikipedia, the free encyclopedia," 2019. [Online; accessed 1-November-2019].
- [15] A. Stevanovic, Adaptive traffic control systems: domestic and foreign state of practice. No. Project 20-5 (Topic 40-03), 2010.
- [16] V. Mnih, K. Kavukcuoglu, D. Silver, A. A. Rusu, J. Veness, M. G. Bellemare, A. Graves, M. Riedmiller, A. K. Fidjeland, G. Ostrovski, *et al.*, "Human-level control through deep reinforcement learning," *Nature*, vol. 518, no. 7540, p. 529, 2015.

¹Our project of Deecamp 2019 is open-source in Github: https://github.com/multi-commander/Multi-Commander

- [17] H. Van Hasselt, A. Guez, and D. Silver, "Deep reinforcement learning with double q-learning," in *Thirtieth AAAI conference on artificial intelligence*, 2016.
- [18] Z. Wang, T. Schaul, M. Hessel, H. Van Hasselt, M. Lanctot, and N. De Freitas, "Dueling network architectures for deep reinforcement learning," arXiv preprint arXiv:1511.06581, 2015.
- [19] X. Liang, X. Du, G. Wang, and Z. Han, "A deep reinforcement learning network for traffic light cycle control," *IEEE Transactions on Vehicular Technology*, vol. 68, no. 2, pp. 1243–1253, 2019.
- [20] W. Liu, G. Qin, Y. He, and F. Jiang, "Distributed cooperative reinforcement learning-based traffic signal control that integrates v2x networks dynamic clustering," *IEEE Transactions on Vehicular Technology*, vol. 66, no. 10, pp. 8667–8681, 2017.
- [21] D. Bahdanau, K. Cho, and Y. Bengio, "Neural machine translation by jointly learning to align and translate," *arXiv preprint arXiv:1409.0473*, 2014.
- [22] K. Cho, B. Van Merriënboer, C. Gulcehre, D. Bahdanau, F. Bougares, H. Schwenk, and Y. Bengio, "Learning phrase representations using rnn encoder-decoder for statistical machine translation," *arXiv preprint arXiv:1406.1078*, 2014.
- [23] A. Vaswani, N. Shazeer, N. Parmar, J. Uszkoreit, L. Jones, A. N. Gomez, Ł. Kaiser, and I. Polosukhin, "Attention is all you need," in Advances in neural information processing systems, pp. 5998–6008, 2017.
- [24] T. N. Kipf and M. Welling, "Semi-supervised classification with graph convolutional networks," arXiv preprint arXiv:1609.02907, 2016.
- [25] P. Veličković, G. Cucurull, A. Casanova, A. Romero, P. Lio, and Y. Bengio, "Graph attention networks," arXiv preprint arXiv:1710.10903, 2017.
- [26] S. Iqbal and F. Sha, "Actor-attention-critic for multi-agent reinforcement learning," arXiv preprint arXiv:1810.02912, 2018.
- [27] S. Omidshafiei, J. Pazis, C. Amato, J. P. How, and J. Vian, "Deep decentralized multi-task multi-agent reinforcement learning under partial observability," in *Proceedings of the 34th International Conference on Machine Learning-Volume 70*, pp. 2681–2690, JMLR. org, 2017.
- [28] G. J. Laurent, L. Matignon, L. Fort-Piat, et al., "The world of independent learners is not markovian," *International Journal of Knowledgebased and Intelligent Engineering Systems*, vol. 15, no. 1, pp. 55–64, 2011.
- [29] D. T. Nguyen, W. Yeoh, H. C. Lau, S. Zilberstein, and C. Zhang, "Decentralized multi-agent reinforcement learning in average-reward dynamic dcops," in *Twenty-Eighth AAAI Conference on Artificial Intelligence*, 2014.
- [30] J. Hu and M. P. Wellman, "Nash q-learning for general-sum stochastic games," *Journal of machine learning research*, vol. 4, no. Nov, pp. 1039– 1069, 2003.
- [31] H. Zhang, S. Feng, C. Liu, Y. Ding, Y. Zhu, Z. Zhou, W. Zhang, Y. Yu, H. Jin, and Z. Li, "Cityflow: A multi-agent reinforcement learning environment for large scale city traffic scenario," in *The World Wide Web Conference*, pp. 3620–3624, ACM, 2019.
- [32] D. Krajzewicz, "Traffic simulation with sumo-simulation of urban mobility," in *Fundamentals of traffic simulation*, pp. 269–293, Springer, 2010.
- [33] P. Moritz, R. Nishihara, S. Wang, A. Tumanov, R. Liaw, E. Liang, M. Elibol, Z. Yang, W. Paul, M. I. Jordan, *et al.*, "Ray: A distributed framework for emerging ai applications," in *13th USENIX Symposium on Operating Systems Design and Implementation (OSDI 18)*, pp. 561–577, 2018.
- [34] B. C. Ezell, R. M. Robinson, P. Foytik, C. Jordan, and D. Flanagan, "Cyber risk to transportation, industrial control systems, and traffic signal controllers," *Environment Systems and Decisions*, vol. 33, no. 4, pp. 508–516, 2013.
- [35] T. Chu, S. Qu, and J. Wang, "Large-scale traffic grid signal control with regional reinforcement learning," in 2016 American Control Conference (ACC), pp. 815–820, IEEE, 2016.
- [36] R. S. Sutton, "Learning to predict by the methods of temporal differences," *Machine learning*, vol. 3, no. 1, pp. 9–44, 1988.
- [37] R. S. Sutton and A. G. Barto, *Reinforcement learning: An introduction*. MIT press, 2018.
- [38] C. J. Watkins and P. Dayan, "Q-learning," *Machine learning*, vol. 8, no. 3-4, pp. 279–292, 1992.

APPENDIX

A. Fundamental RL algorithms

1) Temporal-Difference Learning: Temporal-Difference Learning (TD learning), proposed by Sutton [36], combining with Dynamic Programming (DP) and Monte Carlo (MC) methods, becomes the core idea of reinforcement learning. Like the Monte Carlo algorithm, it does not need to know the specific environment model, and can learn directly from experience. On the other hand, it also inherits bootstrapping from DP algorithm, which is the unique feature of TD learning: predictions are used as targets during the course of learning [37]. Monte Carlo simulates (or experiences) an episode until it ends, then estimates the state value based on the value of each state. In contrast, TD learning simulates an episode with one step (or several steps) per action which based on the value of the new state, and then estimate the state value before execution.

The Q-learning algorithm [38] is a groundbreaking algorithm. TD learning is used here for off-policy learning.

$$\delta_{t} = r_{t+1} + \gamma' \max_{a} Q(S_{t+1}, a) - Q(S_{t}, A_{t})$$

where δ_t represents TD-error.

2) Deep Q-network: Deep Q-network (DQN) is a powerful off-policy algorithm which has achieved good results in many fields since 2015 [16]. It uses neural network to approximate the Q-value function instead of tabling.

$$Q(S_t, A_t) \leftarrow Q(S_t, A_t) + \alpha [y_j - Q(S_t, A_t)]$$
$$y_j = r_{t+1} + \gamma' \max_a Q(S_{t+1}, a)$$

3) Double Deep Q-network: Q-learning uses max to select the best action, which causes a Maximization Bias problem. So [17] solved this by designing a Double Q-learning, it only differs in the calculation of the target Q value:

$$y_{j} = R_{j} + \gamma' Q' \left(\phi\left(S'_{j}\right), \arg\max_{a'} Q\left(\phi\left(S'_{j}\right), a, w\right), w' \right)$$

4) Dueling Deep Q-network: Another improvement for DQN is Dueling DQN [18], which decomposes the Q network into two separate control streams, a value function V(s), and a state-based action advantage function A(s, a). These two control flows obtain an estimate value of the Q function through a special aggregating layer.

$$Q(s, a; \theta, \alpha, \beta) = V(s; \theta, \beta) + \left(A(s, a; \theta, \alpha) - \frac{1}{|\mathcal{A}|} \sum_{a'} A(s, a'; \theta, \alpha)\right)$$

| Algorithm 1 γ -Attention-Reward Algorithm for MARL Traffic |
|--|
| Lights Control |
| 1: Initialize E parallel environments with N agents |
| 2: Initialize replay memory D to capacity N_D |
| 3: Initialize raw replay memory D_r to capacity $N_D + n$ |
| 4: Initialize action-value function Q with random weights θ |
| 5: Initialize target action-value function \hat{Q} with weights |
| $	heta^-=	heta$ |
| 6: Initialize attention scores $\alpha_{i,j}$ |
| 7: $T_{update} \leftarrow 0$ |
| 8: for $episode = 1, M$ do |
| 9: Reset environments, and get initial o_i for each agent i |
| 10: for $t = 1, T$ do |
| 11: Select actions $a_i \sim \pi_i(\cdot o_i)$ for each agent <i>i</i> in |
| each environment e |
| 12: Send actions a_i to all parallel environments and |
| get o'_i , r_i for all agents |
| 13: Store (a_i, o_i, r_i, o'_i) in D_r |
| 14: $T_{update} = T_{update} + N$ |
| 15: if $T_{update} \leq \min$ steps per update + n then |
| 16: Replay Buffer Amendment $(D_r, \alpha_{i,j})$ |
| 17: Update Policies: |
| Calculate $a_{1N}^B \sim \pi_i^{\bar{\theta}} \left(o_i^{\prime B} \right), i \in 1N$ |
| Calculate Q_i^{i} (o_{1N}^B, a_{1N}^B) for all <i>i</i> in paral- |
| lel |
| Update policies using $\nabla_{\theta,i} \mathcal{J}(\pi_{\theta})$ and Adam |
| 18: Update target Q parameters: $\hat{\theta} \leftarrow \theta$ |
| 19: Update target attention parameters: $\hat{\alpha} \leftarrow \alpha$ |
| 20: $T_{update} \leftarrow 0$ |
| 20. $T_{update} \leftarrow 0$ 21: end if |
| 22: end for |
| 22: end for |
| |

| Alg | orithm 2 Replay Buffer Amendment |
|-----|---|
| 1: | function ReplayBufferAmendment $(D_r, \alpha_{i,j})$ |
| 2: | for $i = 1, N$ do |
| 3: | $index = len(D_r) - n$ |
| 4: | while $index > ex_index$ do |
| 5: | $(o_i, a_i, r_i, o_i') = D_{r,i}(j)$ |
| 6: | $R_i = \gamma$ -Attention-Reward function $(r_i, \alpha_{i,j})$ |
| 7: | Store (o_i, a_i, R_i, o'_i) in D |
| 8: | j = j - 1 |
| 9: | end while |
| 10: | $ex_index = len(D_r) - n$ |
| 11: | end for |
| 12: | end function |