A More Abstractive Summarization Model

Satyaki Chakraborty (schakra1@cs.cmu.edu) Xinya Li (xinyal@cs.cmu.edu) Sayak Chakraborty (sayak.cs19@gmail.com)

May 2019

1 Introduction

Pointer generator networks [1] is an extremely popular method of text summarization. More recent works in this domain, like [2], [3] still build on top of the baseline pointer generator by augmenting a content selection phase, or by decomposing the decoder into a contextual network and a language model. In our work, we first thoroughly investigate why the pointergenerator network is unable to generate novel words, and then show that adding an Out-ofvocabulary (OOV) penalty, is able to improve the amount of novelty/abstraction significantly. We use normalized n-gram novelty scores from [3] as a metric for determining the level of abstraction. Moreover, we also report rouge scores of our model since most summarization models are evaluated with R-1, R-2, R-L scores.

2 Related Work

Research on text summarization can largely be divided into two approaches by methodology: supervised learning trained with a cross-entropy loss, and RL-based training which directly tries to optimize the ROUGE score.

2.1 Sequence-to-sequence models

One of the pioneering work in the first approach is a seq2seq model [4] based on the original encoder-decoder attention RNN model by [5]. Its encoder is a bidirectional GRU-RNN to form the condensed representation and the the decoder is a unidirectional GRU-RNN which generates the summary. [4] proposes an original way to reduce the dimensionality of the softmax's output by thresholding the size of the vocabulary. [4] also applies a switching pointer-generator network to generate rare or out-of-vocab (OOV) words during test time. [6] proposes a model for extractive summarization that uniquely models extractive summarization as sequence classification and learns to generate extractive summaries even when the ground truths are abstract summaries. The *pointer-generator* model our project is based on by [1] shares the idea of generating OOV words by the network as in [4]. [1] design their network such that they would output hybrid summaries of abstractive and extractive type and in the same time, avoid phrase repetition by incorporating a 'coverage vector' into the attention distribution and defining an auxiliary coverage loss that penalizes phrase repetition.

2.2 RL based methods

The main papers on applying RL methods to text summarization include [7], [8] and [9]. [7] incorporates the standard encoder-decoder neural network with supervised word prediction and reinforcement learning of policy using self-critical gradient. [8] poses an extractive summarization problem as a sentence ranking task and uses Reinforcement Learning for training the network by optimizing the ROUGE metric. [8] used an objective function that combines cross entropy loss with rewards obtained from policy gradient learning to optimize the ROUGE objective. [9] proposes a hybrid summarization task that extracts sentences and rewrite them abstractively while using hybrid network architecture and policy based reinforcement learning.

2.3 Methods to improve abstraction

While most of the models focus on improving the ROUGE score of the generated summaries, [3] is one of the few which attempt to actually focus on improving the level of abstraction. They do so by i) having a separate contextual network (which encodes the current state of the decoder) and a separate language model, and ii) adding a novelty reward optimized through policy gradient to encourage novel word generation. On the contrary, in our approach, we do not use any external optimization to reward novel word generation. Instead, we argue that this is a more fundamental issue and that novelty can be improved without an external reward.

3 Datasets

The most commonly used dataset for text summarization is the CNN / Daily Mail dataset by [10]. We used its processed version by [4] in our project, which also has become popular and was used to train [1]'s original *pointer-generator* network. The original CNN / Daily Mail dataset contains online news articles (781 tokens on average) paired with multi-sentence summaries (3.75 sentences or 56 tokens on average)[11]. The processed version contains 287,226 training pairs, 13,368 validation pairs and 11,490 test pairs[11]. Both the original PG network and our model are evaluated with full-length F1-scores of ROUGE- 1, ROUGE-2, ROUGE-L, and n-gram normalized novelty.

Besides the CNN/DM dataset, we also use the Gigaword dataset([12]) for survey material: it contains multiple summaries for the same source text and thus provides ample examples for our survey on people's preferences over different types, as we discuss below.

4 Survey

The very motivation of our research project is to provide a better abstractive summarization tool. Although a vanilla pointer generator model aims to learn hybrid summaries between the abstractive and extractive type, its summaries still largely cling to the source text and contain relatively few novel words and a low novelty score or "abstractiveness". To demonstrate its importance, we conducted a survey to investigate people's preferences between abstractive and extractive ground-truth summaries from the Document Understanding Conference 2003 and 2004 summarization dataset[13][14]. Each survey taker is presented with 5 pieces source texts and their abstractive and extractive summaries without being told which one is which. They are asked to choose the summary they prefer. A total of 15 takers completed the survey (75 preferences in total). Averaging the preferences over all choices with equal weight, 66.7% are in favor of the abstractive summaries.

5 Approach

In this section, we firstly briefly discuss the details of the original vanilla pointer generator network to understand the fundamentals, and then shift to its limitations with our diagnosis. Finally, we show how to overcome those limitations with an additional loss and results of the modified algorithm.

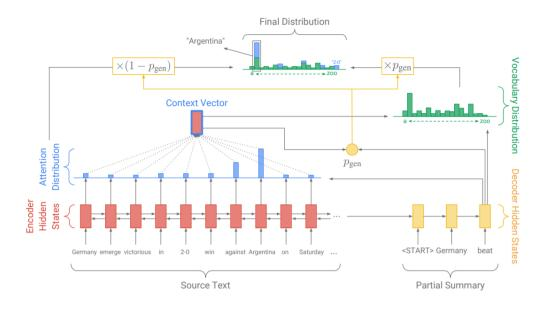


Figure 1: The network architecture of the vanilla pointer-generator

5.1 Vanilla model

Our model is based on the *pointer generator* network. In the model, a single-layer bidirectional LSTM layer encodes the source text and produces a sequence of encoder hidden states h_i . At every time step t, the unidirectional decoder receives h_i and the current decoder state s_t to generate the attention distribution as the probability of distribution over the *source words*, a^t (it makes the generation of OOV words inside source text possible) and a vocabulary distribution tion p_{vocab}

$$e_i^t = v^T tanh(W_h h_i + W_s s_t + b_{attn}) \qquad (1)$$

$$a^t = softmax(e^t) \tag{2}$$

where v, W_h , W_s and b_{attn} are learnable parameters. This attention distribution p_{attn} given by a^t is then subsequently used to generate a context vector h_t^* . The probability distribution over the entire vocabulary, or p_{vocab} is also given as follows.

$$p_{vocab} = softmax(V'(V[s_t, h_t^*] + b) + b)$$
 (3)

, where h_t^* is a context vector defined as:

$$h_t^* = \sum_i a_t^i h_i \tag{4}$$

The final probability distribution of word generation is a weighted combination between the attention distribution and the vocabulary distribution, where the respective "out-of-domain" words have zero values (words not in source text and OOV words, respectively). Such combination weights are learned end-to-end and as generation probability, or p_{gen} ,

$$p_{gen} = \sigma(w_{h^*}^T h_t^* + w_s^T s^t + w_x^T x^t + b_{ptr})$$
 (5)

where vectors $w_{h^*}^T$, w_s , w_x and scalar b_{ptr} are learnable parameters and σ is the sigmoid function.

$$p_{final} = p_{gen} * p_{vocab} + (1 - p_{gen}) * p_{attn} \quad (6)$$

We can easily see from Eq.(5) that p_{gen} naturally acts like a control switch that decide whether the model will generate a new word from the vocabulary distribution or source word distribution. By controlling the generation probability of out-of-source-text words, p_{gen} thus control the amount of abstraction of its summaries.

5.2 Observations

5.2.1 Novelty

We first calculate the unigram and bigram novelties of summaries generated by the vanilla pointer generator and the reference summaries to evaluate their quality. The novelty score is defined by [3] as below:

$$N(x^{gen}, n) = \frac{||ng(x^{gen}, n) - ng(x^{src}, n)||}{||ng(x^{gen}, n)||} \quad (7)$$

where $ng(x^{gen}, n)$ denotes the the function that computes the set of unique n-grams in a document x; x_{gen} denotes the generated summary; x_{src} denotes the source document, and ||s|| the number of words in a piece of text s [3]. A novel word is a word that is not in the given source text. Since abstractive summaries differ by the extractive ones exactly by its use of novel words, a novelty score effectively reflects on how abstractive a summary is compared to the source text. The novelty comparison table is shown below.

Table 1: Novelty Score Comparison between PGand Ground Truth

n-gram	Pointer Generator	Ground Truth
Unigram	0.07	2.23
Bigram	13.5	49.97

As we can see from the table, the vanilla pointer generator network hardly produces any novel words. We next explore why this happens.

5.2.2 p_{gen} distribution

The p_{gen} distribution over 1000 randomly selected generated summaries is shown as follows.

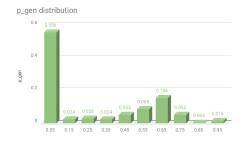


Figure 2: p_{qen} distribution

From figure 2, we observe that for more than 50 % of the time, p_{gen} is less than 0.1, and for less than 0.1 % of the time, it is more than 0.7. This explains why novelty of the vanilla model is so less. Since p_{gen} is extremely low most of the time, the final probability distribution is significantly biased towards the attention distribution and thus the model ends up mostly copying words from the source text and the vocabulary distribution is mostly just ignored. But why does p_{gen} show this trend? To answer that question, we do the following analysis.

5.2.3 p_{vocab} vs p_{attn} of sampled words

We plot the p_{vocab} and the p_{attn} of every word that is sampled from the final distribution in a randomly selected summary. The scatter plot is shown as follows.



Figure 3: p_{vocab} vs p_{attn} of vanilla model. Time increases from left to right

We observe that even when a word exists in vocabulary, the contribution of the vocab distribution is non-significant. p_{vocab} is hardly greater than 0.5 for all the words that have occurrence in the 50,000 word vocabulary. Since $0 \le p_{vocab} \le$ 1, $0 \le p_{attn} \le 1$ and $p_{attn} > p_{vocab}$, from equation 6, a higher value of p_{final} is obtained when p_{gen} is low. This explains the pattern shown in figure 2.

But why does the network have such biases for the attention distribution? We observe that in the initial phase of training, when the network is randomly initialized, both p_{attn} and p_{vocab} are low. As training proceeds, p_{attn} slowly increases, but there is no significant change in p_{vocab} . This could be caused by the fact that p_{attn} is distributed over 400 words (our maximum encoder sequence length), whereas p_{vocab} is distributed over 50,000 words. It might be easier for the network to distribute the probability mass over 400 words compared to 50,000 words, and once the preference for p_{attn} is set, p_{aen} will start to increase to favour p_{attn} over p_{vocab} and thus the vocabulary distribution is always ignored.

5.3 Modification

Our assumption stems from a simple observation: named entities such as foreign people and place names often appear in the source text and are mostly out-of-vocabulary(OOV) words. The main reason why we have a separate copy distribution in the pointer generator network is because we would want to have the option of generating such OOV words in the summary by simply copying them from the source text. But for a non-OOV word, we argue that if we prefer the vocabulary distribution over the attention distribution, we would be able to increase the capability of the network to generate more novel words and thus result in more abstract summaries. This means, in our case, when a target word to be generated is OOV, we want p_{gen} to be low (i.e. favour the attention distribution) and when a target word to be generated is non-OOV, we want p_{gen} to be high. We formulate this constraint as an auxiliary loss which computes the negative log likelihood between $(1 - p_{gen})$ and y_{oov} , where $y_{oov} = 1$, if the target word is OOV and 0 otherwise.

$$L_{OOV} = -y_{oov} log(1 - p_{gen}) - (1 - y_{oov}) log(p_{gen})$$
(8)

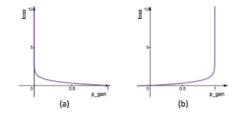


Figure 4: L_{oov} . (a) L_{oov} when target word is out-of-vocabulary, a lower value of p_{gen} is preferred. (b) L_{oov} when target word is not OOV, a higher value of p_{gen} is preferred.

It is to be noted that, even though we have penalized the model to have a preference for vocabulary distribution, for a non-OOV word, whether we should use the vocab distribution or the copy distribution is debatable. In order to prevent the model from solely relying on the vocabulary distribution for non-OOV words, we train the network in three phases, first vanilla pointer generator without coverage loss, second with coverage loss and third with the auxiliary loss in 8. This gives us a reasonable balance between the 2 distributions as is observed in the following figure.

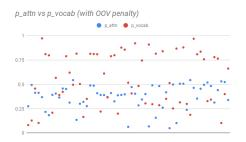


Figure 5: p_{vocab} vs p_{attn} of our model. Time increases from left to right.

Results

Before we jump into our result report, it is necessary to note that there has not yet been a robust metric to evaluate abstractive text summaries. Metrics like ROUGE have serious limitations[11]: i) metrics like ROUGE only assess content selection and do not account for other quality aspects, such as factual accuracy and fluency; ii) these metrics rely mostly on lexical overlap to evaluate content selection, which naturally puts an abstractive summary in *disadvantage*, as what makes abstractive summary different is that it summarizes the source text without perfect lexical overlaps. To address this problem, we choose to use normalized n-gram novelty defined in by Eq.(7)[3].

Having decided on an evaluation metric effective for abstractive summaries, given the low p_{qen} distribution of the original pointergenerator model, we hypothesized that our modified model with penalty would score much higher in novelty by comparison. To assess our hypothesis, we plot the novelty score comparison between the vanilla pointer-generator model, our model and the ground truth in order below. Each single novelty score is calculated by normalizing over 1000 randomly-chosen samples from each source. The plot matches our hypothesis that our summaries show a huge improvement on novelty score over the original model. In both cases of unigram and bigram, our score is more than midway between the original one and the ground truth's, which unsurprisingly scores the highest. Our much higher novelty scores, together with the mixed p_{vocab} and p_{attn} , demonstrate an increase of abstractiveness in our summaries.

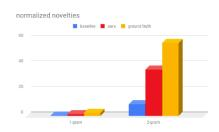


Figure 6: Normalized novelties of baseline vs ours vs ground-truth

We also report our ROUGE scores with the original model's below, as ROUGE score is included by almost all other summarization tools as one of their evaluation metric – albeit it is not ideal for ours.

Table 2: Rouge Score Comparison between PGand Our Modified PG

	Pointer Generator	Our Modified PG
R-1	38.82	35.67
R-2	15.74	12.9
R-l	35.91	33.28

6 Future Directions

Our results of mixed p_{attn} and p_{vocab} demonstrates a definitive improvement of summaries' abstractiveness. It is worth mentioning that there is trade-off between ROUGE score and novelty. As the novelty increases, the ROUGE score should decrease. For this report, due to time and resource constraints, we were unable to measure the correlation between the two, and analyze the number of fine-tuning iterations needed to hit the sweet spot. For better understanding of the trade-off, we plan to plot of the pareto

frontier between n-gram novelty and ROUGE-n for different fine tuning iterations.

References

- A. See, P. J. Liu, and C. D. Manning, "Get to the point: Summarization with pointer-generator networks," arXiv preprint arXiv:1704.04368, 2017.
- [2] S. Gehrmann, Y. Deng, and A. M. Rush, "Bottom-up abstractive summarization," arXiv preprint arXiv:1808.10792, 2018.
- [3] W. Kryściński, R. Paulus, C. Xiong, and R. Socher, "Improving abstraction in text summarization," arXiv preprint arXiv:1808.07913, 2018.
- [4] R. Nallapati, B. Zhou, C. Gulcehre, B. Xiang *et al.*, "Abstractive text summarization using sequence-to-sequence rnns and beyond," *arXiv preprint arXiv:1602.06023*, 2016.
- [5] D. Bahdanau, K. Cho, and Y. Bengio, "Neural machine translation by jointly learning to align and translate," arXiv preprint arXiv:1409.0473, 2014.
- [6] R. Nallapati, F. Zhai, and B. Zhou, "Summarunner: A recurrent neural network based sequence model for extractive summarization of documents," in *Thirty-First* AAAI Conference on Artificial Intelligence, 2017.

- [7] R. Paulus, C. Xiong, and R. Socher, "A deep reinforced model for abstractive summarization," arXiv preprint arXiv:1705.04304, 2017.
- [8] S. Narayan, S. B. Cohen, and M. Lapata, "Ranking sentences for extractive summarization with reinforcement learning," arXiv preprint arXiv:1802.08636, 2018.
- [9] Y.-C. Chen and M. Bansal, "Fast abstractive summarization with reinforceselected sentence rewriting," arXiv preprint arXiv:1805.11080, 2018.
- [10] K. M. Hermann, T. Kocisky, E. Grefenstette, L. Espeholt, W. Kay, M. Suleyman, and P. Blunsom, "Teaching machines to read and comprehend," in *Advances in neural information processing systems*, 2015, pp. 1693–1701.
- [11] "Summarization," http://nlpprogress.com/ english/summarization.html.
- [12] "Annotated english gigaword," https://catalog.ldc.upenn.edu/LDC2012T21.
- [13] "Duc 2003: Documents, tasks, and measures," https://duc.nist.gov/duc2003/ tasks.html.
- [14] "Duc 2004: Documents, tasks, and measures," https://duc.nist.gov/duc2004/ tasks.html.