AMP Chain Graphs: Minimal Separators and Structure Learning Algorithms

Mohammad Ali Javidian Marco Valtorta Pooyan Jamshidi

JAVIDIAN@EMAIL.SC.EDU MGV@CSE.SC.EDU PJAMSHID@CSE.SC.EDU South Caroling Columbia SC

Department of Computer Science & Engineering, University of South Carolina, Columbia, SC, 29201, USA.

Editor: X

Abstract

We address the problem of finding a minimal separator in an Andersson–Madigan–Perlman chain graph (AMP CG), namely, finding a set Z of nodes that separates a given nonadjacent pair of nodes such that no proper subset of Z separates that pair. We analyze several versions of this problem and offer *polynomial time* algorithms for each. These include finding a minimal separator from a restricted set of nodes, finding a minimal separator for two given disjoint sets, and testing whether a given separator is minimal. We provide an extension of the decomposition approach for learning Bayesian networks (BNs) proposed by (Xie et al., 2006) to learn AMP CGs, which include BNs as a special case, under the faithfulness assumption and prove its correctness using the minimal separator results. The advantages of this decomposition approach hold in the more general setting: reduced complexity and increased power of computational independence tests. In addition, we show that the PC-like algorithm is *order-dependent*, in the sense that the output can depend on the order in which the variables are given. We propose two modifications of the PC-like algorithm that remove part or all of this order-dependence. Simulations under a variety of settings demonstrate the competitive performance of our decomposition-based method, called LCD-AMP, in comparison with the (modified version of) PC-like algorithm. In fact, the decomposition-based algorithm usually outperforms the PC-like algorithm. We empirically show that the results of both algorithms are more accurate and stable when the sample size is reasonably large and the underlying graph is sparse.

Keywords: AMP chain graph, conditional independence, decomposition, separator, junction tree, augmented graph, triangulation, graphical model, Markov equivalent, structural learning.

1. Introduction

Probabilistic graphical models (PGMs), and their use for reasoning intelligently under uncertainty, emerged in the 1980s within the statistical and artificial intelligence reasoning communities. Probabilistic graphical models are now widely accepted as a powerful and mature tools for reasoning under uncertainty. Unlike some of the ad hoc approaches taken in early experts systems, PGMs are based on the strong mathematical foundations of graph and probability theory. In fact, any PGM consists of two main components: (1) a graph that defines the structure of the model; and (2) a joint distribution over random variables of the model. The main advantages of using PGMs compared to other models are that

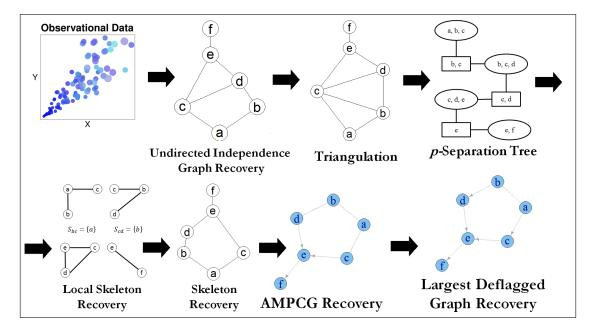


Figure 1: The procedure for learning the structure of the largest deflagged AMP CG from a faithful distribution.

the representation is intuitive, inference can often be done efficiently and practical learning algorithms exist ¹ This led PGMs to become arguably the most important architecture for reasoning with uncertainty in artificial intelligence (Koller and Friedman, 2009; Neapolitan and Jiang, 2018). There are many efficient algorithms for both inference and learning available in open-source (Højsgaard et al., 2012; Nagarajan et al., 2013; Scutari and Denis, 2015) and commercial software (Hugin, Netica, GeNIe, and BayesiaLab). Moreover, their power and efficacy has been proven through their successful application to an enormous range of real-world problem domains. They can be used for a wide range of reasoning tasks including prediction, monitoring, diagnosis, risk assessment and decision making (Spirtes et al., 2000; Xiang, 2002; Jensen and Nielsen, 2007; Fenton and Neil, 2018).

One of the most basic subclasses of PGMs is Markov networks. The graphical framework of Markov networks are undirected graphs (UGs), in which each undirected edge represents a symmetric relation i.e., direct correlation between the two variables it connects, while no edge means that the variables are not directly correlated. The best known and most widely used PGM class, however, is Bayesian networks. The graphical structures of Bayesian networks are directed acyclic graphs (DAGs). In a DAG the directed edges can often be seen as representing cause and effect (asymmetric) relationships e.g., see (Motzek and Möller, 2017).

Chain graphs (CGs) were introduced as a unification of directed and undirected graphs to model systems containing both symmetric and asymmetric relations. In fact, a chain graph is a type of mixed graph, admitting both directed and undirected edges, which contain no

^{1.} These algorithms are fast enough in practice, even though learning, inference, and other reasoning tasks are NP-complete or worse in the worst case, because they exploit sparsity and other features prevalent in application domains (Cooper, 1990; Koller and Friedman, 2009).

partially directed cycles. So, CGs may contain two types of edges, the directed type that corresponds to the causal relationship in DAGs and a second type of edge representing a symmetric relationship (Sonntag, 2016). In particular, X_1 is a direct cause of X_2 only if $X_1 \to X_2$ (i.e., X_1 is a parent of X_2), and X_1 is a (possibly indirect) cause of X_2 only if there is a directed path from X_1 to X_2 (i.e., X_1 is an ancestor of X_2). So, while the interpretation of the directed edge in a CG is quite clear, the second type of edge can represent different types of relations and, depending on how we interpret it in the graph, we say that we have different CG interpretations with different separation criteria, i.e. different ways of reading conditional independences from the graph, and different intuitive meaning behind their edges. The three following interpretations are the best known in the literature. The first interpretation (LWF) was introduced by Lauritzen, Wermuth and Frydenberg (Lauritzen and Wermuth, 1989; Frydenberg, 1990) to combine DAGs and undirected graphs (UGs). The second interpretation (AMP), was introduced by Andersson, Madigan and Perlman, and also combines DAGs and UGs but with a Markov equivalence criterion that more closely resembles the one of DAGs (Andersson et al., 1996). The third interpretation, the multivariate regression interpretation (MVR), was introduced by Cox and Wermuth (Cox and Wermuth, 1993, 1996) to combine DAGs and bidirected (covariance) graphs.

This paper deals with chain graphs under the alternative Andersson-Madigan-Perlman (AMP) interpretation (Andersson et al., 1996, 2001). AMP CGs are useful when we have a set of variables for which the internal relations has no causal ordering, so the relations should be modelled as a Markov network, but also a second set of variables which can be seen as causes for some of these variables in the first set. The internal structure of the first set of variables can then be modelled as a Markov network, creating a chain component in an AMP CG, and the causes as parents of some of the variables in the chain component. Note that for AMP CGs the parents only affect the direct children in the chain component, not all the nodes in the chain component as in the case of LWF CGs. An example in medicine (Sonntag and Peña, 2015) when such a model might be appropriate is when we are modelling pain levels on different areas on the body of a patient. The pain levels can then be seen as correlated "geographically" over the body, and hence be modelled as a Markov network. Certain other factors do, however, exist that alters the pain levels locally at some of these areas, such as the type of body part the area is located on or if local anaesthetic has been administered in that area and so on. These outside factors can then be modelled as parents affecting the pain levels locally. AMP chain graphs widely studied in in different areas from applications in biology (Sonntag and Peña, 2015), to more advanced theoretical investigations (Richardson, 1998; Levitz et al., 2001; Roverato, 2005; Roverato and Rocca, 2006; Drton, 2009; Studený et al., 2009; Peña, 2014b, 2015; Sonntag and Peña. 2015; Peña, 2016; Peña and Gómez-Olmedo, 2016; Peña, 2018a,b).

Minimality is a desirable property to ensure efficiency and usability e.g., see (Peña, 2011). Finding minimal separators is useful for learning and inference tasks (Acid and de Campos, 1996; Javidian and Valtorta, 2019). Of course, finding these sets will take some effort, but the additional effort will be compensated by decreased computing time when using the corresponding independencies in learning and inference. Moreover, it will also increase the reliability of the results, because fewer data are needed to reliably compute a conditional dependence measure of lower order. For example, Acid and de Campos (Acid and de Campos, 2001) proposed a hybrid algorithm for learning Bayesian networks from

data that uses minimal d-separators. They showed that the use of minimal d-separating sets is clearly useful, not only with respect to the quality of the learned network but also in terms of time complexity of the proposed algorithm. In this paper, we address the problem of finding minimal separators in AMP chain graphs and their applications in learning the structure of AMP CGs from data.

One important aspect of PGMs is the possibility of learning the structure of models directly from sampled data. Two *constraint-based* learning algorithms, that use a statistical analysis to test the presence of a conditional independency, exist for learning AMP CGs: (1) the PC-like algorithm (Peña, 2012; Peña and Gómez-Olmedo, 2016), and (2) the answer set programming (ASP) algorithm (Peña, 2016). In this paper, we show that the PC-like algorithm is order-dependent, in the sense that the output can depend on the order in which the variables are given. We propose two modifications of the PC-like algorithm that remove part or all of this order-dependence.

Recently, Javidian and Valtorta (Javidian and Valtorta, 2019) have developed an algorithm for learning MVR chain graphs that uses a decomposition-based approach. An observation similar to Theorem 9 (Javidian and Valtorta, 2018b, Theorem 3) has been used to design the main algorithm in (Javidian and Valtorta, 2019, Algorithm 2). This algorithm not only reduces complexity and increases the power of computational independence tests but also achieves a better quality with respect to the learned structure. Similarly, we use some of our findings regarding minimal separators in AMP CGs to design an efficient algorithm for learning AMP chain graphs. The results of the experiments show that our decomposition-based algorithm, called AMP-LCD, consistently outperforms (stable) PClike algorithm. Our proposed algorithms i.e., the stable PC-like and LCD-AMP are able to exploit the parallel computations for scaling up the task of learning AMP chain graphs. This will enable AMP chain graph discovery on large datasets. In fact, lower complexity, higher power of computational independence test, better learned structure quality, along with the ability of exploiting parallel computing make our proposed algorithms in this paper more desirable and suitable for big data analysis when AMP chain graphs are being used. Code for reproducing our results is available at https://github.com/majavid/AMPCGs2019.

Our main contributions are the following:

- 1. We propose polynomial time algorithms to solve the problem of finding minimal separating sets in AMP chain graphs (section 3).
- 2. We show that the original PC-like algorithm (Peña, 2012) is *order-dependent*, in the sense that the output can depend on the order in which the variables are given. Then, we propose modifications of the PC-like algorithm for learning the structure of AMP chain graphs under the faithfulness assumption that remove part or all of the order-dependence (section 4).
- 3. We present a computationally feasible algorithm for learning the structure of AMP chain graphs via decomposition, called LCD-AMP, that reduces complexity and increase the power of computational independence tests (section 5).
- 4. We compare the performance of our algorithms with that of the PC-like algorithm proposed by (Peña, 2012), in the Gaussian and discrete cases. We show that our

decomposition-based algorithm outperforms the (stable) PC-like algorithm (section 7).

5. We release supplementary material including data and an R package that implements the proposed algorithms.

2. Basic Definitions and Concepts

In this paper, we consider graphs containing both directed (\rightarrow) and undirected (-) edges and largely use the terminology of (Andersson et al., 2001), where the reader can also find further details. Below we briefly list some of the central concepts used in this paper.

If $A \subseteq V$ is a subset of the vertex set in a graph G = (V, E), the *induced subgraph* $G_A = (A, E_A)$ is a graph in which the edge set $E_A = E \cap (A \times A)$ is obtained from G by keeping edges with both endpoints in A.

If there is an arrow from a pointing towards b, a is said to be a parent of b. The set of parents of b is denoted as pa(b). If there is an undirected edge between a and b, a and b are said to be *adjacent* or *neighbors*. The set of neighbors of a vertex a is denoted as ne(a). The expressions pa(A) and ne(A) denote the collection of parents and neighbors of vertices in A that are not themselves elements of A. The *boundary* bd(A) of a subset A of vertices is the set of vertices in $V \setminus A$ that are parents or neighbors to vertices in A. The *closure* of A is $cl(A) = bd(A) \cup A$.

A path of length n from a to b is a sequence $a = a_0, \ldots, a_n = b$ of distinct vertices such that $(a_i, a_{i+1}) \in E$, for all $i = 1, \ldots, n$. A chain of length n from a to b is a sequence $a = a_0, \ldots, a_n = b$ of distinct vertices such that $(a_i, a_{i+1}) \in E$, or $(a_{i+1}, a_i) \in E$, or $\{a_i, a_{i+1}\} \in E$, for all $i = 1, \ldots, n$. A vertex α is said to be an ancestor of a vertex β if there is a directed path $\alpha \to \cdots \to \beta$ from α to β . We define the smallest ancestral set containing A as $An(A) := an(A) \cup A$. A vertex α is said to be anterior to a vertex β if there is a chain μ from α to β on which every edge is either of the form $\gamma - \delta$, or $\gamma \to \delta$ with δ between γ and β , or $\alpha = \beta$; that is, there are no edges $\gamma \leftarrow \delta$ pointing toward α . We apply this definition to sets: $ant(X) = \{\alpha | \alpha \text{ is an anterior of } \beta \text{ for some } \beta \in X\}$.

A partially directed cycle (or semi-directed cycle) in a graph G is a sequence of n distinct vertices $v_1, v_2, \ldots, v_n (n \ge 3)$, and $v_{n+1} \equiv v_1$, such that

- (a) for all $i(1 \le i \le n)$ either $v_i v_{i+1}$ or $v_i \to v_{i+1}$, and
- (b) there exists a $j(1 \le j \le n)$ such that $v_j \to v_{j+1}$.

An AMP chain graph is a graph in which there are no partially directed cycles. The chain components \mathcal{T} of a chain graph are the connected components of the undirected graph obtained by removing all directed edges from the chain graph. We define the smallest coherent set containing A as $Co(A) := \bigcup_{\tau} \{\tau \in \mathcal{T} | \tau \cap A \neq \emptyset\}$. Let \overline{G} be obtained by deleting all directed edges of G; for $A \subseteq V$ the extended subgraph G[A] is defined by $G[A] := G_{An(A)} \cup \overline{G}_{Co(An(A))}$.

A triple of vertices $\{X, Y, Z\}$ is said to form a *flag* in CG if the induced subgraph $CG_{X\cup Y\cup Z}$ is $X \to Y - Z$ or $X - Y \leftarrow Z$. A triple of vertices $\{X, Y, Z\}$ is said to form a *triplex* in CG if the induced subgraph $CG_{X\cup Y\cup Z}$ is either $X \to Y - Z$, $X \to Y \leftarrow Z$, or $X - Y \leftarrow Z$. A triplex is *augmented* by adding the X - Z edge. A set of four vertices $\{X, A, B, Y\}$ is said to form a *bi-flag* if the edges $X \to A, Y \to B$, and A - B are present in

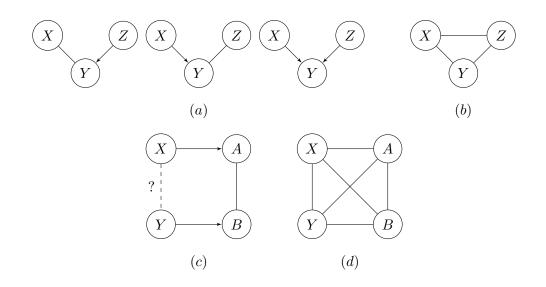


Figure 2: (a) Triplexes and (b) the corresponding augmented triplex, (c) the four configurations that define the bi-flag; (d) the corresponding augmented bi-flag. The "?" indicates that either $X - Y \in G$, $X \to Y \in G$, $Y \to X \in G$, or X and Y are not adjacent in G.

the induced subgraph over $\{X, A, B, Y\}$. A bi-flag is augmented by adding the edge X - Y. A minimal complex (or simply a complex) in a chain graph is an induced subgraph of the form $a \to v_1 - \cdots - v_r \leftarrow b$. The augmented CG G^a is the undirected graph formed by augmenting all triplexes and bi-flags in CG and replacing all directed edges with undirected edges (see Fig. 2). The skeleton (underlying graph) of a CG G is obtained from G by changing all directed edges of G into undirected edges. Vertex Y is an unshielded collider (or V-structure) in a DAG G if G contains the induced subsgraph $U \to Y \leftarrow V$.

Definition 1 (Global Markov property for AMP chain graphs) For any triple (A, B, S) of disjoint subsets of V such that S separates A from B in $(G[A \cup B \cup S])^a$, in the augmented graph of the extended subgraph of $A \cup B \cup S$, we have $A \perp B \mid S$ (or $\langle A, B \mid S \rangle$) i.e., A is independent of B given S.

An equivalent pathwise separation criterion that identifies all valid conditional independencies under the AMP Markov property was introduced in (Levitz et al., 2001):

Definition 2 (The pathwise *p*-separation criterion for AMP chain graphs) A node B in a chain ρ in an AMP CG G is called a triplex node in ρ if $A \to B \leftarrow C, A \to B - C$, or $A - B \leftarrow C$ is a subchain of ρ . Moreover, ρ is said to be Z-open with $Z \subseteq V$ when

- every triplex node in ρ is in An(Z), and
- every non-triplex node B in ρ is outside Z, unless A B C is a subchain of ρ and $pa_G(B) \setminus Z \neq \emptyset$.

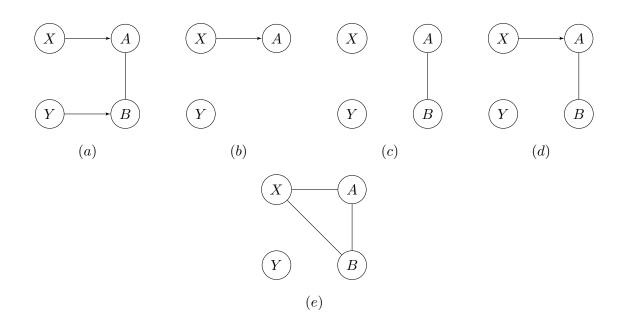


Figure 3: (a) The AMP CG G, (b) $An(X \cup Y \cup A)$, (c) the undirected edges in $Co(An(X \cup Y \cup A))$, (d) $G[X \cup Y \cup A]$, and (e) $(G[X \cup Y \cup A])^a$.

Let $X, Y \neq \emptyset$ and Z (may be empty) denote three disjoint subsets of V. When there is no Z-open chain in an AMP CG G between a node in X and a node in Y, we say that X is separated from Y given Z in G and denote it as $X \perp |Y|Z$.

Theorem 4.1 in (Levitz et al., 2001) establishes the equivalence of the *p*-separation criterion and the augmentation criterion occurring in the AMP global Markov property for CGs.

Example 1 Consider the AMP CG G in Fig. 3(a). The global Markov property of AMP chain graphs implies that $X \perp Y \mid A$ (see Fig. 3). There is no A-open chain in the AMP CG G between X and Y because the only chain between X and Y i.e., $X \rightarrow A - B \leftarrow Y$ is blocked at B (B is a triplex node in the chain and $B \notin An(A)$).

We say that two AMP CGs G and H are *Markov equivalent* or that they are in the same *Markov equivalence class* if they induce the same conditional independence restrictions. Two chain graphs G and H are Markov equivalent if and only if they have the same skeletons and the same triplexes (Andersson et al., 2001). Two LWF chain graphs G and H are Markov equivalent if and only if they have the same skeletons and the same minimal complexes (Frydenberg, 1990). Two DAGs G and H are Markov equivalent if and only if they have the same skeletons and the same unshielded colliders (Pearl, 1988). The condition for AMP Markov equivalence of CGs more closely resembles that for DAG Markov equivalence than does the condition for LWF Markov equivalence of CGs, in the sense that triplexes involve only three vertices, while complexes can involve arbitrarily many vertices.

We say that AMP chain graphs G and H belong to the same strong Markov equivalent class iff G and H are Markov equivalent and contain the same flags. An AMP CG G^* is said to be the AMP essential graph of its Markov equivalence class iff for every directed edge $A \to B$ that exists in G^* there exists no AMP CG H s.t. G^* and H are Markov equivalent and $A \leftarrow B$ is in H. An AMP CG G^* is said to be the largest deflagged graph of its Markov equivalence class iff there exists no other AMP CG H s.t. G^* and H are Markov equivalent and either H contains fewer flags than G^* or G^* and H belong to the same strong Markov equivalence class but H contains more undirected edges. Any largest deflagged graph or AMP essential graph are AMP CGs and both of these have been proven to be unique for the Markov equivalence class they represent (Roverato and Rocca, 2006; Andersson and Perlman, 2006).

Let $\bar{G}_V = (V, \bar{E}_V)$ denote an undirected graph where \bar{E}_V is a set of undirected edges. An undirected edge between two vertices u and v is denoted by (u, v). For a subset A of V, let $\bar{G}_A = (A, \bar{E}_A)$ be the subgraph induced by A and $\bar{E}_A = \{e \in \bar{E}_V | e \in A \times A\} = \bar{E}_V \cap (A \times A)$. An undirected graph is called *complete* if any pair of vertices is connected by an edge. For an undirected graph, we say that vertices u and v are separated by a set of vertices Z if each path between u and v passes through Z. We say that two distinct vertex sets X and Y are separated by Z if and only if Z separates every pair of vertices u and v for any $u \in X$ and $v \in Y$. We say that an undirected graph \bar{G}_V is an *undirected independence graph* (UIG) for CG G if the fact that a set Z separates X and Y in \bar{G}_V implies that Z p-separates Xand Y in G. Note that the augmented graph derived from CG G, $(G)^a$, is an undirected independence graph for G. We say that \bar{G}_V can be decomposed into subgraphs \bar{G}_A and \bar{G}_B if

(1)
$$A \cup B = V$$
, and

(2) $C = A \cap B$ separates $V \setminus A$ and $V \setminus B$ in \overline{G}_V .

The above decomposition does not require that the separator C be complete, which is required for weak decomposition defined in (Lauritzen, 1996). In this paper, we show that a problem of learning the structure of CG can also be decomposed into problems for its decomposed subgraphs even if the separator is not complete.

A triangulated (chordal) graph is an undirected graph in which all cycles of four or more vertices have a chord, which is an edge that is not part of the cycle but connects two vertices of the cycle (see, for example, Figure 4). For an undirected graph \bar{G}_V which is not triangulated, we can add extra ("fill-in") edges to it such that it becomes a triangulated graph, denoted by \bar{G}_V^t .

In this paper, we assume that all independencies of a probability distribution of variables in V can be checked by *p*-separations of G, called the faithfulness assumption (Spirtes et al., 2000). The faithfulness assumption means that all independencies and conditional independencies among variables can be represented by G.

The global skeleton is an undirected graph obtained by dropping direction of CG. A local skeleton for a subset A of variables is an undirected subgraph for A in which the absence of an edge (u, v) implies that there is a subset S of A such that $u \perp v | S$. Now, we introduce the notion of *p*-separation trees, which is used to facilitate the representation of the decomposition. The concept is similar to the junction tree of cliques and the independence

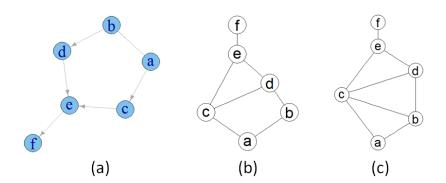


Figure 4: (a) An AMP CG G. (b) The augmented graph G^a , which is also an undirected independence graph. (c) The triangulated graph $(G^a)^t$.

tree introduced for DAGs as d-separation trees in (Xie et al., 2006). Let $C = \{C_1, \ldots, C_H\}$ be a collection of distinct variable sets such that for $h = 1, \ldots, H, C_h \subseteq V$. Let T be a tree where each node corresponds to a distinct variable set in C, to be displayed as an oval (see, for example, Figure 5). An undirected edge $e = (C_i, C_j)$ connecting nodes C_i and C_j in T is labeled with a separator $S = C_i \cap C_j$, which is displayed as a rectangle. Removing an edge e or, equivalently, removing a separator S from T splits T into two subtrees T_1 and T_2 with node sets C_1 and C_2 respectively. We use V_i to denote the union of the vertices contained in the nodes of the subtree T_i for i = 1, 2.

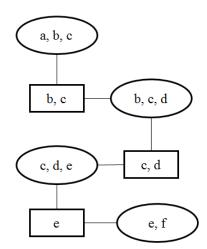


Figure 5: The *p*-separation tree of CG G in Figure 4

Notice that a separator is defined in terms of a tree whose nodes consist of variable sets, while the *p*-separator is defined based on chain graph. In general, these two concepts are not related, though for a *p*-separation tree its separator must be some corresponding *p*-separator in the underlying AMP chain graph. The definition of *p*-separation trees for AMP chain graphs is similar to that of junction trees of cliques, see (Cowell et al., 1999; Lauritzen, 1996). Actually, it is not difficult to see that a junction tree of chain graph *G* is also a *p*-separation tree. However, as in (Ma et al., 2008), we point out two differences here: (a) a p-separation tree is defined with p-separation and it does not require that every node be a clique or that every separator be complete on the augmented graph; (b) junction trees are mostly used in inference engines, while our interest in p-separation trees is mainly derived from their power in facilitating the decomposition of structural learning.

Given an undirected graph G = (V, E), a subset $S \subseteq V$ that does not contain a or b is said to be an (a, b)-separator if all paths from a to b intersect S. A set S of nodes that separates a given pair of nodes such that no proper subset of S separates that pair is called a minimal separator. Note that removing an (a, b)-separator disconnects a graph into two connected components, one containing a, and another containing b. Conversely, if a set S disconnects a graph into a connected component including a and another connected component including b, then S is an (a, b)-separator. Two disjoint vertex subsets A and B of V are adjacent if there is at least one pair of adjacent vertices $u \in A$ and $v \in B$. Let A and B be two disjoint non-adjacent subsets of V. Similarly, we define an (A, B)-separator to be any subset of $V \setminus (A \cup B)$ whose removal separates A and B in distinct connected components. A minimal (A, B)-separator does not contain any other (A, B)-separator.

3. Finding Minimal Separators in AMP CGs

In this section we propose and solve an optimization problem related to the separation in AMP chain graphs. The basic problem may be formulated as follows: given a pair of non-adjacent nodes, x and y, in an AMP chain graph, G, find a minimal set of nodes that separates x and y. We analyze several versions of this problem and offer polynomial time algorithms for each. Apart from the possible theoretical interest that these problems may have (Tian et al., 1998; Acid and de Campos, 1996), generally, the solution to the basic problem (Problem 2) represents the minimum information i.e., minimal set of variables, whose values we have to know in order to break the mutual influence between two sets of variables, either in the absence of any other information (Problem 5, 6), or in the presence of some previous knowledge (Problem 1, 3, 4). These include the following problems:

Problem 1 (test for minimal separation) Given two non-adjacent nodes X and Y in an AMP chain graph G and a set Z that separates X from Y, test if Z is minimal i.e., no proper subset of Z separates X from Y.

Problem 2 (minimal separation) Given two non-adjacent nodes X and Y in an AMP chain graph G, find a minimal separating set between X and Y, namely, find a set Z such that Z, and no proper subset of Z, separates X from Y.

Problem 3 (restricted separation) Given two non-adjacent nodes X and Y in an AMP chain graph G and a set S of nodes not containing X and Y, find a subset Z of S that separates X from Y.

Problem 4 (restricted minimal separation) Given two non-adjacent nodes X and Y in an AMP chain graph G and a set S of nodes not containing X and Y, find a subset Z of S which is minimal and separates X from Y.

Problem 5 (minimal separation of two disjoint non-adjacent sets) Given two disjoint nonadjacent sets X and Y in an AMP chain graph G, find a minimal separating set between X and Y, namely, find a set Z such that Z, and no proper subset of Z, separates X from Y.

Problem 6 (enumeration of all minimal separators) Given two non-adjacent nodes (or disjoint subsets) X and Y in an AMP chain graph G, enumerate all minimal separating sets between X and Y.

We prove that it is possible to transform our problem into a separation problem, where the undirected graph in which we have to look for the minimal set separating X from Ydepends only on X and Y. For each above mentioned problem, we propose and analyze an algorithm that, taking into account the previous results, solves it.

3.1 Main Theorem

In this subsection we prove that it is possible to transform our problem into a separation problem, where the undirected graph in which we have to look for the minimal set separating X from Y depends only on X and Y. Later, in the next subsections, we will apply this result to developing an efficient algorithm that solves our problems.

The next proposition shows that if we want to test a separation relationship between two disjoint sets of nodes X and Y in an AMP chain graph, where the separating set is included in the anterior set of $X \cup Y$, then we can test this relationship in a smaller AMP chain graph, whose set of nodes is formed only by the anteriors of X and Y.

Proposition 3 Given an AMP chain graph G = (V, E). Consider that X, Y, and Z are three disjoint subsets of $V, Z \subseteq ant(X \cup Y)$, and $H = G_{ant(X \cup Y)}$ is the subgraph of G induced by $ant(X \cup Y)$. Then $\langle X, Y | Z \rangle_G \Leftrightarrow \langle X, Y | Z \rangle_H$.

Proof (\Rightarrow) The necessary condition is obvious, because a separator in a graph is also a separator in all of its subgraphs.

 (\Leftarrow) Since $bd(ant(X \cup Y)) = \emptyset$, so $Co(An(ant(X \cup Y))) = ant(X \cup Y)$. Let $\langle X, Y | Z \rangle_H$ and $Z \subseteq ant(X \cup Y)$, then $Co(An(X \cup Y \cup Z)) \subseteq ant(X \cup Y)$. Consider that $\langle X, Y | Z \rangle_G$. This means that X is not separated from Y given Z in $(G[X \cup Y \cup Z])^a$, which is a subgraph of $(G[ant(X \cup Y)])^a$. In other words, there is a chain C between X and Y in $H^a = (G[ant(X \cup Y)])^a = (G_{ant(X \cup Y)})^a$ that bypasses Z. Once again using $Z \subseteq ant(X \cup Y)$, we obtain that X and Y are not separated by Z in H, in contradiction to the assumption $\langle X, Y | Z \rangle_H$. Therefore, it has to be $\langle X, Y | Z \rangle_G$.

The following proposition establishes the basic result necessary to solve our optimization problems.

Proposition 4 Given an AMP chain graph G = (V, E). Consider that X, Y, and Z are three disjoint subsets of V such that $\langle X, Y | Z \rangle$ and $\langle X, Y | Z' \rangle, \forall Z' \subsetneq Z$. Then $Z \subseteq ant(X \cup Y)$.

Proof Suppose that $Z \not\subseteq ant(X \cup Y)$. Define $Z' = Z \cap ant(X \cup Y)$. Then, by assumption we have $\langle X, Y \not| Z' \rangle$. Since $Z' \subseteq ant(X \cup Y)$, it is obvious that $Co(An(X \cup Y \cup Z')) \subseteq ant(X \cup Y)$.

So, X and Y are not separated by Z' in $(G[X \cup Y \cup Z'])^a$, hence there is a chain C between X and Y in $(G[X \cup Y \cup Z'])^a$ that bypasses Z' i.e., the chain C is formed from nodes in $ant(X \cup Y)$ that are outside of Z. Since $Co(An(X \cup Y \cup Z')) \subseteq ant(X \cup Y)$, then $(G[X \cup Y \cup Z'])^a$ is a subgraph of $(G[ant(X \cup Y)])^a$. Then, the previously found chain C is also a chain in $(G[ant(X \cup Y)])^a$ that bypasses Z, which means that X and Y are not separated by Z in $(G[ant(X \cup Y)])^a = (G_{ant(X \cup Y)})^a$. So, X and Y are not p-separated by Z in $G_{ant(X \cup Y)}$. This implies that X and Y are not p-separated by Z in G, in contradiction to the assumption $\langle X, Y | Z \rangle$. Therefore, it has to be $Z \subseteq ant(X \cup Y)$.

The next proposition shows that, by combining the results in propositions 3 and 4, we can reduce our problems to a simpler one, which involves a smaller graph.

Proposition 5 Let G = (V, E) be an AMP chain graph, and $X, Y \subseteq V$ are two disjoint subsets. Then the problem of finding a minimal separating set for X and Y in G is equivalent to the problem of finding a minimal separating set for X and Y in the induced subgraph $G_{ant(X \cup Y)}$.

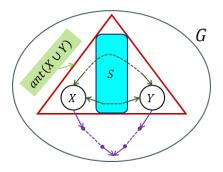
Proof The proof is very similar to the proof of Proposition 3 in (Acid and de Campos, 1996; Javidian and Valtorta, 2018b) and Proposition 9 in (Javidian and Valtorta, 2018a). Let $H = G_{ant(X \cup Y)}$, and let us to define sets $S_G = \{Z \subseteq V | \langle X, Y | Z \rangle_G\}$ and $S_H = \{Z \subseteq ant(X \cup Y) | \langle X, Y | Z \rangle_H\}$. Then we have to prove that $\min_{Z \in S_G} |Z| = \min_{Z \in S_H} |Z|$, and therefore, by proposition 4, the sets of minimal separators are the same. From proposition 3, we deduce that $S_H \subseteq S_G$, and therefore $\min_{Z \in S_H} |Z| \ge \min_{Z \in S_G} |Z|$.

(⇒) Let $T = \min(Z \in S_G)$. Then $\forall T' \subsetneq T$ we have $T' \notin S_G$, and from proposition 4 we obtain $T \subseteq ant(X \cup Y)$, and now using proposition 3 we get $T \in S_H$. So, we have $|T| = \min_{Z \in S_H} |Z| \ge \min_{Z \in S_G} |Z| = |T|$, hence $|T| = \min_{Z \in S_H} |Z|$.

(⇐) Let $T = \min(Z \in S_H)$. If, $|T| = \min_{Z \in S_H} |Z| > \min_{Z \in S_G} |Z| = |Z_0|$, we have $\forall Z' \subsetneq Z_0, Z' \notin S_G$, and therefore, once again using proposition 4 and 3, we get $Z_0 \in S_H$, so that $|Z_0| \ge \min_{Z \in S_H} |Z| = |T|$, which is a contradiction. Thus, $|T| = \min_{Z \in S_G} |Z|$.

Theorem 6 The problem of finding a minimal separating set for X and Y in an AMP chain graph G is equivalent to the problem of finding a minimal separating set for X and Y in the undirected graph $(G_{ant(X\cup Y)})^a$.

Proof The proof is very similar to the proof of Theorem 1 in (Acid and de Campos, 1996; Javidian and Valtorta, 2018b) and Theorem 10 in (Javidian and Valtorta, 2018a). Using the same notation from proposition 5, let H^a be the augmented graph of $H = G_{ant(X \cup Y)}$, and $S^a_H = \{Z \subseteq ant(X \cup Y) | \langle X, Y | Z \rangle_{H^a}\}$. Let Z be any subset of $ant(X \cup Y)$. Then taking into account the characteristics of anterior sets, it is clear that $H_{ant(X \cup Y \cup Z)} = H$. Then, we have $Z \in S_H \Leftrightarrow \langle X, Y | Z \rangle_H \Leftrightarrow \langle X, Y | Z \rangle_{(H_{ant(X \cup Y \cup Z)})^a} \Leftrightarrow \langle X, Y | Z \rangle_{H^a} \Leftrightarrow Z \in S^a_H$. Hence, $S_H = S^a_H$. Now, using proposition 5, we obtain $|T| = \min_{Z \in S_G} |Z| \Leftrightarrow |T| = \min_{Z \in S^a_H} |Z|$.



3.2 Algorithms for Finding Minimal Separators

In undirected graphs we have efficient methods of testing whether a separation set is minimal, which are based on the following criterion.

Theorem 7 Given two nodes X and Y in an undirected graph, a separating set Z between X and Y is minimal if and only if for each node u in Z, there is a path from X to Y which passes through u and does not pass through any other nodes in Z.

Proof See the proof of Theorem 5 in (Tian et al., 1998).

This theorem leads to Algorithm 1 for Problem 1. The idea is that if Z is minimal then all nodes in Z can be reached using Breadth First Search (BFS) that starts from both Xand Y without passing through any other nodes in Z.

Analysis of Algorithm 1 (Tian et al., 1998): Let $H = G_{ant(X \cup Y)}$ and $|E_H^a|$ stands for the number of edges in $H^a = (G_{ant(X \cup Y)})^a$. Step 4-5 each requires $O(|E_H^a|)$ time. Thus, the complexity of Algorithm 1 is $O(|E_H^a|)$.

Remark 8 Characteristic operation and size measure. The size measure used for graph algorithms in this paper is the sum of the number of vertices and the number of edges in a chain graph (for simplicity, in connected graphs, just the number of edges). This measure, which is used in algorithms textbooks (e.g., (Cormen et al., 2009)), is appropriate here, because the chain graph is given explicitly as an input. In contrast, in heuristic search, it is usually assumed that a graph is constructed as it is searched, and the size measure that we chose would be inappropriate (Edelkamp and Schroedl, 2011; Pearl, 1984).

A variant of Algorithm 1 solves Problem 2.

Analysis of Algorithm 2: Each one of steps 2-5 each requires $O(|E_H^a|)$ time. Thus, the overall complexity of Algorithm 2 is $O(|E_H^a|)$.

Theorem 9 Given two nodes X and Y in an AMP chain graph G and a set S of nodes not containing X and Y, there exists some subset of S which separates X and Y if and only if the set $S' = S \cap ant(X \cup Y)$ separates X and Y.

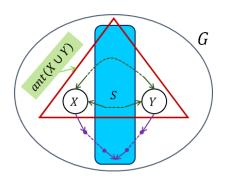
Algorithm	1 : Test for minimal separation (Problem 1)
Input: A s	et Z that separates two non-adjacent nodes X, Y in the AMP chain
gra	ph G .
-	Z is minimal then the algorithm returns TRUE otherwise, returns
	ALSE.
	ns a node that is not in $ant(X \cup Y)$ then
1	FALSE;
3 else	
	ct $G_{ant(X\cup Y)}$;
5 Constru	$\operatorname{ct} (G_{ant(X \cup Y)})^a;$
6 Starting	from X , run BFS. Whenever a node in Z is met, mark it if it is not
already	marked, and do not continue along that path. When BFS stops;
7 if not a	ll nodes in Z are marked then
8 retu	$\mathbf{rn} \ FALSE;$
9 else	
	ove all markings. Starting from Y , run BFS. Whenever a node in Z is
	t, mark it if it is not already marked, and do not continue along that
-	h. When BFS stops;
	pt all nodes in Z are marked then
12 r	eturn FALSE;
13 else	
14 r	eturn $TRUE;$
15 end	
16 end	
17 end	

Proof (\Rightarrow) Proof by contradiction. Let $S' = S \cap ant(X \cup Y)$ and $\langle X, Y \not| S' \rangle$. Since $S' \subseteq ant(X \cup Y)$, it is obvious that $ant(X \cup Y \cup S') = ant(X \cup Y)$. So, X and Y are not separated by S' in $(G_{ant(X \cup Y)})^a$, hence there is a chain C between X and Y in $(G_{ant(X \cup Y)})^a$ that bypasses S' i.e., the chain C is formed from nodes in $ant(X \cup Y)$ that are outside of S. Since $ant(X \cup Y) \subseteq ant(X \cup Y \cup S'')$, $\forall S'' \subseteq S$, then $(G_{ant(X \cup Y)})^a$ is a subgraph of $(G_{ant(X \cup Y \cup S)})^a$. Then, the previously found chain C is also a chain in $(G_{ant(X \cup Y \cup S'')})^a$ that bypasses S'', which means that X and Y are not separated by any $S'' \subseteq S$ in $(G_{ant(X \cup Y \cup S'')})^a$, which is a contradiction.

 (\Leftarrow) It is obvious.

Algorithm 2: Minimal separation (Problem 2)
Input: Two non-adjacent nodes X, Y in the AMP chain graph G .
Output: Set Z, that is a minimal separator for X, Y .
1 Construct $G_{ant(X\cup Y)}$;
2 Construct $(G_{ant(X\cup Y)})^a$;
3 Set Z' to be $ne(X)$ (or $ne(Y)$) in $(G_{ant(X\cup Y)})^a$;
/* Z^\prime is a separator because, according to the local Markov property of
an undirected graph, a vertex is conditionally independent of all
other vertices in the graph, given its neighbors (Lauritzen, 1996).
*/
4 Starting from X, run BFS. Whenever a node in Z' is met, mark it if it is not already

- 4 Starting from X, run BFS. Whenever a node in Z' is met, mark it if it is not already marked, and do not continue along that path. When BFS stops, let Z'' be the set of nodes which are marked. Remove all markings;
- 5 Starting from Y, run BFS. Whenever a node in Z'' is met, mark it if it is not already marked, and do not continue along that path. When BFS stops, let Z be the set of nodes which are marked;
- 6 return Z;



Therefore, Problem 3 is solved by testing if $S' = S \cap ant(X \cup Y)$ separates X and Y. Analysis of Algorithm 3: This requires $O(|E_H^a|)$ time.

According to Theorem 9, Problem 4 is solved using Algorithm 3 and then, if False not returned, Algorithm 2 with $Z' = S \cap ant(X \cup Y)$. The time complexity of this algorithm is also $O(|E_H^a|)$.

In order to solve Problem 5, i.e., to find the minimal set separating two disjoint nonadjacent subsets of nodes X and Y (instead of two single nodes) in an AMP chain graph G, first we build the undirected graph $(G_{ant(X\cup Y)})^a$. Next, starting out from this graph, we construct a new undirected graph $Aug(G : \alpha_X, \alpha_Y)$ by adding two artificial (dummy) nodes α_X, α_Y , and connect them to those nodes that are adjacent to some node in X and Y, respectively. So, the separation of X and Y in $(G_{ant(X\cup Y)})^a$ is equivalent to the separation of α_X and α_Y in $Aug(G : \alpha_X, \alpha_Y)$. Moreover, the minimal separating set for α_X and α_Y in $Aug(G : \alpha_X, \alpha_Y)$ cannot contain nodes from $(X \cup Y)$. Therefore, in order to find the

Algorithm 3: Restricted	separation ((Problem 3))
-------------------------	--------------	-------------	---

Input: A set S of nodes not containing X and Y in the AMP chain graph G .
Output: If there is a subset of S that separates X from Y then the algorithm
returns $Z \subseteq S$ that separates X from Y otherwise, returns FALSE.
1 Construct $G_{ant(X\cup Y)}$;
2 Construct $(G_{ant(X\cup Y)})^a$;
3 Set $S' = S \cap ant(X \cup Y);$
4 Remove S' from $(G_{ant(X\cup Y)})^a$;
5 Starting from X , run BFS;
6 if Y is met then
7 return FALSE
8 else
9 return $Z = S'$
10 end

minimal separating set for X and Y in G, it is suffice to find the minimal separating set for α_X and α_Y in $Aug(G : \alpha_X, \alpha_Y)$. So, we have reduced this problem to one of separation for single nodes, which can be solved using Algorithm 2.

Shen and Liang in (Shen and Liang, 1997) presents an efficient algorithm for enumerating all minimal (X, Y)-separators, separating given non-adjacent vertices X and Y in an undirected connected simple graph G = (V, E). This algorithm requires $O(n^3 R_{XY})$ time, where |V| = n and R_{XY} is the number of minimal (X, Y)-separators. The algorithm can be generalized for enumerating all minimal (X, Y)-separators that separate non-adjacent vertex sets $X, Y \subseteq V$, and it requires $O(n^2(n - n_X - n_Y)R_{XY})$ time. In this case, $|X| = n_X$, $|Y| = n_Y$, and R_{XY} is the number of all minimal (X, Y)-separators. According to Theorem 6, using this algorithm for $(G_{ant(X \cup Y)})^a$ solves Problem 6.

Remark 10 Since DAGs (directed acyclic graphs) are subclass of AMP chain graphs, one can use the same technique to enumerate all minimal separators in DAGs.

4. PC-like Algorithm

In this section, we explain the original PC-like algorithm proposed in (Peña, 2012) briefly, and we show that this version of the PC-like algorithm is order-dependent, in the sense that the output can depend on the order in which the variables are given. We propose a modification of the PC-like algorithm that removes (part or) all of this order-dependence.

4.1 Order-Dependent PC-like Algorithm

The PC-like algorithm for learning AMP CGs under the faithfulness assumption proposed in (Peña, 2012) is formally described in Algorithm 4.

In applications, we do not have perfect conditional independence information. Instead, we assume that we have an i.i.d. sample of size n of $V = (X_1, \ldots, X_p)$. In the PC-like algorithm (Peña, 2012) all conditional independence queries are estimated by statistical conditional independence tests at some pre-specified significance level (p.value) α . For example,

Algorithm 4: The order-dependent PC-like algorithm for learning AMP chain graphs
(Peña, 2012)
Input: A set V of nodes and a probability distribution p faithful to an unknown AMP CG
G and an ordering $\operatorname{order}(V)$ on the variables.
Output: A CG H that is triplex equivalent to G .
1 Let H denote the complete undirected graph over V ;
/* Skeleton Recovery */
2 for $i \leftarrow 0$ to $ V_H - 2$ do
3 while possible do
4 Select any ordered pair of nodes u and v in H such that $u \in ad_H(v)$ and
$ [ad_H(u) \cup ad_H(ad_H(u))] \setminus \{u, v\} \ge i, \text{ using order}(V);$
$/* ad_H(x) := \{ y \in V x \longrightarrow y, y \longrightarrow x, \text{ or } x \longrightarrow y \} $
5 if there exists $S \subseteq ([ad_H(u) \cup ad_H(ad_H(u))] \setminus \{u, v\})$ s.t. $ S = i$ and $u \perp_p v S $ (i.e.,
u is independent of v given S in the probability distribution p) then
$6 \qquad \qquad \mathbf{Set} \ S_{uv} = S_{vu} = S;$
7 Remove the edge $u - v$ from H ;
8 end
9 end
10 end
/* Orientation phase: */
11 while possible do
Apply the rules R1-R4 in the Figure 8 to H .
13 end
14 Replace every edge \longmapsto (\longmapsto) in H with \longrightarrow (\longrightarrow);

if the distribution of V is multivariate Gaussian, one can test for zero partial correlation, see, e.g., (Kalisch and Bühlmann, 2007). For this purpose, we used the gaussCltest() function from the R package pcalg throughout this paper. Let order(V) denote an ordering on the variables in V. We now consider the role of order(V) in every step of the algorithm.

In the skeleton recovery phase of the PC-like algorithm (Peña, 2012; Peña and Gómez-Olmedo, 2016), the order of variables affects the estimation of the skeleton and the separating sets. In particular, at each level of i, the order of variables determines the order in which pairs of adjacent vertices and subsets S of their adjacency sets are considered (see lines 4 and 5 in Algorithm 4). The skeleton H is updated after each edge removal. Hence, the adjacency sets typically change within one level of i, and this affects which other conditional independencies are checked, since the algorithm only conditions on subsets of the adjacency sets. When we have perfect conditional independence information, all orderings on the variables lead to the same output. In the sample version, however, we typically make mistakes in keeping or removing edges. In such cases, the resulting changes in the adjacency sets can lead to different skeletons, as illustrated in Example 2.

Moreover, different variable orderings can lead to different separating sets in the skeleton recovery phase. When we have perfect conditional independence information, this is not important, because any valid separating set leads to the correct triplex decision in the orientation phase. In the sample version, however, different separating sets in the skeleton recovery phase of the algorithm may yield different decisions about triplexes in the orientation phase. This is illustrated in Example 3. The examples were encountered when testing the PC-like algorithm by generating synthesized samples from the DAGs in Figure 6(a) and 7(a).

Example 2 (Order-dependent skeleton of the PC-like algorithm.) Suppose that the distribution of $V = \{a, b, c, d, e\}$ is faithful to the DAG in Figure 6(a). This DAG encodes the following conditional independencies with minimal separating sets: $b \perp c \mid a$ and $a \perp e \mid \{b, c, d\}$.

Suppose that we have an i.i.d. sample of (a, b, c, d, e), and that the following conditional independencies with minimal separating sets are judged to hold at some significance level α : $b \perp \perp c \mid a, a \perp \perp e \mid d, a \perp \perp b \mid d, a \perp \perp c \mid d, b \perp \perp d \mid e, and c \perp \perp d \mid e$. Thus, the first conditional independence relation is correct, while the rest of them are false.

We now apply the skeleton recovery phase of the PC-like algorithm with two different orderings: $order_1(V) = (d, c, b, a, e)$ and $order_2(V) = (d, e, a, c, b)$. The resulting skeletons are shown in Figures 6(b) and 6(c), respectively.

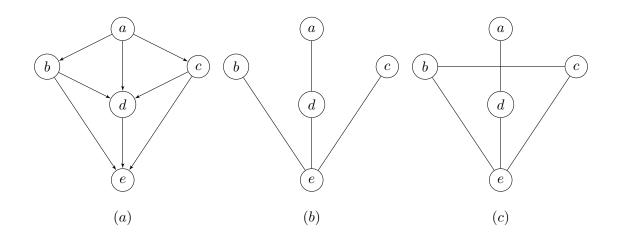


Figure 6: (a) The DAG G, (b) the skeleton returned by Algorithm 4 with $\operatorname{order}_1(V)$, (c) the skeleton returned by Algorithm 4 with $\operatorname{order}_2(V)$.

We see that the skeletons are different, and that both are incorrect as the edges a - b, a - c, b - d, and c - d are missing. The skeleton for $order_2(V)$ contains an additional error, as there is an additional edge b - c. We now go through Algorithm 4 to see what happened. We start with a complete undirected graph on V. When i = 0, variables are tested for marginal independence, and the algorithm correctly does not remove any edge. When i = 1, there are six pairs of vertices that are thought to be conditionally independent given a subset of size one. Table 1 shows the trace table of Algorithm 4 for i = 1 and $order_1(V) = (d, c, b, a, e)$.

Table 2 shows the trace table of Algorithm 4 for i = 1 and $order_2(V) = (d, e, a, c, b)$. No conditional independency is found when i = 2.

Example 3 (Order-dependent separating sets and triplexes of the PC-like algorithm.) Suppose that the distribution of $V = \{a, b, c, d, e\}$ is faithful to the DAG in Figure 7(a).

Table 1: The trace table of Algorithm 4 for i = 1 and $\operatorname{order}_1(V) = (d, c, b, a, e)$. For simplicity, we define $ADJ_H(u) := [ad_H(u) \cup ad_H(ad_H(u))] \setminus \{u, v\}$.

Ordered Pair $(u,$	$v) \mid ADJ_H(u) \mid S_{uv} \mid $ Is	$S_{uv} \subseteq ADJ_H(u)$	u)? Is $u - v$ removed?
(d,c)	$ \{a, b, e\} \{e\} $	Yes	Yes
(d,b)	$ \{a, c, e\} \{e\} $	Yes	Yes
(c,b)	$ \{a,d,e\} \{a\}$	Yes	Yes
(c,a)	$\left \begin{array}{c} \{b,d,e\} \end{array} \right \left\{ d \right\}$	Yes	Yes
(b,a)	$\left \begin{array}{c} \{c,d,e\} \end{array} \right \left\{ d \right\}$	Yes	Yes
(a,e)	$\left \{d\} \left \ \{d\} \right \right $	Yes	Yes

Table 2: The trace table of Algorithm 4 for i = 1 and $\operatorname{order}_2(V) = (d, e, a, c, b)$. For simplicity, we define $ADJ_H(u) := [ad_H(u) \cup ad_H(ad_H(u))] \setminus \{u, v\}$.

Ordered Pair $(u,$	$v) \mid ADJ_H(u) \mid S_{uv} \mid B$	$S S_{uv} \subseteq ADJ_H(u)$	Is $u = v$ removed:
(d,c)	$\left \begin{array}{c c} \{a,b,e\} & \left \begin{array}{c} \{e\} \end{array} \right \end{array} \right $	Yes	Yes
(d,b)	$\left \begin{array}{c} \{a,c,e\} \end{array} \right \left\{ e \right\} \left \end{array}$	Yes	Yes
(e,a)	$\{b,c,d\} \mid \{d\}$	Yes	Yes
(a,c)	$\left \begin{array}{c c} \{b,d,e\} & \left \begin{array}{c} \{d\} \end{array} \right \end{array} \right $	Yes	Yes
(a,b)	$\left \begin{array}{c c} \{d,e\} & \left \begin{array}{c} \{d\} \end{array} \right \end{array} \right $	Yes	Yes
(c,b)	$\left \begin{array}{c c} \{d,e\} & \left \begin{array}{c} \{a\} \end{array} \right \end{array} \right $	No	No
(b,c)	$\left \begin{array}{c} \{c,e\} \\ \end{array} \right \ \{a\} \ \left \begin{array}{c} \\ a \\ \end{array} \right $	No	No

Ordered Pair $(u, v) \mid ADJ_H(u) \mid S_{uv} \mid$ Is $S_{uv} \subseteq ADJ_H(u)$? | Is u - v removed?

This DAG encodes the following conditional independencies with minimal separating sets: $a \perp \perp d|b, a \perp \perp e|\{b, c\}, a \perp \perp e|\{c, d\}, b \perp \perp c, b \perp \perp e|d, and c \perp \perp d.$

Suppose that we have an i.i.d. sample of (a, b, c, d, e). Assume that all true conditional independencies are judged to hold except $c \perp d$. Suppose that $c \perp d|b$ and $c \perp d|e$ are thought to hold. Thus, the first is correct, while the second is false. We now apply the orientation phase of the PC-like algorithm with two different orderings: $order_1(V) =$ (d, c, b, a, e) and $order_3(V) = (c, d, e, a, b)$. The resulting CGs are shown in Figures 7(b) and 7(c), respectively. Note that while the separating set for vertices c and d with $order_1(V)$ is $S_{dc} = S_{cd} = \{b\}$, the separating set for them with $order_2(V)$ is $S_{cd} = S_{dc} = \{e\}$.

This illustrates that order-dependent separating sets in the skeleton recovery phase of the sample version of the PC-algorithm can lead to order-dependent triplexes in the orientation phase of the algorithm.

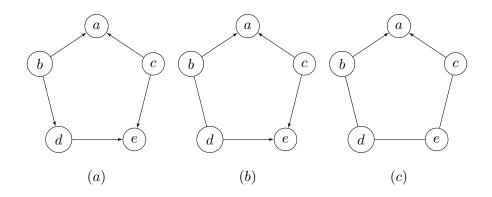


Figure 7: (a) The DAG G, (b) the CG returned by Algorithm 4 with order₁(V), (c) the CG returned by Algorithm 4 with order₃(V).

4.2 Order-Independent (Stable) PC-like Algorithm

As shown in the previous section, the original PC-like algorithm is order-dependent. The order-dependency can become very problematic for high-dimensional data, leading to highly variable results and conclusions for different variable orderings. The second limitation of the PC-like algorithm is that the runtime of the algorithm, in the worst case, is exponential to the number of variables, and thus it is inefficient when applying to high dimensional datasets such as gene expression. We now propose several modifications of the original PClike algorithm (and hence also of the related algorithms), called *stable PC-like*, that remove the order-dependence in the various stages of the algorithm, analogously to what (Colombo and Maathuis, 2014) did for the original PC algorithm in the case of DAGs. The stable PC-like algorithm can be used to parallelize the conditional independence (CI) tests at each level of the skeleton recovery algorithm. So, the CI tests at each level can be grouped and distributed over different cores of the computer, and the results can be integrated at the end of each level. Consequently, the runtime of our parallelized stable PC-like algorithm is much shorter than the original PC-like algorithm. Furthermore, this approach enjoys the advantage of knowing the number of CI tests of each level in advance. This allows the CI tests to be evenly distributed over different cores, so that the parallelized algorithm can achieve maximum possible speedup. In order to explain the details of the stable PC-like algorithm, we discuss the skeleton and the orientation rules, respectively.

We first consider estimation of the skeleton in the adjacency search (skeleton recovery phase) of the PC-like algorithm. The pseudocode for our modification is given in Algorithm 5. The resulting PC-like algorithm in Algorithm 5 is called *stable PC-like*.

The main difference between Algorithms 4 and 5 is given by the for-loop on lines 3-5 in the latter one, which computes and stores the adjacency sets $a_H(v_i)$ of all variables after each new size *i* of the conditioning sets. These stored adjacency sets $a_H(v_i)$ are used whenever we search for conditioning sets of this given size *i*. Consequently, an edge deletion on line 10 no longer affects which conditional independencies are checked for other pairs of variables at this level of *i*. **Algorithm 5:** The order-independent (stable) PC-like algorithm for learning AMP CGs

Input: A set V of nodes and a probability distribution p faithful to an unknown AMP CG G and an ordering order(V) on the variables. **Output:** A CG H that is triplex equivalent to G. 1 Let H denote the complete undirected graph over $V = \{v_1, \ldots, v_n\};$ /* Skeleton Recovery */ 2 for $i \leftarrow 0$ to $|V_H| - 2$ do for $j \leftarrow 1$ to $|V_H|$ do 3 Set $a_H(v_j) = ad_H(v_j) \cup ad_H(ad_H(v_j));$ $\mathbf{4}$ $/* ad_H(x) := \{ y \in V | x \longrightarrow y, y \longrightarrow x, \text{ or } x \longrightarrow y \}$ */ 5 end while possible do 6 Select any ordered pair of nodes u and v in H such that $u \in ad_H(v)$ and 7 $|a_H(u) \setminus \{u, v\}| \ge i$, using order(V); if there exists $S \subseteq (a_H(u) \setminus \{u, v\})$ s.t. |S| = i and $u \perp_p v | S$ (i.e., u is independent 8 of v given S in the probability distribution p) then Set $S_{uv} = S_{vu} = S;$ 9 Remove the edge u - v from H; 10 end 11 \mathbf{end} $\mathbf{12}$ 13 end /* Orientation phase: */ 14 while possible do Apply the rules R1-R4 in the Figure 8 to H. 15 $_{16}$ end 17 Replace every edge \longmapsto (\longmapsto) in H with \longrightarrow (\longrightarrow);

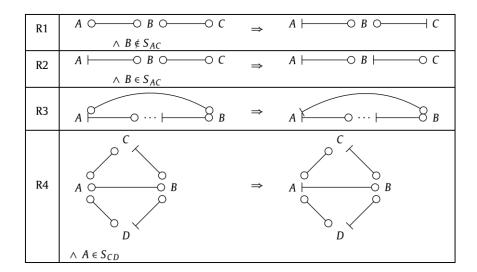


Figure 8: Rules R1-R4 (Peña, 2012)

In other words, at each level of i, Algorithm 5 records which edges should be removed, but for the purpose of the adjacency sets it removes these edges only when it goes to the next value of i. Besides resolving the order-dependence in the estimation of the skeleton, our algorithm has the advantage that it is easily parallelizable at each level of i i.e., computations required for i-level can be performed in parallel. The stable PC-like algorithm is correct, i.e. it returns an AMP CG the given probability distribution is faithful to (Theorem 11), and yields order-independent skeletons in the sample version (Theorem 12). We illustrate the algorithm in Example 4.

Theorem 11 Let the distribution of V be faithful to an AMP CG G, and assume that we are given perfect conditional independence information about all pairs of variables (u, v) in V given subsets $S \subseteq V \setminus \{u, v\}$. Then the output of the stable PC-like algorithm is an AMP CG that is Markov equivalent with G.

Proof The proof of Theorem 11 is completely analogous to the proof of Theorem 1 for the original PC-like algorithm in (Peña, 2012).

Theorem 12 The skeleton resulting from the sample version of the stable PC-like algorithm is order-independent.

Proof We consider the removal or retention of an arbitrary edge u - v at some level *i*. The ordering of the variables determines the order in which the edges (line 7 of Algorithm 5) and the subsets S of $a_H(u)$ and $a_H(v)$ (line 8 of Algorithm 5) are considered. By construction, however, the order in which edges are considered does not affect the sets $a_H(u)$ and $a_H(v)$.

If there is at least one subset S of $a_H(u)$ or $a_H(v)$ such that $u \perp_p v | S$, then any ordering of the variables will find a separating set for u and v (but different orderings may lead to different separating sets as illustrated in Example 3). Conversely, if there is no subset S' of $a_H(u)$ or $a_H(v)$ such that $u \perp_p v | S'$, then no ordering will find a separating set. Hence, any ordering of the variables leads to the same edge deletions, and therefore to the same skeleton.

Example 4 (Order-independent skeletons) We go back to Example 2, and consider the sample version of Algorithm 5. The algorithm now outputs the skeleton shown in Figure 6(b) for both orderings order₁(V) and order₂(V).

We again go through the algorithm step by step. We start with a complete undirected graph on V. No conditional independence found when i = 0. When i = 1, the algorithm first computes the new adjacency sets: $a_H(v) = V \setminus \{v\}, \forall v \in V$. There are six pairs of variables that are thought to be conditionally independent given a subset of size 1 (see Table 3). Since the sets $a_H(v)$ are not updated after edge removals, it does not matter in which order we consider the ordered pairs. Any ordering leads to the removal of six edges.

Table 3: The trace table of Algorithm 5 for i = 1, $\operatorname{order}_1(V) = (d, c, b, a, e)$, and $\operatorname{order}_2(V) = (d, e, a, c, b)$. For simplicity, we define $ADJ_H(u) := [ad_H(u) \cup ad_H(ad_H(u))] \setminus \{u, v\}$.

	$U \mid ADJ_H(u) \mid J_{uv} \mid IS$	$D_{uv} \subseteq IDJ_H(t)$	t): 15 $u = c$ removed:
(d,c)	$ \{a,b,e\} \{e\} $	Yes	Yes
(d,b)	$\left \begin{array}{c} \{a,c,e\} \end{array} \right \left\{e\} \left \end{array} \right $	Yes	Yes
(c,b)	$ \{a,d,e\} \{a\} $	Yes	Yes
(c,a)	$\left \begin{array}{c} \{b,d,e\} \end{array} \right \left\{ d \right\} \left \end{array}$	Yes	Yes
(b,a)	$ \{c,d,e\} \{d\} $	Yes	Yes
(a,e)	$ \{b, c, d\} \{d\} $	Yes	Yes

Ordered Pair $(u, v) \mid ADJ_H(u) \mid S_{uv} \mid$ Is $S_{uv} \subseteq ADJ_H(u)$? | Is u - v removed?

Now, we propose a method to resolve the order-dependence in the determination of the triplexes, using an approach similar to that proposed in (Ramsey et al., 2006).

The Conservative PC-like algorithm (CPC-like algorithm) works as follows. Let H be the undirected graph resulting from the skeleton recovery phase of the PC-like algorithm (Algorithm 4). For all unshielded triples (X_i, X_j, X_k) in H, determine all subsets S of $ad_H(X_i) \cup ad_H(ad_H(X_i))$ and of $ad_H(X_k) \cup ad_H(ad_H(X_k))$ that make X_i and X_k conditionally independent, i.e., that satisfy $X_i \perp_p X_k | S$. We refer to such sets as separating sets. The triple (X_i, X_j, X_k) is labelled as unambiguous if at least one such separating set is found and either X_j is in all separating sets or in none of them; otherwise it is labelled as *ambiguous*. If the triple is unambiguous, it is labeled and then oriented as described in Algorithm 4. So, the orientation rules are adapted so that only unambiguous triples are oriented.

We refer to the combination of the stable PC-like and CPC-like algorithms as the *stable* CPC-like algorithm.

Theorem 13 Let the distribution of V be faithful to an AMP CG G, and assume that we are given perfect conditional independence information about all pairs of variables (u, v) in

V given subsets $S \subseteq V \setminus \{u, v\}$. Then the output of the (stable) CPC-like algorithm is an AMP CG that is Markov equivalent with G.

Proof The skeleton of the learned CG is correct by Theorem 11. Now, we prove that for any unshielded triple (X_i, X_j, X_k) in an AMP CG G, X_j is either in all sets that p-separate X_i and X_k or in none of them. Since X_i, X_k are not adjacent, they are p-separated given some subset $S \setminus \{X_i, X_k\}$ (see Algorithm 2). Based on the pathwise p-separation criterion for AMP CGs (see Definition 2), X_j is a triplex node in G if and only if $X_j \notin An(S)$. So, $X_j \notin S$. On the other hand, if X_j is a non-triplex node then $X_j \in S$, for all S that p-separate X_i and X_k . Because in this case, $X_j \in Co(An(X_i \cup X_k \cup S))$ and so there is an undirected path $X_i - X_j - X_k$ in $(G[X_i \cup X_k \cup S])^a$. Any set $S \setminus \{X_i, X_k\}$ that does not contain X_j will fail to p-separate X_i and X_k because of this undirected path. As a result, unshielded triples are all unambiguous. Since all unshielded triples are unambiguous, the orientation rules are as in the original (stable) PC-like algorithm. Therefore, the output of the stable CPC-like algorithm is an AMP CG that is Markov equivalent with G.

Theorem 14 The decisions about triplexes in the sample version of the stable CPC-like algorithm is order-independent.

Proof The stable CPC-like algorithm have order-independent skeleton, by Theorem 12. In particular, this means that their unshielded triples and adjacency sets are order-independent. The decision about whether an unshielded triple is unambiguous and/or a triplex is based on the adjacency sets of nodes in the triple, which are order independent.

Example 5 (Order-independent decisions about triplexes) We consider the sample versions of the stable CPC-like algorithm, using the same input as in Example 3. In particular, we assume that all conditional independencies induced by the AMP CG in Figure 7(a) are judged to hold except $c \perp d$. Suppose that $c \perp d|b$ and $c \perp d|e$ are thought to hold.

Denote the skeleton after the skeleton recovery phase by H. We consider the unshielded triple (c, e, d). First, we compute $a_H(c) = \{a, b, d, e\}$ and $a_H(d) = \{a, b, c, e\}$. We now consider all subsets S of these adjacency sets, and check whether $c \perp \perp d \mid S$. The following separating sets are found: $\{b\}, \{e\}, and \{b, e\}$. Since e is in some but not all of these separating sets, the stable CPC-like algorithm determines that the triple is ambiguous, and no orientations are performed. The output of the algorithm is given in Figure 7(c).

At this point it should be clear why the modified PC-like algorithm is labeled "conservative": it is more cautious than the (stable) PC-like algorithm in drawing unambiguous conclusions about orientations. As we showed in Example 5, the output of the (stable) CPC-like algorithm may not be triplex equivalent with the true AMP CG G, if the resulting CG contains an ambiguous triple.

Table 4 summarizes all order-dependence issues explained above and the corresponding modifications of the PC-like algorithm that removes the given order-dependence problem.

Table 4: Order-dependence issues and corresponding modifications of the PC-like algorithm that remove the problem. "Yes" indicates that the corresponding aspect of the graph is estimated order-independently in the sample version.

	skeleton	triplexes decisions	edges orientations
PC-like	No	No	No
stable PC-like	Yes	No	No
stable CPC-like	Yes	Yes	Yes

5. Structure Learning by Decomposition

In this section, first, we address the issue of how to construct a p-separation tree from observed data, which is the heart of our decomposition-based algorithm. Then, we present an algorithm, called LCD-AMP, that shows how separation trees can be used to facilitate the decomposition of the structure learning of AMP chain graphs. The theoretical results are presented first, followed by descriptions of our algorithm that is the summary of the key results in our paper.

5.1 Constructing a *p*-Separation Tree from Observed Data

As proposed in (Xie et al., 2006), one can construct a d-separation tree from observed data. In this section, we extend Theorem 2 of (Xie et al., 2006), and thereby prove that their method for constructing a separation tree from data is valid for AMP chain graphs. To construct an undirected independence graph in which the absence of an edge (u, v) implies $u \perp v | V \setminus \{u, v\}$, we can start with a complete undirected graph, and then for each pair of variables u and v, an undirected edge (u, v) is removed if u and v are independent conditional on the set of all other variables (Xie et al., 2006). For normally distributed data, the undirected independence graph can be efficiently constructed by removing an edge (u, v) if and only if the corresponding entry in the concentration matrix (inverse covariance matrix) is zero (Lauritzen, 1996, Proposition 5.2). For this purpose, performing a conditional independence test for each pair of random variables using the partial correlation coefficient can be used. If the *p*-value of the test is smaller than the given threshold, then there will be an edge on the output graph. For discrete data, a test of conditional independence given a large number of discrete variables may be of extremely low power. To cope with such difficulty, there are two fundamental ways to perform structure learning: (1) Parameter estimation techniques (Banerjee et al., 2008; Ravikumar et al., 2010) that utilize a factorization of the distribution according to the cliques of the graph to learn the underlying graph. These techniques assume a certain form of the potential function, and thereby relate the structure learning problem to one of finding a sparse maximum likelihood estimator of a distribution from its samples. (2) Algorithms based on learning conditional independence relations between the variables (Chow and Liu, 1968; Bresler et al., 2008; Netrapalli et al., 2010; Anandkumar et al., 2012) that they do not need knowledge of the underlying parametrization to learn the graph. These methods are based on comparing all possible neighborhoods of a node to find one which has the *maximum influence* on the node. In (Edwards, 2000, Chapter 6), (Bromberg et al., 2009), and (de Abreu et al., 2010b) there are other methods for UIG learning, including some for data with both continuous and discrete variables. All these methods can be used to construct separation trees from data.

Theorem 15 A junction tree constructed from an undirected independence graph for AMP CG G is a p-separation tree for G.

Proof See Appendix A.

A *p*-separation tree T only requires that all *p*-separation properties of T also hold for AMP CG G, but the reverse is not required. Thus we only need to construct an undirected independence graph that may have fewer conditional independencies than the augmented graph, and this means that the undirected independence graph may have extra edges added to the augmented graph. As (Xie et al., 2006) observe for *d*-separation in DAGs, if all nodes of a *p*-separation tree contain only a few variables, "the null hypothesis of the absence of an undirected edge may be tested statistically at a larger significance level."

Since there are standard algorithms for constructing junction trees from UIGs (Cowell et al., 1999, Chapter 4, Section 4), the construction of separation trees reduces to the construction of UIGs. In this sense, Theorem 15 enables us to exploit various techniques for learning UIGs to serve our purpose. More suggested methods for learning UIGs from data, in addition to the above mentioned techniques, can be found in (Ma et al., 2008).

Example 6 To construct a p-separation tree for the AMP CG G in Figure 4(a), at first an undirected independence graph is constructed by starting with a complete graph and removing an edge (u, v) if $u \perp v | V \setminus \{u, v\}$. An undirected graph obtained in this way is the augmented graph of AMP CG G. In fact, we only need to construct an undirected independence graph which may have extra edges added to the augmented graph. Next triangulate the undirected graph and finally obtain the p-separation tree, as shown in Figure 4(c) and Figure 5 respectively.

5.2 The LCD-AMP Algorithm for Learning AMP Chain Graphs

By applying the following theorem to structural learning, we can split a problem of searching for p-separators and building the skeleton of a CG into small problems for every node of p-separation tree T.

Theorem 16 Let T be a p-separation tree for AMP CG G and u and v be two vertices that do not belong to the same chain component. So, vertices u and v are p-separated by $S \subseteq V$ in G if and only if (i) u and v are not contained together in any node C of T or (ii) there exists a node C that contains both u and v such that a subset S' of C p-separates u and v.

Proof See Appendix A.

According to Theorem 16, a problem of searching for a p-separator S of u and v in all possible subsets of V is localized to all possible subsets of nodes in a p-separation tree that

contain u and v. For a given p-separation tree T with the node set $C = \{C_1, \ldots, C_H\}$, we can recover the skeleton and all triplexes for an AMP CG as follows. First we construct a local skeleton for every node C_h of T, which is constructed by starting with a complete undirected subgraph and removing an undirected edge (u, v) if there is a subset S of C_h such that u and v are independent conditional on S. For this purpose, we can use the PC-like algorithm in (Peña, 2012) or the stable PC-like algorithm (Algorithm 5). Then, in order to construct the global skeleton, we first combine all these local skeletons together. Note that it is possible that some edges that are present in some local skeletons may be absent in other local skeletons. Also, two non-adjacent vertices u and v in the AMP CG G that belong to the same chain component may be adjacent in the temporary global skeleton. (Note that Theorem 16 only guarantees the existence of the *p*-separators for those non-adjacent vertices that do not belong to the same chain component. In Appendix A, we provide an example that shows that Theorem 16 cannot be strengthened.) In order to remove the extra edges in the resulting undirected graph, we apply a removal procedure that is similar to the skeleton recovery phase of the PC-like algorithm. However, instead of the complete undirected graph we use the resulting undirected graph obtained in the previous step. Then we orient undirected edges using rules R1-R4 in Figure 8 (Peña, 2012; Peña and Gómez-Olmedo, 2016). This process is formally described in Algorithm 6.

We prove that the global skeleton and all triplexes obtained by applying the decomposition in Algorithm 6 are correct, that is, they are the same as those obtained from the joint distribution of V; see Appendix A for proof details. Note that separators in a *p*-separation tree may not be complete in the augmented graph. Thus the decomposition is weaker than the decomposition usually defined for parameter estimation (Cowell et al., 1999; Lauritzen, 1996).

Remark 17 One can apply Algorithm 3 in (Roverato and Rocca, 2006) to to the resulting chain graph of Algorithm 6 to obtain the largest deflagged graph. Also, one can apply Algorithm 1 in (Sonntag and Peña, 2015) to the resulting chain graph of Algorithm 6 to obtain the AMP essential graph.

6. Complexity Analysis and Advantages

In this section, we start by comparing our algorithm with the main algorithm in (Xie et al., 2006) that is designed specifically for DAG structural learning when the underlying graph structure is a DAG. We make this choice of the DAG specific algorithm so that both algorithms can have the same separation tree as input and hence are directly comparable.

The same advantages mentioned by (Xie et al., 2006) for their BN structural learning algorithm hold for our algorithm when applied to AMP CGs. For the reader's convenience, we list them here. First, by using the *p*-separation tree, *independence tests are performed* only conditionally on smaller sets contained in a node of the *p*-separation tree rather than on the full set of all other variables. Thus our algorithm has higher power for statistical tests. Second, the computational complexity can be reduced. The number of conditional independence tests for constructing the equivalence class is used as characteristic operation for this complexity analysis. Decomposition of graphs is a computationally simple task compared to the task of testing conditional independence for a large number of triples of sets of variables. The triangulation of an undirected graph is used in our algorithms to construct

Algorithm 6: LCD-AMP: A decomposition-based recovery algorithm for AMP CGs **Input:** a probability distribution p faithful to an unknown AMP CG G. **Output:** the largest deflagged graph corresponding to the AMP CG G. 1 Construct a p-separation tree T with a node set $C = \{C_1, \ldots, C_I\}$ as discussed in Section 5.1; **2** Set $S = \emptyset$; /* Local skeleton recovery: */ **3** for $i \leftarrow 1$ to I do Start from a complete undirected graph G_i with vertex set C_i ; 4 for each vertex pair $\{u, v\} \subseteq C_i$ do $\mathbf{5}$ if $\exists S_{uv} \subseteq C_i$ such that $u \perp v | S_{uv}$ then 6 Delete the edge (u, v) in G_i ; $\mathbf{7}$ Add S_{uv} to S; 8 9 \mathbf{end} end 10 11 end /* Global skeleton recovery: */ 12 Initialize the edge set \bar{E}_V of \bar{G}_V as the union of all edge sets of $\bar{G}_i, i = 1, ..., I$; **13** Set $H = \overline{G}_V$; 14 for $i \leftarrow 0$ to $|V_H| - 2$ do 15while *possible* do Select any ordered pair of nodes u and v in H such that $u \in ad_H(v)$ and $\mathbf{16}$ $|[ad_H(u) \cup ad_H(ad_H(u))] \setminus \{u, v\}| \ge i;$ $/* ad_H(x) := \{y \in V | x \longrightarrow y, y \longrightarrow x, \text{ or } x \longrightarrow y\}$ */ if there exists $S \subseteq ([ad_H(u) \cup ad_H(ad_H(u))] \setminus \{u, v\})$ s.t. |S| = i and $u \perp_p v | S$ 17 (i.e., u is independent of v given S in the probability distribution p) then Set $S_{uv} = S_{vu} = S;$ 18 Remove the edge u - v from H; 19 end $\mathbf{20}$ end $\mathbf{21}$ 22 end /* Orientation phase (Peña, 2012): */ 23 while possible do Apply the rules R1-R4 in the Figure 8 to H. $\mathbf{24}$ /* A block is represented by a perpendicular line at the edge end such as in \vdash or \vdash , and it means that the edge cannot be a directed edge pointing in the direction of the block. Note that \longmapsto means that the edge must be undirected. The ends of some of the edges in the rules are labeled with a circle such as in \bigcirc or \bigcirc . The circle represents an unspecified end, i.e. a block or nothing. */ 25 end **26** Replace every edge \longmapsto (\longmapsto) in H with \longrightarrow (\longrightarrow).

a *p*-separation tree from an undirected independence graph. Although the problem for optimally triangulating an undirected graph is NP-hard, sub-optimal triangulation methods (Berry et al., 2004) may be used provided that the obtained tree does not contain too large nodes to test conditional independencies. Two of the best known algorithms are lexicographic search and maximum cardinality search, and their complexities are O(|V||E|) and O(|V| + |E|), respectively (Berry et al., 2004). Thus in our algorithms, conditional independence tests dominate algorithmic complexity.

For the sake of complexity analysis, Algorithm 6 can be divided into four parts: (1) construction of the p-separation tree, (2) local skeleton recovery (lines 3–11), (3) global skeleton recovery (lines 12–22), and (4) orientation phase (lines 23-25). Part (1) includes the construction of the UIG, which takes at most $O(n^2)$ conditional independence tests, where n is the number of variables in the data set. Part (2) and (3) together require $O(Hm^22^m)$ as claimed in (Xie et al., 2006, Section 6), where H is the number of p-separation tree nodes (usually $H \ll |V|$) and $m = \max_h |C_h|$ where $|C_h|$ denotes the number of variables in C_h (m usually is much less than |V|). Part (4) does not require any conditional independence tests.

7. Experimental Evaluation

In this section, we evaluate the performance of our algorithms in various setups using simulated / synthetic data sets. We first compare the performance of our algorithm with the (stable) PC-like learning algorithm by running them on randomly generated AMP chain graphs. We then compare our method with the (stable) PC-like algorithm on different discrete Bayesian networks such as ASIA, INSURANCE, ALARM, and HAILFINDER that have been widely used in evaluating the performance of structural learning algorithms. Empirical simulations show that our algorithm achieves competitive results with the (stable) PC-like learning algorithm; in particular, in the Gaussian case the decomposition-based algorithm outperforms the (stable) PC-like algorithm. Algorithms 6 and the (stable) PC-like algorithm have been implemented in the R language. All the results reported here are based on our R implementation: https://github.com/majavid/AMPCGs2019.

7.1 Performance Evaluation Metrics

We evaluate the performance of the proposed algorithms in terms of six measurements: (a) the true positive rate $(TPR)^2$, (b) the false positive rate $(FPR)^3$, (c) the true discovery rate $(TDR)^4$, (d) accuracy (ACC) for the skeleton, (e) the structural Hamming distance $(SHD)^5$, and (f) run-time for the CG recovery algorithms. In short, $TPR = \frac{\text{true positive } (TP)}{\text{the number of real positive cases in the data } (Pos)}$ is the ratio of the number of correctly identified edges over total number of edges (in true graph), $FPR = \frac{\text{false positive } (FP)}{\text{the number of real negative cases in the data } (Neg)}$ is the ratio of the number of gaps, $TDR = \frac{\text{false positive } (FP)}{\text{the number of real negative cases in the data } (Neg)}$

^{2.} Also known as sensitivity, recall, and hit rate.

^{3.} Also known as fall-out.

^{4.} Also known as precision or positive predictive value.

^{5.} This is the metric described in (Tsamardinos et al., 2006) to compare the structure of the learned and the original graphs.

 $\frac{\text{true positive }(TP)}{\text{the total number of edges in the recovered CG}} \text{ is the ratio of the number of correctly identified edges over total number of edges (both in estimated graph), <math>ACC = \frac{\text{true positive }(TP) + \text{true negative }(TN)}{Pos+Neg}$ and SHD is the number of legitimate operations needed to change the current resulting graph to the true CG, where legitimate operations are: (a) add or delete an edge and (b) insert, delete or reverse an edge orientation. In principle, a large TPR and ACC, a small FPR and SHD indicate good performance.

7.2 Performance Evaluation on Random AMP Chain Graphs (Gaussian case)

To investigate the performance of the proposed learning methods in this paper, we use the same approach that (Ma et al., 2008) used in evaluating the performance of the LCD algorithm on LWF chain graphs. We run our algorithms on randomly generated AMP chain graphs and then we compare the results and report summary error measures in all cases.

7.2.1 DATA GENERATION PROCEDURE

First we explain the way in which the random AMP chain graphs and random samples are generated. Given a vertex set V, let p = |V| and N denote the average degree of edges (including undirected and pointing out and pointing in) for each vertex. We generate a random AMP chain graph on V as follows:

- Order the p vertices and initialize a $p \times p$ adjacency matrix A with zeros;
- For each element in the lower triangle part of A, set it to be a random number generated from a Bernoulli distribution with probability of occurrence s = N/(p-1);
- Symmetrize A according to its lower triangle;
- Select an integer k randomly from $\{1, \ldots, p\}$ as the number of chain components;
- Split the interval [1, p] into k equal-length subintervals I_1, \ldots, I_k so that the set of variables falling into each subinterval I_m forms a chain component C_m ;
- Set $A_{ij} = 0$ for any (i, j) pair such that $i \in I_l, j \in I_m$ with l > m.

This procedure yields an adjacency matrix A for a chain graph with $(A_{ij} = A_{ji} = 1)$ representing an undirected edge between V_i and V_j and $(A_{ij} = 1, A_{ji} = 0)$ representing a directed edge from V_i to V_j . Moreover, it is not difficult to see that $\mathbb{E}[\text{vertex degree}] = N$, where an adjacent vertex can be linked by either an undirected or a directed edge. In order to sample from the artificial CGs, we first transformed them into DAGs and then sampled from these DAGs under marginalization and conditioning as indicated in (Peña, 2014b). The transformation of an AMP CG G into a DAG H is as follows: First, every node X in G gets a new parent ϵ^X representing an error term, which by definition is never observed. Then, every undirected edge X - Y in G is replaced by $\epsilon^X \rightarrow S_{XY} \leftarrow \epsilon^Y$ where S_{XY} denotes a selection bias node, i.e. a node that is always observed. Given a randomly generated chain graph G with ordered chain components C_1, \ldots, C_k , we generate a Gaussian distribution on the corresponding transformed DAG H using the Hugin API. Note that the probability distributions of samples are likely to satisfy the faithfulness assumption, but there is no guarantee i.e., samples can have additional independencies that cannot be represented by the CG G.

7.2.2 Experimental Results

In our simulation, we change three parameters p (the number of vertices), n (sample size) and N (expected number of adjacent vertices) as follows:

- $p \in \{10, 20, 30, 40, 50\},\$
- $n \in \{500, 1000, 5000, 10000\}$, and
- $N \in \{2, 3\}.$

For each (p, N) combination, we first generate 30 random AMP CGs. We then generate a random Gaussian distribution based on each graph and draw an identically independently distributed (i.i.d.) sample of size n from this distribution for each possible n. For each sample, three different significance levels ($\alpha = 0.005, 0.01, 0.05$) are used to perform the hypothesis tests. The *null hypothesis* H_0 is "two variables u and v are conditionally independent given a set C of variables" and alternative H_1 is that H_0 may not hold. We then compare the results to access the influence of the significance testing level on the performance of our algorithms.

Figure 9 shows that: (a) both algorithms work well on sparse graphs (N = 2, 3); (b) for both algorithms, typically the TPR, TDR, and ACC increase with sample size; (c) in contrast, the SHD and FPR decrease with sample size; (d) a large significance level ($\alpha =$ 0.05) typically yields large TPR, FPR, and SHD; (e) in almost all cases, the performance of the LCD-AMP algorithm based on all error measures i.e., TPR, FPR, TDR, ACC, and SHD is better than the performance of the (stable) PC-like algorithm; (f) in most cases, error measures based on $\alpha = 0.01$ and $\alpha = 0.005$ are very close. Generally, our empirical results suggests that in order to obtain a better performance, we can choose a small value (say $\alpha = 0.005$ or 0.01) for the significance level of individual tests along with large sample if at all possible. However, the optimal value for a desired overall error rate may depend on the sample size, significance level, and the sparsity of the underlying graph; (g) while the stable PC-like algorithm has a better TDR and FPR in comparison with the original PC-like algorithm, the original PC-like algorithm has a better TPR as observed in the case of DAGs (Colombo and Maathuis, 2014). This can be explained by the fact that the stable PC-like algorithm tends to perform more tests than the original PC-like algorithm; and (h) there is no meaningful difference between the performance of the stable PC-like algorithm and the original PC-like algorithm in terms of error measures ACC and SHD.

When considering average running times versus sample sizes, as shown in Figures 10, we observe that: (a) the average run time increases when sample size increases; (b) the average run times based on $\alpha = 0.01$ and $\alpha = 0.005$ are very close and in all cases better than $\alpha = 0.05$, while choosing $\alpha = 0.005$ yields a consistently (albeit slightly) lower average run time across all the settings; (c) generally, the average run time for the decomposition-based algorithm is lower than that for the (stable) PC-like algorithm. In Figure 11, the algorithms are compared by counting the number of independence tests, rather than runtime, in order to reduce the impact of different implementations (R packages). We observe that: (a)

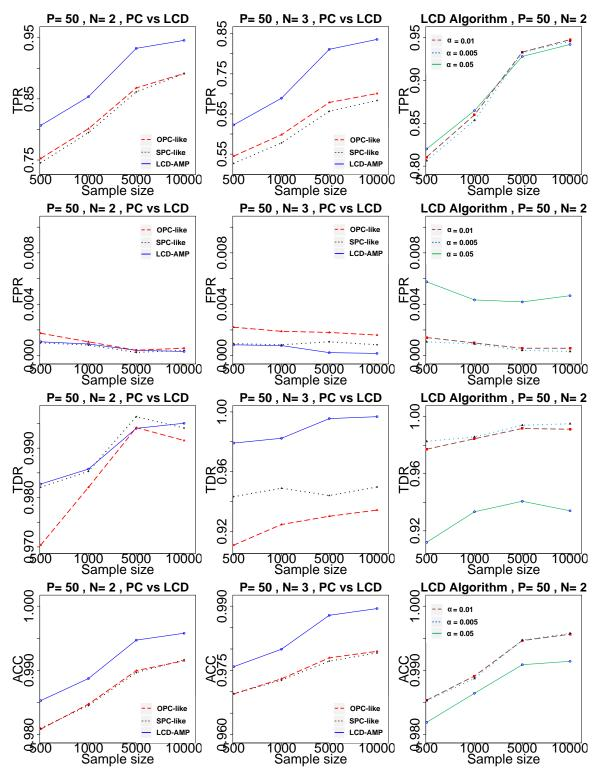


Figure 9

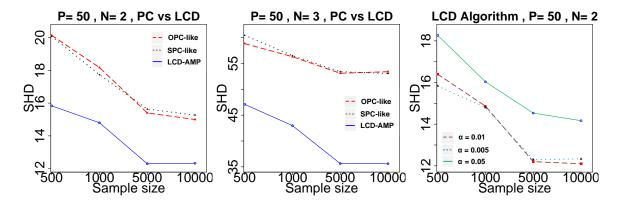


Figure 9: First two columns show the performance of the decomposition based (LCD-AMP) and (stable) PC-like algorithms for randomly generated Gaussian chain graph models: average over 30 repetitions with 50 variables correspond to N = 2, 3, and the significance level $\alpha = 0.005$. In each plot, the solid blue line corresponds to the LCD-AMP algorithm, the dashed red line corresponds to the original PC-like algorithm, and the dotted grey line corresponds to the stable PC-like algorithm. The third column shows the performance of the decomposition-based (LCD-AMP) algorithm for randomly generated Gaussian chain graph models: average over 30 repetitions with 50 variables correspond to N = 2, and significance levels $\alpha = 0.05, 0.01, 0.005$. In each plot, the solid green line corresponds to $\alpha = 0.05$, the dashed brown line corresponds to $\alpha = 0.01$, and the dotted blue line corresponds to $\alpha = 0.005$.

the average number of independence tests increases when sample size increases; (b) the average number of independence tests based on $\alpha = 0.01$ and $\alpha = 0.005$ are close and in all cases better than $\alpha = 0.05$, while choosing $\alpha = 0.005$ yields a consistently lower average number of independence tests across all the settings; (c) generally, the average number of independence tests for the decomposition-based algorithm is better than that for the (stable) PC-like algorithm. These observations are consistent with the theoretical complexity analysis that we discussed in section 6. In fact, our findings confirm that the decomposition-based algorithm reduces complexity and increases the power of computational independence tests.

7.3 Performance on Discrete Bayesian Networks

Since Bayesian networks are special cases of AMP CGs, it is of interest to see whether our proposed algorithms still work well when the data are actually generated from a Bayesian network. This matters because we often do not have the information that the underlying graph is a DAG, which is usually untestable from data alone. For this purpose, we perform simulation studies for four well-known Bayesian networks from Bayesian Network Repository (Scutari, 2017): ASIA, INSURANCE, ALARM, and HAILFINDER. We purposefully selected these networks because they have different sizes (from small to large numbers of nodes, edges, and parameters), and they are often used to evaluate structure learning algorithms. We briefly introduce these networks here:

• ASIA (Lauritzen and Spiegelhalter, 1988) with 8 nodes, 8 edges, and 18 parameters, it describes the diagnosis of a patient at a chest clinic who may have just come back from a trip to Asia and may be showing dyspnea. Standard constraint-based learning

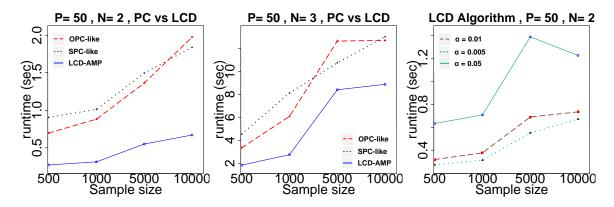


Figure 10: First two columns show the running times of the decomposition-based and PC-like algorithms for randomly generated Gaussian chain graph models: average over 30 repetitions with 50 variables correspond to N = 2,3 and significance levels $\alpha = 0.005$. In each plot, the solid blue line corresponds to the LCD-AMP algorithm, the dashed red line corresponds to the original PC-like algorithm, and the dotted grey line corresponds to the stable PC-like algorithm. The third column shows the running times of the decomposition-based (LCD-AMP) algorithm for randomly generated Gaussian chain graph models: average over 30 repetitions with 50 variables correspond to N = 2, and significance levels $\alpha = 0.05, 0.01, 0.005$. In each plot, the solid green line corresponds to $\alpha = 0.05$, the dashed brown line corresponds to $\alpha = 0.01$, and the dotted blue line corresponds to $\alpha = 0.005$.

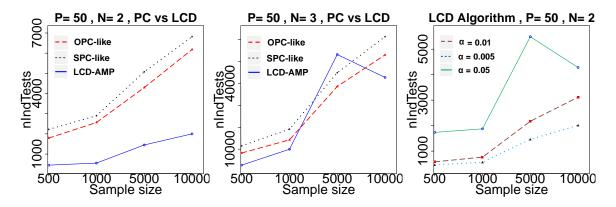


Figure 11: First two columns show the number of independence tests used by the decomposition-based and PC-like algorithms for randomly generated Gaussian chain graph models: average over 30 repetitions with 50 variables corresponding to average degrees N = 2,3 and significance level $\alpha = 0.005$. In each plot, the solid blue line corresponds to the LCD-AMP algorithm, the dashed red line corresponds to the original PC-like algorithm, and the dotted grey line corresponds to the stable PC-like algorithm. The third column shows the number of independence tests used by the decomposition-based (LCD-AMP) algorithm for randomly generated Gaussian chain graph models: average over 30 repetitions with 50 variables corresponding to average degree N = 2, and significance levels $\alpha = 0.05, 0.01, 0.005$. In each plot, the solid green line corresponds to $\alpha = 0.05$, the dashed brown line corresponds to $\alpha = 0.01$, and the dotted blue line corresponds to $\alpha = 0.005$.

algorithms are not able to recover the true structure of the network because of the presence of a functional node.

- INSURANCE (Binder et al., 1997) with 27 nodes, 52 edges, and 984 parameters, it evaluates car insurance risks.
- ALARM (Beinlich et al., 1989) with 37 nodes, 46 edges and 509 parameters, it was designed by medical experts to provide an alarm message system for intensive care unit patients based on the output a number of vital signs monitoring devices.
- HAILFINDER (Abramson et al., 1996) with 56 nodes, 66 edges, and 2656 parameters, it was designed to forecast severe summer hail in northeastern Colorado.

7.3.1 Experimental Results

We compared the performance of our algorithms for these Bayesian networks for significance level $\alpha = 0.05$. The Structural Hamming Distance (SHD) compares the structure of the largest deflagged of the learned and the original networks, for a fair comparison. The results of all learning methods are summarized in Table 5. The results indicate that the performance of LCD-AMP algorithm in many cases is better than that of the (stable) PC-Like algorithms. Table 5 shows that: (a) Although the performance of our LCD-AMP algorithm, overall, is better than the (stable) PC-like algorithm, it is highly variable depending on the procedure that is used for the UIG discovery, especially in TPR and SHD. One of the most important implications of this observation is that there is much room for improvement to the UIG recovery algorithms and decomposition-based learning algorithms, and hopefully the present paper will inspire other researchers to address this important class of algorithms. In general: the more accurate the UIG discovery algorithm, the more robust the result. In our experiments, generally, the IAMB-FDR algorithm (Peña, 2008) and the stepwise forward selection (FWD-BIC) algorithm (de Abreu et al., 2010a) are more effective as a preliminary step (UIG recovery) towards understanding the overall dependence structure of high-dimensional discrete data; (b) The (stable) PC-like algorithm tends to have better TDR and FPR. This comes at the expense, however, of much worse TPR. This suggests that the (stable) PC-like algorithm tends to add too many edges to the skeleton of the learned graph.

Conclusion

This paper addresses two main problems in the context of AMP chain graphs (CGs): finding minimal separators and structure learning. We first studied and solved the problem of finding minimal separating sets for pairs of variables in an AMP CGs. We also studied some extensions of the basic problem that include finding a minimal separator from a restricted set of nodes, finding a minimal separator for two given disjoint sets, testing whether a given separator is minimal, and listing all minimal separators, given two non-adjacent nodes (or disjoint subsets) X and Y. Applications of this research include learning chain graphs from data and problems related to the selection of the variables to be instantiated when using chain graphs for inference tasks (a topic for future work).

Table 5: Results for discrete samples from the ASIA (5000 observations), INSURANCE (20000 observations), ALARM (20000 observations), and HAILFINDER (20000 observations) networks from the bnlearn R package respectively. Each row corresponds to the significance level: $\alpha = 0.05$. In order to learn an undirected independence graph from a given data set in the LCD-AMP algorithm we used the Incremental Association with FDR (IAMB-FDR) algorithm (Peña, 2008) from the bnlearn R package (Scutari, 2017) and the stepwise forward selection (FWD-AIC/BIC) algorithms in (de Abreu et al., 2010a).

Algorithm	TPR	TDR	FPR	ACC	SHD
LCD-AMP Algorithm (IAMB-FDR)	0.5	0.8	0.05	0.821	7
LCD-AMP Algorithm (FWD-AIC)	0.75	1	0	0.929	3
LCD-AMP Algorithm (FWD-BIC)	0.875	1	0	0.964	1
Stable PC-Like Algorithm	0.5	1	0	0.8571	5
Original PC-Like Algorithm	0.5	1	0	0.8571	5
LCD-AMP Algorithm (IAMB-FDR)	0.558	0.935	0.0067	0.929	33
LCD-AMP Algorithm (FWD-AIC)	0.385	0.952	0.0033	0.906	42
LCD Algorithm (FWD-BIC)	0.538	0.875	0.0134	0.920	36
Stable PC-Like Algorithm	0.173	1	0	0.877	43
Original PC-Like Algorithm	0.346	1	0	0.903	41
LCD-AMP Algorithm (IAMB-FDR)	0.783	0.878	0.0081	0.977	24
LCD-AMP Algorithm (FWD-AIC)	0.696	0.914	0.0048	0.974	27
LCD-AMP Algorithm (FWD-BIC)	0.760	0.921	0.0048	0.979	20
Stable PC-Like Algorithm	0.587	1	0	0.971	25
Original PC-Like Algorithm	0.696	1	0	0.979	18
LCD-AMP Algorithm (IAMB-FDR) LCD-AMP Algorithm (FWD-AIC)	0.515	0.971	0.00068	0.979	40
LCD-AMP Algorithm (FWD-BIC)	0.803	0.930	0.0027	0.989	38
Stable PC-Like Algorithm	0.394	1	0	0.974	46
Original PC-Like Algorithm	0.455	0.811	0.0047	0.972	49

Empirical simulations in the Gaussian case show that both algorithms yield good results when the underlying graph is sparse; this holds also in the discrete case, according to experiments with typical Bayesian networks. This is important because Bayesian networks are special cases of AMP CGs and we often do not know the information that the true underlying structure is a DAG, which is not usually testable from data. The LCD-AMP algorithm achieves competitive results with the (stable) PC-like learning algorithms in both the Gaussian and discrete cases. In fact, our LCD-AMP usually outperforms the (stable) PC-like algorithms in all five error measures i.e., TPR, FPR, TDR, ACC, and SHD. Since our implementation of the decomposition-based algorithm is based on the LCD R package, with fixed number of samples, one can expect better performance if we replace the asymptotic test used in the LCD R package with an exact test. However, there is a trade-off between accuracy and computational time. The local skeletons of our LCD-AMP algorithm and CI tests at each level of the skeleton recovery of the stable PC-like algorithm can be learned independently from each other, and later merged and reconciled to produce a coherent AMP chain graph. This allows the parallel implementations for scaling up the task of learning AMP chain graphs from data containing more than hundreds of variables, which is crucial for big data analysis tasks. The correctness proof of the decomposition-based algorithm (i.e., LCD-AMP) exploits our results on separating sets. This algorithm exhibits reduced complexity, as measured by run time and number of conditional independence tests, enhances the power of conditional independence tests by reducing the number of separating sets that need to be considered, and, according to our experimental evaluation, achieves better quality with respect to the learned structure.

A direction for future work is the design of a hybrid algorithm for learning AMP chain graphs that exploits minimal separators directly, as done in (Acid and de Campos, 2001) for learning Bayesian networks. Another natural continuation of the work presented here would be to develop a learning algorithm with weaker assumptions than the one presented. This could for example be a learning algorithm that only assumes that the probability distribution satisfies the composition property. It should be mentioned that (Peña et al., 2014) developed an algorithm for learning LWF CGs under the composition property. However, (Peña, 2014a) proved that the same technique cannot be used for AMP chain graphs. We believe that our decomposition-based approach is extendable to the structural learning of marginal AMP chain graphs (Peña and Gómez-Olmedo, 2016) and ancestral graphs (Richardson and Spirtes, 2002). Also, a potential continuation of the work presented here would be to develop a learning algorithm via decomposition for marginal AMP chain graphs and ancestral graphs under the faithfulness assumption. To the best of our knowledge, there is still no fully score-based algorithm to learn chain graphs. Developing such algorithms and related hybrid ones is another direction for future work.

Acknowledgment

We are grateful to Professor Jose M. Peña and Dr. Dag Sonntag for providing us with code that helped in the data generating procedure. This work has been partially supported by AFRL and DARPA (FA8750-16-2-0042).

Appendix A. Proofs of Theorems 15 and 16

In Theorem 9, we showed that if we find a separator over S in $(G_{ant(u\cup v)})^a$ then it is a p-separator in G. On the other hand, if there exists a p-separator over S in G then there must exist a separator over S in $(G_{ant(u\cup v)})^a$ by removing all nodes which are not in $ant(u \cup v)$ from it. This observation yield the following results.

Lemma 18 Let u and v be two non-adjacent vertices in AMP CG G, and let ρ be a chain from u to v. If ρ is not contained in $ant(u \cup v)$, then ρ is blocked by any subset S of $ant(u \cup v) \setminus \{u, v\}$.

Proof Since $\rho \not\subseteq ant(u \cup v)$, there is a sequence from s (may be u) to y (may be v) in $\rho = (u, \ldots, s, t, \ldots, x, y, \ldots, v)$ such that s and y are contained in $ant(u \cup v)$ and all vertices from t to x are out of $ant(u \cup v)$. Then the edges s-t and x-y must be oriented as $s \to t$ and $x \leftarrow y$, otherwise t or x belongs to $ant(u \cup v)$. Thus there exist at least one triplex between s and y on ρ . The middle vertex w of the triplex closest to s between s and y is not contained in $ant(u \cup v)$, and any descendant of w is not in $ant(u \cup v)$. So ρ is blocked by this triplex, and it cannot be activated conditionally on any vertex in S where $S \subseteq ant(u \cup v) \setminus \{u, v\}$.

Lemma 19 Let T be a p-separation tree for the AMP CG G. For any vertex u there exists at least one node of T that contains u and pa(u).

Proof If pa(u) is empty, the result is trivial. Otherwise let C denote the node of T which contains u and the most elements of u's parent. Since no set can separate u from a parent, there must be a node of T that contains u and the parent. If u has only one parent, then we obtain the lemma. If u has two or more parents, we choose two arbitrary elements v and w of u's parent that are not contained in a single node of T but are contained in two different nodes of T, say $\{u, v\} \subseteq C$ and $\{u, w\} \subseteq C'$ respectively, since all vertices in V appear in T. On the chain from C to C' in T, all separators must contain u, otherwise they cannot separate C from C'. However, any separator containing u cannot separate v and w because $v \to u \leftarrow w$ is an active triplex between v and w in G. Thus we got a contradiction.

Lemma 20 Let T be a p-separation tree for AMP CG G and C a node of T. If u and v are two vertices in C that are non-adjacent in G and belong to two different chain components, then there exists a node C' of T containing u, v and a set S such that S p-separates u and v in G.

Proof Assume that u and v are two vertices in G that are non-adjacent and belong to two different chain components. Without loss of generality, we can suppose that v is not a descendant of the vertex u in G, i.e., $v \notin nd(u)$. According to the pairwise Markov property for AMP chain graphs in (Andersson et al., 2001), $u \perp v | pa(u)$. By Lemma 19, there is a node C_1 of T that contains u and pa(u). If $v \in C_1$, then S defined as the parents of u p-separates u from v.

If $v \notin C_1$, choose the node C_2 that is the closest node in T to the node C_1 and that contains u and v. Consider that there is at least one parent p of u that is not contained in C_2 . Thus there is a separator K connecting C_2 toward C_1 in T such that K p-separates pfrom all vertices in $C_2 \setminus K$. Note that on the chain from C_1 to C_2 in T, all separators must contain u, otherwise they cannot separate C_1 from C_2 . So, we have $u \in K$ but $v \notin K$ (if $v \in K$, then C_2 is not the closest node of T to the node C_1). In fact, for every parent p' of uthat is contained in C_1 but not in C_2 , K separates p' from all vertices in $C_2 \setminus K$, especially the vertex v.

Define $S = [ant(u \cup v) \cap (K \cup \{p \in pa(u) | p \in C_2\})] \setminus \tau_u$, where τ_u is the chain component that includes u. It is not difficult to see that S is a subset of C_2 . We need to show that u and v are p-separated by S, that is, every chain between u and v in G, say ρ , is blocked by S.

If ρ is not contained in $ant(u \cup v)$, then we obtain from Lemma 18 that ρ is blocked by S.

When ρ is contained in $ant(u \cup v)$, let x be adjacent to u on ρ , that is, $\rho = (u, x, y, \dots, v)$. We consider the three possible orientations of the edge between u and x. We now show that ρ is blocked in all three cases by S.

- i: $u \leftarrow x$, so it is obvious that x is not a triplex node and we have two possible sub-cases:
 - 1. $x \in C_2$. In this case the chain ρ is blocked at x.
 - 2. $x \notin C_2$. In this case K p-separates x from v. Theorem 9 guarantees that the set $S' = K \cap ant(x \cup v)$ also p-separates x from v. Note that $S' \cap \tau_u = \emptyset$ to prevent a partially directed cycle, and $S' \subseteq S$. So, S p-separates x from v i.e., the chain between v and x is blocked by S. Hence the chain ρ is blocked by S.
- ii: $u \to x$. We have the following sub-cases:
 - 1. $x \in ant(u)$. This case is impossible because a partially directed cycle would occur.
 - 2. $x \in an(v)$. This case is impossible because v cannot be a descendant of u.
- iii: u x, so $x \in \tau_u$. In this case the chain ρ between u and v has a triplex node at $y \in \tau_u$ that is not in S. So, the chain ρ is blocked at y and cannot be activated by S.

Proof [Proof of Theorem 15] From (Cowell et al., 1999), we know that any separator S in junction tree T separates $V_1 \setminus S$ and $V_2 \setminus S$ in the triangulated graph \bar{G}_V^t , where V_i denotes the variable set of the subtree T_i induced by removing the edge with a separator S attached, for i = 1, 2. Since the edge set of \bar{G}_V^t contains that of undirected independence graph \bar{G}_V for $G, V_1 \setminus S$ and $V_2 \setminus S$ are also separated in \bar{G}_V . Since \bar{G}_V is an undirected independence graph for G, using the definition of p-separation tree we obtain that T is a p-separation tree for G.

Proof [Proof of Theorem 16] (\Rightarrow) If condition (i) is the case, nothing remains to prove. Otherwise, Lemma 20 implies condition (ii).

(\Leftarrow) Assume that u and v are not contained together in any chain component and any node C of T. Also, assume that C_1 and C_2 are two nodes of T that contain u and v, respectively. Consider that C'_1 is the most distant node from C_1 , between C_1 and C_2 , that contains u and C'_2 is the most distant node from C_2 , between C_1 and C_2 , that contains v. Note that it is possible that $C'_1 = C_1$ or $C'_2 = C_2$. By the condition (i) we know that $C'_1 \neq C'_2$. The sufficiency of condition (i) is given by the definition of the p-separation tree, because any separator between C'_1 and C'_2 p-separates u from v.

The sufficiency of conditions (ii) is trivial by the definition of p-separation.

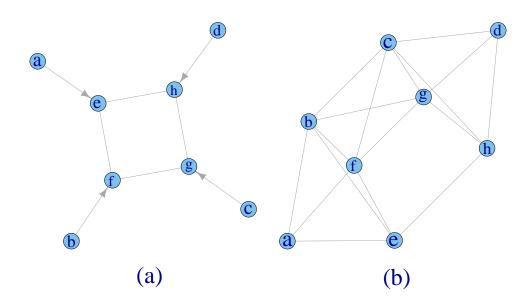
The following example shows that Theorem 16 cannot be strengthened.

Example 7 Consider the AMP CG G in Figure 12(a). Vertices f and h are not adjacent but both of them belong to the same chain component. As one can see in the Figure 12(d), vertices f and h belong to nodes tree $C_1 = \{b, c, f, g, h\}$ and $C_2 = \{b, e, f, h\}$. However, none of them contains a subset of V_G that p-separates f from h.

Proof [Correctness of Algorithm 6] By the definition of *p*-separation trees and Theorem 16, the initializations at local and global skeleton recovery phases guarantee that no edge is created between any two variables which are not in the same node of the *p*-separation tree. Also, deleting edges at local and global skeleton recovery phases guarantees that any other edge between two *p*-separated variables can be deleted in some local skeleton or in the removal procedure at the global skeleton recovery phase. Thus the global skeleton obtained after line 22 is correct. Note that, in an AMP CG, every missing edge corresponds to at least one independency in the corresponding independence model. Therefore, each augmented edge (u, v) in the undirected independence graph must be deleted at some subgraph over a node of the *p*-separation tree or at some point of the removal procedure of the global skeleton recovery. The proof of the correctness of orientation rules R1-R4 can be found in (Peña, 2012).

References

- Bruce Abramson, John Brown, Ward Edwards, Allan Murphy, and Robert L. Winkler. Hailfinder: A bayesian system for forecasting severe weather. *International Journal of Forecasting*, 12(1):57 – 71, 1996. Probability Judgmental Forecasting.
- Silvia Acid and Luis M. de Campos. An algorithm for finding minimum d-separating sets in belief networks. *Proceedings of the Twelfth international conference on Uncertainty in artificial intelligence*, pages 3–10, 1996.
- Silvia Acid and Luis M. de Campos. A hybrid methodology for learning belief networks: Benedict. International Journal of Approximate Reasoning, 27(3):235–262, 2001.



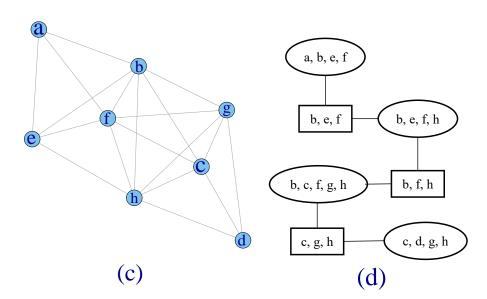


Figure 12: (a) AMP CG G, (b) augmented graph G^a , (c) triangulated graph $(G^a)^t$, and (d) *p*-separation tree T.

- Animashree Anandkumar, Vincent Y. F. Tan, Furong Huang, and Alan S. Willsky. Highdimensional structure estimation in ising models: Local separation criterion. Ann. Statist., 40(3):1346–1375, 06 2012. doi: 10.1214/12-AOS1009. URL https://doi.org/ 10.1214/12-AOS1009.
- Steen A. Andersson and Michael D. Perlman. Characterizing markov equivalence classes for amp chain graph models. *The Annals of Statistics*, 34(2):939–972, 04 2006.
- Steen A. Andersson, David Madigan, and Michael D. Perlman. An alternative Markov property for chain graphs. In Eric Horvitz and Finn V. Jensen, editors, *Proceedings of* the Twelfth Conference on Uncertainty in artificial intelligence, pages 40–48, 1996.
- Steen A. Andersson, David Madigan, and Michael D. Perlman. Alternative markov properties for chain graphs. Scandinavian Journal of Statistics, 28(1):33–85, 2001.
- Onureena Banerjee, Laurent El Ghaoui, and Alexandre d'Aspremont. Model selection through sparse maximum likelihood estimation for multivariate gaussian or binary data. *Journal of Machine Learning Research*, 9:485–516, 2008.
- Ingo A. Beinlich, H. J. Suermondt, R. Martin Chavez, and Gregory F. Cooper. The alarm monitoring system: A case study with two probabilistic inference techniques for belief networks. In Jim Hunter, John Cookson, and Jeremy Wyatt, editors, *AIME 89*, pages 247–256, Berlin, Heidelberg, 1989. Springer Berlin Heidelberg.
- Anne Berry, Jean Blair, Pinar Heggernes, and Barry Peyton. Maximum cardinality search for computing minimal triangulations of graphs. *Algorithmica*, 39:287–298, 2004.
- John Binder, Daphne Koller, Stuart Russell, and Keiji Kanazawa. Adaptive probabilistic networks with hidden variables. *Machine Learning*, 29(2):213–244, Nov 1997.
- Guy Bresler, Elchanan Mossel, and Allan Sly. Reconstruction of markov random fields from samples: Some observations and algorithms. In Ashish Goel, Klaus Jansen, José D. P. Rolim, and Ronitt Rubinfeld, editors, Approximation, Randomization and Combinatorial Optimization. Algorithms and Techniques, pages 343–356, Berlin, Heidelberg, 2008. Springer Berlin Heidelberg. ISBN 978-3-540-85363-3.
- Facundo Bromberg, Dimitris Margaritis, and Vasant Honavar. Efficient markov network structure discovery using independence tests. J. Artif. Int. Res., 35(1):449–484, July 2009. ISSN 1076-9757.
- C. Chow and C. Liu. Approximating discrete probability distributions with dependence trees. *IEEE Transactions on Information Theory*, 14(3):462–467, May 1968. ISSN 1557-9654. doi: 10.1109/TIT.1968.1054142.
- Diego Colombo and Marloes H. Maathuis. Order-independent constraint-based causal structure learning. The Journal of Machine Learning Research, 15(1):3741–3782, 2014.
- Gregory F. Cooper. The computational complexity of probabilistic inference using bayesian belief networks. *Artificial Intelligence*, 42(2):393 405, 1990. ISSN

0004-3702. doi: https://doi.org/10.1016/0004-3702(90)90060-D. URL http://www.sciencedirect.com/science/article/pii/000437029090060D.

- Thomas H. Cormen, Charles E. Leiserson, Ronald L. Rivest, and Clifford Stein. Introduction to Algorithms, Third Edition. The MIT Press, 3rd edition, 2009. ISBN 0262033844, 9780262033848.
- R. Cowell, A. P. Dawid, S. Lauritzen, and D. J. Spiegelhalter. *Probabilistic networks and expert systems. Statistics for Engineering and Information Science.* Springer-Verlag, 1999.
- D. R. Cox and Nanny Wermuth. Linear dependencies represented by chain graphs. Statistical Science, 8(3):204–218, 1993.
- D. R. Cox and Nanny Wermuth. Multivariate Dependencies-Models, Analysis and Interpretation. Chapman and Hall, 1996.
- Gabriel de Abreu, Rodrigo Labouriau, and David Edwards. High-dimensional graphical model search with the graphd r package. *Journal of Statistical Software, Articles*, 37(1): 1–18, 2010a. ISSN 1548-7660. doi: 10.18637/jss.v037.i01. URL https://www.jstatsoft.org/v037/i01.
- Gabriel de Abreu, Rodrigo Labouriau, and David Edwards. Selecting high-dimensional mixed graphical models using minimal aic or bic forests. *BMC Bioinformatics*, 11(18), 2010b. ISSN 1548-7660. doi: 10.18637/jss.v037.i01. URL https://www.jstatsoft.org/ v037/i01.

Mathias Drton. Discrete chain graph models. *Bernoulli*, 15(3):736–753, 2009.

- Stefan Edelkamp and Stefan Schroedl. Heuristic Search: Theory and Applications. Morgan Kaufmann Publishers Inc., San Francisco, CA, USA, 2011.
- D. Edwards. Introduction to Graphical Modelling. 2nd Ed. Springer-Verlag, New York, 2000.
- Norman Fenton and Martin Neil. Risk Assessment and Decision Analysis with Bayesian Networks. Chapman and Hall/CRC, New York, 2nd edition, 2018.
- Morten Frydenberg. The chain graph markov property. *Scandinavian Journal of Statistics*, 17(4):333–353, 1990.
- S. Højsgaard, D. Edwards, and S. Lauritzen. Graphical Models with R. Springer, 2012.
- M. A. Javidian and M. Valtorta. Finding minimal separators in LWF chain graphs. In The 9th International Conference on Probabilistic Graphical Models (PGM 2018), pages 193–200, 2018a.
- M. A. Javidian and M. Valtorta. Finding minimal separators in ancestral graphs. In Seventh Causal Inference Workshop at the 34th Conference on Artifical Intelligence (UAI-18), 2018b.

- M. A. Javidian and M. Valtorta. A decomposition-based algorithm for learning the structure of MVR chain graphs. https://arxiv.org/abs/1806.00882, 2019.
- Finn V. Jensen and Thomas D. Nielsen. Bayesian Networks and Decision Graphs. Springer, 2nd edition, 2007.
- Markus Kalisch and Peter Bühlmann. Estimating high-dimensional directed acyclic graphs with the pc-algorithm. J. Mach. Learn. Res., 8:613–636, 2007.
- Daphne Koller and Nir Friedman. Probabilistic Graphical Models: Principles and Techniques. The MIT Press, 2009.
- S. Lauritzen. Graphical Models. Oxford Science Publications, 1996.
- S. Lauritzen and N. Wermuth. Graphical models for associations between variables, some of which are qualitative and some quantitative. *The Annals of Statistics*, 17(1):31–57, 1989.
- S. L. Lauritzen and D. J. Spiegelhalter. Local computations with probabilities on graphical structures and their application to expert systems. *Journal of the Royal Statistical Society*. *Series B (Methodological)*, 50(2):157–224, 1988.
- Michael Levitz, Michael D. Perlman, and David Madigan. Separation and completeness properties for amp chain graph markov models. *The Annals of Statistics*, 29(6):1751–1784, 2001.
- Z. Ma, X. Xie, and Z. Geng. Structural learning of chain graphs via decomposition. Journal of Machine Learning Research, 9:2847–2880, 2008.
- Alexander Motzek and Ralf Möller. Indirect causes in dynamic bayesian networks revisited. J. Artif. Int. Res., 59(1):1–58, May 2017. ISSN 1076-9757.
- Radhakrishnan Nagarajan, Marco Scutari, and Sophie Lèbre. Bayesian Networks in R: With Applications in Systems Biology. Springer, 2013.
- Richard E. Neapolitan and Xia Jiang. Artificial Intelligence: With an Introduction to Machine Learning. Chapman and Hall, 2nd edition, 2018.
- P. Netrapalli, S. Banerjee, S. Sanghavi, and S. Shakkottai. Greedy learning of markov network structure. In 2010 48th Annual Allerton Conference on Communication, Control, and Computing (Allerton), pages 1295–1302, Sep. 2010.
- Jose M. Peña. Finding consensus bayesian network structures. J. Artif. Int. Res., 42(1): 661–687, September 2011. ISSN 1076-9757.
- J. Pearl. Probabilistic Reasoning in Intelligent Systems: Networks of Plausible Inference. Morgan Kaufmann Publishers Inc. San Francisco, CA, USA, 1988.
- Judea Pearl. Heuristics: Intelligent Search Strategies for Computer Problem Solving. Addison-Wesley Longman Publishing Co., Inc., Boston, MA, USA, 1984. ISBN 0-201-05594-5.

- J. M. Peña. Learning multivariate regression chain graphs under faithfulness: Addendum. Available at the author's website, 2014a.
- J. M. Peña. Every LWF and AMP chain graph originates from a set of causal models. Symbolic and quantitative approaches to reasoning with uncertainty, Lecture Notes in Comput. Sci., 9161, Lecture Notes in Artificial Intelligence, Springer, Cham, pages 325– 334, 2015.
- J. M. Peña. Reasoning with alternative acyclic directed mixed graphs. *Behaviormetrika*, pages 1–34, 2018a.
- J. M. Peña. Identification of strong edges in AMP chain graphs. In Amir Globerson and Ricardo Silva, editors, *Proceedings of the 34th Conference on Uncertainty in artificial intelligence*, pages 33–42, 2018b.
- J. M. Peña, D. Sonntag, and J. Nielsen. An inclusion optimal algorithm for chain graph structure learning. In Proceedings of the 17th International Conference on Artificial Intelligence and Statistics, pages 778–786, 2014.
- Jose M. Peña. Learning gaussian graphical models of gene networks with false discovery rate control. In Elena Marchiori and Jason H. Moore, editors, *Evolutionary Computation*, *Machine Learning and Data Mining in Bioinformatics*, pages 165–176, 2008.
- Jose M. Peña. Learning AMP chain graphs under faithfulness. In *Proceedings of the Sixth European Workshop on Probabilistic Graphical Models*, pages 251–258, 2012.
- Jose M. Peña. Marginal amp chain graphs. International Journal of Approximate Reasoning, 55(5):1185–1206, 2014b.
- Jose M. Peña. Alternative markov and causal properties for acyclic directed mixed graphs. In Proceedings of the Thirty-Second Conference on Uncertainty in Artificial Intelligence, UAI'16, pages 577–586, Arlington, Virginia, United States, 2016. AUAI Press.
- Jose M. Peña and Manuel Gómez-Olmedo. Learning marginal AMP chain graphs under faithfulness revisited. International Journal of Approximate Reasoning, 68:108 – 126, 2016.
- Joseph Ramsey, Peter Spirtes, and Jiji Zhang. Adjacency-faithfulness and conservative causal inference. In *Proceedings of the Twenty-Second Conference on Uncertainty in Artificial Intelligence*, UAI'06, pages 401–408, Arlington, Virginia, United States, 2006. AUAI Press.
- Pradeep Ravikumar, Martin J. Wainwright, and John D. Lafferty. High-dimensional ising model selection using l1 -regularized logistic regression. Ann. Statist., 38(3):1287–1319, 06 2010. doi: 10.1214/09-AOS691. URL https://doi.org/10.1214/09-AOS691.
- T. S. Richardson. Chain graphs and symmetric associations. In: Jordan M.I. (eds) Learning in Graphical Models. NATO ASI Series (Series D: Behavioural and Social Sciences), vol 89, pages 229–259, 1998.

- T. S. Richardson and P. Spirtes. Ancestral graph markov models. The Annals of Statistics, 30(4):962–1030, 2002.
- A. Roverato and L. La Rocca. On block ordering of variables in graphical modelling. Scandinavian Journal of Statistics, 33(1):65–81, 2006.
- Alberto Roverato. A unified approach to the characterization of equivalence classes of dags, chain graphs with no flags and chain graphs. *Scandinavian Journal of Statistics*, 32(2): 295–312, 2005.
- Marco Scutari. Bayesian network constraint-based structure learning algorithms: Parallel and optimized implementations in the bnlearn r package. *Journal of Statistical Software, Articles*, 77(2):1–20, 2017. ISSN 1548-7660. doi: 10.18637/jss.v077.i02. URL https://www.jstatsoft.org/v077/i02.
- Marco Scutari and Jean-Baptiste Denis. *Bayesian Networks with Examples in R.* Chapman and Hall, 2015.
- Hong Shen and Weifa Liang. Efficient enumeration of all minimal separators in a graph. *Theoretical Computer Science*, 180:169–180, 1997.
- D. Sonntag. Chain Graphs: Interpretations, Expressiveness and Learning Algorithms. PhD thesis, Linköping University, 2016.
- Dag Sonntag and Jose M. Peña. Chain graphs and gene networks. In Arjen Hommersom and Peter J.F. Lucas, editors, Foundations of Biomedical Knowledge Representation: Methods and Applications, pages 159–178. Springer, 2015.
- Dag Sonntag and Jose M. Peña. Chain graph interpretations and their relations revisited. International Journal of Approximate Reasoning, 58:39 – 56, 2015. Special Issue of the Twelfth European Conference on Symbolic and Quantitative Approaches to Reasoning with Uncertainty (ECSQARU 2013).
- P. Spirtes, C. Glymour, and R. Scheines. Causation, Prediction and Search, second ed. MIT Press, Cambridge, MA., 2000.
- M. Studený, A. Roverato, and Š. Štěpánová. Two operations of merging and splitting components in a chain graph. *Kybernetika*, 45(2):208–248, 2009.
- Jin Tian, Azaria Paz, and Judea Pearl. Finding minimal d-separators. Technical report, R-254, 1998.
- Ioannis Tsamardinos, , Laura E. Brown, and Constantin F. Aliferis. The max-min hillclimbing bayesian network structure learning algorithm. *Machine Learning*, 65(1):31–78, Oct 2006.
- Yang Xiang. Probabilistic Reasoning in Multi-Agent Systems: A Graphical Models Approach. Cambridge University Press, New York, NY, USA, 2002.
- Xianchao Xie, Z. Zheng, and Qiang Zhao. Decomposition of structural learning about directed acyclic graphs. *Artificial Intelligence*, 170(4-5):422–439, 2006.