Scheduled Restart Momentum for Accelerated Stochastic Gradient Descent

Bao Wang^{*1} Tan M. Nguyen^{*2} Andrea L. Bertozzi¹ Richard G. Baraniuk^{†2} Stanley J. Osher^{†1}

Abstract

arXiv:2002.10583v1 [cs.LG] 24 Feb 2020

Stochastic gradient descent (SGD) with constant momentum and its variants such as Adam are the optimization algorithms of choice for training deep neural networks (DNNs). Since DNN training is incredibly computationally expensive, there is great interest in speeding up convergence. Nesterov accelerated gradient (NAG) improves the convergence rate of gradient descent (GD) for convex optimization using a specially designed momentum; however, it accumulates error when an inexact gradient is used (such as in SGD), slowing convergence at best and diverging at worst. In this paper, we propose Scheduled Restart SGD (SRSGD), a new NAG-style scheme for training DNNs. SRSGD replaces the constant momentum in SGD by the increasing momentum in NAG but stabilizes the iterations by resetting the momentum to zero according to a schedule. Using a variety of models and benchmarks for image classification, we demonstrate that, in training DNNs, SRSGD significantly improves convergence and generalization; for instance in training ResNet200 for ImageNet classification, SRSGD achieves an error rate of 20.93% vs. the benchmark of 22.13%. These improvements become more significant as the network grows deeper. Furthermore, on both CIFAR and ImageNet, SRSGD reaches similar or even better error rates with fewer training epochs compared to the SGD baseline. We provide code for SRSGD at https://github.com/minhtannguyen/ SRSGD.

1. Introduction

Training many machine learning (ML) models reduces to solving the following finite-sum optimization problem

$$\min_{\boldsymbol{w}} f(\boldsymbol{w}) := \min_{\boldsymbol{w}} \frac{1}{N} \sum_{i=1}^{N} f_i(\boldsymbol{w}), \ \boldsymbol{w} \in \mathbb{R}^d, \quad (1)$$

where $f_i(w) := \mathcal{L}(g(x_i, w), y_i)$ is the loss between the ground-truth label y_i and the prediction by the model $g(\cdot, w)$, parametrized by w. This training loss is typically a cross-entropy loss for classification and a root mean square error for regression. Here $\{x_i, y_i\}_{i=1}^N$ are the training samples, and problem (1) is known as *empirical risk minimization* (ERM). For many practical applications, f(w) is highly non-convex, and $g(\cdot, w)$ is chosen among deep neural networks (DNNs) due to their preeminent performance across various tasks. These deep models are heavily overparametrized and require large amounts of training data. Thus, both N and the dimension of w can scale up to millions or even billions. These complications pose serious computational challenges.

One of the simplest algorithms to solve an ERM such as (1) is gradient descent (GD), which updates w according to:

$$\boldsymbol{w}^{k+1} = \boldsymbol{w}^k - s_k \frac{1}{N} \sum_{i=1}^N \nabla f_i(\boldsymbol{w}^k), \qquad (2)$$

where $s_k > 0$ is the step size at the k-th iteration. Computing $\nabla f(\boldsymbol{w}^k)$ on the entire training set is memory intensive and often cannot fit on devices with limited random access memory (RAM) such as graphics processing units (GPUs) typically used for deep learning. In practice, we instead randomly subsample a small subset of [N] of the size m with $m \ll N$, where $[N] \doteq \{1, 2, \dots, N\}$, to approximate $\nabla f(\boldsymbol{w}^k)$ by the mini-batch gradient $1/m \sum_{j=1}^m \nabla f_{i_j}(\boldsymbol{w}^k)$. This results in the stochastic gradient descent (SGD) update

$$\boldsymbol{w}^{k+1} = \boldsymbol{w}^k - s_k \frac{1}{m} \sum_{j=1}^m \nabla f_{i_j}(\boldsymbol{w}^k).$$
(3)

SGD and its accelerated variants are among the most used optimization algorithms in ML practice (Bottou et al., 2018). These gradient-based algorithms have a number of benefits. Their convergence rate is independent of the dimension of

^{*}Co-first authors[†]Co-last authors ¹Department of Mathematics, University of California, Los Angeles, USA ²Department of Electrical and Computer Engineering, Rice University, Houston, USA. Correspondence to: Bao Wang <wangbaonj@gmail.com>, Tan Nguyen <mn15@rice.edu>.

the underlying problem (Nocedal & Wright, 2006); their computational complexity is low and easy to parallelize, which makes them suitable to large scale and high dimensional problems (Zinkevich et al., 2010; Zhang et al., 2015). They have achieved, so far, the best performance in training DNNs (Goodfellow et al., 2016).

Nevertheless, GD and SGD have convergence issues, especially when the problem is ill-conditioned. There are two common approaches to accelerate GD in ill-conditioned scenarios: adaptive step size (Duchi et al., 2011; Hinton et al.; Zeiler, 2012) and momentum (Polyak, 1964). The integration of both adaptive step size and momentum with SGD led to Adam (Kingma & Ba, 2014), which is one of the most used optimizers for DNNs. Many recent developments have improved Adam (Reddi et al., 2019; Dozat, 2016; Loshchilov & Hutter, 2018; Liu et al., 2019).

GD with constant momentum leverages previous step information to accelerate GD according to:

$$\boldsymbol{v}^{k+1} = \boldsymbol{w}^k - s_k \nabla f(\boldsymbol{w}^k),$$

$$\boldsymbol{w}^{k+1} = \boldsymbol{v}^{k+1} + \mu(\boldsymbol{v}^{k+1} - \boldsymbol{v}^k).$$
 (4)

where $\mu > 0$ is a constant. A similar acceleration can be achieved by the heavy-ball (HB) method (Polyak, 1964). Both momentum update in (4) and HB enjoy the same convergence rate of O(1/k) as GD for convex smooth optimization. A breakthrough due to Nesterov (1983) replaces the constant momentum μ with (k - 1)/(k + 2) (aka, Nesterov accelerated gradient (NAG) momentum), and it can accelerate the convergence rate to $O(1/k^2)$, which is optimal for convex, smooth loss functions (Nesterov, 1983; Su et al., 2014). Jin et al. (2017) showed that NAG can also speed up escaping saddle point. In practice, NAG momentum and its variants such as Katyusha momentum (Allen-Zhu, 2017) can also accelerate GD in nonconvex problems, especially when the underlying loss function is poorly conditioned (Goh, 2017).

However, Devolder et al. (2014) has recently showed that NAG accumulates error when an inexact gradient oracle such as stochastic gradient is used, thereby slowing convergence at best and diverging at worst. Until now, only constant momentum has been successfully used in training DNNs in practice (Sutskever et al., 2013). Since NAG momentum has achieved a much better convergence rate than constant momentum methods with exact gradient oracle, in this paper we study the following question:

Can we leverage NAG momentum to accelerate SGD and improve convergence and generalization in training DNNs?

We answer this question by integrating scheduled restart (SR) NAG momentum (Roulet & d'Aspremont, 2017) with plain SGD. We name the resulting algorithm Scheduled Restart SGD (SRSGD).

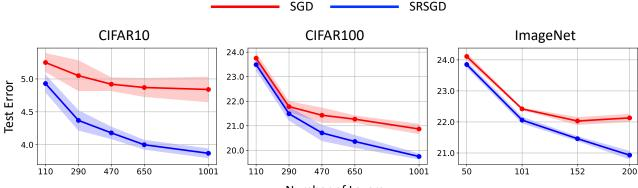
Contributions. In this paper, we propose the first algorithm that leverages the NAG momentum with scheduled restart to accelerate SGD in training DNNs. The major benefits of SRSGD are fourfold:

- SRSGD can significantly speed up DNN training. For image classification, SRSGD can significantly reduce the number of training epochs while preserving or even improving the network's accuracy. In particular, on CI-FAR10/100, the number of training epochs can be reduced by half with SRSGD while on ImageNet the reduction in training epochs ranges from 10 to 30 and increases with the network's depth.
- DNNs trained by SRSGD generalize significantly better than those trained by SGD with constant momentum. The improvement becomes more significant as the network grows deeper as shown in Fig. 1.
- SRSGD reduces overfitting in very deep networks such as ResNet-200 for ImageNet classification, enabling the accuracy to keep increasing with depth.
- SRSGD is *straightforward to implement* and only requires changes in a few lines of the SGD code. There is also no additional computational or memory overhead.

To the best of our knowledge, our paper is the first study of NAG momentum with scheduled restart to accelerate SGD for training DNNs. We focus on deep learning for image classification, in which SGD with momentum is the common choice.

Organization. In Section 2, we review and discuss momentum for accelerating GD in convex smooth optimization. In Section 3, we present scheduled restart NAG momentum to accelerate SGD, namely SRSGD. In Section 4, we verify the efficacy of the proposed SRSGD in training DNNs for image classification on CIFAR and ImageNet. In Section 5, we perform some empirical analysis of SRSGD. In Section 6, we briefly review some more representative works that utilize momentum to accelerate SGD and study the restart techniques in NAG. We end with concluding remarks.

Notation. We denote scalars by lower case letters, vectors by lower case bold face letters, and matrices by upper case bold face letters. For a vector $\boldsymbol{x} = (x_1, \dots, x_d) \in \mathbb{R}^d$, we denote the ℓ_p norm $(p \ge 1)$ of \boldsymbol{x} by $\|\boldsymbol{x}\|_p = \left(\sum_{i=1}^d |x_p|^p\right)^{1/p}$, the ℓ_∞ norm of \boldsymbol{x} by $\|\boldsymbol{x}\|_\infty = \max_{i=1}^d |x_i|$. Given two sequences $\{a_n\}$ and $\{b_n\}$, we write $a_n = O(b_n)$ if there exists a constant $0 < C < +\infty$ such that $a_n \le Cb_n$. We denote the interval a to b (included) as (a, b]. we denote the set $\{1, 2, \dots, m\}$ as [m].



Number of Layers

Figure 1. Error vs. depth of ResNet models trained with SRSGD and the baseline SGD with constant momentum. Advantage of SRSGD continues to grow with depth.

2. Review: Momentum in Gradient Descent

2.1. Gradient Descent

Perhaps the simplest algorithm to solve (1) is GD, which dates back to Cauchy (1847), and it is given in (2). If the objective f(w) is convex and *L*-smooth (i.e., $\|\nabla f(w)\|_2 \le L$), then GD converges with rate O(1/k) by letting $s_k = 1/L$, which is independent of the dimension of w.

2.2. Gradient Descent with Momentum

We can accelerate GD by the HB scheme (5) (Polyak, 1964), which leverages momentum $w_k - w_{k-1}$.

$$\boldsymbol{w}_{k+1} = \boldsymbol{w}_k - s_k \nabla f(\boldsymbol{w}_k) + \mu(\boldsymbol{w}_k - \boldsymbol{w}_{k-1}), \quad (5)$$

where $\mu > 0$ is a constant. Alternatively, we can accelerate GD using the lookahead momentum, which leads to the scheme in (4). Both HB and (4) have the same convergence rate of O(1/k) for solving convex smooth problems. Recently, several variants of (4) have been proposed for DNNs, e.g., Sutskever et al. (2013) and Bengio et al. (2013).

2.3. Nesterov Accelerated Gradient

A groundbreaking result due to Nesterov (1983) replaces the constant μ with (k-1)/(k+2) or (k-1)/(k+n) for any integer $n \ge 2$,¹ resulting in

$$\boldsymbol{v}^{k+1} = \boldsymbol{w}^k - s_k \nabla f(\boldsymbol{w}^k),$$

$$\boldsymbol{w}^{k+1} = \boldsymbol{v}^{k+1} + \frac{k-1}{k+2} (\boldsymbol{v}^{k+1} - \boldsymbol{v}^k).$$
 (6)

This is called the *Nesterov accelerated gradient* (NAG) scheme. With the same step size as GD, NAG achieves a convergence rate $O(1/k^2)$, which is the optimal rate for general convex smooth optimization problems.

2.4. Adaptive Restart NAG

Consider the sequence $\{f(w_k) - f(w^*)\}$ where w^* is the minimum of f(w). The sequences generated by GD and GD with constant momentum (GD + Momentum) will converge monotonically to zero. However, the sequence generated by NAG will converge to zero in an oscillatory way, as illustrated in Fig. 2 (a) when f(w) is a quadratic function. This phenomenon motivates the adaptive restart NAG (ARNAG) (O'donoghue & Candes, 2015)

$$v^{k+1} = w^k - s_k \nabla f(w^k),$$

$$w^{k+1} = v^{k+1} + \frac{m(k) - 1}{m(k) + 2} (v^{k+1} - v^k),$$
(7)

where

$$m(k) = \begin{cases} m(k-1) + 1, & \text{ if } f(\boldsymbol{w}^k) \leq f(\boldsymbol{w}^{k-1}), \\ 1, & \text{ otherwise.} \end{cases}$$

Roulet & d'Aspremont (2017) showed that, under an extra sharpness assumption, AR can accelerate NAG to a linear convergence rate in certain circumstances.

2.5. Scheduled Restart NAG

SR is another strategy to restart NAG. We first divide the total iterations (0,T] (integers only) into a few intervals $\{I_i\}_{i=1}^m = (T_{i-1},T_i]$, such that $(0,T] = \bigcup_{i=1}^m I_i$. In each I_i , we restart the momentum after F_i iterations as follows:

$$\boldsymbol{v}^{k+1} = \boldsymbol{w}^k - s_k \nabla f(\boldsymbol{w}^k),$$

$$\boldsymbol{w}^{k+1} = \boldsymbol{v}^{k+1} + \frac{(k \mod F_i)}{(k \mod F_i) + 3} (\boldsymbol{v}^{k+1} - \boldsymbol{v}^k).$$
 (8)

Again, Roulet & d'Aspremont (2017) showed that, under an extra sharpness assumption, SR can also accelerate NAG to a linear convergence rate in certain circumstances.

¹This is taken from Su et al. (2014).

Scheduled Restart Momentum for Accelerated Stochastic Gradient Descent

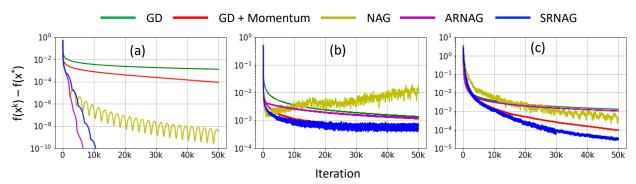


Figure 2. Comparison between different schemes in optimizing the quadratic function f(x) in (9) with (a) exact gradient, (b) gradient with constant variance Gaussian noise, and (c) gradient with decaying variance Gaussian noise. NAG, ARNAG, and SRNAG can speed up convergence remarkably when exact gradient is used. However, SRNAG is more robust to noisy gradient than NAG and ARNAG.

2.6. Case Study - Quadratic Function

Consider the following quadratic optimization²

$$f(\boldsymbol{x}) = \frac{1}{2} \boldsymbol{x}^T \mathbf{L} \boldsymbol{x} - \boldsymbol{x}^T \boldsymbol{b}, \qquad (9)$$

where

$$\mathbf{L} = \begin{pmatrix} 2 & -1 & 0 & \cdots & 0 & -1 \\ -1 & 2 & -1 & 0 & \cdots & 0 \\ \cdots & \cdots & \cdots & \cdots & \cdots & \cdots \\ 0 & \cdots & 0 & -1 & 2 & -1 \\ -1 & 0 & \cdots & 0 & -1 & 2 \end{pmatrix}_{d \times d}$$

and **b** is a *d*-dimensional vector whose first entry is 1 and all the other entries are 0. It is easy to see that f(x) is convex with Lipschitz constant 4. In particular, we set d = 1K.

We run T = 50K iterations with step size 1/4. In SR-NAG, we restart, i.e., we set the momentum to 0, after every 1K iterations. As shown in Fig. 2 (a), GD + Momentum converges faster than GD, while NAG speeds up GD + Momentum dramatically and converges to the minimum in an oscillatory fashion. Both AR and SR accelerate NAG significantly.

3. Scheduled Restart SGD (SRSGD)

Computing exact gradients for the ERM problem in (1) can be computational costly and memory intensive, especially when the training set is large. In many practical applications, such as training DNNs, the SGD update in (3) is used instead. We will first analyze whether NAG and restart techniques can still speed up convergence when stochastic gradient or other types of inexact gradient are used. Then we formulate our new SRSGD as a solution to accelerate convergence using NAG momentum in inexact oracle settings, which includes SGD update.

3.1. Gradient Descent with Inexact Oracle

Devolder et al. (2014) defines a special type of inexact gradient oracle for convex smooth optimization as follows.

Definition 1 (δ -Inexact Oracle) (Devolder et al., 2014) For a convex L-smooth function $f : \mathbb{R}^d \to \mathbb{R}$. For $\forall x \in \mathbb{R}^d$ and exact first-order oracle returns a pair $(f(x), \nabla f(x)) \in \mathbb{R} \times \mathbb{R}^d$ so that for $\forall y \in \mathbb{R}^d$ we have

$$0 \leq f(\boldsymbol{y}) - \left(f(\boldsymbol{x}) + \langle
abla f(\boldsymbol{x}), \boldsymbol{y} - \boldsymbol{x}
angle
ight) \leq rac{L}{2} \| \boldsymbol{x} - \boldsymbol{y} \|_2^2.$$

A δ -inexact oracle returns a pair $(f^{\delta}(\boldsymbol{x}), \nabla f^{\delta}(\boldsymbol{x})) \in \mathbb{R} \times \mathbb{R}^{d}$ so that $\forall \boldsymbol{y} \in \mathbb{R}^{d}$ we have

$$0 \leq f(\boldsymbol{y}) - \left(f^{\delta}(\boldsymbol{x}) + \langle \nabla f^{\delta}(\boldsymbol{x}), \boldsymbol{y} - \boldsymbol{x} \rangle\right) \leq \frac{L}{2} \|\boldsymbol{x} - \boldsymbol{y}\|_{2}^{2} + \delta.$$

We have the following convergence results of GD and NAG under a δ -Inexact Oracle for convex smooth optimization.

Theorem 1 (Devolder et al., 2014)³ Consider

min
$$f(\boldsymbol{x}), \ \boldsymbol{x} \in \mathbb{R}^d$$
,

where $f(\mathbf{x})$ is convex and L-smooth. Given access to δ inexact oracle, GD with step size 1/L returns a point \mathbf{x}^k after k steps so that

$$f(\boldsymbol{x}^k) - f^* \le O\left(\frac{L}{k}\right) + \delta.$$

On the other hand, NAG, with step size 1/L returns

$$f(\boldsymbol{x}^k) - f^* \le O\left(\frac{L}{k^2}\right) + O(k\delta).$$

Theorem 1 says that NAG is not robust to a δ -inexact gradient. We will study the numerical behavior of a variety of first-order algorithms for convex smooth optimizations with different inexact gradients.

²We take this example from Hardt (2014).

³We adopt the result from Hardt (2014).

Constant Variance Gaussian Noise: We consider the inexact oracle where the true gradient is contaminated with a Gaussian noise $\mathcal{N}(0, 0.001^2)$. We run 50K iterations of different algorithms. For SRNAG, we restart after every 200 iterations. Fig. 2 (b) shows the iteration vs. optimal gap, $f(\mathbf{x}^k) - f(\mathbf{x}^*)$, with \mathbf{x}^* being the minimum. NAG with the inexact gradient due to constant variance noise does not converge. GD performs almost the same as ARNAG asymptotically, because ARNAG restarts too often and almost degenerates into GD. GD with constant momentum outperforms the three schemes above, and SRNAG slightly outperforms GD with constant momentum.

Decaying Variance Gaussian Noise: Again, consider minimizing (9) with the same experimental setting as before except that $\nabla f(x)$ was now contaminated with a decaying Gaussian noise $\mathcal{N}(0, (\frac{0.1}{\lfloor t/100 \rfloor + 1})^2)$. For SRNAG, we restart every 200 iterations in the first 10k iterations, and restart every 400 iterations in the remaining 40K iterations. Fig. 3 (c) shows the iteration vs. optimal gap by different schemes. ARNAG still performs almost the same as GD. The path of NAG is oscillatory. GD with constant momentum again outperforms the previous three schemes. Here SRNAG significantly outperforms all the other schemes.

Logisitic Regression for MNIST Classification: We apply the above schemes with stochastic gradient to train a logistic regression model for MNIST classification (LeCun & Cortes, 2010). We consider five different schemes, namely, SGD, SGD + (constant) momentum, NAG with stochastic gradient (NASGD), adaptive restart NAG with stochastic gradient (ARSGD), and SR NAG with stochastic gradient (SRSGD). In ARSGD, we perform restart based on the loss value of the mini-batch training data. In SRSGD, we restart the NAG momentum after every 10 iterations. We train the logistic regression model with a ℓ_2 weight decay of 10^{-4} by running 20 epochs using different schemes with batch size of 128. The step sizes for all the schemes are set to 0.01. Fig. 3 plots the training loss vs. iteration. In this case, NASGD does not converge, and SGD with momentum does not speed up SGD. ARSGD's performance is on par with SGD's. Again, SRSGD gives the best performance with the smallest training loss among these five schemes.

Based on the results from our case study, we conclude that SR can improve the performance of NAG with inexact gradients. This motivates us to leverage NAG momentum with scheduled restart to accelerate SGD, which leads to our SRSGD method, which is applicable to highly non-convex non-smooth problem such as training DNNs.

3.2. SRSGD

We now formulate SRSGD. Considering the finite-sum optimization in (1), SRSGD simply replaces $\nabla f(w)$ with the

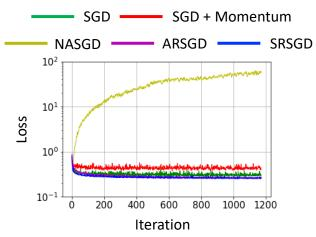


Figure 3. Training loss comparison between different schemes in training logistic regression for MNIST classification. NASGD is not robust to noisy gradient, ARSGD almost degenerates to SGD, and SRSGD performs the best in this case.

stochastic gradient

$$\boldsymbol{v}^{k+1} = \boldsymbol{w}^{k} - s_{k} \frac{1}{m} \sum_{j=1}^{m} \nabla f_{i_{j}}(\boldsymbol{w}^{k}),
\boldsymbol{w}^{k+1} = \boldsymbol{v}^{k+1} + \frac{(k \mod F_{i})}{(k \mod F_{i}) + 3} (\boldsymbol{v}^{k+1} - \boldsymbol{v}^{k}),$$
(10)

where m is the batch size and F_i is the restart frequency used in the interval I_i . F_i and I_i are previously defined in 2.5. We emphasize that SRSGD leverages NAG-style momentum to accelerate convergence. We implemented SRSGD in PyTorch (Paszke et al., 2019) and Keras (Chollet et al., 2015), by changing just a few lines at the top of the existing SGD optimizer. We provide a snippet of SRSGD code in the Appendix.

4. Experimental Results

We evaluate SRSGD on a variety of deep learning benchmarks for image classification, including CIFAR10, CI-FAR100, and ImageNet. In all experiments, we show the advantage of SRSGD over the well-calibrated SGD baselines with a constant momentum of 0.9 and decreasing learning rate at certain epochs. We fine tune the SGD baselines to obtain the best performance, and we then adopt the same set of parameters for training with SRSGD. In the SRSGD experiments, we tune the restart frequencies on small DNNs and apply the tuned restart frequencies to large DNNs.

4.1. CIFAR10 and CIFAR100

We summarize our results for CIFAR in Table 1 and 2. We also explore two different restarting frequency schedules for SRSGD: *linear* and *exponential* schedule. These schedules are governed by two parameters: the initial restarting frequency F_1 and the growth rate r. In both scheduling

Table 1. Classification test error (%) on CIFAR10 using the SGD baseline and SRSGD. We report the results of SRSGD with two different restarting schedules: linear and exponential. The numbers of iterations after which we restart the momentum in the linear schedule are 30, 60, 90, 120 for the 1st, 2nd, 3rd, and 4th learning rate. Those numbers for the exponential schedule are 40, 50, 63, 78. We also include the reported baseline results from (He et al., 2016b) (in parentheses) in addition to our reproduced results.

Network	# Params	SGD (baseline)	SRSGD (linear)	SRSGD (exponential)	Improvement(linear/exponential)
Pre-ResNet-110	1.1M	$5.25 \pm 0.14 (6.37)$	4.93 ± 0.13	5.00 ± 0.47	0.32 /0.25
Pre-ResNet-290	3.0M	5.05 ± 0.23	4.37 ± 0.15	4.50 ± 0.18	0.68 /0.55
Pre-ResNet-470	4.9M	4.92 ± 0.10	4.18 ± 0.09	4.49 ± 0.19	0.74 /0.43
Pre-ResNet-650	6.7M	4.87 ± 0.14	4.00 ± 0.07	4.40 ± 0.13	0.87 /0.47
Pre-ResNet-1001	10.3M	$4.84 \pm 0.19 (4.92)$	3.87 ± 0.07	4.13 ± 0.10	0.97 /0.71

Table 2. Classification test error (%) on CIFAR100 using the SGD baseline and SRSGD. We report the results of SRSGD with two different restarting schedules: linear and exponential. The numbers of iterations after which we restart the momentum in the linear schedule are 50, 100, 150, 200 for the 1st, 2nd, 3rd, and 4th learning rate. Those numbers for the exponential schedule are 45, 68, 101, 152. We also include the reported baseline results from (He et al., 2016b) (in parentheses) in addition to our reproduced results.

Network	# Params	SGD (baseline)	SRSGD (linear)	SRSGD (exponential)	Improvement(linear/exponential)
Pre-ResNet-110	1.2M	23.75 ± 0.20	23.49 ± 0.23	23.50 ± 0.39	0.26 /0.25
Pre-ResNet-290	3.0M	21.78 ± 0.21	21.49 ± 0.27	21.58 ± 0.20	0.29 /0.20
Pre-ResNet-470	4.9M	21.43 ± 0.30	20.71 ± 0.32	20.64 ± 0.18	0.72/ 0.79
Pre-ResNet-650	6.7M	21.27 ± 0.14	20.36 ± 0.25	20.41 ± 0.21	0.91 /0.86
Pre-ResNet-1001	10.4M	$20.87 \pm 0.20 (22.71)$	19.75 ± 0.11	19.53 ± 0.19	1.12/ 1.34

schemes, during training, the restarting frequency at the 1st learning rate is set to F_1 . Then the restarting frequency at the (k + 1)-th learning rate is determined by:

$$F_{k+1} = \begin{cases} F_1 \times r^k, & \text{exponential schedule} \\ F_1 \times (1 + (r-1) \times k), & \text{linear schedule.} \end{cases}$$

We have conducted a hyper-parameter search for F_1 and r for both scheduling schemes. For CIFAR10, $(F_1 = 40, r = 1.25)$ and $(F_1 = 30, r = 2)$ are good initial restarting frequencies and growth rates for the exponential and linear schedules, respectively. For CIFAR100, those values are $(F_1 = 45, r = 1.5)$ for the exponential schedule and $(F_1 = 50, r = 2)$ for the linear schedule.

Improvement in Accuracy Increases with Depth: We observe that the linear schedule of restarting frequency yields better test error on CIFAR than the exponential schedule for most of the models except for Pre-ResNet-470 and Pre-ResNet-1001 on CIFAR100 (see Table 1 and 2). SRSGD with either linear or exponential schedule for restarting frequency outperforms the SGD baseline. Furthermore, the advantage of SRSGD over SGD is greater for deeper networks. This observation holds strictly when using the linear schedule (see Fig. 1) and is overall true when using the exponential schedule with only a few exceptions.

Faster Convergence Reduces the Training Time by Half: SRSGD also converges faster than the SGD baseline. This is expected since we have observed that SRSGD can avoid the error accumulation with inexact oracle and converges

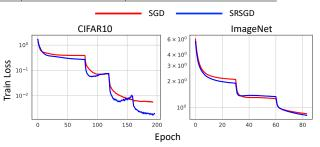


Figure 4. Training loss vs. training epoch of ResNet models trained with SRSGD (blue) and the SGD baseline with momentum (red).

faster than SGD + Momentum in our MNIST case study in Section 3. For CIFAR, Fig. 4 (left) shows that SRSGD yields smaller training loss than SGD during the training. Interestingly, SRSGD converges very quickly to good loss values at the 2nd and 3rd learning rate. This suggests that the model can be trained with SRSGD in many fewer epochs compared to SGD while achieving similar error rate.

Our numerical results in Table 3 confirm the hypothesis above. We train Pre-ResNet models with SRSGD *in only* 100 epochs, decreasing the learning rate by a factor of 10 at the 80th, 90th, and 95th epoch while using the same linear schedule for restarting frequency as before with $(F_1 = 30, r = 2)$ for CIFAR10 and $(F_1 = 50, r = 2)$ for CIFAR100. We compare the test error of the trained models with those trained by the SGD baseline in 200 epochs. We observe that SRSGD trainings consistently yield lower test errors than SGD except for the case of Pre-ResNet-110 even though *the number of training epochs of our method* Table 3. Comparison of classification errors on CIFAR10/100 (%) between SRSGD training *with only 100 epochs* and SGD baseline training with 200 epochs. Using only half the number of training epochs, SRSGD achieves comparable results to SGD.

CIFAR10					
Network	SRSGD	Improvement over			
		SGD baseline			
Pre-ResNet-110	5.43 ± 0.18	-0.18			
Pre-ResNet-290	4.83 ± 0.11	0.22			
Pre-ResNet-470	4.64 ± 0.17	0.28			
Pre-ResNet-650	4.43 ± 0.14	0.44			
Pre-ResNet-1001	4.17 ± 0.20	0.67			
Pre-ResNet-110	$5.25\pm0.10~(110~{\rm epochs})$	0.00			
	CIFAR100				
Network	SRSGD	Improvement over			
		SGD baseline			
Pre-ResNet-110	23.85 ± 0.19	-0.10			
Pre-ResNet-290	21.77 ± 0.43	0.01			
Pre-ResNet-470	21.42 ± 0.19	0.01			
Pre-ResNet-650	21.04 ± 0.20	0.23			
Pre-ResNet-1001	20.27 ± 0.11	0.60			
Pre-ResNet-110	23.73 ± 0.23 (140 epochs)	0.02			

is only half of the number of training epochs required by SGD. For Pre-ResNet-110, SRSGD training in 110 epochs with learning rate decreased at the 80th, 90th, and 100th epoch achieves the same error rate as the 200-epoch SGD training on CIFAR10. On CIFAR100, SRSGD training for Pre-ResNet-110 needs 140 epochs with learning rate decreased at the 80th, 100th and 120th epoch to achieve an 0.02% improvement in error rate over the 200-epoch SGD.

4.2. ImageNet

Next we discuss our experimental results on the 1000-way ImageNet classification task (Russakovsky et al., 2015). We conduct our ImageNet experiments on ResNet-50, 101, 152, and 200 with 5 different seeds. We use the official Pytorch implementation⁴ for all of our ResNet models (Paszke et al., 2019). Following common practice, we train each model for 90 epochs and decrease the learning rate by a factor of 10 at the 30th and 60th epoch. We use an initial learning rate of 0.1, momentum value of 0.9, and weight decay value of 0.0001. Additional details are given in the Appendix.

We report single crop validation errors of ResNet models trained with SGD and SRSGD on ImageNet in Table 4. In contrast to our CIFAR experiments, we observe that for ResNets trained on ImageNet with SRSGD, linearly decreasing the restarting frequency to 1 at the last learning rate (i.e., after the 60th epoch) helps improve the generalization of the models. Thus, in our experiments, we set the restarting frequency to a linear schedule until epoch 60. From epoch 60 to 90, the restarting frequency is linearly decreased to 1. We use $(F_1 = 40, r = 2)$.

Advantage of SRSGD continues to grow with depth: Similar to the CIFAR experiments, we observe that SRSGD outperforms the SGD baseline for all ResNet models that we study. As shown in Fig. 1, *the advantage of SRSGD over SGD grows with network depth*, just as in our CIFAR experiments with Pre-ResNet architectures.

Avoiding Overfitting in ResNet-200: ResNet-200 is an interesting model that demonstrates that *SRSGD is better than the SGD baseline at avoiding overfitting.*⁵ The ResNet-200 trained with SGD has a top-1 error of 22.18%, higher than the ResNet-152 trained with SGD, which achieves a top-1 error of 21.9% (see Table 4). As pointed out in (He et al., 2016b), it is because ResNet-200 suffers from overfitting. The ResNet-200 trained with our SRSGD has a top-1 error of 21.08%, which is 1.1% lower than the ResNet-200 trained with the SGD baseline and also lower than the ResNet-152 trained with both SRSGD and SGD, an improvement by 0.21% and 0.82%, respectively.

Training ImageNet in Fewer Number of Epochs: As in the CIFAR experiments, we note that when training on ImageNet, SRSGD converges faster than SGD at the first and last learning rate while quickly reaching a good loss value at the second learning rate (see Fig. 4). This observation suggests that ResNets can be trained with SRSGD in fewer epochs while still achieving comparable error rates to the same models trained by the SGD baseline using all 90 epochs. We summarize the results in Table 5. On ImageNet, we note that SRSGD helps reduce the number of training epochs for very deep networks (ResNet-101,152,200). For smaller networks like ResNet-50, training with fewer epochs slightly decreases the accuracy.

5. Empirical Analysis

at

5.1. Error Rate vs. Reduction in Epochs

We find that SRSGD training using fewer epochs yield comparable error rate to both the SGD baseline and the SRSGD full training with 200 epochs on CIFAR. We conduct an ablation study to understand the impact of reducing the number of epochs on the final error rate when training with SRSGD on CIFAR10 and ImageNet. In the CIFAR10 experiments, we reduce the number of epochs from 15 to 90 while in the ImageNet experiments, we reduce the number of epochs from 10 to 30. We summarize our results in Fig. 5

⁴Implementation available https://github.com/pytorch/examples/tree/master/imagenet

⁵By overfitting, we mean that the model achieves low training error but high test error.

Table 4. Single crop validation errors (%) on ImageNet of ResNets trained with SGD baseline and SRSGD. We report the results of SRSGD with the increasing restarting frequency in the first two learning rates. In the last learning rate, the restarting frequency is linearly decreased from 70 to 1. For baseline results, we also include the reported single-crop validation errors (He et al., 2016c) (in parentheses).

Network	# Params	SGI	SRSGD		Improvement		
		top-1	top-5	top-1	top-5	top-1	top-5
ResNet-50	25.56M	$24.11 \pm 0.10 \ (24.70)$	$7.22 \pm 0.14 (7.80)$	23.85 ± 0.09	7.10 ± 0.09	0.26	0.12
ResNet-101	44.55M	$22.42\pm 0.03(23.60)$	$6.22 \pm 0.01 \ (7.10)$	22.06 ± 0.10	6.09 ± 0.07	0.36	0.13
ResNet-152	60.19M	$22.03 \pm 0.12 (23.00)$	$6.04 \pm 0.07 \ (6.70)$	21.46 ± 0.07	5.69 ± 0.03	0.57	0.35
ResNet-200	64.67M	22.13 ± 0.12	6.00 ± 0.07	20.93 ± 0.13	5.57 ± 0.05	1.20	0.43

Table 5. Comparison of single crop validation errors on ImageNet (%) between SRSGD training *with fewer epochs* and SGD training with full 90 epochs.

Network	SRSGD	Epoch	Improvement
		Reduction	over SGD
ResNet-50	24.30 ± 0.21	10	-0.19
ResNet-101	22.32 ± 0.06	10	0.1
ResNet-152	21.79 ± 0.07	15	0.24
ResNet-200	21.92 ± 0.17	30	0.21

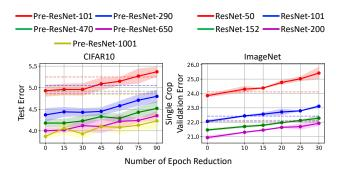


Figure 5. Test error vs. number of epoch reduction in CIFAR10 and ImageNet training. The dashed lines are test errors of the SGD baseline. For CIFAR, SRSGD training with fewer epochs can achieve comparable results to SRSGD training with full 200 epochs. For ImageNet, training with less epochs slightly decreases the performance of SRSGD but still achieves comparable results to the SGD baseline training.

and provide detailed results in the Appendix. For CIFAR10, we can train with 30 epochs less while still maintaining a comparable error rate to the full SRSGD training, and with a better error rate than the SGD baseline. For ImageNet, SRSGD training with fewer epochs decreases the accuracy but still obtains comparable results to the 90-epoch SGD baseline as shown in Table 5.

5.2. Impact of Restarting Frequency

We examine the impact of restarting frequency on the network training. We choose a case study of training Pre-ResNet-290 on CIFAR10 using SRSGD with a linear schedule scheme for the restarting frequency. We fix the growth

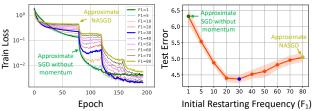


Figure 6. Training loss and test error of Pre-ResNet-290 trained on CIFAR10 with different initial restarting frequencies F_1 (linear schedule). SRSGD with small F_1 approximates SGD without momentum, while SRSGD with large F_1 approximates NASGD.

rate r = 2 and vary the initial restarting frequency F_1 from 1 to 80 in increments of 10. As shown in Fig. 6, SRSGD with large F_1 , e.g. $F_1 = 80$, approximates NASGD (yellow). As discussed in Section 3, it suffers from error accumulation due to stochastic gradients and converges slowly. SRSGD with small F_1 , e.g. $F_1 = 1$, approximates SGD without momentum (green). It converges faster initially but reaches a worse local minimum (i.e. greater loss). Typical SRSGD (blue) converges faster than NASGD and to a better local minimum than both NASGD and SGD without momentum. It also achieves the best test error.

6. Additional Related Work

Momentum has long been used to accelerate SGD. (Sutskever et al., 2013) showed that SGD with scheduled momentum and a well-designed initialization can deal with the curvature issues in training DNNs and enable the trained models to generalize well. (Kingma & Ba, 2014; Dozat, 2016) integrated momentum with adaptive step size to accelerate SGD. These works all leverage constant momentum, while our work utilizes NAG momentum with restart.

AR and SR have been used to accelerate NAG with exact gradient (Nemirovskii & Nesterov, 1985; Nesterov, 2013; Iouditski & Nesterov, 2014; Lin & Xiao, 2014; Renegar, 2014; Freund & Lu, 2018; Roulet et al., 2015; O'donoghue & Candes, 2015; Giselsson & Boyd, 2014; Su et al., 2014). These studies of restart NAG momentum are for convex optimization with exact gradient. Our work focuses on SGD for nonconvex optimization. Many efforts have also been devoted to accelerating first-order algorithms with noise-corrupted gradients (Cohen et al., 2018; Aybat et al., 2018).

7. Conclusions

We propose the Scheduled Restart SGD (SRSGD), with two major changes from the widely used SGD with constant momentum (without ambiguity we call it SGD). First, we replace the momentum in SGD with the increasing momentum in Nesterov accelerated gradient (NAG). Second, we restart the momentum according to a schedule to prevent error accumulation when the stochastic gradient is used. For image classification, SRSGD can significantly improve the accuracy of the trained DNNs. Also, compared to the SGD baseline, SRSGD requires fewer training epochs to reach to the same trained model's accuracy. There are numerous avenues for future work: 1) deriving the optimal restart scheduling and the corresponding convergence rate of SRSGD, 2) integrating the scheduled restart NAG momentum with adaptive learning rate algorithms, e.g. Adam, and 3) integrating SRSGD with optimizers that remove noise on the fly, e.g., Laplacian smoothing SGD (Osher et al., 2018).

References

- Allen-Zhu, Z. Katyusha: The first direct acceleration of stochastic gradient methods. *The Journal of Machine Learning Research*, 18(1):8194–8244, 2017.
- Aybat, N. S., Fallah, A., Gurbuzbalaban, M., and Ozdaglar, A. Robust accelerated gradient methods for smooth strongly convex functions. *arXiv preprint arXiv:1805.10579*, 2018.
- Bengio, Y., Boulanger-Lewandowski, N., and Pascanu, R. Advances in optimizing recurrent networks. In 2013 IEEE International Conference on Acoustics, Speech and Signal Processing, pp. 8624–8628. IEEE, 2013.
- Bottou, L., Curtis, F. E., and Nocedal, J. Optimization methods for large-scale machine learning. *Siam Review*, 60(2):223–311, 2018.
- Cauchy, A. Méthode générale pour la résolution des systemes d'équations simultanées. *Comp. Rend. Sci. Paris*, 1847.

Chollet, F. et al. Keras. https://keras.io, 2015.

- Cohen, M. B., Diakonikolas, J., and Orecchia, L. On acceleration with noise-corrupted gradients. *arXiv preprint arXiv:1805.12591*, 2018.
- Devolder, O., Glineur, F., and Nesterov, Y. First-order methods of smooth convex optimization with inexact oracle. *Mathematical Programming*, 146(1-2):37–75, 2014.
- Dozat, T. Incorporating nesterov momentum into adam. 2016.
- Duchi, J., Hazan, E., and Singer, Y. Adaptive subgradient methods for online learning and stochastic optimization. *Journal of machine learning research*, 12(Jul):2121– 2159, 2011.
- Freund, R. M. and Lu, H. New computational guarantees for solving convex optimization problems with first order methods, via a function growth condition measure. *Mathematical Programming*, 170(2):445–477, 2018.
- Giselsson, P. and Boyd, S. Monotonicity and restart in fast gradient methods. In *53rd IEEE Conference on Decision and Control*, pp. 5058–5063. IEEE, 2014.
- Goh, G. Why momentum really works. *Distill*, 2(4):e6, 2017.
- Goodfellow, I., Bengio, Y., and Courville, A. *Deep learning*. MIT press, 2016.

- Hardt, M. Robustness versus acceleration. http://blog.mrtz. org/2014/08/18/robustness-versus-acceleration.html, 2014.
- He, K., Zhang, X., Ren, S., and Sun, J. Deep residual learning for image recognition. In *Proceedings of the IEEE conference on computer vision and pattern recognition*, pp. 770–778, 2016a.
- He, K., Zhang, X., Ren, S., and Sun, J. Identity mappings in deep residual networks. In *European conference on computer vision*, pp. 630–645. Springer, 2016b.
- He, K., Zhang, X., Ren, S., and Sun, J. Deep residual networks. https://github.com/KaimingHe/ deep-residual-networks, 2016c.
- Hinton, G., Srivastava, N., and Swersky, K. Neural networks for machine learning lecture 6a overview of mini-batch gradient descent.
- Huang, W. R., Emam, Z., Goldblum, M., Fowl, L., Terry, J. K., Huang, F., and Goldstein, T. Understanding generalization through visualizations. *arXiv preprint arXiv:1906.03291*, 2019.
- Iouditski, A. and Nesterov, Y. Primal-dual subgradient methods for minimizing uniformly convex functions. *arXiv preprint arXiv:1401.1792*, 2014.
- Jin, C., Netrapalli, P., and Jordan, M. I. Accelerated gradient descent escapes saddle points faster than gradient descent. *arXiv preprint arXiv:1711.10456*, 2017.
- Kingma, D. P. and Ba, J. Adam: A method for stochastic optimization. *arXiv preprint arXiv:1412.6980*, 2014.
- Krizhevsky, A., Hinton, G., et al. Learning multiple layers of features from tiny images. 2009.
- LeCun, Y. and Cortes, C. MNIST handwritten digit database. 2010. URL http://yann.lecun.com/exdb/mnist/.
- Lin, Q. and Xiao, L. An adaptive accelerated proximal gradient method and its homotopy continuation for sparse optimization. In *International Conference on Machine Learning*, pp. 73–81, 2014.
- Liu, L., Jiang, H., He, P., Chen, W., Liu, X., Gao, J., and Han, J. On the variance of the adaptive learning rate and beyond. *arXiv preprint arXiv:1908.03265*, 2019.
- Liu, L., Jiang, H., He, P., Chen, W., Liu, X., Gao, J., and Han, J. On the variance of the adaptive learning rate and beyond. In *International Conference on Learning Representations*, 2020. URL https://openreview.net/forum?id= rkgz2aEKDr.

- Loshchilov, I. and Hutter, F. Fixing weight decay regularization in adam. 2018.
- Maaten, L. v. d. and Hinton, G. Visualizing data using t-sne. *Journal of machine learning research*, 9(Nov): 2579–2605, 2008.
- Nemirovskii, A. S. and Nesterov, Y. E. Optimal methods of smooth convex minimization. USSR Computational Mathematics and Mathematical Physics, 25(2):21–30, 1985.
- Nesterov, Y. Gradient methods for minimizing composite functions. *Mathematical Programming*, 140(1):125–161, 2013.
- Nesterov, Y. E. A method for solving the convex programming problem with convergence rate o (1/k²). In *Dokl. akad. nauk Sssr*, volume 269, pp. 543–547, 1983.
- Nocedal, J. and Wright, S. *Numerical optimization*. Springer Science & Business Media, 2006.
- Osher, S., Wang, B., Yin, P., Luo, X., Barekat, F., Pham, M., and Lin, A. Laplacian smoothing gradient descent. *arXiv* preprint arXiv:1806.06317, 2018.
- O'donoghue, B. and Candes, E. Adaptive restart for accelerated gradient schemes. *Foundations of computational mathematics*, 15(3):715–732, 2015.
- Paszke, A., Gross, S., Massa, F., Lerer, A., Bradbury, J., Chanan, G., Killeen, T., Lin, Z., Gimelshein, N., Antiga, L., et al. Pytorch: An imperative style, high-performance deep learning library. In *Advances in Neural Information Processing Systems*, pp. 8024–8035, 2019.
- Polyak, B. T. Some methods of speeding up the convergence of iteration methods. USSR Computational Mathematics and Mathematical Physics, 4(5):1–17, 1964.
- Reddi, S. J., Kale, S., and Kumar, S. On the convergence of adam and beyond. *arXiv preprint arXiv:1904.09237*, 2019.
- Renegar, J. Efficient first-order methods for linear programming and semidefinite programming. arXiv preprint arXiv:1409.5832, 2014.
- Roulet, V. and d'Aspremont, A. Sharpness, restart and acceleration. In Advances in Neural Information Processing Systems, pp. 1119–1129, 2017.
- Roulet, V., Boumal, N., and d'Aspremont, A. Computational complexity versus statistical performance on sparse recovery problems. *arXiv preprint arXiv:1506.03295*, 2015.

- Russakovsky, O., Deng, J., Su, H., Krause, J., Satheesh, S., Ma, S., Huang, Z., Karpathy, A., Khosla, A., Bernstein, M., et al. Imagenet large scale visual recognition challenge. *International journal of computer vision*, 115(3): 211–252, 2015.
- Su, W., Boyd, S., and Candes, E. A differential equation for modeling nesterov's accelerated gradient method: Theory and insights. In *Advances in Neural Information Processing Systems*, pp. 2510–2518, 2014.
- Sutskever, I., Martens, J., Dahl, G., and Hinton, G. On the importance of initialization and momentum in deep learning. In *International conference on machine learning*, pp. 1139–1147, 2013.
- Wold, S., Esbensen, K., and Geladi, P. Principal component analysis. *Chemometrics and intelligent laboratory* systems, 2(1-3):37–52, 1987.
- Yang, W. Pytorch classification. https://github.com/ bearpaw/pytorch-classification, 2017.
- Zeiler, M. D. Adadelta: an adaptive learning rate method. *arXiv preprint arXiv:1212.5701*, 2012.
- Zhang, S., Choromanska, A. E., and LeCun, Y. Deep learning with elastic averaging sgd. In Advances in neural information processing systems, pp. 685–693, 2015.
- Zinkevich, M., Weimer, M., Li, L., and Smola, A. J. Parallelized stochastic gradient descent. In Advances in neural information processing systems, pp. 2595–2603, 2010.

Scheduled Restart Momentum for Accelerated Stochastic Gradient Descent (Supplementary Materials)

A. Datasets and Implementation Details

A.1. CIFAR

The CIFAR10 and CIFAR100 datasets (Krizhevsky et al., 2009) consist of 50K training images and 10K test images from 10 and 100 classes, respectively. Both training and test data are color images of size 32×32 . We run our CIFAR experiments on Pre-ResNet-110, 290, 470, 650, and 1001 with 5 different seeds (He et al., 2016b). We train each model for 200 epochs with batch size of 128 and initial learning rate of 0.1, which is decayed by a factor of 10 at the 80th, 120th, and 160th epoch. The weight decay rate is 5×10^{-5} and the momentum for the SGD baseline is 0.9. Random cropping and random horizontal flipping are applied to training data. Our code is modified based on the Pytorch classification project (Yang, 2017),⁶ which was also used by Liu et al. (2020). We provide the restarting frequencies for the exponential and linear scheme for CIFAR10 and CIFAR100 in Table 6 below. Using the same notation as in the main text, we denote F_i as the restarting frequency at the *i*-th learning rate.

Table 6. Restarting frequencies for CIFAR10 and CIFAR100 experiments

	CIFAR10	CIFAR100
Linear schedule	$F_1 = 30, F_2 = 60, F_3 = 90, F_4 = 120 \ (r = 2)$	$F_1 = 50, F_2 = 100, F_3 = 150, F_4 = 200 \ (r = 2)$
Exponential schedule	$F_1 = 40, F_2 = 50, F_3 = 63, F_4 = 78 \ (r = 1.25)$	$F_1 = 45, F_2 = 68, F_3 = 101, F_4 = 152 \ (r = 1.50)$

A.2. ImageNet

The ImageNet dataset contains roughly 1.28 million training color images and 50K validation color images from 1000 classes (Russakovsky et al., 2015). We run our ImageNet experiments on ResNet-50, 101, 152, and 200 with 5 different seeds. Following He et al. (2016a;b), we train each model for 90 epochs with a batch size of 256 and decrease the learning rate by a factor of 10 at the 30th and 60th epoch. The initial learning rate is 0.1, the momentum is 0.9, and the weight decay rate is 1×10^{-5} . Random 224×224 cropping and random horizontal flipping are applied to training data. We use the official Pytorch ResNet implementation (Paszke et al., 2019),⁷ and run our experiments on 8 Nvidia V100 GPUs. We report single-crop top-1 and top-5 errors of our models. In our experiments, we set $F_1 = 40$ at the 1st learning rate, $F_2 = 80$ at the 2nd learning rate, and F_3 is linearly decayed from 80 to 1 at the 3rd learning rate (see Table 7).

Table 7. Restarting frequencies for ImageNet experiments

	ImageNet
Linear schedule	$F_1 = 40, F_2 = 80, F_3$: linearly decayed from 80 to 1 in the last 30 epochs

A.3. Training ImageNet in Fewer Number of Epochs:

Table 8 contains the learning rate and restarting frequency schedule for our experiments on training ImageNet in fewer number of epochs, i.e. the reported results in Table 5 in the main text. Other settings are the same as in the full-training ImageNet experiments described in Section A.2 above.

⁶Implementation available at https://github.com/bearpaw/pytorch-classification

⁷Implementation available at https://github.com/pytorch/examples/tree/master/imagenet

	ImageNet
ResNet-50	Decrease the learning rate by a factor of 10 at the 30th and 56th epoch. Train for a total of 80 epochs.
	$F_1 = 60, F_2 = 105, F_3$: linearly decayed from 105 to 1 in the last 24 epochs
ResNet-101	Decrease the learning rate by a factor of 10 at the 30th and 56th epoch. Train for a total of 80 epochs.
	$F_1 = 40, F_2 = 80, F_3$: linearly decayed from 80 to 1 in the last 24 epochs
ResNet-152	Decrease the learning rate by a factor of 10 at the 30th and 51th epoch. Train for a total of 75 epochs.
	$F_1 = 40, F_2 = 80, F_3$: linearly decayed from 80 to 1 in the last 24 epochs
ResNet-200	Decrease the learning rate by a factor of 10 at the 30th and 46th epoch. Train for a total of 60 epochs.
	$F_1 = 40, F_2 = 80, F_3$: linearly decayed from 80 to 1 in the last 14 epochs

Table 8. Learning rate and restarting frequency schedule for ImageNet short training, i.e. Table 5 in the main text.

Additional Implementation Details: Implementation details for the ablation study of error rate vs. reduction in epochs and the ablation study of impact of restarting frequency are provided in Section B and C below.

B. Error Rate vs. Reduction in Training Epochs

B.1. Implementation Details

CIFAR10 (Figure 5, left, in the main text) and CIFAR100 (Figure 7 in this Appendix): Except for learning rate schedule, we use the same setting described in Section A.1 above and Section 4.1 in the main text. Table 9 contains the learning rate schedule for each number of epoch reduction in Figure 7 (left) in the main text and Figure 7 below.

Table 9. Learning rate schedule for the ablation study of error rate vs. reduction in training epochs for CIFAR10 experiments, i.e. Figure 7 (left) in the main text and for CIFAR100 experiments, i.e. Figure 7 in this Appendix.

Number of Epoch Reduction	Learning Rate Schedule
0	Decrease the learning rate by a factor of 10 at the 80th, 120th and 160th epoch. Train for a total of 200 epochs.
15	Decrease the learning rate by a factor of 10 at the 80th, 115th and 150th epoch. Train for a total of 185 epochs.
30	Decrease the learning rate by a factor of 10 at the 80th, 110th and 140th epoch. Train for a total of 170 epochs.
45	Decrease the learning rate by a factor of 10 at the 80th, 105th and 130th epoch. Train for a total of 155 epochs.
60	Decrease the learning rate by a factor of 10 at the 80th, 100th and 120th epoch. Train for a total of 140 epochs.
75	Decrease the learning rate by a factor of 10 at the 80th, 95th and 110th epoch. Train for a total of 125 epochs.
90	Decrease the learning rate by a factor of 10 at the 80th, 90th and 100th epoch. Train for a total of 110 epochs.

ImageNet (Figure 7, right, in the main text): Except for the total number of training epochs, other settings are similar to experiments for training ImageNet in fewer number of epochs described in Section A.3. In particular, the learning rate and restarting frequency schedule still follow those in Table 8 above. We examine different numbers of training epochs: 90 (0 epoch reduction), 80 (10 epochs reduction), 75 (15 epochs reduction), 70 (20 epochs reduction), 65 (25 epochs reduction), and 60 (30 epochs reduction).

B.2. Additional Experimental Results

Table 10 and Table 11 provide detailed test errors vs. number of training epoch reduction reported in Figure 7 in the main text. We also conduct an additional ablation study of error rate vs. reduction in epochs for CIFAR100 and include the results in Figure 7 and Table 12 below.

C. Impact of Restarting Frequency for ImageNet and CIFAR100

C.1. Implementation Details

For the CIFAR10 experiments on Pre-ResNet-290 in Figure 6 in the main text, as well as the CIFAR100 and ImageNet experiments in Figure 8 and 9 in this Appendix, we vary the initial restarting frequency F_1 . Other settings are the same as described in Section A above.

Network	110 (90 less)	125 (75 less)	140 (60 less)	155 (45 less)	170 (30 less)	185 (15 less)	200 (full trainings)
Pre-ResNet-110	5.37 ± 0.11	5.27 ± 0.17	5.15 ± 0.09	5.09 ± 0.14	4.96 ± 0.14	4.96 ± 0.13	4.93 ± 0.13
Pre-ResNet-290	4.80 ± 0.14	4.71 ± 0.13	4.58 ± 0.11	4.45 ± 0.09	4.43 ± 0.09	4.44 ± 0.11	4.37 ± 0.15
Pre-ResNet-470	4.52 ± 0.16	4.43 ± 0.12	4.29 ± 0.11	4.33 ± 0.07	4.23 ± 0.12	4.18 ± 0.09	4.18 ± 0.09
Pre-ResNet-650	4.35 ± 0.10	4.24 ± 0.05	4.22 ± 0.15	4.10 ± 0.15	4.12 ± 0.14	4.02 ± 0.05	4.00 ± 0.07
Pre-ResNet-1001	4.23 ± 0.19	4.13 ± 0.12	4.08 ± 0.15	4.10 ± 0.09	3.93 ± 0.11	4.06 ± 0.14	3.87 ± 0.07

Table 10. Test error vs. number of training epochs for CIFAR10

Table 11. Top 1 single crop validation error vs. number of training epochs for ImageNet

Network	60 (30 less)	65 (25 less)	70 (20 less)	75 (15 less)	80 (10 less)	90 (full trainings)
ResNet-50	25.42 ± 0.42	25.02 ± 0.15	24.77 ± 0.14	24.38 ± 0.01	24.30 ± 0.21	23.85 ± 0.09
ResNet-101	23.11 ± 0.10	22.79 ± 0.01	22.71 ± 0.21	22.56 ± 0.10	22.44 ± 0.03	22.06 ± 0.10
ResNet-152	22.28 ± 0.20	22.12 ± 0.04	21.97 ± 0.04	21.79 ± 0.07	21.70 ± 0.07	21.46 ± 0.07
ResNet-200	21.92 ± 0.17	21.69 ± 0.20	21.64 ± 0.03	21.45 ± 0.06	21.30 ± 0.03	20.93 ± 0.13

Table 12. Test error vs. number of training epochs for CIFAR100

Network	110 (90 less)	125 (75 less)	140 (60 less)	155 (45 less)	170 (30 less)	185 (15 less)	200 (full trainings)
Pre-ResNet-110	24.06 ± 0.26	23.82 ± 0.24	23.82 ± 0.28	23.58 ± 0.18	23.69 ± 0.21	23.73 ± 0.34	23.49 ± 0.23
Pre-ResNet-290	21.96 ± 0.45	21.77 ± 0.21	21.67 ± 0.37	21.56 ± 0.33	21.38 ± 0.44	21.47 ± 0.32	21.49 ± 0.27
Pre-ResNet-470	21.35 ± 0.17	21.25 ± 0.17	21.21 ± 0.18	21.09 ± 0.28	20.87 ± 0.28	20.81 ± 0.32	20.71 ± 0.32
Pre-ResNet-650	21.18 ± 0.27	20.95 ± 0.13	20.77 ± 0.31	20.61 ± 0.19	20.57 ± 0.13	20.47 ± 0.07	20.36 ± 0.25
Pre-ResNet-1001	20.27 ± 0.17	20.03 ± 0.13	20.05 ± 0.22	19.74 ± 0.18	19.71 ± 0.22	19.67 ± 0.22	19.75 ± 0.11

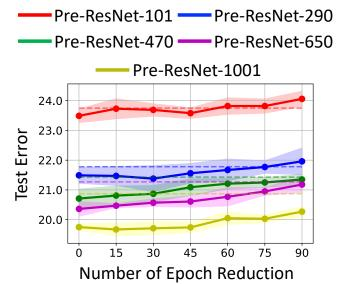


Figure 7. Test error vs. number of epoch reduction in CIFAR100 training. The dashed lines are test errors of the SGD baseline. For CIFAR100, SRSGD training with fewer epochs can achieve comparable results to SRSGD training with full 200 epochs. In some cases, such as with Pre-ResNet-290 and 1001, SRSGD training with fewer epochs achieves even better results than SRSGD training with full 200 epochs.

C.2. Additional Experimental Results

To complete our study on the impact of restarting frequency in Section 5.2 in the main text, we examine the case of CIFAR100 and ImageNet in this section. We summarize our results in Figure 8 and 9 below.

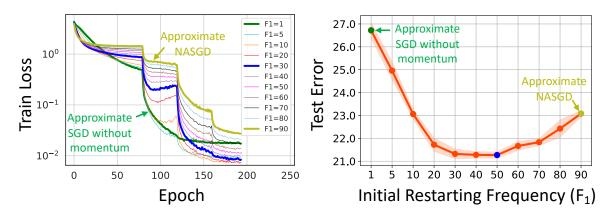


Figure 8. Training loss and test error of Pre-ResNet-290 trained on CIFAR100 with different initial restarting frequencies F_1 (linear schedule). SRSGD with small F_1 approximates SGD without momentum, while SRSGD with large F_1 approximates NASGD.

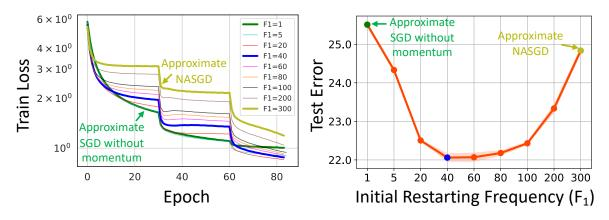


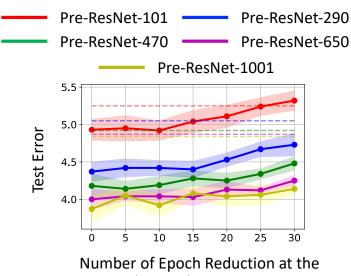
Figure 9. Training loss and test error of ResNet-101 trained on ImageNet with different initial restarting frequencies F_1 . We use linear schedule and linearly decrease the restarting frequency to 1 at the last learning rate. SRSGD with small F_1 approximates SGD without momentum, while SRSGD with large F_1 approximates NASGD.

D. Full Training with Less Epochs at the Intermediate Learning Rates

We explore SRSGD full training (200 epochs on CIFAR and 90 epochs on ImageNet) with less number of epochs at the intermediate learning rates and report the results in Table 13, 14, 15 and Figure 10, 11, 12 below. The settings and implementation details here are similar to those in Section B of this Appendix, but using all 200 epochs for CIFAR experiments and 90 epochs for ImageNet experiments.

Table 13. Test error when using new learning rate schedules with less training epochs at the 2nd and 3rd learning rate for CIFAR10. We still train in full 200 epochs in this experiment. In the table, 80-90-100, for example, means we reduce the learning rate by factor of 10 at the 80th, 90th, and 100th epoch.

· · ·							
Network	80 - 90 - 100	80 - 95 - 110	80 - 100 - 120	80 - 105 - 130	80 - 110 - 140	80 - 115 - 150	80 - 120 - 160
Pre-ResNet-110	5.32 ± 0.14	5.24 ± 0.17	5.11 ± 0.13	5.04 ± 0.15	4.92 ± 0.15	4.95 ± 0.12	4.93 ± 0.13
Pre-ResNet-290	4.73 ± 0.13	4.67 ± 0.12	4.53 ± 0.10	4.40 ± 0.11	4.42 ± 0.09	4.42 ± 0.10	4.37 ± 0.15
Pre-ResNet-470	4.48 ± 0.16	4.34 ± 0.10	4.25 ± 0.12	4.28 ± 0.10	4.19 ± 0.10	4.14 ± 0.07	4.18 ± 0.09
Pre-ResNet-650	4.25 ± 0.13	4.12 ± 0.06	4.13 ± 0.09	4.03 ± 0.11	4.04 ± 0.11	4.04 ± 0.04	4.00 ± 0.07
Pre-ResNet-1001	4.14 ± 0.18	4.06 ± 0.12	4.04 ± 0.15	4.08 ± 0.09	3.92 ± 0.13	4.05 ± 0.14	3.87 ± 0.07



2nd and 3rd learning rate

Figure 10. Test error when using new learning rate schedules with less training epochs at the 2nd and 3rd learning rate for CIFAR10. We still train in full 200 epochs in this experiment. On the x-axis, 10, for example, means we reduce the number of training epochs by 10 at each intermediate learning rate, i.e. the 2nd and 3rd learning rate. The dashed lines are test errors of the SGD baseline.

Table 14. Test error when using new learning rate schedules with less training epochs at the 2nd and 3rd learning rate for CIFAR100. We still train in full 200 epochs in this experiment. In the table, 80-90-100, for example, means we reduce the learning rate by factor of 10 at the 80th, 90th, and 100th epoch.

Network	80 - 90 - 100	80 - 95 - 110	80 - 100 - 120	80 - 105 - 130	80 - 110 - 140	80 - 115 - 150	80 - 120 - 160
Pre-ResNet-110	23.65 ± 0.14	23.96 ± 0.26	23.97 ± 0.31	23.53 ± 0.13	23.57 ± 0.36	23.68 ± 0.24	23.49 ± 0.23
Pre-ResNet-290	21.94 ± 0.44	21.71 ± 0.27	21.55 ± 0.40	21.44 ± 0.31	21.37 ± 0.45	21.47 ± 0.32	21.49 ± 0.27
Pre-ResNet-470	21.29 ± 0.11	21.21 ± 0.14	21.17 ± 0.18	20.99 ± 0.28	20.81 ± 0.22	20.80 ± 0.31	20.71 ± 0.32
Pre-ResNet-650	21.11 ± 0.24	20.91 ± 0.17	20.66 ± 0.33	20.52 ± 0.18	20.51 ± 0.16	20.43 ± 0.10	20.36 ± 0.25
Pre-ResNet-1001	20.21 ± 0.15	20.00 ± 0.11	19.86 ± 0.19	19.55 ± 0.19	19.69 ± 0.21	19.60 ± 0.17	19.75 ± 0.11

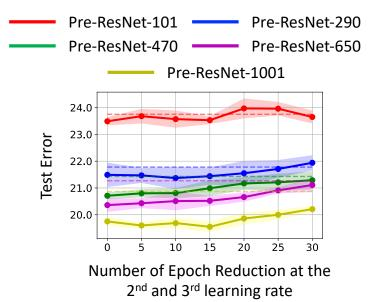


Figure 11. Test error when using new learning rate schedules with less training epochs at the 2nd and 3rd learning rate for CIFAR100. We still train in full 200 epochs in this experiment. On the x-axis, 10, for example, means we reduce the number of training epochs by 10 at each intermediate learning rate, i.e. the 2nd and 3rd learning rate. The dashed lines are test errors of the SGD baseline.

Table 15. Top 1 single crop validation error when using new learning rate schedules with less training epochs at the 2nd learning rate for ImageNet. We still train in full 90 epochs in this experiment. In the table, 30-40, for example, means we reduce the learning rate by factor of 10 at the 30th and 40th epoch.

Network	30 - 40	30 - 45	30 - 50	30 - 55	30 - 60
ResNet-50	24.44 ± 0.16	24.06 ± 0.15	24.05 ± 0.09	23.89 ± 0.14	23.85 ± 0.09
ResNet-101	22.49 ± 0.09	22.51 ± 0.05	22.24 ± 0.01	22.20 ± 0.01	22.06 ± 0.10
ResNet-152	22.02 ± 0.01	21.84 ± 0.03	21.65 ± 0.14	21.55 ± 0.06	21.46 ± 0.07
ResNet-200	21.65 ± 0.02	21.27 ± 0.14	21.12 ± 0.02	21.07 ± 0.01	20.93 ± 0.13

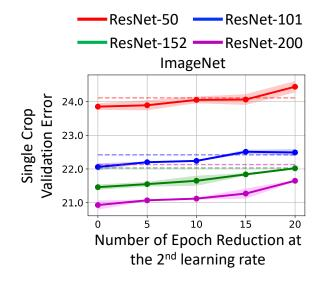


Figure 12. Test error when using new learning rate schedules with less training epochs at the 2nd learning rate for ImageNet. We still train in full 90 epochs in this experiment. On the x-axis, 10, for example, means we reduce the number of training epochs by 10 at the 2nd learning rate. The dashed lines are test errors of the SGD baseline.

E. Visualization of SRSGD's trajectory

Here we visualize the training trajectory through bad minima of SRSGD, SGD with constant momentum, and SGD. In particular, we train a neural net classifier on a swiss roll data as in (Huang et al., 2019) and find bad minima along its training. Each red dot in Figure 13 represents the trained model after each 10 epochs in the training. From each red dot, we search for nearby bad local minima, which are the blue dots. Those bad local minima achieve good training error but bad test error. We plots the trained models and bad local minima using PCA (Wold et al., 1987) and t-SNE (Maaten & Hinton, 2008) embedding. The blue color bar is for the test accuracy of bad local minima; the red color bar is for the number of training epochs.

(CONTINUED NEXT PAGE)

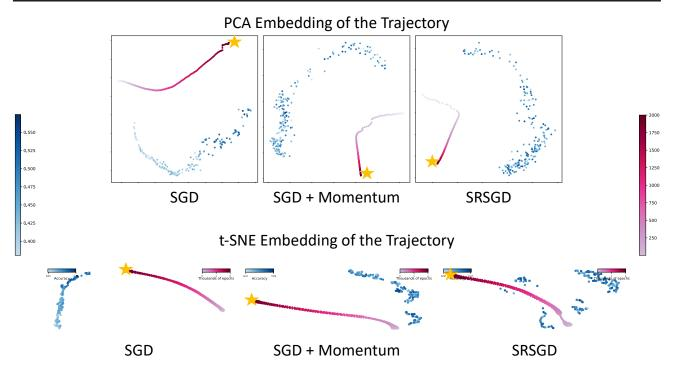


Figure 13. Trajectory through bad minima of SGD, SGD with constant momentum, and SRSGD during the training: we train a neural net classifier and plot the iterates of SGD after each ten epoch (red dots). We also plot locations of nearby "bad" minima with poor generalization (blue dots). We visualize these using PCA and t-SNE embedding. The blue color bar is for the test accuracy of bad local minima while the red color bar is for the number of training epochs. All blue dots for SGD achieves average train accuracy of 73.11% and with test accuracy also below 59%. The final iterate (yellow star) of SGD, SGD with constant momentum, and SRSGD achieve 73.13%, 99.25%, and 100.0% test accuracy, respectively.

F. SRSGD Implementation in Pytorch

```
import torch
from . optimizer import Optimizer, required
class SRSGD(Optimizer):
    Scheduled Restart SGD.
    Args:
        params (iterable): iterable of parameters to optimize
                              or dicts defining parameter groups.
        lr (float): learning rate.
        weight_decay (float, optional): weight decay (L2 penalty) (default: 0)
        iter_count (integer): count the iterations mod 200
    Example :
         >>> optimizer = torch.optim.SRSGD(model.parameters(), lr=0.1,
                              weight_decay=5e-4, iter_count=1)
        >>> optimizer.zero_grad()
        >>> loss_fn(model(input), target).backward()
        >>> optimizer.step()
        >>> iter_count = optimizer.update_iter()
    Formula:
        v_{-}\{t+1\} = p_{-}t - lr * g_{-}t
        p_{t+1} = v_{t+1} + (iter_count)/(iter_count+3)*(v_{t+1} - v_t)
    .....
    def __init__(self, params, lr=required, weight_decay=0.,
                     iter_count=1, restarting_iter=100):
        if lr is not required and lr < 0.0:
raise ValueError("Invalid_learning_rate:_{}".format(lr))
        if weight_decay < 0.0:
```

```
raise ValueError ("Invalid_weight_decay_value: _{}". format (weight_decay))
    if iter_count < 1:
        raise ValueError ("Invalid Liter Lcount: L{}". format (iter_count))
    if restarting_iter < 1:
        raise ValueError ("Invalid_iter_total:_{}".format(restarting_iter))
    defaults = dict(lr=lr, weight_decay=weight_decay, iter_count=iter_count,
                         restarting_iter=restarting_iter)
    super(SRSGD, self).__init__(params, defaults)
def __setstate__(self, state):
    super(SRSGD, self).__setstate__(state)
def update_iter(self):
    idx = 1
    for group in self.param_groups:
        if idx == 1:
            group['iter_count'] += 1
            if group['iter_count'] >= group['restarting_iter']:
                group['iter_count'] = \overline{1}
        idx += 1
    return group['iter_count'], group['restarting_iter']
def step(self, closure=None):
    Perform a single optimization step.
    Arguments: closure (callable, optional): A closure that
                reevaluates the model and returns the loss.
    ·· · · · ·
    loss = None
    if closure is not None:
        loss = closure()
    for group in self.param_groups:
        weight_decay = group['weight_decay']
        momentum = (group['iter_count'] - 1.)/(group['iter_count'] + 2.)
        for p in group['params']:
    if p.grad is None:
                continue
            d_p = p.grad.data
            if weight_decay !=0:
                d_p.add_(weight_decay, p.data)
            param_state = self.state[p]
            if 'momentum_buffer' not in param_state:
                buf0 = param_state['momentum_buffer'] = torch.clone(p.data).detach()
            else:
                buf0 = param_state['momentum_buffer']
            buf1 = p.data - group['lr']*d_p
            p.data = buf1 + momentum * (buf1 - buf0)
            param_state['momentum_buffer'] = buf1
    iter_count, iter_total = self.update_iter()
    return loss
```

G. SRSGD Implementation in Keras

```
import numpy as np
import tensorflow as tf
from keras import backend as K
from keras.optimizers import Optimizer
from keras.legacy import interfaces
```

```
if K.backend() == 'tensorflow':
    import tensorflow as tf
class SRSGD(Optimizer):
    ""Scheduled Restart Stochastic gradient descent optimizer.
    Includes support for Nesterov momentum
    and learning rate decay.
    # Arguments
       learning_rate: float >= 0. Learning rate.
    .....
    def __init__(self, learning_rate=0.01, iter_count=1,
        restarting_iter=40, **kwargs):
        learning_rate = kwargs.pop('lr', learning_rate)
        self.initial_decay = kwargs.pop('decay', 0.0)
        super(SRSGD, self).__init__(**kwargs)
        with K.name_scope(self.__class__._name__):
            self.iterations = K.variable(0, dtype='int64', name='iterations')
            self.learning_rate = K.variable(learning_rate, name='learning_rate')
            self.decay = K.variable(self.initial_decay, name='decay')
            # for srsgd
            self.iter_count = K.variable(iter_count, dtype='int64', name='iter_count')
            self.restarting_iter = K.variable(restarting_iter, dtype='int64', name='
                restarting_iter')
        self.nesterov = nesterov
    @interfaces.legacy_get_updates_support
   @K. symbolic
    def get_updates (self, loss, params):
        grads = self.get_gradients(loss, params)
        self.updates = [K.update_add(self.iterations, 1)]
        momentum = (K. cast(self.iter_count, dtype=K.dtype(self.decay)) - 1.)/(K. cast(self.
            iter_count, dtype=K. dtype(self.decay)) + 2.)
        lr = self.learning_rate
        if self.initial_decay > 0:
            lr = lr * (1. / (1. + self.decay * K.cast(self.iterations,
                                                        K. dtype(self.decay))))
        # momentum
        shapes = [K.int_shape(p) for p in params]
        moments = [K. variable (value=K. get_value (p), dtype=K. dtype (self.decay), name='
            moment_' + str(i))
                   for (i, p) in enumerate(params)]
        self.weights = [self.iterations] + moments + [self.iter_count]
        for p, g, m in zip(params, grads, moments):
            \mathbf{v} = \mathbf{p} - \mathbf{l}\mathbf{r} * \mathbf{g}
            new_p = v + momentum * (v - m)
            self.updates.append(K.update(m, v))
            # Apply constraints.
            if getattr(p, 'constraint', None) is not None:
                new_p = p.constraint(new_p)
            self.updates.append(K.update(p, new_p))
        condition = K. all (K. less (self.iter_count, self.restarting_iter))
        new_iter_count = K.switch(condition, self.iter_count + 1, self.iter_count - self.
            restarting_iter + 1)
        self.updates.append(K.update(self.iter_count, new_iter_count))
        return self.updates
```

```
def get_config(self):
    config = { 'learning_rate': float(K.get_value(self.learning_rate)),
        'decay': float(K.get_value(self.decay)),
        'iter_count': int(K.get_value(self.iter_count)),
        'restarting_iter': int(K.get_value(self.restarting_iter))}
    base_config = super(SRSGD, self).get_config()
    return dict(list(base_config.items()) + list(config.items()))
```