Neutron and quark stars: constraining the parameters for simple EoS using the GW170817.

Griselda Arroyo-Chávez ^{1,2} · Alejandro Cruz-Osorio^{3,4} · F. D. Lora-Clavijo⁵ · Cuauhtemoc Campuzano Vargas ² · Luis Alejandro García Mora⁶

Abstract It is well known that the equation of state (EoS) of compact objects like neutron and quark stars is not determined despite there are several sophisticated models to describe it. From the electromagnetic observations, summarized in Lattimer and Prakash (2001), and the recent observation of gravitational waves from binary neutron star inspiral GW170817 Abbott et al. (2017) and GW190425 The LIGO Scientific Collaboration et al. (2020), it is possible to make an estimation of the range of masses and so constraint the mass of the neutron and quark stars, determining not only the best approximation for the EoS, but which kind of stars we would be observing. In this paper we explore several configurations of neutron stars assuming a simple polytropic equation of state, using a single layer model without crust. In particular, when the EoS depends on the mass rest density, $p = K \rho_0^{\Gamma}$, and when it depends on the energy density $p = K \rho^{\Gamma}$, considerable differences in the mass-radius relationships are found. On the other hand, we also explore quark

Griselda Arroyo-Chávez

Alejandro Cruz-Osorio

F. D. Lora-Clavijo

Cuauhtemoc Campuzano Vargas

Luis Alejandro García Mora

Instituto de Radioastronomía y Astrofísica, UNAM, Campus Morelia, A.P. 3-72, C.P. 58089, México.

Facultad de Física, Universidad Veracruzana, 91000, Xalapa Veracruz, México.

Universitat de Valéncia, Dr. Moliner 50, 46100, Burjassot (Valéncia), Spain.

Institut für Theoretische Physik, Max-von-Laue-Straße 1, 60438 Frankfurt, Germany.

Grupo de Investigación en Relatividad y Gravitación Escuela de Física, Universidad Industrial de Santander A. A. 678, Bucaramanga 680002, Colombia.

Instituto de Física y Matemáticas, Universidad Michoacana de San Nicolás de Hidalgo. Edificio C3, Cd. Universitaria, 58040 Morelia, Michoacán, México.

stars models using the MIT bag EoS for different values of the vacuum energy density *B*.

Keywords sample article;

1 Introduction

The new astronomy and astrophysics of multi-messengers were born from the event GW170817, in which the gravitational and electromagnetic radiation coming from the collision of a binary neutron star system was measured for the first time Abbott et al. (2017); The LIGO Scientific Collaboration et al. (2017). The masses of neutron stars responsible for this strong emission of gravitational waves have been estimated in the range 1.17 M_{\odot} – 1.6 M_{\odot} with a total mass of the system of $2.74^{+0.04}_{-0.01}M_{\odot}$ Abbott et al. (2017). In new detection during the third observing run (O3) of the LIGO-Virgo detectors in the event GW190425, the estimated masses are in the range 1.45 M_{\odot} – 1.88 M_{\odot} for low spinning neutron stars with total mass $2.3^{+0.1}_{-0.1}$ M_{\odot} The LIGO Scientific Collaboration et al. (2020). In the last decades, the study of neutron stars has become one of the branches of relativistic astrophysics of more interest in the scientific community, since these objects are extremely dense and there is uncertainty about the behave of matter inside. In order to understand a little more about the behaviour of these ultracompact objects, many general relativistic numerical simulations have been carried out to extract the gravitational waveform coming from the collision of neutron stars for different equations of state Andersson et al. (2011); Baiotti and Rezzolla (2017); Tsokaros et al. (2017); East et al. (2016), (see also a recent review Paschalidis and Stergioulas 2017). Several EoS have been used to model a neutron star, making a comparative analysis of its mass, radius and binding energy Lattimer and Prakash (2001). Recently in Most et al. (2018) and Rezzolla et al. (2018), the maximum mass and radius of these objects has been constrained to $2.01^{+0.04}_{-0.04}M_{\odot} < M < 2.16^{+0.17}_{-0.5}M_{\odot}$ and 12 km < R < 13.45 km, respectively. The constraint was obtained after studying millions of equilibrium neutron stars with different equations of state.

Since the observation of gravitational waves, the event GW170817, the join of observation of gravitational waves and numerical simulation will become an important tool for astronomy and astrophysics. One of the challenges is finding a state equation for neutron stars which reproduces the waveforms observed. In this sense, a widely accepted candidate as EoS is the quark star Alcock et al. (1986); Itoh (1970), which is composed by stable strange quark matter (general Witten's conjecture) Bodmer (1971); Witten (1984); Farhi and Jaffe (1984). Moreover, the quark stars satisfy the tidal deformability estimated from the observation of the gravitational wave event GW170817 (Lai et al. 2017). The usual EoS to describe a fluid composed by mixed strange quark matter under nuclear forces is the MIT bag model Farhi and Jaffe (1984). Recently, general relativistic simulations were performed in order to study the axisymmetric and triaxial solutions of uniformly rotating quark stars Zhou et al. (2018b,a).

In this work, we solve the Tolman-Oppenheimer-Volkoff (TOV) equations with a single layer polytropic EoS and the MIT bag model to construct models of non-rotating neutron and quarks stars respectively, in order to determine which set of parameters of the EoS describe the masses and radii reported from the observations (Lattimer and Prakash 2001; Abbott et al. 2017). The paper is organized as follow: In section 2, we briefly describe the TOV equations in 1D spherical symmetry as well as the numerical details used to solve such system of equations. Moreover, we add a brief description of the EoS used to model the neutron and quark stars in section 3, and finally some final comments in section 4. Hereafter, we use the Einstein convention on sums over repeated indices and use geometrized units where G = c = 1.

2 Tolman-Oppenhaimer-Volkoff equations

In this section, we built neutron and quarks stars models with different central densities. The models are carried out by solving numerically the Tolman-Oppenheimer-Volkoff (TOV) equations for a spherically symmetric static spacetime described by the line element

$$ds^{2} = -\alpha^{2} dt^{2} + \frac{dr^{2}}{1 - \frac{2m(r)}{r}} + r^{2} (d\theta^{2} + sin^{2}\theta d\phi^{2}), \qquad (1)$$

being m(r) the gravitational mass function inside the radius r, and $\alpha = \alpha(r)$ the lapse function associated with 3+1 formalism in general relativity. The matter used in the model is a perfect fluid described by the energy-momentum tensor $T^{\mu\nu} = (\rho_0 + \rho_0 \epsilon + p) u^{\mu} u^{\nu} + p g^{\mu\nu}$, where ρ_0 is the baryon

rest mass density, ϵ is the specific internal energy density, p is the fluid pressure, u^{μ} are the components of the 4-velocity and $g_{\mu\nu}$ are the components of the 4-metric (1). It is worth mentioning that ρ_0 and ϵ are related through the following relation $\rho = \rho_0(1 + \epsilon)$ called energy density.

Assuming the fluid inside the star is in hydrostatic equilibrium, the TOV equations are given as a system of ordinary differential equations for m, p and α

$$\frac{dm}{dr} = 4\pi r^2 \rho, \tag{2}$$

$$\frac{dp}{dr} = -(\rho + p)\frac{m + 4\pi r^3 p}{r(r - 2m)},$$
(3)

$$\frac{1}{\alpha}\frac{d\alpha}{dr} = \frac{m+4\pi r^3 p}{r(r-2rm)}.$$
(4)

To integrate the system of equations, it is necessary to introduce an equation of state to close the system. Particularly in this work, we consider two EoS, the first to model neutron stars which consist of a single polytropic EoS and the second to model quark star corresponding to the MIT bag model EoS. Both equations of state will be described in the next sections. The TOV equations become singular at r = 0 that is avoided performing a Taylor expansion around this point and assuming the contour conditions m(r = 0) = m''(r = 0) = m'''(r = 0) = 0. Moreover, we use a guess constant value for $\alpha = 0.5$ and impose the conditions $\alpha(r_{max}) = 1/a(r_{max})$, where $a(r)^2 = g_{rr} = 1/(1 - 2m/r)$ (Guzman et al. 2012, see for more details). These conditions satisfy that outside of the star the solution is given by the Schwarzschild space-time. On the other hand, the surface of the star is defined where the rest mass density is equal to the atmosphere density $\rho_{\text{atm}} = 1 \times 10^{-10}$ in geometric units.

The numerical solutions of the TOV equations were carried out by using the CAFE code Lora-Clavijo et al. (2015a) (see also Lora-Clavijo and Guzmán 2013; Cruz-Osorio et al. 2012; Cruz-Osorio and Lora-Clavijo 2016; Lora-Clavijo et al. 2015b; Cruz-Osorio et al. 2017) with a third order total variation diminishing Runke-Kutta integrator Shu and Osher (1988) in 1D spherical coordinates. The domain extends from $r_{min} = 0$ to r_{max} , which is chosen depending on the model. In all simulations we use a uniform spatial grid with spatial resolution $\Delta r = 0.06$.

2.1 Polytropic Equation of State

The polytropic EoS, which was introduced for the first time by Tooper (1965), corresponds to a relation between the pressure and the rest mass density profiles ρ_0 , *case 1*. However, there is another expression of EoS in a way the pressure depends on the energy density ρ instead of the rest mass density Tooper (1964), *case 2*.

Case 1: The polytropic equation of state has been used to describe a completely degenerate gas in Newtonian theory

and general relativity. Traditionally, in this EoS, the pressure is written as a function of the rest mass density as follows

$$p = K\rho_0^{\Gamma} = K\rho_0^{1+1/n},$$
(5)

where K, Γ and n are usually called the polytropic constant, polytropic exponent, and polytropic index, respectively. In this case, the energy density is related to the pressure by

$$\rho = \left(\frac{p}{K}\right)^{1/\Gamma} + \frac{p}{(\Gamma - 1)},\tag{6}$$

where it has been assumed that the specific internal energy satisfies the ideal gas equation of state $\rho_0 \epsilon = p/(\Gamma - 1)$.

Case 2: The second possibility we have considered in this work assumes that the rest mass density is replaced by the energy density in the polytropic EoS, as follows

$$\rho = \left(\frac{p}{K}\right)^{1/\Gamma},\tag{7}$$

where the rest mass density is computed through the definition $\rho = \rho_0(1 + \epsilon)$ for comparison purposes.

In this model the density and pressure profiles in neutron stars usually decay from center to the surface in adiabatic fashion, where in the entropy gradients are neglected dS = 0, i.e, the specific entropy is constant.

2.2 MIT bag Model for Quark Stars

Typically, quark stars are modelled with an equation of state based on MIT bag-model of quark matter Chodos et al. (1974) (see also Limousin et al. 2005; Zhou et al. 2018b), which satisfies the weak interaction and neutral charge condition. Neglecting the strange quark mass the EoS is given by the simple formula

$$p = \frac{1}{3}(\rho - 4B),$$
(8)

where ρ and B are the energy and vacuum energy densities of the bag that contain the confined quarks with three different colors: up, down and strange. From lattice QCD calculations is known that a phase transition from guarks (confined to nucleons) to free quarks occurs before a density of $6\rho_{\rm nuc}$ is reached, being $\rho_{\rm nuc} = 2.3 \times 10^{14} \ g/cm^3$ the nuclear saturation density Paschalidis and Stergioulas (2017). For stable strange quark matter the vacuum energy density values ranges from 57 MeV/fm^3 to 92 MeV/fm^3 Schmitt (2010)¹, nevertheless, a more recently work reports slightly different ranges 58.926 $MeV/fm^3 < B < 91.5 MeV/fm^3$ Paschalidis and Stergioulas (2017). It is worth mentioning that there are more sophisticated equations of state, which involve interacting quarks Flores et al. (2017) or more complex structures, which involve anisotropic quark stars with an interacting quark EoS Becerra-Vergara et al. (2019).

3 Results

3.1 Neutron stars

The neutron stars models are constructed by solving the system of equations (2), (3), (4) coupled with the state equations (6) and (7) with different central densities. For build up our physical understanding of the neutron stars, in this work we explore different values of the adiabatic index $\Gamma = 1.1$, 4/3, 5/3, 1.181, 1.87, 1.93, 2.0, 2.02, 2.05, 2.15, 2.24, 2.40, 2.75, 5.0. The results are depicted in Figure 1, where we show the total mass of the star as a function of the radius - the called compactness of the star - for EoS with the adiabatic index Γ and constant *K* such that the sound-speed in the star is less than the speed of light. We found that for equation (6) the acceptable adiabatic index range is $\Gamma \in [5/3, 2.75]$ (see the solid lines) while for the EoS given en equation (7) the range is $\Gamma \in [5/3, 2.0]$ (see the dotted lines), respectively.

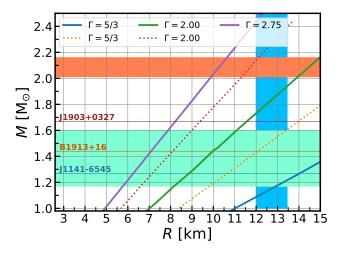


Fig. 1 We show the compactness of neutron stars, i.e, the maximum mass versus radius of the several configurations of neutron stars. The solid lines shows the models with EoS defined with rest mass density (6) and the dotted lines corresponds to the EoS defined using the energy density (7). We include, in horizontal lines three masses estimated from observed pulsars Lattimer and Prakash (2001). The light green cover range of estimated masses of individual neutron star from gravitational waves emission (Abbott et al. 2017). Also shown are in orange and blue shaded regions the recent maximum mass and radii constrictions Rezzolla et al. (2018); Most et al. (2018).

In this figure, green shaded region we also depict the range of non-rotating neutron stars masses $(1.17 < M < 1.6 M_{\odot})$ estimated from the gravitational wave event GW170817 Abbott et al. (2017), the orange region corresponds to the maximum mass interval obtained from the recent constriction of neutron stars Rezzolla et al. (2018) and finally the blue fringe is the acceptable radius for neutron stars Most et al. (2018). We also include some particular pulsars like J1141-6545, B1913+16, and J1903+0327 with masses M =

 $¹ MeV/fm^3 = 1.6022 \times 10^{33} dyn/cm^2$

 $1.27 \pm 0.01 M_{\odot}$, $1.4398 \pm 0.0002 M_{\odot}$ and $1.667 \pm 0.021 M_{\odot}$, respectively, choosing the pulsars with smallest error bars which are reported in Lattimer and Prakash (2001). It is worth mentioning that all the lines were constructed by using several values of the parameter K for each equation of state. We found that the neutron stars modelled with EoS (7) are more compact than the ones where the polytropic EoS is applied directly over the rest mass density. This difference is more noticeable for smaller values of Γ than for higher ones. For instance, for a given value of K, $\Gamma = 5/3$ and a neutron star mass of 1.2 M_{\odot} , the radius difference is about ~ 3 km, being the model with EoS (7) the one with the smallest radius, while for $\Gamma = 5$ such difference is about ~ 0.5 km. From this figure, we can conclude that when the adiabatic index increases the radius mass relation for neutron stars tends to be the same for both equations of state.

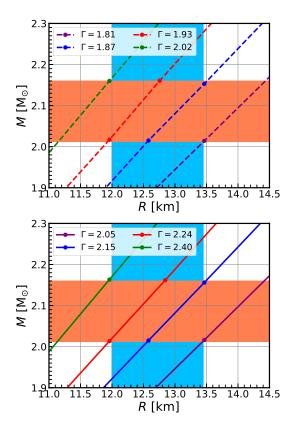


Fig. 2 Close-up view of the Figure 1 to highlight maximum mass and the corresponding radii. We show the fine-tuned values for Γ and *K* such that we cover mostly the range of masses and radii reported in Rezzolla et al. (2018); Most et al. (2018) for both cases, using the rest mass density in EoS (top panel) and when the pressure is written as function of the energy density (bottom panel). See Table 3.1, for corresponding Γ and *K* to the represented by the dots.

Now by assuming that the maximum mass range and radius are $2.01 < M < 2.16 M_{\odot}$ and 12 < R < 13.45 km, respectively Rezzolla et al. (2018), we realize a fit on the adiabatic index and constant K in order to see what values of these parameters, for both EoS, are necessary to satisfy this constriction. In Figure 2, we show the corresponding values of Γ that satisfies the constraint over the masses and radius for neutron stars reported in Rezzolla et al. (2018). Specifically, we found for the *case 1* values that range from $\Gamma = 2.05$ to $\Gamma = 2.40$, while for the *case 2* these values range from $\Gamma = 1.81$ to $\Gamma = 2.02$. The respective values of constant *K*, adiabatic index, effective temperature, density and pressure are reported in table 3.1.

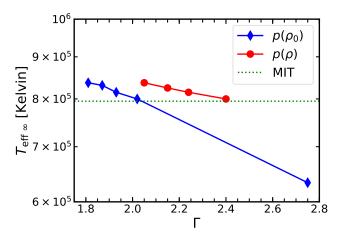


Fig. 3 Average of the effective temperature expressed either in Kelvin degrees measured at infinity versus the adiabatic index Γ . Shown with blue and red lines for EoS given in equations (6) and (7) and in dotted line we depict the MIT Eos case. The effective temperature at the star surface is $T_{\rm eff} = 10^6$ K^o Yakovlev et al. (2004). See also Table 3.1 where we report the $T_{\rm eff} \propto$ for models reported in Figure 2.

Additionally to the global aspect of neutron stars, *i.e.*, the compactness, we compute the effective temperature from neutron stars surface. Is well known that the thermal emission from the surface of neutron stars are estimated from pulsars giving the effective temperatures in the range $3 \times 10^5 K^o - 10^6 K^o$ Lattimer and Prakash (2004); Page et al. (2004). The effective temperature definition come up from theoretical cooling calculation trough the Stefan-Boltzmann law $L_{\gamma} := 4\pi R^2 \sigma T_{\text{eff}}^4$, where σ is the Stefan-Boltzmann constant and L_{γ} is the thermal surface luminosity measured in the neutron star frame (see Özel (2013) for a detailed study of surface emission). For an arbitrary observer located at infinity - observer in the earth - the apparent luminosity is defined as $L_{\gamma}^{\infty} := L_{\gamma} \sqrt{1 - 2MG/Rc^2}$ resulting in the redshifted effective temperature $T_{\text{eff}}^{\infty} = T_{\text{eff}}(1+z) = T_{\text{eff}}\sqrt{1-2MG/Rc^2}$, where z is the redshift Yakovlev et al. (2004); Lattimer and Prakash (2004). In the Figure 3 (see also Table 3.1 for specific values) we plotted the average of the effective temperature at infinity versus adiabatic index for models depicted in Figures 1 and 2, the average was performed over all possible values of constant K for EoS defined in equations (6) (blue line) and (7) (red line). Note that, for simplicity here we assume that $T_{\rm eff} = 10^6 K^o$ motivated in the temperatures estimated from pulsars Page et al. (2004); Özel (2013). We found the redshifted effective temperatures in the range $6.3 \times 10^5 K^o - 8.6 \times 10^5 K^o$ for $p(\rho_0)$ and $8.0 \times 10^5 K^o - 8.4 \times 10^5 K^o$ for $p(\rho)$, respectively. We should remark that those models correspond to the stars with $C_s < c$, while for the maximum mass and radius values we get a reduced range $8.0 - 8.4 \times 10^5 K^o$ in the two EoS models considered in this work.

3.2 Quark stars

The numerical integration of TOV equations (2), (3), (4) coupled to the constitutive relation (8) (the MIT bag-model EoS), describe a spherical symmetric non-rotating quark star. We summarize the maximum mass and its corresponding radius in Figure 4. Several simulations were carried out for different values of the vacuum energy density parameter, in particular, we explore values between the range 57 MeV/fm^3 to 92 MeV/fm^3 . For the specific value of $B = 60 MeV/fm^3$, we have obtained values of the mass and radius in agreement with the ones reported in Gourgoulhon et al. (1999) for non-rotating quark stars. We have also found that quark stars modelled between the range of 90 $MeV/fm^3 < B <$ 92 MeV/fm^3 can reproduce the masses estimated in the event GW170817 Abbott et al. (2017). Furthermore, to satisfy the constrained masses for compact stars reported in Rezzolla et al. (2018), the values of B must be in the range 49.5 $MeV/fm^3 < B < 57.3 MeV/fm^3$; however, for these values, we get more compact stars with radius in the range from 10.95 km to 11.78 km, as is expected for quarks stars, which are more compact than neutron stars (see the blue shadowed region in Figure 4, which corresponds to the acceptable radius of neutron stars Most et al. (2018)). Additionally to this fact, some of these energy values B are out from the valid range and was excluded in the figure, obtaining that only one case satisfy the maximum mass constriction; $B = 57 \ MeV/fm^3$ giving us a mass $M = 2.1 \ M_{\odot}$

Γ	K	$T_{\rm eff}^{\infty}[K^{O}]$	$\rho[\rho_{ m nuc}]$	$p[dyn/cm^2]$
	$p = K \rho^{\Gamma}$			
1.81	30.5	8.38×10^{5}	8.60	1.48×10^{29}
1.87	45 - 50.5	8.46×10^{5}	8.31 - 9.50	$1.90 - 2.18 \times 10^{30}$
1.93	66 - 75	8.15×10^{5}	8.94 - 10.24	$2.69 - 3.07 \times 10^{30}$
2.02	133	8.00×10^5	9.84	1.38×10^{33}
	$p = K \rho_0^{\Gamma}$			
2.05	210	8.37×10^{5}	5.49	1.90×10^{33}
2.15	398 - 465	8.25×10^{5}	5.70 - 6.54	$1.48 - 1.70 \times 10^{35}$
2.24	700 - 835	8.15×10^{5}	6.07 - 7.00	$7.02 - 8.10 \times 10^{36}$
2.40	2300	8.02×10^{5}	6.68	6.45×10^{39}

Table 1 Numerical outcomes for neutron stars modelled by polytropic EoS with adiabatic Γ and adiabatic constant *K* that satisfy the range of maximum masses and radii Rezzolla et al. (2018); Most et al. (2018). In each approach, we report the effective temperature at infinity $T_{\text{eff} \infty}$ in Kelvin degrees, pressure *p* in cgs units (dyn / cm²) the corresponding energy ρ and rest mass density ρ_0 , respectively, in nuclear density units ρ_{nuc} .

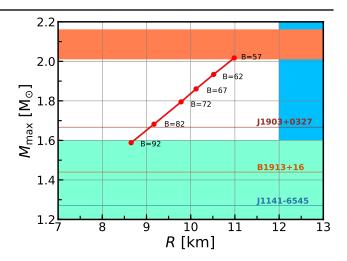


Fig. 4 Compactness for quark stars built following the MIT bag model. The dots correspond to some particular vacuum energy in range 57 $MeV/fm^3 < B < 92 MeV/fm^3$. In the same way, as in Figure 1 we include some representative masses estimated from pulsars, gravitational waves and maximum mass and radii constrictions.

and R = 11 km. We found that the thermal emission from the surface of quark stars - following the same idea as in neutrons stars - give us an almost constant effective temperatures at infinity $T_{\text{eff}}^{\infty} = 7.95 \times 10^5 \text{ K}^{\circ}$ (see the Figure 3).

3.3 Binding Energy

Using our numerical results we compute the binding energy for neutron and quark stars using the relation proposed in Lattimer and Prakash (2001)

$$\frac{BE}{M} = \frac{6q}{5(2-q)},\tag{9}$$

which is a function of the compactness q = M/R. This energy is relevant in the astrophysical context since BE/Mit is measured from the neutrinos emitted in a supernova explosion. We found that the binding energy are in the range 0.10427 < BE/M < 0.1194 with compactness 0.159 < q <0.181 for neutron stars with total masses between 2.01 < $M < 2.16 M_{\odot}$ and sizes of 12 < R < 13.45 km. For quark stars the binding energy obtained run in the range 0.12126 <BE/M < 0.12130 and compactness 0.1835 < q < 0.1836. The compactness of quark stars is greater than compactness in neutron stars, that means that same mass it is contained in a small region. The range of energies using a single layer polytropic and MIT EoS are in agreement with the values reported in Lattimer and Prakash (2001).

4 Summary

We have performed numerical simulations of non-rotating neutron and quark stars using single layer polytropic and MIT bag model equations of state, respectively. In particular, the polytropic EoS was applied to the rest mass and energy densities, keeping the models in which the sound speed is subluminal in the interior of the stars. In this first two cases for neutron stars, we found that the stars with adiabatic index in the range $1.81 < \Gamma < 2.02$ for EoS $p = K \rho^{\Gamma}$ and 2.05 < Γ < 2.40 for $p = K \rho_0^{\Gamma}$ are optimal to reproduce the constrained maximum masses and the corresponding radius recently reported by Rezzolla et al. (2018); Most et al. (2018). We have carried out the same systematic search of parameters to cover the range of individual masses estimated from the GW170817 gravitational wave emission, the outcomes are showed in Figure 1 and values of K reported in table 3.1. Our numerical result for equation of state applied to the rest mass density are in agreement with recent NICER pulsar detection PSR J0030+0451 where a polytropic EoS with adiabatic index $\Gamma = 2.5$ has been used to describe the neutron star matter with mass $M = 1.34^{+0.15}_{-0.16} M_{\odot}$ Riley et al. (2019); Raaijmakers et al. (2019).

On the other hand, for the case of quark stars, the constrained maximum masses computed in Rezzolla et al. (2018); Most et al. (2018) are reached for a single bag energy value $B = 57 \ MeV/fm^3$ giving us a mass $M = 2.1 \ M_{\odot}$ and radius R = 11 km, respectively. Now If we assume that the gravitational waves measured in GW170817 come from quarks stars, the parameter *B* must be in the range 90 $MeV/fm^3 < B < 92 \ MeV/fm^3$ and their respective radius are ~ 8.65-8.75 km, which gives more compact stars. However, our results for the range 57 $MeV/fm^3 < B < 92 \ MeV/fm^3$ can also reproduce the recent estimated mass from gravitational wave detection GW190425 (The LIGO Scientific Collaboration et al. 2020). Notable differences have been found in the radius of neutron and quark stars, the last one gives us more compact stars, i. e., smaller radius.

Together with compactness, we have carried a simplified calculation of effective temperatures measured at infinity by assuming the the temperature at the surface of the star is $T_{\text{eff}} = 10^6$ based in the pulsar observations Lattimer and Prakash (2004); Page et al. (2004). We found that the redshifted effective temperatures for neutron stars are in the range $6.3 \times 10^5 K^o - 8.6 \times 10^5 K^o$, furthermore for quark stars we have been found a constant $T_{\text{eff}}^{\infty} = 7.95 \times 10^5 K^o$.

Finally, we have estimated the binding energy for neutron stars with both single layer polytropic equations of state and found that this quantity ranges from BE/M = 0.10427 to BE/M = 0.1194. For the case of the stars constituted by quark matter, the binding energy is $BE/M \sim 0.121$. From our numerical results - using the simple EoS - is possible to differentiate by using the set of parameter studied here what kind of star we are observing, in the case that it can be measured.

The outcomes presented here can be improved in many ways. First introducing the spin to the stars; is well known that the rotation of the stars gives us a different range of masses and radii. Second, by including a more realistic EoS with multiple layers and crusts. Finally, consider the possibility of mixed matter in the star. We plan to address these features in future works.

Acknowledgements ACO gratefully acknowledges to CONACYT Postdoctoral Fellowship 291168 and 291258. F.D.L-C was supported in part by VIE-UIS, under Grant No. 2493 and by COLCIENCIAS, Colombia, under Grant No. 8863. CC acknowledges partial support by CONACyT Grant CB-2012-177519-F.

7

References

- Abbott, B.P., *et al.*: Phys. Rev. Lett. **119**, 161101 (2017). doi:10.1103/PhysRevLett.119.161101
- Alcock, C., Farhi, E., Olinto, A.: Astrophys. J. 310, 261 (1986). doi:10.1086/164679
- Andersson, N., Ferrari, V., Jones, D.I., Kokkotas, K.D., Krishnan, B., Read, J.S., Rezzolla, L., Zink, B.: General Relativity and Gravitation 43, 409 (2011). 0912.0384. doi:10.1007/s10714-010-1059-4
- Baiotti, L., Rezzolla, L.: Rept. Prog. Phys. 80(9), 096901 (2017). 1607.03540. doi:10.1088/1361-6633/aa67bb
- Becerra-Vergara, E.A., Mojica, S., Lora-Clavijo, F.D., Cruz-Osorio, A.: Phys. Rev. D 100(10), 103006 (2019). 1903.03047. doi:10.1103/PhysRevD.100.103006
- Bodmer, A.R.: Phys. Rev. D 4, 1601 (1971)
- Chodos, A., Jaffe, R.L., Johnson, K., Thorn, C.B., Weisskopf, V.F.: Phys. Rev. D 9, 3471 (1974)
- Cruz-Osorio, A., Lora-Clavijo, F.D.: Mon. Not. R. Astron. Soc. 460, 3193 (2016). doi:10.1093/mnras/stw1149
- Cruz-Osorio, A., Lora-Clavijo, F.D., Guzmán, F.S.: Mon. Not. R. Astron. Soc. 426, 732 (2012). doi:10.1111/j.1365-2966.2012.21794.x
- Cruz-Osorio, A., Sanchez-Salcedo, F.J., Lora-Clavijo, F.D.: Mon. Not. Roy. Astron. Soc. 471(3), 3127 (2017). 1707.05548. doi:10.1093/mnras/stx1815
- East, W.E., Paschalidis, V., Pretorius, F., Shapiro, S.L.: Phys. Rev. D **93**(2), 024011 (2016)
- Farhi, E., Jaffe, R.L.: Phys. Rev. D 30, 2379 (1984)
- Flores, C.V., Hall, Z.B. II, Jaikumar, P.: Phys. Rev. C96(6), 065803 (2017). doi:10.1103/PhysRevC.96.065803
- Gourgoulhon, E., Haensel, P., Livine, R., Paluch, E., Bonazzola, S., Marck, J.-A.: Astron. Astrophys. 349, 851 (1999). astroph/9907225
- Guzman, F.S., Lora-Clavijo, F.D., Morales, M.D.: ArXiv e-prints (2012). 1212.1421
- Itoh, N.: Progress of Theoretical Physics 44, 291 (1970)
- Lai, X.Y., Yu, Y.W., Zhou, E.P., Li, Y.Y., Xu, R.X.: Research in Astronomy and Astrophysics, (2017)
- Lattimer, J.M., Prakash, M.: Astrophysical Journal **550**, 426 (2001). astro-ph/0002232. doi:10.1086/319702
- Lattimer, J.M., Prakash, M.: Science **304**, 536 (2004). arXiv:astroph/0405262. doi:10.1126/science.1090720
- Limousin, F., Gondek-Rosińska, D., Gourgoulhon, E.: Phys. Rev. D **71**(6), 064012 (2005). doi:10.1103/PhysRevD.71.064012
- Lora-Clavijo, F.D., Guzmán, F.S.: Mon. Not. R. Astron. Soc. 429, 3144 (2013). doi:10.1093/mnras/sts573
- Lora-Clavijo, F.D., Cruz-Osorio, A., Guzmán, F.S.: The Astrophysical Journal Supplement Series 218, 24 (2015a). 1408.5846. doi:10.1088/0067-0049/218/2/24
- Lora-Clavijo, F.D., Cruz-Osorio, A., Moreno Méndez, E.: Astrophys. J. Suppl. Ser. 219, 30 (2015b). 1506.08713
- Most, E.R., Weih, L.R., Rezzolla, L., Schaffner-Bielich, J.: arxiv:1803.00549 (2018). 1803.00549
- Özel, F.: Reports on Progress in Physics **76**(1), 016901 (2013). 1210.0916. doi:10.1088/0034-4885/76/1/016901
- Page, D., Lattimer, J.M., Prakash, M., Steiner, A.W.: Astrophys. J. Suppl. Ser. 155(2), 623 (2004). astro-ph/0403657. doi:10.1086/424844
- Paschalidis, V., Stergioulas, N.: Living Reviews in Relativity **20**, 7 (2017). 1612.03050. doi:10.1007/s41114-017-0008-x

- Raaijmakers, G., Riley, T.E., Watts, A.L., Greif, S.K., Morsink, S.M., Hebeler, K., Schwenk, A., Hinderer, T., Nissanke, S., Guillot, S., Arzoumanian, Z., Bogdanov, S., Chakrabarty, D., Gendreau, K.C., Ho, W.C.G., Lattimer, J.M., Ludlam, R.M., Wolff, M.T.: Astrophys. J. Lett. 887(1), 22 (2019). 1912.05703. doi:10.3847/2041-8213/ab451a
- Rezzolla, L., Most, E.R., Weih, L.R.: Astrophys. J. Lett. 852, 25 (2018). 1711.00314. doi:10.3847/2041-8213/aaa401
- Riley, T.E., Watts, A.L., Bogdanov, S., Ray, P.S., Ludlam, R.M., Guillot, S., Arzoumanian, Z., Baker, C.L., Bilous, A.V., Chakrabarty, D., Gendreau, K.C., Harding, A.K., Ho, W.C.G., Lattimer, J.M., Morsink, S.M., Strohmayer, T.E.: Astrophys. J. Lett. 887(1), 21 (2019). 1912.05702. doi:10.3847/2041-8213/ab481c
- Schmitt, A. (ed.): Dense Matter in Compact Stars. Lecture Notes in Physics, Berlin Springer Verlag, vol. 811 (2010). 1001.3294. doi:10.1007/978-3-642-12866-0
- Shu, C.W., Osher, S.J.: J. Comput. Phys. 77, 439 (1988)
- The LIGO Scientific Collaboration, the Virgo Collaboration, Abbott, B.P., Abbott, R., Abbott, T.D., Acernese, F., Ackley, K., aAdams, C., Adams, T., Addesso, P., et al.: Astrophys. J. Lett. 848(2), 12 (2017)
- The LIGO Scientific Collaboration, the Virgo Collaboration, Abbott, B.P., Abbott, R., Abbott, T.D., Abraham, S., Acernese, F., Ackley, K., Adams, et al: arXiv e-prints, 2001 (2020). 2001.01761
- Tooper, R.F.: General Relativistic Polytropic Fluid Spheres. **140**, 434 (1964). doi:10.1086/147939
- Tooper, R.F.: Astrophys. J. 142, 1541 (1965)
- Tsokaros, A., Ruiz, M., Paschalidis, V., Shapiro, S.L., Baiotti, L., Uryū, K.: Phys. Rev. D 95(12), 124057 (2017). 1704.00038. doi:10.1103/PhysRevD.95.124057
- Witten, E.: Phys. Rev. D 30, 272 (1984)
- Yakovlev, D.G., Levenfish, K.P., Potekhin, A.Y., Gnedin, O.Y., Chabrier, G.: Astron. Astrophys. 417, 169 (2004). astroph/0310259. doi:10.1051/0004-6361:20034191
- Zhou, E., Tsokaros, A., Rezzolla, L., Xu, R., Uryū, K.: Universe 4, 48 (2018a). doi:10.3390/universe4030048
- Zhou, E., Tsokaros, A., Rezzolla, L., Xu, R., Uryū, K.: Phys. Rev. D 97(2), 023013 (2018b). doi:10.1103/PhysRevD.97.023013

This manuscript was prepared with the AAS LATEX macros v5.0.