Dissecting Neural ODEs

Stefano Massaroli², Michael Poli^{*1}, Jinkyoo Park¹, Atsushi Yamashita², Hajime Asama² ¹Department of Precision Engineering, The University of Tokyo, Tokyo, Japan ²Department of Industrial & Systems Engineering, KAIST, Daejeon, South Korea ^{*}Equal contribution authors {massaroli, yamashita, asama}@robot.t.u-tokyo.ac.jp {poli_m, jinkyoo.park}@kaist.ac.kr,

Abstract

Continuous deep learning architectures have recently re-emerged as variants of *Neural Ordinary Differential Equations* (Neural ODEs). The infinite-depth approach offered by these models theoretically bridges the gap between deep learning and dynamical systems; however, deciphering their inner working is still an open challenge and most of their applications are currently limited to the inclusion as generic *black-box* modules. In this work, we "open the box" and offer a system-theoretic perspective, including state augmentation strategies and robustness, with the aim of clarifying the influence of several design choices on the underlying dynamics. We also introduce novel architectures: among them, a Galërkin-inspired depth-varying parameter model and neural ODEs with data-controlled vector fields.

1 Introduction

Continuous-depth neural network architectures are built upon the observation that, for particular classes of discrete models with coherent input and output dimensions, e.g. *residual networks* (ResNets) [1], their inter-layer dynamics can be expressed as:

$$\mathbf{h}(s+1) = \mathbf{h}(s) + \mathbf{f}(\mathbf{h}(s), \boldsymbol{\theta}(s)), \quad s \in \mathbb{N},$$

$$\mathbf{h}(0) = \mathbf{x}$$
(1)

where \mathbf{x} is the input data. System (1) resembles the Euler discretization of the ordinary differential equation (ODE):

$$\frac{d\mathbf{h}}{ds} = \mathbf{f}(\mathbf{h}(s), \boldsymbol{\theta}(s)), \quad s \in \mathcal{S} \subset \mathbb{R},$$

$$\mathbf{h}(0) = \mathbf{x}$$
(2)

with $\mathbf{h} \in \mathbb{R}^d$, $\boldsymbol{\theta} : \mathbb{R} \to \mathbb{R}^p$ and $\mathbf{f} : \mathbb{R}^d \times \mathbb{R}^p \to \mathbb{R}$. Neural ODEs [2] represent the latest instance of continuous deep learning models, first developed in the context of continuous recurrent networks [3]. Since their introduction, research on neural ODEs variants [4, 5, 6, 7, 8] has progressed at a rapid pace. However, the search for concise explanations and experimental evaluations of novel architectures has left many fundamental questions unanswered.

In this work, we adopt a system-theoretic approach to develop a deeper understanding of neural ODE dynamics. We leverage diagnostic tools for dynamical systems such as visualization of vector fields and Lyapunov exponents [9] to provide practical insights that can guide the design of neural ODE architectures. Furthermore, we discuss classes of maps vanilla neural ODEs cannot approximate, and, in contrast with what emerges in [10], we provide theoretical and empirical results proving that learning such maps is possible by equipping the model with additional structure. Preprint. Work in progress.

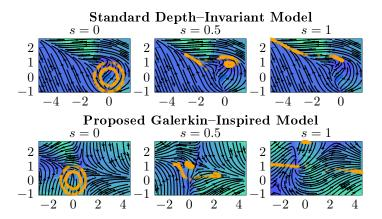


Figure 1: Evolution of the input data through the depth of the neural ODEs over the learned vector fields.

Our work is structured as follows. In Section 3 we highlight important differences between the vanilla neural ODEs formulation and system (2) and introduce a Galërkin-inspired depth-varying parameter model to approximate the true deep limit of residual networks. We discuss how different activation functions shape the vector field and provide an insight on the role of universal function approximation theory in neural ODEs. In Section 4 we treat state augmentation and introduce physics-inspired and parameter efficient alternatives. Moreover, we review image classification results of [10] and verify that the proposed augmentation approaches are more effective in terms of performance and computation. In Section 5, we highlight the need to exercise caution when extrapolating empirical insights from low dimensional to high dimensional spaces when dealing with dynamical systems, as some of their defining properties do not naturally translate between settings. We prove that state augmentation is not always necessary to learn a certain class of maps that vanilla neural ODEs cannot approximate. First, we show that depth-varying vector fields alone are sufficient in dimensions greater than one. Then, we propose two different strategies of incorporating additional structure in the neural ODE to solve the above mentioned problem without state-augmentation. This results in two new classes of models, namely, the data-controlled and adaptive depth neural ODEs. Finally, in Section 6 we link chaos [11] with robustness of neural ODEs. We estimate Lyapunov exponents [9] and show that enforcing stability can improve robustness by regularizing chaos.

2 Background and Related Work

We begin with a brief history of classical approaches to continuous and dynamical system-inspired deep learning.

A brief historical note on continuous deep learning Continuous neural networks have a long history that goes back to continuous time variants of recurrent networks [3]. Since then, several works explored the connection between dynamical systems, control theory and continuous recurrent networks [12], providing stability analyses and introducing delays [13]. Many of these concepts have yet to resurface in the context of neural ODEs. [14] provides an analysis of ResNet dynamics and linked stability with robustness. Injecting stability into discrete neural networks has inspired the design of a series of architectures [15, 16, 17]. [18] explored the algebraic structure of neural networks governed by finite difference equations. Approximating ODEs with neural networks has been discussed in [19, 20]. On the optimization front, several works leverage dynamical system formalism in continuous time [21, 22, 23].

Related work This work concerns neural ordinary differential equations [2] and a systemtheoretic discussion of their dynamical behavior. The main focus is on neural ODEs and not the extensions to other classes of differential equations [4, 5], though the insights developed here can be broadly applied to continuous-depth models. We further develop augmentation [10] and robustness through stability [24] of neural ODEs. We note that a discussion of Lyapunov exponents for discrete neural networks is included in [25]. **Notation** We refer to the set of real numbers as \mathbb{R} . $\|\cdot\|_2$ is the norm induced by the inner product of \mathbb{R}^n . The origin of \mathbb{R}^n is \mathbb{O}_n . Scalars are denoted as lower–case letters, vectors as bold and lower–case and matrices as bold capital letters. Indices of arrays and matrices are reported as superscripts in round brackets. We use *s* instead of *t* as the depth variable to generalize the concept of *time* to *depth*. Throughout this paper the *nested n–spheres* benchmark task introduced in [10] is used extensively. Namely, given r > 0 define $\varphi : \mathbb{R}^n \to \mathbb{Z}$

$$\varphi(\mathbf{x}) = \begin{cases} -1 & \|\mathbf{x}\|_2 < r\\ 1 & \|\mathbf{x}\|_2 \ge r \end{cases}$$
(3)

We consider learning the map $\varphi(\mathbf{x})$ with neural ODEs prepending a linear layer $\mathbb{R}^n \to \mathbb{R}$. Notice that φ has been slightly modified with respect to [10], to be *well-defined* in its domain. For the one-dimensional case, we will often instead refer to map $\varphi(x) = -x$ as the *crossing trajectories* problem. Unless otherwise stated, all ODEs are solved with the adaptive Dormand-Prince [26] method available in the torchdiffeq [2] PyTorch package. In nested *n*-spheres and crossing trajectories problems, we minimize *mean squared error* (MSE) losses of model outputs and mapping φ . Additionally, for all experiments, complete information relative to the implementation is reported in the supplementary materials. The code will be open-sourced after the review phase and is included in the submission.

3 Anatomy of the Neural ODE Formulation

Well-posedness Without any loss of generality let S := [0, 1]. Under mild conditions on \mathbf{f} , namely Lipsichitz continuity with respect to \mathbf{h} and uniform continuity with respect to s, for each initial condition \mathbf{x} , the ODE in (2) admits a unique solution $\mathbf{h}(s)$ defined in the whole S. Thus there is a mapping Φ from \mathbb{R}^n to the space of absolutely continuous functions $S \to \mathbb{R}^n$ such that $\mathbf{h} := \Phi(\mathbf{x})$ satisfies the ODE in (2). The output \mathbf{y} of the neural ODE is then defined as

$$\mathbf{y} = \Phi(\mathbf{x})(1).$$

Symbolically, the output of the neural ode is obtained by the following

$$\mathbf{y} = \mathbf{x} + \int_{\mathcal{S}} \mathbf{f}(\tau, \mathbf{h}(\tau), \boldsymbol{\theta}) d\tau.$$

For the sake of compactness of notation, the flow of a neural ODE at arbitrary $s \in S$ is referred as $\Phi_s(\mathbf{x})$.

Are neural ODEs networks with infinite layers? Vanilla neural ODEs, as they appear in the original paper [2], cannot be considered the deep limit of residual networks (1). In fact, the author consider model

$$\frac{d\mathbf{h}}{ds} = \mathbf{f}(s, \mathbf{h}(s), \boldsymbol{\theta}), \tag{4}$$

where the depth variable s enters in the dynamics per se¹ rather than in the map $s \mapsto \theta$. Model (4) is rather the deep limit of residual networks with identical layers. Nevertheless, this simplified formulation allows the optimization of the network parameters with standard gradient-based techniques, differentiating directly through the ODE solver or by adjoint sensitivity analysis [27]. In "truly continuous" neural ODEs (2) the network training must be carried out optimizing $\theta(s)$ in a functional space. While practical implementations of these truly continuous networks do not exists, two alternative finite-dimensional solutions can be used to parametrize $s \mapsto \theta$:

Define a hypernetwork g (s, θ, ω) describing the variation of θ within the depth domain [6], where ω ∈ ℝ^q is another tensor of traininable parameters and g : ℝ × ℝ^p × ℝ^q → ℝ^p. This approach redefines neural ODEs as the system

$$\frac{d}{ds} \begin{bmatrix} \mathbf{h} \\ \boldsymbol{\theta} \end{bmatrix} = \begin{bmatrix} \mathbf{f}(\mathbf{h}, \boldsymbol{\theta}) \\ \mathbf{g}(s, \boldsymbol{\theta}, \boldsymbol{\omega}) \end{bmatrix}.$$
(5)

¹In practice, s is concatenated to **h** and fed to the network.

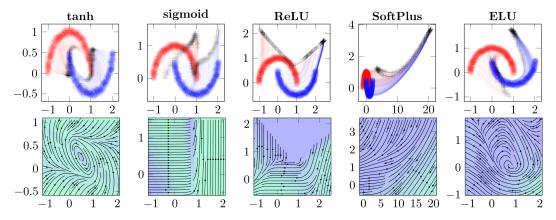


Figure 2: Depth trajectories of the hidden state and relative vector fields f(h) for different activation functions in a nonlinear classification task. It can be noticed how the models with tanh and ELU outperforms the others, as f is able to steer h along negative directions.

Use a Galërkin–style approach, performing an an eigenfunction expansion θ(s) over some functional space of mappings S → ℝ^p:

$$\boldsymbol{\theta}^{(i)}(s) = \sum_{k=0}^{\infty} \gamma_k \psi_k(s) \ \forall i = 1, \dots, p$$

where ψ_k are the eigenfunction of the basis and γ_k the corresponding eigenvalues. In the *Galërkin neural ODEs* we approximate θ with the first m modes and learn the coefficient of the basis function with standard methods. This yields to

$$\frac{d\mathbf{h}}{ds} = \mathbf{f}(\mathbf{h}(s), \boldsymbol{\theta}(s)), \tag{6}$$

$$\boldsymbol{\theta}(s) = \sum_{k=0}^{m} \boldsymbol{\gamma}_k \odot \boldsymbol{\psi}_k(s) \tag{7}$$

and $\Gamma := (\gamma_0, \dots, \gamma_m)$ becomes the set of trainable parameters of the network. We refer to this class of neural ODEs as GalNODEs.

In the case of Galërkin neural ODEs, however, we must fix a prior on the functional class to which $\theta(s)$ is restricted. E.g., if θ is assumed to be a continuous periodic function, we can use the Fourier series. In particular, different assumptions on the problem *geometry*² determine the optimal class of eigefunction expansions, such as Chebichev polynomials or Bessel functions, etc. There exists a significant difference in parameter efficiency between the hypernetwork and Galërkin methods. While hypernetworks generally scale polynomially in *p*, depending on the multi–layer structure of g, the number of parameters in GalNODEs always scales linearly with *p* and the number of modes considered in the series expansion.

Neural ODEs as universal approximators Vanilla neural ODEs are not, in general, universal function approximators (UFAs) [28]. Besides some recent works on the topic [28, 29] this apparent limitation is still not well–understood in the context of continuous–depth models. When neural ODEs are employed as general–purpose black–box modules, some assurances on the approximation capabilities of the model are necessary. [28] noticed that a depth–invariant augmented neural ODE

$$\frac{d}{ds} \begin{bmatrix} \mathbf{h} \\ a \end{bmatrix} = \begin{bmatrix} \mathbf{0}_n \\ f(\mathbf{h}, \boldsymbol{\theta}) \end{bmatrix}, \quad s \in [0, 1]$$

$$\begin{bmatrix} \mathbf{h}(0) \\ a(0) \end{bmatrix} = \begin{bmatrix} \mathbf{x} \\ 0 \end{bmatrix}$$
(8)

where the output is picked as y := a(1), can approximate any function $\Psi : \mathbb{R}^d \to \mathbb{R}$ provided that the neural network $f(\mathbf{x}, \boldsymbol{\theta})$ is an approximator of Ψ , since $a(1) = f(\mathbf{x}, \boldsymbol{\theta})$, mimicking the mapping

²Since the basis function is defined on S, if s is scaled or parametrized differently, the result changes.

 $\mathbf{x} \mapsto f(\mathbf{x}, \theta)$. Although this simple result is not sufficient to provide a constructive blueprint to the design of neural ODE models, it suggests the following (open) questions:

- Why should we use a neural ODE if its vector field can solve the approximation problem as a standalone neural network?
- Can neural ODEs be UFAs with non-UFA vector fields?

On the other hand, if neural ODEs are used in a *scientific machine learning* context [30] requiring an UFA neural network to parametrize the model provides it with the ability to approximate arbitrary dynamical systems.

Mind your activation When using a neural ODE within structured architectures we have to be especially careful with the choice of activation function in the last layer of \mathbf{f} . In fact, the chosen nonlinearity will strongly affect the "shape" of the vector field and, as a consequence, the flows learnable by the model. Therefore, while designing \mathbf{f} as a multi–layer neural network, it is generally advisable to append a linear layer to maximize the expressiveness of the underlying vector field. In some applications, conditioning the vector field (and thus the flows) with a specific nonlinearities can be desirable, e.g., when there exist priors on the desired transformation.

In Figure 2 we see how different activation functions in the last layer of **f** condition the vector fields and the depth evolution of the hidden state in the classification of nonlinearly separable data. It is worth to be noticed that the models with better performance are the ones with *hyperbolic tangent* (tanh) and ELU [31] as the vector field can assume both positive and negative values and, thus, can "force" the hidden state in different directions. On the other hand, with sigmoid, ReLU or softplus [32], the vector field is nonnegative in all directions and thus has limited freedom.

4 Augmenting Neural ODEs

Augmented neural ODEs (ANODEs) [10] propose solving the *initial value problem* (IVP) in a higher dimensional space to limit the complexity of learned flows and therefore reduce the computational burden of the numerical integration scheme. The proposed approach relies on augmenting the baseline state vector \mathbf{h} with another vector \mathbf{a} , initialized at $\mathbf{a}(0) := \mathbb{O}_a \in \mathbb{R}^a$:

$$\frac{d}{ds} \begin{bmatrix} \mathbf{h} \\ \mathbf{a} \end{bmatrix} = \mathbf{f}(s, \mathbf{h}, \mathbf{a}, \boldsymbol{\theta})$$

$$\begin{bmatrix} \mathbf{h}(0) \\ \mathbf{a}(0) \end{bmatrix} = \begin{bmatrix} \mathbf{x} \\ \mathbb{0}_a \end{bmatrix},$$
(9)

where, in this case, $\mathbf{f} : \mathbb{R}^d \times \mathbb{R}^a \to \mathbb{R}^d \times \mathbb{R}^a$. We will henceforth refer to this augmentation strategy as 0-augmentation.

In this section we discuss alternative augmentation strategies for neural ODEs that match or improve on 0–augmentation in terms of performance or parameter efficiency.

Wide neural ODEs Determining the increase in deep neural network capacity as function of layer width has been the focal topic of several analyses [33]. In particular, increasing width is known to improve performance in fully–connected architectures as well as convolutional networks [34], provided the application at hand benefits from the added model capacity. Following this standard deep learning approach, 0–augmentation can be generalized as follows:

$$\frac{d}{ds} \begin{bmatrix} \mathbf{h} \\ \mathbf{a} \end{bmatrix} = \mathbf{f}(s, \mathbf{h}, \mathbf{a}, \boldsymbol{\theta}) \\ \begin{bmatrix} \mathbf{h}(0) \\ \mathbf{a}(0) \end{bmatrix} = \mathbf{g}(\mathbf{x})$$
(10)

where g is a generic neural network. System (10) gives the model more freedom in determining the initial condition for the IVP instead of constraining it to a concatenation of h(0) and \mathbb{O}_a , at a small parameter cost. We refer to this type of augmentation as *input layer* (IL) augmentation and to the model as *IL-neural ODE* (IL-NODE). In applications where maintaining the structure of the first *d* dimensions is important, e.g. approximation of dynamical systems, a parameter efficient alternative of (10) can be obtained by modifying the input network g to only affect the additional *a* dimensions.

Higher–order neural ODEs Further parameter efficiency can be achieved by lifting the neural ODEs to higher orders. For example, a second–order neural ODE of the form:

$$\ddot{\mathbf{h}} = \mathbf{f}(s, \mathbf{h}, \dot{\mathbf{h}}, \boldsymbol{\theta}). \tag{11}$$

By setting $\mathbf{a} := \dot{\mathbf{h}} \in \mathbb{R}^d$, (11) is equivalent to the first–order system

$$\frac{d}{ds} \begin{bmatrix} \mathbf{h} \\ \mathbf{a} \end{bmatrix} = \begin{bmatrix} \mathbf{a} \\ \mathbf{f}(s, \mathbf{h}, \mathbf{a}, \boldsymbol{\theta}) \end{bmatrix}$$
$$\begin{bmatrix} \mathbf{h}(0) \\ \mathbf{a}(0) \end{bmatrix} = \begin{bmatrix} \mathbf{x} \\ \mathbf{g}(\mathbf{x}) \end{bmatrix}$$
(12)

The above can be extended to m-th order neural ODEs as

$$\partial_s^m \mathbf{h} = \mathbf{f} \left(s, \mathbf{h}, \partial_s \mathbf{h}, \dots, \partial_s^{m-1} \mathbf{h}, \boldsymbol{\theta} \right).$$
(13)

A limitation of system (12) is that a naive extension to second order requires a number of augmented dimensions a = d. To allow for flexible augmentations of few dimensions a < d, the formulation of second-order neural ODEs can be modified as follows. Let $\mathbf{h} := (\mathbf{h}_a, \mathbf{h}_r), \mathbf{h}_a \in \mathbb{R}^a, \mathbf{h}_r \in \mathbb{R}^{d-a}$. We can decide to give second order dynamics only to the first *a* states while the dynamics of other d - a states is kept invariant. This approach yields

$$\frac{d}{ds} \begin{bmatrix} \mathbf{h}_{a} \\ \mathbf{h}_{r} \\ \mathbf{a} \end{bmatrix} = \begin{bmatrix} \mathbf{a} \\ \mathbf{f}_{r}(s, \mathbf{h}, \mathbf{a}, \boldsymbol{\theta}_{r}) \\ \mathbf{f}_{a}(s, \mathbf{h}, \mathbf{a}, \boldsymbol{\theta}_{a}) \end{bmatrix},$$

$$\begin{bmatrix} \mathbf{h}_{n}(0) \\ \mathbf{h}_{a}(0) \end{bmatrix} = \begin{bmatrix} \mathbf{x} \\ \mathbf{0}_{a} \end{bmatrix}$$
(14)

with $\theta := (\theta_r, \theta_a)$ and $\mathbf{f} := (\mathbf{f}_r, \mathbf{f}_a)$ such that $\mathbf{f} : \mathbb{R}^d \times \mathbb{R}^a \to \mathbb{R}^d$. Both higher-order and *selective higher-order* neural ODEs are compatible with input layer augmentation.

Augmenting convolution and graph based architectures In the case of *convolutional neural network* (CNN) or *graph neural network* (GNN) architectures, augmentation can be performed along different dimensions i.e. *channel*, heigth, width or similarly node features or number of nodes. The most physically consistent approach, employed in [10] for CNNs, is augmenting along the *channel* dimension, equivalent to providing each pixel in the image additional states. By viewing an image as a lattice graph, the generalization to GNN–based neural ODEs [8] operating on arbitrary graphs can be achieved by augmenting each node feature with *a* additional states.

Revisiting MNIST results for augmented neural ODEs In higher dimensional state spaces, such as those of image classification settings, the benefits of augmentation become subtle and manifest as performance improvements and a lower *number of function evaluations* (NFE) [2]. We revisit the MNIST experiments of [10] and evaluate 4 classes of depth–invariant neural ODEs: namely, vanilla (no augmentation), ANODE (0–augmentation), IL-NODE (input–layer augmentation), and 2nd order (input–layer augmentation). For a fair comparison, the CNN **f** parametrizing the vector field for all augmented neural ODEs take as input 6–channel images: in the case of ANODEs this is achieved by an augmentation with a = 5, whereas for IL–NODEs and 2nd order NODEs a linear convolutional layer is used to lift the channel dimension from 1 to 6. All CNN architectures, aside from vanilla neural ODEs, as well as hyperparameter setups, match that of [10]. The input augmentation network **g** is composed of a single, linear layer. The results for 5 experiments are reported in Table 4. IL–NODEs consistently achieve lower NFEs and higher performance than other variants, whereas second–order neural ODEs offer best relative parameter efficiency.

	NODE	ANODE	IL-NODE	2nd
Test acc.	96.5 ± 0.26	98.0 ± 0.12	98.2 ± 0.09	97.8 ± 0.38
NFE	56	45	33	54
Param.	44,971	45,616	45,676	45,481

Table 1: Test results across 5 seeded runs on MNIST (mean and standard deviation). We report the mean NFE at convergence.

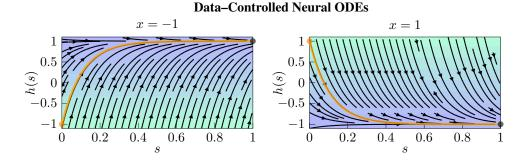


Figure 3: Depth trajectories over vector field of the *data-controlled* neural ODEs (16) for x = 1, x = -1. As the vector field depends on the input data, the model is able to learn the mapping $\varphi(x) = -x$.

It should be noted that prepending an input multi–layer neural network to the neural ODE was the approach chosen in the experimental evaluations of the original neural ODE paper [2] and that [10] decided to forego this approach in favor of a comparison between no input layer and 0–augmentation. However, a significant difference exists between architectures depending on the depth and expressivity of g. Indeed, utilizing non–linear and multi–layer input networks can be detrimental, as discussed in Sec. 5. Empirical evaluations on MNIST show that an augmentation through a single linear layer is sufficient to relieve vanilla neural ODEs of their limitations and achieves the best performance.

5 Augmentation is not always necessary

Blessing of dimensionality Let us consider a worst case scenario for vanilla neural ODEs, e.g., the pathological case of function (3). *Is it always necessary to augment dimensions to solve "hard " problems?* Although the answer is *no*, we must be cautious while extrapolating properties from examples in different (low) dimensions. In fact, dynamics in the first two (spatial) dimension are substantially different from the higher ones, e.g., no chaotic behaviors are possible [35]. For example, in one dimension, it is correct to state that "*two distinct trajectories can never intersect in the state-space*" due the "narrowness" of \mathbb{R} . However, in the "infinitely wider" \mathbb{R}^2 (and so in \mathbb{R}^n), distinct trajectories of a time–varying process can well intersect in the state–space, provided that they do not pass through the same point at the same time. This implies that, in turn, depth–varying models can solve problems such as the nested 2–sphere problem in all dimensions but \mathbb{R} .

The above described phenomenon is deeply linked to the *curse of dimensionality*, which refers to the exponential increase in complexity known to stem from a transition to higher dimensional problems [36]. When dealing with finite datasets, however, the *curse* turns into a *blessing*: the number of data required to approximate a full cover of the surface of the n- sphere, for example, grows exponentially in n. Moreover, the specific data configuration required for the mapping to approximate a true non-homeomorphism becomes less and less likely as the dimension increases. As a result, the theoretical limitation of depth-invariant neural ODEs turns out, in practice, to have only a mild effect on higher dimensional problems.

Hereafter, starting from the one-dimensional case, we propose new classes of models allowing neural ODEs to perform "difficult tasks" without the need of any augmentation.

Data-controlled neural ODEs We hereby derive a new class of neural ODEs, namely the *data-controlled neural ODEs*. To introduce the proposed approach, we start with an analytical result to solve the approximation of $\varphi(x) = -x$. We show how a simple handcrafted ODE can approximate φ with arbitrary accuracy, passing input data x to the vector field. This highlights that, with proper additional structure, neural ODEs can approximate φ without augmentation, contrary to what emerges from [10]. The result is the following:

Theorem 1 For all $\epsilon > 0$, $x \in \mathbb{R}$ there exists a parameter $\theta > 0$ such that

$$|\varphi(x) - h(1)| < \epsilon,\tag{15}$$

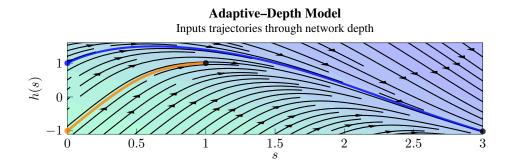


Figure 4: Depth trajectories over vector field of the *adaptive-depth* neural ODEs. The mapping $(-1,1) \mapsto (1,-1)$ can be learned by the proposed model. The key is to assign different integration times to the inputs, thus not requiring the intersection of trajectories.

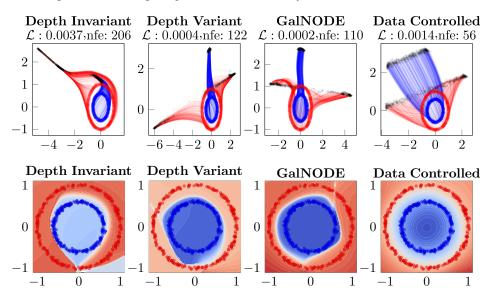


Figure 5: [Above] Depth-flows of the data in the state–space. [Below] Resulting decision boundaries. where h(1) is the solution of the neural ODE

$$\begin{cases} \dot{h}(s) = -\theta(h(s) + x), \\ h(0) = x \end{cases}, s \in [0, 1] .$$
(16)

The proof is reported in the appendix. Figure (3) shows how model (16) is able to approximate $\varphi(x)$ when trained with standard backpropagation. From this hand-crafted model, we can simply define the general *data-controlled* neural ODE by incorporating the input data x into the vector field, i.e.

$$\frac{d\mathbf{h}}{ds} = \mathbf{f}(s, \mathbf{h}(s), \mathbf{x}, \boldsymbol{\theta}).$$

$$\mathbf{h}(0) = \mathbf{x}$$
(17)

where **f** can be any. In particular, in this work we consider **x** and input $\mathbf{h}(s)$ to be concatenated and subsequently fed to **f**. Further experimental results with the latter general model on the representation of φ are reported in the appendix. The main advantage of the proposed approach is that we can condition the vector field on **x**, effectively learning *ad hoc* dynamics for each input data. Although this may seem to lead to overfitting, in a latter experiment we show how this is not the case as these models show the best generalization performance.

Adaptive depth neural ODEs Let us come back to the approximation of $\varphi(x)$. Indeed, without incorporating the input data into \mathbf{f} , it is not possible to realize a mapping $x \mapsto \Phi_s(\mathbf{x})$ mimicking φ , due to the topology preserving property of the flows. Nevertheless, a neural ODE can be employed

to approximate $\phi(x)$ without the need of any crossing trajectory. In fact, if each input is integrated for in a different depth domain, $S(x) = [0, s_x^*]$, it is possible to learn φ without crossing flows as shown in Figure (4). In general, we can use a hypernetwork g trained to learn the integration depth of each sample. In this setting, we define the general *adaptive depth* class as neural ODEs performing the mapping $\mathbf{x} \mapsto \Phi_{q(\mathbf{x})}(\mathbf{x})$, i.e.

$$\mathbf{y} = \mathbf{x} + \int_0^{g(\mathbf{x},\boldsymbol{\omega})} \mathbf{f}(\tau, \mathbf{h}(\tau), \boldsymbol{\theta}) d\tau,$$
(18)

where $g : \mathbb{R}^d \times \mathbb{R}^q \to \mathbb{R}$ is a neural network, $\boldsymbol{\omega}$ are its trainable parameters are **f** is any neural ODE architecture.

Qualitative study of non-augmented neural ODE variants We qualitatively inspect the performance of different neural ODE variants: depth-invariant, depth-variant, Galërkin (GalNODE) and data-controlled. We utilize a nested 2-spheres problem in which all 2^{13} data points are available during training. Models are then qualitatively evaluated based on the complexity of the learned flows and on how accurately they extrapolate to unseen points in the continuous space of the 2-spheres, i.e. the learned decision boundaries. The training is carried out utilizing Adam [37] for 4000 epochs and learning rate 10^{-3} . The models share an architecture comprising 2 hidden, fully-connected layers of size 32. We choose a Fourier series with m = 5 harmonics as the eigenfunctions ψ_k , $k = 1, \ldots, 5$ to compute the parameters $\theta(s)$ of the GalNODE as described in (6).

Figure 5 shows how data–controlled neural ODEs accurately extrapolate outside of the training data with best performance in terms of NFEs, thus with the simplest learned flows. Conversely, depth–variant models tend to overfit, yielding lower training losses and less precise boundaries. Finally, depth–invariant neural ODEs are able to squeeze through the gaps and solve the problem, at a significant NFE cost.

Mind your input networks An alternative approach to learning maps that prove to be challenging to approximate for vanilla neural ODEs involves solving the ODE in a latent state space. Figure 6 shows that with no augmentation, a network composed by a 2 fully–connected layers with non–linear activation followed by a neural ODE can solve the nested 2–spheres problem. However, the flows learned by the neural ODEs are superfluous: indeed, the clusters were already linearly separable after the first non–linear transformation. This example warns against superficial evaluations of neural ODE architectures preceded or followed by several layers of non–linear input and output transformations. In these scenarios, the learned flows risk performing unnecessary transformations and in pathological cases can collapse into a simple identity map. To sidestep these issues, we propose visually inspecting trajectories or performing an ablation experiment on the neural ODE block.

6 Chaos in Neural ODEs

Blending deep learning with system-theory provides a variety of well-studied diagnostic tools for dynamical systems capable of shining light on the behavior of neural differential equations. Here, we discuss how establishing a connection between *Lyapunov exponents* (LEs) [9] and neural ODEs provides insight into their robustness and can guide the discovery of alternative regularization techniques.

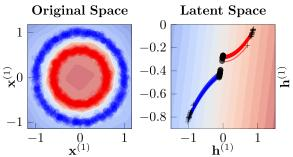


Figure 6: Solving nested 2–spheres without augmentation by prepending a non–linear transformation performed by a 2–layer fully–connected network.

Algorithm 1 LE estimation for neural ODEs

1: Input: $\mathbf{h}(0)$ initial condition, S integration time, δ radius 2: $\mathbf{h}(0) = \mathbf{x}$ 3: $\mathbf{h}_1(0) \sim \mathcal{U}(\mathbf{h}(0), \delta)$ \triangleright Sample from *n*-spherical uniform 4: $\mathbf{h}(S) = f(s, \mathbf{h}(0), \boldsymbol{\theta})$ 5: $\mathbf{h}_1(S) = f(s, \mathbf{h}_1(0), \boldsymbol{\theta})$ 6: $\|\delta \mathbf{h}\| = \|\mathbf{h}(S) - \mathbf{h}_1(S)\|$ 7: $\tilde{\lambda} = \frac{1}{S} \log \frac{\|\delta \mathbf{h}\|}{\delta}$ \triangleright LE estimation 8: Return: $\tilde{\lambda}$, $\|\delta \mathbf{h}\|$

Lyapunov exponents for Neural ODEs Chaos in dynamical system is often described as sensitivity to perturbations of the initial condition. In system theory, the study of chaos has a long history [11, 38] particularly concerning its detection.

Intuitively, LEs describe how different phase space directions contract or expand throughout the trajectory: positive exponents are a strong indicator of chaos [39]. Computing the full spectrum of LEs is challenging and can be accomplished analytically only if certain conditions are met [40]. However, the largest LE $\tilde{\lambda}$ alone provides an upper bound of the exponential rate of divergence of trajectories with δ -close initial conditions:

$$\|\delta \mathbf{h}(T)\|_{2} \le e^{\lambda t} \|\delta \mathbf{h}(0)\|_{2}.$$
⁽¹⁹⁾

We employ a simplified³ version of non-negative LEs estimation algorithm proposed in [40] to investigate the exponential divergence of nearby trajectories. The algorithm is described in (6). We denote a uniform *n*-spherical distribution centered at $\mathbf{h}(0)$ with radius δ as $\mathcal{U}(\mathbf{h}(0), \delta)$. The distribution $\mathcal{U}(\mathbf{h}(0), \delta)$ has probability density constant on its surface and null everywhere else. Algorithm (6) is specified for a single data point for clarity; the extension to arbitrary batch size is straightforward.

Stabilizing via regularization terms The concepts of stability and chaos can be used to regularize neural ODEs through a variety of additional terms. [24] proposes minimizing a loss term:

$$\mathcal{L}_{\text{reg}} = \sum_{i}^{N} \left\| \int_{S}^{2S} |f(\mathbf{h}(s))| ds \right\|_{2},$$
(20)

to achieve stability, where N is the batch size. However, (20) requires integration up to 2S. Inspired by (19), a simple alternative stabilizing regularization term can be considered at no significant additional computational cost:

$$\mathcal{L}_{\text{reg}} = \sum_{i}^{N} \left\| f(s, \mathbf{h}(S), \theta) \right\|_{2}, \tag{21}$$

which penalizes non-fixed points of f. We measure the exponential divergence in δ -close trajectories i.e. $\|\delta h\|_2$ of depth-invariant, depth-variant and stable neural ODEs regularized with (21) trained to solve the nested 3-spheres problem. To do so, algorithm (6) with $\delta = 10^{-3}$ is employed. The results are shown in Figure 7: stability leads to smaller LEs and non-diverging error dynamics.

Are Neural ODEs chaotic systems? Estimated non-negative LEs suggest that neural ODEs may exhibit chaotic dynamics. It should be noted that algorithm (6) involves the choice of hyperparameters δ , and S and can underestimate LEs when the chosen evolution time is too large [40]. However, the obtained values are significantly larger than those observed in other well-known chaotic dynamical systems i.e. Lorenz attractor [11]. The above discussion confirms recent results on adversarial robustness of neural ODEs [24] as stability is observed to act as a chaos regularizer and therefore to reduce sensitivity to perturbations. Future extensions include alternative chaos metrics and additional regularization terms. Moreover, it may be possible to constructively design a non-chaotic, and therefore robust, neural ODE.

³The complete version for longer time series involves *replacements* in case the error grows above a specified threshold.

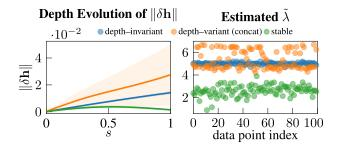


Figure 7: Evaluating sensitivity to perturbations of neural ODEs. Stability is observed to regularize chaos. LEs are estimated for each data point individually.

7 Conclusion

In this work, we develop a system-theoretic perspective on the dynamical behavior of neural ODEs. With the aim of shining light on fundamental questions regarding depth-variance, state augmentation and robustness, we provide theoretical and empirical insights with practical implications for architecture design. The discussion covers the choice of input-layers preceding neural ODE blocks, the vector field shaping effect of different activation functions and the important differences between low dimensional and high dimensional flows. Moreover, we introduce novel variants of neural ODEs: namely, a Galërkin inspired depth-variant model, higher-order and data-controlled neural ODEs. Finally, we prove that functions which cannot be learned by vanilla neural ODEs can be approximated without introducing state augmentation and we link chaos to robustness via Lyapunov exponents and a novel regularization term.

References

- Kaiming He, Xiangyu Zhang, Shaoqing Ren, and Jian Sun. Deep residual learning for image recognition. In *Proceedings of the IEEE conference on computer vision and pattern recognition*, pages 770–778, 2016.
- [2] Tian Qi Chen, Yulia Rubanova, Jesse Bettencourt, and David K Duvenaud. Neural ordinary differential equations. In Advances in neural information processing systems, pages 6571– 6583, 2018.
- [3] Michael A Cohen and Stephen Grossberg. Absolute stability of global pattern formation and parallel memory storage by competitive neural networks. *IEEE transactions on systems, man, and cybernetics*, (5):815–826, 1983.
- [4] Belinda Tzen and Maxim Raginsky. Neural stochastic differential equations: Deep latent gaussian models in the diffusion limit. *arXiv preprint arXiv:1905.09883*, 2019.
- [5] Junteng Jia and Austin R Benson. Neural jump stochastic differential equations. In Advances in Neural Information Processing Systems, pages 9843–9854, 2019.
- [6] Tianjun Zhang, Zhewei Yao, Amir Gholami, Kurt Keutzer, Joseph Gonzalez, George Biros, and Michael Mahoney. Anodev2: A coupled neural ode evolution framework. arXiv preprint arXiv:1906.04596, 2019.
- [7] Çağatay Yıldız, Markus Heinonen, and Harri Lähdesmäki. Ode² vae: Deep generative second order odes with bayesian neural networks. *arXiv preprint arXiv:1905.10994*, 2019.
- [8] Michael Poli, Stefano Massaroli, Junyoung Park, Atsushi Yamashita, Hajime Asama, and Jinkyoo Park. Graph neural ordinary differential equations, 2019.
- [9] V Oseledec. A multiplicative ergodic theorem, characteristic lyapnov exponents of dynamical systems (transactions of the moscow mathematical society, 19). *American Mathematical Society, Providence, RI*, 1968.
- [10] Emilien Dupont, Arnaud Doucet, and Yee Whye Teh. Augmented neural odes. In Advances in Neural Information Processing Systems, pages 3134–3144, 2019.
- [11] Edward N Lorenz. Deterministic nonperiodic flow. *Journal of the atmospheric sciences*, 20(2):130–141, 1963.

- [12] Huaguang Zhang, Zhanshan Wang, and Derong Liu. A comprehensive review of stability analysis of continuous-time recurrent neural networks. *IEEE Transactions on Neural Networks* and Learning Systems, 25(7):1229–1262, 2014.
- [13] CM Marcus and RM Westervelt. Stability of analog neural networks with delay. *Physical Review A*, 39(1):347, 1989.
- [14] Eldad Haber and Lars Ruthotto. Stable architectures for deep neural networks. *Inverse Problems*, 34(1):014004, 2017.
- [15] Bo Chang, Minmin Chen, Eldad Haber, and Ed H Chi. Antisymmetricrnn: A dynamical system view on recurrent neural networks. *arXiv preprint arXiv:1902.09689*, 2019.
- [16] Eldad Haber, Keegan Lensink, Eran Triester, and Lars Ruthotto. Imexnet: A forward stable deep neural network. arXiv preprint arXiv:1903.02639, 2019.
- [17] Shaojie Bai, J. Zico Kolter, and Vladlen Koltun. Deep equilibrium models. In H. Wallach, H. Larochelle, A. Beygelzimer, F. d'Alché Buc, E. Fox, and R. Garnett, editors, *Advances in Neural Information Processing Systems 32*, pages 688–699. Curran Associates, Inc., 2019.
- [18] Michael Hauser, Sean Gunn, Samer Saab Jr, and Asok Ray. State-space representations of deep neural networks. *Neural computation*, 31(3):538–554, 2019.
- [19] Yi-Jen Wang and Chin-Teng Lin. Runge-kutta neural network for identification of dynamical systems in high accuracy. *IEEE Transactions on Neural Networks*, 9(2):294–307, 1998.
- [20] Cristian Filici. On a neural approximator to odes. *IEEE transactions on neural networks*, 19(3):539–543, 2008.
- [21] Andre Wibisono, Ashia C Wilson, and Michael I Jordan. A variational perspective on accelerated methods in optimization. *proceedings of the National Academy of Sciences*, 113(47):E7351–E7358, 2016.
- [22] Chris J Maddison, Daniel Paulin, Yee Whye Teh, Brendan O'Donoghue, and Arnaud Doucet. Hamiltonian descent methods. *arXiv preprint arXiv:1809.05042*, 2018.
- [23] Stefano Massaroli, Michael Poli, Federico Califano, Angela Faragasso, Jinkyoo Park, Atsushi Yamashita, and Hajime Asama. Port-hamiltonian approach to neural network training. arXiv preprint arXiv:1909.02702, 2019.
- [24] YAN Hanshu, DU Jiawei, TAN Vincent, and FENG Jiashi. On robustness of neural ordinary differential equations. In *International Conference on Learning Representations*, 2019.
- [25] Husheng Li. Analysis on the nonlinear dynamics of deep neural networks: Topological entropy and chaos. arXiv preprint arXiv:1804.03987, 2018.
- [26] Peter J Prince and John R Dormand. High order embedded runge-kutta formulae. Journal of Computational and Applied Mathematics, 7(1):67–75, 1981.
- [27] Lev Semenovich Pontryagin, EF Mishchenko, VG Boltyanskii, and RV Gamkrelidze. The mathematical theory of optimal processes. 1962.
- [28] Han Zhang, Xi Gao, Jacob Unterman, and Tom Arodz. Approximation capabilities of neural ordinary differential equations. arXiv preprint arXiv:1907.12998, 2019.
- [29] Qianxiao Li, Ting Lin, and Zuowei Shen. Deep learning via dynamical systems: An approximation perspective. arXiv preprint arXiv:1912.10382, 2019.
- [30] Christopher Rackauckas, Yingbo Ma, Julius Martensen, Collin Warner, Kirill Zubov, Rohit Supekar, Dominic Skinner, and Ali Ramadhan. Universal differential equations for scientific machine learning. arXiv preprint arXiv:2001.04385, 2020.
- [31] Djork-Arné Clevert, Thomas Unterthiner, and Sepp Hochreiter. Fast and accurate deep network learning by exponential linear units (elus). *arXiv preprint arXiv:1511.07289*, 2015.
- [32] Hao Zheng, Zhanlei Yang, Wenju Liu, Jizhong Liang, and Yanpeng Li. Improving deep neural networks using softplus units. In 2015 International Joint Conference on Neural Networks (IJCNN), pages 1–4. IEEE, 2015.
- [33] Zhou Lu, Hongming Pu, Feicheng Wang, Zhiqiang Hu, and Liwei Wang. The expressive power of neural networks: A view from the width. In *Advances in neural information processing systems*, pages 6231–6239, 2017.

- [34] Sergey Zagoruyko and Nikos Komodakis. Wide residual networks. *arXiv preprint arXiv:1605.07146*, 2016.
- [35] Hassan K Khalil and Jessy W Grizzle. *Nonlinear systems*, volume 3. Prentice hall Upper Saddle River, NJ, 2002.
- [36] Jerome H Friedman. On bias, variance, 0/11oss, and the curse-of-dimensionality. *Data mining and knowledge discovery*, 1(1):55–77, 1997.
- [37] Diederik P Kingma and Jimmy Ba. Adam: A method for stochastic optimization. *arXiv* preprint arXiv:1412.6980, 2014.
- [38] Robert Shaw. Strange attractors, chaotic behavior, and information flow. Zeitschrift für Naturforschung A, 36(1):80–112, 1981.
- [39] Giancarlo Benettin, Luigi Galgani, Antonio Giorgilli, and Jean-Marie Strelcyn. Lyapunov characteristic exponents for smooth dynamical systems and for hamiltonian systems; a method for computing all of them. part 1: Theory. *Meccanica*, 15(1):9–20, 1980.
- [40] Alan Wolf, Jack B Swift, Harry L Swinney, and John A Vastano. Determining lyapunov exponents from a time series. *Physica D: Nonlinear Phenomena*, 16(3):285–317, 1985.

A Proof of Theorem 1

Analytic solution for crossing trajectories

Proof 1 The general solution of (16) is

$$h(s) = x(2e^{-\theta s} - 1)$$

Indeed it holds: $\lim_{s\to\infty} h(s) = -x$. Thus,

$$\begin{split} e &= \varphi(x) - h(1) = x + x(2e^{-\theta} - 1) = 2xe^{-\theta} \\ \Leftrightarrow & |e| = 2|x|e^{-\theta} \end{split}$$

It follows that

$$2|x|e^{-\theta} < \epsilon$$

$$\Leftrightarrow e^{-\theta} < \frac{\epsilon}{2|x|}$$

$$\Leftrightarrow \theta > -\ln\left(\frac{\epsilon}{2|x|}\right)$$

Thus it is possible to find a lower bound on the model parameter θ so that for any $\epsilon > 0$, $||e|| < \epsilon$.

B Further Experimental Results

Computational resources The experiments were carried out on a cluster of 2x12GB NVIDIA[®] Titan Xp GPUs and CUDA 10.1. All neural ODEs were trained on GPU using torchdiffeq [2] PyTorch package.

General experimental setup We report here information and hyperparameters that are shared across several experiments. For the nested *n*-spheres problem we use $2^{13} = 8192$ data points evenly split between the two classes. In general, the models are trained for 2000 epochs using *Adam* [37] with learning rate $lr = 10^{-3}$ and no scheduling. The adjoint sensitivity method is used only in MNIST experiments, whereas we choose backpropagation through the numerical solver for all the other empirical evaluations. This choice is motivated by the need for smaller numerical errors on the gradient, necessary to learn more complex and dynamic flows often required by depth-invariant neural ODE variants. All neural ODEs are solved numerically via the *Dormand–Prince* method [26] with both relative and absolute tolerances set to 10^{-3} for MNIST classification and 10^{-6} in all other cases.

Concat refers to depth–variant neural ODE variants where the depth–variable *s* is concatenated to the input h as done in [2].

B.1 Section 3

Effects of activations In order to compare the effect of different activation functions in the last layer of \mathbf{f} , we set up a nonlinear classification task with the half-moons dataset. For the sake of completeness, we selected activations of different "types", i.e.,

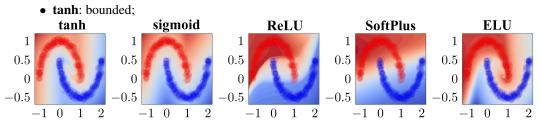


Figure 8: Decision boundaries learned by the vector field of a neural ODE are directly conditioned by the choice of activation function.

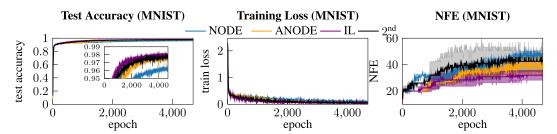


Figure 9: Training curves on MNIST for the different augmentation variants of NODEs. Shaded area indicates the 1 standard deviation interval.

	Vanilla	1	ANODE		
Layer	In dim.	Out dim.	In dim.	Out dim.	Activation
in layer	_	_	_	_	None
f-1	1	64	6	64	ReLU
f-2	64	64	64	64	ReLU
f -3	64	1	64	6	None
	IL-NODE		2nd		
Layer	IL–NODE In dim.	Out dim.	2nd In dim.	Out dim.	Activation
Layer in layer		Out dim. 6		Out dim. 6	Activation
			In dim.		
in layer	In dim.	6	In dim.	6	None

Table 2: Channel dimensions across the architectures used for MNIST experiments. The output is passed to a single linear layer to obtain classification probabilities for the 10 digit classes. For 2nd, **f** is only tasked with computing the velocity vector field and has thus smaller output dimensions.

- sigmoid: bounded, non-negative output;
- ReLU/softplus: unbounded, non-negative output;
- ELU: positively unbounded and negatively bounded.

The dataset is comprised of 2^{13} data points. We utilize the entire dataset for training and evaluation since the experiment has the aim of delivering a qualitative description of the learned vector fields. **f** has been selected as a multilayer perceptron with two hidden layers of 16 neurons each. The training has been carried out using Adam [37] optimizer with learning rate 10^{-3} and weight decay set to 10^{-4} .

Figure 8 shows how different activation functions shape the vector field and as a result the decision boundary.

B.2 Section 4

MNIST experiments We closely follow the experimental setup of [10]. We use *Adam* with learning rate 10^{-3} and batch size 256. We use 3–layer depth–invariant CNNs for parametrizing the vector fields **f**. The choice of depth–invariance is motivated by the discussion carried out in Section 5: both augmentation and depth–variance can relieve approximation limitations of vanilla, depth–invariant neural ODEs. As a result, including both renders the ablation study for augmentation strategies less accurate.

For input layer augmented neural ODE models, namely IL–NODE and 2nd order, we prepend to the neural ODE a single, linear CNN layer. The hidden channel dimension of the CNN parametrizing f is set to 64. Second order neural ODEs, *2nd*, use f to compute the vector field of velocities:

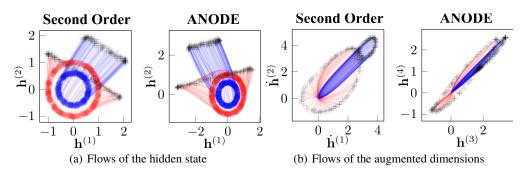


Figure 10: Second Order versus ANODE. Trajectories in the respective hidden spaces of the data.

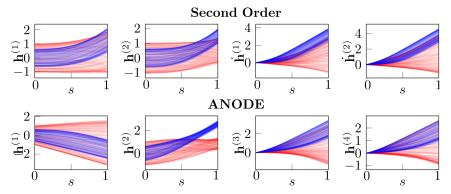


Figure 11: Depth evolution of the hidden and augmented dimensions.

therefore, the output of **f** is $\frac{d}{2}$ -dimensional, and the remaining $\frac{d}{2}$ outputs to concatenate (vector field of *positions*) are obtained as the last $\frac{d}{2}$ elements of **h**. Architectures are shown in detail in Table 2.

Figure 9 highlights how vanilla neural ODEs are capable of convergence without any spikes in loss or NFEs. We speculate the numerical issues encountered in [10] to be a consequence of the specific neural network architecture used to parametrize the vector field \mathbf{f} , which employed an excessive number of channels inside \mathbf{f} , i.e 92.

Augmentation experiments on nested 2-spheres We qualitatively compare ANODE with second order neural ODEs (*2nd*) on the nested 2-spheres problem to verify whether the proposed second order model is capable of learning simple, non–stiff flows in a more parameter efficient manner. Both models have **f** parametrized by a neural network with 2 hidden layers of 16 neurons. Moreover, for both models, only the first two "non–augmented" hidden states are retained and fed to the linear classification layer following the neural ODE. The training is carried out by backpropagating directly through the solver. Figures 10 and 11 show the flows of states and augmented states for both models.

B.3 Section 5

Experiments on crossing trajectories We trained both state–of–the–art and proposed models to learn the map $\varphi(x) = -x$. We created a training dataset sampling x equally spaced in [-1, 1]. The models have been trained to minimize L1 losses using Adam [37] with learning rate $lr = 10^{-3}$ and weight decay 10^{-5} for 1000 epochs using the whole batch.

- Vanilla neural ODEs We trained vanilla neural ODEs, i.e. both depth-invariant and depth variant models ("concat" and GalNODE). As expected, these models cannot approximate φ . Both depth-invariant and *concat* have been selected with two hidden layers of 16 and 32 neurons each, respectively and *tanh* activation. The GalNODE have been designed with one hidden layer of 32 neurons whose depth-varying weights were parametrized by a Fourier series of five modes. The resulting trajectories over the learned vector fields are shown in Fig. 12.
- **Data-controlled neural ODEs** We evaluate both the handcrafted linear depth-invariant model (16) and the general formulation of data-controlled models (17) where the latter was

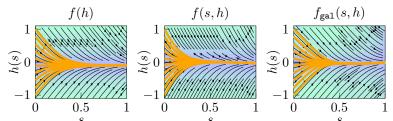


Figure 12: Depth evolution over the learned vector fields of the standard models: depth-invariant and depth-variant ("concat" f(s, h) and GalNODE $f_{gal}(s, h)$). As expected the Neural ODE cannot approximate the mapping $\varphi(x) = -x$.

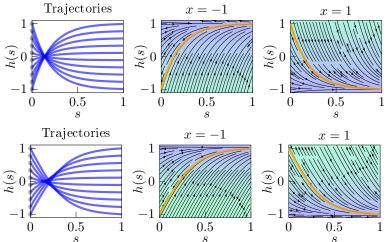


Figure 13: Depth evolution over the learned vector fields of the data-controlled models. [above] Linear model (16). [below] General data-controlled model (17).

realized with two hidden layers of 32 neurons each and *tanh* activation in all layers but the output. Note that proof 1 provides analytically a lower bound on the linear model parameter to ensure the loss to be upper–bounded by a desired ϵ , making its training superfluous. Nevertheless, we provide results with a trained version to show that the benefits of linear data–controlled neural ODEs are compatible with gradient–based learning. The results are shown in Fig. 13. The input data information embedded into the vector field allows the neural ODE to steer the hidden state towards the desired label through its continuous depth. Data–controlled neural ODEs can be used to learn non–homeomorphic mappings without augmentation.

• Adaptive depth neural ODEs The experiments have been carried out with a depth-variant neural ODE in "concat" style where **f** was parametrized by a neural network with two hidden layers of 8 units and tanh activation. Moreover, the function $g(x, \omega)$ computing the data-adaptive depth of the neural ODE was composed by a neural network with one hidden layer (8 neurons and ReLU activation) whose output is summed to one and then taken in absolute value,

$$g(x) = \left| 1 + \mathbf{w}_o^\top \sigma(\mathbf{w}_i x + \mathbf{b}_i) + b_o \right|$$

where σ is the ReLU activation, \mathbf{w}_o , \mathbf{w}_i , $\mathbf{b}_i \in \mathbb{R}^8$ and $\boldsymbol{\omega} = (\mathbf{w}_o, b_o, \mathbf{w}_i, \mathbf{b}_i)$. In particular, the summation to one has been employed to help the network "sparsify" the learned integration depths and avoid highly stiff vector fields, while the absolute value is needed to avoid infeasible integration intervals. The training results can be visualized in Fig. 14. It is worth to be noticed how this early results should be intended as a new research direction for neural ODEs rather than a definitive evaluation of the proposed method, out of the scope of this paper and postponed to future work. Furthermore, for the sake of simplicity, the result of Fig. 4 showed in the main text has been obtained by training the model only on $x \in \{-1, 1\}$ and setting by hand $s_{-1}^* = 1$, $s_1^* = 3$.

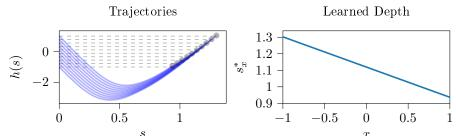


Figure 14: Evolution of the input data through the depth of the neural ODEs

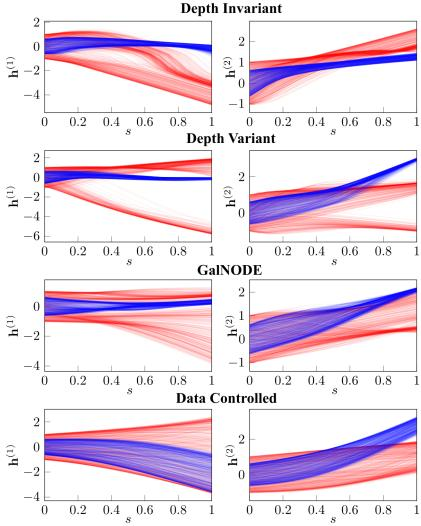


Figure 15: Evolution of the input data through the depth of the neural ODEs

Qualitative study of non-augmented neural ODE variants Further experimental results on the performances of different neural ODEs dealing with the nested 2–sphere task are here reported. In particular, Fig. 15 shows the depth evolution of the data for the different architectures, Fig., 16 provides an examples of the weight functions learned by the GalNODE. Finally, Fig. 17 is an extended version of Fig. 1 displaying how the input data are transported by the vector fields through the neural ODEs' depth towards linearly separable manifolds.

Experiments on design of input networks for neural ODEs We tackle the nested 2–spheres task with a neural ODE preceded by a simple 2–layer neural network with 16 units and ReLU activation. The second layer is linear.

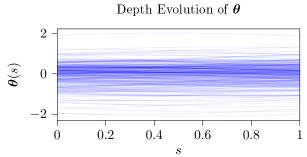


Figure 16: Weights functions learned by the GalNODE for the nested 2-spheres task.

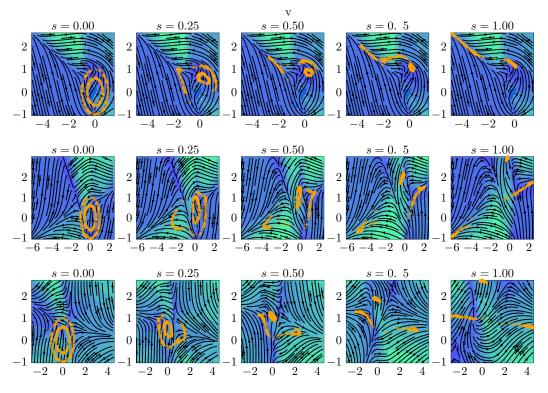


Figure 17: Depth evolution of the learned vector fields

B.4 Section 6

Definition of Lyapunov exponents Given a dynamical system $\dot{\mathbf{h}} = \mathbf{f}(\mathbf{h}(t), t)$ with $\mathbf{h} \in \mathbb{R}^n$ its *i*-th Lyapunov exponent LE measures the local deformation of an infinitesimal *n*-sphere of initial conditions: [40]:

$$\lambda_i = \lim_{t \to \infty} \frac{1}{t} \log \frac{p_i(t)}{p_i(0)} \tag{22}$$

where $p_i(t)$ denotes the *i*-th ellipsoidal principal axis.

Estimation of Lyapunov exponents To estimate the largest Lyapunov exponents of neural ODEs, We employ algorithm 6 with $\delta = 10^{-3}$ on 3 neural ODE variants: depth-invariant, depth-variant ("concat") and depth-variant regularized via (21). The neural ODEs are trained on a nested 3-spheres problem following the *general experimental setup*. The neural network parametrizing the vector field **f** is comprised of two layers of 16 units each.