Performative Prediction

Juan C. Perdomo* Tijana Zrnic* Celestine Mendler-Dünner Moritz Hardt {jcperdomo, tijana.zrnic, mendler, hardt}@berkeley.edu

University of California, Berkeley

March 9, 2022

Abstract

When predictions support decisions they may influence the outcome they aim to predict. We call such predictions *performative*; the prediction influences the target. Performativity is a well-studied phenomenon in policy-making that has so far been neglected in supervised learning. When ignored, performativity surfaces as undesirable distribution shift, routinely addressed with retraining.

We develop a risk minimization framework for performative prediction bringing together concepts from statistics, game theory, and causality. A conceptual novelty is an equilibrium notion we call performative stability. Performative stability implies that the predictions are calibrated not against past outcomes, but against the future outcomes that manifest from acting on the prediction. Our main results are necessary and sufficient conditions for the convergence of retraining to a performatively stable point of nearly minimal loss.

In full generality, performative prediction strictly subsumes the setting known as *strategic classification*. We thus also give the first sufficient conditions for retraining to overcome strategic feedback effects.

1 Introduction

Supervised learning excels at pattern recognition. When used to support consequential decisions, however, predictive models can trigger actions that influence the outcome they aim to predict. We call such predictions *performative*; the prediction causes a change in the distribution of the target variable.

Consider a simplified example of predicting credit default risk. A bank might estimate that a loan applicant has an elevated risk of default, and will act on it by assigning a high interest rate. In a self-fulfilling prophecy, the high interest rate further increases the customer's default risk. Put differently, the bank's predictive model is not calibrated to the outcomes that manifest from acting on the model.

Once recognized, performativity turns out to be ubiquitous. Traffic predictions influence traffic patterns, crime location prediction influences police allocations that may deter crime, recommendations shape preferences and thus consumption, stock price prediction determines trading activity and hence prices.

^{*} Equal contribution.

When ignored, performativity can surface as a form of *distribution shift*. As the decisionmaker acts according to a predictive model, the distribution over data points appears to change over time. In practice, the response to such distribution shifts is to frequently *retrain* the predictive model as more data becomes available. Retraining is often considered an undesired yet necessary—cat and mouse game of chasing a moving target.

What would be desirable from the perspective of the decision maker is a certain equilibrium where the model is optimal for the distribution it induces. Such equilibria coincide with the stable points of retraining, that is, models invariant under retraining. Performativity therefore suggests a different perspective on retraining, exposing it as a natural equilibrating dynamic rather than a nuisance.

This raises fundamental questions. When do such stable points exist? How can we efficiently find them? Under what conditions does retraining converge? When do stable points also have good predictive performance? In this work, we formalize performative prediction, tying together conceptual elements from statistical decision theory, causal reasoning, and game theory. We then resolve some of the fundamental questions that performativity raises.

1.1 Our contributions

We put performativity at the center of a decision-theoretic framework that extends the classical statistical theory underlying risk minimization. The goal of risk minimization is to find a decision rule, specified by model parameters θ , that performs well on a fixed joint distribution \mathcal{D} over covariates *X* and an outcome variable *Y*.

Whenever predictions are performative, the choice of predictive model affects the observed distribution over instances Z = (X, Y). We formalize this intuitive notion by introducing a map $\mathcal{D}(\cdot)$ from the set of model parameters to the space of distributions. For a given choice of parameters θ , we think of $\mathcal{D}(\theta)$ as the distribution over features and outcomes that results from making decisions according to the model specified by θ . This mapping from predictive model to distribution is the key conceptual device of our framework.

A natural objective in performative prediction is to evaluate model parameters θ on the resulting distribution $\mathcal{D}(\theta)$ as measured via a loss function ℓ . This results in the notion we call *performative risk*, defined as

$$\mathrm{PR}(\theta) = \mathop{\mathbb{E}}_{Z \sim \mathcal{D}(\theta)} \ell(\theta; Z).$$

The difficulty in minimizing $PR(\theta)$ is that the distribution itself depends on the argument θ , a dependence that defeats traditional theory for risk minimization. Moreover, we generally envision that the map $\mathcal{D}(\cdot)$ is unknown to the decision maker.

Perhaps the most natural algorithmic heuristic in this situation is a kind of fixed point iteration: Repeatedly find a model that minimizes risk on the distribution resulting from the previous model, corresponding to the update rule

$$\theta_{t+1} = \arg\min_{\theta} \mathbb{E}_{Z \sim \mathcal{D}(\theta_t)} \ell(\theta; Z).$$

We call this procedure *repeated risk minimization*. We also analyze its empirical counterpart, where we work with finite samples. These procedures exemplify a family of *retraining* heuristics that are ubiquitous in practice for dealing with all kinds of distributions shifts irrespective of cause.

A necessary and sufficient condition for repeated risk minimization to converge in objective value is that the model has minimal loss on the distribution it entails:

$$PR(\theta) = \min_{\theta'} \mathop{\mathbb{E}}_{Z \sim \mathcal{D}(\theta)} \ell(\theta'; Z)$$

We refer to this condition as *performative stability*, noting that it is neither implied by nor does it imply minimal performative risk.

Our central result can be summarized informally as follows.

Theorem 1.1 (Informal). If the loss is smooth, strongly convex, and the mapping $\mathcal{D}(\cdot)$ is Lipschitz, then repeated risk minimization converges to performative stability at a linear rate.

Moreover, if any one of these assumptions does not hold, repeated risk minimization can fail to converge at all.

The notion of Lipschitz continuity here refers to the Euclidean distance on model parameters and the Wasserstein distance on distributions. Informally, it requires that a small change in model parameters θ does not have an outsized effect on the induced distribution $\mathcal{D}(\theta)$.

In contrast to standard supervised learning, convexity alone is *not* sufficient for convergence in objective value, even if the other assumptions hold. Performative prediction therefore gives a new and interesting perspective on the importance of strong convexity.

Strong convexity has a second benefit. Not only does retraining converge to a stable point at a linear rate, this stable point also approximately minimizes the performative risk.

Theorem 1.2 (Informal). If the loss is Lipschitz and strongly convex, and the map $\mathcal{D}(\cdot)$ is Lipschitz, all stable points and performative optima lie in a small neighborhood around each other.

Recall that performative stability on its own does not imply minimal performative risk. What the previous theorem shows, however, is that strong convexity guarantees that we can approximately satisfy both.

We complement our main results with a case study in *strategic classification*. Strategic classification aims to anticipate a strategic response to a classifier from an individual, who can change their features prior to being classified. We observe that strategic classification is a special case of performative prediction. On the one hand, this allows us to transfer our technical results to this established setting. In particular, our results are the first to give a guarantee on repeated risk minimization in the strategic setting. On the other hand, strategic classification provides us with one concrete setting for what the mapping $\mathcal{D}(\cdot)$ can be. We use this as a basis of an empirical evaluation in semi-synthetic setting, where the initial distribution is based on a real data set, but the distribution map is modeled.

1.2 Related work

Performativity is a broad concept in the social sciences, philosophy, and economics [26, 15]. Below we focus on the relationship of our work to the most relevant technical scholarship.

Learning on non-stationary distributions. A closely related line of work considers the problem of *concept drift*, broadly defined as the problem of learning when the target distribution over instances drifts with time. This setting has attracted attention both in the learning theory community [24, 3, 2] and by machine learning practitioners [10].

Concept drift is more general phenomenon than performativity in that it considers arbitrary sources of shift. However, studying the problem at this level of generality has led to a number of difficulties in creating a unified language and objective [34, 10], an issue we circumvent by assuming that the population distribution is determined by the deployed classifier. Importantly, this line of work also discusses the importance of retraining [35, 10]. However, it stops short of discussing the need for stability or analyzing the long-term behavior of retraining.

Relationship to strategic classification. Strategic classification recognizes that individuals often adapt to the specifics of a decision rule so as to gain an advantage (see, e.g., [8, 5, 11, 21]). Recent work in this area considers issues of incentive design [23, 27], control over an algorithm [7], and fairness concerns [17, 28]. Our model of performative prediction includes all notions of strategic adaption that we are aware of as a special case. Unlike many works in this area, our results do not depend on a specific *cost function* for changing individual features. Rather, we rely on an assumption about the sensitivity of the data-generating distribution to changes in the model parameters.

Recently, there's been increased interest within the algorithmic fairness community in classification dynamics. See, for example, Liu et al. [25], Hu and Chen [16], and Hashimoto et al. [14]. The latter work considers repeated risk minimization, but from the perspective of what it does to a measure of disparity between groups.

Relationship to causal inference. The reader familiar with causal models should think of $\mathcal{D}(\theta)$ as the joint distribution over data (X, Y) resulting from a do-intervention that sets the model parameters to θ and computes the effects of that intervention. Our results apply to arbitrary structural causal models, which is why we need not expose the graphical structure of the model. Importantly, this underlying mapping $\mathcal{D}(\cdot)$ (or causal model) remains fixed and does not change over time or by intervention.

It is common to frame classification and prediction as an intervention or *treatment*. Properties of the interventional distribution $\mathcal{D}(\theta)$, such as treatment effects, can then be analyzed using various tools of causal inference [30, 18] under standard assumptions. In particular, consider recent work on *counterfactual prediction* [13]. For a discussion of prediction for policy-making, see [22]. What sets our work apart from the causal inference literature is our focus on the stability notion and the iterative retraining procedure for finding stable points.

Relationship to optimization and reinforcement learning. The two solution concepts we introduce generalize the usual notion of optimality in (empirical) risk minimization to our new framework of performativity. Similarly, we extend the classical property of gradient descent acting as a contraction under smooth and strongly convex losses to account for distribution shifts due to performativity. Finally, we discuss how different regularity assumptions on the loss function affect convergence of retraining schemes, much like optimization works discuss these assumptions in the context of convergence of iterative optimization algorithms.

In general, any instance of performative prediction can be reframed as a reinforcement learning problem. However, by studying these problems from such a broad perspective, we fail to appreciate many of the intricacies of performativity which make the problem interesting and tractable to analyze.

2 Framework and main definitions

In this section, we formally introduce the principal solution concepts of our framework: performative optimality and performative stability.

Throughout our presentation, we focus on predictive models that are parametrized by a vector $\theta \in \Theta$, where the parameter space Θ is a closed, convex set $\Theta \subseteq \mathbb{R}^d$. We use capital letters to denote random variables and their lowercase counterparts to denote realizations of these variables. We consider instances z = (x, y) defined as feature, outcome pairs, where $x \in \mathbb{R}^{m-1}$ and $y \in \mathbb{R}$.

2.1 Performative optimality

In supervised learning, the goal is to learn a predictor f_{θ} which minimizes the expected loss with respect to feature, outcome pairs (x, y) drawn i.i.d from a fixed distribution \mathcal{D} . The optimal classifier $f_{\theta_{SL}}$ solves the following optimization problem,

$$\theta_{\mathrm{SL}} \in \operatorname*{arg\,min}_{\theta \in \Theta} \mathbb{E}_{Z \sim \mathcal{D}} \ell(Z; \theta),$$

where $\ell(z; \theta)$ denotes the loss of predictor f_{θ} at a point *z*.

We contrast this with the *performative optimum*. As introduced previously, in settings where predictions support decisions, the manifested distribution over features and outcomes is in part determined by the deployed classifier. Instead of considering a fixed distribution \mathcal{D} , each classifier f_{θ} induces a potentially different distribution $\mathcal{D}(\theta)$ over instances z. A predictor must therefore be evaluated with regard to the expected loss over the distribution $\mathcal{D}(\theta)$ it induces: its *performative risk*.

Definition 2.1 (performative optimality and risk). A classifier $f_{\theta_{PO}}$ is *performatively optimal* if the following relationship holds:

$$\theta_{\rm PO} \in \underset{\theta}{\operatorname{arg\,min}} \underset{Z \sim \mathcal{D}(\theta)}{\mathbb{E}} \ell(Z; \theta).$$

We define $PR(\theta) \stackrel{\text{def}}{=} \mathbb{E}_{Z \sim \mathcal{D}(\theta)} \ell(Z; \theta)$ as the *performative risk*; then, $\theta_{PO} \in \arg\min_{\theta} PR(\theta)$.

The following example illustrates the differences between the traditional notion of optimality in supervised learning and performative optima.

Example 2.2 (biased coin flip). Consider the task of predicting the outcome of a biased coin flip where the bias of the coin depends on a feature *X* and the assigned score $f_{\theta}(X)$.

In particular, define $\mathcal{D}(\theta)$ in the following way. *X* is a 1 dimensional feature supported on $\{\pm 1\}$ and *Y* | *X* ~ Bernoulli $(1/2 + \mu X + \varepsilon \theta X)$ with $\mu \in (0, \frac{1}{2})$ and $\varepsilon < \frac{1}{2} - \mu$. Assume that the class of predictors consists of linear models of the form $f_{\theta}(x) = \theta x + 1/2$ and that the objective is to minimize the squared loss: $\ell(z;\theta) = (y - f_{\theta}(x))^2$.

The parameter ε represents the performative aspect of the model. If $\varepsilon = 0$, outcomes are independent of the assigned scores and the problem reduces to a standard supervised learning task where the optimal predictor is the conditional expectation function $f_{\theta_{SL}}(x) = \mathbb{E}[Y | X = x] = 1/2 + \mu x$ with $\theta_{SL} = \mu$.

In the performative setting with $\varepsilon \neq 0$, the optimal prediction θ_{PO} balances between its predictive accuracy as well as the bias induced by the prediction itself. In particular, a direct calculation demonstrates that

$$\theta_{\rm PO} \in \underset{\theta \in [0,1]}{\operatorname{arg\,min}} \mathbb{E}_{Z \sim \mathcal{D}(\theta)} \left(Y - \theta X - \frac{1}{2} \right)^2 \quad \Longleftrightarrow \quad \theta_{\rm PO} = \frac{\mu}{1 - 2\varepsilon}.$$

Hence, the performative optimum and the supervised learning solution are equal if $\varepsilon = 0$ and diverge as the performativity strength ε increases.

2.2 Performative stability

A natural desirable property of a classifier f_{θ} is that, given that we use the predictions of f_{θ} as a basis for decisions, those predictions are also well calibrated for the distribution that the classifier induces. We introduce the notion of *performative stability* to refer to predictive models that satisfy this property.

Definition 2.3 (performative stability and decoupled risk). A classifier $f_{\theta_{PS}}$ is *performatively stable* if the following relationship holds:

$$\theta_{\mathrm{PS}} \in \underset{\theta}{\operatorname{arg\,min}} \underset{Z \sim \mathcal{D}(\theta_{\mathrm{PS}})}{\mathbb{E}} \ell(Z; \theta).$$

We define $DPR(\theta, \theta') \stackrel{\text{def}}{=} \mathbb{E}_{Z \sim D(\theta)} \ell(Z; \theta')$ as the decoupled performative risk; then, $\theta_{PS} \in \arg\min_{\theta} DPR(\theta_{PS}, \theta)$.

A performatively stable classifier $f_{\theta_{PS}}$ minimizes the expected loss on the distribution $\mathcal{D}(\theta_{PS})$ resulting from deploying $f_{\theta_{PS}}$ in the first place. Therefore, a model that is performatively stable eliminates the need for retraining after deployment since any retraining procedure would simply return the same classifier. Performatively stable classifiers are *fixed points* of risk minimization. We further develop this idea in the next section.

Observe that performative optimality and performative stability are in general two distinct solution concepts. Performatively optimal classifiers need not be performatively stable and performatively stable classifiers need not be performatively optimal. We illustrate this point in the context of our previous biased coin toss example.

Example 2.2 (continued). Consider again our model of a biased coin toss. In order for a classifier f_{θ} to be performatively stable, it must satisfy the following relationship:

$$\theta_{\rm PS} \in \underset{\theta \in [0,1]}{\arg \min} \mathbb{E}_{Z \sim \mathcal{D}(\theta_{\rm PS})} \left(Y - \theta X - \frac{1}{2} \right)^2 \quad \Longleftrightarrow \quad \theta_{\rm PS} = \frac{\mu}{1 - \varepsilon}.$$

Solving for θ_{PS} directly, we see that there is a unique performatively stable classifier.

Therefore, performative stability and performative optimality need not identify. In fact, in this example they identify if and only if $\varepsilon = 0$. Note that, in general, if the map $\mathcal{D}(\theta)$ is constant across θ , performative optima must coincide with performatively stable solutions. Furthermore, both coincide with "static" supervised learning solutions as well.

For ease of presentation, we refer to a choice of parameters θ as performatively stable (optimal) if the classifier parametrized by θ , f_{θ} is performatively stable (optimal). We will occasionally also refer to performative stability as simply stability.

Remark 2.4. Notice that both performative stability and optimality can be expressed via the decoupled performative risk as follows:

 $\begin{array}{lll} \theta_{\rm PS} \text{ is performatively stable} & \Leftrightarrow & \theta_{\rm PS} \in \mathop{\rm arg\,min}_{\theta} {\rm DPR}(\theta_{\rm PS},\theta), \\ \theta_{\rm PO} \text{ is performatively optimal} & \Leftrightarrow & \theta_{\rm PO} \in \mathop{\rm arg\,min}_{\theta} {\rm DPR}(\theta,\theta). \end{array}$

3 When retraining converges to stable points

Having introduced our framework for performative prediction, we now address some of the basic questions that arise in this setting and examine the behavior of common machine learning practices, such as retraining, through the lens of performativity.

As discussed previously, performatively stable classifiers have the favorable property that they achieve minimal risk for the distribution they induce and hence eliminate the need for retraining. However, it is a priori not clear that such stable points exist; and even if they do exist, whether we can find them efficiently. Furthermore, seeing as how performative optimality and stability are in general distinct solution concepts, under what conditions can we find classifiers that approximately satisfy both?

In this work, we begin to answer these questions by analyzing two different optimization strategies. The first is retraining, formally referred to as *repeated risk minimization* (RRM), where the exact minimizer is repeatedly computed on the distribution induced by the previous classifier. The second is *repeated gradient descent* (RGD), in which the classifier is incrementally updated using a single gradient descent step on the objective defined by the previous iterate. We introduce RGD as a computationally efficient approximation of RRM, which, as we show, adopts many favorable properties of RRM.

Our algorithmic analysis of these methods reveals the existence of stable points under the assumption that the distribution map $\mathcal{D}(\cdot)$ is sufficiently Lipschitz. We identify necessary and sufficient conditions for convergence to a performatively stable point and establish properties of the objective under which stable points and performative optima are close.

We begin by analyzing the behavior of these procedures when they operate at a population level and then extend our analysis to finite samples.

3.1 Assumptions

It is easy to see that one cannot make any guarantees on on the convergence of retraining or the existence of stable points without making some regularity assumptions on $\mathcal{D}(\cdot)$. One reasonable way to quantify the "regularity" of $\mathcal{D}(\cdot)$ is to assume Lipschitz continuity; the Lipschitz constant determines how sensitive the induced distribution is to a change of classifier. Intuitively, such an assumption captures the idea that, if decisions are made according to similar predictive models, then the resulting distributions over instances should also be similar. We now introduce this key assumption of our work, which we call ε -sensitivity.

Definition 3.1 (ε -sensitivity). We say that a distribution map $\mathcal{D}(\cdot)$ is ε -sensitive if for all $\theta, \theta' \in \Theta$:

$$W_1(\mathcal{D}(\theta), \mathcal{D}(\theta')) \leq \varepsilon ||\theta - \theta'||_2,$$

where W_1 denotes the Wasserstein-1 distance, or earth mover's distance.

The earth mover's distance is a natural notion of distance between probability distributions that provides access to a rich technical repertoire [32, 33]. Furthermore, we can verify that it is satisfied in various settings.

Remark 3.2. A simple example where this assumption is satisfied is for a Gaussian family. Given $\theta = (\mu, \sigma_1, ..., \sigma_p) \in \mathbb{R}^{2p}$, define $\mathcal{D}(\theta) = \mathcal{N}(\varepsilon_1 \cdot \mu, \varepsilon_2^2 \cdot diag(\sigma_1^2, ..., \sigma_p^2))$ where $\varepsilon_1, \varepsilon_2 \in \mathbb{R}$. Then $\mathcal{D}(\cdot)$ is ε -sensitive for $\varepsilon = \max\{|\varepsilon_1|, |\varepsilon_2|\}$.

In addition to this assumption on the distribution map, we will often make standard assumptions on the loss function $\ell(z;\theta)$ which hold for broad classes of losses. Each technical result to follow will invoke some subset of them. To simplify our presentation, let $\mathcal{Z} \stackrel{\text{def}}{=} \cup_{\theta \in \Theta} \text{supp}(\mathcal{D}(\theta))$.

• (*Lipschitz continuity*) We say that a loss function $\ell(z; \theta)$ is *L*-Lipschitz if

$$\left|\ell(z;\theta) - \ell(z;\theta')\right| \le L \left\|\theta - \theta'\right\|_{2},\tag{A1}$$

for all $\theta, \theta' \in \Theta$ and $z \in \mathbb{Z}$.

• (*joint smoothness*) We say that a loss function $\ell(z;\theta)$ is β -jointly smooth if the gradient $\nabla_{\theta}\ell(z;\theta)$ is β -Lipschitz in θ and z, that is

$$\left\|\nabla_{\theta}\ell(z;\theta) - \nabla_{\theta}\ell(z;\theta')\right\|_{2} \leq \beta \left\|\theta - \theta'\right\|_{2}, \quad \left\|\nabla_{\theta}\ell(z;\theta) - \nabla_{\theta}\ell(z';\theta)\right\|_{2} \leq \beta \left\|z - z'\right\|_{2}, \quad (A2)$$

for all $\theta, \theta' \in \Theta$ and $z, z' \in \mathbb{Z}$.

• (*strong convexity*) We say that a loss function $\ell(z; \theta)$ is γ -strongly convex if

$$\ell(z;\theta) \ge \ell(z;\theta') + \nabla_{\theta}\ell(z;\theta')^{\top}(\theta-\theta') + \frac{\gamma}{2} \left\|\theta-\theta'\right\|_{2}^{2}, \tag{A3}$$

for all $\theta, \theta' \in \Theta$ and $z \in \mathcal{Z}$. If $\gamma = 0$, this assumption is equivalent to convexity.

We will sometimes refer to $\frac{\beta}{\gamma}$, where β is as in (A2) and γ as in (A3), as the condition number.

3.2 Repeated risk minimization

We now formally define repeated risk minimization and prove one of our main results: sufficient and necessary conditions for retraining to converge to a performatively stable point.

Definition 3.3 (RRM). *Repeated risk minimization* (RRM) refers to the procedure where, starting from an initial model f_{θ_0} , we perform the following sequence of updates for every $t \ge 0$:

$$\theta_{t+1} = G(\mathcal{D}(\theta_t)) \stackrel{\text{def}}{=} \arg\min_{\theta \in \Theta} \mathbb{E}_{Z \sim \mathcal{D}(\theta_t)} \ell(Z; \theta).$$

If the $\arg\min_{\theta}$ in Definition 3.3 is not unique, we set $G(\mathcal{D}(\theta_t))$ to be any point in the $\arg\min_{\theta}$ set. Using a toy example, we again argue that restrictions on the map $\mathcal{D}(\cdot)$ are necessary to enable interesting analyses of RRM, otherwise it might be computationally infeasible to find performative optima and performatively stable points might not even exist.

Example 3.4. Consider optimizing the squared loss $\ell(z;\theta) = (y - \theta)^2$, where $\theta \in [0,1]$ and the distribution of the outcome *Y*, according to $\mathcal{D}(\theta)$, is a point mass at 0 if $\theta \ge \frac{1}{2}$, and a point mass at 1 if $\theta < \frac{1}{2}$. Clearly there is no performatively stable point, and RRM will simply result in the alternating sequence 1, 0, 1, 0, The performative optimum in this case is $\theta_{PO} = \frac{1}{2}$.

To show convergence of retraining schemes, it is hence necessary to make a regularity assumption on $\mathcal{D}(\cdot)$, such as ε -sensitivity. We are now ready to state our main result regarding the convergence of repeated risk minimization.

Theorem 3.5. Suppose that the loss $\ell(z;\theta)$ is β -jointly smooth (A2) and γ -strongly convex (A3). If the distribution map $\mathcal{D}(\cdot)$ is ε -sensitive, then the following statements are true:

- (a) $\|G(\mathcal{D}(\theta)) G(\mathcal{D}(\theta'))\|_2 \leq \varepsilon \frac{\beta}{\gamma} \|\theta \theta'\|_2$, for all $\theta, \theta' \in \Theta$.
- (b) If $\varepsilon < \frac{\gamma}{\beta}$, the iterates θ_t of RRM converge to a unique performatively stable point θ_{PS} at a linear rate, $\|\theta_t \theta_{PS}\|_2 \le \delta$ for $t \ge \left(1 \varepsilon \frac{\beta}{\gamma}\right)^{-1} \log\left(\frac{\|\theta_0 \theta_{PS}\|_2}{\delta}\right)$.

The main message of this theorem is that in performative prediction, if the loss function is sufficiently "nice" and the distribution map is sufficiently (in)sensitive, then one need only retrain a classifier a small number of times before it converges to a *unique* stable point.

One intriguing insight from our analysis is that this convergence result is in fact tight; removing any single assumption required for convergence by Theorem 3.5 is enough to construct a counterexample for which RRM diverges.

Proposition 3.6. Suppose that the distribution map $\mathcal{D}(\cdot)$ is ε -sensitive with $\varepsilon > 0$. RRM can fail to converge at all in any of the following cases, for any choice of parameters $\beta, \gamma > 0$:

- (a) The loss is β -jointly smooth and convex, but not strongly convex.
- (b) The loss is γ -strongly convex, but not jointly smooth.
- (c) The loss is β -jointly smooth and γ -strongly convex, but $\varepsilon \ge \frac{\gamma}{\beta}$.

Proposition 3.6 suggests a fundamental difference between strong and weak convexity in our framing of performative prediction (weak meaning $\gamma = 0$). In supervised learning, using strongly convex losses generally guarantees a faster rate of optimization, yet asymptotically, the solution achieved with either strongly or weakly convex losses is globally optimal. However, in our framework, strong convexity is in fact *necessary* to guarantee convergence of repeated risk minimization, even for arbitrarily smooth losses and arbitrarily small sensitivity parameter.

3.3 Repeated gradient descent

Theorem 3.5 demonstrates that repeated risk minimization converges to a unique performatively stable point if the sensitivity parameter ε is small enough. However, implementing RRM requires access to an exact optimization oracle. We now relax this requirement and demonstrate how a simple gradient descent algorithm also converges to a unique stable point.

Definition 3.7 (RGD). *Repeated gradient descent* (RGD) is the procedure where, starting from an initial model f_{θ_0} , we perform the following sequence of updates for every $t \ge 0$::

$$\theta_{t+1} = G_{\mathrm{gd}}(\mathcal{D}(\theta_t)) \stackrel{\mathrm{def}}{=} \Pi_{\Theta} \left(\theta_t - \eta \mathop{\mathbb{E}}_{Z \sim \mathcal{D}(\theta_t)} \nabla_{\theta} \ell(Z; \theta_t) \right),$$

where $\eta > 0$ is a fixed step size and Π_{Θ} denotes the Euclidean projection operator onto Θ .

Observe that repeated gradient descent only requires the loss ℓ to be differentiable with respect to θ . It does not require taking gradients of the performative risk. Like RRM, we can show that RGD is a contractive mapping for small enough sensitivity parameter ε .

Theorem 3.8. Suppose that the loss $\ell(z;\theta)$ is β -jointly smooth (A2) and γ -strongly convex (A3). If the distribution map $\mathcal{D}(\cdot)$ is ε -sensitive with $\varepsilon < \frac{\gamma}{(\beta+\gamma)(1+1.5\eta\beta)}$, then RGD with step size $\eta \leq \frac{2}{\beta+\gamma}$ satisfies the following:

- $(a) \ \|G_{gd}(\mathcal{D}(\theta)) G_{gd}(\mathcal{D}(\theta'))\|_2 \leq \left(1 \eta \left(\frac{\beta\gamma}{\beta+\gamma} \varepsilon(1.5\eta\beta^2 + \beta)\right)\right)\|\theta \theta'\|_2 < \|\theta \theta'\|_2.$
- (b) The iterates θ_t of RGD converge to a unique performatively stable point θ_{PS} at a linear rate, $\|\theta_t - \theta_{PS}\|_2 \leq \delta$ for $t \geq \frac{1}{\eta} \left(\frac{\beta\gamma}{\beta+\gamma} - \varepsilon(1.5\eta\beta^2 + \beta)\right)^{-1} \log\left(\frac{\|\theta_0 - \theta_{PS}\|_2}{\delta}\right)$.

The conclusion of Theorem 3.8 is a strict generalization of a classical optimization result which considers a static objective, in which case the rate of contraction is $(1 - \eta \frac{\beta \gamma}{\beta + \gamma})$ (see for example Theorem 2.1.15 in [29] or Lemma 3.7 in [12]). Our rates exactly match this classical result in the case that $\varepsilon = 0$.

3.4 Finite-sample analysis

We extend our main results regarding the convergence of RRM and RGD to the finite-sample regime. To do so, we leverage the fact that, under mild regularity conditions, the empirical distribution \mathcal{D}^n given by *n* samples drawn i.i.d from a true distribution \mathcal{D} is with high probability close to \mathcal{D} in earth mover's distance [9].

We first consider the finite-sample version of repeated risk minimization.

Definition 3.9 (RERM). Define *repeated empirical risk minimization* (RERM) to be the procedure where starting from a classifier f_{θ_0} at every iteration $t \ge 0$, we collect n_t samples from $\mathcal{D}(\theta_t)$ and perform the update:

$$\theta_{t+1} = G(\mathcal{D}^{n_t}(\theta_t)) \stackrel{\text{def}}{=} \arg\min_{\theta} \mathbb{E}_{Z \sim \mathcal{D}^{n_t}(\theta_t)} \ell(Z; \theta).$$

Similarly to Definition 3.3, we resolve the issue of the minimizer in Definition 3.9 not being unique by setting $G(\mathcal{D}(\theta_t))$ to an arbitrary point in the $\arg\min_{\theta}$ set.

The following theorem illustrates that with enough samples collected at every iteration, with high probability empirical risk minimization converges to a neighborhood around a performatively stable point θ_{PS} .

Theorem 3.10. Suppose that the loss $\ell(z;\theta)$ is β -jointly smooth (A2) and γ -strongly convex (A3), and that there exist $\alpha > 1, \mu > 0$ such that $\xi_{\alpha,\mu} \stackrel{\text{def}}{=} \int_{\mathbb{R}^m} e^{\mu |x|^{\alpha}} d\mathcal{D}(\theta)$ is finite for all $\theta \in \Theta$. Fix $\delta \in (0,1)$ to be a radius of convergence. Consider running RERM with $n_t = O\left(\frac{1}{(\varepsilon\delta)^m}\log(t/p)\right)$ samples at time t. If the map $\mathcal{D}(\cdot)$ is ε -sensitive with $\varepsilon < \frac{\gamma}{2\beta}$, then with probability 1 - p,

$$\|\theta_t - \theta_{\rm PS}\|_2 \leq \delta, \text{ for all } t \geq \left(1 - \frac{2\varepsilon\beta}{\gamma}\right)^{-1} \log\left(\frac{\|\theta_0 - \theta_{\rm PS}\|_2}{\delta}\right).$$

A similar analysis can be carried out to prove convergence for repeated empirical gradient descent with finite samples. We state the analog of Theorem 3.10 below.

Definition 3.11 (REGD). Define *repeated empirical gradient descent* (REGD) to be the procedure where starting from a classifier f_{θ_0} at every iteration $t \ge 0$, we collect n_t samples from $\mathcal{D}(\theta_t)$ and perform the update:

$$\theta_{t+1} = G_{\mathrm{gd}}\left(\mathcal{D}^{n_t}(\theta_t)\right) \stackrel{\mathrm{def}}{=} \Pi_{\Theta}\left(\theta_t - \eta \mathop{\mathbb{E}}_{Z \sim \mathcal{D}^{n_t}(\theta_t)} \nabla_{\theta} \ell(Z; \theta_t)\right),$$

where $\eta > 0$ is a step size and Π_{Θ} denotes the Euclidean projection operator onto Θ .

Theorem 3.12. Assume that the loss $\ell(z;\theta)$, number of samples n_t , and distribution map $\mathcal{D}(\cdot)$ satisfy the same conditions as in Theorem 3.10, but with $\varepsilon < \frac{\gamma}{(\beta+\gamma)(1+1.5\eta\beta)}$. Fix $\delta \in (0,1)$ to be a radius of convergence. Running REGD with step size $\eta \leq \frac{2}{\beta+\gamma}$ with probability 1 - p satisfies,

$$\|\theta_t - \theta_{\rm PS}\|_2 \leq \delta, \text{ for all } t \geq \frac{1}{\eta} \left(\frac{\beta \gamma}{\beta + \gamma} - \varepsilon (3\eta\beta^2 + 2\beta) \right)^{-1} \log \left(\frac{\|\theta_0 - \theta_*\|_2}{\delta} \right).$$

The basic idea behind the proofs of Theorem 3.10 and Theorem 3.12 is the following. While $\|\theta_t - \theta_{PS}\|_2 > \delta$, the sample size n_t is sufficiently large to ensure a behavior similar to that on a population level: as in Theorems 3.5 and 3.8, the iterates θ_t contract toward θ_{PS} . This implies that θ_t eventually enters a δ -ball around θ_{PS} , for some large enough t. Once this happens, contrary to population-level results, contraction is no longer guaranteed due to the noise inherent in observing only finite-sample approximations of $\mathcal{D}(\theta_t)$. Nevertheless, the sample size n_t is sufficiently large to ensure that θ_t cannot escape a δ -ball around θ_{PS} either.

4 Relating performative optimality and stability

As we discussed previously, while performative optima are always guaranteed to exist,¹ it is not clear whether performatively stable classifiers exist in all settings. Our algorithmic analysis of repeated risk minimization and repeated gradient descent revealed the existence of unique stable points under the assumption that the objective is strongly convex and smooth. The first result of this section illustrates existence of stable points in the case of a constrained solution space Θ under weaker assumptions on the loss.

Proposition 4.1. Let the distribution map $\mathcal{D}(\cdot)$ be ε -sensitive and $\Theta \subset \mathbb{R}^d$ be compact. If the loss $\ell(z;\theta)$ is convex and L-Lipschitz (A1), then there exists a performatively stable classifier.

A natural question to ask at this point is whether there are procedures analogous to RRM and RGD for efficiently computing performative optima.

Our analysis suggest that directly minimizing the performative risk is in general a more challenging problem than finding performatively stable points. In particular, we can construct simple examples where the performative risk $PR(\theta)$ is non-convex, despite strong regularity assumptions on the loss and the distribution map.

Proposition 4.2. The performative risk $PR(\theta)$ can be a concave in θ , even if the loss $\ell(z;\theta)$ is β -jointly smooth (A2), γ -strongly convex (A3), and the distribution map $\mathcal{D}(\cdot)$ is ε -sensitive with $\varepsilon < \frac{\gamma}{\beta}$.

¹In particular, they are guaranteed to exist over the extended real line, i.e. we allow $\theta \in (\mathbb{R} \cup \{\pm \infty\})^d$.

However, what we can show is that there are cases where finding performatively stable points is sufficient to guarantee that the resulting classifier has low performative risk. In particular, our next result demonstrates that if the loss function $\ell(z;\theta)$ is *L*-Lipschitz and γ -strongly convex, then all performatively stable points and performative optima lie in a small neighborhood around each other. Moreover, the theorem holds for cases where performative optima and performatively stable points are not necessarily unique.

Theorem 4.3. Suppose that the loss $\ell(z;\theta)$ is L-Lipschitz (A1), γ -strongly convex (A3), and that the distribution map $\mathcal{D}(\cdot)$ is ε -sensitive. Then, for every performatively stable point θ_{PS} and every performative optimum θ_{PO} :

$$\|\theta_{\rm PO} - \theta_{\rm PS}\|_2 \leq \frac{2L\varepsilon}{\gamma}.$$

This result shows that in cases where repeated risk minimization converges to a stable point, the resulting classifier approximately minimizes the performative risk.

Moreover, Theorem 4.3 suggests a way of converging close to performative optima *in objective value* even if the loss function is smooth and convex, but not strongly convex. In particular, by adding quadratic regularization to the objective, we can ensure that RRM or RGD converge to a performatively stable point which approximately minimizes the performative risk, see Appendix E.

5 A case study in strategic classification

Having presented our model for performative prediction, we now proceed to illustrate how these ideas can be applied within the context of strategic classification and discuss some of the implications of our theorems for this setting.

We begin by formally establishing how strategic classification can be cast as a performative prediction problem and illustrate how our framework can be used to derive results regarding the convergence of popular retraining heuristics in strategic classification settings. Afterwards, we further develop the connections between both fields by empirically evaluating the behavior of repeated risk minimization on a dynamic credit scoring task.

5.1 Stackelberg equilibria are performative optima

Strategic classification is a two-player game between an institution which deploys a classifier and agents who selectively adapt their features in order to improve their outcomes.

A classic example of this setting is that of a bank which uses a machine learning classifier to predict whether or not a loan applicant is creditworthy. Individual applicants react to the bank's classifier by manipulating their features with the hopes of inducing a favorable classification. This game is said to have a *Stackelberg* structure since agents adapt their features only after the bank has deployed their classifier.

The optimal strategy for the institution in a strategic classification setting is to deploy the solution corresponding to the *Stackelberg equilibrium*, defined as the classifier f_{θ} which achieves minimal loss over the induced distribution $\mathcal{D}(\theta)$ in which agents have strategically adapted their features in response to f_{θ} . In fact, we see that this equilibrium notion exactly matches our definition of performative optimality:

 $f_{\theta_{SE}}$ is a Stackelberg equilibrium $\iff \theta_{SE} \in \underset{\theta}{\operatorname{arg\,min}} \operatorname{PR}(\theta).$

Input: base distribution \mathcal{D} , classifier f_{θ} , cost function *c*, and utility function *u* **Sampling procedure for** $\mathcal{D}(\theta)$:

- 1. Sample $(x, y) \sim \mathcal{D}$
- 2. Compute best response $x_{BR} \leftarrow \arg \max_{x'} u(x', \theta) c(x', x)$
- 3. Output sample (x_{BR} , y)

Figure 1: Distribution map for strategic classification.

We think of \mathcal{D} as a "baseline" distribution over feature-outcome pairs before any classifier deployment, and $\mathcal{D}(\theta)$ denotes the distribution over features and outcomes obtained by strategically manipulating \mathcal{D} . As described in existing work [11, 28, 5], the distribution function $\mathcal{D}(\theta)$ in strategic classification corresponds to the data-generating process outlined in Figure 1.

Here, *u* and *c* are problem-specific functions which determine the best response for agents in the game. Together with the base distribution \mathcal{D} , these define the relevant distribution map $\mathcal{D}(\cdot)$ for the problem of strategic classification.

A strategy that is commonly adapted in practice as a means of coping with the distribution shift that arises in strategic classification is to repeatedly retrain classifiers on the induced distributions. This procedure corresponds to the repeated risk minimization procedure introduced in Definition 3.3. Our results describe the first set of sufficient conditions under which repeated retraining overcomes strategic effects.

Corollary 5.1. Let the institution's loss be L-Lipschitz (A1), β -jointly smooth (A2), and γ -strongly convex (A3). If the induced distribution map is ε -sensitive, with $\varepsilon < \gamma/\beta$, then RRM converges to a stable point that is $\frac{2L^2\varepsilon(1+\varepsilon)}{\gamma}$ close in objective value to the Stackelberg equilibrium.

5.2 Simulations

We next examine the convergence of repeated risk minimization and repeated gradient descent in a simulated strategic classification setting. We run experiments on a dynamic credit scoring simulator in which an institution classifies the creditworthiness of loan applicants. As motivated previously, agents react to the institution's classifier by manipulating their features to increase the likelihood that they receive a favorable classification.

To run our simulations, we construct a distribution map $\mathcal{D}(\theta)$, as described in Figure 1. For the base distribution \mathcal{D} , we use a class-balanced subset of a Kaggle credit scoring dataset [19]. Features $x \in \mathbb{R}^{m-1}$ correspond to historical information about an individual, such as their monthly income and number of credit lines. Outcomes $y \in \{0, 1\}$ are binary variables which are equal to 1 if the individual defaulted on a loan and 0 otherwise.

The institution makes predictions using a logistic regression classifier. We assume that individuals have linear utilities $u(\theta, x) = -\langle \theta, x \rangle$ and quadratic costs $c(x', x) = \frac{1}{2\varepsilon} ||x' - x||_2^2$, where ε is a positive constant that regulates the cost incurred by changing features. Linear utilities indicate that agents wish to minimize their assigned probability of default.

We divide the set of features into strategic features $S \subseteq [m-1]$, such as the number of open credit lines, and non-strategic features (e.g., age). Solving the optimization problem described in Figure 1, the best response for an individual corresponds to the following update,

$$x_S' = x_S - \varepsilon \theta_S,$$

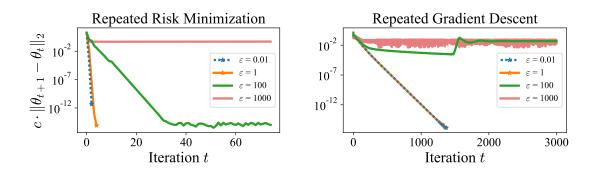


Figure 2: Convergence in domain of RRM (left) and RGD (right) for varying ε -sensitivity parameters. We add a marker if at the next iteration the distance between iterates is numerically zero. We normalize the distance by $c = \|\theta_{0,S}\|_2^{-1}$.

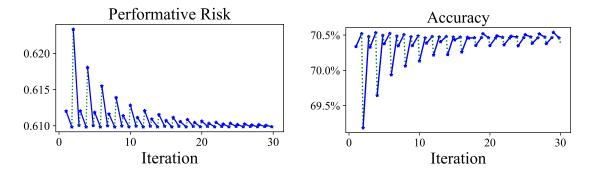


Figure 3: Performative risk (left) and accuracy (right) of the classifier θ_t at different stages of RRM for $\varepsilon = 80$. Blue lines indicates the optimization phase and green lines indicate the effect of the distribution shift after the classifier deployment.

where $x_S, x'_S, \theta_S \in \mathbb{R}^{|S|}$. As per convention in the literature [28, 5, 11], individual outcomes y are unaffected by strategic manipulation. We verify in Appendix B.2 that this distribution map $\mathcal{D}(\theta)$ satisfies ε -sensitivity as per Definition 3.1.

For our experiments, instead of sampling from $\mathcal{D}(\theta)$, we treat the points in the original dataset as the true distribution. Hence, we can think of all the following procedures as operating at the population level. Furthermore, we add a regularization term to the logistic loss to ensure that the objective is strongly convex.

Repeated risk minimization. The first experiment we consider is the convergence of RRM. From our theoretical analysis, we know that RRM is guaranteed to converge at a linear rate to a performatively stable point if the sensitivity parameter ε is smaller than $\frac{\gamma}{\beta}$. In Figure 2 (left), we see that RRM does indeed converge in only a few iterations for small values of ε while it divergences if ε is too large.

The evolution of the performative risk during the RRM optimization is illustrated in Figure 3. We evaluate $PR(\theta)$ at the beginning and at the end of each optimization round and indicate the effect due to distribution shift with a dashed green line. We also verify that the surrogate loss is a good proxy for classification accuracy in the performative setting.

Repeated gradient descent. In the case of RGD, we find similar behavior to that of RRM. While the iterates again converge linearly, they naturally do so at a slower rate than in the exact minimization setting, given that each iteration consists only of a single gradient step. Again, we can see in Figure 2 that the iterates converge for small values of ε and diverge for large values.

6 Discussion

Our work draws attention to the fundamental problem of performativity in statistical learning and decision-making. Performative prediction enjoys a clean formal setup that we introduced, drawing on elements from causality and game theory.

Retraining is often considered a nuisance intended to cope with distribution shift. In contrast, our work interprets retraining as the natural equilibrating dynamic for performative prediction. The fixed points of retraining are performative stable points. Moreover, retraining converges to such stable points under natural assumptions, including strong convexity of the loss function. It is interesting to note that (weak) convexity alone is not enough. Performativity thus gives another intriguing perspective on why strong convexity is desirable in supervised learning.

Several interesting questions remain. For example, by letting the step size of repeated gradient descent tend to 0, we see that this procedure converges for $\varepsilon < \frac{\gamma}{\beta+\gamma}$. Exact repeated risk minimization, on the other hand, provably converges for every $\varepsilon < \frac{\gamma}{\beta}$, and we showed this inequality is tight. It would be interesting to understand whether this gap is a fundamental difference between both procedures or an artifact of our analysis.

Finally, there is potential room for improvement in the design of algorithms that find stable points under weaker assumptions on the loss and the distribution map. Analyzing other iterative optimization methods in the performative setting could lead to new insights and improvements over our theoretical results.

Acknowledgements

We wish to acknowledge support from the U.S. National Science Foundation Graduate Research Fellowship Program and the Swiss National Science Foundation Early Postdoc Mobility Fellowship Program.

References

- [1] C.D. Aliprantis and K.C. Border. Infinite dimensional analysis: a hitchhiker's guide. *Springer Berlin Heidelberg*, 2006.
- [2] Peter L. Bartlett. Learning with a slowly changing distribution. Proceedings of the Fifth Annual ACM Conference on Computational Learning Theory (COLT), Pittsburgh, PA, USA, July 27-29, 1992, pages 243–252, 1992.
- [3] Peter L. Bartlett, Shai Ben-David, and Sanjeev R. Kulkarni. Learning changing concepts by exploiting the structure of change. *Machine Learning*, 41(2):153–174, 2000.
- [4] Claude Berge. Topological spaces: including a treatment of multi-valued functions, vector spaces, and convexity. *Courier Corporation*, 1997.

- [5] Michael Brückner, Christian Kanzow, and Tobias Scheffer. Static prediction games for adversarial learning problems. *Journal of Machine Learning Research*, 13(Sep):2617–2654, 2012.
- [6] Sébastien Bubeck. Convex optimization: algorithms and complexity. *Foundations and Trends® in Machine Learning*, 8(3-4):231–357, 2015.
- [7] Jenna Burrell, Zoe Kahn, Anne Jonas, and Daniel Griffin. When users control the algorithms: values expressed in practices on Twitter. *Proceedings of the ACM on Human-Computer Interaction*, 3:19, 2019.
- [8] Nilesh Dalvi, Pedro Domingos, Sumit Sanghai, and Deepak Verma. Adversarial classification. Proceedings of the 10th ACM SIGKDD International Conference on Knowledge Discovery and Data Mining, pages 99–108, 2004.
- [9] Nicolas Fournier and Arnaud Guillin. On the rate of convergence in Wasserstein distance of the empirical measure. *Probability Theory and Related Fields*, 162(3):707–738, Aug 2015.
- [10] João Gama, Indrė Žliobaitė, Albert Bifet, Mykola Pechenizkiy, and Abdelhamid Bouchachia. A survey on concept drift adaptation. *ACM computing surveys (CSUR)*, 46(4):1–37, 2014.
- [11] Moritz Hardt, Nimrod Megiddo, Christos Papadimitriou, and Mary Wootters. Strategic classification. *Proceedings of the 2016 ACM conference on Innovations in Theoretical Computer Science (ITCS)*, pages 111–122. ACM, 2016.
- [12] Moritz Hardt, Ben Recht, and Yoram Singer. Train faster, generalize better: stability of stochastic gradient descent. *Proceedings of the International Conference on Machine Learning* (*ICML*), pages 1225–1234, 2016.
- [13] Jason Hartford, Greg Lewis, Kevin Leyton-Brown, and Matt Taddy. Deep IV: A flexible approach for counterfactual prediction. *Proceedings of the International Conference on Machine Learning (ICML)*, pages 1414–1423. JMLR. org, 2017.
- [14] Tatsunori Hashimoto, Megha Srivastava, Hongseok Namkoong, and Percy Liang. Fairness without demographics in repeated loss minimization. *Proceedings of the International Conference on Machine Learning (ICML)*, pages 1929–1938, 2018.
- [15] Kieran Healy. The performativity of networks. European Journal of Sociology/Archives Européennes de Sociologie, 56(2):175–205, 2015.
- [16] Lily Hu and Yiling Chen. A short-term intervention for long-term fairness in the labor market. *Proceedings of the World Wide Web Conference*, pages 1389–1398, 2018.
- [17] Lily Hu, Nicole Immorlica, and Jennifer Wortman Vaughan. The disparate effects of strategic manipulation. *Proceedings of the Conference on Fairness, Accountability, and Transparency*, pages 259–268. ACM, 2019.
- [18] Guido W Imbens and Donald B Rubin. Causal inference in statistics, social, and biomedical sciences. *Cambridge University Press*, 2015.
- [19] Kaggle. Give me some credit. https://www.kaggle.com/c/GiveMeSomeCredit/data, 2012.

- [20] Shizuo Kakutani. A generalization of Brouwer's fixed point theorem. *Duke Mathematical Journal*, 8(3):457–459, 1941.
- [21] Moein Khajehnejad, Behzad Tabibian, Bernhard Schölkopf, Adish Singla, and Manuel Gomez-Rodriguez. Optimal decision making under strategic behavior. *arXiv preprint arXiv:1905.09239, 2019.*
- [22] Jon Kleinberg, Jens Ludwig, Sendhil Mullainathan, and Ziad Obermeyer. Prediction policy problems. American Economic Review, 105(5):491–95, 2015.
- [23] Jon Kleinberg and Manish Raghavan. How do classifiers induce agents to invest effort strategically? *Proceedings of the 2019 ACM Conference on Economics and Computation*, pages 825–844. ACM, 2019.
- [24] Anthony Kuh, Thomas Petsche, and Ronald L Rivest. Learning time-varying concepts. *Advances in Neural Information Processing Systems*, pages 183–189, 1991.
- [25] Lydia T Liu, Sarah Dean, Esther Rolf, Max Simchowitz, and Moritz Hardt. Delayed impact of fair machine learning. *Proceedings of the International Conference on Machine Learning* (*ICML*), pages 3150–3158, 2018.
- [26] Donald A MacKenzie, Fabian Muniesa, Lucia Siu. Do economists make markets?: on the performativity of economics. *Princeton University Press*, 2007.
- [27] John Miller, Smitha Milli, and Moritz Hardt. Strategic adaptation to classifiers: a causal perspective. *arXiv preprint arXiv:1910.10362*, 2019.
- [28] Smitha Milli, John Miller, Anca D Dragan, and Moritz Hardt. The social cost of strategic classification. *Proceedings of the Conference on Fairness, Accountability, and Transparency*, pages 230–239. ACM, 2019.
- [29] Yurii Nesterov. Introductory lectures on convex optimization: a basic course, volume 87. Springer Science & Business Media, 2013.
- [30] Judea Pearl. Causality. *Cambridge University Press*, 2009.
- [31] Shai Shalev-Shwartz and Shai Ben-David. Understanding machine learning: from theory to algorithms. *Cambridge University Press*, USA, 2014.
- [32] Cédric Villani. Topics in optimal transportation. American Mathematical Society, 2003.
- [33] Cédric Villani. Optimal transport: old and new, volume 338. *Springer Science & Business Media*, 2008.
- [34] Geoffrey I Webb, Roy Hyde, Hong Cao, Hai Long Nguyen, and Francois Petitjean. Characterizing concept drift. Data Mining and Knowledge Discovery, 30(4):964–994, 2016.
- [35] Indrė Zliobaitė. Learning under concept drift: an overview. *arXiv preprint arXiv:1010.4784*, 2010.
- [36] Indrė Žliobaitė, Mykola Pechenizkiy, and João Gama. An overview of concept drift applications, pages 91–114. *Springer International Publishing*, 2016.

A Applications of performativity

To illustrate the fact that performativity is a common cause for concept drift, we review a table of concepts drift applications from [36]. In Table 1, we highlight those settings that naturally occur due to performativity. Below we briefly discuss the role of performativity in such applications.

Appl. Indust.	Monitoring & control	Information management	Analytics & diagnostics
Security, Police	fraud detection, insider trading detection, adversary actions detection	next crime place prediction	crime volume prediction
Finance, Banking, Telecom, Insurance, Marketing, Retail, Advertising	monitoring & management of customer segments, bankruptcy prediction	product or service recommendation, including complimentary, user intent or information need prediction	demand prediction, response rate prediction, budget planning
Production industry	controlling output quality	-	predict bottlenecks
Education (e-Learning, e-Health), Media, Entertainment	gaming the system, drop out prediction	music, VOD, movie, news, learning object personalized search & recommendations	player-centered game design, learner-centered education

Table 1: Table of concept drift applications from Žliobaitė et al. [36]

The role of *fraud detection* systems is to predict whether an instance such as a transaction or email is legitimate or not. It is well-known that designers of such fraudulent instances adapt to the fraud detection system in place in order to breach security. Therefore, the deployment of fraud detection systems shapes the features of fraudulent instances.

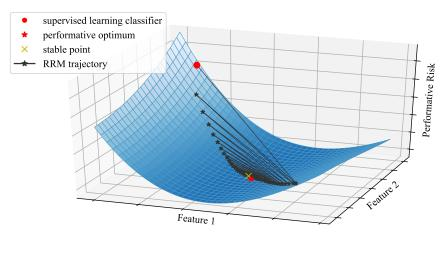
Crime place prediction uses historical data to estimate the likelihood of crime at a given location. Those locations where criminal behavior is deemed likely by the system typically get more police patrols and better surveillance. These actions resulting from prediction significantly decrease the probability of crime taking place, thus changing the data used for future predictions.

In *personalized recommendations*, instances are recommended to a user based on their historical context, such as their ratings or purchases. The set of recommendations thus depends on the trained machine learning model, which in turn changes the user's future ratings or purchases. In other words, user features serving as input to a recommender inevitably depend on the previously used recommendation mechanisms.

In *online two-player games*, it is common to request an AI opponent. The level of sophistication of the AI opponent might be chosen depending on the user's success history in the given game, with the goal of making the game appropriately challenging. This choice of AI opponent changes players' future success profiles, again causing a distribution shift in the features serving as an input to the prediction system.

Gaming the system falls under the umbrella of strategic classification, which we discuss in detail in Section 5, so we avoid further discussion in this section.

B Experiments



B.1 Visualizing the performative risk and trajectory of RRM



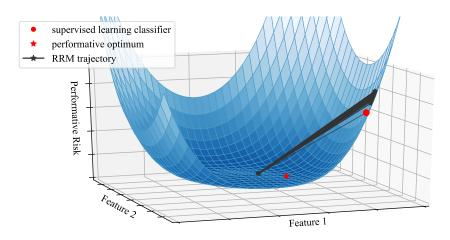




Figure 4: Performative risk surface and trajectory of repeated risk minimization for two different values of sensitivity parameter ε . The initial iterate is the risk minimizer on the base dataset (•). We mark the performative optimum (\star) and performatively stable point (×).

We provide additional experimental results in which we visualize the trajectory of repeated risk minimization on the surface of the performative risk. We adopt the general setting of Section 5. However, to properly visualize the loss, we rerun the experiments on a reduced version of the dataset with only two features (i.e $x \in \mathbb{R}^2$), both of which are adapted strategically according to the update described in Section 5.

Figure 4 plots the performative risk surface, together with the trajectory of RRM given by straight black lines. The top plot shows the trajectory for a suitably small sensitivity parameter

 ε . We see that RRM converges to a stable point which is close to the performative optimum. We contrast this behavior with that of RRM when ε is large in the bottom plot. Here, we observe that the iterates oscillate and that the algorithm fails to converge. Both plots mark the risk minimizer on the initial data set (•), before any strategic adaptation takes place. This point also corresponds to the initial iterate of RRM θ_0 . We additionally mark the performative optimum (\star) on the risk curve. The top plot additionally marks the last iterate of RRM, which serves as a proxy for the performatively stable point (\star). As predicted by our theory, this stable point is in a small neighborhood around the performative optimum.

B.2 Experimental details

Base distribution. The base distribution consists of the Kaggle data set [19]. We subsample n = 18,357 points from the original training set such that both classes are approximately balanced (45% of points have *y* equal to 1). There are a total of 10 features, 3 of which we treat as strategic features: utilization of credit lines, number of open credit lines, and number of real estate loans. We scale features in the base distribution so that they have zero mean and unit variance.

Verifying ε -sensitivity. We verify that the map $\mathcal{D}(\cdot)$, as described in Section 5, is ε -sensitive. To do so, we analyze $W_1(\mathcal{D}(\theta), \mathcal{D}(\theta'))$, for arbitrary $\theta, \theta' \in \Theta$. Fix a sample point $x \in \mathbb{R}^{m-1}$ from the base dataset. Because the base distribution \mathcal{D} is supported on n points, we can upper bound the optimal transport distance between any pair of distributions $\mathcal{D}(\theta)$ and $\mathcal{D}(\theta')$ by the Euclidean distance between the shifted versions of x in $\mathcal{D}(\theta)$ and $\mathcal{D}(\theta')$.

In our construction, the point *x* is shifted to $x - \varepsilon \theta$ and to $x - \varepsilon \theta'$ in $\mathcal{D}(\theta)$ and $\mathcal{D}(\theta')$ respectively. The distance between these two shifted points is $||x - \varepsilon \theta - x + \varepsilon \theta||_2 = \varepsilon ||\theta - \theta'||_2$. Since the same relationship holds for all other samples *x* in the base dataset, the optimal transport from $\mathcal{D}(\theta)$ to $\mathcal{D}(\theta')$ is at most $\varepsilon ||\theta - \theta'||_2$.

Verifying joint smoothness of the objective. For the experiments described in Figure 2, we run repeated risk minimization and repeated gradient descent on the logistic loss with ℓ_2 regularization:

$$\frac{1}{n}\sum_{i=1}^{n} -y_i\theta^{\top}x_i + \log\left(1 + \exp(\theta^{\top}x_i)\right) + \frac{\gamma}{2}||\theta||_2^2 \tag{1}$$

For both the repeated risk minimization and repeated gradient descent we set $\gamma = 1000/n$, where *n* is the size of the base dataset.

For a particular feature-outcome pair (x_i, y_i) , the logistic loss is $\frac{1}{4}||x_i||_2^2$ smooth [31]. Therefore, the entire objective is $\frac{1}{4n}\sum_{i=1}^n ||x_i||_2^2 + \gamma$ smooth. Due to the strategic updates, $x_{BR} = x - \varepsilon \theta$, the norm of individual features change depending on the choice of model parameters.

Theoretically, we can upper bound the smoothness of the objective by finding the implicit constraints on Θ , which can be revealed by looking at the dual of the objective function for every fixed value of ε . However, for simplicity, we simply calculate the worst-case smoothness of the objective, given the trajectory of iterates { θ_t }, for every fixed ε .

Furthermore, we can verify the logistic loss is jointly smooth. For a fixed example z = (x, y), the gradient of the regularized logistic loss with respect to θ is,

$$\nabla_{\theta} \ell(z; \theta) = yx + \frac{\exp(\theta^{\top} x)}{1 + \exp(\theta^{\top} x)} x + \gamma \theta,$$

which is 2-Lipschitz in *z* due to $y \in \{0, 1\}$. Hence, the overall objective is β -jointly smooth with parameter

$$\beta = \max\left\{2, \frac{1}{4n} \sum_{i=1}^{n} ||x_i||_2^2 + \gamma\right\}.$$

For RRM, ε is less than $\frac{\gamma}{\beta}$ only in the case that $\varepsilon = 0.01$. For RGD, ε is never smaller than the theoretical cutoff of $\frac{\gamma}{(\beta+\gamma)(1+1.5\eta\beta)}$.

Optimization details. The definition of RRM requires exact minimization of the objective at every iteration. We approximate this requirement by minimizing the objective described in expression (1) to small tolerance, 10^{-8} , using gradient descent. We choose the step size at every iteration using backtracking line search.

In the case of repeated gradient descent, we run the procedure as described in Definition 3.7 with a fixed step size of $\eta = \frac{2}{\beta + \gamma}$.

C Auxiliary lemmas

Lemma C.1 (Bubeck, 2015 [6], Proposition 1.3). Let f be convex and let Ω be a closed convex set on which f is differentiable, then

$$x_* \in \operatorname*{arg\,min}_{x \in \Omega} f(x)$$

if and only if

$$\nabla f(x_*)^T(y-x_*) \ge 0, \quad \forall y \in \Omega.$$

Lemma C.2 (Bubeck, 2015 [6], Lemma 3.11). Let $f : \mathbb{R}^d \to \mathbb{R}$ be β -smooth and γ -strongly convex, then for all x, y in \mathbb{R}^d ,

$$(\nabla f(x) - \nabla f(y))^{\top}(x - y) \ge \frac{\gamma\beta}{\gamma + \beta} ||x - y||_2^2 + \frac{1}{\gamma + \beta} ||\nabla f(x) - \nabla f(y)||_2^2$$

Lemma C.3 (Kantorovich-Rubinstein). A family of distributions $\{\mathcal{D}_{\theta}\}_{\theta \in \Theta}$ is ε -sensitive if and only if for all $\theta, \theta' \in \Theta$:

$$\sup \left\{ \left| \underset{Z \sim \mathcal{D}_{\theta}}{\mathbb{E}} g(Z) - \underset{Z \sim \mathcal{D}_{\theta'}}{\mathbb{E}} g(Z) \right| \leq \varepsilon ||\theta - \theta'||_{2} : g : \mathbb{R}^{p} \to \mathbb{R}, g \text{ } 1\text{-}Lipschitz \right\}.$$

Lemma C.4. Let $f : \mathbb{R}^n \to \mathbb{R}^d$ be an L-Lipschitz function, and let $X, X' \in \mathbb{R}^n$ be random variables such that $W_1(X, X') \leq C$. Then

$$\|\mathbb{E}[f(X)] - \mathbb{E}[f(X')]\|_2 \leq LC$$

Proof.

$$\begin{split} \|\mathbb{E}[f(X)] - \mathbb{E}[f(X')]\|_{2}^{2} &= (\mathbb{E}[f(X)] - \mathbb{E}[f(X')])^{\top} (\mathbb{E}[f(X)] - \mathbb{E}[f(X')]) \\ &= \|\mathbb{E}[f(X)] - \mathbb{E}[f(X')]\|_{2} \frac{(\mathbb{E}[f(X)] - \mathbb{E}[f(X')])^{\top}}{\|\mathbb{E}[f(X)] - \mathbb{E}[f(X')]\|_{2}} (\mathbb{E}[f(X)] - \mathbb{E}[f(X')]). \end{split}$$

Now define the unit vector $v := \frac{\mathbb{E}[f(X)] - \mathbb{E}[f(X')]}{\|\mathbb{E}[f(X)] - \mathbb{E}[f(X')]\|_2}$. By linearity of expectation, we can further write

$$\|\mathbb{E}[f(X)] - \mathbb{E}[f(X')]\|_{2}^{2} = \|\mathbb{E}[f(X)] - \mathbb{E}[f(X')]\|_{2} (\mathbb{E}[v^{\top}f(X)] - \mathbb{E}[v^{\top}f(X')]).$$

For any unit vector v and L-Lipschitz function f, $v^{\top}f$ is a one-dimensional L-Lipschitz function, so we can apply Lemma C.3 to obtain

$$\|\mathbb{E}[f(X)] - \mathbb{E}[f(X')]\|_2^2 \leq \|\mathbb{E}[f(X)] - \mathbb{E}[f(X')]\|_2 LC.$$

Canceling out $\|\mathbb{E}[f(X)] - \mathbb{E}[f(X')]\|_2$ from both sides concludes the proof.

D Proofs of main results

D.1 Proof of Theorem 3.5

By Lemma C.1, we know

$$(G(\mathcal{D}(\theta')) - G(\mathcal{D}(\theta)))^{\top} \underset{Z \sim \mathcal{D}(\theta)}{\mathbb{E}} \nabla_{\theta} \ell(Z; G(\mathcal{D}(\theta))) \ge 0,$$

$$(G(\mathcal{D}(\theta)) - G(\mathcal{D}(\theta')))^{\top} \underset{Z \sim \mathcal{D}(\theta')}{\mathbb{E}} \nabla_{\theta} \ell(Z; G(\mathcal{D}(\theta'))) \ge 0.$$

Combining the two inequalities, we get

$$(G(\mathcal{D}(\theta)) - G(\mathcal{D}(\theta')))^{\top} \left(\underset{Z \sim \mathcal{D}(\theta)}{\mathbb{E}} \nabla_{\theta} \ell(Z; G(\mathcal{D}(\theta))) - \underset{Z \sim \mathcal{D}(\theta')}{\mathbb{E}} \nabla_{\theta} \ell(Z; G(\mathcal{D}(\theta'))) \right) \leq 0.$$

By adding and subtracting a term, this implies

$$(G(\mathcal{D}(\theta)) - G(\mathcal{D}(\theta')))^{\top} \Big(\underset{Z \sim \mathcal{D}(\theta)}{\mathbb{E}} \nabla_{\theta} \ell(Z; G(\mathcal{D}(\theta))) - \underset{Z \sim \mathcal{D}(\theta')}{\mathbb{E}} \nabla_{\theta} \ell(Z; G(\mathcal{D}(\theta))) \Big) + (G(\mathcal{D}(\theta)) - G(\mathcal{D}(\theta')))^{\top} \Big(\underset{Z \sim \mathcal{D}(\theta')}{\mathbb{E}} \nabla_{\theta} \ell(Z; G(\mathcal{D}(\theta))) - \underset{Z \sim \mathcal{D}(\theta')}{\mathbb{E}} \nabla_{\theta} \ell(Z; G(\mathcal{D}(\theta'))) \Big) \leqslant 0.$$

$$(2)$$

Now, we analyze each of the terms in the above inequality separately.

For the first term, we observe that $(G(\mathcal{D}(\theta))-G(\mathcal{D}(\theta')))^{\top}\nabla_{\theta}\ell(z;G(\mathcal{D}(\theta)))$ is $||G(\mathcal{D}(\theta))-G(\mathcal{D}(\theta'))||_{2}\beta$ -Lipschitz in *Z* (by applying the Cauchy-Schwarz inequality and the fact that the loss is smooth). Therefore, by ε -sensitivity, we have that the following relationship holds:

$$(G(\mathcal{D}(\theta)) - G(\mathcal{D}(\theta')))^{\top} \left(\underset{Z \sim \mathcal{D}(\theta)}{\mathbb{E}} \nabla_{\theta} \ell(Z; G(\mathcal{D}(\theta))) - \underset{Z \sim \mathcal{D}(\theta')}{\mathbb{E}} \nabla_{\theta} \ell(Z; G(\mathcal{D}(\theta))) \right)$$

$$\geq -\varepsilon \beta \|G(\mathcal{D}(\theta)) - G(\mathcal{D}(\theta'))\|_{2} \|\theta - \theta'\|_{2}.$$

For the second term, by strong convexity we know

$$(G(\mathcal{D}(\theta)) - G(\mathcal{D}(\theta')))^{\top} \left(\underset{Z \sim \mathcal{D}(\theta')}{\mathbb{E}} \nabla_{\theta} \ell(Z; G(\mathcal{D}(\theta))) - \underset{Z \sim \mathcal{D}(\theta')}{\mathbb{E}} \nabla_{\theta} \ell(Z; G(\mathcal{D}(\theta'))) \right) \ge \gamma ||G(\mathcal{D}(\theta)) - G(\mathcal{D}(\theta'))||_{2}^{2}.$$

Thus, plugging back into equation (2) we can conclude:

$$0 \geq -\varepsilon\beta \|G(\mathcal{D}(\theta)) - G(\mathcal{D}(\theta'))\|_2 \|\theta - \theta'\|_2 + \gamma \|G(\mathcal{D}(\theta)) - G(\mathcal{D}(\theta'))\|_2^2.$$

In particular, after canceling out $||G(\mathcal{D}(\theta)) - G(\mathcal{D}(\theta'))||_2$ and rearranging:

$$\|G(\mathcal{D}(\theta)) - G(\mathcal{D}(\theta'))\|_2 \leq \varepsilon \frac{\beta}{\gamma} \|\theta - \theta'\|_2,$$

which completes the proof of claim (a).

Since $\theta_t = G(\mathcal{D}(\theta_{t-1}))$, and $G(\mathcal{D}(\theta_{PS})) = \theta_{PS}$ by definition of stability, applying the result of part (a) yields

$$\|\theta_t - \theta_{\rm PS}\|_2 \leq \varepsilon \frac{\beta}{\gamma} \|\theta_{t-1} - \theta_{\rm PS}\|_2 \leq \left(\varepsilon \frac{\beta}{\gamma}\right)^t \|\theta_0 - \theta_{\rm PS}\|_2.$$

Setting this expression to be at most δ and solving for *t* completes the proof of claim (b).

D.2 **Proof of Proposition 3.6**

We provide one counterexample for each of the statements (a), (b) and (c).

Proof of (a): Consider the linear loss, $\ell(z;\theta) = \beta y \theta$, for $\theta \in [-0.5, 0.5]$. Note that this objective is β -jointly smooth and convex, but not strongly convex.

Let the distribution of *Y* according to $\mathcal{D}(\theta)$ be a point mass at $\varepsilon \theta$, and let the distribution of *X* be invariant with respect to θ . Clearly, this distribution is ε -sensitive.

For this example, the decoupled performative risk has the following form $DPR(\theta, \varphi) = \varepsilon \beta \theta \varphi$. The unique performatively stable point is 0. However, if we initialize RRM at any point other than 0, the procedure generates the sequence of iterates ..., 0.5, -0.5, 0.5, -0.5, 0.5, ..., thus failing to converge. Furthermore, this behavior holds for all $\varepsilon, \beta > 0$.

Proof of (b): Consider a type of regularized hinge loss $\ell(z;\theta) = C \max(-1, y\theta) + \frac{\gamma}{2}(\theta-1)^2$, and suppose $\Theta \supseteq [-\frac{1}{2\epsilon}, \frac{1}{2\epsilon}]$.

Let the distribution of *Y* according to $\mathcal{D}(\theta)$ be a point mass at $\varepsilon \theta$, and let the distribution of *X* be invariant with respect to θ . Clearly, this distribution is ε -sensitive.

Let $\theta_0 = 2$. Then, by picking *C* big enough, RRM prioritizes to minimize the first term exactly, and hence we get $\theta_1 = -\frac{1}{2\varepsilon}$. In the next step, again due to large *C*, we get $\theta_2 = 2$. Thus, RRM keeps oscillating between 2 and $-\frac{1}{2\varepsilon}$, failing to converge. This argument holds for all $\gamma, \varepsilon > 0$.

Proof of (c): Suppose that the loss function is the squared loss, $\ell(z;\theta) = (y-\theta)^2$, where $y, \theta \in \mathbb{R}$. Note that this implies $\beta = \gamma$. Let the distribution of *Y* according to $\mathcal{D}(\theta)$ be a point mass at $1 + \varepsilon \theta$, and let the distribution of *X* be invariant with respect to θ . This distribution family satisfies ε -sensitivity, because

$$W_1(\mathcal{D}(\theta), \mathcal{D}(\theta')) = \varepsilon |\theta - \theta'|.$$

By properties of the squared loss, we know

$$\underset{\theta'}{\operatorname{arg\,min}\,} \operatorname{DPR}(\theta, \theta') = \underset{Z \sim \mathcal{D}(\theta)}{\mathbb{E}} [Y] = 1 + \varepsilon \theta.$$

It is thus not hard to see that RRM does not contract if $\varepsilon \ge \frac{\gamma}{\beta} = 1$:

$$|G(\mathcal{D}(\theta)) - G(\mathcal{D}(\theta'))| = |1 + \varepsilon \theta - 1 - \varepsilon \theta'| = \varepsilon |\theta - \theta'|,$$

which exactly matches the bound of Theorem 3.5 and proves the first statement of the proposition. The unique performatively stable point of this problem is θ such that $\theta = 1 + \varepsilon \theta$, which is $\theta_{PS} = \frac{1}{1-\varepsilon}$ for $\varepsilon > 1$.

For $\varepsilon = 1$, no performatively stable point exists, thereby proving the second claim of the proposition. If $\varepsilon > 1$ on the other hand, and $\theta_0 \neq \theta_{PS}$, we either have $\theta_t \to \infty$ or $\theta_t \to -\infty$, because

$$\theta_t = 1 + \varepsilon \theta_{t-1} = \sum_{k=0}^{t-1} \varepsilon^k + \theta_0 \varepsilon^t = \frac{\varepsilon^t - 1}{\varepsilon - 1} + \theta_0 \varepsilon^t,$$

thus concluding the proof.

D.3 Proof of Theorem 3.8

Since projecting onto a convex set can only bring two iterates closer together, in this proof we ignore the projection operator Π_{Θ} and treat G_{gd} as performing merely the gradient step.

We begin by expanding out $||G_{gd}(\mathcal{D}(\theta)) - G_{gd}(\mathcal{D}(\theta'))||_2^2$,

$$\begin{split} \|G_{\mathrm{gd}}(\mathcal{D}(\theta)) - G_{\mathrm{gd}}(\mathcal{D}(\theta'))\|_{2}^{2} &= \left\|\theta - \eta \mathop{\mathbb{E}}_{Z \sim \mathcal{D}(\theta)} \nabla_{\theta} \ell(Z;\theta) - \theta' + \eta \mathop{\mathbb{E}}_{Z \sim \mathcal{D}(\theta')} \nabla_{\theta} \ell(Z;\theta')\right\|_{2}^{2} \\ &= \|\theta - \theta'\|_{2}^{2} - 2\eta(\theta - \theta')^{\top} \left(\mathop{\mathbb{E}}_{Z \sim \mathcal{D}(\theta)} \nabla_{\theta} \ell(Z;\theta) - \mathop{\mathbb{E}}_{Z \sim \mathcal{D}(\theta')} \nabla_{\theta} \ell(Z;\theta')\right) \\ &+ \eta^{2} \left\|\mathop{\mathbb{E}}_{Z \sim \mathcal{D}(\theta)} \nabla_{\theta} \ell(Z;\theta) - \mathop{\mathbb{E}}_{Z \sim \mathcal{D}(\theta')} \nabla_{\theta} \ell(Z;\theta')\right\|_{2}^{2} \\ &\stackrel{\mathrm{def}}{=} T_{1} - 2\eta T_{2} + \eta^{2} T_{3}. \end{split}$$

Next, we analyze each term individually,

$$T_{1} \stackrel{\text{def}}{=} \|\theta - \theta'\|_{2}^{2},$$

$$T_{2} \stackrel{\text{def}}{=} (\theta - \theta')^{\top} \left(\underset{Z \sim \mathcal{D}(\theta)}{\mathbb{E}} \nabla_{\theta} \ell(Z; \theta) - \underset{Z \sim \mathcal{D}(\theta')}{\mathbb{E}} \nabla_{\theta} \ell(Z; \theta') \right),$$

$$T_{3} \stackrel{\text{def}}{=} \| \underset{Z \sim \mathcal{D}(\theta)}{\mathbb{E}} \nabla_{\theta} \ell(Z; \theta) - \underset{Z \sim \mathcal{D}(\theta')}{\mathbb{E}} \nabla_{\theta} \ell(Z; \theta') \|_{2}^{2}.$$

We start by lower bounding T_2 :

$$\begin{split} T_{2} &= (\theta - \theta')^{\top} \bigg(\underset{Z \sim \mathcal{D}(\theta)}{\mathbb{E}} \nabla_{\theta} \ell(Z; \theta) - \underset{Z \sim \mathcal{D}(\theta')}{\mathbb{E}} \nabla_{\theta} \ell(Z; \theta) + \underset{Z \sim \mathcal{D}(\theta')}{\mathbb{E}} \nabla_{\theta} \ell(Z; \theta) - \underset{Z \sim \mathcal{D}(\theta')}{\mathbb{E}} \nabla_{\theta} \ell(Z; \theta) \bigg) \\ &= (\theta - \theta')^{\top} \bigg(\underset{Z \sim \mathcal{D}(\theta)}{\mathbb{E}} \nabla_{\theta} \ell(Z; \theta) - \underset{Z \sim \mathcal{D}(\theta')}{\mathbb{E}} \nabla_{\theta} \ell(Z; \theta) \bigg) + (\theta - \theta')^{\top} \bigg(\underset{Z \sim \mathcal{D}(\theta')}{\mathbb{E}} \nabla_{\theta} \ell(Z; \theta) - \underset{Z \sim \mathcal{D}(\theta')}{\mathbb{E}} \nabla_{\theta} \ell(Z; \theta') \bigg) \\ &\geq - ||\theta - \theta'||_{2} ||\underset{Z \sim \mathcal{D}(\theta)}{\mathbb{E}} \nabla_{\theta} \ell(Z; \theta) - \underset{Z \sim \mathcal{D}(\theta')}{\mathbb{E}} \nabla_{\theta} \ell(Z; \theta)||_{2} + (\theta - \theta')^{\top} \bigg(\underset{Z \sim \mathcal{D}(\theta')}{\mathbb{E}} \nabla_{\theta} \ell(Z; \theta) - \underset{Z \sim \mathcal{D}(\theta')}{\mathbb{E}} \nabla_{\theta} \ell(Z; \theta') \bigg) \end{split}$$

where in the last step we apply the Cauchy-Schwarz inequality. By smoothness, $\nabla_{\theta} \ell(Z;\theta)$ is β -Lipschitz in *Z*. Together with the fact that *Z* is ε -sensitive, we can lower bound the first term in the above expression by applying Lemma C.4, which results in $-\beta \varepsilon ||\theta - \theta'||_2^2$.

We apply Lemma C.2 to lower bound the second term by

$$\begin{split} &(\theta - \theta')^{\top} \left(\mathop{\mathbb{E}}_{Z \sim \mathcal{D}(\theta')} \nabla_{\theta} \ell(Z; \theta) - \mathop{\mathbb{E}}_{Z \sim \mathcal{D}(\theta')} \nabla_{\theta} \ell(Z; \theta') \right) \\ &\geq \frac{\beta \gamma}{\beta + \gamma} ||\theta - \theta'||_{2}^{2} + \frac{1}{\beta + \gamma} \mathop{\mathbb{E}}_{Z \sim \mathcal{D}(\theta')} \Big[||\nabla_{\theta} \ell(Z; \theta) - \nabla_{\theta} \ell(Z; \theta')||_{2}^{2} \Big] \\ &\geq \frac{\beta \gamma}{\beta + \gamma} ||\theta - \theta'||_{2}^{2} + \frac{1}{\beta + \gamma} \left\| \mathop{\mathbb{E}}_{Z \sim \mathcal{D}(\theta')} [\nabla_{\theta} \ell(Z; \theta) - \nabla_{\theta} \ell(Z; \theta')] \right\|_{2}^{2}, \end{split}$$

where we have applied Jensen's inequality in the last line. Putting everything together, we get

$$T_{2} \ge \left(\frac{\beta\gamma}{\beta+\gamma} - \beta\varepsilon\right) \|\theta - \theta'\|_{2}^{2} + \frac{1}{\beta+\gamma} \left\| \mathbb{E}_{Z \sim \mathcal{D}(\theta')} \left[\nabla_{\theta} \ell(Z;\theta) - \nabla_{\theta} \ell(Z;\theta')\right] \right\|_{2}^{2}$$

Now we upper bound T_3 . We begin by expanding out the square just as before,

$$T_{3} = \left\| \underset{Z \sim \mathcal{D}(\theta)}{\mathbb{E}} \nabla_{\theta} \ell(Z;\theta) - \underset{Z \sim \mathcal{D}(\theta')}{\mathbb{E}} \nabla_{\theta} \ell(Z;\theta) + \underset{Z \sim \mathcal{D}(\theta')}{\mathbb{E}} \nabla_{\theta} \ell(Z;\theta) - \underset{Z \sim \mathcal{D}(\theta')}{\mathbb{E}} \nabla_{\theta} \ell(Z;\theta') \right\|^{2}$$

$$= \left\| \underset{Z \sim \mathcal{D}(\theta)}{\mathbb{E}} \nabla_{\theta} \ell(Z;\theta) - \underset{Z \sim \mathcal{D}(\theta')}{\mathbb{E}} \nabla_{\theta} \ell(Z;\theta) \right\|_{2}^{2} + \left\| \underset{Z \sim \mathcal{D}(\theta')}{\mathbb{E}} \nabla_{\theta} \ell(Z;\theta) - \underset{Z \sim \mathcal{D}(\theta')}{\mathbb{E}} \nabla_{\theta} \ell(Z;\theta') \right\|_{2}^{2}$$
(3)
$$+ 2 \left(\underset{Z \sim \mathcal{D}(\theta)}{\mathbb{E}} \nabla_{\theta} \ell(Z;\theta) - \underset{Z \sim \mathcal{D}(\theta')}{\mathbb{E}} \nabla_{\theta} \ell(Z;\theta) \right)^{\top} \left(\underset{Z \sim \mathcal{D}(\theta')}{\mathbb{E}} \nabla_{\theta} \ell(Z;\theta) - \underset{Z \sim \mathcal{D}(\theta')}{\mathbb{E}} \nabla_{\theta} \ell(Z;\theta') \right).$$

We again bound each term individually. By the smoothness of the loss and Lemma C.4,

$$\left\| \mathop{\mathbb{E}}_{Z \sim \mathcal{D}(\theta)} \nabla_{\theta} \ell(Z; \theta) - \mathop{\mathbb{E}}_{Z \sim \mathcal{D}(\theta')} \nabla_{\theta} \ell(Z; \theta) \right\|_{2}^{2} \leq \beta^{2} \varepsilon^{2} ||\theta - \theta'||_{2}^{2}.$$

Moving on to the last term in (3):

$$2\left(\underset{Z\sim\mathcal{D}(\theta)}{\mathbb{E}}\nabla_{\theta}\ell(Z;\theta)-\underset{Z\sim\mathcal{D}(\theta')}{\mathbb{E}}\nabla_{\theta}\ell(Z;\theta)\right)^{\top}\left(\underset{Z\sim\mathcal{D}(\theta')}{\mathbb{E}}\nabla_{\theta}\ell(Z;\theta)-\underset{Z\sim\mathcal{D}(\theta')}{\mathbb{E}}\nabla_{\theta}\ell(Z;\theta')\right)^{\top}\left(\underset{Z\sim\mathcal{D}(\theta')}{\mathbb{E}}\nabla_{\theta}\ell(Z;\theta)-\underset{Z\sim\mathcal{D}(\theta')}{\mathbb{E}}\nabla_{\theta}\ell(Z;\theta')\right)^{\top}v$$

$$=2\left\|\underset{Z\sim\mathcal{D}(\theta')}{\mathbb{E}}\nabla_{\theta}\ell(Z;\theta)-\underset{Z\sim\mathcal{D}(\theta')}{\mathbb{E}}\nabla_{\theta}\ell(Z;\theta')\right\|_{2}\left(\underset{Z\sim\mathcal{D}(\theta)}{\mathbb{E}}v^{\top}\nabla_{\theta}\ell(Z;\theta)-\underset{Z\sim\mathcal{D}(\theta')}{\mathbb{E}}v^{\top}\nabla_{\theta}\ell(Z;\theta)\right)^{\top}v$$

where we define the unit vector $v \stackrel{\text{def}}{=} \frac{\mathbb{E}_{Z \sim \mathcal{D}(\theta')} \nabla_{\theta} \ell(Z; \theta) - \mathbb{E}_{Z \sim \mathcal{D}(\theta')} \nabla_{\theta} \ell(Z; \theta')}{\|\mathbb{E}_{Z \sim \mathcal{D}(\theta')} \nabla_{\theta} \ell(Z; \theta) - \mathbb{E}_{Z \sim \mathcal{D}(\theta')} \nabla_{\theta} \ell(Z; \theta')\|_2}$. By smoothness of the loss, we can conclude that $v^{\top} \nabla_{\theta} \ell(Z, \theta)$ is β -Lipschitz, so by ε -sensitivity we get

$$2\left(\underset{Z\sim\mathcal{D}(\theta)}{\mathbb{E}}\nabla_{\theta}\ell(Z;\theta) - \underset{Z\sim\mathcal{D}(\theta')}{\mathbb{E}}\nabla_{\theta}\ell(Z;\theta)\right)^{\mathsf{T}}\left(\underset{Z\sim\mathcal{D}(\theta')}{\mathbb{E}}\nabla_{\theta}\ell(Z;\theta) - \underset{Z\sim\mathcal{D}(\theta')}{\mathbb{E}}\nabla_{\theta}\ell(Z;\theta')\right)$$

$$\leq 2\left\|\underset{Z\sim\mathcal{D}(\theta')}{\mathbb{E}}\nabla_{\theta}\ell(Z;\theta) - \underset{Z\sim\mathcal{D}(\theta')}{\mathbb{E}}\nabla_{\theta}\ell(Z;\theta')\right\|_{2}\beta\varepsilon||\theta - \theta'||_{2}$$

$$\leq 2\beta^{2}\varepsilon||\theta - \theta'||_{2}^{2},$$

where in the last step we again apply smoothness. Hence,

$$T_{3} \leq (\varepsilon^{2}\beta^{2} + 2\beta^{2}\varepsilon) \left\| \theta - \theta' \right\|_{2}^{2} + \left\| \underset{Z \sim \mathcal{D}(\theta')}{\mathbb{E}} \nabla_{\theta} \ell(Z; \theta) - \underset{Z \sim \mathcal{D}(\theta')}{\mathbb{E}} \nabla_{\theta} \ell(Z; \theta') \right\|_{2}^{2}.$$

Having bounded all the terms, we now conclude that

$$\begin{split} \left\| G_{\mathrm{gd}}(\mathcal{D}(\theta)) - G_{\mathrm{gd}}(\mathcal{D}(\theta')) \right\|_{2}^{2} &\leq \left(1 + \eta^{2} \varepsilon^{2} \beta^{2} + 2\eta^{2} \beta^{2} \varepsilon - 2\eta \frac{\beta \gamma}{\beta + \gamma} + 2\eta \beta \varepsilon \right) \|\theta - \theta'\|_{2}^{2} \\ &- \left(\frac{2\eta}{\beta + \gamma} - \eta^{2} \right) \left\| \mathop{\mathbb{E}}_{Z \sim \mathcal{D}(\theta')} \nabla_{\theta} \ell(Z; \theta) - \mathop{\mathbb{E}}_{Z \sim \mathcal{D}(\theta')} \nabla_{\theta} \ell(Z; \theta') \right\|_{2}^{2} \end{split}$$

If we take the step size η to be small enough, namely $\eta \leq \frac{2}{\beta + \gamma}$, we get

$$\left\|G_{\mathrm{gd}}(\mathcal{D}(\theta)) - G_{\mathrm{gd}}(\mathcal{D}(\theta'))\right\|_{2}^{2} \leq \left(1 + \eta^{2}\varepsilon^{2}\beta^{2} + 2\eta^{2}\beta^{2}\varepsilon - 2\eta\frac{\beta\gamma}{\beta+\gamma} + 2\eta\beta\varepsilon\right) \|\theta - \theta'\|_{2}^{2}.$$

To ensure a contraction, we need $2\eta \frac{\beta\gamma}{\beta+\gamma} - \eta^2 \varepsilon^2 \beta^2 - 2\eta^2 \beta^2 \varepsilon - 2\eta \beta \varepsilon > 0$. Canceling out $\eta\beta$, and assuming $\varepsilon \leq 1$, it suffices to have $\frac{2\gamma}{\beta+\gamma} - 3\eta\varepsilon\beta - 2\varepsilon > 0$. Therefore, if $\varepsilon < \frac{\gamma}{(\beta+\gamma)(1+1.5\eta\beta)} \leq 1$, the map $G_{\rm gd}$ is contractive. In particular, we have

$$\begin{split} \left\| G_{\rm gd}(\mathcal{D}(\theta)) - G_{\rm gd}(\mathcal{D}(\theta')) \right\|_2 &\leq \sqrt{\left(1 - \eta \left(2 \frac{\beta \gamma}{\beta + \gamma} - \varepsilon (3\eta \beta^2 + 2\beta) \right) \right)} \|\theta - \theta'\|_2 \\ &\leq \left(1 - \eta \left(\frac{\beta \gamma}{\beta + \gamma} - \varepsilon (1.5\eta \beta^2 + \beta) \right) \right) \|\theta - \theta'\|_2, \end{split}$$

where we use the fact that $\sqrt{1-x} \leq 1-\frac{x}{2}$ for $x \in [0,1]$. This completes the proof of part (a).

Since we have shown G_{gd} is contractive, by the Banach fixed-point theorem we know that there exists a unique fixed point of G_{gd} . That is, there exists θ_{PS} such that $\mathbb{E}_{Z \sim \mathcal{D}(\theta_{PS})} \nabla_{\theta} \ell(Z; \theta_{PS}) =$ 0. By convexity of the loss function, this means that θ_{PS} is the optimum of $\mathbb{E}_{Z \sim \mathcal{D}(\theta_{PS})} \ell(Z; \theta)$ over θ , which in turn implies that θ_{PS} is performatively stable. Recursively applying the result of part (a) we get the rate of convergence of RRM to θ_{PS} :

$$\begin{split} \|\theta_t - \theta_{\rm PS}\|_2 &\leq \left(1 - \eta \left(\frac{\beta\gamma}{\beta + \gamma} - \varepsilon(1.5\eta\beta^2 + \beta)\right)\right)^t \|\theta_0 - \theta_{\rm PS}\|_2 \\ &\leq \exp\left(-t\eta \left(\frac{\beta\gamma}{\beta + \gamma} - \varepsilon(1.5\eta\beta^2 + \beta)\right)\right) \|\theta_0 - \theta_{\rm PS}\|_2, \end{split}$$

where in the last step we use the fact that $1 - x \le e^{-x}$. Setting this expression to be at most δ and solving for *t* completes the proof.

D.4 Proof of Theorem 3.10

We introduce the main proof idea and then present the full argument. The proof proceeds by case analysis. First, we show that if $\|\theta_t - \theta_{PS}\|_2 > \delta$, performing ERM ensures that with high

probability $\|\theta_{t+1} - \theta_{\text{PS}}\|_2 \leq 2\varepsilon \frac{\beta}{\gamma} \|\theta_t - \theta_{\text{PS}}\|_2$. Using our assumption that $\varepsilon < \frac{\gamma}{2\beta}$, this implies that the iterate θ_{t+1} contracts toward θ_{PS} .

On the other hand, if $\|\theta_t - \theta_{PS}\|_2 \leq \delta$, we show that while ERM might not contract, it cannot push θ_{t+1} too far from θ_{PS} either. In particular, θ_{t+1} must be in a $\frac{\varepsilon\beta}{2\gamma}\delta$ -ball around θ_{PS} . The proof then concludes by arguing that θ_t for $t \geq \frac{\log(\|\theta_0 - \theta_{PS}\|_2/\delta)}{\log(\gamma/2\varepsilon\beta)}$ must enter a ball of radius δ around θ_{PS} . Once this event occurs, no future iterate can exit the $\frac{\varepsilon\beta}{2\gamma}\delta$ -ball around θ_{PS} .

Case 1: $\|\theta_t - \theta_{PS}\|_2 > \delta$. If the current iterate is outside the ball, we show that with high probability the next iterate contracts towards a performatively stable point. In particular,

$$\|\boldsymbol{\theta}_{t+1} - \boldsymbol{\theta}_{\mathrm{PS}}\|_2 \leq \frac{2\varepsilon\beta}{\gamma} \|\boldsymbol{\theta}_t - \boldsymbol{\theta}_{\mathrm{PS}}\|_2$$

To prove this claim, we begin by showing that

$$W_1(\mathcal{D}^{n_t}(\theta_t), \mathcal{D}(\theta_{\rm PS})) \le 2\varepsilon \|\theta_t - \theta_{\rm PS}\|_2, \text{ with probability } 1 - \frac{6p}{\pi^2 t^2}.$$
 (4)

Since the W_1 -distance is a metric on the space of distributions, we can apply the triangle inequality to get

$$W_1(\mathcal{D}^{n_t}(\theta_t), \mathcal{D}(\theta_{\rm PS})) \leq W_1(\mathcal{D}^{n_t}(\theta_t), \mathcal{D}(\theta_t)) + W_1(\mathcal{D}(\theta_t), \mathcal{D}(\theta_{\rm PS})).$$

The second term is bounded deterministically by $\varepsilon ||\theta_t - \theta_{PS}||_2$ due to ε -sensitivity. By Theorem 2 of Fournier and Guillin [9], for $n_t \ge \frac{1}{c_2(\varepsilon\delta)^m} \log\left(\frac{t^2\pi^2c_1}{6p}\right)$, the probability that the first term is greater than $\varepsilon\delta$ is less that $\frac{6p}{t^2\pi^2}$. Therefore,

$$W_1(\mathcal{D}^{n_t}(\theta_t), \mathcal{D}(\theta_{\mathrm{PS}})) \leq \varepsilon \delta + \varepsilon ||\theta_t - \theta_{\mathrm{PS}}||_2 \leq 2\varepsilon ||\theta_t - \theta_{\mathrm{PS}}||_2$$
, with probability $1 - \frac{6p}{\pi^2 t^2}$.

Using this, we can now prove that the iterates contract. Following the first steps of the proof of Theorem 3.5, we have that

$$(G(\mathcal{D}^{n_{t}}(\theta_{t})) - G(\mathcal{D}(\theta_{\mathrm{PS}})))^{\top} \Big(\underset{Z \sim \mathcal{D}^{n_{t}}(\theta_{t})}{\mathbb{E}} \nabla_{\theta} \ell(Z; G(\mathcal{D}^{n_{t}}(\theta_{t}))) - \underset{Z \sim \mathcal{D}(\theta_{\mathrm{PS}})}{\mathbb{E}} \nabla_{\theta} \ell(Z; G(\mathcal{D}^{n_{t}}(\theta_{t}))) \Big) + (G(\mathcal{D}^{n_{t}}(\theta_{t})) - G(\mathcal{D}(\theta_{\mathrm{PS}})))^{\top} \Big(\underset{Z \sim \mathcal{D}(\theta_{\mathrm{PS}})}{\mathbb{E}} \nabla_{\theta} \ell(Z; G(\mathcal{D}^{n_{t}}(\theta_{t}))) - \underset{Z \sim \mathcal{D}(\theta_{\mathrm{PS}})}{\mathbb{E}} \nabla_{\theta} \ell(Z; G(\mathcal{D}(\theta_{\mathrm{PS}}))) \Big) \leqslant 0.$$

$$(5)$$

Like in the proof of Theorem 3.5, the term $(G(\mathcal{D}^{n_t}(\theta_t)) - G(\mathcal{D}(\theta_{\text{PS}})))^\top \mathbb{E}_{Z \sim \mathcal{D}^{n_t}(\theta_t)} \nabla_{\theta} \ell(Z; G(\mathcal{D}^{n_t}(\theta_t)))$ is $||G(\mathcal{D}^{n_t}(\theta_t)) - G(\mathcal{D}(\theta_{\text{PS}}))||_2 \cdot \beta$ Lipschitz in Z. Using equation (4), with probability $1 - \frac{6p}{\pi^2 t^2}$ we can bound the first term by

$$(G(\mathcal{D}^{n_t}(\theta_t)) - G(\mathcal{D}(\theta_{\mathrm{PS}})))^{\top} \Big(\underset{Z \sim \mathcal{D}^{n_t}(\theta_t)}{\mathbb{E}} \nabla_{\theta} \ell(Z; G(\mathcal{D}^{n_t}(\theta_t))) - \underset{Z \sim \mathcal{D}(\theta_{\mathrm{PS}})}{\mathbb{E}} \nabla_{\theta} \ell(Z; G(\mathcal{D}^{n_t}(\theta_t))) \Big)$$

$$\geq -2\varepsilon\beta \|G(\mathcal{D}^{n_t}(\theta_t)) - G(\mathcal{D}(\theta_{\mathrm{PS}}))\|_2 \|\theta_t - \theta_{\mathrm{PS}}\|_2.$$

And by strong convexity,

$$(G(\mathcal{D}^{n_t}(\theta_t)) - G(\mathcal{D}(\theta_{\mathrm{PS}})))^{\top} \Big(\underset{Z \sim \mathcal{D}(\theta_{\mathrm{PS}})}{\mathbb{E}} \nabla_{\theta} \ell(Z; G(\mathcal{D}^{n_t}(\theta_t))) - \underset{Z \sim \mathcal{D}(\theta_{\mathrm{PS}})}{\mathbb{E}} \nabla_{\theta} \ell(Z; G(\mathcal{D}(\theta_{\mathrm{PS}}))) \Big)$$

$$\geq \gamma \| G(\mathcal{D}^{n_t}(\theta_t)) - G(\mathcal{D}(\theta_{\mathrm{PS}})) \|_2^2.$$

Plugging back into equation (5), we conclude that with high probability

$$\|\theta_{t+1} - \theta_{\rm PS}\|_2 \leq \frac{2\varepsilon\beta}{\gamma} \|\theta_t - \theta_{\rm PS}\|_2.$$

Applying a union bound, we conclude that the iterates contract at every iteration where $\|\theta_t - \theta_{\text{PS}}\|_2 > \delta$ with probability at least $1 - \sum_{t=1}^{\infty} \frac{6p}{\pi^2 t^2} = 1 - p$. Therefore, for $t \ge \left(1 - \frac{2\varepsilon\beta}{\gamma}\right)^{-1} \log\left(\frac{\|\theta_0 - \theta_{\text{PS}}\|_2}{\delta}\right)$ steps we have

$$\|\theta_t - \theta_{\rm PS}\|_2 \leq \left(\frac{2\varepsilon\beta}{\gamma}\right)^t \|\theta_0 - \theta_{\rm PS}\|_2 \leq \left(\frac{2\varepsilon\beta}{\gamma}\right)^t \|\theta_0 - \theta_{\rm PS}\|_2 \leq \exp\left(-t\left(1 - \frac{2\varepsilon\beta}{\gamma}\right)\right) \|\theta_0 - \theta_{\rm PS}\|_2 \leq \delta,$$

where we use $1 - x \le e^{-x}$. This implies that θ_t eventually contracts to a ball of radius δ around θ_{PS} .

Case 2: $\|\theta_t - \theta_{PS}\|_2 \le \delta$. We show that the RERM iterates can leave a ball of radius δ around θ_{PS} only with negligible probability. We begin by applying the triangle inequality just as we did in the previous case,

$$W_1(\mathcal{D}^{n_t}(\theta_t), \mathcal{D}(\theta_{\rm PS})) \leq W_1(\mathcal{D}^{n_t}(\theta_t), \mathcal{D}(\theta_t)) + W_1(\mathcal{D}(\theta_t), \mathcal{D}(\theta_{\rm PS})) \leq W_1(\mathcal{D}^{n_t}(\theta_t), \mathcal{D}(\theta_t)) + \varepsilon \delta_{\mathcal{D}}$$

For our choice of n_t , with probability at least $1 - \frac{6p}{\pi^2 t^2}$ this quantity is upper bounded by

$$W_1(\mathcal{D}^{n_t}(\theta_t), \mathcal{D}(\theta_{\mathrm{PS}})) \leq 2\varepsilon\delta.$$

With this information, we can now apply the exact same steps as in the previous case, but now using the fact that $W_1(\mathcal{D}^{n_t}(\theta_t), \mathcal{D}(\theta_{\text{PS}})) \leq 2\varepsilon\delta$ instead of $W_1(\mathcal{D}^{n_t}(\theta_t), \mathcal{D}(\theta_{\text{PS}})) \leq 2\varepsilon ||\theta_t - \theta_{\text{PS}}||_2$, to conclude that with probability at least $1 - \frac{6p}{\pi^2 t^2}$

$$\|\theta_{t+1} - \theta_{\rm PS}\|_2 \leq 2\varepsilon \frac{\beta}{\gamma} \delta \leq \delta.$$

As before, a union bound argument proves that the entire analysis holds with probability 1 - p.

D.5 Proof of Theorem 3.12

The only difference between the proof of Theorem 3.12 and the proof of Theorem 3.10 is the fact that one needs to invoke the steps of Theorem 3.8 rather than Theorem 3.5. For this reason, we omit the full proof of Theorem 3.12.

D.6 Proof of Proposition 4.1

We begin by defining the set-valued function, $g(\theta) = \arg \min_{\theta' \in \Theta} \text{DPR}(\theta, \theta')$. Observe that fixed points of this function correspond to classifiers which are performatively stable. The rest of the proof focuses on showing that under the conditions of the proposition, this function $g(\cdot)$ is guaranteed to have a fixed point.

First, we show that the decoupled performative risk $DPR(\theta, \theta')$ is Lipschitz continuous in the vector (θ, θ') :

$$\begin{split} \left| \mathrm{DPR}(\theta_1, \theta_1') - \mathrm{DPR}(\theta_2, \theta_2') \right| &\leq \left| \mathrm{DPR}(\theta_1, \theta_1') - \mathrm{DPR}(\theta_1, \theta_2') \right| + \left| \mathrm{DPR}(\theta_1, \theta_2') - \mathrm{DPR}(\theta_2, \theta_2') \right| \\ &\leq L \|\theta_1' - \theta_2'\|_2 + \varepsilon L \|\theta_1 - \theta_2\|_2 \\ &\leq \max\{1, \varepsilon\} \cdot L \cdot \max\left\{ \|\theta_1' - \theta_2'\|_2, \|\theta_1 - \theta_2\|_2 \right\} \\ &\leq \max\{1, \varepsilon\} \cdot L \cdot \left\| \begin{pmatrix} \theta_1 \\ \theta_1' \end{pmatrix} - \begin{pmatrix} \theta_2 \\ \theta_2' \end{pmatrix} \right\|_2. \end{split}$$

In the second line, we have used the fact that the loss is *L*-Lipschitz along with Kantorovich-Rubinstein, Lemma C.3.

Lipschitz continuity implies continuity. Since the set Θ is compact, we can apply Berge's Maximum Theorem [4, 1] to conclude that the function $g(\cdot)$ is upper hemicontinuous with compact and non-empty values. Furthermore, by convexity of the loss, it follows that in addition to being compact and non-empty, $g(\theta)$ is a convex set for every $\theta \in \Theta$.

Therefore, the conditions of Kakutani's Theorem [20] (also see Ch 17. in [1]) hold and we can conclude that $g(\cdot)$ has a fixed point and a performatively stable classifier exists.

D.7 Proof of Proposition 4.2

We make a slight modification to Example 2.2 to prove the proposition. As in the example, $\mathcal{D}(\theta)$ is given as follows: *X* is a single feature supported on $\{\pm 1\}$ and *Y* | *X* ~ Bernoulli($1/2 + \mu X + \varepsilon \theta X$), where $\Theta = [0, 1]$. We let $\varepsilon \ge \frac{1}{2}$, and constrain μ to satisfy $|\mu + \varepsilon| \le \frac{1}{2}$. We assume that outcomes are predicted according to the model $f_{\theta}(x) = \theta x + 1/2$ and that performance is measured via the squared loss, $\ell(z; \theta) = (y - f_{\theta}(x))^2$. This loss has condition number $\frac{\beta}{\gamma} = 1$.

A direct calculation demonstrates that the performative risk is a quadratic in θ :

$$PR(\theta) = \frac{1}{4} - 2\theta\mu + (1 - 2\varepsilon)\theta^2.$$

Therefore, if $\varepsilon \in \left[\frac{1}{2}, 1\right]$, the performative risk is a concave function of θ , even though $\varepsilon < \frac{\gamma}{\beta}$.

D.8 Proof of Theorem 4.3

By definition of performative optimality and performative stability we have that:

$$DPR(\theta_{PO}, \theta_{PO}) \leq DPR(\theta_{PS}, \theta_{PS}) \leq DPR(\theta_{PS}, \theta_{PO}).$$

We claim that $DPR(\theta_{PS}, \theta_{PO}) - DPR(\theta_{PS}, \theta_{PS}) \ge \frac{\gamma}{2} \|\theta_{PO} - \theta_{PS}\|_2^2$. By definition of DPR, we can write

$$DPR(\theta_{PS}, \theta_{PO}) - DPR(\theta_{PS}, \theta_{PS}) = \mathbb{E}_{Z \sim \mathcal{D}(\theta_{PS})} \left[\ell(Z; \theta_{PO}) - \ell(Z; \theta_{PS}) \right]$$

Since $\ell(z; \theta_{\text{PO}}) \ge \ell(z; \theta_{\text{PS}}) + \nabla_{\theta} \ell(z; \theta_{\text{PS}})^{\top} (\theta_{\text{PO}} - \theta_{\text{PS}}) + \frac{\gamma}{2} \|\theta_{\text{PO}} - \theta_{\text{PS}}\|_2^2$ for all *z*, we have that

$$\mathbb{E}_{Z \sim \mathcal{D}(\theta_{\rm PS})} \Big[\ell(Z; \theta_{\rm PO}) - \ell(Z; \theta_{\rm PS}) \Big] \ge \mathbb{E}_{Z \sim \mathcal{D}(\theta_{\rm PS})} \Big[\nabla_{\theta} \ell(Z; \theta_{\rm PS})^{\top} (\theta_{\rm PO} - \theta_{\rm PS}) \Big] + \frac{\gamma}{2} \|\theta_{\rm PO} - \theta_{\rm PS}\|_{2}^{2}.$$
(6)

Now, by Lemma C.1, $\mathbb{E}_{Z \sim \mathcal{D}(\theta_{PS})} \left[\nabla_{\theta} \ell(Z; \theta_{PS})^{\top} (\theta_{PO} - \theta_{PS}) \right] \ge 0$, so we get that equation (6) implies

$$\mathbb{E}_{Z \sim \mathcal{D}(\theta_{\mathrm{PS}})} \Big[\ell(Z; \theta_{\mathrm{PO}}) - \ell(Z; \theta_{\mathrm{PS}}) \Big] \ge \frac{\gamma}{2} \|\theta_{\mathrm{PO}} - \theta_{\mathrm{PS}}\|_{2}^{2}.$$

Since the population distributions are ε -sensitive and the loss is *L*-Lipschitz, we have that $DPR(\theta_{PS}, \theta_{PO}) - DPR(\theta_{PO}, \theta_{PO}) \le L\varepsilon ||\theta_{PO} - \theta_{PS}||_2$. If $\varepsilon < \frac{\gamma ||\theta_{PO} - \theta_{PS}||_2}{2L}$ then we have that $L\varepsilon ||\theta_{PO} - \theta_{PS}||_2 < \frac{\gamma}{2} ||\theta_{PO} - \theta_{PS}||_2^2$ which is a contradiction since it must hold that

$$DPR(\theta_{PS}, \theta_{PO}) - DPR(\theta_{PO}, \theta_{PO}) \ge DPR(\theta_{PS}, \theta_{PO}) - DPR(\theta_{PS}, \theta_{PS}).$$

D.9 Proof of Corollary 5.1

By Theorem 3.8 we know that repeated risk minimization converges to a performatively stable point θ_{PS} . Furthermore, by Theorem 4.3, this performatively stable point is close in domain to the institution's Stackelberg equilibrium classifier θ_{SE} ,

$$\|\theta_{\rm SE} - \theta_{\rm PS}\|_2 \leq \frac{2L\varepsilon}{\gamma}.$$

We can then use the fact that the loss is Lipschitz to show that this performatively stable classifier is close in objective value to the Stackelberg equilibrium:

$$PR(\theta_{PS}) - PR(\theta_{SE}) \leq |PR(\theta_{PS}) - DPR(\theta_{PS}, \theta_{SE})| + |DPR(\theta_{PS}, \theta_{SE}) - PR(\theta_{SE})|$$
$$\leq L ||\theta_{SE} - \theta_{PS}||_2 + L\varepsilon ||\theta_{SE} - \theta_{PS}||_2$$
$$= \frac{2L^2\varepsilon(1+\varepsilon)}{\gamma}$$

Here, we have used the Kantorovich-Rubinstein Lemma (C.3) to bound the second term.

E Approximately minimizing performative risk via regularization

Recall that in Proposition 3.6 we have shown that RRM might not converge at all if the objective is smooth and convex, but not strongly convex. In this section, we show how adding a small amount of quadratic regularization to the objective guarantees that RRM will converge to a stable point which approximately minimizes the performative risk on the original loss.

To do so, we additionally require that the space of model parameters Θ be bounded with diameter $D = \sup_{\theta, \theta' \in \Theta} \|\theta - \theta'\|_2$. We can assume without loss of generality that D = 1.

Proposition E.1. Suppose that the loss $\ell(z;\theta)$ is L-Lipschitz (A1), β -jointly smooth (A2) and convex (but not necessarily strongly convex). Furthermore, suppose that distribution map $\mathcal{D}(\cdot)$ is ε -sensitive with $\varepsilon < 1$, and that the set Θ is bounded with diameter 1. Then, there exists a choice of α , such that running RRM with loss $\ell^{reg}(z;\theta) \stackrel{\text{def}}{=} \ell(z;\theta) + \frac{\alpha}{2} ||\theta||_2^2$ converges to a performatively stable point θ_{PS}^{reg} which satisfies the following

$$\operatorname{PR}(\theta_{\operatorname{PS}}^{\operatorname{reg}}) \leq \min_{\theta} \operatorname{PR}(\theta) + O\left(\frac{\sqrt{\varepsilon}}{1-\varepsilon}\right).$$

We note that in the case where $\varepsilon = 0$, the limit point θ_{PS}^{reg} of regularized repeated risk minimization is also performatively optimal.

Proof. First, we observe that the regularized loss function $\ell^{\text{reg}}(z;\theta)$ is α -strongly convex and $\alpha + \beta$ -jointly smooth. Since $\varepsilon < 1$, we can then choose an α such that $\varepsilon < \frac{\alpha}{\alpha+\beta}$. In particular, we choose $\alpha = \sqrt{\varepsilon}\beta/(1-\varepsilon)$.

From our choice of α , we have that ε is smaller than the inverse condition number. Hence, by Theorem 3.5 repeated risk minimization converges at a linear rate to a performatively stable solution θ_{PS}^{reg} of the regularized objective.

To finish the proof, we show that the objective value at the θ_{PS}^{reg} is close to the objective value at the performative optima of the original objective θ_{PO} . We do so by bounding their difference using the triangle inequality:

$$\mathbb{E}_{Z \sim \mathcal{D}(\theta_{PS}^{reg})} \ell^{reg}(Z; \theta_{PS}^{reg}) - \mathbb{E}_{Z \sim \mathcal{D}(\theta_{PO})} \ell(Z; \theta_{PO}) = \mathbb{E}_{Z \sim \mathcal{D}(\theta_{PS}^{reg})} \ell^{reg}(Z; \theta_{PS}^{reg}) - \mathbb{E}_{Z \sim \mathcal{D}(\theta_{PO}^{reg})} \ell^{reg}(Z; \theta_{PO}^{reg}) + \mathbb{E}_{Z \sim \mathcal{D}(\theta_{PO}^{reg})} \ell^{reg}(Z; \theta_{PO}^{reg}) - \mathbb{E}_{Z \sim \mathcal{D}(\theta_{PO})} \ell(Z; \theta_{PO})$$

We can bound the first difference via Lipschitzness:

$$\begin{split} \mathbb{E}_{Z \sim \mathcal{D}(\theta_{\rm PS}^{\rm reg})} \ell^{\rm reg}(Z; \theta_{\rm PS}^{\rm reg}) &- \mathbb{E}_{Z \sim \mathcal{D}(\theta_{\rm PO}^{\rm reg})} \ell^{\rm reg}(Z; \theta_{\rm PO}^{\rm reg}) = \mathbb{E}_{Z \sim \mathcal{D}(\theta_{\rm PS}^{\rm reg})} \ell^{\rm reg}(Z; \theta_{\rm PS}^{\rm reg}) - \mathbb{E}_{Z \sim \mathcal{D}(\theta_{\rm PS}^{\rm reg})} \ell^{\rm reg}(Z; \theta_{\rm PO}^{\rm reg}) \\ &+ \mathbb{E}_{Z \sim \mathcal{D}(\theta_{\rm PS}^{\rm reg})} \ell^{\rm reg}(Z; \theta_{\rm PO}^{\rm reg}) - \mathbb{E}_{Z \sim \mathcal{D}(\theta_{\rm PO}^{\rm reg})} \ell^{\rm reg}(Z; \theta_{\rm PO}^{\rm reg}) \\ &= (L + \alpha \sup_{\theta, \theta' \in \Theta} ||\theta - \theta'||_2) ||\theta_{\rm PS}^{\rm reg} - \theta_{\rm PO}^{\rm reg}||_2 \\ &+ \varepsilon (L + \alpha \sup_{\theta, \theta' \in \Theta} ||\theta - \theta'||_2) ||\theta_{\rm PS}^{\rm reg} - \theta_{\rm PO}^{\rm reg}||_2 \\ &= (1 + \varepsilon)(L + \alpha) ||\theta_{\rm PS}^{\rm reg} - \theta_{\rm PO}^{\rm reg}||_2 \\ &= (1 + \varepsilon)(L + \alpha)^2 \frac{2\varepsilon}{\alpha}, \end{split}$$

In the last two lines, we have applied the fact that $D = \sup_{\theta, \theta' \in \Theta} \|\theta - \theta'\|_2 = 1$ as well as Theorem 4.3. For the second difference, by definition of performative optimality we have that,

$$\mathbb{E}_{Z \sim \mathcal{D}(\theta_{\rm PO}^{\rm reg})} \ell^{\rm reg}(Z; \theta_{\rm PO}^{\rm reg}) \leq \mathbb{E}_{Z \sim \mathcal{D}(\theta_{\rm PO})} \ell^{\rm reg}(Z; \theta_{\rm PO}) \leq \mathbb{E}_{Z \sim \mathcal{D}(\theta_{\rm PO})} \ell(Z; \theta_{\rm PO}) + \frac{\alpha}{2}.$$

Where we have again used the fact that D = 1 for the last inequality. Combining these two together, we can bound the total difference:

$$\mathbb{E}_{Z \sim \mathcal{D}(\theta_{\rm PS}^{\rm reg})} \ell^{\rm reg}(Z; \theta_{\rm PS}^{\rm reg}) - \mathbb{E}_{Z \sim \mathcal{D}(\theta_{\rm PO}^{\rm reg})} \ell^{\rm reg}(Z; \theta_{\rm PO}^{\rm reg}) \leq (1+\varepsilon)(L+\alpha)^2 \frac{2\varepsilon}{\alpha} + \frac{\alpha}{2}.$$

Plugging in $\alpha = \frac{\sqrt{\epsilon}\beta}{1-\epsilon}$ completes the proof.

31