Subtracting compact binary foreground sources to reveal primordial gravitational-wave backgrounds

Surabhi Sachdev,^{1, a} Tania Regimbau,^{2, b} and B. S. Sathyaprakash^{1,3,4, c}

¹Institute for Gravitation and the Cosmos, Physics Department,

Pennsylvania State University, University Park, PA, 16802, USA

²LAPP, Universit'e Grenoble Alpes, USMB, CNRS/IN2P3, F-74000 Annecy, France

³Department of Astronomy & Astrophysics, Pennsylvania State University, University Park, PA, 16802, USA

⁴School of Physics and Astronomy, Cardiff University, Cardiff, UK, CF24 3AA

Detection of primordial gravitational-wave backgrounds generated during the early universe phase transitions is a key science goal for future ground-based detectors. The rate of compact binary mergers is so large that their cosmological population produces a confusion background that could masquerade the detection of potential primordial stochastic backgrounds. In this paper we study the ability of current and future detectors to resolve the confusion background to reveal interesting primordial backgrounds. The current detector network of LIGO and Virgo and the upcoming KAGRA and LIGO-India will not be able to resolve the cosmological compact binary source population and its sensitivity to stochastic background will be limited by the confusion background of these sources. We find that a network of three (and five) third generation (3G) detectors of Cosmic Explorer and Einstein Telescope will resolve the confusion background produced by binary black holes leaving only about 0.013% (respectively, 0.00075%) unresolved; in contrast, as many as 25% (respectively, 7.7%) of binary neutron star sources remain unresolved. Consequently, the binary black hole population will likely not limit observation of primordial backgrounds but the binary neutron star population will limit the sensitivity of 3G detectors to $\Omega_{\rm GW} \sim 10^{-11}$ at 10 Hz (respectively, $\Omega_{\rm GW} \sim 3 \times 10^{-12}$).

I. INTRODUCTION

With the continued detections of gravitational waves from binary black hole mergers [1-6] and binary neutron star inspirals [7, 8], the LIGO Scientific and Virgo Collaborations have kept up to their promise of taking us into an era of gravitational-wave astronomy. In addition to these loud and nearby sources that are seen as isolated transient events, there is a population of weak, unresolved sources at higher redshifts [9–13]. The superposition of these sources is expected to be the main contributor to the astrophysical stochastic background which may be detectable in the next few years as the Advanced LIGO [14] and Virgo detectors [15] reach their design sensitivity and accumulate more data [16, 17]. Assuming the most probable rate for compact binary mergers at the time $(103^{+110}_{-63} \text{Gpc}^{-3} \text{yr}^{-1} [3]$ for BBH and 1540^{+3200}_{-1220} Gpc⁻³yr⁻¹ [7] for BNS), it has been shown that the total background may be detectable with a signalto-noise-ratio of 3 after 40 months of total observation time, based on the expected timeline for Advanced LIGO and Virgo to reach their design sensitivity [17]. The astrophysical background potentially contains a wealth of information about the history and evolution of a population of point sources, but it is a confusion noise background that obscures the observation of the primordial gravitational-wave background (PGWB) produced in the very early stages of the Universe. Proposed theoretical cosmological models include the amplification of vacuum

fluctuations during inflation [18–20], pre Big-Bang models [21–23], cosmic (super) strings [24–27], or phase transitions [28–30]. For a comprehensive discussion of cosmological gravitational-wave backgrounds, we refer the reader to reviews by Maggiore and [31] and Binétruy et al. [32].

Detection of the primordial gravitational-wave background would create a unique window on the very first instants of the Universe, up to the limits of the Planck era, and on the physical laws that apply at the highest energy scales. Needless to say that such a detection would have a profound impact on our understanding of the evolution of the Universe.

In addition to the astrophysical background from unresolved compact binary mergers, a contribution is expected to result from the superposition of several other unresolved sources [33], such as cosmic (super) strings [25], core collapse supernovae to neutron stars or black holes [34–37], rotating neutron stars [38, 39] including magnetars [40–43], phase transitions [44], or initial instabilities in young neutron stars [45–47].

The current detector network of LIGO and Virgo and the upcoming KAGRA and LIGO-India will not be able to resolve the cosmological compact binary source population and its sensitivity to stochastic background will be limited by the confusion background of these sources [48]. With the increased sensitivity of the third generation gravitational-wave detectors, such as the Einstein Telescope (ET) [49] and the Cosmic Explorer (CE) [50], it will be possible to detect and resolve almost all of the binary black hole mergers, even the ones at high redshifts. In this work, we explore the possibility of probing the cosmological gravitational-wave background with the third generation detectors, after removing the astro-

^a szs1416@psu.edu

^b tania.regimbau@lapp.in2p3.fr

^c bss25@psu.edu

physical background from compact binary mergers from the data. This work is an extension to [48], where the authors have shown the level at which we can expect amplitude of background from unresolved, subthreshold signals from compact binary coalescences (CBC) using different detector networks. We extend the previous study to also provide an estimate of errors we introduce while subtracting the signals above threshold for the most optimistic network of detectors considered by [48]. The idea of subtracting foreground signals to extract stochastic backgrounds was already explored [51] in the context of the the Big Bang Observer [52], including a noise projection method that could reduce errors due to imperfect subtraction [53].

Data from gravitational-wave detectors are dominated by environmental and instrumental backgrounds. Consequently, it is not possible to identify even deterministic signals without sophisticated data processing such as matched filtering [54]. Stochastic backgrounds cannot be reliably detected in a single detector—they are found by cross-correlating the data from a pair of detectors. Indeed, the stochastic background present in one of the detectors acts as a matched filter for the data in the other detector [55–57]. Unfortunately, this means that any common noise in a pair of detectors could masquarade as stochastic background [58]. If detectors are geographically well separated then the risk of common noise of terrestrial origin is greatly reduced. Additionally, certain backgrounds of terrestrial origin could be measured and subtracted [59]. Even in the absence of any terrestrial background, a pair of detectors would see the same astrophysical background, which would show up as correlated 'noise' although detectors might be geographically well separated. As a result, the only possible way to improve the sensitivity of a detector network to primordial backgrounds is to subtract foreground astrophysical signals.

The rest of the paper is organized as follows. In Sec. II, we describe the basic method that we use to calculate the gravitational-wave spectrum from the error introduced by imperfect subtraction of CBC signals. In Sec. III, we describe the framework used to estimate the deviations of the estimated parameters of the CBC sources from their true values. We discuss the simulation of a population of binaries in Sec. IV, discuss the result of the imperfect subtraction of such signals in Sec. V, and we discuss our results in Sec. VI.

II. METHOD

The energy-density spectrum in gravitational waves is described by the dimensionless quantity [57],

$$\Omega_{\rm GW}(f) = \frac{f}{\rho_c} \frac{d\rho_{\rm GW}}{df},\tag{1}$$

where $d\rho_{\rm GW}$ is the energy density in the frequency interval f to f + df, $\rho_c = 3H_0^2c^2/8\pi G$ is the closure energy density, and H_0 is the Hubble constant equal to 67.8 ± 0.9 km/c/Mpc [60].

The gravitational-wave energy spectrum density can be written as a sum of contribution from the astrophysical and cosmological energy densities,

$$\Omega_{\rm GW} = \Omega_{\rm astro} + \Omega_{\rm cosmo}.$$
 (2)

Taking the contribution of the compact binary coalescences out of the astrophysical background, and writing it explicitly, we have,

$$\Omega_{\rm GW} = \Omega_{\rm astro, r} + \Omega_{\rm cosmo} + \Omega_{\rm cbc}.$$
 (3)

Here $\Omega_{astro, r}$ is the remaining astrophysical background after taking out the contribution from the CBC sources.

When estimating the parameters of a binary source, by using Monte Carlo methods, or nested sampling, we invariably end up with parameters that deviate from the true values because of the noise in the detector. Therefore when we subtract the recovered CBC signals from the data, we introduce an additional background due to the error in subtraction, $\Omega_{\rm error}$.

$$\Omega_{\rm GW} = \Omega_{\rm cbc, \ rec} + \Omega_{\rm error}$$

$$+ \Omega_{\rm cbc, \ unres} + \Omega_{\rm cosmo} + \Omega_{\rm astro, \ r},$$
(4)

where $\Omega_{\rm cbc, \ rec}$ is the background from the recovered CBC sources that we can subtract from our data, $\Omega_{\rm error}$ is the background because of the error introduced from such a subtraction, $\Omega_{\rm cbc, \ unres}$ is the background from the unresolved CBC sources which are not detected as foreground events. Let us assume that we have an experiment where we have detected a list of CBC sources and subtracted them from the data. Now we are left with the gravitational-wave backgrounds, $\Omega_{\rm error}$, $\Omega_{\rm cbc, \ unres}$, on top of the cosmological and astrophysical (from sources other than the CBCs) backgrounds. We want to answer the question of whether the cosmological or astrophysical backgrounds from sources other than CBCs can stand above the residual background after removal of the CBC sources. That is,

$$\Omega_{\rm error} + \Omega_{\rm cbc,\ unres} \stackrel{?}{\leq} \Omega_{\rm cosmo} \stackrel{?}{\leq} \Omega_{\rm astro,\ r}.$$
(5)

In order for us to be able to detect the gravitationalwave background from cosmological sources or that from different astrophysical sources, we would need $\Omega_{\text{residual}} = \Omega_{\text{error}} + \Omega_{\text{cbc, unres}}$ to lie below these.

The gravitational-wave energy density from a population of compact binary sources is given by [48],

$$\Omega_{\rm cbc} = \frac{1}{\rho_c c} f F(f), \tag{6}$$

where F(f) is the total flux, sum of individual contributions

$$F(f) = T^{-1} \frac{\pi c^3}{2G} f^2 \sum_{k=1}^{N} (\tilde{h}_{+,k}^2(f) + \tilde{h}_{\times,k}^2(f)), \quad (7)$$

where N is the number of sources in the Monte Carlo sample, and T^{-1} assures that flux has the correct dimension, T being the total time of the data sample. $\tilde{h}_{+,k}(f)$ and $\tilde{h}_{\times,k}(f)$ are the Fourier domain waveforms for the two polarizations, and the index k runs over all the sources. We calculate Ω_{error} as,

$$\Omega_{\rm error} = \frac{1}{\rho_c c} f F_{\rm error}(f), \qquad (8)$$

where,

$$F_{\text{error}}(f) = T^{-1} \frac{\pi c^3}{2G} f^2 \sum_{k=1}^{N} ((\tilde{h}_{+,k}^{\text{true}}(f) - \tilde{h}_{+,k}^{\text{recovered}}(f))^2$$

$$+ (\tilde{h}_{\times,k}^{\text{true}}(f) - \tilde{h}_{\times,k}^{\text{recovered}}(f))^2).$$
(9)

To get an estimate of Ω_{error} , we need to estimate the quantities, $\tilde{h}_{+,k}^{\text{recovered}}(f)$ and $\tilde{h}_{\times,k}^{\text{recovered}}(f)$.

III. ESTIMATING THE DEVIATION FROM TRUE VALUE OF THE MEASURED SOURCE PARAMETERS

Ideally we want the full Bayesian posteriors to estimate the deviation from the true value of parameters. However, at present it is unfeasible to compute the full posterior probability distribution functions of all 15 binary parameters for the hundreds of thousands of sources that we simulate up to a redshit of 10 in the following section. The Fisher matrix provides a computationally inexpensive method to estimate the errors in the case when the posteriors are Gaussian, which is, unfortunately, not true in general. Nevertheless, for the purpose of building a proof-of-principle concept the Fisher matrix method is adequate and the only practical approach to obtain the magnitude of errors in the estimation of parameters. To this end, we follow the framework described in [61] and calculate the errors in estimating the parameters of the compact binary system using the Fisher matrix method.

According to the post-Newtonian expansion formalism [62], the gravitational-wave strain from a compact binary coalescence in frequency domain is given by

$$\tilde{h}(f) = \mathcal{A}f^{-7/6}e^{i\Psi(f)},\tag{10}$$

where A is the amplitude of the waveform, and $\Psi(f)$ is the phase given by

$$\Psi(f) = 2\pi f t_c - \phi_c - \frac{\pi}{4} + \frac{3}{128\eta\nu^5} \sum_{k=0}^N \alpha_k \nu^k.$$
(11)

Here t_c is the time of coalescence, ϕ_c is the coalescence phase, $\nu = (\pi M f)^{1/3}$, M is the total mass $(M = m_1 + m_2)$, η is the symmetric mass ratio $(\eta = m_1 m_2/M^2)$

of the system, and the α_k terms are known as the post-Newtonian (PN) coefficients. In this work, we restrict ourselves to 0-PN approximation (or the Newtonian approximation, k = 0), which will be justified below. For the Fisher matrix study, we choose a set of independent parameters $\vec{\theta}$ for describing the gravitational waveform,

$$\vec{\theta} = (f_0 t_c, \phi_c, \ln \mathcal{M}), \tag{12}$$

where f_0 is a reference frequency needed to keep the parameters for the Fisher matrix dimensionless. \mathcal{M} is the dimensionless chirp mass, and is defined as $\mathcal{M} = \eta^{3/5} M/M_{\odot}$.

Writing the phase of the waveform in terms of these parameters, we have,

$$\Psi(f) = 2\pi \frac{f}{f_0} (f_0 t_c) - \phi_c - \frac{\pi}{4} + \frac{3}{128} (\pi \mathcal{M} f)^{-5/3}, \quad (13)$$

or equivalently,

$$\Psi(f;\vec{\theta}) = 2\pi \frac{f}{f_0} \theta_1 - \theta_2 - \frac{\pi}{4} + \frac{3}{128} \left(\frac{\pi e^{\theta_3} f G M_{\odot}}{c^3}\right)^{-5/3}.$$
(14)

In going from Eq. (13) to Eq. (14), we have truncated the expansion at α_0 term, plugged in the value $\alpha_0 = 1$, and we have introduced the Newton's constant G, the speed of light c, and solar mass M_{\odot} , explicitly to keep all quantities in the Eq. (13) dimensionless, and defined masses in solar mass units.

The Fisher matrix elements are given by,

$$\Gamma_{ij} = 2 \int_{f_L}^{f_H} \frac{\tilde{h}^*_{\theta_i}(f;\vec{\theta})\tilde{h}_{\theta_j}(f;\vec{\theta}) + \tilde{h}_{\theta_i}(f;\vec{\theta})\tilde{h}^*_{\theta_j}(f;\vec{\theta})}{S_n(f)} \mathrm{d}f,$$
(15)

where

$$\tilde{h}_{\theta_i}(f;\vec{\theta}) = \frac{\partial \tilde{h}(f;\vec{\theta})}{\partial \theta_i} \tag{16}$$

are the partial derivatives of the waveform with respect to θ_i , the parameters of the waveforms, and $S_n(f)$ is the single-sided power spectral density of the detector. The partial derivatives of the waveform can be calculated analytically:

$$\tilde{h}_{\theta_1}(f;\vec{\theta}) = \frac{2\pi f A}{f_0} f^{-7/6} e^{i(\Psi(f;\vec{\theta}) + \pi/2)}, \qquad (17)$$

$$\tilde{h}_{\theta_2}(f;\vec{\theta}) = A f^{-7/6} e^{i(\Psi(f;\vec{\theta}) - \pi/2)},$$
(18)

and,

$$\tilde{h}_{\theta_3}(f;\vec{\theta}) = A f^{-7/6} e^{i(\Psi(f;\vec{\theta}) - \pi/2)} \frac{5}{128} \left(\frac{\pi e^{\theta_3} f G}{c^3}\right)^{-5/3}.$$
(19)

The Fisher matrix is then calculated by performing the integration in Eq. (15) numerically. For a network of

detectors, the Fisher matrix is the sum of Fisher matrices for individual detectors,

$$\Gamma_{ij}^{\text{net}} = \sum_{\text{det}} \Gamma_{ij}^{\text{det}}.$$
(20)

The variance-covariance matrix, or simply the covariance matrix, defined as the inverse of the Fisher information matrix, is given by

$$\Sigma_{ij} = (\Gamma^{-1})_{ij}.$$
 (21)

Once we have the covariance matrix, we use a multivariate normal random number generator to generate observed values of the parameters, $\mathbf{P}_{\mathbf{O}}$, based on the multivariate dirstribution with the mean equal to the true value of the parameters, $\mathbf{P}_{\mathbf{T}}$ and covariance matrix as Σ . The error in parameter estimation is then given by

$$\mathbf{R} = [\Delta \theta_1, \Delta \theta_2, \Delta \theta_3] = \mathbf{P}_{\mathbf{O}} - \mathbf{P}_{\mathbf{T}}, \quad (22)$$

where

$$\Delta t_c = \frac{\Delta \theta_1}{f_0}, \quad \Delta \phi_c = \Delta \theta_2, \quad \Delta \mathcal{M} = \mathcal{M} \Delta \theta_3. \tag{23}$$

IV. POPULATION SYNTHESIS FOR MULTIPLE DETECTORS

We simulate a population of binary black hole and binary neutron star systems up to a redshift of 10, and then calculate an estimate of $\Omega_{\rm cbc, \ rec}$ and $\Omega_{\rm error}$ as outlined in Sec. II and Sec. III. The list of compact binaries (neutron star binaries or black hole binaries) is generated following a Monte Carlo procedure described in [48, 63–65], and using the fiducial model of [17] for the distribution of the parameters (masses, redshift, position on the sky, polarization and inclination angle of the binary). In particular, we assume a redshift distribution which is derived from the star formation rate (SFR) of [66] and accounts for a delay between the formation of the progenitors and the merger. We further consider the median rates estimated from the first LIGO observation run.

1. For BBHs, the intrinsic masses m_1, m_2 (in the source frame) are selected from the power-law distribution (Saltpeter initial mass function [67]) considered in [3, 68] of the primary (i.e., the larger mass) companion $p(m_1) \propto m_1^{-2.35}$ and from a uniform distribution of the secondary companion. In addition, we require that the component masses take values in the range 5–50 M_{\odot} .

For BNSs, the intrinsic masses m_1, m_2 (in the source frame) are both drawn from a Gaussian distribution centred around 1.33 M_{\odot} with a standard deviation of 0.09 M_{\odot} .

2. The redshift z is drawn from a probability distribution p(z) given by

$$p(z) = \frac{R_z(z)}{\int_0^{10} R_z(z) dz},$$
(24)

obtained by normalizing the merger rate of binaries in the observer frame, $R_z(z)$ per interval of redshift, over the range $z \in [0, 10]$. We choose to cut off the redshift integral at $z_{\text{max}} = 10$, since redshifts larger than 5 contribute little to the background [17]. The merger rate in the observer frame is¹

$$R_z(z) = \frac{R_m(z)}{1+z} \frac{dV}{dz}(z), \qquad (25)$$

where dV/dz is the comoving volume element and $R_m(z)$ is the rate per comoving volume in the source frame, given by

$$R_m(z) = \int_{t_{\min}}^{t_{\max}} \int_{z_f = z(t_m - t_d)} R_f(z_f) p(t_d) dz_f dt_d, \quad (26)$$

where $R_f(z_f)$ is the binary formation rate as a function of the redshift at formation time, $z_f = z(t_f)$ is the source redshift at formation, $p(t_d)$ is the distribution of the time delay t_d between the formation and merger of the binary, $z = z(t_m)$ is the source redshift at merger. The integration in Eq. 26 over z_f is performed for all the redshifts corresponding to t_f such that $t_m = t_f + t_d$.

We consider a time delay distribution $p(t_d) \propto 1/t_d$, for $t_{\min} < t_d < t_{\max}$. For BNS, we set $t_{\min} =$ 20Myr [17, 69], whereas for BBH, we set $t_{\min} =$ 50Myr [16, 17, 70]. The maximum time delay, t_{\max} is set to the Hubble time [70–77].

We assume that the binary formation rate $R_f(z_f)$ scales with the SFR. We follow the the cosmic star formation model of [66] which uses the Springer-Hernquist functional form [78]

$$R_f(z) = \nu \frac{ae^{b(z-z_m)}}{a-b+be^{(a(z-z_m))}},$$
(27)

to fit to the GRB-based high-redshift SFR data of [79] but normalized based on the procedure described in [80, 81]. This fit results in $\nu =$ $0.146M_{\odot}/\text{yr/Mpc}^3, z_m = 1.72, a = 2.80, \text{and } b =$ 2.46 [66]. The value of $R_m(z = 0)$ is chosen as the local merger rate estimate from the LIGO-Virgo observations. For the rate of BBH mergers, we use the most recent published result associated with the power-law mass distribution $56^{+44}_{-27}\text{Gpc}^{-3}\text{yr}^{-1}$ [6]. For the BNS case, we set $R_m(z = 0)$ to $920^{+2220}_{-790}\text{Gpc}^{-3}\text{yr}^{-1}$ also from [6]. Massive black holes are formed preferentially in low-metallicity environments [16, 82]. For systems where at least one black hole has a mass larger than $30M_{\odot}$, we re-weight the star formation rate $R_f(z)$

 $^{^1}$ There was an error in Eq. 2 in $\$ [48], we have corrected it here in Eq. 25.

by the fraction of stars with metallicities less than half the solar metallicity [17]. Following [16, 17], we use the mean metallicity-redshift relation of [83], and scale it upwards by a factor of 3 to account for local observations [66, 84].

3. The location on the sky, the cosine of the inclination angle, the polarization, and the coalescence phase are drawn from uniform distributions.

A. Detector Network

We consider two networks of third generation detectors: one with three total detectors, out of which two have the sensitivity of CE located at LIGO Hanford and LIGO Livingston locations and one with the sensitivity of ET located at the location of Virgo; and a five-detector network with one detector with the sensitivity of ET at the location of Virgo, and detectors with CE sensitivity at locations of LIGO Hanford, LIGO Livingston, LIGO India, and KAGRA. We choose these configurations for the detector-networks because it was shown in [48], that the astrophysical "confusion" background from unresolved BBH sources is decreased by orders of magnitude, reaching $\Omega_{\rm GW}(10{\rm Hz}) = 10^{-14} - 10^{-13}$ and $\Omega_{\rm GW}(10{\rm Hz}) = 10^{-16} - 10^{-14}$ respectively.

V. SIMULATIONS

We simulate a population of BBH and BNS mergers according to the procedure described in Sec. IV for a year of data. There are 76,107 BBH and 1,438,835 BNS signals in our simulation. For each source, we calculate the expected network SNR assuming perfect template match, given by

$$\rho_i^{\text{net}} = \sqrt{\sum_{\text{det}} (\rho_i^{\text{det}})^2},\tag{28}$$

where index *i* runs over all the sources, and ρ_i^{det}

$$(\rho_i^{\text{det}})^2 = 4 \int_0^\infty \mathrm{df} \frac{\left|\tilde{h}_i^{\text{det}}(f)\right|^2}{S_h^{\text{det}}(f)} \tag{29}$$

is the SNR for each source and detector pair (i, \det) , and $\tilde{h}_i^{\det}(f) = F_+^{\det} \tilde{h}_{i,+} + F_{\times}^{\det} \tilde{h}_{i,\times}$ is the Fourier domain waveform projected on the detector.

We considered a source as resolvable and a part of the "foreground", whenever $\rho_i^{\text{net}} \ge \rho_{\text{thresh}} = 12.0$. We use the 0 order PN approximation for waveforms, since the results from that and a full inspiral-merger-ringdown model agree to a great extent below 100 Hz. It has been shown for various detector combinations that frequencies below 100 Hz account for more than 99% of the SNR for the stochastic search [64, 69]. Therefore for calculating Ω_{error} , we only consider the 0th-PN model to compute the Fisher matrix for each source in our simulation.

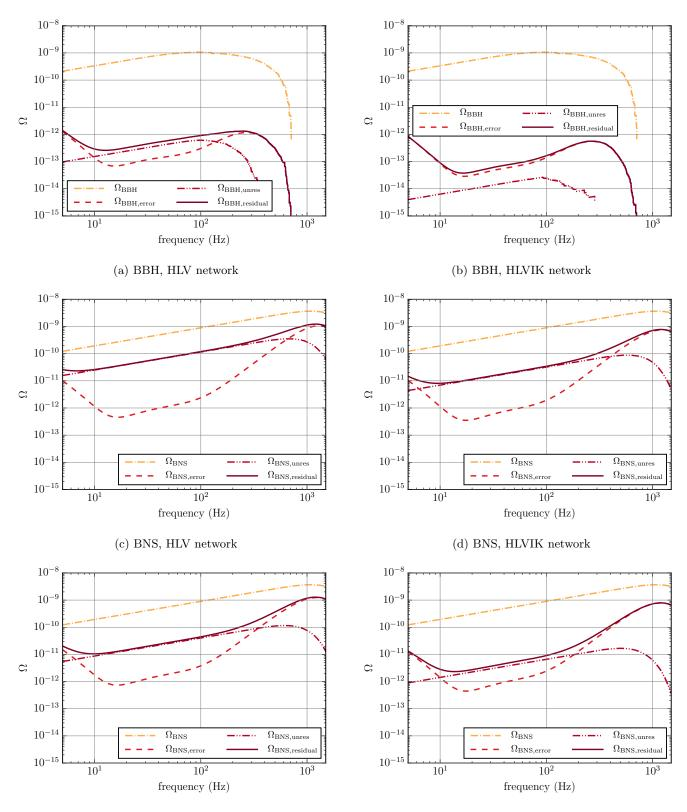
We calculate the Fisher matrices (and the variancecovariance matrices) for all the sources in our simulation, and recover a set of parameters in order to calculate $\Omega_{\text{residual,BNS}}$ and $\Omega_{\text{residual,BBH}}$.

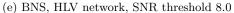
Our results are shown plotted in Fig. 1. For the threedetector case, we find that 49% of the BNS sources are unresolved (with a network SNR < 12), whereas only 0.013% of the BBH sources are unresolved. For the fivedetector case, we find that 25% of the BNS sources are unresolved while only 0.00075% of the BBH sources remain unresolved. We show the results for network SNR threshold of 12 in the first two rows of Fig. 1. The first row shows the results for BBH (left: for a 3 detector 3G network, right: for a 5 detector 3G network) and the second row shows the results for the BNS (left: for a 3 detector 3G network, right: for a 5 detector 3G network). We can see that the $\Omega_{residual} = \Omega_{error} + \Omega_{cbc, unres}$ depends on the network SNR threshold. The higher the network SNR threshold, the lower the Ω_{error} but higher the $\Omega_{\rm cbc, unres}$. Thus, the network SNR threshold can be varied to minimize the Ω_{residual} .

For the BBH case, we have not tried to optimize the $\Omega_{\text{residual, BBH}}$, since it lies much below the $\Omega_{\text{residual, BNS}}$. For the BNS case, we can see from the second row of Fig. 1, that we may be able to lower the residual background by decreasing the network SNR threshold, since the residual is dominated by the unresolved sources. We decided to lower the network SNR threshold to 8 (the threshold at which we should be able to resolve signals in case of Gaussian noise); these results are shown in the last row of Fig. 1. With a network SNR threshold of 8, the number of unresolved BNS sources for a three (and five) network of 3G detectors reduces to 25% from 49%(7.7% from 25%). We have managed to lower the BNS residual background by lowering the detector network SNR threshold. The residual background from the BNS sources still dominates over the BBH background and is the limiting factor for the primordial backgrounds we can observe. An alternative would be to follow the noise projection method described in Ref. [51], which does not require the SNR optimization procedure described here.

VI. DISCUSSION

Conclusions of our study are summarized in Fig.2. The figure plots the energy density in gravitational waves $\Omega(f)$ from axion inflation [85], a network of cosmic strings [24–27], a background produced during post-inflation by oscillations of a fluid with an equation-of-state stiffer than radiation [86], and from post-inflation preheating scenarios [87, 88] aided by parametric resonance [23, 89]. For reference, we show the strength of the stochastic background from vacuum fluctuations during standard inflation [18–20], although this will not be detectable by any of the foreseen ground-based detector networks; oth-





(f) BNS, HLVIK network, SNR threshold 8.0

FIG. 1: The confusion background created by the astrophysical population of merging binary black holes (top two panels) and binary neutron stars (bottom four panels) is shown plotted (dot-dashed, orange lines) together with the background from unresolved sources (dot-dot-dashed, red lines), the background that remains after imperfect subtraction of resolved sources (dashed, red lines) and the sum of the latter two (solid, deep-red lines). The left panels are for a network of three 3G detectors and the right panels are for a network of five 3G detectors. We deem a source is resolved if the signal-to-noise it produces is ≥ 12 for the top four panels, and ≥ 8 for the bottom two panels.

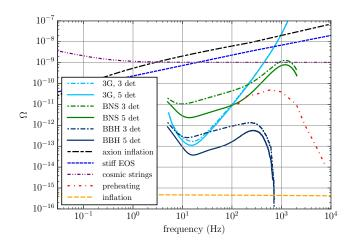


FIG. 2: Residual backgrounds after subtraction of the resolved foreground are plotted in solid (and dot-dashed) lines for a network of five 3G detectors (three 3G detectors, respectively) for the BNS cosmological population in green and BBH population

in deep blue. Also shown are the raw sensitivity curves for a stochastic background after one year of integration for a network of five 3G detectors (solid, cyan curves) and three 3G detectors (dot-dashed, cyan curves) and the expected background from stiff equation-of-state, cosmic (super) strings, preheating and inflation.

ers are examples of primordial backgrounds that could be potentially detected by 3G detectors. The strength of the background in these examples depends on model parameters and it could be lower or higher than what is shown on the plot.

The figure also shows the sensitivity of a network of three (and five) 3G detectors to stochastic backgrounds assuming a one-year integration but in the absence of confusion backgrounds from compact binaries or other astrophysical populations. It is immediately apparent that the residual background, after (imperfect) subtraction of the foreground sources, from binary neutron stars will limit the strength of primordial backgrounds that could be detected by 3G detectors. With a network of three

- B. P. Abbott, R. Abbott, T. D. Abbott, M. R. Abernathy, F. Acernese, K. Ackley, C. Adams, T. Adams, P. Addesso, R. X. Adhikari, *et al.*, Physical Review Letters **116** (2016), 10.1103/PhysRevLett.116.061102, arXiv:1602.03837.
- [2] B. P. Abbott, R. Abbott, T. D. Abbott, M. R. Abernathy, F. Acernese, K. Ackley, C. Adams, T. Adams, P. Addesso, R. X. Adhikari, *et al.*, Physical Review Letters **116** (2016), 10.1103/PhysRevLett.116.241103, arXiv:1602.03837.

(and five) 3G detectors, the sensitivity will be limited to $\Omega_{\rm GW} \geq 10^{-11}$ at 10 Hz (respectively, $\Omega_{\rm GW} \geq 3 \times 10^{-12}$ at 15 Hz). The binary black hole population, on the other hand, can be fully resolved and the residual from that population has negligible effect on the raw sensitivity to stochastic backgrounds. The rate of binary neutron stars could be larger or smaller than the median

that population has negligible effect on the raw sensitivity to stochastic backgrounds. The rate of binary neutron stars could be larger or smaller than the median rate of $R_m(z = 0) = 920^{+2220}_{-790} \text{Gpc}^{-3} \text{yr}^{-1}$ assumed in this paper, which would correspondingly increase or decrease the confusion background of these sources. Finally, increasing the number of 3G detectors from three to five improves the sensitivity to stochastic backgrounds by about factor of 5. This is accounted by the ability of the five-detector network to detect and subtract a greater number of sources; the volume reach for a five-detector network increases by a factor $(5/3)^3 \sim 4.6$ relative to a three-detector network.

Keeping in mind that the strengths of the primordial backgrounds depend on the specific model parameters that are not known, and the residual background could vary based on the uncertainty in rate of compact binary mergers and the their mass distribution, among other things, the figure shows the most promising primordial background sources that this subtraction scheme could reveal: cosmic strings, background from fluids with stiff EOS, and axion inflation.

ACKNOWLEDGEMENTS

We thank Thomas Callister, Duncan Meacher and Alan Weinstein for helpful discussions and comments. We thank Joe Romano for carefully reading the manuscript and providing useful comments. We thank Andrew Matas for providing useful data regarding some of the backgrounds considered in this paper. SS acknowledges the support of the Eberly Research Funds of Penn State, The Pennsylvania State University, University Park, PA. BSS was supported in part by NSF grants PHY-1836779, AST-1716394 and AST-1708146 the Science and Technology Facilities Council (STFC) of the United Kingdom. We acknowledge the use of ICDS cluster at Penn State for the simulations in this work. This paper has the LIGO document number ligo-p2000009.

- [3] B. P. Abbott, R. Abbott, T. D. Abbott, F. Acernese, K. Ackley, C. Adams, T. Adams, P. Addesso, R. X. Adhikari, *et al.*, Physical Review Letters **118** (2017), 10.1103/PhysRevLett.118.221101, arXiv:1706.01812.
- [4] B. P. Abbott, R. Abbott, T. D. Abbott, F. Acernese, K. Ackley, C. Adams, T. Adams, P. Addesso, R. X. Adhikari, *et al.*, The Astrophysical Journal Letters **851**, L35 (2017).
- [5] B. P. Abbott, R. Abbott, T. D. Abbott, F. Acernese, K. Ackley, C. Adams, T. Adams, P. Addesso, R. X. Adhikari, *et al.*, Physical Review Letters **119** (2017),

10.1103/PhysRevLett.119.141101, arXiv:1709.09660.

- [6] B. P. Abbott *et al.* (LIGO Scientific, Virgo), Phys. Rev. X9, 031040 (2019), arXiv:1811.12907 [astro-ph.HE].
- [7] B. P. Abbott, R. Abbott, T. D. Abbott, F. Acernese, K. Ackley, C. Adams, T. Adams, P. Addesso, R. X. Adhikari, *et al.* (LIGO Scientific Collaboration and Virgo Collaboration), Phys. Rev. Lett. **119**, 161101 (2017).
- [8] B. P. Abbott *et al.* (LIGO Scientific, Virgo), (2020), arXiv:2001.01761 [astro-ph.HE].
- [9] X. J. Zhu, E. Howell, T. Regimbau, D. Blair, and Z. H. Zhu, Astrophys. J. **739**, 86 (2011).
- [10] P. A. Rosado, Phys. Rev. D 84, 084004 (2011).
- [11] S. Marassi, R. Schneider, G. Corvino, V. Ferrari, and S. P. Zwart, Phys. Rev. D 84, 124037 (2011).
- [12] C. Wu, V. Mandic, and T. Regimbau, Phys. Rev. D 85, 104024 (2012).
- [13] X.-J. Zhu, E. J. Howell, D. G. Blair, and Z.-H. Zhu, MNRAS 431, 882 (2013).
- [14] J. Aasi, B. P. Abbott, R. Abbott, T. Abbott, M. R. Abernathy, K. Ackley, C. Adams, T. Adams, P. Addesso, R. X. Adhikari, *et al.*, Classical and Quantum Gravity **32** (2015), 10.1088/0264-9381/32/7/074001, arXiv:1411.4547.
- [15] The Virgo Collaboration, Classical and Quantum Gravity **32**, 024001 (2015), arXiv:1408.3978.
- [16] B. P. Abbott, R. Abbott, T. D. Abbott, M. R. Abernathy, F. Acernese, K. Ackley, C. Adams, T. Adams, P. Addesso, R. X. Adhikari, *et al.* (LIGO Scientific Collaboration and Virgo Collaboration), Phys. Rev. Lett. **116**, 131102 (2016).
- [17] B. P. Abbott, R. Abbott, T. D. Abbott, F. Acernese, K. Ackley, C. Adams, T. Adams, P. Addesso, R. X. Adhikari, *et al.* (LIGO Scientific Collaboration and Virgo Collaboration), Phys. Rev. Lett. **120**, 091101 (2018).
- [18] L. P. Grishchuk, Sov. Phys. JETP 40, 409 (1975).
- [19] A. A. Starobinskii, JETP Lett. 30, 682 (1979).
- [20] L. P. Grishchuk, Phys. Rev. D 48, 3513 (1993).
- [21] M. Gasperini and G. Veneziano, Astropart. Phys. 1, 317 (1993).
- [22] A. Buonanno, M. Maggiore, and C. Ungarelli, Phys. Rev. D 55, 3330 (1997).
- [23] J. F. Dufaux, D. G. Figueroa, and J. García-Bellido, Phys. Rev. D 82, 083518 (2010).
- [24] T. Damour and A. Vilenkin, Phys. Rev. D 71, 063510 (2005).
- [25] X. Siemens, V. Mandic, and J. Creighton, Phys. Rev. Lett. 98, 111101 (2007).
- [26] S. Ölmez, V. Mandic, and X. Siemens, Phys. Rev. D 81, 104028 (2010).
- [27] T. Regimbau, S. Giampanis, X. Siemens, and V. Mandic, Phys. Rev. D 85, 066001 (2012).
- [28] C. Caprini, R. Durrer, and G. Servant, Phys. Rev. D 77, 124015 (2008).
- [29] C. Caprini, R. Durrer, T. Konstandin, and G. Servant, Phys. Rev. D 79, 083519 (2009).
- [30] C. Caprini, R. Durrer, and G. Servant, Journal of Cosmology and Astroparticle Physics 12, 024 (2009).
- [31] M. Maggiore, Physics Reports **331**, 283 (2000).
- [32] P. Binétruy, A. Bohé, C. Caprini, and J.-F. Dufaux, Journal of Cosmology and Astroparticle Physics 6, 27 (2012).
- [33] T. Regimbau, Res. Astron. Astrophys. 11, 369 (2011).

- [34] A. Buonanno, G. Sigl, G. G. Raffelt, H. T. Janka, and E. Müller, Phys. Rev. D 72, 084001 (2005).
- [35] P. Sandick, K. A. Olive, F. Daigne, and E. Vangioni, Phys. Rev. D 73, 104024 (2006).
- [36] S. Marassi, R. Schneider, and V. Ferrari, MNRAS 398, 293 (2009).
- [37] X. J. Zhu, E. Howell, and D. Blair, MNRASL 409, L132 (2010).
- [38] T. Regimbau and J. A. de Freitas Pacheco, Astron. & Astrophys. 376, 381 (2001).
- [39] P. A. Rosado, Phys. Rev. D 86, 104007 (2012).
- [40] T. Regimbau and J. A. de Freitas Pacheco, Astron. & Astrophys. 447, 1 (2006).
- [41] E. Howell, T. Regimbau, A. Corsi, D. Coward, and R. Burman, MNRAS 410, 2123 (2011).
- [42] S. Marassi, R. Ciolfi, R. Schneider, L. Stella, and V. Ferrari, MNRAS 411, 2549 (2011).
- [43] C. J. Wu, V. Mandic, and T. Regimbau, Phys. Rev. D 87, 042002 (2013).
- [44] J. C. N. de Araujo and G. F. Marranghello, General Relativity and Gravitation 41, 1389 (2009).
- [45] V. Ferrari, S. Matarrese, and R. Schneider, MNRAS 303, 258 (1999).
- [46] E. Howell, D. Coward, R. Burman, D. Blair, and J. Gilmore, MNRAS 351, 1237 (2004).
- [47] X. J. Zhu, X. L. Fan, and Z. H. Zhu, Astrophys. J. 729, 59 (2011).
- [48] T. Regimbau, M. Evans, N. Christensen, E. Katsavounidis, B. Sathyaprakash, and S. Vitale, Phys. Rev. Lett. 118, 151105 (2017).
- [49] M. Punturo, M. Abernathy, F. Acernese, B. Allen, N. Andersson, K. Arun, F. Barone, B. Barr, M. Barsuglia, M. Beker, *et al.*, Classical and Quantum Gravity **27**, 194002 (2010).
- [50] B. P. Abbott, R. Abbott, T. D. Abbott, M. R. Abernathy, K. Ackley, C. Adams, P. Addesso, R. X. Adhikari, *et al.*, Classical and Quantum Gravity **34**, 044001 (2017).
- [51] J. Harms, C. Mahrdt, M. Otto, and M. Priess, Phys. Rev. D77, 123010 (2008), arXiv:0803.0226 [gr-qc].
- [52] J. Crowder and N. J. Cornish, Phys. Rev. D72, 083005 (2005), arXiv:gr-qc/0506015 [gr-qc].
- [53] C. Cutler and J. Harms, Phys. Rev. D73, 042001 (2006), arXiv:gr-qc/0511092 [gr-qc].
- [54] B. S. Sathyaprakash and S. V. Dhurandhar, Phys. Rev. D44, 3819 (1991).
- [55] B. F. Schutz, in Cardiff 1987, Proceedings, Gravitational Wave Data Analysis 3-17. (1987).
- [56] B. Allen and J. D. Romano, Phys. Rev. D 59, 102001 (1999), arXiv:gr-qc/9710117 [gr-qc].
- [57] B. Allen and J. D. Romano, Phys. Rev. D 59, 102001 (1999).
- [58] J. Aasi *et al.* (LIGO Scientific, VIRGO), Phys. Rev. D91, 022003 (2015), arXiv:1410.6211 [gr-qc].
- [59] M. W. Coughlin, A. Cirone, P. Meyers, S. Atsuta, V. Boschi, A. Chincarini, N. L. Christensen, R. De Rosa, A. Effler, I. Fiori, M. Gołkowski, M. Guidry, J. Harms, K. Hayama, Y. Kataoka, J. Kubisz, A. Kulak, M. Laxen, A. Matas, J. Mlynarczyk, T. Ogawa, F. Paoletti, J. Salvador, R. Schofield, K. Somiya, and E. Thrane, Phys. Rev. D 97, 102007 (2018), arXiv:1802.00885 [gr-qc].
- [60] Planck Collaboration, A&A **594**, A13 (2016).
- [61] K. G. Arun, B. R. Iyer, B. S. Sathyaprakash, and P. A. Sundararajan, Phys. Rev. D 71, 084008 (2005).

- [62] A. Buonanno, B. R. Iyer, E. Ochsner, Y. Pan, and B. S. Sathyaprakash, Physical Review D 80, 084043 (2009).
- [63] T. Regimbau, T. Dent, W. Del Pozzo, S. Giampanis, T. G. F. Li, C. Robinson, C. Van Den Broeck, D. Meacher, C. Rodriguez, B. S. Sathyaprakash, and K. Wójcik, Phys. Rev. D 86, 122001 (2012), arXiv:1201.3563 [gr-qc].
- [64] T. Regimbau, D. Meacher, and M. Coughlin, Phys. Rev. D 89, 084046 (2014), arXiv:1404.1134.
- [65] D. Meacher, M. Coughlin, S. Morris, T. Regimbau, N. Christensen, S. Kandhasamy, V. Mandic, J. D. Romano, and E. Thrane, Phys. Rev. D 92, 063002 (2015), arXiv:1506.06744 [astro-ph.HE].
- [66] E. Vangioni, K. A. Olive, T. Prestegard, J. Silk, P. Petitjean, and V. Mandic, Monthly Notices of the Royal Astronomical Society 447, 2575 (2015).
- [67] E. E. Salpeter, Astrophys. J. **121**, 161 (1955).
- [68] B. P. Abbott, R. Abbott, T. D. Abbott, M. R. Abernathy, F. Acernese, K. Ackley, C. Adams, T. Adams, P. Addesso, R. X. Adhikari, *et al.* (LIGO Scientific Collaboration and Virgo Collaboration), Phys. Rev. X 6, 041015 (2016).
- [69] D. Meacher, M. Coughlin, S. Morris, T. Regimbau, N. Christensen, S. Kandhasamy, V. Mandic, J. D. Romano, and E. Thrane, Phys. Rev. D 92, 063002 (2015).
- [70] M. Dominik, K. Belczynski, C. Fryer, D. E. Holz, E. Berti, T. Bulik, I. Mandel, and R. O'Shaughnessy, The Astrophysical Journal **779**, 72 (2013).
- [71] K. Belczynski, V. Kalogera, and T. Bulik, Astrophys. J. 572, 407 (2002).
- [72] S. Ando, Journal of Cosmology and Astroparticle Physics 2004, 007 (2004).
- [73] K. Belczynski, R. Perna, T. Bulik, V. Kalogera, N. Ivanova, and D. Q. Lamb, Astrophys. J. 648, 1110 (2006).
- [74] E. Berger, D. B. Fox, P. A. Price, E. Nakar, A. Gal-Yam, D. E. Holz, B. P. Schmidt, A. Cucchiara, S. B. Cenko,

S. R. Kulkarni, A. M. Soderberg, D. A. Frail, B. E. Penprase, A. Rau, E. Ofek, *et al.*, The Astrophysical Journal **664**, 1000 (2007).

- [75] E. Nakar, Physics Reports 442, 166 (2007), the Hans Bethe Centennial Volume 1906-2006.
- [76] R. O'Shaughnessy, K. Belczynski, and V. Kalogera, The Astrophysical Journal 675, 566 (2008).
- [77] M. Dominik, K. Belczynski, C. Fryer, D. E. Holz, E. Berti, T. Bulik, I. Mandel, and R. O'Shaughnessy, The Astrophysical Journal **759**, 52 (2012).
- [78] L. Hernquist and V. Springel, Monthly Notices of the Royal Astronomical Society 341, 1253 (2003).
- [79] M. D. Kistler, H. Yuksel, and A. M. Hopkins, (2013), arXiv:1305.1630 [astro-ph.CO].
- [80] M. Trenti, R. Perna, and S. Tacchella, The Astrophysical Journal Letters 773, L22 (2013).
- [81] P. S. Behroozi and J. Silk, The Astrophysical Journal 799, 32 (2015).
- [82] B. P. Abbott *et al.* (LIGO Scientific, Virgo), Astrophys. J. 818, L22 (2016), arXiv:1602.03846 [astro-ph.HE].
- [83] P. Madau and M. Dickinson, Annual Review of Astronomy and Astrophysics 52, 415 (2014), https://doi.org/10.1146/annurev-astro-081811-125615.
- [84] K. Belczynski, D. E. Holz, T. Bulik, and R. O'Shaughnessy, Nature 534, 512 (2016).
- [85] N. Barnaby, E. Pajer, and M. Peloso, Phys. Rev. D85, 023525 (2012), arXiv:1110.3327 [astro-ph.CO].
- [86] L. A. Boyle and A. Buonanno, Phys. Rev. D78, 043531 (2008), arXiv:0708.2279 [astro-ph].
- [87] S. Y. Khlebnikov and I. I. Tkachev, Phys. Rev. D56, 653 (1997), arXiv:hep-ph/9701423 [hep-ph].
- [88] D. Tilley and R. Maartens, Class. Quant. Grav. 17, 2875 (2000), arXiv:gr-qc/0002089 [gr-qc].
- [89] D. G. Figueroa and F. Torrenti, JCAP **1710**, 057 (2017), arXiv:1707.04533 [astro-ph.CO].