Large Scale Tensor Regression using Kernels and Variational Inference

Robert Hu $\,\cdot\,$ Geoff K. Nicholls $\,\cdot\,$ Dino Sejdinovic

Received: date / Accepted: date

Abstract We outline an inherent weakness of tensor factorization models when latent factors are expressed as a function of side information and propose a novel method to mitigate this weakness. We coin our method *Kernel Fried Tensor*(KFT) and present it as a large scale forecasting tool for high dimensional data. Our results show superior performance against *LightGBM* and *Field Aware Factorization Machines*(FFM), two algorithms with proven track records widely used in industrial forecasting. We also develop a variational inference framework for KFT and associate our forecasts with calibrated uncertainty estimates on three large scale datasets. Furthermore, KFT is empirically shown to be robust against uninformative side information in terms of constants and Gaussian noise.

Keywords Large Scale Forecasting, Tensor, RKHS, kernel methods, variational inference, bayesian, uncertainy estimates

1 Background and Problem

Large-scale prediction problems arising from the use of machine learning methods in industry are often formulated as an empirical risk minimization task coupled with a dataset and a model. In industrial applications, a high premium is often placed on calibrated uncertainty estimates around predictions. Nowadays, datasets often scale beyond the point where the standard data matrix formalism is practical, and this restricts the choice of models as they must give a computationally tractable analysis. In addition, obtaining calibrated uncertainty estimates becomes challenging. In this paper we focus on tensor factorization models, a

F. Author first address Tel.: +123-45-678910 Fax: +123-45-678910 E-mail: fauthor@example.com

S. Author second address

rich model class which provide tractability at scale. Tensor models are used in large scale prediction tasks ranging from bioinformatics to industrial forecasting; we work in the latter setting. However, while existing tensor models are versatile and scalable, they have a weakness: as we explain below, when we build a model of the latent factors in tensor factorization as a function of covariates[9][7], the model may be restricted and global parameter couplings are generated. These lead to reduction of tractability at scale. We give a new family of tensor models which admit side information without model restriction or loss of tractability.

Tensor Train decomposition Before we explain how side information restricts tensor model expressiveness, we set out the background. Consider the task of reconstructing the tensor $\mathbf{Y} \in \mathbb{R}^{n_1 \times n_2 \dots \times n_P}$. Many existing decomposition techniques [11] treat this problem. We focus on the Tensor Train (TT) decomposition [16] as this generalises more readily than existing alternatives.

The *n*-mode (matrix) product of a tensor $\mathcal{X} \in \mathbb{R}^{I_1 \times I_2 \times \ldots \times I_N}$ with a matrix $\mathbf{U} \in \mathbb{R}^{J \times I_n}$ is $\mathcal{X} \times_n \mathbf{U}$. This product is of size $I_1 \times \ldots I_{n-1} \times J \times I_{n+1} \times \ldots \times I_n$. Elementwise, the product is

$$(\mathcal{X} \times_n \mathbf{U})_{i_1 \dots i_{n-1} \ j \ i_{n+1} \ \dots \ i_N} = \sum_{i_n=1}^{I_n} x_{i_1 i_2 \dots i_N} \ u_{j i_n}.$$

We will consider the following notion of a mode product between tensor $\mathbf{X} \in \mathbb{R}^{I_1 \times \dots I_{N-1} \times I_N}$, applying the N-th mode product \times_N with a tensor $\mathbf{U} \in \mathbb{R}^{I_N \times K_1 \times K_2}$ gives $\mathbf{X} \times_N \mathbf{U} \in \mathbb{R}^{I_1 \times \dots I_{N-1} \times K_1 \times K_2}$.

In TT, **Y** is decomposed into *P* latent tensors $\mathbf{V}_p \in \mathbb{R}^{R_p \times n_p \times R_{p-1}}, p = 1, ..., P$, with $\mathbf{V}_1 \in \mathbb{R}^{n_1 \times R_1}$. Here R_p is the latent dimensionality for each factor in the decomposition, with $R_1 = R_P = 1$. Denote by $\times_{-1} \mathbf{V}_p$ the mode product applied to the last dimension of \mathbf{V}_p . We seek $V_1, ..., V_P$ so that

$$\mathbf{Y} \approx \prod_{p=1}^{P} \times_{-1} \mathbf{V}_{p}$$

$$\mathcal{Y}_{i_{1}...i_{P}} \approx \sum_{r_{0},...,r_{P}} \prod_{p=1}^{P} v_{r_{p}i_{p}r_{p-1}}.$$
(1)

Suppose that, associated with dimension p, we have c_p -dimensional side information denoted $\mathbf{D}^p \in \mathbb{R}^{n_p \times c_p}$. For example, if p is the dimension representing $n_p = 10000$ different books, then the columns of $\mathbf{D}^p \in \mathbb{R}^{10000 \times c_p}$ might contain the author of the book, page count etc. Similar to [9][7], side information is built into the second dimension of the latent tensor $\mathbf{V}_p \in \mathbb{R}^{R_p \times c_p \times R_{p-1}}$ using the mode product $\mathbf{V}_p \times_2 \mathbf{D}^p$. For TT decomposition our approximation becomes

Į

$$\mathbf{Y} \approx \prod_{p=1}^{P} \times_{-1} (\mathbf{V}_{p} \times_{2} \mathbf{D}^{p})$$

$$y_{i_{1}\dots i_{P}} \approx \sum_{\substack{r_{0},\dots,r_{P} p=1\\i'_{1},\dots,i'_{P}}} \prod_{p=1}^{P} v_{r_{p}i'_{p}r_{p-1}} d_{i_{p},i'_{p}}$$
(2)

The above example illustrates the *primal* setting where side information is applied directly. Similarly to [7], we also consider kernelized side information in the Reproducing Kernel Hilbert Space (RKHS) which we will refer to as the dual setting.

1.1 The Problem with adding side information to tensor factorization

Consider a matrix factorization problem for $\mathbf{Y} \in \mathbb{R}^{N_1 \times N_2}$ with unknown latent factors $\mathbf{U} \in \mathbb{R}^{N_1 \times R}$, $\mathbf{V} \in \mathbb{R}^{N_2 \times R}$. We are approximating

$$\mathbf{Y} = \begin{bmatrix} y_{11} & \dots & y_{1N_2} \\ \vdots & \ddots & \\ y_{N_11} & & y_{N_1N_2} \end{bmatrix} \approx \mathbf{U} \cdot \mathbf{V}^\top = \begin{bmatrix} \sum_{r=1}^R u_{1r} v_{1r} & \dots & \sum_{r=1}^R u_{1r} v_{N_2r} \\ \vdots & \ddots & \\ \sum_{r=1}^R u_{N_1r} v_{1r} & & \sum_{r=1}^R u_{N_1r} v_{N_2r} \end{bmatrix}.$$
(3)

If we update u_{1r} in the approximation $y_{11} \approx \sum_{r=1}^{R} u_{1r} v_{1r}$, we change the approximation $y_{1,2} \approx \sum_{r=1}^{R} u_{1r} v_{2r}$ since they share the parameter u_{1r} . However, $y_{2,1}$ and $y_{2,2}$ remain unchanged. Parameters are coupled across rows and columns but not globally. This is the standard setup in latent factorization.

Now consider an extreme case where we have $\mathbf{D}^1 = \mathbf{D}^2 = \mathbf{1}_{N_1 \times N_1}$. We take

our latent factors to be a linear function of available side information which leads \mathbf{U}, \mathbf{V} to form $\mathbf{D}^{1}\mathbf{U} = \begin{bmatrix} \sum_{i=1}^{N_{1}} u_{i1} \dots \sum_{i=1}^{N_{1}} u_{iR} \\ \vdots & \ddots \\ \sum_{i=1}^{N_{1}} u_{i1} \dots \sum_{i=1}^{N_{1}} u_{iR} \end{bmatrix}$ and $\mathbf{D}^{2}\mathbf{V}$ (similar form). It

follows that

$$(\mathbf{D}^{1}\mathbf{U})\cdot(\mathbf{D}^{2}\mathbf{V})^{\top} = \begin{bmatrix} \sum_{rij} u_{ir}v_{jr} & \dots & \sum_{rij} u_{ir}v_{jr} \\ \vdots & \ddots & \\ \sum_{rij} u_{ir}v_{jr} & \sum_{rij} u_{ir}v_{jr} \end{bmatrix},$$
(4)

is a constant matrix! We have lost all model flexibility as we are approximating Y with a constant. Now consider a more realistic example with $D^1 =$ $\begin{bmatrix} d_{11} & \dots & d_{1N_1} \\ \vdots & \ddots & \\ d_{N_11} & d_{N_1N_1} \end{bmatrix} \text{ and } \mathbf{D}^2 = \begin{bmatrix} z_{11} & \dots & z_{1N_2} \\ \vdots & \ddots & \\ z_{N_21} & z_{N_2N_2} \end{bmatrix}. \text{ In this case}$ $(\mathbf{D}^1 \mathbf{U}) \cdot (\mathbf{D}^2 \mathbf{V})^\top = \begin{bmatrix} \sum_{rij} d_{1i} z_{1j} u_{ir} v_{jr} & \dots & \sum_{rij} d_{1i} z_{N_2j} u_{ir} v_{jr} \\ \vdots & \ddots & \\ \sum_{rij} d_{N_1i} z_{1j} u_{ir} v_{jr} & \sum_{rij} d_{N_1i} z_{N_2j} u_{ir} v_{jr} \end{bmatrix}.$ (5)

Again, u_{ir} appears in all entries in our matrix approximation for **Y**. However this time changing u_{ir} will not change all entries by the same amount but rather differently across all entries depending on the entries of \mathbf{D}^1 and \mathbf{D}^2 . This connects all entries in the approximating matrix, introduces complex global variable dependence and makes fitting infeasible at large scale as the optimisation updates globally. The observation applies in both primal and dual representations. In the primal representation there is a restriction in expressiveness as the rank

of our approximation falls off with the rank of the side information. In this setting near-colinearity is also a problem as it leads to unstable optimisation and factorisations which are very sensitive to noise.

We see that when we add side information we may inadvertently restrict the expressiveness of our model. We formulate a new tensor model with a range and dependence structure unaffected by addition of side information in either the primal or dual setting.

With the problem illustrated, we go on to answer the following questions:

- 1. Is there a TT model class that avoids constraints and complex global dependencies arising from addition of side information but still makes full use of side information?
- 2. Can we formulate and characterise this model class in both primal and dual space?
- 3. Do models in this class compare favourably, for large scale prediction, to state-of-the-art models such as *LightGBM* [6] and *Field-Aware Factorization Machines* [5]?
- 4. Can we work with these new models in a scalable Bayesian context with calibrated uncertainty estimates?
- 5. What are the potential pitfalls of using these models? When are they appropriate to use?

2 Proposed Approach

2.1 Tensors and side information

We seek a tensor model that benefits from additional side information while not forfeiting model flexibility. We introduce two strategies, which we call *Weighted latent regression* (WLR) and *Latent scaling* (LS).

2.1.1 Weighted latent regression

We now return to the previous setting but with additional latent tensors $\mathbf{U}' \in \mathbb{R}^{N_1 \times R}$ and $\mathbf{V}' \in \mathbb{R}^{N_2 \times R}$. We approximate \mathbf{Y} as:

$$\mathbf{Y} \approx ((\mathbf{D}^{1}\mathbf{U}) \circ \mathbf{U}') \cdot ((\mathbf{D}^{2}\mathbf{V}) \circ \mathbf{V}')^{\top} = \begin{bmatrix} \Sigma_{rij}u'_{1r}v'_{1r}d_{1i}z_{1j}u_{ir}v_{jr} & \cdots & \Sigma_{rij}u'_{1r}v'_{N_{2}r}d_{1i}z_{N_{2}j}u_{ir}v_{jr} \\ \vdots & \ddots \\ \Sigma_{rij}u'_{N_{1}r}v'_{1r}d_{1i}z_{1j}u_{ir}v_{jr} & & \Sigma_{rij}u'_{N_{1}r}v'_{N_{2}r}d_{1i}z_{1j}u_{ir}v_{jr} \end{bmatrix}$$
(6)

By taking the Hadamard product (\circ) with additional tensors \mathbf{U}', \mathbf{V}' we recover the model flexibility and dependence structure of vanilla matrix factorization, as \mathbf{U}' and \mathbf{V}' are independent of \mathbf{U} and \mathbf{V} . Here, changing u_{ir} would still imply a change for all entries by magnitudes defined by the side information, however we can calibrate these changes on a latent entrywise level by scaling each entry with

$$\mathbf{Y} \approx \prod_{p=1}^{P} \times_{-1} (\mathbf{V}_{p}' \circ (\mathbf{V}_{p} \times_{2} \mathbf{D}^{p}))$$

$$y_{i_{1}...i_{P}} \approx \sum_{\substack{r_{1},...,r_{P} \\ i_{1}',...,i_{p}'' \\ i_{1}',...,i_{p}''}} \prod_{p=1}^{P} v_{r_{p}i_{p}''r_{p-1}}' v_{r_{p}i_{p}'r_{p-1}} d_{i_{p},i_{p}'} \delta_{i_{p}}(i_{p}'')$$
(7)

where $\delta(\cdot)$ denotes Kronecker delta. We interpret this as weighting the regression terms $\sum_{i,j} d_{pi} z_{qj} u_{ir} v_{jr}$ over indices p, q with $u_{pr} v_{qr}$ and then summing over latent indices r.

2.1.2 Latent scaling

An alternative computationally cheaper procedure would be to consider additional latent tensors $\mathbf{U}_1 \in \mathbb{R}^{N_1 \times K}, \mathbf{U}_2 \in \mathbb{R}^{N_1 \times L}, \mathbf{V}_1 \in \mathbb{R}^{N_2 \times K}, \mathbf{V}_2 \in \mathbb{R}^{N_2 \times L}$. We would approximate

$$\mathbf{Y} \approx (\mathbf{U}_{1}\mathbf{V}_{1}^{\top}) \circ ((\mathbf{D}^{1}\mathbf{U}) \cdot (\mathbf{D}^{2}\mathbf{V})^{\top}) + (\mathbf{U}_{2}\mathbf{V}_{2}^{\top}) = \begin{bmatrix} \Sigma_{q} u_{1k}^{1} v_{1k}^{1} \Sigma_{rij} d_{1i} z_{1j} u_{ir} v_{jr} + \Sigma_{l} u_{1l}^{2} v_{1l}^{2} & \cdots \\ \vdots & \ddots \\ \Sigma_{q} u_{N1k}^{1} v_{1k}^{1} \Sigma_{rij} d_{1i} z_{1j} u_{ir} v_{jr} + \Sigma_{l} u_{N1l}^{2} v_{1l}^{2} \end{bmatrix}$$

$$\tag{8}$$

We have similarly regained our original model flexibility where have introduced back independence for each term by scaling (adding a constant) for each regression term with a 'latent scale and bias' term. We generalize this to

$$\mathbf{Y} \approx (\prod_{p=1}^{P} \times_{-1} \mathbf{V}_{p}^{s}) \circ (\prod_{p=1}^{P} \times_{-1} (\mathbf{V}_{p} \times_{2} \mathbf{D}^{p})) + (\prod_{p=1}^{P} \times_{-1} \mathbf{V}_{p}^{b})$$

$$y_{i_{1}...i_{P}} \approx \sum_{r_{1}^{s},...,r_{P}^{s} p=1} \prod_{p=1}^{P} v_{r_{p}i_{p}r_{p-1}} \sum_{\substack{r_{1},...,r_{P}^{s} p=1\\i_{1}',...,i_{P}'}} \prod_{p=1}^{P} v_{r_{p}i_{p}r_{p-1}} \prod_{p=1}^{P} v_{r_{p}i_{p}r_{p-1}} d_{i_{p},i_{p}'} + \sum_{r_{1}^{b},...,r_{P}^{b}} \prod_{p=1}^{P} v_{r_{p}i_{p}r_{p-1}}^{b}$$
(9)

The reader may conjecture that adding side information to tensors through a linear operation is counterproductive due to the restrictions it imposes on the approximation, and argue that our proposal of introducing additional tensors to increase model flexibility is futile when side information is likely to be marginally informative or potentially uninformative. As an example, return to the case of completely non-informative constant side information, $\mathbf{D}^1 = \mathbf{1}$, $\mathbf{D}^2 = \mathbf{1}$. In this corner case, both our proposed models reduce to regular matrix factorization: the side information regression term collapses to a constant, which in conjunction with the added terms reduces to regular tensor factorization without side information.

A comment on identifiability It should be noted that the proposed models need not be indentifiable. To see this, return to the scenario where side information is constant. The term $\mathbf{V}_p \times_2 \mathbf{D}^p$ has constant rows equal to row sums of \mathbf{V}_p .

Any transformation of \mathbf{V}_p which preserves these row sums leaves the fit unchanged. However, in large-scale industrial forecasting we draw utility from good generalization performance in prediction, and parameter identifiability and interpretation is secondary.

2.2 Primal regularization terms

In weight space regression, the regularization terms given by the squared Frobenius norm. The total regularization term would be written as

$$\Lambda = \sum_{p} \lambda_p \|\mathbf{V}_p\|_F^2 + \lambda_p' \|\mathbf{V}_p'\|_F^2 \tag{10}$$

2.3 RKHS and the Representer Theorem

We extend our framework to also include the RKHS dual space formalism. The extension can intuitively be viewed as a tensorized version of Kernel Ridge Regression. Firstly consider side information $\mathbf{D}^p = \{\mathbf{x}_i^p\}_{i=1}^{N_p}, \mathbf{x}_i^p \in \mathbb{R}^{D_p}$ which are kernelized using a kernel function $k: \mathbb{R}^{D_p} \times \mathbb{R}^{D_p} \to \mathbb{R}$. Denote $k_{ij}^p = k(\mathbf{x}_i^p, \mathbf{x}_j^p) \in \mathbb{R}$ and $\mathbf{K}^p = k(\mathbf{D}^p, \mathbf{D}^p) \in \mathbb{R}^{N_p \times N_p}$. Consider a $\mathbf{V} \in \mathbb{R}^{R_1 \times n_1 \dots \times n_Q \times R_2}$, where Q < P. Using the Representer theorem [19] we can express $\prod_{q=1}^{Q} \mathbf{V} \times_{q+1} \mathbf{K}^q$ as a function in RKHS

$$\mathbf{v}_{r_1,r_2} = \sum_{n_1,\dots,n_q} v_{r_1n_1\dots n_q r_2} \prod_{q=1}^Q k_q(\cdot, \mathbf{x}_{n_q}^q).$$
(11)

Where $\mathsf{v}_{r_1,r_2}: \prod_{q=1}^Q \times \mathbb{R}^q \to \mathbb{R}$ and $\mathsf{v}_{r_1,r_2} \in \mathcal{H}$, which denotes the RKHS with respect to the kernels $\prod_q^Q \times k_q$.

2.4 Dual space regularization term for WLR

Consider applying another tensor with the same shape as \mathbf{V}' through element wise product to robustify \mathbf{V} , i.e. $\mathbf{V}' \circ \prod_{q=1}^{Q} \mathbf{V} \times_{q+1} \mathbf{K}^{q}$. Then we have

$$\mathbf{v}_{r_{1}r_{2}} = \left(\sum_{n_{1}^{\prime},\dots,n_{q}^{\prime}} v_{r_{1}n_{1}^{\prime}\dots,n_{q}^{\prime}r_{2}}^{\prime} \prod_{q=1}^{Q} \delta_{\mathbf{x}_{n_{q}^{\prime}}^{q}}(\cdot)\right) \cdot \left(\sum_{n_{1},\dots,n_{q}} v_{r_{1}n_{1}\dots,n_{q}r_{2}} \prod_{q=1}^{Q} k(\cdot,\mathbf{x}_{n_{q}}^{q})\right)$$
$$= \sum_{\substack{n_{1},\dots,n_{q} \\ n_{1}^{\prime},\dots,n_{q}}} v_{r_{1}n_{1}\dots,n_{q}r_{2}} v_{r_{1}n_{1}^{\prime}\dots,n_{q}^{\prime}r_{2}}^{\prime} \prod_{q=1}^{Q} \delta_{\mathbf{x}_{n_{q}^{\prime}}^{Q}}(\cdot) \prod_{q=1}^{Q} k(\cdot,\mathbf{x}_{n_{q}}^{q})$$
(12)

where the regularization term for v_{r_1,r_2} is given by:

$$\Lambda = \sum_{p} \lambda_{p} \sum_{r_{1}, r_{2}} \langle \mathbf{v}_{r_{1}, r_{2}}, \mathbf{v}_{r_{1}, r_{2}} \rangle_{\mathcal{H}} \\
= \sum_{p} \lambda_{p} \left((\prod_{q=1}^{Q} \mathbf{V} \times_{q+1} \mathbf{K}^{q}) \circ \left((\prod_{q=1}^{Q} (\mathbf{V}' \circ \mathbf{V}') \times_{q+1} \mathbf{1}_{n_{q} \times n_{q}}) \circ \mathbf{V} \right) \right)_{++} \tag{13}$$

and $(\cdot)_{++}$ means summing all elements.

2.5 Dual space regularization term for LS

For LS models, the regularization term is calculated as

$$\Lambda = \sum_{p} \lambda_{p} \left[\|\mathbf{V}_{p}^{s}\|_{F}^{2} + \sum_{r} \langle \mathbf{v}_{r}, \mathbf{v}_{r} \rangle_{\mathcal{H}} + \|\mathbf{V}_{p}^{b}\|_{F}^{2} \right] \qquad (14)$$
where $\mathbf{v}_{r_{1},r_{2}} = \sum_{n_{1},\dots,n_{q}} v_{r_{p}n_{1}\dots n_{q}r_{p-1}} \prod_{q=1}^{Q} k(\cdot, \mathbf{x}_{n_{q}}^{Q}) \text{ and}$

$$\sum_{r} \langle \mathbf{v}_{r}, \mathbf{v}_{r} \rangle_{\mathcal{H}} = \left((\prod_{q=1}^{Q} \mathbf{V} \times_{q+1} \mathbf{K}^{q}) \circ \mathbf{V} \right)_{++}.$$

2.6 Scaling with Random Fourier Features

To make tensors with kernelized side information scalable, we rely on a Random Fourier Feature [18] (RFFs) approximation of the true kernels. RFFs approximate a translation-invariant kernel function k using Monte Carlo:

$$\hat{k}(\mathbf{x}, \mathbf{y}) = \frac{2}{I} \sum_{i=1}^{I/2} \left[\cos(\omega_i^T \mathbf{x}) \cos(\omega_i^T \mathbf{y}) + \sin(\omega_i^T \mathbf{x}) \sin(\omega_i^T \mathbf{y}) \right]$$
(15)

where ω_i are frequencies drawn from a normalized non-negative spectral measure Λ of kernel k. Our primary goal in using RFFs is to create a memory efficient, yet expressive method. Thus, we write

$$\hat{k}(\mathbf{x}_{i}^{p}, \mathbf{x}_{j}^{p}) \approx \phi(\mathbf{x}_{i}^{p})^{\top} \phi(\mathbf{x}_{j}^{p})$$

$$(16)$$

with explicit feature map $\phi : \mathbb{R}^{D_p} \to \mathbb{R}^I$, and $I \ll N_p$. In the case of RFFs, $\phi(\cdot)^\top = [\cos(\omega_1^T \cdot), ..., \cos(\omega_{I/2}^T \cdot), \sin(\omega_1^T \cdot), ..., \sin(\omega_{I/2}^T \cdot)].$

This feature map can be applied in the primal space setting as a computationally cheap alternative to the RKHS dual setting.

A drawback of tensors with kernelized side information is the $\mathcal{O}(N_p^2)$ memory growth of kernel matrices. If one of the dimensions has a large N_p in the dual space setting, we approximate large kernels \mathbf{K}^p with

$$\mathbf{V} \times_{p+1} \boldsymbol{\Phi} \times_{p+1} \boldsymbol{\Phi}^{\top} \approx \mathbf{V} \times_{p+1} \mathbf{K}^{p}, \tag{17}$$

where $\Phi = \phi(\mathbf{S}^p) \in \mathbb{R}^{N_p \times I}$. To see that this is a valid approximation, an element $\bar{v}_{i_1\dots i_p}$ in $\mathbf{V} \times_p \mathbf{K}^p$ is given by $\bar{v}_{i_1\dots i_p} = \sum_{i'_p=1}^{N_p} v_{i_1\dots i'_p} k(\mathbf{x}^p_{i_p}, \mathbf{x}^p_{i'_p})$. Using RFFs we have

$$\bar{v}_{i_1\dots i_p} = \sum_{i'_p=1}^{N_p} \sum_{c=1}^{I} v_{i_1\dots i'_p} \Phi_{i'_p c} \Phi_{i_p c} = \sum_{i'_p=1}^{N_p} v_{i_1\dots i'_p} \phi(\mathbf{x}^p_{i'_p})^\top \phi(\mathbf{x}^p_{i_p}).$$
(18)

 \cap

KFT with RFFs now becomes:

$$\mathbf{v}_{r_{p}} = \sum_{\substack{n_{1},\dots,n_{q} \\ n'_{1},\dots,n_{q}}} v_{r_{p}n_{1}\dots n_{q}r_{p-1}} v'_{r_{p}n'_{1}\dots n'_{q}r_{p-1}} \prod_{q=1}^{Q} \delta_{\mathbf{x}_{n'_{q}}^{Q}}(\cdot) \prod_{q=1}^{Q} \phi(\mathbf{x}_{n_{q}}^{Q}) \phi(\cdot)$$
(19)

With the regularization term

$$\sum_{r} \langle \mathsf{v}_{r}, \mathsf{v}_{r} \rangle_{\mathcal{H}} = \left(\left(\prod_{q=1}^{Q} \mathbf{V} \times_{q+1} \varPhi_{q} \times_{q} \varPhi_{q}^{\top} \right) \circ \left(\left(\prod_{q=1}^{Q} (\mathbf{V}' \circ \mathbf{V}') \times_{q} \mathbf{1}_{n_{q} \times n_{q}} \right) \circ \mathbf{V} \right) \right)_{++}$$
(20)

For a derivation, please refer to the appendix.

2.7 Kernel Fried Tensor

Having established our new model, we coin it Kernel Fried Tensor (KFT). Given an empirical risk minimization objective $\mathcal{L}(\mathbf{Y}, \tilde{\mathbf{Y}})$ for predictions $\tilde{\mathbf{Y}}$ the full objective is

$$\min_{\operatorname{vrt} \mathbf{V}_p, \mathbf{V}'_p, \Theta_p} \mathcal{L}(\mathbf{Y}, \tilde{\mathbf{Y}}) + \Lambda(\mathbf{V}_p, \mathbf{V}'_p, \Theta_p)$$
(21)

where $\mathbf{V}_p, \mathbf{V}'_p, \Theta_p$ are parameters of the model and Θ_p are kernel parameters if we use the RKHS dual formulation.

2.7.1 Training Procedure

As our proposed model involves mutually dependent components with non-zero mixed partial derivatives, optimizing them jointly with a first order solver is inappropriate as mixed partial derivatives will not be considered during each gradient step. Inspired by the EM-algorithm [2], we summarize our training procedure in algorithm 1. By updating each parameter group sequentially and independently, we eliminate the effect of mixed partials. For a more detailed motivation, see the Appendix.

2.7.2 Joint features

From a statistical point of view, we are assuming that each of our latent tensors \mathbf{V}_p factorizes \mathbf{Y} into P independent components with prior distribution corresponding to $\mathcal{N}(\mathsf{v}_{r_{p-1}r_p}^p|0,\mathbf{K}^p)$, where $\mathsf{v}_{r_{p-1}r_p}^p \in \mathbb{R}^{n_p}$ is the r_{p-1},r_p cell selected from \mathbf{V}_p . We can enrich our approximation by jointly modelling some dimensions

Algorithm 1 Tensor training procedureRequire: $\mathbf{V}_p, \mathbf{V}'_p, \mathbf{K}^p, \Theta_p$, Data, learning rate α_{lr} for epochs dofor parameters \mathcal{P} in $\{\mathbf{V}_p, \mathbf{V}'_p, \Theta_p\}$ doFix all parameters $\{\mathbf{V}_p, \mathbf{V}'_p, \Theta_p\}$ dofor batch in data doCalculate $\mathcal{L}(\mathbf{Y}, \tilde{\mathbf{Y}}) + \Lambda(\mathbf{V}_p, \mathbf{V}'_p, \Theta_p)$ Update \mathcal{P} as $\mathcal{P} = \mathcal{P} - \alpha_{lr} \frac{\partial(\mathcal{L} + \Lambda)}{\partial \mathcal{P}}$ end forend for

p by choosing some $\mathbf{V}_p \in \mathbb{R}^{R_{p+1} \times n_p \times R_{p-1}}$. If we denote this dimension p by p' we have that

$$\mathbf{Y} \approx \prod_{p=1}^{p'-1} \times_{-1} (\mathbf{V}_{p} \times_{2} \mathbf{K}^{p}) \times_{-1} (\mathbf{V}_{p'} \times_{3} \mathbf{K}^{p'} \times_{2} \mathbf{K}^{p'+1}) \prod_{p=p'+2}^{P} \times_{-1} (\mathbf{V}_{p} \times_{2} \mathbf{K}^{p})$$

$$y_{i_{1}...i_{P}} \approx \sum_{\substack{r_{1},...,r_{P} \\ i'_{1},...,i'_{P}}} \prod_{p=1}^{p'-1} v_{r_{p}i'_{p}r_{p-1}} k(\mathbf{x}^{p}_{i_{p}}, \mathbf{x}^{p}_{i'_{p}}) \cdot v_{r_{p}i'_{p'}i'_{p'+1}r_{p-1}} k(\mathbf{x}^{p'}_{i_{p'}}, \mathbf{x}^{p'}_{i'_{p'}}) k(\mathbf{x}^{p'+1}_{i_{p'+1}}, \mathbf{x}^{p'+1}_{i'_{p'+1}})$$

$$\prod_{p=1}^{p'+2} v_{r_{p}i'_{p}r_{p-1}} k(\mathbf{x}^{p}_{i_{p}}, \mathbf{x}^{p}_{i'_{p}})$$

$$(22)$$

and the prior would instead be given as $\mathcal{N}(\operatorname{vec}(\mathsf{v}_{r_{p'-1}r_{p'+1}}^{p'})|0, \mathbf{K}^{p'} \otimes \mathbf{K}^{p'+1})$. Here $\operatorname{vec}(\mathsf{v}_{r_{p'-1}r_{p'+1}}^{p'}) \in \mathbb{R}^{n_{p'}n_{p'+1}}$ and $\operatorname{vec}(\cdot)$ means flattening a tensor to a vector. The cell selected from $\mathbf{V}_{p'}$ now has a dependency between dimensions p' and p'+1. We refer to a one dimensional factorization component of TT as a *TT-core* and a multi dimensional factorization component as a *joint TT-core*.

2.8 Bayesian Inference

To put KFT in a probabilistic framework we turn to Bayesian inference. We assume a Gaussian conditional likelihood for an observation y_{i_1,\ldots,i_P} with inspiration from [3][9]. For WLR we have that

$$p(y_{i_1,...,i_P}|\mathbf{V}_1,...,\mathbf{V}_P,\mathbf{V}'_1,...,\mathbf{V}'_P) = \mathcal{N}\left(y_{i_1,...,i_P}|\sum_{\substack{r_1,...,r_P\\i_1,...,i'_P\\i'_1,...,i'_P\\i''_1,...,i'_P}}\prod_{p}^{P} v'_{r_pi''_pr_{p-1}}v_{r_pi'_pr_{p-1}}k(\mathbf{x}^p_{i_p},\mathbf{x}^p_{i'_p})\delta_{\mathbf{x}^p_{i_p}}(\mathbf{x}^p_{i'_p}),\sigma_y^2\right).$$
(23)

The corresponding objective for LS is

$$p(y_{i_{1},...,i_{P}}|\mathbf{V}_{1},...,\mathbf{V}_{P},\mathbf{V}_{1}',...,\mathbf{V}_{P}') = \mathcal{N}\left(y_{i_{1}...i_{P}}|\sum_{r_{1}^{s},...,r_{P}^{s}}\prod_{p=1}^{P}v_{r_{p}i_{p}r_{p-1}}\sum_{r_{1},...,r_{P}^{s}}\prod_{p=1}^{P}v_{r_{p}i_{p}'r_{p-1}}k(\mathbf{x}_{i_{p}}^{p},\mathbf{x}_{i_{p}'}^{p}) + \sum_{r_{1}^{b},...,r_{P}^{b}}\prod_{p=1}^{P}v_{r_{p}i_{p}r_{p-1}}^{b},\sigma_{y}^{2}\right)$$

$$(24)$$

where σ_y^2 is a scalar hyperparameter.

2.9 Variational Approximation

Our goal is to maximize the posterior distribution $p(\mathbf{V}_p, \mathbf{V}'_p | \mathbf{Y})$ which is intractable as the likelihood $p(\mathbf{Y}) = \int p(\mathbf{Y} | \mathbf{V}_1, ..., \mathbf{V}_P, \mathbf{V}'_1, ..., \mathbf{V}'_P) p(\mathbf{V}_1) ... p(\mathbf{V}_P)$ $p(\mathbf{V}'_1) ... p(\mathbf{V}'_P) d\mathbf{V}_{1,...,P} d\mathbf{V}'_{1,...,P}$ does not have a closed form solution due to the product of Gaussians. Instead we use variational approximations for $\mathbf{V}_p, \mathbf{V}'_p$ by parametrizing distributions of the Gaussian family and optimize the Evidence Lower BOund(ELBO)

$$\mathcal{L}(y_{i_{1},...,i_{P}},\mathbf{V}_{1},...,\mathbf{V}_{p},\mathbf{V}_{1}',...,\mathbf{V}_{p}') = \mathbb{E}_{q}[\log p(y_{i_{1},...,i_{P}}|\mathbf{V}_{1},...,\mathbf{V}_{p},\mathbf{V}_{1}',...,\mathbf{V}_{p}')] - D_{\mathrm{KL}}(q(\mathbf{V}_{1},...,\mathbf{V}_{p},\mathbf{V}_{1}',...,\mathbf{V}_{p}'|y_{i_{1}},...,i_{P})||p(\mathbf{V}_{1},...,\mathbf{V}_{p},\mathbf{V}_{1}',...,\mathbf{V}_{p}'))$$
(25)

In our framework we consider the univariate Gaussian and multivariate Gaussian as variational approximations with corresponding priors where σ_y^2 is interpreted to control the weight of the reconstruction term against the KL-term.

2.9.1 Univariate VI

 $Univariate\ KL$ For the case of univariate normal priors, we calculate the KL divergence as

$$D_{\mathrm{KL}}(\mathcal{N}_q \| \mathcal{N}_p) = \frac{(\mu_q - \mu_p)^2}{2\sigma_p^2} + \frac{1}{2} \left(\frac{\sigma_q^2}{\sigma_p^2} - 1 - \ln \frac{\sigma_q^2}{\sigma_p^2} \right)$$
(26)

where μ_q, μ_p and σ_q^2, σ_p^2 are the mean and variance for the prior and variational approximation respectively, where μ_p, σ_p^2 are chosen a priori.

 $Model\ {\rm For}\ {\rm a}\ {\rm univariate}\ {\rm Gaussian}\ {\rm variational}\ {\rm approximation}\ {\rm we}\ {\rm assume}\ {\rm the}\ {\rm following}\ {\rm prior}\ {\rm structure}$

$$p(\mathbf{V}_{p}') = \prod_{r_{p}, i_{p}} \mathcal{N}(v_{r_{p}i_{p}r_{p-1}}' | \mu_{p}', \sigma_{p}'^{2})$$

$$p(\mathbf{V}_{p}) = \prod_{r_{p}, i_{p}} \mathcal{N}(v_{r_{p}i_{p}r_{p-1}} | \mu_{p}, \sigma_{p}^{2})$$
(27)

with corresponding univariate meanfield approximation

$$q(\mathbf{V}'_{p}) = \prod_{r_{p}, i_{p}} \mathcal{N}(v'_{r_{p}i_{p}r_{p-1}} | \mu'_{r_{p}i_{p}r_{p-1}}, \sigma'^{2}_{r_{p}i_{p}r'_{p-1}})$$

$$q(\mathbf{V}_{p}) = \prod_{r_{p}, i_{p}} \mathcal{N}(v_{r_{p}i_{p}r_{p-1}} | \mu_{r_{p}i_{p}r_{p-1}}, \sigma^{2}_{r_{p}i_{p}r_{p-1}}).$$
(28)

We take $\mu'_p, \sigma'^2_p, \mu_p, \sigma^2_p$ to be hyperparameters.

 $Weighted \ latent \ regression \ reconstruction \ term$ For the case of Weighted latent regression, we express the reconstruction term as

$$\mathbb{E}_{q}[\log p(y_{i_{1},...,i_{P}}|\mathbf{V}_{1},...,\mathbf{V}_{p},\mathbf{V}_{1}',...,\mathbf{V}_{p}')] \propto \\
\frac{1}{\sigma_{y}^{2}} \left[\mathbf{Y}^{2} - 2\mathbf{Y} \circ \left(\prod_{p=1}^{P} \times_{-1} (\mathbf{M}_{p}' \circ (\mathbf{M}_{p} \times_{2} \mathbf{K}^{p})) \right) + \left(\prod_{p}^{P} \times_{-1} \mathbf{M}_{p}' \circ (\mathbf{M}_{p} \times_{2} \mathbf{K}^{p}) \right)^{2} \\
+ \left(\prod_{p}^{P} \times_{-1} \Sigma_{p}' \circ (\Sigma_{p} \times_{2} (\mathbf{K}^{p})^{2}) \right) + \left(\prod_{p}^{P} \times_{-1} (\Sigma_{p}' \circ (\mathbf{M}_{p} \times_{2} \mathbf{K}^{p})^{2}) \right) \\
+ \left(\prod_{p}^{P} \times_{-1} \mathbf{M}_{p}'^{2} \circ (\Sigma_{p} \times_{2} (\mathbf{K}^{p})^{2}) \right) \right]$$
(29)

where $\mathbf{M}'_{p}, \mathbf{M}_{p}$ and Σ'_{p}, Σ_{p} correspond to the tensors containing the variational parameters $\mu'_{r_{p}i_{p}r_{p-1}}, \mu_{r_{p}i_{p}r_{p-1}}$ and $\sigma'^{2}_{r_{p}i_{p}r_{p-1}}, \sigma^{2}_{r_{p}i_{p}r_{p-1}}$ respectively. For the case of RFF's, we approximate $\Sigma_{p} \times_{2} (\mathbf{K}^{p})^{2} \approx \Sigma_{p} \times_{2} (\Phi_{p} \bullet \Phi_{p})^{\top} \times_{2} (\Phi_{p} \bullet \Phi_{p})$, where \bullet is the transposed Khatri-Rao product. It should further be noted that any square term means element wise squaring. We provide a derivation in the appendix.

 $Latent\ scaling\ reconstruction\ term\ For\ the\ case\ of\ Weighted\ latent\ regression,$ we express the reconstruction term as

$$\begin{split} & \mathbb{E}_{q}[\log p(y_{i_{1},...,i_{P}}|\mathbf{V}_{1},...,\mathbf{V}_{p},\mathbf{V}_{1}',...,\mathbf{V}_{p}')] \propto \\ & \frac{1}{\sigma_{y}^{2}} \left[\mathbf{Y}^{2} - 2\mathbf{Y} \circ \left(\prod_{p=1}^{P} (\mathbf{M}_{p}^{s} \circ (\mathbf{M}_{p} \times_{2} \mathbf{K}^{p}) + \mathbf{M}_{p}^{b}) \right) \\ & + \left((\prod_{p=1}^{P} \times_{-1} \mathbf{M}_{p}^{s})^{2} + (\prod_{p=1}^{P} \times_{-1} \Sigma_{p}^{s}) \right) \circ \left((\prod_{p}^{P} \times_{-1} \mathbf{M}_{p} \times_{2} \mathbf{K}^{p})^{2} + \prod_{p=1}^{P} \times_{-1} \Sigma_{p} \times_{2} (\mathbf{K}^{p})^{2} \right) \\ & + 2 (\prod_{p=1}^{P} \times_{-1} \mathbf{M}_{p}^{s}) \circ (\prod_{p=1}^{P} \times_{-1} \mathbf{M}_{p}^{b}) \circ (\prod_{p=1}^{P} \times_{-1} \mathbf{M}_{p} \times_{2} \mathbf{K}^{p}) \\ & + \left((\prod_{p=1}^{P} \times_{-1} \mathbf{M}_{p}^{b})^{2} + (\prod_{p=1}^{P} \times_{-1} \Sigma_{p}^{b}) \right) \right]. \end{split}$$

$$(30)$$

For details, see the appendix.

2.9.2 Multivariate VI

Multivariate KL The KL divergence between a multivariate normal prior p and a variational approximation given by q:

$$D_{\mathrm{KL}}(\mathcal{N}_{q} \| \mathcal{N}_{p}) = \frac{1}{2} \left[\mathrm{tr} \left(\Sigma_{p}^{-1} \Sigma_{q} \right) + (\mu_{p} - \mu_{q})^{\mathsf{T}} \Sigma_{p}^{-1} (\mu_{p} - \mu_{q}) - k + \ln \left(\frac{\mathrm{det} \Sigma_{p}}{\mathrm{det} \Sigma_{q}} \right) \right]$$
(31)

Where μ_p, μ_q and Σ_p, Σ_q are the mean and covariance for the prior and variational respectively. We take $\Sigma_p = \mathbf{K}^{-1}$, where \mathbf{K}^{-1} is the kernel covariance matrix. The inverse \mathbf{K}^{-1} is inspired by g-prior [20]. Another benefit of using the inverse is that is simplifies calculations, since we now avoid inverting a dense square matrix in the KL-term. Similar to the univariate case we choose μ_p a priori, although here it becomes a constant tensor rather than a constant scalar.

Model For the multivariate case we consider the following priors

$$p(\mathbf{V}_{p}') = \prod_{r_{p}, i_{p}} \mathcal{N}(v_{r_{p}i_{p}r_{p-1}}' | \mu_{p}', \sigma_{p}'^{2})$$

$$p(\mathbf{V}_{p}) = \prod_{r_{p}} \mathcal{N}(\operatorname{vec}(\mathsf{v}_{r_{p}}) | \mu_{p}, \prod_{q=1}^{Q_{p}} \otimes (\mathbf{K}^{q})^{-1})$$
(32)

Where Q_p is the number of dimensions jointly modeled in each TT-core. For the variational approximations we have

$$q(\mathbf{V}'_{p}) = \prod_{r_{p}, i_{p}} \mathcal{N}(v'_{r_{p}i_{p}r_{p-1}} | \mu'_{r_{p}i_{p}r_{p-1}}, \sigma'^{2}_{r_{p}i_{p}r_{p-1}})$$

$$q(\mathbf{V}_{p}) = \prod_{r_{p}, i_{p}} \mathcal{N}(\operatorname{vec}(\mathsf{v}_{r_{p}}) | \mu_{r_{p}i_{p}r_{p-1}}, \prod_{q=1}^{Q_{p}} \otimes (\mathbf{B}_{q}\mathbf{B}_{q}^{\top}))$$
(33)

We take $\mu'_p, \sigma'^2_p, \mu_p$ to be hyperparameters.

Sampling and parametrization Calculating $\prod_{q=1}^{Q_i} \otimes \mathbf{B}_q \mathbf{B}_q^{\top}$ directly will yield a covariance matrix that is prohibitively large. To sample from $q(\mathbf{V}_p)$ we exploit that positive definite matrices A and B with their Cholesky decompositions L_A and L_B have the following property

$$A \otimes B = (L_A L_A^{\top}) \otimes (L_B L_B^{\top}) = (L_A \otimes L_B) (L_A \otimes L_B)^{\top}.$$
(34)

together with the fact that

$$\prod_{i=1}^{N} \mathbf{X} \times_{i+1} A_i = \left(\prod_{i=1}^{N} \otimes A_i\right) \cdot \operatorname{vec}(\mathbf{X}),$$
(35)

where $\operatorname{vec}(\mathbf{X}) \in \mathbb{R}^{\prod_{i=1}^{N} I_i \times R}$. We would then draw a sample $\mathbf{b} \sim q(\mathbf{V})$ as

$$\mathbf{b} = \mu_{r_p} + \prod_{q=1}^{Q_i} \tilde{\mathbf{z}} \times_{q+1} \mathbf{B}_q \tag{36}$$

where $\tilde{\mathbf{z}} \sim \mathcal{N}(0, \mathbf{I}_{\prod_{p=1}^{P} n_p})$ is reshaped into $\tilde{\mathbf{z}} \in \mathbb{R}^{\prod_{q=1} \times n_q}$. Taking inspiration from [15], we take $\mathbf{B}_q = \mathbf{ltri}(B_q B_q^{\top}) + D_q$, where $B_q \in \mathbb{R}^{n_q \times r}$, D_q to be a diagonal matrix and **ltri** denotes taking the lower triangular component of a square matrix including the diagonal. We choose this parametrization for a linear time-complexity calculation of the determinant in the KL-term. In the RFF case, we take $\mathbf{B}_q = B_q$ and estimate the covariance as $\mathbf{B}_q \mathbf{B}_q^{\top} + D_q^2$

 $Weighted \ latent \ regression \ reconstruction \ term$ We similarly to the univariate case express the reconstruction term as

$$\mathbb{E}_{q}[\log p(y_{i_{1},...,i_{P}}|\mathbf{V}_{1},...,\mathbf{V}_{p},\mathbf{V}_{1}',...,\mathbf{V}_{p}')] \propto
\frac{1}{\sigma_{y}^{2}} \left(\mathbf{Y}^{2}-2\mathbf{Y} \circ \left(\prod_{p=1}^{P} \times_{-1}(\mathbf{M}_{p}' \circ (\mathbf{M}_{p} \times_{2} \mathbf{K}^{p}))\right) + \left(\prod_{p}^{P} \times_{-1}\mathbf{M}_{p}' \circ (\mathbf{M}_{p} \times_{2} \mathbf{K}^{p})\right)^{2} + \left(\prod_{p}^{P} \times_{-1} \Sigma_{p}' \circ (\mathbf{1} \times_{2} \left(\mathbf{I} \cdot (\mathbf{K}^{p} \cdot \mathbf{B}_{p})^{2} \cdot \bar{1}\right)\right)\right) + \left(\prod_{p}^{P} \times_{-1} (\Sigma_{p}' \circ (\mathbf{M}_{p} \times_{2} \mathbf{K}^{p})^{2})\right) + \left(\prod_{p}^{P} \times_{-1} \mathbf{M}_{p}'^{2} \circ (\mathbf{1} \times_{2} \left(\mathbf{I} \cdot (\mathbf{K}^{p} \cdot \mathbf{B}_{p})^{2} \cdot \bar{1}\right)\right)\right)$$

$$(37)$$

where $\Sigma_p = \mathbf{B}_p \mathbf{B}_p^T$, **1** denotes a constant one tensor with the same dimensions as Σ'_p , $\hat{\mathbf{1}} \in \mathbb{R}^{1 \times R}$ where R is the column dimension of \mathbf{B}_p , **I** the identity matrix and Σ'_p is the same as in the univariate case. For RFF's we have that

$$(\mathbf{K}^{p} \cdot \mathbf{B}_{p})^{2} \cdot \bar{1} \approx ((\boldsymbol{\Phi}_{p} \cdot \boldsymbol{\Phi}_{p}^{\top}) \cdot \mathbf{B}_{p})^{2} \cdot \bar{1} + \operatorname{vec}(D_{p}^{2}) = (\boldsymbol{\Phi}_{p} \cdot (\boldsymbol{\Phi}_{p}^{\top} \cdot \mathbf{B}_{p}))^{2} \cdot \bar{1} + \operatorname{vec}(D_{p}^{2}).$$
(38)

Latent Scaling The latent scaling version has the following expression

$$\mathbb{E}_{q}[\log p(y_{i_{1},...,i_{P}}|\mathbf{V}_{1},...,\mathbf{V}_{p},\mathbf{V}_{1}',...,\mathbf{V}_{p}')] \propto \\
\frac{1}{\sigma_{y}^{2}} \left[\mathbf{Y}^{2} - 2\mathbf{Y} \circ \left(\prod_{p=1}^{P} (\mathbf{M}_{p}^{s} \circ (\mathbf{M}_{p} \times_{2} \mathbf{K}^{p}) + \mathbf{M}_{p}^{b}) \right) + \left((\prod_{p=1}^{P} \times_{-1} \mathbf{M}_{p}^{s})^{2} + (\prod_{p=1}^{P} \times_{-1} \Sigma_{p}^{s}) \right) \\
\circ \left((\prod_{p}^{P} \times_{-1} \mathbf{M}_{p} \times_{2} \mathbf{K}^{p})^{2} + \prod_{p=1}^{P} \times_{-1} (\mathbf{1} \times_{2} \left(\mathbf{I} \cdot (\mathbf{K}^{p} \cdot \mathbf{B}_{p})^{2} \cdot \bar{1}) \right) \right) \\
+ 2 (\prod_{p=1}^{P} \times_{-1} \mathbf{M}_{p}^{s}) \circ (\prod_{p=1}^{P} \times_{-1} \mathbf{M}_{p}^{b}) \circ (\prod_{p=1}^{P} \times_{-1} \mathbf{M}_{p} \times_{2} \mathbf{K}^{p}) + \left((\prod_{p=1}^{P} \times_{-1} \mathbf{M}_{p}^{b})^{2} \\
+ (\prod_{p=1}^{P} \times_{-1} \Sigma_{p}^{b}) \right) \right].$$
(39)

For details, see the appendix.

RFFs and KL divergence Using $(\Phi_p \Phi_p^{\top})^{-1} \approx (\mathbf{K}^p)^{-1}$ as our prior covariance, we observe that the KL-term present computational difficulties as a naive approach would require storing $(\mathbf{K}^p)^{-1} \in \mathbb{R}^{n_p \times n_p}$ in memory. Assuming we take $\Sigma_p = BB^{\top}, B \in \mathbb{R}^{n_p \times R}$, we can manage the first term by using the equivalence

$$A \bullet B) \cdot (A \bullet B)^{\top} = (AA^{\top}) \circ (BB^{\top}).$$

$$\tag{40}$$

Consequently we have that

(

$$\operatorname{tr}(\Sigma_{p}^{-1}\Sigma_{q}) = \left(\underbrace{(\Phi\Phi^{\top})}_{\operatorname{Using}(\mathbf{K}^{p})^{-1}} \circ BB^{\top}\right)_{++} = \left((\Phi \bullet B) \cdot (\Phi \bullet B)^{\top}\right)_{++}$$

$$= \left((\Phi \bullet B)^{\top} \cdot (\Phi \bullet B)\right)_{++}.$$
(41)

We can calculate the second term using (34) and (35). For the third term we remember Weinstein-Aronszajn's identity

$$\det(I_m + AB) = \det(I_n + BA) \tag{42}$$

where $A \in \mathbb{R}^{m \times n}, B \in \mathbb{R}^{n \times m}$ and AB is trace class. If we were to take our prior covariance matrix to be $\Sigma_p = (\varPhi_p \varPhi_p^\top + I_{n_p})^{-1} \approx (\mathbf{K}^p + I_{n_p})^{-1}$ and our posterior covariance matrix to be approximated as $\Sigma_q = BB^\top + I_{n_p}$, we could use Weinstein-Aronszajn's identity to calculate the third log term in a computationally efficient manner.

From a statistical perspective, adding a diagonal to the covariance matrix implies regularizing it by increasing the diagonal variance terms. Taking inspiration from [8], we can further choose the magnitude σ of the regularization

$$\det(\sigma^2 I + \Phi \Phi^{\top}) = (\sigma^2)^n \det(I + \sigma^{-2} \Phi \Phi^{\top})$$
$$= (\sigma^2)^n \det(I + \sigma^{-2} \Phi^{\top} \Phi)$$
$$= (\sigma^2)^{n-m} \det(\sigma^2 I + \Phi^{\top} \Phi)$$

The KL expression then becomes

$$D_{\mathrm{KL}}(\mathcal{N}_{q} \| \mathcal{N}_{p}) = \frac{1}{2} \left[\left((\Phi \bullet B)^{\top} \cdot (\Phi \bullet B) \right)_{++} + \sigma_{p}^{2} (B \circ B)_{++} + \sigma_{q}^{2} \Phi \circ \Phi)_{++} + \sigma_{q}^{2} \sigma_{p}^{2} N + (\mu_{p} - \mu_{q})^{\top} (\Phi \Phi^{\top} + \sigma_{p}^{2} I) (\mu_{p} - \mu_{q}) - k + \ln \left(\frac{|(\sigma_{p}^{2})^{N-I} \det(\Phi^{\top} \Phi + \sigma_{p}^{2} I)|^{-1}}{|(\sigma_{q}^{2})^{N-I} \det(B^{\top} B + \sigma_{q}^{2} I)|} \right) \right].$$

$$(43)$$

2.9.3 Optimization Scheme

Similarly to the frequentist case, we use an EM inspired optimization strategy in 2. The main idea is to find the modes and variance parameters of our variational approximation in a mutually exclusive sequential order. Informally, we first find the modes and then the uncertainty. Similarly to the frequentist case, the reconstruction term of the ELBO has terms that both contain Σ_p and \mathbf{M}'_p which motivates the EM inspired approach.

Algorithm 2 Bayesian tensor training procedure

```
Require: \mathbf{M}_{p}, \mathbf{M}'_{p}, \Sigma_{p}, \Sigma'_{p}, \mathbf{K}^{p}, \Theta_{p}, Data, learning rate \alpha_{lr}
for parameter group \mathcal{Z} in \left\{ \{\mathbf{M}_{p}, \mathbf{M}'_{p}, \Theta_{p}\}, \{\Sigma_{p}, \Sigma'_{p}\} \right\} do
for epochs do
for parameters \mathcal{P} in \mathcal{Z} do
Fix all parameters in \mathcal{Z} except \mathcal{P}
for batch in data do
Calculate ELBO \mathcal{L}(y_{i_{1},...,i_{P}}, \mathbf{V}_{1},...,\mathbf{V}_{p}, \mathbf{V}'_{1},...,\mathbf{V}'_{p})
Update \mathcal{P} as \mathcal{P} = \mathcal{P} - \alpha_{lr} \frac{\partial \mathcal{L}}{\partial \mathcal{P}}
end for
end for
end for
```

2.9.4 Calibration metric

We evaluate the overal calibration of our variational model using the sum

$$\Xi = \sum_{\alpha \in \Omega} |\xi_{1-2\alpha} - (1-2\alpha)| \tag{44}$$

of the *calibration rate* $\xi_{1-2\alpha}$, which we define as

$$\xi_{1-2\alpha} = \frac{\text{number of } y_{nmt} \text{ within } 1 - 2\alpha \text{ confidence level}}{\text{total number of } y_{nmt}}$$
(45)

where we consider α to take values in {0.05,0.15,0.25,0.35,0.45}. Ideally, our model would provide a posterior predictive such that the calibration rate is

$$\xi_{1-2\alpha} = 1 - 2\alpha \tag{46}$$

for all $\alpha \in [0,1]$. To ensure that our model finds a meaningful variational approximation, we take our hyperparameter selection criteria to be:

$$\rho_{\rm criteria} = \Xi - R^2 \tag{47}$$

where
$$R^2$$
 is calculated using $\left(\prod_{p=1}^{P} \times_{-1} (\mathbf{M}'_p \circ (\mathbf{M}_p \times_2 \mathbf{K}^p))\right)$ or $\left(\prod_{p=1}^{P} (\mathbf{M}^s_p \circ (\mathbf{M}_p \times_2 \mathbf{K}^p))\right)$

γ

 $(\mathbf{M}_p \times_2 \mathbf{K}^p) + \mathbf{M}_p^b)$. If we only use $\eta_{\text{criteria}} = \Xi$, we argue that there is an

inductive bias in choosing α 's which may lead to an approximation that is calibrated per se, but not meaningful as the modes are incorrect.

3 Experimental setup and justification

We divide our experiments into two parts, the first comparing our proposed frequentist model to LightGBM and FFM in terms of predictive performance on three datasets with high dimensional covariates. The second part is analyzing our proposed Bayesian model and its performance in terms of calibration and predictive performance.

3.1 Frequentist experiments

Our goal here is to showcase the performance of our proposed model in comparison to the more established LightGBM and FFM. We define our proposed model to be successful if it can soundly beat FFM and achieve on-par performance with LightGBM. In particular, LightGBM is a challenging benchmark as it has continuously received development, engineering and performance optimization since its inception in 2017. We execute our experiments by running 20 hyperopt [1] iterations for all methods to find the optimal hyperparameter configuration constrained with a computational budget of 1000 iterations/gradient updates and a memory budget of approximately 16gb (which is the memory limit of a high-end GPU) for 5 different seeds, where the seed controls the randomization of how the data is split. We split our data into 60% training, 20% validation and 20 % testing. We measure the performance of all models in terms of test data R^2 . We compare the performance over the datasets Retail Fashion (~42 million observations), Movielens-20M (~ 12 million observations) [4] and Alcohol Sales (~ 3 million observations). For details on hyperparameter choices, data and data preparation, please refer to the appendix.

Large Scale Tensor Regression using Kernels and Variational Inference

Method/Dataset	Retail Sales	Movielens	Alcohol Sales
P-way, WLR, Primal	$0.108 {\pm} 0.435$	$0.38 {\pm} 0.012$	$0.69 {\pm} 0.015$
P-way, WLR, Dual	$0.571 {\pm} 0.007$	$0.384{\pm}0.002^{1}$	$0.704{\pm}0.013$
2-way, time only, WLR, Primal	$0.466 {\pm} 0.034$	$0.168 {\pm} 0.013$	$0.472 {\pm} 0.025$
2-way, time only, WLR, Dual	$0.594{\pm}0.005$	$0.349 {\pm} 0.01$	$0.692{\pm}0.013$
P-way, LS, Primal	$0.152 {\pm} 0.033$	$0.272 {\pm} 0.032$	$0.542 {\pm} 0.026$
P-way, LS, Dual	$0.027 {\pm} 0.006$	$0.281 {\pm} 0.027$	$0.562 {\pm} 0.022$
2-way, time only, LS, Primal	$0.505 {\pm} 0.008$	$0.065 {\pm} 0.042$	$0.466 {\pm} 0.022$
2-way, time only,LS, Dual	$0.458 {\pm} 0.015$	$0.326 {\pm} 0.024$	$0.699 {\pm} 0.012$
]	Benchmark mode	ls	
LightGBM	$0.581 {\pm} 0.009$	$0.303 {\pm} 0.003$	$0.646 {\pm} 0.015$
FFM	$0.48 {\pm} 0.032$	$0.335 {\pm} 0.055$	$0.64{\pm}0.019$
Linear	$0.058 {\pm} 0.001$	$0.185 {\pm} 0$	$0.03 {\pm} 0.002$

Table 1: Frequentist experiment results. Performance measured in \mathbb{R}^2

We see in table 1 that KFT has configurations that can outperform the benchmarks with a good margin and that the standard deviations are not overlapping.

3.2 Bayesian experiments

We use the same setup as in the frequentist case, modulo the hyperparameter evaluation objective which instead is (47). For details on hyperparameter choices and data preparation, please refer to the appendix. In table 2 we find that the we are able to obtain fairly calibrated variational approximations with the retail dataset having the best performance. By using a Bayesian framework we seem to generally lose some predictive performance except in the case of Movielens. We provide a visualization of the calibration ratio in figure 1,2 and 3.

4 Analysis

We demonstrated the practical utility of KFT in both a frequentist and Bayesian context. We now scrutinize the robustness and effectiveness of KFT as a remedy for constraint-imposing side information.

4.1 Does adding side information really improve performance?

To uncover this, we run a naive tensor model *P*-way factorization without any side information. The first row in table 3 shows the results for all three datasets. We find that a naive model with no side information is unable to match the performance of a model with full side information for all three datasets, indicating that adding side information is indeed a meaningful endeavor.

 $^{^1\,}$ RMSE=0.825\pm0.002, which is comparable to state-of-the-art neural methods presented in [21]

 $^{^{2}}$ RMSE=0.821±0.0, which is lower than comparable Bayesian methods introduced in [13][14]

Robert Hu et al.

Data set	Model	$\Xi_{0.05}$	$\Xi_{0.15}$	$\Xi_{0.25}$	$\Xi_{0.35}$	$\Xi_{0.45}$	Ξ	\mathbb{R}^2	$\eta_{ m criteria}$
Alcohol	P-way, WLR, Dual	0.056	0.181	0.256	0.249	0.113	0.858	0.624	0.231
Sales	Univariate	± 0.012	± 0.028	± 0.044	± 0.050	± 0.027	± 0.160	± 0.024	± 0.149
Alcohol	P-way, WLR, Dual	0.087	0.259	0.397	0.442	0.227	1.412	0.606	0.806
Sales	Multivariate	± 0.008	± 0.024	± 0.051	± 0.089	± 0.065	± 0.236	± 0.023	± 0.231
Alcohol	P-way, LS, Dual	0.097	0.290	0.475	0.629	0.461	1.952	0.458	1.494
Sales	Univariate	± 0.004	± 0.011	± 0.023	± 0.052	± 0.072	± 0.160	± 0.034	± 0.149
Alcohol	P-way, LS, Dual	0.098	0.294	0.487	0.659	0.508	2.046	-5.398	7.444
Sales	Multivariate	± 0.004	± 0.011	± 0.026	± 0.069	± 0.119	± 0.228	± 7.163	± 6.946
Movielens	P-way, WLR, Dual	0.1	0.299	0.478	0.507	0.186	1.569	0.293	1.276
wovierens	Univariate	± 0.0	± 0.001	± 0.019	± 0.086	± 0.047	± 0.152	± 0.022	± 0.167
	P-way, WLR, Dual	0.097	0.274	0.390	0.360	0.145	1.266	0.387^{2}	0.879
Movielens	Multivariate	± 0.003	± 0.016	± 0.04	± 0.060	± 0.033	± 0.148	± 0.003	± 0.145
Movielens	P-way, LS, Dual	0.1	0.299	0.466	0.440	0.163	1.468	0.308	1.161
Movielens	Univariate	± 0.0	± 0.001	± 0.021	± 0.099	± 0.084	± 0.203	± 0.010	± 0.206
M · 1	P-way, LS, Dual	0.1	0.300	0.491	0.576	0.277	1.744	0.323	1.421
Movielens	Multivariate	± 0.0	± 0.0	± 0.005	± 0.015	± 0.025	± 0.037	± 0.001	± 0.038
Retail	2-way, WLR, Dual	0.021	0.061	0.085	0.071	0.027	0.265	0.506	-0.241
Sales	time only, Univariate	± 0.010	± 0.046	± 0.055	± 0.045	± 0.018	± 0.169	± 0.061	± 0.207
Retail	2-way, WLR, Dual	0.153	0.123	0.080	0.041	0.013	0.411	0.510	-0.099
Sales	time only, Multivariate	± 0.042	± 0.045	± 0.041	± 0.029	± 0.009	± 0.163	± 0.040	± 0.179
Retail	2-way, LS, Dual	0.077	0.221	0.310	0.298	0.129	1.036	0.498	0.538
Sales	time only, Univariate	± 0.014	± 0.035	± 0.055	± 0.052	± 0.020	± 0.169	± 0.056	± 0.147
Retail	2-way, LS, Dual	0.058	0.022	0.041	0.051	0.023	0.195	0.469	-0.274
Sales	time only, Multivariate	± 0.021	± 0.014	± 0.028	± 0.020	± 0.007	± 0.031	± 0.064	± 0.090

Table 2: Table of results for Bayesian experiments. Here we denote $\Xi_{\alpha} = |\xi_{1-2\alpha} - (1-2\alpha)|$. We ideally want Ξ_{α} and Ξ to be as close to zero as possible coupled with a high R^2 .

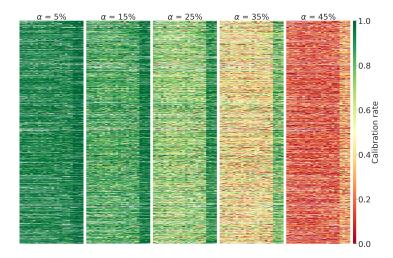


Fig. 1: Heatmat of calibration rates for Alcohol sales. Here the y-axis is location and x-axis is time, where sales have been aggregated on items. We see that the calibration rate over all aggregates consistently adjusts with changes in α

4.2 Does KFT actually alleviate side information imposed constraints?

We run a *P*-way model with kernelized side information over 5 seeds with results in the second row of table 3. We see that the experimental results indeed align with the proposed theoretical constraint of adding side information as the performance across all datasets are poor, which empirically demonstrates the need for KFT.

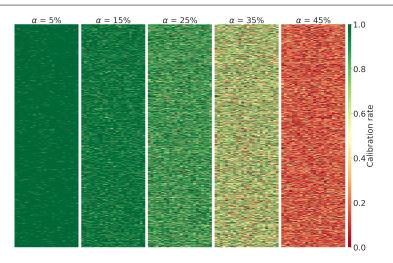


Fig. 2: Heatmat of calibration rates for Movielens. Here the y-axis is users and x-axis is time, where ratings have been aggregated on movies. We see that the calibration rate over all aggregates consistently adjusts with changes in α

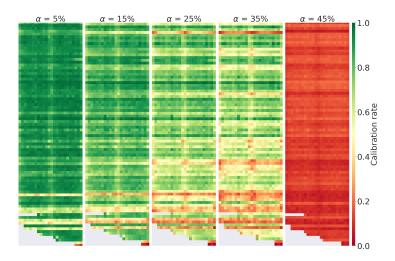


Fig. 3: Heatmat of calibration rates for Retail sales. Here the y-axis is store and x-axis is time, where sales have been aggregated on articles. We see that the calibration rate over all aggregates consistently adjusts with changes in α

4.3 How does KFT perform when applying constant side information?

To answer this question, we replace all side information with a constant **1** and kernelize it. The results in the third row of table 3 indicate that KFT indeed is robust towards constant side information, as the performance does not degrade dramatically.

Method/Dataset	Retail Sales	Movielens	Alcohol Sales
Vanilla Tensor, No side information	$0.385 {\pm} 0.002$	$0.147 {\pm} 0.038$	$0.477 {\pm} 0.015$
Vanilla Tensor, Side information	-0.087 ± 0.017	-4.837 ± 0.028	$0.196{\pm}0.008$
WLR, Constant side information, Dual	$0.56 {\pm} 0.013$	$0.33 {\pm} 0.039$	$0.605 {\pm} 0.041$
WLR, Noise side information, Dual	$0.553 {\pm} 0.006$	$0.388 {\pm} 0.003$	$0.704{\pm}0.01$

Table 3: Table with results from additional experiments for P-way dual models

4.4 How does KFT perform when applying noise as side information?

Similar to the previous question, we now replace the side information with standard Gaussian noise instead. The results in the last row of table 3 indicate that KFT also is robust against noise and surprisingly performant as well. A possible explanation for this is that adding Gaussian noise serves as an implicit regularizer or that the original side information is similarly distributed as standard Gaussian noise. We conclude that KFT is stable against uninformative side information in the form of Gaussian noise.

5 Conclusion

We identified an inherent limitation of side information based tensor regression and gave a method which removes this limitation. Our proposed KFT method yields competitive performance against state-of-the-art industrial forecasting models on a fixed computational budget. Specifically, as the experiments in table 1 demonstrate, for at least some cases of real practical interest, WLR is the most performant configuration. Further, KFT offers extended versatility in terms of calibrated Bayesian variational estimates. Our analysis shows that KFT solves the problems we described in section 1 and is robust for adversarial side information in the form of Gaussian noise. A direction for further development would be to characterise identifiability conditions for KFT and extend the Bayesian framework beyond mean-field variational inference.

References

- 1. Bergstra, J., Yamins, D., Cox, D.D.: Hyperopt: A python library for optimizing the hyperparameters of machine learning algorithms
- Dempster, A.P., Laird, N.M., Rubin, D.B.: Maximum likelihood from incomplete data via the em algorithm. Journal of the Royal Statistical Society. Series B (Methodological) 39(1), 1–38 (1977). URL http://www.jstor.org/stable/2984875
- Gnen, M., Khan, S., Kaski, S.: Kernelized bayesian matrix factorization. In: S. Dasgupta, D. McAllester (eds.) Proceedings of the 30th International Conference on Machine Learning, *Proceedings of Machine Learning Research*, vol. 28, pp. 864–872. PMLR, Atlanta, Georgia, USA (2013). URL http://proceedings.mlr.press/v28/gonen13a.html
 Harper, F.M., Konstan, J.A.: The movielens datasets: History and context.
- Harper, F.M., Konstan, J.A.: The movielens datasets: History and context. ACM Trans. Interact. Intell. Syst. 5(4) (2015). DOI 10.1145/2827872. URL https://doi.org/10.1145/2827872
- Juan, Y., Zhuang, Y., Chin, W.S., Lin, C.J.: Field-aware factorization machines for ctr prediction. In: Proceedings of the 10th ACM Conference on Recommender Systems, RecSys '16, pp. 43-50. ACM, New York, NY, USA (2016). DOI 10.1145/2959100.2959134. URL http://doi.acm.org/10.1145/2959100.2959134
- Ke, G., Meng, Q., Finley, T., Wang, T., Chen, W., Ma, W., Ye, Q., Liu, T.Y.: Lightgbm: A highly efficient gradient boosting decision tree. In: NeurIPS (2017)
- Kim, H., Lu, X., Flaxman, S., Teh, Y.W.: Collaborative Filtering with Side Information: a Gaussian Process Perspective (2016)
- 8. Kim, H., Teh, Y.W.: Scaling up the automatic statistician: Scalable structure discovery using gaussian processes (2017)
- 9. Kim, Y.D., Choi, S.: Scalable Variational Bayesian Matrix Factorization with Side Information. In: AISTATS (2014)
- 10. Kingma, D.P., Ba, J.: Adam: A method for stochastic optimization (2014)
- Kolda, T.G., Bader, B.W.: Tensor decompositions and applications. SIAM REVIEW 51(3), 455–500 (2009)
- Langley, P.: Crafting papers on machine learning. In: P. Langley (ed.) Proceedings of the 17th International Conference on Machine Learning (ICML 2000), pp. 1207–1216. Morgan Kaufmann, Stanford, CA (2000)
- Lawrence, N.D., Urtasun, R.: Non-linear matrix factorization with gaussian processes. In: Proceedings of the 26th Annual International Conference on Machine Learning, ICML 09, p. 601608. Association for Computing Machinery, New York, NY, USA (2009). DOI 10.1145/1553374.1553452. URL https://doi.org/10.1145/1553374.1553452
- 14. Luo, C., Cai, X.: Bayesian wishart matrix factorization. Data Mining and Knowledge Discovery **30**(5), 1166–1191 (2016). DOI 10.1007/s10618-016-0474-x. URL https://doi.org/10.1007/s10618-016-0474-x
- 15. Ong, V.M.H., Nott, D.J., Smith, M.S.: Gaussian variational approximation with a factor covariance structure (2017)
- Oseledets, I.V.: Tensor-train decomposition. SIAM Journal on Scientific Computing 33(5), 2295–2317 (2011). DOI 10.1137/090752286. URL https://doi.org/10.1137/090752286
- Paszke, A., Gross, S., Chintala, S., Chanan, G., Yang, E., DeVito, Z., Lin, Z., Desmaison, A., Antiga, L., Lerer, A.: Automatic differentiation in pytorch. In: NIPS-W (2017)
- Rahimi, A., Recht, B.: Random features for large-scale kernel machines. In: Proceedings of the 20th International Conference on Neural Information Processing Systems, NIPS07, p. 11771184. Curran Associates Inc., Red Hook, NY, USA (2007)
- Schölkopf, B., Herbrich, R., Smola, A.J.: A generalized representer theorem. In: COLT/EuroCOLT (2001)
- Zellner, A.: On assessing prior distributions and bayesian regression analysis with g-prior distributions (1986)
- Zheng, Y., Tang, B., Ding, W., Zhou, H.: A neural autoregressive approach to collaborative filtering. In: Proceedings of the 33rd International Conference on International Conference on Machine Learning - Volume 48, ICML16, p. 764773. JMLR.org (2016)

A Data and data processing

A.1 Data Processing

Our philosophy in this paper is to limit data processing to simple operations that does not require excessive engineering for a fair comparison in both utility and input data. For all the models, we carry out the exact same preprocessing modulo the models requirements of data format. We do the following general processing steps:

- 1. Extract relevant features and parse them to be continuous or categorical.
- 2. Scale all features using a z-transformation
- For each model specifically we do the following:
- 1. KFT: Tensorize all data by expressing all main modes (i.e. person, movie, time etc) as a tensor with side information associated with each mode.
- 2. LightGBM: Here, we don't scale the features as boosting trees generally performs better with unscaled data. In some cases we have applied PCA to some of the side information that was joined on the data matrix to decrease the memory footprint of the data matrix to contain it to a practical size.
- 3. FFM: Here we bin all continuous features, as FFM requires all data to be categorical.
- 4. Linear regression: For large categorical features, we using feature hashing to avoid data matrices of infeasible sizes. All other categorical features get one-hot encoded.

A.2 Retail Sales Data

We detail the features of the Retail Sales data in table 4. Here we choose our modes to be store, articles and time.

A.3 Movielens

We detail the features of the Retail Sales data in 5. Here we choose our modes to be users, movies and time of rating given. For the Movielens data, it should be noted that we filter the movies on existing entries in the side information. This is why we only have roughly 11 million observations rather than 20 million.

A.4 Alcohol Sales

We detail the features of the Alcohol Sales data in 6. Here we choose our modes to be location, item and time.

B Hyperparameter configuration

B.1 Frequentist hyperparameters

We run all frequentist experiments for 10 epochs with 100 iterations for each epoch with 20 hyperparameter search iterations. We consider two decomposition types:

- 1. *P*-way latent factorization, where each dimension has a latent component. In principle, this can be thought of as each dimension being independently factorized. Further we utilize all possible side information
- 2. 2-way latent factorization, where time is grouped with another dimension as one latent component and with the other dimensions grouped in a second latent component. Here we only consider time as side information, for the purpose of only modelling temporal changes.

Table 4: Dataset description for retail sales data. Note that we only present the ID of each feature to preserve anonymity and that the examples are not real.

PROPERTY	UNIT	QUANTITY
MONTHLY SALES	COUNT	42490633
UNIQUE LOCATION_ID'S	COUNT	80
UNIQUE ARTICLE_ID'S	COUNT	463763
ARTICLE_ID SIDE INFO	DESCRIPTION	EXAMPLE
APPEARANCE_ID	ARTICLE STYLE	26
COLOUR_ID	ARTICLE COLOR	1337
PRODUCT_ID	ARTICLE GROUP	15
SIZE_ID	ARTICLE SIZE	\mathbf{L}
DEPARTMENT_ID	ARTICLE GROUP THEME	TEEN
PRODUCT_SEASON_ID	ARTICLE GROUP SEASON	SPRING
PRODUCT_TYPE_ID	PRODUCT GROUP TYPE	SHIRT
PRODUCT_GROUP_NO	PRODUCT GROUP NO	ACCESSORIES
PRICE	ARTICLE PRICE	5usd
LOCATION_ID SIDE INFO	DESCRIPTION	EXAMPLE
CITY_ID	CITY OF STORE	56
LONGITUDE	LONGITUDE	34.23
LATITUDE	LATITUDE	34.24
BRAND_ID	BRAND	12
OPENING_YEAR_ID	OPENING YEAR	123
OPENING_MONTH_ID	OPENING MONTH	92
OPENING_DAY_ID	OPENING DAY	97
OPENING_HOURS_MO-SU	HOURS OPEN MO-SU	12,,10
NO_OF_FLOORS	STORE NO. OF FLOORS	10
TOTAL_SALES_AREA	STORE AREA SIZE	1231SQM
SPECIAL_SALES_AREA	SPECIAL SALES AREA	789 sqm
TIME SIDE INFO	DESCRIPTION	EXAMPLE
YEAR	YEAR	2019
MONTH	MONTH	1

Table 5: Dataset description of Movielens

PROPERTY	UNIT	QUANTITY
RATINGS	COUNT	11880265
USERS	COUNT	138493
MOVIE_ID	COUNT	10370
MOVIE_ID SIDE INFO	DESCRIPTION	EXAMPLE
genome_score_1	GENOME SCORE DIMENSION 1	0.345
:	:	:
genome_score_1000	GENOME SCORE DIMENSION 1000	0.1337
TIME SIDE INFO	DESCRIPTION	EXAMPLE
HOUR	HOUR RATINGS WAS GIVEN	12

PROPERTY	UNIT	QUANTITY
BOTTLES SOLD	COUNT	3036063
UNIQUE STORE_LOCATION_ID'S	COUNT	3476
UNIQUE ITEM_ID'S	COUNT	4542
ITEM_ID SIDE INFO	DESCRIPTION	EXAMPLE
CATEGORY	TYPE OF ALCOHOL	IRISH WHISKEY
PACK	SIZE OF PACKAGE	6
BOTTLE VOLUME (ML)	BOTTLE VOLUME	750
STATE BOTTLE COST	COST FOR RETAILER TO BUY	4usd
STATE BOTTLE RETAIL	RETAIL PRICE	5usd
STORE_LOCATION_ID SIDE INFO	DESCRIPTION	EXAMPLE
CITY_ID	CITY OF STORE	56
LONGITUDE	LONGITUDE	34.23
LATITUDE	LATITUDE	34.24
COUNTY	COUNTY	SHELBY
STORE_NUMBER	STORE NUMBER	12
ZIP CODE	ZIP CODE	157
TIME SIDE INFO	DESCRIPTION	EXAMPLE
YEAR	YEAR	2019
MONTH	MONTH	1

Table 6: Dataset description of Iowa alcohol sales

Our models are generally searched over the configurations described in table 7.

Property	Range/Choices
$batch size^{3}$	[0.01,0.1]
learning rate	$\{1e-3, 1e-2, 1e-1\}$
\mathbf{R}^4	[5,70]
λ_p	[0,1]
λ'_p	[0,1]
kernel choice	${\rm rbf, matern \ 0.5, matern \ 1.5, matern \ 2.5}$

Table 7

For exact details we refer to the code base.

B.1.1 LightGBM hyperparameters

We provide hyperparameters for LightGBM in table 8

 $^{^{4\,}}$ The upper bound varies for each dataset, as memory limitation changes with dataset

 $^{^4\,}$ Batch size expressed as a proportion of total training data examples. As an example our smallest batch size use 1% of the training data as the batch size.

Property	Range/Choices
num leaves	[7,4095]
learning rate	$[\exp(-5), \exp(-2.3)]$
min data in leaf	[10,30]
min sum hessian in leaf	$[\exp(0), \exp(2.3)]$
bagging freq	[1,5]
λ_1	[0,10]
λ_2	[0,10]

Table 8

B.1.2 FFM hyperparameters

We provide hyperparameters for FFG in table 9

Property	Range/Choices
R	[2,20]
batch size	[1e-6,0.1]
learning rate	[0.05, 1.0]
λ	[0, 0.005]

Table 9

B.1.3 Linear regression hyperparameters

We provide hyperparameters for FFG in table $10\,$

Property	Range/Choices
batch size	[1e-6, 0.1]
learning rate	[0.05, 1.0]
λ	[0,1.0]

Table 10

B.2 Bayesian hyperparameters

We run all frequentist experiments for 20 epochs with 100 iterations for each epoch with 10 hyperparameter search iterations. We list the hyperparameters in table 11

Property	Range/Choices
batch size	[0.01,0.05]
learning rate	$\{1e-3, 1e-2, 1e-1\}$
R	[5,30]
σ_Y	[1e-3,100]
μ_p	[0,0]
μ'_p	[0,0]
$\begin{array}{c} \mu_p \\ \mu'_p \\ \sigma_p^2 \\ \sigma'_p \end{array}$	$[\exp(-1),\exp(3)]$
σ'_p	$\left[\exp(-1),\exp(3)\right]$
kernel choice	$\{rbf, matern 0.5, matern 1.5, matern 2.5\}$

Table 11

For exact details we refer to the code base.

C Derivation for weighted latent regression regularization term

$$\begin{split} &\sum_{r_{1}r_{2}} \|\mathbf{v}_{r}\|_{\mathcal{H}}^{2} = \sum_{r_{1}r_{2}} \langle \mathbf{v}_{r}, \mathbf{v}_{r} \rangle_{\mathcal{H}} \\ &= \sum_{r_{1}r_{2}} \sum_{\substack{n_{1},...,n_{q} \\ n_{1}'...,n_{q}'}} v_{r_{1}n_{1}...,n_{q}'} v_{r_{1}n_{1}'...n_{q}'r_{2}'} \prod_{q=1}^{Q} \delta_{\mathbf{x}_{n_{q}'}^{Q}} (\cdot) \prod_{q=1}^{Q} k(\cdot, \mathbf{x}_{n_{q}}^{Q}) \\ &\sum_{\substack{\bar{n},...,\bar{n}_{q} \\ \bar{n}_{1}'...,\bar{n}_{q}'}} v_{r_{1}\bar{n}_{1}...\bar{n}_{q}'r_{2}} v_{r_{1}\bar{n}_{1}'...\bar{n}_{q}'r_{2}'} \prod_{q=1}^{Q} \delta_{\mathbf{x}_{n_{q}'}^{Q}} (\cdot) \prod_{q=1}^{Q} k(\cdot, \mathbf{x}_{n_{q}}^{Q}) \\ &= \sum_{r_{1}r_{2}n_{1}...,n_{q}'} v_{r_{1}n_{1}'...,n_{q}'r_{2}}^{\prime} v_{r_{1}n_{1}'...n_{q}'r_{2}}^{2} v_{r_{1}n_{1}...n_{q}r_{2}} v_{r_{1}\bar{n}_{1}...\bar{n}_{q}r_{2}} \prod_{q=1}^{Q} k(\cdot, \mathbf{x}_{n_{q}}^{Q}) \\ &= \sum_{r_{1}r_{2}n_{1}...,n_{q}'} v_{r_{1}n_{1}'...,n_{q}'r_{2}}^{\prime} v_{r_{1}n_{1}...n_{q}r_{2}}^{2} v_{r_{1}n_{1}...n_{q}r_{2}} v_{r_{1}\bar{n}_{1}...\bar{n}_{q}r_{2}} \prod_{q=1}^{Q} k(\mathbf{x}_{n_{q}}^{Q}, \mathbf{x}_{n_{q}}^{Q}) \\ &= \sum_{r_{1}r_{2}n_{1}...,n_{q}'} v_{r_{1}n_{1}'...,n_{q}'r_{2}}^{\prime} v_{r_{1}n_{1}...n_{q}r_{2}} v_{r_{1}\bar{n}_{1}...\bar{n}_{q}r_{2}} \prod_{q=1}^{Q} k(\mathbf{x}_{n_{q}}^{Q}, \mathbf{x}_{n_{q}}^{Q}) \\ &= \sum_{r_{1}r_{2}n_{1}...,n_{q}'} \sum_{n_{1}'...,n_{q}'} v_{r_{1}n_{1}'...,n_{q}'r_{2}}^{\prime} v_{r_{1}n_{1}...n_{q}r_{2}} v_{r_{1}\bar{n}_{1}...\bar{n}_{q}r_{2}} \prod_{q=1}^{Q} k(\mathbf{x}_{n_{q}}^{Q}, \mathbf{x}_{n_{q}}^{Q}) \\ &= \operatorname{tr}\left(\left(\prod_{q=1}^{Q} \mathbf{V} \times_{q+1} \mathbf{K}^{q}\right)_{R_{1}\cdot R_{2} \times \prod_{q=1}^{Q} n_{q}} \cdot \left(\left(\prod_{q=1}^{Q} (\mathbf{V} \circ \mathbf{V}') \times_{q} \mathbf{1}_{n_{q} \times n_{q}} \right) \circ \mathbf{V} \right)_{R_{1}\cdot R_{2} \times \prod_{q=1}^{Q} n_{q}} \right) \\ &= \left(\left(\prod_{q=1}^{Q} \mathbf{V} \times_{q+1} \mathbf{K}^{q}\right) \circ \left(\left(\prod_{q=1}^{Q} (\mathbf{V} \circ \mathbf{V}') \times_{q} \mathbf{1}_{n_{q} \times n_{q}} \right) \circ \mathbf{V} \right) \right)_{++} \end{aligned} \right)$$

26

C.1 RFF regularization term

The regularization term can similarly be generalized to

$$\sum_{r_{1}r_{2}} \|\mathbf{v}_{r}\|_{\mathcal{H}}^{2} = \sum_{r_{1}r_{2}} \sum_{\substack{n_{1},\dots,n_{q} \\ n_{1}',\dots,n_{q}'}} v'_{r_{1}n'_{1},\dots,n'_{q}} v'_{r_{1}n'_{1},\dots,n'_{q}r_{2}} v_{r_{1}n_{1}\dots,n_{q}r_{2}} v_{r_{1}\bar{n}_{1}\dots\bar{n}_{q}r_{2}} \prod_{q=1}^{Q} k(\mathbf{x}_{n_{q}}^{Q}, \mathbf{x}_{\bar{n}_{q}}^{Q})$$

$$\approx \sum_{\substack{r_{1}r_{2}n_{1}\dots,n_{q} \\ n'_{1}\dots,n'_{q}}} \sum_{\substack{n'_{1}\dots,n'_{q} \\ \bar{n}_{1}\dots,n'_{q}}} v'_{r_{1}n'_{1},\dots,n'_{q}r_{2}} u^{2} \prod_{q=1}^{Q} (v_{r_{1}n_{1}\dots,n_{q}r_{2}}\phi(\mathbf{x}_{n_{q}}^{Q}))^{\top} (v_{r_{1}\bar{n}_{1}\dots\bar{n}_{q}r_{2}}\phi(\mathbf{x}_{\bar{n}_{q}}^{Q})) (49)$$

$$= \left((\prod_{q=1}^{Q} \mathbf{V} \times_{q+1} \Phi_{q} \times_{q} \Phi_{q}^{\top}) \circ \left((\prod_{q=1}^{Q} (\mathbf{V}' \circ \mathbf{V}') \times_{q} \mathbf{1}_{n_{q} \times n_{q}}) \circ \mathbf{V} \right) \right)_{++}$$

D Training procedure motivation

Consider a data matrix $\frac{\mathbf{X}}{\sigma} \in \mathbb{R}^{N \times d}$ where σ is a hyperparameter that controls the scaling of \mathbf{X} and a target $\mathbf{Y} \in \mathbb{R}^N$. Assume N is too large and we have to resort to first order stochastic gradient methods to approximate $\mu \in \mathbb{R}^d$ in our regression $\frac{\mathbf{X}}{\sigma}$) $\mu \approx \mathbf{Y}$. Exploiting autograd [17], together with ADAM [10] we can in practice optimize $\{\sigma, \mu\}$ simultaneously for each iteration. However doing this, we commit a fallacy as when updating $\mu_t = \mu_{t-1} - \frac{\partial \mathcal{L}(\sigma_{t-1}, \mu_{t-1})}{\partial \mu_{t-1}}$ and $\sigma_t = \sigma_{t-1} - \frac{\partial \mathcal{L}(\sigma_{t-1}, \mu_{t-1})}{\partial \sigma_{t-1}}$, we do not account for the mixed partial $\frac{\partial}{\partial \sigma_{t-1}} \frac{\partial \mathcal{L}(\sigma_{t-1}, \mu_{t-1})}{\partial \mu_{t-1}} \propto \frac{-1}{\sigma_{t-1}^3}$ assuming mean square error. Thus updating $\{\sigma, \mu\}$ simultaneously using first order derivatives would yield an update error for μ as the updating gradient does not adjust for the mixed partial $\frac{\partial}{\partial \sigma_{t-1}} \frac{\partial \mathcal{L}(\sigma_{t-1}, \mu_{t-1})}{\partial \mu_{t-1}}$ when σ is being updated at the same time. This scenario extends almost one-to-one for KFT, as we would commit a similar fallacy by updating all parameters at once. Hence we take an EM-approach when updating $l_p, \mathbf{V}_p, \mathbf{V}'_p$.

$\mathrm{E}~\mathbb{E}_q[\mathrm{log}p(y_{i_1,...,i_P}|\mathrm{V}_1,...,\mathrm{V}_p)]$ derivations

E.1 Regression

E.1.1 Weighted Latent regression

Assuming that σ_y is a constant hyperparameter. We first have that

$$\mathbb{E}_{q}[\log p(y_{i_{1},...,i_{P}} | \mathbf{V}_{1},...,\mathbf{V}_{p},\mathbf{V}_{1}',...,\mathbf{V}_{p}')] \\ \propto \frac{1}{\sigma_{y}^{2}} \mathbb{E}_{q}[(y_{i_{1},...,i_{P}} - \sum_{\substack{r_{1},...,r_{P} \\ i_{1}',...,i_{P}' \\ i_{1}'',...,i_{P}'}} \prod_{\substack{r_{1},...,r_{P} \\ i_{1}'',...,i_{P}'}}^{P} \mathbb{E}_{q}[v_{r_{p}i_{p}'r_{p-1}}^{p} v_{r_{p}i_{p}'r_{p-1}}^{r} v_{r_{p}i_{p}'r_{p-1}}^{r} \sum_{\substack{k(\mathbf{x}_{i_{p}}^{p}, \mathbf{x}_{i_{p}}^{p})\delta_{\mathbf{x}_{i_{p}}^{p}}(\mathbf{x}_{i_{p}'}^{p})}}_{f(k,\delta)}]^{2}] \\ = \frac{1}{\sigma_{y}^{2}} \left(y_{i_{1},...,i_{P}}^{2} - 2y_{i_{1},...,i_{P}'} \sum_{\substack{r_{1},...,r_{P} \\ i_{1}',...,i_{P}'}} \prod_{\substack{r_{1},...,r_{P} \\ i_{1}'',...,i_{P}'}}^{P} \mathbb{E}_{q}[v_{r_{p}j_{p}'q_{p-1}}^{r} v_{r_{p}i_{p}'r_{p-1}}^{r}] \mathbb{E}_{q}[v_{r_{p}i_{p}'r_{p-1}}] \mathbb{E}_{q}[v_{r_{p}j_{p}'q_{p-1}}]f(k,\delta) \\ + \sum_{\substack{r_{1},...,r_{P} \\ i_{1}',...,i_{P}'}} \prod_{\substack{i_{1}',...,i_{P}' \\ i_{1}',...,i_{P}'}}^{P} \mathbb{E}_{q}[v_{q_{p}j_{p}'q_{p-1}}^{r} v_{r_{p}i_{p}'r_{p-1}}^{r}] \mathbb{E}_{q}[v_{r_{p}i_{p}'r_{p-1}}^{r} v_{q_{p}j_{p}'q_{p-1}}] \\ k(\mathbf{x}_{i_{p}}^{p}, \mathbf{x}_{i_{p}}^{p})\delta_{\mathbf{x}_{i_{p}}^{p}}(\mathbf{x}_{i_{p}'}^{p})\delta_{\mathbf{x}_{i_{p}}^{p}}(\mathbf{x}_{j_{p}'}^{p})} \right)$$

$$(50)$$

Our goal is to find the corresponding tensor operations of the sum terms.

Univariate meanfield We first have that

 $\mathbb{E}_{q}[v_{r_{p}i'_{p}r_{p-1}}v_{q_{p}j'_{p}q_{p-1}}] = \mu_{r_{p}i'_{p}r_{p-1}}\mu_{q_{p}j'_{p}q_{p-1}} + \delta_{r_{p}}(q_{p})\delta_{r_{p-1}}(q_{p-1})\delta_{i'_{p}}(j'_{p})\sigma^{2}_{r_{p}i'_{p}r_{p-1}}$ (51)

Then the last term is can be written as

$$\Longrightarrow \sum_{\substack{r_{1},\dots,r_{p} \\ i_{1}^{\prime},\dots,i_{p}^{\prime} \\ q_{1}^{\prime},\dots,q_{p}^{\prime} \\ q_{1}^{\prime},\dots,q_{p}^{\prime} \\ q_{1}^{\prime},\dots,q_{p}^{\prime} \\ q_{1}^{\prime},\dots,q_{p}^{\prime} \\ = \sum \prod_{p=1}^{P} (\mu_{qp}^{\prime} \mu_{qp-1} \mu_{rp}^{\prime} \mu_{rp+1}^{\prime} + \delta_{rp}(q_{p}) \delta_{rp-1}(q_{p-1}) \sigma_{rp}^{\prime 2} \mu_{rp-1}) (\mu_{qp} j_{p}^{\prime} q_{p-1} \mu_{rp} i_{p}^{\prime} r_{p-1} + \delta_{rp}(q_{p}) \delta_{rp-1}(q_{p-1}) \sigma_{rp}^{\prime 2} \mu_{rp}^{\prime}) (\mu_{qp} j_{p}^{\prime} q_{p-1} \mu_{rp} i_{p}^{\prime} r_{p-1} + \delta_{rp}(q_{p}) \delta_{rp-1}(q_{p-1}) \delta_{i_{p}^{\prime}}(j_{p}^{\prime}) \sigma_{rp}^{2} \mu_{rp}^{\prime} \mu_{rp}^{\prime}) k(\mathbf{x}_{p}^{p}, \mathbf{x}_{p}^{p}) \\ = \sum \prod_{p=1}^{P} (\mu_{qp}^{\prime} \mu_{qp-1} \mu_{rp}^{\prime} \mu_{rp}^{\prime} p_{rp-1} \mu_{qp} j_{p}^{\prime} q_{p-1} \mu_{rp} i_{p}^{\prime} r_{p-1}) k(\mathbf{x}_{p}^{p}, \mathbf{x}_{p}^{p}) k(\mathbf{x}_{p}^{p}, \mathbf{x}_{p}^{p}) \\ = \sum \prod_{p=1}^{P} \mu_{qp}^{\prime} \mu_{qp-1} \mu_{rp}^{\prime} \mu_{rp-1} \mu_{qp} j_{p}^{\prime} q_{p-1} \mu_{rp} i_{p}^{\prime} r_{p-1} k(\mathbf{x}_{p}^{p}, \mathbf{x}_{p}^{p}) k(\mathbf{x}_{p}^{p}, \mathbf{x}_{p}^{p}) \\ + \sum_{\substack{r_{1},\dots,r_{p} \\ i_{1}^{\prime},\dots,i_{p}^{\prime}} \prod_{q=1}^{P} \sigma_{rp}^{\prime 2} \mu_{rp}^{\prime} \mu_{rp}^{\prime} \mu_{rp-1} \mu_{rp} i_{p}^{\prime} r_{p-1} k(\mathbf{x}_{p}^{p}, \mathbf{x}_{p}^{p})^{2} \\ + \sum_{\substack{r_{1},\dots,r_{p} \\ i_{1}^{\prime},\dots,i_{p}^{\prime}}} \prod_{q=1}^{P} \sigma_{rp}^{\prime} \mu_{rp}^{\prime} \mu_{rp}^{\prime} \mu_{rp}^{\prime} \mu_{rp-1} \mu_{rp} i_{p}^{\prime} r_{p-1} k(\mathbf{x}_{p}^{p}, \mathbf{x}_{p}^{p})^{2} \\ + \sum_{\substack{r_{1},\dots,r_{p} \\ i_{1}^{\prime},\dots,i_{p}^{\prime}}} \prod_{q=1}^{P} \sigma_{rp}^{\prime} \mu_{rp}^{\prime} \mu_{rp}^{\prime} \mu_{rp-1} \mu_{rp}^{\prime} \mu_{rp}$$

$$\Leftrightarrow \left(\prod_{p}^{P} \times_{-1} \mathbf{M}_{p}^{\prime} \circ (\mathbf{M}_{p} \times_{2} \mathbf{K}^{p})\right)^{2} + \left(\prod_{p}^{P} \times_{-1} \Sigma_{p}^{\prime} \circ (\Sigma_{p} \times_{2} (\mathbf{K}^{p})^{2})\right) + \left(\prod_{p}^{P} \times_{-1} (\Sigma_{p}^{\prime} \circ (\mathbf{M}_{p} \times_{2} \mathbf{K}^{p})^{2})\right) + \left(\prod_{p}^{P} \times_{-1} \mathbf{M}_{p}^{\prime 2} \circ (\Sigma_{p} \times_{2} (\mathbf{K}^{p})^{2})\right)$$

$$(53)$$

Where $\mathbf{M}'_p, \mathbf{M}$ and Σ', Σ correspond to the tensors containing the variational parameters $\mu'_{r_p i_p r_{p-1}}, \mu_{r_p i_p r_{p-1}}$ and $\sigma'^2_{r_p i_p r_{p-1}}, \sigma^2_{r_p i_p r_{p-1}}$ respectively. For the case of RFF's in dual space, we approximate $\Sigma_p \times_2 (\mathbf{K}^p)^2 \approx \Sigma_p \times_2 (\Phi_p \bullet \Phi_p)^\top \times_2 (\Phi_p \bullet \Phi_p)$, where \bullet is the transposed Khatri-Rao product. It should further be noted that any square term, means element wise squaring. With the middle term given by

$$2\mathbf{Y} \circ \left(\prod_{p=1}^{P} \times_{-1} (\mathbf{M}'_{p} \circ (\mathbf{M}_{p} \times_{2} \mathbf{K}^{p})) \right)$$
(54)

the full reconstruction term is expressed as:

$$\mathbb{E}_{q}[\log p(y_{i_{1},...,i_{P}} | \mathbf{V}_{1},...,\mathbf{V}_{p},\mathbf{V}_{1}',...,\mathbf{V}_{p}')] \propto \\
\frac{1}{\sigma_{y}^{2}} \left[\mathbf{Y}^{2} - 2\mathbf{Y} \circ \left(\prod_{p=1}^{P} \times_{-1} (\mathbf{M}_{p}' \circ (\mathbf{M}_{p} \times_{2} \mathbf{K}^{p})) \right) + \left(\prod_{p}^{P} \times_{-1} \mathbf{M}_{p}' \circ (\mathbf{M}_{p} \times_{2} \mathbf{K}^{p}) \right)^{2} \\
+ \left(\prod_{p}^{P} \times_{-1} \Sigma_{p}' \circ (\Sigma_{p} \times_{2} (\mathbf{K}^{p})^{2}) \right) + \left(\prod_{p}^{P} \times_{-1} (\Sigma_{p}' \circ ((\mathbf{M}_{p} \times_{2} \mathbf{K}^{p})^{2}) \right) \\
+ \left(\prod_{p}^{P} \times_{-1} \mathbf{M}_{p}'^{2} \circ (\Sigma_{p} \times_{2} (\mathbf{K}^{p})^{2}) \right) \right]$$
(55)

 $Multivariate\ meanfield\$ Similarly first observe that

$$\mathbb{E}_{q}[v_{r_{p}i'_{p}r_{p-1}}v_{q_{p}j'_{p}q_{p-1}}] = \mu_{r_{p}i'_{p}r_{p-1}}\mu_{q_{p}j'_{p}q_{p-1}} + \delta_{r_{p}}(q_{p})\delta_{r_{p-1}}(q_{p-1})\sigma_{i'_{p}}\sigma_{j'_{p}}.$$
 (56)

It then follows that the third term is calculated as

$$\begin{split} &\sum_{p=1}^{P} \left(\mu'_{qpi_{p}q_{p-1}} \mu'_{r_{p}i_{p}r_{p-1}} + \delta_{r_{p}}(q_{p}) \delta_{r_{p-1}}(q_{p-1}) \sigma'^{2}_{r_{p}i_{p}r_{p-1}} \right) \\ &(\mu_{qpj'_{p}q_{p-1}} \mu_{r_{p}i'_{p}r_{p-1}} + \delta_{r_{p}}(q_{p}) \delta_{r_{p-1}}(q_{p-1}) \sigma_{i'_{p}} \sigma_{j'_{p}}) k(\mathbf{x}^{p}_{i_{p}}, \mathbf{x}^{p}_{j_{p}}) k(\mathbf{x}^{p}_{i_{p}}, \mathbf{x}^{p}_{j_{p}}) \\ &= \sum_{p=1}^{P} \prod_{p=1}^{P} \mu'_{qpi_{p}q_{p-1}} \mu'_{r_{p}i_{p}r_{p-1}} \mu_{qpj'_{p}q_{p-1}} \mu_{r_{p}i'_{p}r_{p-1}} k(\mathbf{x}^{p}_{i_{p}}, \mathbf{x}^{p}_{i_{p}}) k(\mathbf{x}^{p}_{i_{p}}, \mathbf{x}^{p}_{j_{p}}) \\ &+ \sum_{\substack{r_{1}, \dots, r_{p}, p=1\\ i_{1}, \dots, i_{p}}} \prod_{p=1}^{P} \sigma'^{2}_{r_{p}i_{p}r_{p-1}} \sigma_{i'_{p}} \sigma_{j'_{p}} k(\mathbf{x}^{p}_{i_{p}}, \mathbf{x}^{p}_{i_{p}}) k(\mathbf{x}^{p}_{i_{p}}, \mathbf{x}^{p}_{j'_{p}}) \\ &+ \sum_{\substack{r_{1}, \dots, r_{p}, p=1\\ i_{1}, \dots, i_{p}}} \prod_{p=1}^{P} \sigma'^{2}_{r_{p}i_{p}r_{p-1}} \mu_{r_{p}i'_{p}r_{p-1}} k(\mathbf{x}^{p}_{i_{p}}, \mathbf{x}^{p}_{i'_{p}}) k(\mathbf{x}^{p}_{i_{p}}, \mathbf{x}^{p}_{j'_{p}}) \\ &+ \sum_{\substack{r_{1}, \dots, r_{p}, p=1\\ i_{1}, \dots, i_{p}}} \prod_{p=1}^{P} \sigma'^{2}_{r_{p}i_{p}r_{p-1}} \mu_{r_{p}i'_{p}r_{p-1}} k(\mathbf{x}^{p}_{i_{p}}, \mathbf{x}^{p}_{i'_{p}}) k(\mathbf{x}^{p}_{i_{p}}, \mathbf{x}^{p}_{j'_{p}}) \\ &+ \sum_{\substack{r_{1}, \dots, r_{p}, p=1\\ i_{1}, \dots, i_{p}}} \prod_{p=1}^{P} \sigma_{i'_{p}} \sigma_{j'_{p}} \mu'^{2}_{r_{p}i_{p}r_{p-1}} k(\mathbf{x}^{p}_{i_{p}}, \mathbf{x}^{p}_{j'_{p}}) k(\mathbf{x}^{p}_{i_{p}}, \mathbf{x}^{p}_{j'_{p}}) \\ &+ \sum_{\substack{r_{1}, \dots, r_{p}, p=1\\ i_{1}, \dots, i_{p}}} \prod_{p=1}^{P} \sigma_{i'_{p}} \sigma_{j'_{p}} \mu'^{2}_{r_{p}i_{p}r_{p-1}} k(\mathbf{x}^{p}_{i_{p}}, \mathbf{x}^{p}_{i'_{p}}) k(\mathbf{x}^{p}_{i_{p}}, \mathbf{x}^{p}_{j'_{p}}) \\ &+ \sum_{\substack{r_{1}, \dots, r_{p}, p=1\\ i_{1}, \dots, i_{p}}} \prod_{p=1}^{P} \sigma_{i'_{p}} \sigma_{j'_{p}} \mu'^{2}_{r_{p}i_{p}r_{p-1}} k(\mathbf{x}^{p}_{i_{p}}, \mathbf{x}^{p}_{i'_{p}}) k(\mathbf{x}^{p}_{i_{p}}, \mathbf{x}^{p}_{j'_{p}}) \\ &+ \sum_{\substack{r_{1}, \dots, r_{p}, p=1\\ i_{j}, \dots, j_{p}}} \prod_{p=1}^{P} \sigma_{i'_{p}} \sigma_{j'_{p}} \mu'^{2}_{r_{p}i_{p}r_{p-1}} k(\mathbf{x}^{p}_{i_{p}}, \mathbf{x}^{p}_{i'_{p}}) k(\mathbf{x}^{p}_{i_{p}}, \mathbf{x}^{p}_{j'_{p}}) \\ &+ \sum_{\substack{r_{1}, \dots, r_{p}, p=1\\ i_{j}, \dots, i_{p}}} \prod_{p=1}^{P} \sigma_{i'_{p}} \sigma_{j'_{p}} \mu'^{2}_{r_{p}i_{p}r_{p-1}} k(\mathbf{x}^{p}_{i_{p}}, \mathbf{x}^{p}_{i'_{p}}) k(\mathbf{x}^{p}_{i_{p}}, \mathbf{x}^{p}_{j'_{p}}) k(\mathbf{x}^{p}_{i_{p}}, \mathbf{x$$

where $\Sigma_p = \mathbf{B}_p \mathbf{B}_p^T$, **1** denotes a constant one tensor with the same dimensions as Σ'_p , $\hat{\mathbf{1}} \in \mathbb{R}^{1 \times R}$ where R is the column dimension of \mathbf{B}_p , **I** the identity matrix and Σ'_p is the same as in the univariate case. For RFF's we have that

$$(\mathbf{K}^{p} \cdot \mathbf{B}_{p})^{2} \cdot \bar{\mathbf{1}} \approx ((\boldsymbol{\Phi}_{p} \cdot \boldsymbol{\Phi}_{p}^{\top}) \cdot \mathbf{B}_{p})^{2} \cdot \bar{\mathbf{1}} + \operatorname{vec}(D_{p}^{2}) = (\boldsymbol{\Phi}_{p} \cdot (\boldsymbol{\Phi}_{p}^{\top} \cdot \mathbf{B}_{p}))^{2} \cdot \bar{\mathbf{1}} + \operatorname{vec}(D_{p}^{2}).$$
(59)

As the middle term remains the same as in the univariate case our full reconstruction term is

$$\mathbb{E}_{q}[\log p(y_{i_{1},...,i_{P}}|\mathbf{V}_{1},...,\mathbf{V}_{p},\mathbf{V}_{1}',...,\mathbf{V}_{p}')] \propto \\
\frac{1}{\sigma_{y}^{2}} \left[\mathbf{Y}^{2} - 2\mathbf{Y} \circ \left(\prod_{p=1}^{P} \times_{-1} (\mathbf{M}_{p}' \circ (\mathbf{M}_{p} \times_{2} \mathbf{K}^{p})) \right) + \left(\prod_{p}^{P} \times_{-1} \mathbf{M}_{p}' \circ (\mathbf{M}_{p} \times_{2} \mathbf{K}^{p}) \right)^{2} \\
+ \left(\prod_{p}^{P} \times_{-1} \Sigma_{p}' \circ (\mathbf{1} \times_{2} \left(\mathbf{I} \cdot (\mathbf{K}^{p} \cdot \mathbf{B}_{p})^{2} \cdot \bar{\mathbf{I}}) \right) \right) \\
+ \left(\prod_{p}^{P} \times_{-1} (\Sigma_{p}' \circ (\mathbf{M}_{p} \times_{2} \mathbf{K}^{p})^{2}) \right) + \left(\prod_{p}^{P} \times_{-1} \mathbf{M}_{p}'^{2} \circ (\mathbf{1} \times_{2} \left(\mathbf{I} \cdot (\mathbf{K}^{p} \cdot \mathbf{B}_{p})^{2} \cdot \bar{\mathbf{I}}) \right) \right) \right] \tag{60}$$

E.1.2 Latent Scaling

Assuming that σ_y is a constant hyperparameter. We first have that

$$\begin{split} &\mathbb{E}_{q}[\log p(y_{i_{1},...,i_{P}} | \mathbf{V}_{1},...,\mathbf{V}_{p}, \mathbf{V}_{1}^{\prime},...,\mathbf{V}_{p}^{\prime})] \\ &\propto \frac{1}{\sigma_{y}^{2}} \mathbb{E}_{q}[(y_{i_{1},...,i_{P}} - (\sum_{s_{1},...,s_{P}} \prod_{p=1}^{P} v_{s_{p}i_{p}s_{p-1}}^{s_{p}} \sum_{\substack{r_{1},...,r_{P} \\ i_{1}^{\prime},...,i_{P}}} \prod_{p=1}^{P} v_{s_{p}i_{p}b_{p-1}}^{s_{p}}) + \sum_{s_{1},...,s_{P}} \prod_{p=1}^{P} \mathbb{E}_{q}[v_{s_{p}i_{p}s_{p-1}}^{s_{p}}] \sum_{\substack{r_{1},...,r_{P} \\ i_{1}^{\prime},...,i_{P}}} \prod_{p=1}^{P} \mathbb{E}_{q}[v_{b_{p}i_{p}b_{p-1}}^{s_{p}}]) + \sum_{\substack{s_{1},...,s_{P} \\ s_{p}i_{p}s_{p-1}}} \prod_{\substack{r_{1},...,r_{P} \\ i_{1}^{\prime},...,i_{P}}} \prod_{p=1}^{P} \mathbb{E}_{q}[v_{b_{p}i_{p}b_{p-1}}^{s_{p}}]) + \sum_{\substack{s_{1},...,s_{P} \\ s_{1}^{\prime},...,s_{P} \\ s_{1}^{\prime},...,s_{P}}} \prod_{p=1}^{P} \mathbb{E}_{q}[v_{b_{p}i_{p}b_{p-1}}^{s_{p}i_{p}s_{p-1}}]] + \sum_{\substack{s_{1},...,s_{P} \\ s_{1}^{\prime},...,s_{P} \\ s_{1}^{\prime},...,s_{P}$$

 $Univariate\ case$ $% 1000\ rms^{-1}$ For the univariate case, the squared component of the reconstruction term in the ELBO becomes

$$\begin{pmatrix} (\prod_{p=1}^{P} \times_{-1} \mathbf{M}_{p}^{s})^{2} + (\prod_{p=1}^{P} \times_{-1} \Sigma_{p}^{s}) \end{pmatrix} \circ \begin{pmatrix} (\prod_{p}^{P} \times_{-1} \mathbf{M}_{p} \times_{2} \mathbf{K}^{p})^{2} + \prod_{p=1}^{P} \times_{-1} \Sigma_{p} \times_{2} (\mathbf{K}^{p})^{2} \end{pmatrix} + 2(\prod_{p=1}^{P} \times_{-1} \mathbf{M}_{p}^{s}) \circ (\prod_{p=1}^{P} \times_{-1} \mathbf{M}_{p}^{b}) \circ (\prod_{p=1}^{P} \times_{-1} \mathbf{M}_{p} \times_{2} \mathbf{K}^{p}) + \begin{pmatrix} (\prod_{p=1}^{P} \times_{-1} \mathbf{M}_{p}^{b})^{2} + (\prod_{p=1}^{P} \times_{-1} \Sigma_{p}^{b}) \end{pmatrix}.$$

$$(62)$$

Too see this, we notice that all of the sums from the weighted latent regression case reappears here as well. The entire expression is given by

$$\begin{split} & \mathbb{E}_{q}[\log p(y_{i_{1},\ldots,i_{P}}|\mathbf{V}_{1},\ldots,\mathbf{V}_{p},\mathbf{V}_{1}',\ldots,\mathbf{V}_{p}')] \propto \\ & \frac{1}{\sigma_{y}^{2}} \left[\mathbf{Y}^{2} - 2\mathbf{Y} \circ \left(\prod_{p=1}^{P} (\mathbf{M}_{p}^{s} \circ (\mathbf{M}_{p} \times_{2} \mathbf{K}^{p}) + \mathbf{M}_{p}^{b}) \right) \\ & + \left((\prod_{p=1}^{P} \times_{-1} \mathbf{M}_{p}^{s})^{2} + (\prod_{p=1}^{P} \times_{-1} \Sigma_{p}^{s}) \right) \circ \left((\prod_{p}^{P} \times_{-1} \mathbf{M}_{p} \times_{2} \mathbf{K}^{p})^{2} + \prod_{p=1}^{P} \times_{-1} \Sigma_{p} \times_{2} (\mathbf{K}^{p})^{2} \right) \\ & + 2 (\prod_{p=1}^{P} \times_{-1} \mathbf{M}_{p}^{s}) \circ (\prod_{p=1}^{P} \times_{-1} \mathbf{M}_{p}^{b}) \circ (\prod_{p=1}^{P} \times_{-1} \mathbf{M}_{p} \times_{2} \mathbf{K}^{p}) + \left((\prod_{p=1}^{P} \times_{-1} \mathbf{M}_{p}^{b})^{2} + (\prod_{p=1}^{P} \times_{-1} \Sigma_{p}^{b}) \right) \right]. \end{split}$$

$$\tag{63}$$

Multivariate case For multivariate case

$$\begin{pmatrix} (\prod_{p=1}^{P} \times_{-1} \mathbf{M}_{p}^{s})^{2} + (\prod_{p=1}^{P} \times_{-1} \Sigma_{p}^{s}) \end{pmatrix} \circ \begin{pmatrix} (\prod_{p}^{P} \times_{-1} \mathbf{M}_{p} \times_{2} \mathbf{K}^{p})^{2} + \prod_{p=1}^{P} \times_{-1} (\mathbf{1} \times_{2} \left(\mathbf{I} \cdot (\mathbf{K}^{p} \cdot \mathbf{B}_{p})^{2} \cdot \bar{1} \right) \right) \end{pmatrix} + 2 (\prod_{p=1}^{P} \times_{-1} \mathbf{M}_{p}^{s}) \circ (\prod_{p=1}^{P} \times_{-1} \mathbf{M}_{p}^{b}) \circ (\prod_{p=1}^{P} \times_{-1} \mathbf{M}_{p} \times_{2} \mathbf{K}^{p}) + \begin{pmatrix} (\prod_{p=1}^{P} \times_{-1} \mathbf{M}_{p}^{b})^{2} + (\prod_{p=1}^{P} \times_{-1} \Sigma_{p}^{b}) \end{pmatrix}$$

$$(64)$$

Again, we notice that all of the sums from the weighted latent regression case reappears here as well. The full expression is given by

$$\mathbb{E}_{q}[\log p(y_{i_{1},...,i_{P}}|\mathbf{V}_{1},...,\mathbf{V}_{p},\mathbf{V}_{1}',...,\mathbf{V}_{p}')] \propto
\frac{1}{\sigma_{y}^{2}} \left[\mathbf{Y}^{2} - 2\mathbf{Y} \circ \left(\prod_{p=1}^{P} (\mathbf{M}_{p}^{s} \circ (\mathbf{M}_{p} \times_{2} \mathbf{K}^{p}) + \mathbf{M}_{p}^{b}) \right)
+ \left((\prod_{p=1}^{P} \times_{-1} \mathbf{M}_{p}^{s})^{2} + (\prod_{p=1}^{P} \times_{-1} \Sigma_{p}^{s}) \right) \circ \left((\prod_{p}^{P} \times_{-1} \mathbf{M}_{p} \times_{2} \mathbf{K}^{p})^{2} + \prod_{p=1}^{P} \times_{-1} (\mathbf{1} \times_{2} \left(\mathbf{I} \cdot (\mathbf{K}^{p} \cdot \mathbf{B}_{p})^{2} \cdot \overline{\mathbf{I}}) \right) \right)
+ 2 (\prod_{p=1}^{P} \times_{-1} \mathbf{M}_{p}^{s}) \circ (\prod_{p=1}^{P} \times_{-1} \mathbf{M}_{p}^{b}) \circ (\prod_{p=1}^{P} \times_{-1} \mathbf{M}_{p} \times_{2} \mathbf{K}^{p}) + \left((\prod_{p=1}^{P} \times_{-1} \mathbf{M}_{p}^{b})^{2} + (\prod_{p=1}^{P} \times_{-1} \Sigma_{p}^{b}) \right) \right]$$
(65)