ENHANCING FEATURE INVARIANCE WITH LEARNED IMAGE TRANSFORMATIONS FOR IMAGE RETRIEVAL

Osman Tursun, Simon Denman, Sridha Sridharan and Clinton Fookes Image and Video Lab, Queensland University of Technology, Queensland, Australia

ABSTRACT

Off-the-shelf convolutional neural network features achieve state-of-the-art results in many image retrieval tasks. However, their invariance is pre-defined by the network architecture and training data. In this work, we propose using features aggregated from transformed images to increase the invariance of off-the-shelf features without fine-tuning or modifying the network. We learn an ensemble of beneficial image transformations through reinforcement learning in an efficient way. Experiment results show the learned ensemble of transformations is effective and transferable.

Index Terms— image retrieval, feature fusion, transform invariance, reinforcement learning

1. INTRODUCTION

The internal activations of convolutional neural networks (CNNs) pre-trained on ImageNet have shown astounding results on various object retrieval tasks [1, 2, 3]. Such activations are termed off-the-shelf CNN features and compared to conventional hand-crafted features, they are more discriminative, compact and accessible. To this end, off-the-shelf CNN features are widely used for object retrieval over or with conventional hand-crafted features.

However, un-altered off-the-shelf features are not sufficiently robust to adapt to variations including changes in scale, illumination, orientation, color, contrast, deformations, and background clutter [4, 5]. Thus image retrieval using such features can fail when these challenges present, as unaltered off-the-shelf features have no in-built invariances besides translational invariance. This is due to these networks being predominately trained with natural images and light data-augmentation. For example, Resnet [6] was trained with only the simple data augmentations of random-crops and horizontal flips. Therefore, off-the-shelf features are not scale, rotation or contrast invariant. However, transform invariant features are desireable for challenging object retrieval tasks.

Many methods have been proposed to enhance the transform invariance of CNN features for classification and recognition. Those methods incorporate transform invariance either via special structures or data augmentation, or both. Feature extraction modules (*i.e.*, spatial transformer [7], transform capsules [8], and multi-columns [9]), special filters (*i.e.*, deformable filters [10], transformed filters [11, 12] and special pooling [5, 11, 13]) are types of neural structures to improve the transform invariance of neural networks. Generally, these models require training or are only valid for certain datasets or transformations (*i.e.*, scale or rotation), and so lack generality. By comparison, data augmentation is a simple but effective way to achieve transform invariance as only extra transformations on input images are necessary at the training or inference stage. This allows the generation of a more robust descriptor from multiple transformed samples, and the cost of data augmentation can be minimised by parallelization.

In this work, we propose an ensemble approach that increases the invariance of off-the-shelf features by aggregating features extracted from augmented images. The ensemble of transformations increases the variance of off-the-shelf features without sacrificing their compactness and discriminability, which is the key to the approach. Random and heuristic searching are possible solutions to find the set of transformations, but are expensive and impractical. In this work, we applied a reinforcement learning based search to find the best ensemble of image transformations to extract invariant features for image retrieval with limited computational resources. To further speed up the search, we reused transformed features through caching. Our proposed reward function learns an ensemble of image transformations that increases both invariance and distinctiveness of features.

Our experimental results show the learned ensemble of image transformations increases the performance of off-thefeatures. The learned transformation demonstrates its transferability to off-the-shelf features from different pre-trained networks, and is applicable to various aggregation methods. We achieved the state-of-the-art MAP result on the challenging METU trademark dataset [14] with the learned ensemble of image transformations.

2. METHOD

In the following section, we first illustrate how to generate augmented features with a learned ensemble of image transformations, and then describe how an optimal ensemble of image transformations is learned.

Enhancing Feature Invariance with an Ensemble of Image Transformations An augmented feature $\hat{\mathbf{f}}(I)$ of im-

age I is generated by aggregating features extracted from transformed variants of I. The features used for aggregation are extracted using the following feature extraction protocol used by recent studies [15, 16, 17]. Consider $f_i(I)$ to be the extracted features from the *i*th layer of a CNN when I is an input. The *i*th layer can be a convolutional or fullyconnected layer. If the *i*th layer is a convolutional layer, $f_i(I)$ is a 3D tensor of width W, height H, and channels C. The extracted feature is transformed into a 1D vector by reshaping or aggregating. Conventionally, an aggregation process such as channel-wise max pooling (MAC) [18] or sum pooling (SPoC) [15] is applied to $f_i(I)$ to obtain a compact feature. Further, post-processing operations such as PCA whitening and normalization are also applicable. In this work, aggregation and L2 normalization are applied to the feature $f_i(I)$, which we will denote $\hat{f}_i(I)$.

Let t_j represent the *j*th type of image transformation, and $T = \{t_j | 1 \le j \le n\}$ is an ensemble of *n* transformations. The ensemble of features $F^{(T)}$ extracted from image *I* by applying the transforms *T* is given by,

$$F^{(T)} = \{ \hat{f}_i(t_j(I)) | 1 \le j \le n \}.$$
(1)

In this work, the final augmented feature $\hat{\mathbf{f}}(I)$ is generated through a sum aggregation of $F^{(T)}$,

$$\hat{\mathbf{f}}(I) = \sum F^{(T)} = \sum_{j=1}^{n} \hat{f}_i(t_j(I)).$$
(2)

Finally, $\hat{\mathbf{f}}(I)$ is L2 normalized, and can be compared to other features using the Euclidean distance.

In this work, the feature extraction during both training and inference follows the same aforementioned protocol. In experiments, the last activation layer of the Conv5 block of VGG16 [19] is aggregated with MAC [1] and used as training features. Note that the input image size is 224×224 except for images transformed with the Resize operation.

Learning an Ensemble of Image Transformations Finding the best ensemble of image transformations for offthe-shelf feature augmentation can be formulated as a discrete search problem. Inspired from the work by Cubuk *et al.* [20], we used a RNN controller to find the best policy, S, which includes N learned image transformations, which comprises the transformation operations and their corresponding magnitudes. The controller is updated with the reward, R, achieved by the policy, S. An overview of this process is given in Fig. 1.

Similar to Cubuk *et al.* [20], we used a collection of image transformations within in PIL¹, and add two new operations: resize and horizontal-flip. The ensemble of transformations includes the following 16 transformations: *Resize, Rotate, ShearX, ShearY, TranslateX, TranslateY, AutoContrast, Invert, Equalize, Solarize, Posterize, Contrast, Color, Brightness, Sharpness and Horizontal-flip.* We used the same operation magnitude ranges suggested by [20], except for Resize,

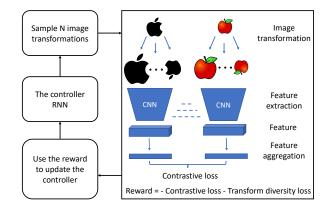


Fig. 1: The proposed scheme for searching for image transformations to enhance off-the-shelf CNN feature invariance for image retrieval. A RNN is used to search an ensemble of image transformations, and images are transformed with the selected transformations before feature extraction. Extracted features are aggregated to caclulate the contrastive loss. The reward is the negative sum of contrastive loss based on the similarity distances and the proposed transform diversity loss. Finally, the reward is used to update the controller.

Rotate. The magnitude range of the Resize operations is from 64 to 352 (width and height of input images are set to same size). The range of the Rotate operation is $-\pi$ to π radians. The range of magnitudes are discretized into 10 values. To this end, if we sample N image transformations, the search space would be $(16 * 10)^N$. In this work, N is set to 8.

The reward function is designed to help the controller to find an ensemble of image transformations that will increase the invariance and distinctiveness of augmented features.

Distinctive features for image retrieval will keep similar images close and dissimilar images distant. To this end, we applied the contrastive loss [21] in Equation 3, which is widely used for metric learning to measure the distinctiveness of features,

$$L(f(i), f(j)) = \frac{1}{2} \|f(i) - f(j)\| * Y(i, j) + \frac{1}{2} max\{0, \tau - \|f(i) - f(j)\|\} * Y(i, j), \quad (3)$$

where *i* and *j* are a pair of images. If they are similar, Y(i, j) is 1, otherwise 0. τ is the margin, and is set to 0.7 in this work.

As shown in Fig. 1, augmented features are extracted for all similar and dissimilar image pairs from the training dataset with a Siamese network. The sum of contrastive loss, L_{Con} , is given by,

$$L_{Con} = \sum_{i=1}^{N} L(\mathbf{\hat{f}}(I'_i), \mathbf{\hat{f}}(I''_i)).$$

$$\tag{4}$$

Generating features that offer multiple invariances is the main aim of this work. To this end, the ensemble of image

¹https://pillow.readthedocs.io/en/stable/

transformations should be as diverse as possible. Additionally, we found an ensemble of diverse transformations is less likely to overfit. To increase the diversity of an image transformation ensemble, we penalised the controller when the diversity of an ensemble is low. We calculated the diversity loss L_{Div} based on the number of unique image transformations U(S) and the number of types of transform operations T(S)in the policy S using,

$$L_{Div} = \alpha (1 - \frac{U(S)}{N}) + \beta (1 - \frac{T(S)}{N}),$$
 (5)

where α and β are set to 0.1 and 0.05. When the policy S is composed of all unique transformations, L_{Div} is zero. When the policy S is made of one type of transformation, L_{Div} is close to $\alpha + \beta$.

The final reward R is equal to $-(L_{Con} + \lambda L_{Div})$, and λ is set to 1 in our experiments.

Accelerated Training via Caching Compared to other works *i.e.*, neural architecture search (NAS) [20, 22], one iteration of the proposed method takes a comparatively very small amount of time as the feature extraction network is not trained. However, to further speed up the process, we cache features from previous iterations such that features are extracted only once for each transformation. This simple approach accelerates the whole training process by a factor of 100. With a GeForce GTX 1080 graphic card, a single training iteration takes around 3 - 5 seconds on our training dataset.

Training the Controller We optimised the controller with the Proximal Policy Optimisation algorithm [23], inspired by [20, 22]. The controller is a one-layer LSTM [24] with 100 hidden units and $2 \times N$ softmax predictions for transformations and their corresponding magnitudes. The controller is trained with a learning rate 10^{-5} . In total, the controller samples about 20,000 policies. The best policy which achieves the highest reward is selected for inference.

3. EXPERIMENT

3.1. Datasets and Evaluation Metrics

We trained and tested the proposed method on trademark image datasets. Compared to other natural image datasets such as the Oxford dataset [25], trademark datasets contain more image transformations such as rotation, contrast, color, etc.

We selected the NPU trademark dataset [26] as the training dataset, and the METU dataset [14] as the testing dataset. NPU is a small dataset that includes 317 similar trademark groups and each group contains at least two similar trademarks. In comparison, the METU dataset includes nearly 1 million trademarks. 3,237 similar pairs and 4,051 dissimilar pairs are created with NPU dataset trademarks (two trademarks are similar if they are in the same group, otherwise vice-versa). Example similar and dissimilar pairs are shown in Fig. 2.



Fig. 2: Examples of similar and dissimilar pairs. (a-b) are similar pairs, while (c-d) are dissimilar pairs.

We adopted two evaluation metrics, *mean average precision* and *normalized average rank*, which are widely used in related literature [2, 4, 14, 27]. Both are calculated using ranking positions obtained by sorting the image to query similarity distance in descending order. Note the MAP value is calculated using the top 100 ranking results.

3.2. Results and Analysis

We selected the policy with the highest reward from all policies sampled by the controller trained on the NPU dataset for our evaluation and ablation studies. The policy is: *TranslateX: 1, Brightness: 1, ShearX: 1, Rotate: 10, TranslateY: 1, Resize: 1, Equalize: 1, Solarize: 3.* The visualised policy with a sample image is shown in Fig. 3.

Network Transferability We tested the policy with several ImageNet pre-trained networks including VGG16 [19], ResNet [6], DenseNet121 [28] and AlexNet [29]. All pre-trained models are from TorchVision ², except for VGG16 which is from Caffe model zoo ³. The feature extraction layers and results are shown in Table 1. With the learned policy, MAP@100 results of all networks are improved, and ranking results of VGG16 and ResNet are improved significantly.

Aggregation Transferability Here, we tested the learned policy with other types of aggregation methods namely SPoC [15], GeM [16], CRoW [17] and R-MAC [13]. Features extracted from the last activation layer of Conv5 of VGG16 are used for implementing these aggregation methods. Hyperparameters used in these methods are similar to those in [16], except for R-MAC. The scale factor of R-MAC is set to two, as a larger scale factor hurts its performance with the proposed method.

From the results shown in Table 2, we can see MAP@100 results of all aggregation methods are improved, and rank results are improved for all except for SPoC.

Useful Image Transformations To figure out which transformations are beneficial for image retrieval, we count the number of image transformations in the 100 policies which have the highest rewards. The statistics are shown in Fig. 4. Resize, Rotate and Solarize operations are the most frequently occurring image transformations. With these transformations, the augmented features gain certain scale, rotation and domain invariance. On the contrary, AutoContrast, Posterize, Horizontal-flip and Brightness operations

²https://pytorch.org/docs/stable/torchvision/models.html ³https://caffe.berkeleyvision.org/model_zoo.html

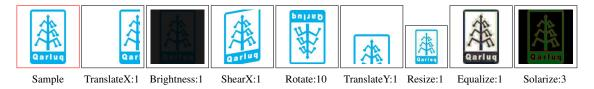


Fig. 3: Visualisation of the sampled ensemble of image transformations with a sample image. Under each transformed image, the applied image transformation and magnitude are written.

Table 1: Results of off-the-shelf features from ImageNet pretrained models with/without learned image transformations. Results of learned image transformations are highlighted in bold if improved, and otherwise are blue. Feature extraction layers and their feature size are indicated with *italic* text.

Networks	MAP ↑	Rank ↓	
VGG16 [19]	21.4	0.113 ± 0.180	
Conv5 (512)	22.4	$\boldsymbol{0.096 \pm 0.165}$	
ResNet50 [6]	22.1	0.151 ± 0.185	
Pool4 (1024)	23.3	0.121 ± 0.180	
DenseNet121 [28]	21.5	0.840 ± 0.151	
DenseBlock4 (1024)	22.4	0.840 ± 0.160	
AlexNet [29]	18.2	0.115 ± 0.159	
Conv5 (256)	19.2	0.122 ± 0.170	

Table 2: Results of aggregated off-the-shelf featureswith/without learned image transformations. Results oflearned image transformations are highlighted in bold if improved, otherwise are in blue. Features are extracted from theConv5 layer of VGG16.

Method	MAP ↑	Rank ↓	
MAC (512) [19, 15]	21.4	0.113 ± 0.180	
MAC (512) [18, 15]	22.4	$\boldsymbol{0.096 \pm 0.165}$	
SPoC + PCAw (256) [15]	18.7	0.114 ± 0.121	
	21.2	0.122 ± 0.168	
GeM (512) [16]	21.1	0.134 ± 0.201	
	22.0	$\boldsymbol{0.115 \pm 0.189}$	
CRoW + PCAw (256) [17]	18.8	0.107 ± 0.117	
	21.6	$\boldsymbol{0.094 \pm 0.142}$	
P. MAC + PCA::: (256) [12]	20.4	0.089 ± 0.113	
R-MAC + PCAw (256) [13]	23.1	$\boldsymbol{0.071 \pm 0.130}$	

rarely appear.

Comparison with State-of-the-art Results In this work, we achieved state-of-the-art (SOTA) MAP@100 results on the METU trademark dataset as show in Table 3. We achieve these results by applying the learned ensemble of image transformations to the VGG16/Pool4 features aggregated with R-MAC. Note that without the learned ensemble of im-

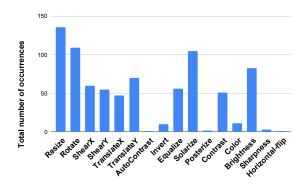


Fig. 4: The number of occurrences of image transformations in sampled policies with the 100 highest rewards.

age transformations, R-MAC with VGG16/Pool4 features achieved a MAP@100 score of 27.1, which also surpasses previous SOTA results. However, this demonstrates our method is also valid when applied to already high performing features.

 Table 3: Comparison with the previous state-of-the-art results on METU dataset.

Method	DIM↓	MAP ↑	$\mathbf{Rank}\downarrow$
Perez et al. [27]	4,096	-	0.047
ATR R-MAC [2]	256	25.7	0.063
ATR CAM MAC [2]	512	25.1	0.040
Ours	256	27.9	0.066

4. CONCLUSION

In this work, we applied a reinforcement learning approach to learn an ensemble of image transformations to enhance feature invariance for image retrieval efficiently and affordably. We proposed a reward function to increase invariance and distinctiveness of features aggregated from the learned transformations. It therefore not only improved the performance of off-the-shelf features used in the training stage, but it also demonstrated its transferability to features extracted with different networks and feature aggregation methods.

5. REFERENCES

- Ali Sharif Razavian, Hossein Azizpour, Josephine Sullivan, and Stefan Carlsson, "Cnn features off-the-shelf: an astounding baseline for recognition," in *CVPRW*, 2014.
- [2] O. Tursun, S. Denman, S. Sivapalan, S. Sridharan, C. Fookes, and S. Mau, "Component-based attention for large-scale trademark retrieval," *TIFS*, 2019.
- [3] Kien Nguyen, Clinton Fookes, Arun Ross, and Sridha Sridharan, "Iris recognition with off-the-shelf cnn features: A deep learning perspective," *IEEE Access*, 2017.
- [4] Cemal Aker, Osman Tursun, and Sinan Kalkan, "Analyzing deep features for trademark retrieval," in *SIU*, 2017.
- [5] Yunchao Gong, Liwei Wang, Ruiqi Guo, and Svetlana Lazebnik, "Multi-scale orderless pooling of deep convolutional activation features," in *ECCV*, 2014.
- [6] Kaiming He, Xiangyu Zhang, Shaoqing Ren, and Jian Sun, "Deep residual learning for image recognition," arXiv preprint arXiv:1512.03385, 2015.
- [7] Max Jaderberg, Karen Simonyan, Andrew Zisserman, et al., "Spatial transformer networks," in *NeurIPS*, 2015.
- [8] Geoffrey E Hinton, Alex Krizhevsky, and Sida D Wang, "Transforming auto-encoders," in *ICANN*, 2011.
- [9] Dan Ciregan, Ueli Meier, and Jürgen Schmidhuber, "Multi-column deep neural networks for image classification," in *CVPR*, 2012.
- [10] Jifeng Dai, Haozhi Qi, Yuwen Xiong, Yi Li, Guodong Zhang, Han Hu, and Yichen Wei, "Deformable convolutional networks," in *ICCV*, 2017.
- [11] Diego Marcos, Michele Volpi, and Devis Tuia, "Learning rotation invariant convolutional filters for texture classification," in *ICPR*, 2016.
- [12] Patrick Follmann and Tobias Bottger, "A rotationallyinvariant convolution module by feature map backrotation," in *WACV*, 2018.
- [13] Giorgos Tolias, Ronan Sicre, and Hervé Jégou, "Particular object retrieval with integral max-pooling of cnn activations," arXiv preprint arXiv:1511.05879, 2015.
- [14] Osman Tursun, Cemal Aker, and Sinan Kalkan, "A large-scale dataset and benchmark for similar trademark retrieval," *CoRR*, 2017.
- [15] Artem Babenko and Victor Lempitsky, "Aggregating local deep features for image retrieval," in *ICCV*, 2015.

- [16] Filip Radenović, Giorgos Tolias, and Ondřej Chum, "Fine-tuning cnn image retrieval with no human annotation," *PAMI*, 2018.
- [17] Yannis Kalantidis, Clayton Mellina, and Simon Osindero, "Cross-dimensional weighting for aggregated deep convolutional features," in *ECCV*, 2016.
- [18] Hossein Azizpour, Ali Sharif Razavian, Josephine Sullivan, Atsuto Maki, and Stefan Carlsson, "From generic to specific deep representations for visual recognition," in CVPRW, 2015.
- [19] Karen Simonyan and Andrew Zisserman, "Very deep convolutional networks for large-scale image recognition," *arXiv preprint arXiv:1409.1556*, 2014.
- [20] Ekin D Cubuk, Barret Zoph, Dandelion Mane, Vijay Vasudevan, and Quoc V Le, "Autoaugment: Learning augmentation strategies from data," in CVPR, 2019.
- [21] Sumit Chopra, Raia Hadsell, and Yann LeCun, "Learning a similarity metric discriminatively, with application to face verification," in *CVPR*, 2005.
- [22] Barret Zoph, Vijay Vasudevan, Jonathon Shlens, and Quoc V Le, "Learning transferable architectures for scalable image recognition," in *CVPR*, 2018.
- [23] John Schulman, Filip Wolski, Prafulla Dhariwal, Alec Radford, and Oleg Klimov, "Proximal policy optimization algorithms," *arXiv preprint arXiv:1707.06347*, 2017.
- [24] Sepp Hochreiter and Jürgen Schmidhuber, "Long shortterm memory," *Neural computation*, 1997.
- [25] James Philbin, Ondrej Chum, Michael Isard, Josef Sivic, and Andrew Zisserman, "Object retrieval with large vocabularies and fast spatial matching," in *CVPR*, 2007.
- [26] Tian Lan, Xiaoyi Feng, Zhaoqiang Xia, Shijie Pan, and Jinye Peng, "Similar trademark image retrieval integrating lbp and convolutional neural network," in *ICIGP*, 2017.
- [27] Claudio A Perez, Pablo A Estévez, Francisco J Galdames, Daniel A Schulz, Juan P Perez, Diego Bastías, and Daniel R Vilar, "Trademark image retrieval using a combination of deep convolutional neural networks," in *IJCNN*, 2018.
- [28] Gao Huang, Zhuang Liu, Laurens van der Maaten, and Kilian Q Weinberger, "Densely connected convolutional networks," in *CVPR*, 2017.
- [29] Alex Krizhevsky, Ilya Sutskever, and Geoffrey E Hinton, "Imagenet classification with deep convolutional neural networks," in *NeurIPS*, 2012.



Fig. 5: Comparison of Top 10 results of VGG16/Conv5 features (MAC pooling) with/without learned image transformations for the given queries shown in the far left column. The results with learned transformations are indicated with frames, which show more similar results as queries than results without learned transformations.



Fig. 6: Comparison of Top 10 results of ResNet/Pool4 features (MAC pooling) with/without learned image transformations for the given queries shown in the far left column. The results with learned transformations are indicated with frames, which show more similar results as queries than results without learned transformations.




Fig. 7: Comparison of Top 10 results of VGG16/Conv5 features (SPoC pooling) with/without learned image transformations for the given queries shown in the far left column. The results with learned transformations are indicated with frames, which show more similar results as queries than results without learned transformations.




Fig. 8: Comparison of Top 10 results of VGG16/Conv5 features (R-MAC pooling) with/without learned image transformations for the given queries shown in the far left column. The results with learned transformations are indicated with frames, which show more similar results as queries than results without learned transformations.



Fig. 9: Top 10 results of VGG16/Pool4 (R-MAC pooling) features with learned image transformations for the 10 queries shown in the far left column. The proposed method with VGG16/Pool4 (R-MAC pooling) features has achieved the state-of-the-art results in the METU trademark dataset.