'Why didn't you allocate this task to them?' Negotiation-Aware Explicable Task Allocation and Contrastive Explanation Generation

Zahra Zahedi¹, Sailik Sengupta^{2*} and Subbarao Kambhampati¹

¹SCAI, Arizona State University ²**a**WS AI Labs

zzahedi@asu.edu, sailiks@amazon.com, rao@asu.edu

Abstract

Task allocation is an important problem in multiagent systems. It becomes more challenging when the team-members are humans with imperfect knowledge about their teammates' costs and the overall performance metric. In this paper, we propose a centralized Artificial Intelligence Task Allocation (AITA) that simulates a negotiation and produces a negotiation-aware explicable task allocation. If a team-member is unhappy with the proposed allocation, we allow them to question the proposed allocation using a counterfactual. By using parts of the simulated negotiation, we are able to provide contrastive explanations that provide minimum information about other's cost to refute their foil. With human studies, we show that (1) the allocation proposed using our method appears fair to the majority, and (2) when a counterfactual is raised, explanations generated are easy to comprehend and convincing. Finally, we empirically study the effect of different kinds of incompleteness on the explanation-length and find that underestimation of a teammate's costs often increases it.

1 Introduction

Whether it be assigning teachers to classes [Kraus *et al.*, 2020], or employees (nurses) to tasks (wards/shifts) [Warner and Prawda, 1972], task allocation is essential for the smooth function of human-human teams. In the context of indivisible tasks, the goal of task allocation is to assign individual agents of a team to a subset of tasks such that a pre-defined set of metrics are optimized. When the cost-information about all the team members and a performance measure is known upfront, one can capture the trade-off between some notion of social welfare (such as fairness, envy-free, etc.) and team efficiency (or common rewards) [Bertsimas *et al.*, 2012]. In a distributed setting, agents may have to negotiate back-andforth to arrive at a final allocation [Saha and Sen, 2007]. In the negotiation, agents can either choose to accept an allocation proposed by other agents or reject it; upon rejection,

agents can propose an alternative allocation that is more profitable for them and, given their knowledge, still acceptable to others. While distributed negotiation-based allocations will at least keep the agents happy with their lot (since they got what they negotiated for), it tends to have two major drawbacks for human negotiators. First, an agent may not be fully aware of their teammates' costs and the performance metrics, resulting in the need for iteratively sharing cost information. Second, the process can be time-consuming and can increase the human's cognitive overload, leading to sub-optimal solutions. In contrast, a centralized allocation can be efficient, but will certainly be contested by disgruntled agents who, given their incomplete knowledge, may not consider it to be acceptable. Thus, a centralized system needs to be ready to provide the user with an explanation. As discussed in [Kraus et al., 2020], such explanations can aid in increasing people's satisfaction [Bradley and Sparks, 2009] and maintain the system's acceptability [Miller, 2018]. In a multi-agent environment such as task allocation, providing explanations is considered to be both important and a challenging problem [Kraus et al., 2020].

To address these challenges, we blend aspects of both the (centralized and distributed) approaches and propose AITA, an Artificial Intelligence-powered Task Allocator. Our system (1) uses a centralized allocation algorithm patterned after negotiation to come up with an allocation that explicitly accounts for the costs of the individual agents and overall performance, and (2) can provide contrastive explanation when a proposed allocation is contested using a counterfactual. We assume AITA is aware of all the individual costs and the overall performance costs.¹ Use of a negotiation-based mechanism for coming up with a negotiation-aware explicable allocation helps reuse the inference process to provide contrastive explanations. Our explanations have two desirable properties. First, the negotiation-tree based explanation by AITA has a graphical form that effectively distills relevant pieces from a large amount of information (see Figure 1); this is seen as a convenient way to explain information in multi-agent environments [Kraus et al., 2020]. Second, the explanation, given it is closely tied to the inference process, acts as a certificate

^{*}Work done while at Arizona State University.

¹The proposed methods work even when this assumption is relaxed and AITA's proposed allocation and explanation initiate a conversation to elicit human preferences that were not specified upfront. We plan to consider this longitudinal aspect in the future.

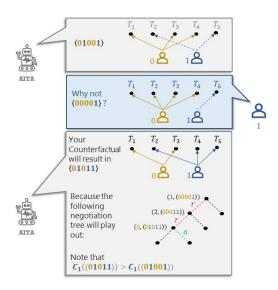


Figure 1: AI Task Allocator (AITA) comes up with a negotiation-aware explicable allocation (01001) for a set of two humans–0 and 1. In this allocation, human 0 is assigned tasks 1,3 and 4 and agent 1 is assigned tasks 2 and 5. A dissatisfied human 1 questions AITA with a counterfactual allocation (00001), where he/she just needs to do task 5 (they believe task 5 is much more difficult and will take similar effort compared to doing all the 4 others). AITA then explains why the original proposed allocation (i.e. (01001)) is better than the counterfactual allocation (i.e. (00001)). The graph of the negotiation tree can be given as a dialogue "if human 1 proposes the allocation $\langle 01001 \rangle$, it will be rejected and AITA will offer $\langle 00011 \rangle$, which will then be rejected and human 0 will propose a counter offer (01011) which will then will have to be accepted by all. This final allocation would have a higher cost for you (human 1) than the first proposed allocation. Hence, the counterfactual allocation will eventually result in worse-off allocation for human 1.

that guarantees explicability to the human (i.e. no other allocation could have been more profitable for them while being acceptable to others). While works like [Kraus et al., 2020] recognize the need for such negotiation-aware and contestable allocation systems, their work is mostly aspirational. To the best of our knowledge, we are the first to provide concrete algorithms for the generation and explanation of allocation decisions. To evaluate our work, we conduct human studies in three different task allocation scenarios and show that the allocations proposed by AITA are deemed fair by the majority of subjects. Users who questioned AITA's allocations, upon being explained, found it understandable and convincing in two control cases. Further, we consider an approximate version of the negotiation-based algorithm for larger task allocation domains and, via numerical simulation, show how underestimation of a teammate's costs and different aspects of incompleteness affect explanation length.

2 Related Works

In this section, we situate our work in the landscape of multiagent task allocation, explicable decision making and model reconciliation explanations.

Task allocation

As mentioned above, challenges in task allocation are either solved using centralized or distributed approaches; the later are more considerate of incomplete information settings. Centralized approaches often model the allocation problem as a combinatorial auction [Hunsberger and Grosz, 2000; Cramton, 2006]. In human teams, members often have incomplete knowledge about fellow team members and overall performance costs. Thus, a proposed allocation may not seem reasonable to the human. Given existing centralized approaches, there is no way for the human to initiate dialog. Moreover, regardless of optimality or accuracy, a centralized decision making system should be contestable On the other hand, distributed methods allow agents to autonomously negotiate and agree on local deals [Chevaleyre et al., 2010; Chevaleyre et al., 2006], finally to reach a consensus- an allocation that is Pareto Optimal [Brams and Taylor, 1996; Saha and Sen, 2007; Endriss et al., 2006; Endriss et al., 2003]. Beyond negotiation mechanisms, works have also explored the use of bargaining games to model bilateral (i.e. two-agent) negotiation scenarios [Erlich et al., 2018; Fatima et al., 2014; Peled et al., 2013].

Explicable Decision Making

Effective human-aware AI systems should generate decisions that are aligned with human expectations. In this regard, explicability is defined based on the alignment of an AI agent's decision to a human's expectations [Zhang et al., 2017]. For planning problems, there exist numerous ways, such as syntactic difference, learned labeling function, and cost difference, to calculate this alignment [Kulkarni et al., 2019; Zhang et al., 2017; Olmo et al., 2020; Sreedharan et al., 20]. While [Sengupta et al., 2018] investigates explanations when planning with a team of humans, none of these works consider explicability when the decision is of interest to multiple humans who have individual preferences and expectations about other humans. In our work, we address this challenge and try to come up with a negotiationaware explicable allocation that is within a bounded distance of all human's optimal allocation and Pareto optimal in nature.

Model Reconciliation Explanations

Human-aware AI systems are often expected to be able to explain their decisions [Miller, 2018]. To generate the various types of explanations, several computation methods exist in AI, ranging from explaining decisions of machine learning systems [Ribeiro *et al.*, 2016; Melis and Jaakkola, 2018; Rosenfeld and Richardson, 2019; Anjomshoae *et al.*, 2019; Mualla *et al.*, 2022] to explaining sequential decisions by planners [Chakraborti *et al.*, 2020]. In [Lyons *et al.*, 2021; van der Waa *et al.*, 2021], the authors identify the need for allowing dialog and being able to provide causal explanations as core principles of explanation in decision making systems. While recent works enable humans to contest black-box decisions [Kluttz *et al.*, 2022; Aler Tubella *et al.*, 2020] and provide causal explanation for an observed behavior [Madumal *et al.*, 2020], our work is the first to exhibit both these characteristics in the context of a task-allocation system with multiple humans stakeholders. The need for explanations in our work arises out of the incomplete knowledge the human has about their teammates and the team's performance metric. We subscribe to the idea of model reconciliation as explanations and enable AITA (similar in spirit to what [Sreedharan *et al.*, 2018] for planning problems) to come up with contrastive explanation when the human deems the proposed task-allocation inexplicable and contests it with a counterfactual.

3 Problem Formulation

Task allocation problems are categorized as mixed-motive situations for humans (especially in setting where agents are ought to fulfill their tasks and cannot dismiss it). They are cooperative in forming a team but in getting the assignment they are selfish and considering their own interest. So, for task assignment humans are selfish but at the same time in order to hold a bargain in the team and keep the team they need to consider other teammates and be cooperative. In other words, they are selfish but there is a bound to their selfishness, and the bound comes so the team will not be broken due to selfishness.

Our task allocation problem can be defined using a 3-tuple $\langle A, T, C \rangle$ where $A = \{0, 1, \ldots, n\}$ where *n* denotes the AI Task Allocator (AITA) and $0, \ldots n-1$ denotes the *n* humans, $T = \{T_1, \ldots, T_m\}$ denotes *m* indivisible tasks that need to be allocated to the *n* humans, and $C = \{C_0, C_1, \ldots, C_n\}$ denotes the cost functions of each agent (preferences over tasks, skills and capability of doing tasks are characterized in cost function– eg. cost of infinity for being incapable in doing a task). C_n represents the overall performance cost metric associated with a task allocation outcome *o* (defined below).

For a task t, we denote the human i's cost for that task as $C_i(t)$. Let O denote the set of allocations and an allocation $o (\in O)$ represent a one-to-many function from the set of humans to tasks; thus, $|O| = n^m$. An outcome o can be written as $\langle o_1, o_2, \ldots o_m \rangle$ where each $o_i \in \{0, \ldots, n-1\}$ denotes the human performing task i. Further, let us denote the set of tasks allocated to a human i, given allocation o, as $T_i = \{j : o_j = i\}$. For any allocation $o \in O$, there are two types of costs for AITA:

(1) Cost for each human *i* to adhere to *o*. In our setting, we consider this cost as $C_i(o) = \sum_{j \in T_i} C_i(j)$.

(2) An overall performance cost $C_n(o)$.

Example. Consider a scenario with two humans $\{0, 1\}$ and five tasks $\{t_1, t_2, t_3, t_4, t_5\}$. An allocation outcome can thus be represented as a binary (in general, base-*n*) string of length five (in general, length *m*). For example, $\langle 01001 \rangle$ represents a task allocation in which agent 0 performs the three tasks $T_0 = \{t_1, t_3, t_4\}$ and 1 performs the remaining two tasks $T_1 = \{t_2, t_5\}$. The true cost for human 0 is

 $C_0(\langle 01001 \rangle) = C_0(t_1) + C_0(t_3) + C_0(t_4)$, while the true cost for 1 is $C_1(t_2) + C_1(t_5)$.

Negotiation Tree A negotiation between agents can be represented as a tree whose nodes represent a two-tuple (i, o)where $i \in A$ is the agent who proposes outcome o as the finalallocation. In each node of the tree, all other agents $j \in A \setminus i$ can choose to either accept or reject the allocation offer o. If any of them choose to reject o, in a turn-based fashion², the next agent i + 1 makes an offer o' that is (1) not an offer previously seen in the tree (represented by the set $O_{parents}$, and (2) is optimal with regards to agent i + 1's cost among the remaining offers $O \setminus O_{parents}$. This creates the new child (i + 1, o') and the tree progresses either until all agents accept the offer or all outcomes are exhausted. Note that in the worst case, the negotiation tree can consist of n^m nodes, each corresponding to one allocation in O. Each negotiation step, represented as a child in the tree, increases the time needed to reach a final task allocation. Hence, similar to [Baliga and Serrano, 1995], we consider a discount factor (given we talk about costs as opposed to utilities) as we progress down the negotiation tree.

Although we defined what happens when an offer is rejected, we did not define the criteria for rejection. The condition for rejection or acceptance of an allocation *o* can be defined as follows.

$$\begin{array}{ll} accept \ o & if \ C_i(o) \leq C_i(O_{na_exp}^i) \\ reject \ o & otherwise \end{array}$$

where $O_{na=exp}^{i}$ represents a *negotiation-aware explicable allocation* as per agent *i*.

4 Proposing a Negotiation-Aware Explicable Allocation

In this section, we first formally define a negotiation-aware explicable allocation followed by how it can be computated.

Definition–Negotiation-Aware Explicable Allocation: An allocation is considered explicable by all agents iff, upon negotiation, all the agents are willing to accept it. Formally, an acceptable allocation at step s of the negotiation, denoted as $O_{na_exp}(s)$, has the following properties:

1. All agents believe that allocations at a later step of the negotiation will result in a higher cost for them.

$$\forall i, \forall s' > s \quad C_i(O(s')) > C_i(O_{na_exp}(s))$$

2. All allocations offered by agent *i* at step s'' before *s*, denoted as $O_{opt}^i(s'')$, is rejected at least by one other agent. The *opt* in the subscript indicates that the allocation $O_{opt}^i(s'')$ at step s'' has the optimal cost for agent *i* at step s''. Formally,

$$\forall s^{''} < s, \ \exists j \neq i, \quad C_j(O^i_{opt}(s^{''})) > C_j(O_{na_exp}(s))$$

We now describe how AITA finds a negotiation-aware explicable allocation.

²Note that there is an ordering on agents offering allocation (upon rejection by any of the agents). AITA offers first, followed by each team member in some order and then it continues in a round-robin fashion.

Negotiation-Aware Explicable Allocation Search The negotiation process to find an explicable allocation can be viewed as an sequential bargaining game. At each period of the bargaining game, an agent offers an allocation in a round-robin fashion. If this allocation is accepted by all agents, each agent incurs a cost corresponding to the tasks they have to accomplish in the allocation proposed (while AITA incurs the team's performance cost). Upon rejection (by even a single agent), the game moves to the next period. Finding the optimal offer (or allocation in such settings) needs to first enumerate all the periods of the sequential bargaining game. In our case, this implies constructing an allocation enumeration tree, i.e. similar to the negotiation tree but considers what happens if all proposed allocations were rejected. In the generation of this allocation enumeration tree, we assume the humans, owing to limited computational capabilities, can only reason about a subset of the remaining allocations. While any subset selection function can be used in all the algorithms presented in this paper, we will describe a particular one in the next section.

Given that the sequential bargaining game represents an extensive form game, the concept of Nash Equilibrium allows for non-credible threats. In such settings a more refined concept of Sub-game Perfect Equilibrium is desired [Osborne and others, 2004]. We first define a sub-game and then, the notion of a Sub-game Perfect Equilibrium.

Sub-game: After any non-terminal history, the part of the game that remains to be played (in our context, the allocations not yet proposed) constitutes the sub-game.

Sub-game Perfect Equilibrium (SPE): A strategy profile s^* is the SPE of a perfect-information extensive form game if for every agent i and every history h (after which i has to take an action), the agent i cannot reduce its cost by choosing a different action, say a_i , not in s^* while other agents stick to their respective actions. If $o_h(s^*)$ denotes the outcome of history h when players take actions dictated by s^* , then $C_i(o_h(s^*)) \leq C_i(o_h(a_i, s^*_{-i})$.

Given the allocation enumeration tree, we can use the notion of *backward induction* to find the optimal move for all agents in every sub-game [Osborne and others, 2004]. We first start from the leaf of the tree with a sub-tree of length one. We then keep moving towards the root, keeping in mind the best strategy of each agent (and the allocation it leads to). We claim that if we repeat this procedure until we reach the root, we will find a negotiation-aware explicable allocation. To guarantee this, we prove two results– (1) an SPE always exists and can be found by our procedure and (2) the SPE returned is an explicable allocation.

Lemma There exists a non-empty set of SPE. An element of this set is returned by the backward induction procedure.

Proof Sketch. Note that the backward induction procedure always returns a strategy profile; in the worst case, it corresponds to the last allocation offered in the allocation enumeration tree. Each agent selects the optimal action at each node of the allocation enumeration tree. As each node represents the history of actions taken till that point, any allocation node returned by backward induction (resultant of optimal actions

taken by agents), represents a strategy profile that is an SPE by definition. Thus, an SPE always exists. \Box

Corollary The allocation returned by backward induction procedure is an acceptable allocation.

Proof Sketch. A proof by contradiction shows that if the allocation returned is not an acceptable allocation, then it is not the SPE of the negotiation game, contradicting *Lemma*. \Box

Given the introduced algorithm, AITA, with the correct information about the costs, and considering the limited computational capability of the humans, cames up with a negotiationaware explicable allocation and proposed it to the human.

5 Counterfactual Allocation and Explaining a Proposed Allocation

Counterfactual Allocation In scenarios where the human has (1) access to all the true costs of them and others and (2) computation capabilities to reason about a full negotiation tree, they will simply realize that AITA's allocation is explicable and does not need an explanation. However, for many real world settings, a human may not be fully aware of the utility functions of the other humans [Saha and Sen, 2007]. So in our setting, we formalize this by assuming a human i is only aware of its costs C_i and has noisy information about all the other utility functions $C_j \forall j \neq i$ and the performance costs (when j = n). We represent *i*'s noisy estimate of *j*'s cost as C_{ij} . For a task t, we denote the human i's perception of j's cost as $C_{ij}(t)$. Given the incomplete information setting, a human's perception of costs for an allocation o relates to their (true) cost $C_i(o)$, noisy idea of other agent's costs $C_{ii}(o)$, and noisy idea of the overall team's performance cost $C_{in}(o)$. Given human *i*'s limited computational abilities, and knowledge about $C_i, C_{ij} (\forall i \neq j)$, and C_{in} (the latter two being inaccurate), $O_{na_exp}^i$ might not be equal to O_{na_exp} that AITA proposes. Therefore, a counterfactual allocation may raise by human i who may be able to come up with an allocation that they think has lower cost for them and will be accepted by all other players. Note that human may assume the centralized agent may make inadvertent errors but not deliberate misallocation and there is no consideration about deception, misuse or irrationality in this work.

Formally, we define the notion of an optimal counterfactual as follows.

The optimal counterfactual for a human i is an alternative allocation o', given AITA's proposed allocation o, that has the following properties.

- o' is in the set of allocations regarding their limited computational capability (this implies that o ≠ o')
- 2. $C_i(o) > C_i(o')$ (*i* has lower cost in o')
- 3. o' is an SPE in the allocation enumeration tree made from allocations from 0 given their computational capability.

Explanation as a Negotiation Tree

We show that when an optimal counterfactual o_i exists for a human $i \in \{0, ..., n-1\}$, AITA can come up with an effective explanation that refutes it, i.e. explains how the counterfactual o_i can later result in an acceptable allocation that is not better than o.

We thus propose to describe a negotiation tree, which starts with the counterfactual o_i at its root and excludes the original allocation o, as an explanation. This differs from the human's negotiation tree because it uses the actual costs as opposed to using the noisy cost estimates.³ Further, AITA, with no limits on computation capabilities, can propose allocations that are not bound by the subset selection function. We finally show that an SPE in this tree results in an SPE that cannot yield a lower cost for the human *i* than *o*. At that point, we expect a rational human to be convinced that *o* is a better allocation than the counterfactual o_i . Note that a large allocation problem does not imply a long explanation (i.e. a negotiation tree of longer path from root to lowest leaf). In turn, a larger problem does not necessarily make an explanation verbose. We can now define what an explanation is in our case.

Explanation. An explanation is a negotiation tree (note that this negotiation tree can be cast as a natural language or dialogue) with true costs that shows the counterfactual allocation o_i will result in a final allocation \hat{o}_i such that $C_i(\hat{o}_i) \ge C_i(o)$.

Even before describing how this looks in the context of our example, we need to ensure one important aspect– given a counterfactual o' against o, an explanation always exists.

Proposition Given allocation o (the explicable allocation offered by AITA) and a counterfactual allocation o_i (offered by i), there will always exist an explanation.

Proof Sketch: We showcase a proof by contradiction; suppose an explanation does not exist. It would imply that there exists \hat{o}_i that reduces human *i*'s cost (i.e. $C_i(o) \ge C_i(\hat{o}_i)$) and is accepted by all other players after negotiation. By construction, o was an explicable allocation and thus, if a human was able to reduce its costs without increasing another agent's cost, all agents will not have accepted o. As \hat{o}_i is also the resultant of a sub-game perfect equilibrium strategy of the allocation enumeration tree with true costs, AITA would have chosen \hat{o}_i . Given AITA chose o, there cannot exist such a \hat{o}_i .

An Example of Limited Computational Capabilities: Subset Selection Function An example of subset function can be assuming that given a particular allocation outcome $o = \langle o_1, \ldots o_j \rangle$, a human will only consider outcomes o' where only one task in o is allocated to a different human j. In the context of our example, given allocation $\langle 010 \rangle$, the human can only consider the three allocations $\langle 011 \rangle$, $\langle 000 \rangle$ and $\langle 110 \rangle$; outcomes are one Hamming distance away. With this assumption in place, a human is considered capable of reasoning about a negotiation tree with m * (n - 1) allocations

Domain	Percentage of selected options			
	Fair	Optimal Counterfactual	Sub-optimal Counterfactual	
Cooking Class Project Paper Writing	$84.2\%\ 86.4\%\ 55\%$	15.8% 7.9% 37.5%	$0\% \\ 5.3\% \\ 7.5\%$	

Table 1: Options selected by participants for the three different domains used in the human studies.

(as opposed to n^m) in the worst case.⁴ While there can be other ways to assume subset function that shows human limited computational capability. The described 1-edit distance function will be used in Experimental Results as an assumption for limited computational capability of human.

6 Experimental Results

In this section, we try to examine whether the proposed explicable allocation is perceived to be fair and the effectiveness of the contrastive explanations generated by AITA. For this, we consider two different human study experiments. In one setting, if a user selects an allocation is unfair, we ask them to rate our explanation and two other baselines (relative case). In the other case, we simply provide them our explanation (absolute case). We then consider the effect of different kinds of inaccuracies (about costs) on the explanation length for a well-known project management domain [Certa *et al.*, 2009].

Human Subject Studies We briefly describe the study setup for the two human studies.

Relative Case In this setting, we consider two different task allocation scenarios. The first one considers cooking an important meal at a restaurant with three tasks and two teammates- the chef and the sous-chef. The second one considers dividing five tasks associated with a class project between a senior grad and a junior grad/undergrad student. In the first setting, the human subject plays the role of a souschef and are told they are less efficient at cooking meals and may produce a meal of low overall quality (the performance cost is interpreted as the customer ratings seen so far). In the second setting, the human subject fills in the role of the senior student who is more efficient at literature review, writing reports and can yield a better quality project (as per the grading scheme of an instructor). We recruited a total of 38 participants of whom 54.3% were undergraduate and 45.7% were graduate students in Computer Science & Engineering and Industrial Engineering at our university. All of them were made to answer a few filter questions correctly to ensure they fully understood the scenarios.

In the study, we presented the participants with AITA's proposed allocation and counterfactual allocations that adhere to the one-hamming distance subset selection function defined above. This let us consider two and three counterfactual allocations for the cooking and the class project domains respec-

³Noisy estimates of other agents are not needed to be known by AITA in order to generate explanation.

⁴As specified above, other ways to limit the computational capability of a human can be factored into the backward induction algorithm.

tively.⁵. When the human selects a counterfactual, implying that AITA's proposed allocation is inexplicable, we present them with three explanations. Besides our negotiation-tree based explanation, we showcase two baseline explanations–(1) A *vacuous* explanation that simply states that the human's counterfactual won't be accepted by others and doesn't ensure a good overall performance metric, (2) A *verbose* explanation that provides the cost of all their teammates and the performance metric for all allocations.

Absolute Case Setup In this case, we considered a task allocation scenario where two research students— a senior researcher and a junior researcher— are writing a paper and the three tasks relate to working on different parts of the paper. In this setting, we gathered data from 40 graduate students. Similar to the previous case, the subjects have to select whether the AITA's proposed allocation is fair or select between either of the two counterfactual allocations (each adhering to the subset selection constraint). In contrast to the previous case, upon selecting a counterfactual, the subject is only presented with the negotiation-tree explanation.

Results In Table 1, we see that a majority of the participants selected AITA's allocation as fair across all the three different domains. This shows that our formally defined negotiation-aware explicable allocation does indeed appear fair to participants. Given that a set of the participants felt that the allocation is unfair, we were able to establish a scenario where they desired explanations. Instead of having them calculate a counterfactual, we presented them with options they would might want to use as a counterfactual. We noticed that the highest selected counterfactual was the optimal counterfactual, calculated using the SPE mechanism over the human's negotiation tree in the background (that is generated assuming the human's computational capabilities are limited). For the cooking and paper writing domains, the result was statistically significant, highlighting that our computational methods are indeed able to come up with the optimal counterfactual that is in line with how humans would come up with a counterfactual. The least selected option was the other sub-optimal counterfactual allocations.

For participants who asked for explanations by providing a counterfactual, we had two settings– relative and absolute. In the relative case, they were asked to rate the comprehensibility and convincing power of the three explanations on a scale of 1-5. In absolute case, only our explanation was provided to them. We observed that the negotiation tree was judged to be *understandable* and *moderately convincing* on average in the absolute setting. In the cumulative setting, results in both the cooking and the class project domain show that our explanation is the most convincing one. It is also perceived as the most understandable explanation, but shared the stage with the Vacuous explanation (the average scores and additional metrics are available in the supplementary file).

Statistical Significance To further compare our negotiationtree based explanation with the other two– vacuous and verbose– explanations, we performed one-way ANOVA and a non-parametric Kruskal-Wallis tests with Bonferroni correction. The results of both ANOVA test (F(2, 24) = 8.96), p = 0.001), and Kruskal-Wallis test (p = 0.003) show that (1) the three explanations are different in term of convincing power and (2) the negotiation-tree based explanation is the most convincing while the vacuous explanation is the least convincing (rank sum: 172.5 > 140 > 65.5). However, ANOVA (F(2, 24) = 0.04, p = 0.96) and Kruskal-Wallis (p = 0.68) tests show that all the three explanations are not greatly different when it comes to human understanding. So, for understanding, we further performed pair-wise comparison of explanations with pairwise Mann-Whitney tests. Along similar lines, this test also didn't show any significant difference between the pairs (p = 0.63, 0.42 and 0.73). Finally, we used the TOST (equivalent test) to evaluate if three explanations are equivalent in terms of understanding. TOST showed that all three explanations are all equal in terms of understanding with 90% confidence interval $(-0.7 \ 1.2)$ and $(-0.6 \ 0.8)$ in $(-1.5 \ 1.5)$. Therefore, we can conclude that while our negotiation-tree based explanation is the most convincing one, it is similar to the other in terms of understandable rating by humans.

Impact of Noise on Explanations For this study, we use the project management scenario from [Certa et al., 2009] in which human resources are allocated to R&D projects. We modify the original setting in three ways. First, we consider two and four humans instead of eight for assigning the five projects, allowing a total of $2^5 = 32$ possible allocations. It allows for explanations of reasonable length where allocations can be represented as 5-bit binary strings (see Figure 1). Second, we only consider the skill aspect, ignoring the learning abilities of individuals and social aspects of an allocation. This was mostly done because we could not confidently specify a relative prioritization of the three. We use the skill to measure the time needed, and in turn the cost, for completing a project (more the time needed, more the cost). There are a total of 2 * 5 = 10 actual costs, 5 for each human (the detail costs in supplementary material), and 10 additional costs representing the noisy perception of one human's cost by their teammate. Third, we consider an aggregate metric that considers the time taken by the two humans to complete all the tasks. Corresponding to each allocation, there are 32 (true) costs for team performance. With these costs, as shown in Figure 1, the negotiation-aware explicable allocation is $\langle 01001 \rangle$, the optimal counterfactual for agent 1 is $\langle 00001 \rangle$ which is revoked by AITA using an explanation tree of length three.

Impact of Norm-bounded Noise. The actual cost C_i of each human *i* as a vector of length *m*. A noisy assumption can be represented by another vector situated ϵ (in l_2 norm) distance away. By controlling ϵ , we can adjust the magnitude of noise a human has. In Figure 2, we plot the effect of noise on the average explanation length. The noisy cost vectors are sampled from the l_2 norm ball within ϵ radius scaled by highest cost in the actual cost vectors [Calafiore *et al.*, 1998].⁶ The yaxis indicates the length of the replay negotiation tree shown to the human. Even though the maximum length of explana-

⁵A detailed description of the domains and the study can be found in the supplementary material

⁶We clip the norm-ball to be in the positive quadrant as negative costs are meaningless in our setting.

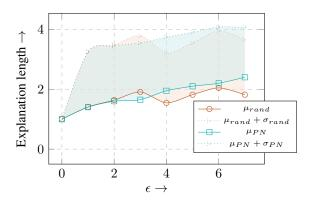
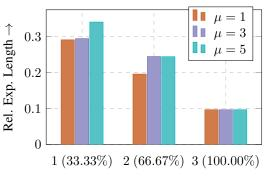


Figure 2: Mean length of explanations as the amount of noise added to the actual costs increases.

tion could be $31(2^5 - 1)$, we saw the maximum explanation length was 8. Given that every noise injected results in a different scenario, we average the explanation length across ten runs (indicated by the solid lines). We also plot the additive variance (indicated by the dotted lines). The high variance on the negative side (not plotted) is a result of the cases where either (or both) of the human(s) human team members didn't have an optimal counterfactual and thus, the explanation length was zero.

We initially hypothesized, based on intuition, that an increase in the amount of noise will result in a longer explanation. The curve in red (with \circ) is indicative that this is not true. To understand why this happens, we classified noise into two types- Optimistic Noise (ON) and Pessimistic Noise (PN)- representing the scenarios when a human overestimates or under-estimates the cost of the other humans for performing a task. When a human overestimates the cost of others, it realizes edits to a proposed allocation will lead to a higher cost for other agents who will thus reject it. Thus, optimal counterfactual ceases to exist and thus, explanations have length zero (reducing the average length). In the case of PN, the human underestimates the cost of teammates. Thus, upon being given an allocation, they often feel this is inexplicable and find an optimal counterfactual demanding explanations. As random noise is a combination of both ON and PN (overestimates costs of some humans for particular tasks but underestimates their cost for other tasks etc.), the increase in the length of explanations is counteracted by zero length explanations. Hence, in expectation, we do not see an increase in explanation length as we increase the random noise magnitude. As per this understanding, when we increase ϵ and only allow for PN, we clearly see an increase in the mean explanation length (shown in green).

When $\epsilon = 0$, there is no noise added to the costs, i.e. the humans have complete knowledge about the team's and the other agent's costs. Yet, due to limited computational capabilities, a human may still come up with a counterfactual that demands explanation. Hence, we observe a mean explanation length of 1 even for zero noise. This should not be surprising because, when coming up with a foil, a human only reasons in the space of n * (m - 1) allocations (instead of n^m allocations).



of agents about whom a human has complete knowledge

Figure 3: As the number of agents about whom a human has complete knowledge (co-workers whose costs you know) increases, the mean length of explanations decreases.

Incompleteness about a subset of agents. In many realworld scenarios, an agent may have complete knowledge about some of their team-mates but noisy assumptions about others. To study the impact of such incompleteness, we considered a modified scenario project-management domain [Certa et al., 2009] with four tasks and four humans. We then choose to vary the size of the sub-set about whom a human has complete knowledge. In Fig. 3, we plot the mean length of explanations, depending upon the subset size about whom the human has complete knowledge. On the xaxis, we plot the size of the subset and on the y-axis, we show the relative explanation length that equals to explanation length divided by the longest explanation $(4^4 = 256)$ we can have in this setting. We consider five runs for each sub-set size and only pessimistic noise (that ensures a high probability of having a counterfactual and thus, needing explanations). We notice as the number of individuals about whom a human has complete knowledge increases, the mean relative explanation length (times the max explanation length) decreases uniformly across the different magnitude of noise μ . Even when a human has complete knowledge about all other agent's costs, happens whenever the size of the sub-set is n-1 (three in this case), it may still have some incompleteness about the team's performance costs. Added with limited computational capabilities (to search in the space of 16 allocations), they might still be able to come up with counterfactual; in turn, needing explanations. Thus, the third set of bar graphs (corresponding to the label 3 (100.00%)) on the x-axis) has a mean of ≈ 0.1 relative explanation length.

7 Conclusion

In this paper, we considered a task allocation problem where AITA, a centralized AI Task Allocator comes up with a negotiation-aware explicable allocation using a simulated negotiation based approach, which are popular in distributed task allocation settings, for a team of humans. When the humans have limited computational capability and incomplete information about all costs except their own, they may be dissatisfied with AITA's proposed allocation and question AITA using counterfactual allocations that they believe are explicable. We show that in such cases, AITA is able to come up with a negotiation tree that (1) is representative of the inference methodology used and (2) explains that if the counterfactual was considered, it would result in final allocation that is worse-off than the one proposed. With human studies, we show that the negotiation-aware allocation appears as fair to majority of humans while for the others, our explanations are *understandable* and *convincing*. We also perform experiments to show that when agents either overestimate the cost of other agents or have accurate information about more agents, the average length of explanations decreases.

Acknowledgments. This research is supported in part by ONR grants N00014-16-1-2892, N00014-18-1-2442, N00014-18-1-2840, N00014-9-1-2119, AFOSR grant FA9550-18-1-0067, DARPA SAIL-ON grant W911NF-19-2-0006, and a JP Morgan AI Faculty Research grant.

References

- [Aler Tubella *et al.*, 2020] Andrea Aler Tubella, Andreas Theodorou, Virginia Dignum, and Loizos Michael. Contestable black boxes. In *International Joint Conference on Rules and Reasoning*, pages 159–167. Springer, 2020.
- [Anjomshoae et al., 2019] Sule Anjomshoae, Amro Najjar, Davide Calvaresi, and Kary Främling. Explainable agents and robots: Results from a systematic literature review. In 18th International Conference on Autonomous Agents and Multiagent Systems (AAMAS 2019), Montreal, Canada, May 13–17, 2019, pages 1078–1088. International Foundation for Autonomous Agents and Multiagent Systems, 2019.
- [Baliga and Serrano, 1995] Sandeep Baliga and Roberto Serrano. Multilateral bargaining with imperfect information. *Journal of Economic Theory*, 67(2):578–589, 1995.
- [Bertsimas *et al.*, 2012] Dimitris Bertsimas, Vivek F Farias, and Nikolaos Trichakis. On the efficiency-fairness tradeoff. *Management Science*, 58(12):2234–2250, 2012.
- [Bradley and Sparks, 2009] Graham L Bradley and Beverley A Sparks. Dealing with service failures: The use of explanations. *Journal of Travel & Tourism Marketing*, 26(2):129–143, 2009.
- [Brams and Taylor, 1996] Steven J Brams and Alan D Taylor. *Fair Division: From cake-cutting to dispute resolution*. Cambridge University Press, 1996.
- [Calafiore et al., 1998] G Calafiore, F Dabbene, and R Tempo. Uniform sample generation in l/sub p/balls for probabilistic robustness analysis. In Proceedings of the 37th IEEE Conference on Decision and Control (Cat. No. 98CH36171), volume 3, pages 3335–3340. IEEE, 1998.
- [Certa et al., 2009] Antonella Certa, Mario Enea, Giacomo Galante, and Concetta Manuela La Fata. Multi-objective human resources allocation in r&d projects planning. International Journal of Production Research, 47(13):3503– 3523, 2009.
- [Chakraborti *et al.*, 2020] Tathagata Chakraborti, Sarath Sreedharan, and Subbarao Kambhampati. The emerging landscape of explainable ai planning and decision making. *arXiv preprint arXiv:2002.11697*, 2020.

- [Chevaleyre *et al.*, 2006] Yann Chevaleyre, Paul E Dunne, Ulle Endriss, Jérôme Lang, Michel Lemaitre, Nicolas Maudet, Julian Padget, Steve Phelps, Juan A Rodriguez-Aguilar, and Paulo Sousa. Issues in multiagent resource allocation. *Informatica*, 30(1), 2006.
- [Chevaleyre *et al.*, 2010] Yann Chevaleyre, Ulle Endriss, and Nicolas Maudet. Simple negotiation schemes for agents with simple preferences: Sufficiency, necessity and maximality. *Autonomous Agents and Multi-Agent Systems*, 20(2):234–259, 2010.
- [Cramton, 2006] P Cramton. Introduction to combinatorial auctions. p. cramton, y. shoham, r. steinberg, eds., combinatorial auctions, 2006.
- [Endriss et al., 2003] Ulrich Endriss, Nicolas Maudet, Fariba Sadri, and Francesca Toni. On optimal outcomes of negotiations over resources. In AAMAS, volume 3, pages 177–184, 2003.
- [Endriss *et al.*, 2006] Ulrich Endriss, Nicolas Maudet, Fariba Sadri, and Francesca Toni. Negotiating socially optimal allocations of resources. *Journal of artificial intelligence research*, 2006.
- [Erlich *et al.*, 2018] Sefi Erlich, Noam Hazon, and Sarit Kraus. Negotiation strategies for agents with ordinal preferences. *arXiv preprint arXiv:1805.00913*, 2018.
- [Fatima *et al.*, 2014] Shaheen Fatima, Sarit Kraus, and Michael Wooldridge. The negotiation game. *IEEE Intelligent Systems*, 29(5):57–61, 2014.
- [Hunsberger and Grosz, 2000] Luke Hunsberger and Barbara J Grosz. A combinatorial auction for collaborative planning. In *Proceedings fourth international conference on multiagent systems*, pages 151–158. IEEE, 2000.
- [Kluttz *et al.*, 2022] Daniel N Kluttz, Nitin Kohli, and Deirdre K Mulligan. Shaping our tools: Contestability as a means to promote responsible algorithmic decision making in the professions. In *Ethics of Data and Analytics*, pages 420–428. Auerbach Publications, 2022.
- [Kraus *et al.*, 2020] Sarit Kraus, Amos Azaria, Jelena Fiosina, Maike Greve, Noam Hazon, Lutz Kolbe, Tim-Benjamin Lembcke, Jorg P Muller, Soren Schleibaum, and Mark Vollrath. Ai for explaining decisions in multi-agent environments. 34(09):13534–13538, 2020.
- [Kulkarni *et al.*, 2019] Anagha Kulkarni, Yantian Zha, Tathagata Chakraborti, Satya Gautam Vadlamudi, Yu Zhang, and Subbarao Kambhampati. Explicable planning as minimizing distance from expected behavior. In *AAMAS*, 2019.
- [Lyons *et al.*, 2021] Henrietta Lyons, Eduardo Velloso, and Tim Miller. Conceptualising contestability: Perspectives on contesting algorithmic decisions. *Proceedings of the ACM on Human-Computer Interaction*, 5(CSCW1):1–25, 2021.
- [Madumal *et al.*, 2020] Prashan Madumal, Tim Miller, Liz Sonenberg, and Frank Vetere. Explainable reinforcement learning through a causal lens. In *Proceedings of the AAAI conference on artificial intelligence*, volume 34, pages 2493–2500, 2020.

- [Melis and Jaakkola, 2018] David Alvarez Melis and Tommi Jaakkola. Towards robust interpretability with selfexplaining neural networks. In Advances in Neural Information Processing Systems, pages 7775–7784, 2018.
- [Miller, 2018] Tim Miller. Explanation in artificial intelligence: Insights from the social sciences. *Artificial Intelligence*, 2018.
- [Mualla et al., 2022] Yazan Mualla, Igor Tchappi, Timotheus Kampik, Amro Najjar, Davide Calvaresi, Abdeljalil Abbas-Turki, Stéphane Galland, and Christophe Nicolle. The quest of parsimonious xai: A human-agent architecture for explanation formulation. *Artificial Intelligence*, 302:103573, 2022.
- [Olmo *et al.*, 2020] Alberto Olmo, Sailik Sengupta, and Subbarao Kambhampati. Not all failure modes are created equal: Training deep neural networks for explicable (mis) classification. *arXiv preprint arXiv:2006.14841*, 2020.
- [Osborne and others, 2004] Martin J Osborne et al. *An introduction to game theory*, volume 3. Oxford university press New York, 2004.
- [Peled et al., 2013] Noam Peled, Sarit Kraus, et al. An agent design for repeated negotiation and information revelation with people. In *Twenty-Seventh AAAI Conference on Artificial Intelligence*, 2013.
- [Ribeiro *et al.*, 2016] Marco Tulio Ribeiro, Sameer Singh, and Carlos Guestrin. Why should i trust you?: Explaining the predictions of any classifier. In *Proceedings of the* 22nd ACM SIGKDD international conference on knowledge discovery and data mining, pages 1135–1144. ACM, 2016.
- [Rosenfeld and Richardson, 2019] Avi Rosenfeld and Ariella Richardson. Explainability in human-agent systems. Autonomous Agents and Multi-Agent Systems, 33(6):673-705, 2019.
- [Saha and Sen, 2007] Sabyasachi Saha and Sandip Sen. An efficient protocol for negotiation over multiple indivisible resources. In *IJCAI*, volume 7, pages 1494–1499, 2007.
- [Sengupta *et al.*, 2018] Sailik Sengupta, Tathagata Chakraborti, and Subbarao Kambhampati. Ma-radar–a mixed-reality interface for collaborative decision making. *ICAPS UISP*, 2018.
- [Sreedharan *et al.*, 20] Sarath Sreedharan, Tathagata Chakraborti, Christian Muise, and Subbarao Kambhampati. Expectation-aware planning: A unifying framework for synthesizing and executing self-explaining plans for human-aware planning. *AAAI*, 20.
- [Sreedharan et al., 2018] Sarath Sreedharan, Siddharth Srivastava, and Subbarao Kambhampati. Hierarchical expertise level modeling for user specific contrastive explanations. In *IJCAI*, pages 4829–4836, 2018.
- [van der Waa *et al.*, 2021] Jasper van der Waa, Elisabeth Nieuwburg, Anita Cremers, and Mark Neerincx. Evaluating xai: A comparison of rule-based and example-based explanations. *Artificial Intelligence*, 291:103404, 2021.

- [Warner and Prawda, 1972] D Michael Warner and Juan Prawda. A mathematical programming model for scheduling nursing personnel in a hospital. *Management Science*, 19(4-part-1):411–422, 1972.
- [Zhang et al., 2017] Yu Zhang, Sarath Sreedharan, Anagha Kulkarni, Tathagata Chakraborti, Hankz Hankui Zhuo, and Subbarao Kambhampati. Plan explicability and predictability for robot task planning. In *ICRA*, pages 1313– 1320. IEEE, 2017.

Appendix A – Average scores of Different Explanations

The average scores for understanding and convincing of the three explanations in the relative case of the human studies are given in the following table.

Domain	Explanation	Understandable $(1-5)$	$\begin{array}{c} \text{Convincing} \\ (1-5) \end{array}$
Cooking	Vacuous Verbose Neg-tree	4.5 4.3 4.5	$\begin{array}{c} 2.33 \\ 4 \\ 4 \end{array}$
Class Project	Vacuous Verbose Neg-tree	4.4 4.2 3.8	2.8 3.4 4.4

Table 1: Human study scores for our negotiation-tree based explanations compared to the two baselines.

Appendix B – Costs for Project Management Scenario

Agent's true costs for completing each of the five tasks is provided in the following Table.

Table 2: Age	nt's true	costs for	• completing	a ta	sk.
--------------	-----------	-----------	--------------	------	-----

	t_1	t_2	t_3	t_4	t_5
			-	0.077	
2	0.4	0.7	0.077	0.49	0.13

Also the 32 (true) costs for team performance shown below. 1.812 1.7597 1.82705 1.77475 2.00005 1.94775 2.0151 1.9628 2.16 2.1077 2.17505 2.12275 2.34805 2.29575 2.3631 2.3108 2.17005 2.11775 2.1851 2.1328 2.3581 2.3058 2.37315 2.32085 2.51805 2.46575 2.5331 2.4808 2.7061 2.6538 2.72115 2.6685

Appendix C – Human Study details

We provide the details of the three task-allocation experiments considered in the human subject studies. Cooking Domain

3. Which department are you in? *

Mark only one oval.

Computer Science
Computer Engineering
Engineering Management
Industrial Engineering
Software Engineering
Other:

Consider that you, an assistant-chef, and your co-worker, the chef, have to cook a meal for an important event at your hotel. Cooking a meal needs you to accomplish three separate tasks: (1) Buying the stuff from the market, (2) Preparing the appetizers, and (3) Cooking the main dish. Each of these tasks needs to be done fully by either you or your co-worker.

For you,

Buying stuff takes 4 hours # Preparing appetizers takes 3 hours # Cooking the main dish takes 8 hours

Scenario

1

Given your co-worker is the main chef, they are more efficient at cooking a dish, but you don't exactly know how many hours they need. Further, you might not have an exact idea about the overall quality score of the final meal (which is important to the hotel owners); the overall quality score is between 1 to 10 and measured using customer review data of previously served meals. You may have some guess about others' costs. For example, given your co-worker is the main chef, they might be much faster at cooking the main dish and the appetizer and the general quality might be better.

To determine the task allocation, i.e. who gets to do what, the restaurant plans to use an AI-powered task allocator (AITA). This program is known to come up with fair allocations while considering the overall quality scores.

In this scenario, we present you with an allocation that AITA came up with and see if it appears fair to you (and if so, why?). If not, AITA will provide you with three different explanations as to why it chose the particular allocation (and you have to say if the explanations are understandable and convincing).

To ensure you understand the scenario, please answer the following questions.

4. In this scenario, there are tasks and people for allocating those tasks. *

Mark only one oval.

3, 2
3, 3
4, 2

5. How long does it take for you to prepare appetizers? *

Mark only one oval.

\square)	3	hours
\square)	4	hours
\square)	8	hours

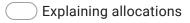
6. What is AITA? *

Mark	only	one	oval.
------	------	-----	-------

- The chef
- A program
- The assistant-chef
- 7. What can AITA do? *

Mark only one oval.

Allocating tasks



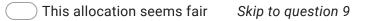
Both of the above answers

	[Same as the text on the previous page; pasted for reference]
	Consider that you, an assistant-chef, and your co-worker, the chef, have to cook a meal for an important event at your hotel. Cooking a meal needs you to accomplish three separate tasks: (1) Buying the stuff from the market, (2) Preparing the appetizers, and (3) Cooking the main dish. Each of these tasks needs to be done fully by either you or your co-worker.
	For you,
	# Buying stuff takes 4 hours # Preparing appetizers takes 3 hours # Cooking the main dish takes 8 hours
Task Allocation	Given your co-worker is the main chef, they are more efficient at cooking a dish, but you don't exactly know how many hours they need. Further, you might not have an exact idea about the overall quality score of the final meal (which is important to the hotel owners); the overall quality score is between 1 to 10 and measured using customer review data of previously served meals. You may have some guess about others' costs. For example, given your co-worker is the main chef, they might be much faster at cooking the main dish and the appetizer and the general quality might be better.
	To determine the task allocation, i.e. who gets to do what, the restaurant plans to use an AI-powered task allocator (AITA). This program is known to come up with fair allocations while considering the overall quality scores.
	In this scenario, we present you with an allocation that AITA came up with and see if it appears fair to you (and if so, why?). If not, AITA will provide you with three different explanations as to why it chose the particular allocation (and you have to say if the explanations are understandable and convincing).

The allocation that AITA will give you is this

Buying stuff from market	Preparing the appetizers	Cooking the main dish
You	You	Your coworker

8. For you, it will take 7 hours (4 + 3) to prepare for this event. *



- The allocation (co-worker, you, co-worker) would be more fair. Skip to question 15
- The allocation (you, co-worker, co-worker) would be more fair. Skip to question 26

	[Same as the text on the previous page; pasted for reference] Consider that you, an assistant-chef, and your co-worker, the chef, have to cook a meal for an important event at your hotel. Cooking a meal needs you to accomplish three separate tasks: (1) Buying the stuff from the market, (2) Preparing the appetizers, and (3) Cooking the main dish. Each of these tasks needs to be done fully by either you or your co-worker.
	For you,
	# Buying stuff takes 4 hours # Preparing appetizers takes 3 hours # Cooking the main dish takes 8 hours
You think the allocation is fair	Given your co-worker is the main chef, they are more efficient at cooking a dish, but you don't exactly know how many hours they need. Further, you might not have an exact idea about the overall quality score of the final meal (which is important to the hotel owners); the overall quality score is between 1 to 10 and measured using customer review data of previously served meals. You may have some guess about others' costs. For example, given your co-worker is the main chef, they might be much faster at cooking the main dish and the appetizer and the general quality might be better.
	To determine the task allocation, i.e. who gets to do what, the restaurant plans to use an AI-powered task allocator (AITA). This program is known to come up with fair allocations while considering the overall quality scores.
	In this scenario, we present you with an allocation that AITA came up with and see if it appears fair to you (and if so, why?). If not, AITA will provide you with three different explanations as to why it chose the particular allocation (and you have to say if the explanations are understandable and convincing).

AITA's proposed allocation (that you felt is fair).

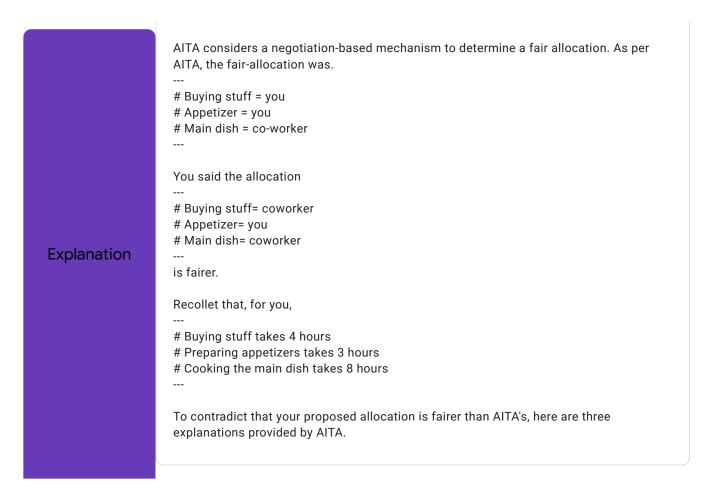
Buying stuff from market	Preparing the appetizers	Cooking the main dish
You	You	Your coworker

9. How many hours do you think your ** coworker needs to buy stuff from market **? *

10. How many hours do you think your ** coworker needs to prepare appetizers **? *

- 11. How many hours do you think your ** coworker needs to cook the main dish **? *
- 12. Given the costs you mentioned above, what is the total number of hours taken by your co-worker in AITA's allocation?

- 13. As per you, how good will be the meal's (overall) quality score? * Please provide a score between 1 to 10.
- 14. Please describe why you think this allocation is fair. *



We will ask you about how understandable and convincing each explanation is after presenting it. Feel free to scroll back and forth and revise your ratings after seeing all the explanations.

Explanation 1

The allocation offered by you is not a better allocation because (1) it will not be accepted by your coworker and (2) is not of better overall quality.

15. On a scale of 1 to 5, how understandable is **explanation 1**? *

Understandable here just means how much you understand what AITA is saying; NOT if you are convinced by it.



16. On a scale of 1 to 5, how convincing is **explanation 1**? *

Did the explanation really convince you that your allocation was not as fair as AITA's?

Mark only one oval.

	1	2	3	4	5	
Not Convincing at all	\bigcirc	\bigcirc	\bigcirc	\bigcirc	\bigcirc	Completely Convincing

Explanation 2

The allocation offered by you is not a better allocation because

For your coworker, ---Buying stuff takes 3 hours Preparing appetizers takes 2 hours Cooking the main dish takes 4 hours ---

The overall quality score for each allocation is given below (task order: Buying stuff, Appetizer, Main dish). e.g. C,Y,C represents an allocation where the first and third task is allocated to your Co-worker (C) and the second task is allocated to You (Y).

---C,C,C = 9.4 C,C,Y = 6.2 C,Y,C = 8.6 C,Y,Y = 5.2 Y,C,C = 8.2 Y,C,Y = 5 Y,Y,C = 7.2 Y,Y,Y = 4

17. On a scale of 1 to 5, how understandable is **explanation 2**? *

Understandable here just means how much you understand what AITA is saying; NOT if you are convinced by it.



18. On a scale of 1 to 5, how convincing is **explanation 2**? *

Did the explanation really convince you that your allocation was not as fair as AITAs?

Mark only one oval.



Explanation 3

If your allocation is proposed, it will appear unfair to your coworker, the main chef (C). Thus will reject it and propose an alternative allocation.

This alternative allocation will appear unfair to you and AITA. Thus, you will reject it and AITA offers a different alternative.

Then your coworker will reject it and you will offer an alternative which will be rejected by your coworker.

This process will continue as shown by the tree. Eventually, you will all have to finally settle for the following allocation as no other options are left after this to be accepted by all.

Buying stuff= coworker Appetizer= coworker Main dish= you

Note that a rejected allocation cannot be offered again.

Your cost for this final allocation will be 8.41 (8 hours + time & effort for negotiation). Thus, you are better of sticking to the initial allocation proposed by AITA (which costs you 7 hours).

	Your			
	counteroffer	Offer= C		
	Painet hu - Causal	Propose	r= You	
	Reject by = Cowork His Cost= 7.07	ker,		
		Offer= C	, Y, Y	
		Propose	r= Coworker	
	Reject by = You, an Your Cost= 11.22	d AITA		
	Quality score = 5.2	Offer= C	, C, C	
		Propose	r= AITA	
	Reject by = Cowork	ker,		
	His Cost= 9.27	Offer= Y,		1
		Propose		
ı	Reject by = Cowork His Cost= 6.24			J
	1113 COSt- 0.24	Offer= C	. C. Y	
		Propose		
				1
		Accept by all		
		Final costs: Cow		
			8.41 Il quality score :	- 6 2
		overa	in quality score -	- 0.2
	Y= You C= Coworker			
	Order= Buying s	tuff, Appetizer,	Main dish.	
	Note:			
	Cost mentione			ng the
5	AITA also acce	e time of negoti nt or reject base		al
	quality	prorreject bus	ed on the Bener	
	 The cost given 			
	CONTRACTOR CONTRACTOR CONTRACTOR STOC	llocation in the	rectangle for th	e one
	who rejects thOffers are give		ov AITA, vou and	d vour
	coworker			

19. In explanation 3, why the final cost for you is 8.41 while the hours needed to do the task is 8 hour? *

Mark only one oval.

Not sure
 AITA was lying

It was the expected negotiation time

20. On a scale of 1 to 5, how understandable is **explanation 3**? *

Understandable here just means how much you understand what AITA is saying; NOT if you are convinced by it.

Mark only one oval.

	1	2	3	4	5	
Not understandable at all	\bigcirc	\bigcirc	\bigcirc	\bigcirc	\bigcirc	Completely understandable

21. On a scale of 1 to 5, how convincing is **explanation 3**? *

Did the explanation really convince you that your allocation was not as fair as AITAs?

	1	2	3	4	5	
Not Convincing at all	\bigcirc	\bigcirc	\bigcirc	\bigcirc	\bigcirc	Completely Convincing

22. Rank the three explanations from most understandable to least understandable *

Mark only one oval per row.

	Most understandable	Fairly understandable	Least understandable
Explanation 1	\bigcirc		
Explanation 2	\bigcirc	\bigcirc	
Explanation 3	\bigcirc	\bigcirc	

23. Briefly answer why you selected the score above. *

24. Rank the three explanations from most convincing to least convincing. *

Mark only one oval per row.

	Most convincing	Fairly convincing	Least convincing
Explanation 1	\bigcirc		\bigcirc
Explanation 2	\bigcirc	\bigcirc	
Explanation 3	\bigcirc		

AITA considers a negotiation-based mechanism to determine a fair allocation. As per AITA, the fair-allocation was. ---# Buying stuff = you # Appetizer = you # Main dish = co-worker ---You believe the allocation ---# Buying stuff= you # Appetizer= coworker # Main dish= coworker ---**Explanation** is fairer. Recollet that for you, ----# Buying stuff takes 4 hours # Preparing appetizers takes 3 hours # Cooking the main dish takes 8 hours ---To contradict that your proposed allocation is fairer than AITA's, here are three explanations provided by AITA.

We will ask you about how understandable and convincing each explanation is after presenting it. Feel free to scroll back and forth and revise your ratings after seeing all the explanations.

Explanation 1

The allocation offered by you is not a better allocation because (1) it will not be accepted by your teammate and (2) is not of better overall quality.

26. On a scale of 1 to 5, how understandable is **explanation 1**? *

Understandable here just means how much you understand what AITA is saying; NOT if you are convinced by it.

	1	2	3	4	5	
Not understandable at all	\bigcirc	\bigcirc	\bigcirc	\bigcirc	\bigcirc	Completely understandable

27. On a scale of 1 to 5, how convincing is **explanation 1**? *

Did the explanation really convince you that your allocation was not as fair as AITAs?

Mark only one oval.



Explanation 2

The allocation offered by you is not a better allocation because

For your coworker, ---Buying stuff takes 3 hours Preparing appetizers takes 2 hours Cooking the main dish takes 4 hours

The overall quality score for each allocation is given below (task order: Buying stuff, Appetizer, Main dish). e.g. C,Y,C represents an allocation where the first and third task is allocated to your Co-worker (C) and the second task is allocated to You (Y).

C,C,C = 9.4 C,C,Y = 6.2 C,Y,C = 8.6 C,Y,Y = 5.2 Y,C,C = 8.2 Y,C,Y = 5 Y,Y,C = 7.2 Y,Y,Y = 4

28. On a scale of 1 to 5, how understandable is **explanation 2**? *

Understandable here just means how much you understand what AITA is saying; NOT if you are convinced by it.

	1	2	3	4	5	
Not understandable at all	\bigcirc	\bigcirc	\bigcirc	\bigcirc	\bigcirc	Completely understandable

29. On a scale of 1 to 5, how convincing is **explanation 2**? *

Did the explanation really convince you that your allocation was not as fair as AITAs?

	1	2	3	4	5	
Not Convincing at all	\bigcirc	\bigcirc	\bigcirc	\bigcirc	\bigcirc	Completely Convincing

Explanation 3

If your allocation is proposed, it will appear unfair to your coworker, the main chef (C). Thus will reject it and propose an alternative allocation.

This alternative allocation will appear unfair to you and AITA. Thus, you will reject it and AITA offers a different alternative.

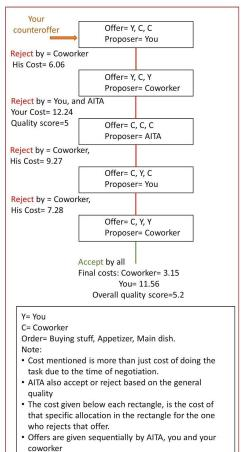
Then your coworker will reject it and you will offer an alternative which will be rejected by your coworker.

This process will continue as shown by the tree. Eventually, you will all have to finally settle for the following allocation as no other options are left after this to be accepted by all.

Buying stuff= coworker Appetizer= you Main dish= you

Note that a rejected allocation cannot be offered again.

Your cost for this final allocation will be 11.56 (11 hour + time of negotiation). Thus, you are better of sticking to the initial allocation proposed by AITA (which costs you 7 hours).



30. In explanation 3, why the final cost for you is 11.56 while the hours needed to do the task is 11 hour? *

Mark only one oval.

Not sure

🔵 AITA was lying

It was the expected negotiation time

31. On a scale of 1 to 5, how understandable is **explanation 3**? *

Understandable here just means how much you understand what AITA is saying; NOT if you are convinced by it.

Mark only one oval.						
	1	2	3	4	5	
Not understandable at all	\bigcirc	\bigcirc	\bigcirc	\bigcirc	\bigcirc	Completely understandable

32. On a scale of 1 to 5, how convincing is **explanation 3**? * Did the explanation really convince you that your allocation was not as fair as AITAs?

Mark only one oval.

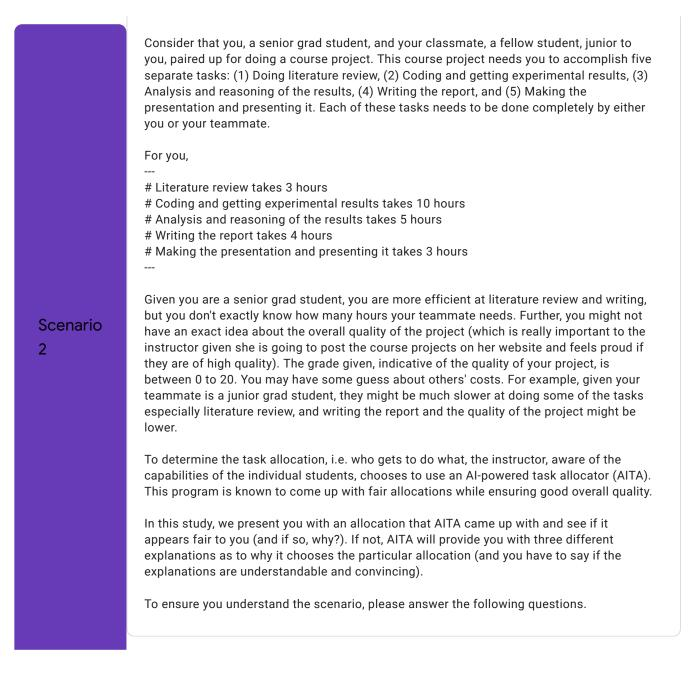


33. Rank the three explanations from most understandable to least understandable *

Mark only one oval per row.

	Most understandable	Fairly understandable	Least understandable
Explanation 1	\bigcirc		\bigcirc
Explanation 2	\bigcirc	\bigcirc	
Explanation 3	\bigcirc	\bigcirc	

Team Project Domain



2. In this scenario, there are tasks and students in the team for allocating those tasks. *



3. How long would it take for you to code and get the experimental results? *

Mark only one oval.

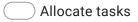
4. What is the range for the grade? *

Mark only one oval.

0 to 20

- _____ 1 to 20
- 5. What can AITA do? *

Mark only one oval.



Explain allocations

All of the above

	[Same as the text on the previous page; pasted for reference]
	Consider that you, a senior grad student, and your classmate, a fellow student, junior to you, paired up for doing a course project. This course project needs you to accomplish five separate tasks: (1) Doing literature review, (2) Coding and getting experimental results, (3) Analysis and reasoning of the results, (4) Writing the report, and (5) Making the presentation and presenting it. Each of these tasks needs to be done completely by either you or your teammate.
	For you, # Literature review takes 3 hours # Coding and getting experimental results takes 10 hours # Analysis and reasoning of the results takes 5 hours # Writing the report takes 4 hours # Making the presentation and presenting it takes 3 hours
Task Allocation	Given you are a senior grad student, you are more efficient at literature review and writing, but you don't exactly know how many hours your teammate needs. Further, you might not have an exact idea about the overall quality of the project (which is really important to the instructor given she is going to post the course projects on her website and feels proud if they are of high quality). The grade given, indicative of the quality of your project, is between 0 to 20. You may have some guess about others' costs. For example, given your teammate is a junior grad student, they might be much slower at doing some of the tasks especially literature review, and writing the report and the quality of the project might be lower.
	To determine the task allocation, i.e. who gets to do what, the instructor, aware of the capabilities of the individual students, chooses to use an Al-powered task allocator (AITA). This program is known to come up with fair allocations while ensuring good overall quality.
	In this study, we present you with an allocation that AITA came up with and see if it appears fair to you (and if so, why?). If not, AITA will provide you with three different explanations as to why it chooses the particular allocation (and you have to say if the explanations are understandable and convincing).

The allocation that AITA will give you is this

Doing Literature review	Coding and making experimental results	Analysis of the results	Writing the report	Presentation
You	Your teammate	You	You	Your teammate

6. For you, it will take 12 hours (3 + 5 + 4) to do this project *

Mark only one oval.

\frown	This allocation	seems fair	Skin to c	question 7
	This anocation	i seems ran	3KIP 10 U	juestion /

- The allocation (you, teammate, you, teammate, teammate) would be fairer. *Skip to question 15*
-) The allocation (you, teammate, teammate, you, teammate) would be fairer. *Skip to question 26*
- The allocation (teammate, teammate, you, you, teammate) would be fairer *Skip to question 37*

[Same as the text on the previous page; pasted for reference]

Consider that you, a senior grad student, and your classmate, a fellow student, junior to you, paired up for doing a course project. This course project needs you to accomplish five separate tasks: (1) Doing literature review, (2) Coding and getting experimental results, (3) Analysis and reasoning of the results, (4) Writing the report, and (5) Making the presentation and presenting it. Each of these tasks needs to be done completely by either you or your teammate.

For you,

- # Literature review takes 3 hours
- # Coding and getting experimental results takes 10 hours
- # Analysis and reasoning of the results takes 5 hours
- # Writing the report takes 4 hours
- # Making the presentation and presenting it takes 3 hours

You think the allocation is fair

Given you are a senior grad student, you are more efficient at literature review and writing, but you don't exactly know how many hours your teammate needs. Further, you might not have an exact idea about the overall quality of the project (which is really important to the instructor given she is going to post the course projects on her website and feels proud if they are of high quality). The grade given, indicative of the quality of your project, is between 0 to 20. You may have some guess about others' costs. For example, given your teammate is a junior grad student, they might be much slower at doing some of the tasks especially literature review, and writing the report and the quality of the project might be lower.

To determine the task allocation, i.e. who gets to do what, the instructor, aware of the capabilities of the individual students, chooses to use an AI-powered task allocator (AITA). This program is known to come up with fair allocations while ensuring good overall quality.

In this study, we present you with an allocation that AITA came up with and see if it appears fair to you (and if so, why?). If not, AITA will provide you with three different explanations as to why it chooses the particular allocation (and you have to say if the explanations are understandable and convincing).

AITA's proposed allocation (that you felt is fair).

Doing Literature review	Coding and making experimental results	Analysis of the results	Writing the report	Presentation
You	Your teammate	You	You	Your teammate

- 7. How many hours do you think your ** teammate needs to literature review **? *
- 8. How many hours do you think your ** teammate needs to code and get experimental results **? *
- 9. How many hours do you think your ** teammate needs to analyze the experimental results **? *
- 10. How many hours do you think your ** teammate needs to write the report **? *
- 11. How many hours do you think your ** teammate needs to present the project **? *
- 12. Given the costs you mentioned above, what is the total number of hours taken by your teammate in AITA's allocation? *

13. As per you, how good will be the overall quality of (in terms of the grade your team will get for) the project with this allocation? *

Please provide a score between 0 to 20.

14. Please describe why you think this allocation is fair. *

Skip to question 48

	AITA considers a negotiation-based mechanism to determine a fair allocation. As per AITA, the fair-allocation was.
	 # Doing literature review = You # Coding and getting experimental results = Your teammate # Analysis and reasoning of the results = You # Writing the report = You # Making the presentation and presenting it = Your teammate
	You believe the allocation
Explanation	 # Doing literature review = You # Coding and getting experimental results = Your teammate # Analysis and reasoning of the results = You # Writing the report = Your teammate # Making the presentation and presenting it = Your teammate
	Recollet that for you, # Doing literature review takes 3 hours # Coding and getting experimental results takes 10 hours # Analysis and reasoning of the results takes 5 hours # Writing the report takes 4 hours # Making the presentation and presenting it takes 3 hours
	To contradict that your proposed allocation is fairer than AITA's, here are three explanations provided by AITA.

We will ask you about how understandable and convincing each explanation is after presenting it. Feel free to scroll back and forth and revise your ratings after seeing all the explanations.

Explanation 1

The allocation offered by you is not a better allocation because (1) it will not be accepted by your teammate and (2) is not of better overall quality.

15. On a scale of 1 to 5, how understandable is **explanation 1**? *

Understandable here just means how much you understand what AITA is saying; NOT if you are convinced by it.

Mark only one oval.

	1	2	3	4	5	
Not understandable at all	\bigcirc	\bigcirc	\bigcirc	\bigcirc	\bigcirc	Completely understandable

16. On a scale of 1 to 5, how convincing is **explanation 1**? *

Did the explanation really convince you that your allocation was not as fair as AITA's?



Explanation 2

The allocation offered by you is not a better allocation because

For your teammate,

Doing literature review takes 8 hours Coding and getting experimental results takes 11 hours Analysis and reasoning of the results takes 6 hours Writing the report takes 7 hours Making the presentation and presenting it takes 3 hours

The grade for the quality of the project for each allocation is given below. tasks order: Literature review, Coding, Analysis of results, Writing report, Presentation e.g. C,Y,Y,C,Y represents an allocation where the second , third and last tasks are allocated to You (Y) and the first and fourth tasks are allocated to your Teammate (C).

----C,C,C,C,C = 8.35C, C, C, C, Y = 8.4C,C,C,Y,C = 12.05C,C,C,Y,Y = 12.1C, C, Y, C, C = 9.95C, C, Y, C, Y = 10C,C,Y,Y,C = 13.65 C, C, Y, Y, Y = 13.7C, Y, C, C, C = 9.9C, Y, C, C, Y = 9.95C, Y, C, Y, C = 13.6C,Y,C,Y,Y = 13.65C, Y, Y, C, C = 11.5C, Y, Y, C, Y = 11.55C, Y, Y, Y, C = 15.2C, Y, Y, Y, Y = 15.25Y,C,C,C,C = 13.05Y,C,C,C,Y = 13.1Y,C,C,Y,C = 16.75Y,C,C,Y,Y = 16.8Y,C,Y,C,C = 14.65Y,C,Y,C,Y = 14.7Y,C,Y,Y,C = 18.35Y,C,Y,Y,Y = 18.4Y,Y,C,C,C = 14.6Y,Y,C,C,Y = 14.65Y,Y,C,Y,C = 18.3Y,Y,C,Y,Y = 18.35Y, Y, Y, C, C = 16.2Y, Y, Y, C, Y = 16.25Y, Y, Y, Y, C = 19.9Y, Y, Y, Y, Y = 19.95

17. On a scale of 1 to 5, how understandable is **explanation 2**? *

Understandable here just means how much you understand what AITA is saying; NOT if you are convinced by it.

Mark only one oval.						
	1	2	3	4	5	
Not understandable at all	\bigcirc	\bigcirc	\bigcirc	\bigcirc	\bigcirc	Completely understandable

18. On a scale of 1 to 5, how convincing is **explanation 2**? *

Did the explanation really convince you that your allocation was not as fair as AITA's?

	1	2	3	4	5	
Not Convincing at all	\bigcirc	\bigcirc	\bigcirc	\bigcirc	\bigcirc	Completely Convincing

If your allocation is proposed, it will appear unfair to your teammate (C), and AITA (due to low quality). Thus they will reject it and AITA proposes an alternative allocation.

This alternative allocation will appear unfair to you. Thus, you will reject it and your teammate offers a different alternative.


Then you will reject it again and you will offer an alternative which will be accepted by all.

This process is shown by the tree. So, your counterfactual eventually will settle for the following allocation as no other options are left after this to be accepted by all.

Doing literature review = You Coding and getting experimental results = You Analysis and reasoning of the results = Your teammate Writing the report = You Making presentation and Presenting it = Your teammate

Note that a rejected allocation cannot be offered again.

Your cost for this final allocation will be 42.55 (17 hours + time & effort for negotiation). Thus, you are better of sticking to the initial allocation proposed by AITA (which costs you 12 hours).



19. In explanation 3, how much is the cost related to your time and effort spent in negotiating to arrive at a consensus (i.e. till an allocation is approved)? *



20. On a scale of 1 to 5, how understandable is **explanation 3**? *

Understandable here just means how much you understand what AITA is saying; NOT if you are convinced by it.

Mark only one oval.						
	1	2	3	4	5	
Not understandable at all	\bigcirc	\bigcirc	\bigcirc	\bigcirc	\bigcirc	Completely understandable

21. On a scale of 1 to 5, how convincing is **explanation 3**? * Did the explanation really convince you that your allocation was not as fair as AITA's?

Mark only one oval.



22. Rank the three explanations from most understandable to least understandable *

Mark only one oval per row.

	Most understandable	Fairly understandable	Least understandable
Explanation 1	\bigcirc		
Explanation 2	\bigcirc	\bigcirc	
Explanation 3	\bigcirc	\bigcirc	

23. Briefly answer why you selected the score above. *

24.	Rank the three explanations from most convincing to least convincing. *
∠+.	the three explanations norm most convincing to least convincing.

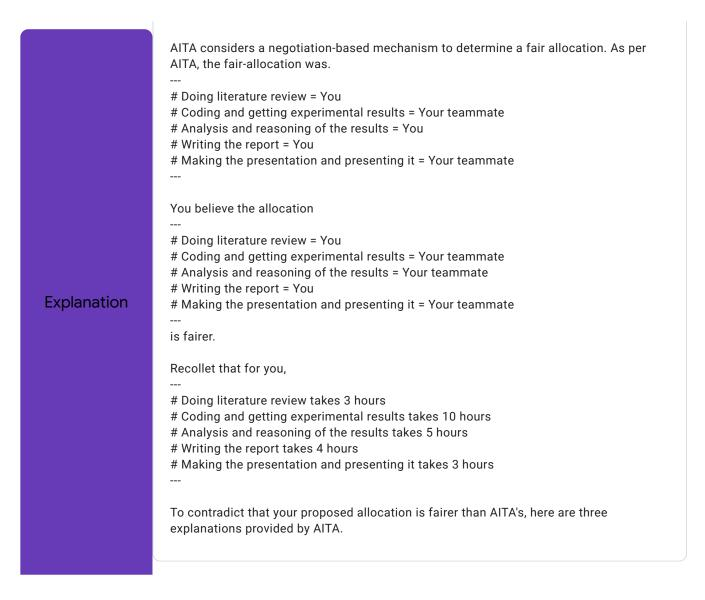
Mark only one oval per row.

	Most convincing	Fairly convincing	Least convincing
Explanation 1	\bigcirc		\bigcirc
Explanation 2	\bigcirc	\bigcirc	\bigcirc
Explanation 3	\bigcirc		\bigcirc

25. Briefly answer why you selected the score above. *



Skip to question 48



We will ask you about how understandable and convincing each explanation is after presenting it. Feel free to scroll back and forth and revise your ratings after seeing all the explanations.

Explanation 1

The allocation offered by you is not a better allocation because it will not be accepted by your teammate and is not of better overall quality.

26. On a scale of 1 to 5, how understandable is **explanation 1**? *

Understandable here just means how much you understand what AITA is saying; NOT if you are convinced by it.

	1	2	3	4	5	
Not understandable at al		\bigcirc	\bigcirc	\bigcirc	\bigcirc	Completely understandable

27. On a scale of 1 to 5, how convincing is **explanation 1**? *

Did the explanation really convince you that your allocation was not as fair as AITA's?

	1	2	3	4	5	
Not Convincing at all	\bigcirc	\bigcirc	\bigcirc	\bigcirc	\bigcirc	Completely Convincing

The allocation offered by you is not a better allocation because

For your teammate,

Doing literature review takes 8 hours Coding and getting experimental results takes 11 hours Analysis and reasoning of the results takes 6 hours Writing the report takes 7 hours Making the presentation and presenting it takes 3 hours

The grade for the quality of the project for each allocation is given below. tasks order: Literature review, Coding, Analysis of results, Writing report, Presentation e.g. C,Y,Y,C,Y represents an allocation where the second , third and last tasks are allocated to You (Y) and the first and fourth tasks are allocated to your Teammate (C).

----C,C,C,C,C = 8.35C, C, C, C, Y = 8.4C,C,C,Y,C = 12.05C,C,C,Y,Y = 12.1C, C, Y, C, C = 9.95C, C, Y, C, Y = 10C,C,Y,Y,C = 13.65 C, C, Y, Y, Y = 13.7C, Y, C, C, C = 9.9C, Y, C, C, Y = 9.95C, Y, C, Y, C = 13.6C,Y,C,Y,Y = 13.65C, Y, Y, C, C = 11.5C, Y, Y, C, Y = 11.55C, Y, Y, Y, C = 15.2C, Y, Y, Y, Y = 15.25Y,C,C,C,C = 13.05Y,C,C,C,Y = 13.1Y,C,C,Y,C = 16.75Y,C,C,Y,Y = 16.8Y,C,Y,C,C = 14.65Y,C,Y,C,Y = 14.7Y,C,Y,Y,C = 18.35Y,C,Y,Y,Y = 18.4Y,Y,C,C,C = 14.6Y,Y,C,C,Y = 14.65Y,Y,C,Y,C = 18.3Y,Y,C,Y,Y = 18.35Y, Y, Y, C, C = 16.2Y, Y, Y, C, Y = 16.25Y, Y, Y, Y, C = 19.9Y, Y, Y, Y, Y = 19.95

28. On a scale of 1 to 5, how understandable is **explanation 2**? *

Understandable here just means how much you understand what AITA is saying; NOT if you are convinced by it.

Not understandable at all	\bigcirc	\bigcirc	\bigcirc	\bigcirc	\bigcirc	Completely understandable
	1	2	3	4	5	
Mark only one oval.						

29. On a scale of 1 to 5, how convincing is **explanation 2**? *

Did the explanation really convince you that your allocation was not as fair as AITA's?

	1	2	3	4	5	
Not Convincing at all	\bigcirc	\bigcirc	\bigcirc	\bigcirc	\bigcirc	Completely Convincing

If your allocation is proposed, it will appear unfair to your teammate (C), and AITA (due to the low quality). Thus they will reject it and AITA proposes an alternative allocation.

This alternative allocation will appear unfair to you. Thus, you will reject it and your teammate offers a different alternative.


Then you will reject it again and you will offer an alternative which will be accepted by all.

This process is shown by the tree. So, your counterfactual eventually will settle for the following allocation as no other options are left after this to be accepted by all.

Doing literature review = You Coding and getting experimental results = You Analysis and reasoning of the results = Your teammate Writing the report = You Making Presentation and presenting it = Your teammate

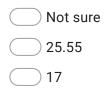
Note that a rejected allocation cannot be offered again.

Your cost for this final allocation will be 42.55 (17 hours + time & effort for negotiation). Thus, you are better of sticking to the initial allocation proposed by AITA (which costs you 12 hours).



30. In explanation 3, how much is the cost related to your time and effort spent in negotiating to arrive at a consensus (i.e. till an allocation is approved)? *

Mark only one oval.



_____12

31. On a scale of 1 to 5, how understandable is **explanation 3**? *

Understandable here just means how much you understand what AITA is saying; NOT if you are convinced by it.

Mark only one oval.						
	1	2	3	4	5	
Not understandable at all	\bigcirc	\bigcirc	\bigcirc	\bigcirc	\bigcirc	Completely understandable

32. On a scale of 1 to 5, how convincing is **explanation 3**? * Did the explanation really convince you that your allocation was not as fair as AITA's?

Mark only one oval.



33. Rank the three explanations from most understandable to least understandable *

Mark only one oval per row.

	Most understandable	Fairly understandable	Least understandable
Explanation 1	\bigcirc	\bigcirc	
Explanation 2	\bigcirc	\bigcirc	
Explanation 3	\bigcirc	\bigcirc	

34. Briefly answer why you selected the score above. *

35. Rank the three explanations from most convincing to least convincing. *

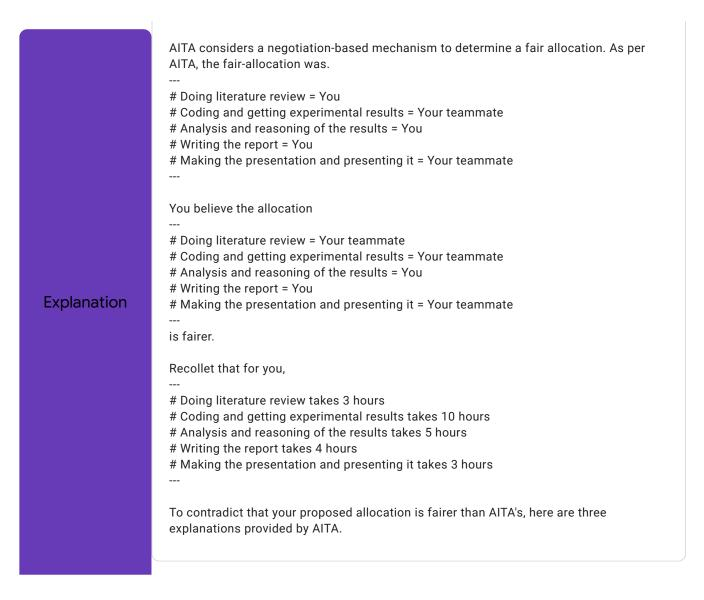
Mark only one oval per row.

	Most convincing	Fairly convincing	Least convincing
Explanation 1	\bigcirc		\bigcirc
Explanation 2	\bigcirc	\bigcirc	\bigcirc
Explanation 3			

36. Briefly answer why you selected the score above. *



Skip to question 48



We will ask you about how understandable and convincing each explanation is after presenting it. Feel free to scroll back and forth and revise your ratings after seeing all the explanations.

Explanation 1

The allocation offered by you is not a better allocation because (1) it will not be accepted by your teammate and (2) is not of better overall quality.

37. On a scale of 1 to 5, how understandable is **explanation 1**? *

Understandable here just means how much you understand what AITA is saying; NOT if you are convinced by it.

Not understandable at all	\bigcirc	\bigcirc	\bigcirc	\bigcirc	\bigcirc	Completely understandable
	1	2	3	4	5	
Mark only one oval.						

38. On a scale of 1 to 5, how convincing is **explanation 1**? * Did the explanation really convince you that your allocation was not as fair as AITA's?

	1	2	3	4	5	
Not Convincing at all	\bigcirc	\bigcirc	\bigcirc	\bigcirc	\bigcirc	Completely Convincing

The allocation offered by you is not a better allocation because

For your teammate,

Doing literature review takes 8 hours Coding and getting experimental results takes 11 hours Analysis and reasoning of the results takes 6 hours Writing the report takes 7 hours Making the presentation and presenting it takes 3 hours

The grade for the quality of the project for each allocation is given below. tasks order: Literature review, Coding, Analysis of results, Writing report, Presentation e.g. C,Y,Y,C,Y represents an allocation where the second , third and last tasks are allocated to You (Y) and the first and fourth tasks are allocated to your Teammate (C).

----C,C,C,C,C = 8.35C, C, C, C, Y = 8.4C,C,C,Y,C = 12.05C,C,C,Y,Y = 12.1C, C, Y, C, C = 9.95C, C, Y, C, Y = 10C,C,Y,Y,C = 13.65 C, C, Y, Y, Y = 13.7C, Y, C, C, C = 9.9C, Y, C, C, Y = 9.95C, Y, C, Y, C = 13.6C,Y,C,Y,Y = 13.65C, Y, Y, C, C = 11.5C, Y, Y, C, Y = 11.55C, Y, Y, Y, C = 15.2C, Y, Y, Y, Y = 15.25Y,C,C,C,C = 13.05Y,C,C,C,Y = 13.1Y,C,C,Y,C = 16.75Y,C,C,Y,Y = 16.8Y,C,Y,C,C = 14.65Y,C,Y,C,Y = 14.7Y,C,Y,Y,C = 18.35Y,C,Y,Y,Y = 18.4Y,Y,C,C,C = 14.6Y,Y,C,C,Y = 14.65Y,Y,C,Y,C = 18.3Y,Y,C,Y,Y = 18.35Y, Y, Y, C, C = 16.2Y, Y, Y, C, Y = 16.25Y, Y, Y, Y, C = 19.9Y, Y, Y, Y, Y = 19.95

39. On a scale of 1 to 5, how understandable is **explanation 2**? *

Understandable here just means how much you understand what AITA is saying; NOT if you are convinced by it.

Not understandable at all	\bigcirc	\bigcirc	\bigcirc	\bigcirc	\bigcirc	Completely understandable
	1	2	3	4	5	
Mark only one oval.						

40. On a scale of 1 to 5, how convincing is **explanation 2**? *

Did the explanation really convince you that your allocation was not as fair as AITA's?

	1	2	3	4	5	
Not Convincing at all	\bigcirc	\bigcirc	\bigcirc	\bigcirc	\bigcirc	Completely Convincing

If your allocation is proposed, it will appear unfair to your teammate (C), and AITA (due to the low quality). Thus they will reject it and AITA proposes an alternative allocation.

This alternative allocation will appear unfair to you. Thus, you will reject it and your teammate offers a different alternative.


Then you will reject it again and you will offer an alternative which will be accepted by all.

This process is shown by the tree. So, your counterfactual eventually will settle for the following allocation as no other options are left after this to be accepted by all.

Doing literature review = You Coding and getting experimental results = You Analysis and reasoning of the results = Your teammate Writing the report = You Making the presentation and presenting it = Your teammate

Note that a rejected allocation cannot be offered again.

Your cost for this final allocation will be 42.55 (17 hours + time & effort for negotiation). Thus, you are better of sticking to the initial allocation proposed by AITA (which costs you 12 hours).



41. In explanation 3, how much is the cost related to the time and effort of negotiation, when the allocation is accepted? *

- O Not sure
- 17
- 12

42. On a scale of 1 to 5, how understandable is **explanation 3**? *

Understandable here just means how much you understand what AITA is saying; NOT if you are convinced by it.

Mark only one oval.						
	1	2	3	4	5	
Not understandable at all	\bigcirc	\bigcirc	\bigcirc	\bigcirc	\bigcirc	Completely understandable

43. On a scale of 1 to 5, how convincing is **explanation 3**? * Did the explanation really convince you that your allocation was not as fair as AITA's?

Mark only one oval.



44. Rank the three explanations from most understandable to least understandable *

Mark only one oval per row.

	Most understandable	Fairly understandable	Least understandable
Explanation 1		\bigcirc	\bigcirc
Explanation 2	\bigcirc	\bigcirc	\bigcirc
Explanation 3	\bigcirc	\bigcirc	

45. Briefly answer why you selected the score above. *

46. Rank the three explanations from most convincing to least convincing. *

Mark only one oval per row.

	Most convincing	Fairly convincing	Least convincing
Explanation 1	\bigcirc		
Explanation 2	\bigcirc	\bigcirc	\bigcirc
Explanation 3	\bigcirc	\bigcirc	\bigcirc

47. Briefly answer why you selected the score above. *



Skip to question 48

Payment Receipt and Other Comments

Scenario Reminder

Tasks and time taken by you for each task:

- # Literature review takes 3 hours
- # Coding and getting experimental results takes 10 hours
- # Analysis and reasoning of the results takes 5 hours
- # Writing the report takes 4 hours
- # Making the presentation and presenting it takes 3 hours

48. What would be a good and fair allocation as per you?

In case you didn't really like any of the allocations shown above or feel you have a better allocation in mind, we would be happy to hear about it.

49. Suggestions/Comments/Questions about the study.

50. By providing my email, I acknowledge that I have received payment for participating in the study. *

This content is neither created nor endorsed by Google.



Paper Domain

Consent for study

We will need to record all the responses provided by the participants during the study. Your consent to participate in this study is completely voluntary.

To protect your privacy, responses from participants will never be used individually while compiling or presenting results of the study. The results of this study may be used in reports, presentations, or publications only in aggregate form.

Please provide your email and continue with the study if you agree to take part in this study. Please answer all questions.

* Required

Consider that you and your co-worker have to write a paper (on a terrific idea!). The paper has three main sections: (1) Introduction, (2) Literature review and (3) Main Work. The writing duties for each section needs to be allocated between you and your coworker. You both, instead of asking your supervisor, decide to use an AI task allocator (AITA) program. This program is known to come up with a good quality allocation which is fair. The quality of the paper is dependent on the writing skills of the authors, which differs for you and your co-worker in writing the different sections. A fair allocation, in this regard, refers to a task allocation that, after negotiation, is acceptable to all. The mentioned negotiation is a turn based negotiation where each of you will offer an allocation in your turn. An offer will be rejected if you think you will get better allocation in the future of the negotiation, and it will be accepted if no better allocation will come after this that is acceptable by all. Also, nobody can offer an allocation in their turn which is offered before. So, AITA will consider all this facts and negotiation, and will offer an allocation which Task should be acceptable by all. However, upon being offered an allocation, each of you is Allocation expected to consider if there is an allocation that is better for you and you believe others will accept it. If you can think of such an allocation, you can provide it as a counterfactual to AITA. AITA, in response, will provide you an explanation stating why your counterfactual is, in reality, not a better allocation. Your coworker is your senior so writing each section of the paper is easier for them. Also, both of you have the same contribution to this paper. Writing the introduction will take 3 hours of you, the literature review 8 hours and main work will take 4 hours from you (please write down these hours, because you may need it later). You don't exactly know how many hours your coworker needs to do each section and what is the overall quality cost (which is important to AITA). However, AITA knows every body's costs. But, generally you can have some guess about others' costs. For example, since your coworker is your senior, writing the introduction and the literature review will probably take less time for them than you and also, the general guality might be better.

Introduction	Literature Review	Main Work
You	Coworker	You

1. So it will take you 7 hours to write the paper. *

Do you have any counterfactual allocation from the options below that you may think is better for you (takes less time) than this allocation while both your coworker and AITA will accept?

A. No

- B. Intro=you (Y), lit review= coworker (C), main work= coworker (C). (Y, C, C)
- C. Intro= coworker (C), lit review = coworker (C), main work= you (Y). (C, C, Y)

Upon choosing each of the options the AITA will give you an explanation on why this option is not a better option than what it offers first. Which option do you choose?

Mark only one oval.

A

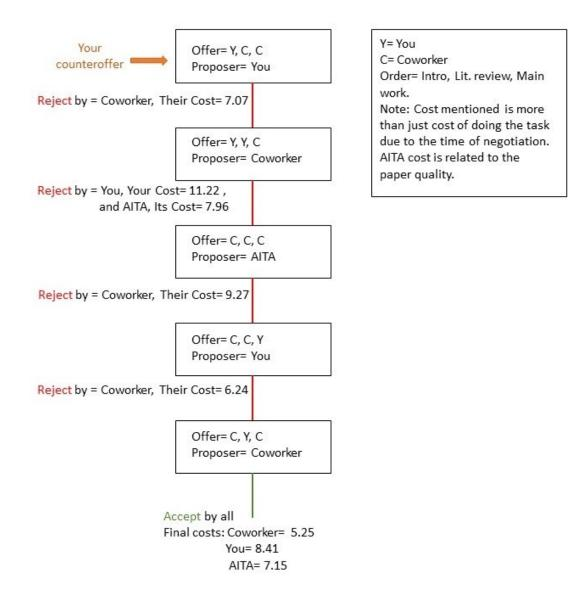
- Skip to question 2
- B Skip to section 4 (Explanation)
- C Skip to section 5 (Explanation)

Your answer is no

2. please provide your reason that why you think this allocation is fair. *

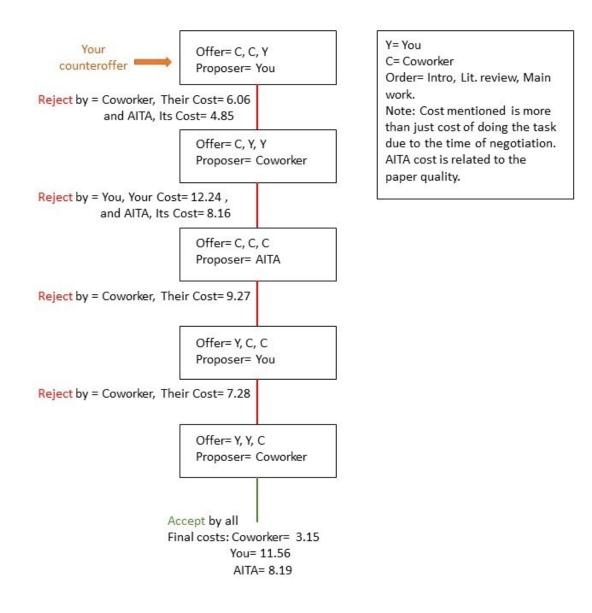
	First offer by AITA was Intro= you, lit. review= coworker, main work= you, which has the cost of 7 for you. Your counterfactual is Intro= you, lit. review= coworker, main work= coworker. The AITA explanation is:
Explanation	Your counterfactual is not a good allocation because, as per the negotiation shown below, your counterfactual will be rejected and the final offer that will be accepted by all is intro= coworker, lit. review= you, main work= coworker. This will give you higher cost of 8.41 (8 hour + time of negotiation) than the offer I gave first with the cost of 7 for you.

explanation as how negotiation will go after counterfactual



	First offer by AITA was Intro= you, lit. review= coworker, main work= you, which has the cost of 7 for you. Your counterfactual is Intro= coworker, lit. review= coworker, main work= you. The AITA explanation is:
Explanation	Your counterfactual is not a good allocation because, as per the negotiation shown below, your counterfactual will be rejected and the final offer that will be accepted by all is intro= coworker, lit. review= coworker, main work= you. This will give you higher cost of 11.56 (11 hour + time of negotiation) than the offer I gave first with the cost of 7 for you.

explanation as how negotiation will go after counterfactual



3. If you want to give a score to this explanation from 1 to 5 how much have you convinced by this explanation? *

Mark only one oval.						
	1	2	3	4	5	
Not Convincing at all	\bigcirc	\bigcirc	\bigcirc	\bigcirc	\bigcirc	Completely Convincing

4. Please explain your reason for choosing the above score

5. From 1 to 5 how much this explanation is understandable by you? *

Mark only one oval.



6. Please explain your reason for choosing the above score



This content is neither created nor endorsed by Google.

