Weakly Nonlinear Analysis of Peanut-Shaped Deformations for Localized Spots of Singularly Perturbed Reaction-Diffusion Systems

Tony Wong* N

Michael J. Ward* †

September 17, 2020

Abstract

Spatially localized 2-D spot patterns occur for a wide variety of two component reaction-diffusion systems in the singular limit of a large diffusivity ratio. Such localized, far-from-equilibrium, patterns are known to exhibit a wide range of different instabilities such as breathing oscillations, spot annihilation, and spot self-replication behavior. Prior numerical simulations of the Schnakenberg and Brusselator systems have suggested that a localized peanut-shaped linear instability of a localized spot is the mechanism initiating a fully nonlinear spot self-replication event. From a development and implementation of a weakly nonlinear theory for shape deformations of a localized spot, it is shown through a normal form amplitude equation that a peanut-shaped linear instability of a steady-state spot solution is always subcritical for both the Schnakenberg and Brusselator reaction-diffusion systems. The weakly nonlinear theory is validated by using the global bifurcation software pde2path [H. Uecker et al., Numerical Mathematics: Theory, Methods and Applications, 7(1), (2014)] to numerically compute an unstable, non-radially symmetric, steady-state spot solution branch that originates from a symmetry-breaking bifurcation point.

1 Introduction

Spatially localized patterns arise in a diverse range of applications including, the ferrocyanide-iodate-sulphite (FIS) reaction (cf. [14], [15]), the chloride-dioxide-malonic acid reaction (cf. [6]), certain electronic gas discharge systems [1], fluid-convection phenomena [10], and the emergence of plant root hair cells mediated by the plant hormone auxin (cf. [2]), among others. One qualitatively novel feature in many of these settings is the observation that spatially localized spot-type patterns can undergo a seemingly spontaneous self-replication process.

Many of these observed localized patterns, most notably those in chemical physics and biology, are modeled by nonlinear reaction-diffusion (RD) systems. In [25], where the two-component Gray-Scott RD model was used to qualitatively model the FIS reaction, full PDE simulations revealed a wide variety of highly complex spatio-temporal localized patterns including, self-replicating spot patterns, stripe patterns, and labyrinthian space-filling curves (see also [27], [19] and [20]). This numerical study showed convincingly that in the fully nonlinear regime a two-component RD system with seemingly very simple reaction kinetics can admit highly intricate solution behavior, which cannot be described by a conventional Turing stability analysis (cf. [31]) of some spatially uniform base state. For certain three-component RD systems in the limit of small diffusivity, Nishiura et. al. (cf. [23], [29]) showed from PDE simulations and a weakly nonlinear bifurcation analysis that a subcritical peanut-shaped instability of a localized radially symmetric spot plays a key role in understanding the dynamics of traveling spot solutions. These previous studies, partially motivated by the pioneering numerical study of [25], have provided the impetus for developing new theoretical approaches to analyze some of the novel dynamical behaviors and instabilities of localized patterns in RD systems in the "far-from-equilibrium" regime [21]. A survey of some novel phenomena and theoretical approaches associated with localized pattern formation problems are given in [36], [21] and [10]. The main goal of this paper is to use a weakly nonlinear analysis to study the onset of spot self-replication for certain

^{*}Dept. of Mathematics, Univ. of British Columbia, Vancouver, B.C., Canada.

[†]corresponding author, ward@math.ubc.ca

two-component RD systems in the so-called "semi-strong" regime, characterized by a large diffusivity ratio between the solution components.

The derivation of amplitude, or normal form, equations using a multi-scale perturbation analysis is a standard approach for characterizing the weakly nonlinear development of small amplitude patterns near bifurcation points. It has been used with considerable success in physical applications, such as in hydrodynamic stability theory and materials science (cf. [5], [38]) and in biological and chemical modeling through RD systems defined in planar spatial domains and on the sphere (cf. [38], [17], [18], [3]). However, in certain applications, the effectiveness of normal form theory is limited owing to the existence of subcritical bifurcations (cf. [3]) or the need for an extreme fine-tuning of the model parameters in order to be within the range of validity of the theory (cf. [43]). In contrast to the relative ease in undertaking a weakly nonlinear theory for an RD system near a Turing bifurcation point of the linearization around a spatially uniform or patternless state, it is considerably more challenging to implement such a theory for spatially localized steady-state patterns. This is owing to the fact that the linearization of the RD system around a spatially localized spot solution leads to a singularly perturbed eigenvalue problem in which the underlying linearized operator is spatially heterogeneous. In addition, various terms in the multi-scale expansion that are needed to derive the amplitude equation involve solving rather complicated spatially inhomogeneous boundary value problems. In this direction, a weakly nonlinear analysis of temporal amplitude oscillations (breathing instabilities) of 1-D spike patterns was developed for a class of generalized Gierer-Meinhardt (GM) models in [37] and for the Gray-Scott and Schnakenberg models in [9]. A criterion for whether these oscillations, emerging from a Hopf bifurcation point of the linearization, are subcritical or supercritical was derived. A related weakly nonlinear analysis for competition instabilities of 1-D steady-state spike patterns for the GM and Schnakenberg models, resulting from a zero-eigenvalue crossing of the linearization, was developed in [16]. Finally, for a class of coupled bulk-surface RD systems, a weakly nonlinear analysis for Turing, Hopf, and codimension-two Turing-Hopf bifurcations of a patterned base-state was derived in [24].

The focus of this paper is to develop and implement a weakly nonlinear theory to analyze branching behavior associated with peanut-shaped deformations of a locally radially symmetric steady-state spot solution for certain singularly perturbed RD systems. Previous numerical simulations of the Schnakenberg and Brusselator RD systems in [13], [28] and [32] (see also [30]) have indicated that a non-radially symmetric peanut-shape deformation of the spot profile can, in certain cases, trigger a fully nonlinear spot self-replication event. The parameter threshold for the onset of this shape deformation linear instability has been calculated in [13] and [28] for the Schnakenberg and Brusselator models, respectively. We will extend this linear theory by using a multi-scale perturbation approach to derive a normal form amplitude equation characterizing the local branching behavior associated with peanut-shaped instabilities of the spot profile. From a numerical evaluation of the coefficients in this amplitude equation we will show that a peanut-shaped instability of the spot profile is always subcritical for both the Schnakenberg and Brusselator models. This theoretical result supports the numerical findings in [13], [28] and [32] that a peanut-shaped instability of a localized spot is the trigger for a fully nonlinear spot-splitting event, and it solves an open problem discussed in the survey article [39].

The dimensionless Schnakenberg model in the two-dimensional unit disk $\Omega = \{\mathbf{x} : |\mathbf{x}| \leq 1\}$ is formulated as

$$v_t = \varepsilon^2 \Delta v - v + uv^2, \qquad \tau u_t = D\Delta u + a - \varepsilon^{-2} uv^2, \quad \mathbf{x} \in \Omega,$$
 (1.1)

with $\partial_n v = \partial_n u = 0$ on $\partial\Omega$. Here $\varepsilon \ll 1$, $D = \mathcal{O}(1)$, $\tau = \mathcal{O}(1)$, and the constant a > 0 is called the feed-rate. For a spot centered at the origin of the disk, the contour plot in Fig. 1 of v at different times, as computed numerically from (1.1), shows a spot self-replication event as the feed-rate a is slowly ramped above the threshold value $a_c \approx 8.6$. At this threshold value of a the spot profile becomes unstable to a peanut-shaped deformation (see §3 for the linear stability analysis).

Rigorous analytical results for the existence and linear stability of localized spot patterns for the Schnakenberg model (1.1) in the large D regime $D = \mathcal{O}(\nu^{-1})$, where $\nu = -1/\log \varepsilon$, are given in [41] and for the related Gray-Scott model in [40] (see [42] for a survey of such rigorous results). For the regime $D = \mathcal{O}(1)$, a hybrid analytical-numerical approach, which has the effect of summing all logarithmic terms in powers of ν , was developed in [13] to construct quasi-equilibrium patterns, to analyze their linear stability properties, and to characterize slow spot dynamics. An extension of this hybrid methodology applied to other RD systems was given in [4], [28], [30], [32] and [2], and is surveyed in [39].

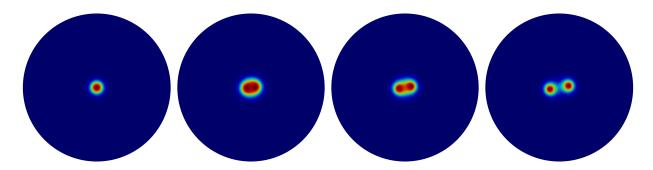


Figure 1: Contour plot of v from a numerical solution of the Schnakenberg RD system (1.1) in the unit disk at four different times showing a spot self-replication event as the feed-rate a is slowly increased past the peanut-shape instability threshold $a_c \approx 8.6$ of a localized spot. Parameters are D=1, $\tau=1$, $\varepsilon=0.03$ and $a=\min(8.6+0.06\,t,10)$. Left: t=2. Left-Middle: t=68. Right-middle: t=74. Right: t=82.

We remark that the mechanism underlying the self-replication of 1-D localized patterns is rather different than the more conventional symmetry-breaking mechanism that occurs in 2-D. In a one-dimensional domain, the self-replication behavior of spike patterns has been interpreted in terms of a nearly-coinciding hierarchical saddle-node global bifurcation structure of branches of multi-spike equilibria, together with the existence of a dimple-shaped eigenfunction of the linearization near the saddle-node point (see [22], [8], [7], [12], [35], [11], [19], [27] and the references therein).

The outline of this paper is as follows. For the Schnakenberg RD model (1.1), in §2 we use the method of matched asymptotic expansions to construct a steady-state, locally radially symmetric, spot solution centered at the origin of the unit disk. In §3 we perform a linear stability analysis for non-radially symmetric perturbations of this localized steady-state, and we numerically compute the threshold conditions for the onset of a peanut-shaped instability of a localized spot. Although much of this steady-state and linear stability theory has been described previously in [13], it provides the required background context for describing the new weakly nonlinear theory in §4. More specifically, in §4 we develop and implement a weakly nonlinear analysis to characterize the branching behavior associated with peanut-shaped instabilities of a localized spot. From a numerical evaluation of the coefficients in the resulting normal form amplitude equation we show that a peanut-shaped deformation of a localized spot is subcritical. By using the bifurcation software pde2path [34], the weakly nonlinear theory is validated in §4.1 by numerically computing an unstable non-radially symmetric steady-state spot solution branch that emerges from the peanut-shaped linear stability threshold of a locally radially symmetric spot solution. In §5 we perform a similar multi-scale asymptotic reduction to derive an amplitude equation characterizing the weakly nonlinear development of peanut-shaped deformations of a localized spot for the Brusselator RD model, originally introduced in [26]. From a numerical evaluation of the coefficients in this amplitude equation, which depend on a parameter in the Brusselator reaction-kinetics, it is shown that peanut-shaped linear instabilities are always subcritical. This theoretical result predicting subcriticality is again validated using pde2path [34]. In §6 we summarize a few key qualitative features of our hybrid analytical-numerical approach to derive the amplitude equation, and we discuss a few possible extensions of this work.

2 Asymptotic construction of steady state solution

We use the method of matched asymptotic expansions to construct a steady-state single spot solution centered at $\mathbf{x}_0 = \mathbf{0}$ in the unit disk. In the inner region near $\mathbf{x} = 0$, we set

$$v = \sqrt{D} V(\mathbf{y}), \quad u = U(\mathbf{y})/\sqrt{D}, \quad \text{where} \quad \mathbf{y} = \varepsilon^{-1} \mathbf{x}.$$
 (2.2)

In the inner region, for $\mathbf{y} \in \mathbb{R}^2$, the steady-state problem is

$$\Delta_{\mathbf{y}}V - V + UV^2 = 0$$
, $\Delta_{\mathbf{y}}U - UV^2 + \frac{a\varepsilon^2}{\sqrt{D}} = 0$. (2.3)

We seek a radially symmetric solution in the form $V = V_0(\rho) + o(1)$ and $U = U_0(\rho) + o(1)$, where $\rho = |\mathbf{y}|$. Upon neglecting the $\mathcal{O}(\varepsilon^2)$ terms, we obtain the *core problem*

$$\Delta_{\rho} V_0 - V_0 + U_0 V_0^2 = 0, \quad \Delta_{\rho} U_0 - U_0 V_0^2 = 0, \quad \text{where } \Delta_{\rho} \equiv \partial_{\rho\rho} + \rho^{-1} \partial_{\rho},
U_0'(0) = V_0'(0) = 0; \quad V_0 \to 0, \quad U_0 \sim S \log \rho + \chi(S) + o(1), \quad \text{as } \rho \to \infty,$$
(2.4)

In particular, we must allow U_0 to have far-field logarithmic growth whose strength is characterized by the parameter S > 0, which will be determined below (see (2.8)) in terms of the feed rate parameter a. The $\mathcal{O}(1)$ term in the far-field behavior depends on S, and is denoted by $\chi(S)$. It must be computed numerically from the BVP (2.4). A plot of the numerically-computed χ versus S is shown in Fig. 2. By integrating the U_0 equation in (2.4), we obtain the identity that

$$S = \int_0^\infty U_0 V_0^2 \, \rho \, \mathrm{d}\rho \,. \tag{2.5}$$

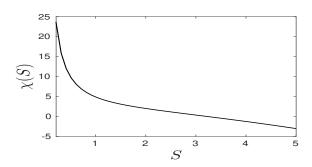


Figure 2: Numerical result for χ versus the source strength parameter S, as computed numerically from the BVP (2.4).

In the limit $\varepsilon \to 0$, the term $\varepsilon^{-2}uv^2$ in the outer region can be represented, in the sense of distributions, as a Dirac source term using the correspondence rule

$$\varepsilon^{-2}uv^2 \to 2\pi\sqrt{D}\left(\int_0^\infty U_0 V_0^2 \rho \, d\rho\right) \, \delta(\mathbf{x}) = 2\pi S\sqrt{D} \, \delta(\mathbf{x}) \,, \tag{2.6}$$

where (2.5) was used. As a result, the outer problem for u in (1.1) is

$$\Delta u = -\frac{a}{D} + \frac{2\pi S}{\sqrt{D}} \delta(\mathbf{x}), \quad \mathbf{x} \in \Omega; \qquad \partial_n u = 0, \quad \mathbf{x} \in \partial\Omega.$$
 (2.7)

We integrate (2.7) over the disk and use the Divergence theorem and $|\Omega| = \pi$, to get

$$S = \frac{a|\Omega|}{2\pi\sqrt{D}} = \frac{a}{2\sqrt{D}}.$$
 (2.8)

To represent the solution to (2.7) we introduce the Neumann Green's function $G(\mathbf{x}; \mathbf{x}_0)$ for the unit disk, which is defined uniquely by

$$\Delta G = \frac{1}{|\Omega|} - \delta(\mathbf{x} - \mathbf{x}_0), \quad \mathbf{x} \in \Omega; \qquad \partial_n G = 0, \quad \mathbf{x} \in \partial\Omega;$$

$$\int_{\Omega} G d\mathbf{x} = 0, \quad G \sim -\frac{1}{2\pi} \log|\mathbf{x} - \mathbf{x}_0| + R_0 + o(1), \quad \text{as} \quad \mathbf{x} \to \mathbf{x}_0,$$
(2.9)

where R_0 is the regular part of the Green's function. The solution to (2.7) is

$$u = -\frac{2\pi S}{\sqrt{D}}G(\mathbf{x}; \mathbf{0}) + \bar{u}, \qquad (2.10)$$

where \bar{u} is a constant to be determined below by asymptotic matching the inner and outer solutions. The Neumann Green's function with singularity at the origin is

$$G(\mathbf{x}; \mathbf{0}) = -\frac{1}{2\pi} \log |\mathbf{x}| + \frac{|\mathbf{x}|^2}{4\pi} - \frac{3}{8\pi}.$$
 (2.11)

Therefore, by using (2.11) in (2.10), the outer solution u satisfies

$$u = \frac{S}{\sqrt{D}} \log |\mathbf{x}| + \frac{3S}{4\sqrt{D}} + \bar{u} + \mathcal{O}(|\mathbf{x}|^2), \quad \text{as} \quad \mathbf{x} \to \mathbf{0}.$$
 (2.12)

By using the far-field behavior of the inner solution U in (2.4), we obtain for $\rho \gg 1$ that

$$u = \frac{U}{\sqrt{D}} \sim \frac{1}{\sqrt{D}} \left[S \log |\mathbf{x}| + \frac{S}{\nu} + \chi(S) \right], \text{ where } \nu \equiv -\frac{1}{\log \varepsilon}.$$
 (2.13)

From an asymptotic matching of (2.12) and (2.13), we identity \bar{u} as

$$\bar{u} = \frac{1}{\sqrt{D}} \left(\chi(S) + \frac{S}{\nu} - \frac{3S}{4} \right) .$$
 (2.14)

Upon substituting (2.14) and (2.11) into (2.10) we conclude that the outer solution is

$$u = \frac{1}{\sqrt{D}} \left(S \log |\mathbf{x}| - \frac{S|\mathbf{x}|^2}{2} + \chi(S) + \frac{S}{\nu} \right), \quad \text{where} \quad S = \frac{a}{2\sqrt{D}}.$$
 (2.15)

Remark 2.1 Our asymptotic approximation of matching the core solution to the outer solution effectively sums all the logarithmic term in the expansion in powers of ν . (see [13] and the references therein). Since the spot is centered at the origin of the unit disk, there is no $\mathcal{O}(\varepsilon)$ term in the local behavior near $\mathbf{x} = 0$ of the outer solution. More specifically, setting $\mathbf{x} = \varepsilon y$, the outer solution (2.15) yields

$$u \sim \frac{1}{\sqrt{D}} \left(S \log |\mathbf{y}| + \chi(S) - \frac{S\varepsilon^2 |\mathbf{y}|^2}{2} \right),$$
 (2.16)

as we approach the inner region, which yields an unmatched $\mathcal{O}(\varepsilon^2)$ term. Together with (2.3), this implies that the steady-state inner solution has the asymptotics $V \sim V_0 + \mathcal{O}(\varepsilon^2)$ and $U \sim U_0 + \mathcal{O}(\varepsilon^2)$. This estimate is needed below in our weakly nonlinear analysis. In contrast, when a spot is not centered at its steady-state location, the correction to V_0 and U_0 in the inner expansion is $\mathcal{O}(\varepsilon)$ and is determined by the gradient of the regular part of the Green's function.

3 Linear stability analysis

In this section, we perform a linear stability analysis of the steady-state one-spot solution in the unit disk. For convenience, we will represent a column vector by the notation (u_1, u_2) or $\begin{pmatrix} u_1 \\ u_2 \end{pmatrix}$. For a steady-state spot centered at the origin, we will formulate the linearized stability problem in the quarter disk, defined by $\Omega_+ = \{ \mathbf{x} = (x, y) : |\mathbf{x}| < 1, x \ge 0, y \ge 0 \}$.

Let v_e , u_e be the steady-state spot solution centered at the origin. We introduce the perturbation

$$v = v_e + e^{\lambda t} \phi, \quad u = u_e + e^{\lambda t} \eta, \tag{3.17}$$

into (1.1) and linearize. This leads to the singularly perturbed eigenvalue problem

$$\varepsilon^2 \Delta \phi - \phi + 2u_e v_e \phi + v_e^2 \eta = \lambda \phi, \qquad D \Delta \eta - \varepsilon^{-2} (2u_e v_e \phi + v_e^2 \eta) = \tau \lambda \eta, \qquad (3.18)$$

with $\partial_n \phi = \partial_n \eta = 0$ on $\partial \Omega$.

In the inner region near $\mathbf{x} = \mathbf{0}$ we introduce

$$\begin{pmatrix} \phi \\ \eta \end{pmatrix} = \operatorname{Re}(e^{im\theta}) \begin{pmatrix} \Phi(\rho) \\ N(\rho)/D \end{pmatrix}, \quad \text{where} \quad \rho = |\mathbf{y}| = \varepsilon |\mathbf{x}|, \quad \theta = \arg(\mathbf{y}),$$
(3.19)

with m=2,3,... With $v_e \sim \sqrt{D}V_0$ and $u_e \sim U_0/\sqrt{D}$, we neglect the $\mathcal{O}(\varepsilon^2)$ terms to obtain the eigenvalue problem

$$\mathcal{L}_m \begin{pmatrix} \Phi \\ N \end{pmatrix} + \begin{pmatrix} -1 + 2U_0 V_0 & V_0^2 \\ -2U_0 V_0 & -V_0^2 \end{pmatrix} \begin{pmatrix} \Phi \\ N \end{pmatrix} = \lambda \begin{pmatrix} 1 & 0 \\ 0 & 0 \end{pmatrix} \begin{pmatrix} \Phi \\ N \end{pmatrix} , \qquad (3.20)$$

where the operator \mathcal{L}_m is defined by $\mathcal{L}_m \mathbf{\Phi} = \partial_{\rho\rho} \mathbf{\Phi} + \rho^{-1} \partial_{\rho} \mathbf{\Phi} - m^2 \rho^{-2} \mathbf{\Phi}$. We seek eigenfunctions of (5.79) with $\mathbf{\Phi} \to 0$ and $N \to 0$ as $\rho \to \infty$. An unstable eigenvalue of this spectral problem satisfying $\text{Re}(\lambda) > 0$ corresponds to a non-radially symmetric spot-deformation instability.

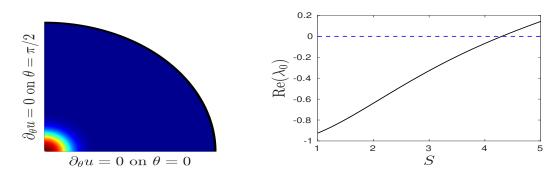


Figure 3: Left panel: Plot of the quarter-disk geometry for the linearized stability problem with a steadystate spot centered at the origin when $S = S_c$. Right panel: Plot of the numerically computed real part of the eigenvalue λ_0 with the largest real part to (3.20) for angular mode m = 2. We compute $\text{Re}(\lambda_0) = 0$ (dotted line) when $S = S_c \approx 4.3022$ (see also [13]).

For each angular mode m=2,3,..., the eigenvalue λ_0 of (3.20) with the largest real part is a function of the source strength S. To determine λ_0 we discretize (3.20) as done in [13] to obtain a finite-dimensional generalized eigenvalue problem. We calculate λ_0 numerically from this discretized problem, with the results shown in the right panel of Fig. 3. In the left panel of Fig. 3 we show the quarter-disk geometry.

For the angular mode m=2, we find that $\text{Re}(\lambda_0)=0$ when $S=S_c\approx 4.3022$, which agrees with the result first obtained in [13]. At this critical value of S, we define

$$V_c(\rho) \equiv V_0(\rho; S_c), \quad U_c(\rho) \equiv U_0(\rho; S_c), \quad M_c \equiv \begin{pmatrix} -1 + 2U_c V_c & V_c^2 \\ -2U_c V_c & -V_c^2 \end{pmatrix},$$
 (3.21)

so that there exists a non-trivial solution, labeled by $\Phi_c \equiv (\Phi_c, N_c)$, to

$$\mathcal{L}_2 \mathbf{\Phi}_c + M_c \mathbf{\Phi}_c = \mathbf{0} \,. \tag{3.22}$$

For m=2, we have that $\Phi_c \to 0$ exponentially as $\rho \to \infty$ and $N_c = \mathcal{O}(\rho^{-2})$ as $\rho \to \infty$. As such, we impose $\partial_\rho N_c \sim -2N_c/\rho$ for $\rho \gg 1$. Since (3.22) is a linear homogeneous system, the solution is unique up to a multiplicative constant. We normalize the solution to (3.22) using the condition

$$\int_0^\infty \Phi_c^2 \rho \, d\rho = 1. \tag{3.23}$$

A plot of the numerically computed inner solution V_c and U_c is shown in Fig. 4.

Next, for $S = S_c$, it follows that there exists a nontrivial solution $\Phi_c^* = (\Phi_c^*, N_c^*)$ to the adjoint problem

$$\mathcal{L}_2 \mathbf{\Phi}_c^* + M_c^T \mathbf{\Phi}_c^* = \mathbf{0}, \quad \Phi_c^* \to 0, \quad \partial_\rho N_c^* \sim -\frac{2N_c^*}{\rho} \quad \text{as} \quad \rho \to \infty,$$
 (3.24)

for which we impose the convenient normalization condition $\int_0^\infty (\Phi_c^*)^2 \rho \, d\rho = 1$.

In Fig. 5 we plot the numerically computed nullvector Φ_c and N_c , satisfying (3.22), as well as the adjoint Φ_c^* and N_c^* , satisfying (3.24).

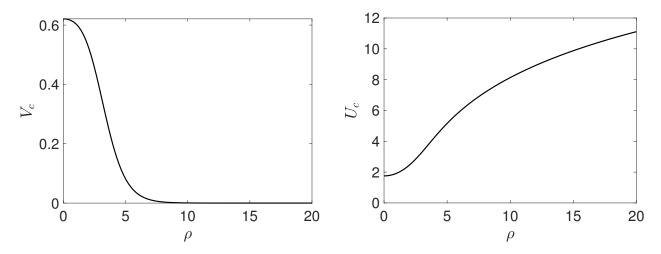


Figure 4: Numerical solution to (2.4) at the peanut-splitting threshold $S=S_c\approx 4.3022$. Left panel: $V_c=V_0(\rho;S_c)$. Right panel: $U_c=U_0(\rho;S_c)$.

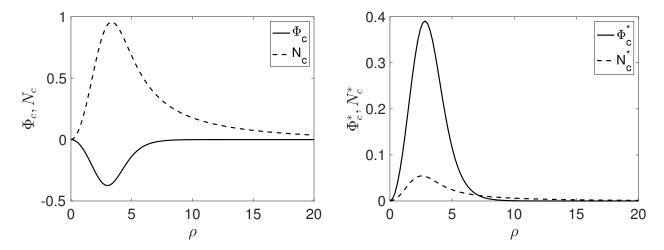


Figure 5: The numerically computed null vector and the adjoint satisfying (3.22) and (3.24), respectively. Left panel: Φ_c and N_c versus ρ . Right panel: Φ_c^* and N_c^* versus ρ .

3.1 Eigenvalue of splitting perturbation theory

In this subsection we calculate the change in the eigenvalue associated with the mode m=2 shape deformation when S is slightly above S_c . This calculation is needed to clearly identify the linear term in the amplitude equation for peanut-splitting instabilities, as derived below in §4 using a weakly nonlinear analysis.

We denote $V_0(\rho; S)$ and $U_0(\rho; S)$ as the solution to the core problem (2.4). The linearized eigenproblem associated with the angular mode m = 2 is given by

$$\mathcal{L}_2 \Phi + M \Phi = \lambda B \Phi$$
, where $M = \begin{pmatrix} -1 + 2U_0 V_0 & V_0^2 \\ -2U_0 V_0 & -V_0^2 \end{pmatrix}$, $B = \begin{pmatrix} 1 & 0 \\ 0 & 0 \end{pmatrix}$. (3.25)

When $S = S_c$, we have $V_c = V_0(\rho; S_c)$, $U_c = U_0(\rho; S_c)$ and $M = M_c$, for which $\lambda = 0$ is an eigenvalue in (3.25). We now calculate the change in the eigenvalue λ when

$$S = S_c + \sigma^2$$
, where $\sigma \ll 1$. (3.26)

For convenience, we introduce the short hand notation

$$\partial_S V_c = \partial_S V_0 \mid_{S=S_c}, \qquad \partial_S U_c = \partial_S U_0 \mid_{S=S_c}.$$

We first expand the core solution for $\sigma \ll 1$ as

$$V_0 = V_c + \sigma^2 \partial_S V_c + \dots, \quad U_0 = U_c + \sigma^2 \partial_S U_c + \dots, \tag{3.27}$$

so that the perturbation to the matrix M is

$$M = M_c + \sigma^2 M_1 + \dots, \quad \text{with} \quad M_1 = \begin{pmatrix} 2\partial_S(U_c V_c) & \partial_S(V_c^2) \\ -2\partial_S(U_c V_c) & -\partial_S(V_c^2) \end{pmatrix}, \tag{3.28}$$

where we write $\partial_S(V_cU_c) = \partial_S(V_0U_0)|_{S=S_c}$ and $\partial_S(V_c^2) = \partial_S(V_0^2)|_{S=S_c}$.

Next, we expand the eigenpair for $\sigma \ll 1$ as

$$\lambda = \sigma^2 \lambda_1 + \dots, \quad \begin{pmatrix} \Phi \\ N \end{pmatrix} = \begin{pmatrix} \Phi_c \\ N_c \end{pmatrix} + \sigma^2 \begin{pmatrix} \Phi_1 \\ N_1 \end{pmatrix} + \dots$$
 (3.29)

We substitute (3.27), (3.28) and (3.29) into (3.25). The $\mathcal{O}(1)$ terms yield (3.22), while from the $\mathcal{O}(\sigma)$ terms we obtain that $\Phi_1 = (\Phi_1, N_1)$ satisfies

$$\mathcal{L}_2 \mathbf{\Phi}_1 + M_c \mathbf{\Phi}_1 = -(\lambda_1 B + M_1) \mathbf{\Phi}_c. \tag{3.30}$$

Upon taking the inner product between (3.30) and the adjoint solution defined in (3.24), we have

$$\int_0^\infty \mathbf{\Phi}_c^* \cdot (\mathcal{L}_2 \mathbf{\Phi}_1 + M_c \mathbf{\Phi}_1) \, \rho \, d\rho = \int_0^\infty \mathbf{\Phi}_c^* \cdot \left[\partial_\rho (\rho \, \partial_\rho \mathbf{\Phi}_1) - \frac{4}{\rho} \, \mathbf{\Phi}_1 + \rho M_c \mathbf{\Phi}_1 \right] d\rho \,, \tag{3.31}$$

where we have used $\rho \mathcal{L}_2 \Phi_1 = \rho \left[\rho^{-1} (\rho \partial_\rho \Phi)_{1\rho} - \rho^{-2} \Phi_1 \right] = \partial_\rho (\rho \partial_\rho \Phi_1) - 4\rho^{-1} \Phi_1$. By using integration-by-parts twice, the identity $\lim_{\rho \to 0} \rho \Phi_1 (\partial_\rho \Phi_1) = 0$, and decay at infinity, we obtain

$$\int_0^\infty \mathbf{\Phi}_c^* \cdot (\mathcal{L}_2 \mathbf{\Phi}_1 + M_c \mathbf{\Phi}_1) \rho \, d\rho = \int_0^\infty \mathbf{\Phi}_1 \cdot (\mathcal{L}_2 \mathbf{\Phi}_c^*) \rho \, d\rho + \int_0^\infty \mathbf{\Phi}_c^* \cdot (M_c \mathbf{\Phi}_1) \rho \, d\rho$$
$$= \int_0^\infty \left[-\mathbf{\Phi}_1 \cdot (M_c^T \mathbf{\Phi}_c^*) + \mathbf{\Phi}_c^* \cdot (M_c \mathbf{\Phi}_1) \right] \rho \, d\rho = 0.$$

Together with (3.30), we have derived the solvability condition

$$\int_0^\infty \mathbf{\Phi}_c^* \cdot (\mathcal{L}_2 \mathbf{\Phi}_1 + M_c \mathbf{\Phi}_1) \rho \, d\rho = \int_0^\infty \mathbf{\Phi}_c^* \cdot \left[(\lambda_1 B - M_1) \mathbf{\Phi}_c \right] \rho \, d\rho = 0.$$
 (3.32)

By solving for λ , and then rearranging the resulting expression, we obtain that

$$\lambda_{1} = \frac{\int_{0}^{\infty} \left[2\Phi_{c}\partial_{S}(U_{c}V_{c}) + N_{c}\partial_{S}(V_{c})^{2} \right] (\Phi_{c}^{*} - N_{c}^{*})\rho \,d\rho}{\int_{0}^{\infty} \Phi_{c}^{*}\Phi_{c} \,\rho \,d\rho} \,. \tag{3.33}$$

From a numerical quadrature of the integrals in (3.33), which involves the numerical solution to (3.21), (3.22) and (3.24), we calculate that $\lambda_1 \approx 0.2174$. Therefore, when $S = S_c + \sigma^2$ for $\sigma \ll 1$ we conclude that $\lambda \sim 0.2174\sigma^2$.

Remark 3.1 As shown in [13] for the Schnakenburg model, as a is increased the first non-radially symmetric mode to go unstable is the m=2 peanut-splitting mode, which occurs when $S=\Sigma_2\approx 4.3022$. Higher modes first go unstable at larger values of S, denoted by Σ_m . From Table 1 of [13], these critical values of S are $\Sigma_3\approx 5.439$, $\Sigma_4\approx 6.143$, $\Sigma_5\approx 6.403$ and $\Sigma_6\approx 6.517$. Since our weakly nonlinear analysis will focus only on a neighbourhood of Σ_2 , the higher modes $m\geq 3$ are all linearly stable in this neighbourhood.

4 Amplitude equation for the Schnakenberg model

In this section we derive the amplitude equation associated with the peanut-splitting linear stability threshold for the Schnakenberg model. This amplitude equation will show that this spot shape-deformation instability is subcritical.

To do so, we first introduce a small perturbation around the linear stability threshold S_c given by $S = S_c + \kappa \sigma^2$, where $\kappa = \pm 1$. In this way, the obtain the Taylor expansion $\chi(S) = \chi(S_c) + \kappa \chi'(S_c) \sigma^2 + \mathcal{O}(\sigma^4)$. Then, we introduce a slow time scale $T = \sigma^2 t$. As such, the inner problem in terms of $V = v/\sqrt{D}$ and $U = \sqrt{D}u$ for $\mathbf{y} \in \mathbb{R}^2$ is

$$\sigma^2 V_T = \Delta_{\mathbf{y}} V - V + UV^2, \qquad \frac{\sigma^2 \varepsilon^2 \tau}{D} U_T = \Delta_{\mathbf{y}} U - UV^2 + \frac{a\varepsilon^2}{\sqrt{D}}, \qquad (4.34a)$$

for which we impose $V \to 0$ exponentially as $\rho \to \infty$, while

$$U \sim (S_c + \kappa \sigma^2) \log \rho + \chi(S_c) + \sigma^2 \left[\kappa \chi'(S_c) + \mathcal{O}(1) \right] + \dots, \quad \text{as} \quad \rho = |\mathbf{y}| \to \infty.$$
 (4.34b)

In (4.34), we expand $V = V(\rho, \phi, T)$ and $U = U(\rho, \phi, T)$ as

$$V = V_0 + \sigma V_1 + \sigma^2 V_2 + \sigma^3 V_3 + \dots, \quad U = U_0 + \sigma U_1 + \sigma^2 U_2 + \sigma^3 U_3 + \dots, \tag{4.35}$$

where V_0 , U_0 is the radially symmetry core solution, satisfying (2.4). Furthermore, we assume that

$$\sigma^3 \gg \mathcal{O}(\varepsilon^2)$$
, (4.36)

so that the $\mathcal{O}(\varepsilon^2)$ terms in (4.34a) are asymptotically smaller than terms of order $\mathcal{O}(\sigma^k)$ for $k \leq 3$.

Remark 4.1 The error in our asymptotic construction is $\mathcal{O}(\varepsilon^2)$ for a spot that is centered at its equilibrium location (see Remark 2.1). We need the scaling assumption (4.36) to ensure that the higher order in ε approximation of the steady-state is smaller than the approximation error involved in deriving the amplitude equation. For a spot pattern in a quasi-equilibrium state, the error in the construction of the steady-state is $\mathcal{O}(\varepsilon)$, which renders our analysis invalid for quasi-equilibrium patterns. We refer to the discussion section $\S 6$ where this issue is elaborated further.

We then substitute (4.35) into (4.34) and collect powers of σ . From the $\mathcal{O}(1)$ terms, we obtain that V_0 and U_0 satisfy

$$\Delta_{\rho}V_0 - V_0 + U_0V_0^2 = 0$$
, $\Delta_{\rho}U_0 - U_0V_0^2 = 0$, (4.37a)

$$V_0 \to 0$$
, $U_0 \sim S_c \log \rho + \mathcal{O}(1)$, as $\rho \to \infty$. (4.37b)

From the far-field condition (4.37b), we can identify that V_0 and U_0 are the core solution with $S = S_c$. In other words, we have

$$V_0 = V_c(\rho), \quad U_0 = U_c(\rho).$$
 (4.38)

From collecting $\mathcal{O}(\sigma)$ terms, and setting $V_0 = V_c$ and $U_0 = U_c$, we find that $\mathbf{V}_1 = (V_1, U_1)$ satisfies

$$\Delta_{\mathbf{y}} \mathbf{V}_1 + M_c \mathbf{V}_1 = \mathbf{0}$$
, where $M_c = \begin{pmatrix} -1 + 2U_c V_c & V_c^2 \\ -2U_c V_c & -V_c^2 \end{pmatrix}$. (4.39)

We conclude that V_1 is related to the eigenfunction solution to (3.22). We introduce the amplitude function A = A(T), while writing V_1 as

$$\mathbf{V}_1 = A\cos(2\phi) \begin{pmatrix} \Phi_c \\ N_c \end{pmatrix}, \tag{4.40}$$

where Φ_c and N_c satisfy (3.22) with normalization (3.23).

Remark 4.2 In our linear stability analysis in the quarter-disk it is only the angular factor $\cos(2\phi)$ in (4.40), as opposed to the alternative choice of $\sin(2\phi)$, that satisfies the no-flux conditions for V and U at $\phi = 0, \pi/2$. In this way, our domain restriction to the quarter-disk ensures a one-dimensional null-space for (4.39).

By collecting $\mathcal{O}(\sigma^2)$ terms we readily obtain that $\mathbf{V}_2 = (V_2, U_2)$ on $\mathbf{y} \in \mathbb{R}^2$ satisfies

$$\Delta_{\mathbf{v}}\mathbf{V}_2 + M_c\mathbf{V}_2 = F_2\mathbf{q}\,, (4.41a)$$

where we have defined F_2 and \mathbf{q} by

$$F_2 \equiv 2V_c V_1 U_1 + U_c V_1^2 , \qquad \mathbf{q} \equiv \begin{pmatrix} -1 \\ 1 \end{pmatrix} . \tag{4.41b}$$

By using (4.40) for V_1 and U_1 , together with the identity $2\cos^2\phi = 1 + \cos(2\phi)$, we can write F_2 as

$$F_2 = A^2 F_{20} + A^2 F_{20} \cos(4\phi), \qquad F_{20} = \frac{1}{2} \left(U_c \Phi_c^2 + 2V_c \Phi_c N_c \right).$$
 (4.42)

This suggests a decomposition of the solution to (4.41a) in the form

$$\mathbf{V}_2 = \mathbf{V}_{20}(\rho) + A^2 \,\mathbf{V}_{24}(\rho)\cos(4\phi)\,,\tag{4.43}$$

where the problems for V_{20} and V_{24} are formulated below.

Firstly, we define $V_{24} = (V_{24}, U_{24})$ to be the radially symmetric solution to

$$\mathcal{L}_4 \mathbf{V}_{24} + M_c \mathbf{V}_{24} = F_{20} \,\mathbf{q} \,, \tag{4.44a}$$

where $\mathcal{L}_m \mathbf{V}_{24} = \partial_{\rho\rho} \mathbf{V}_{24} + \rho^{-1} \partial_{\rho} \mathbf{V}_{24} - m^2 \rho^{-2} \mathbf{V}_{24}$, for which we can impose that

$$V_{24} \to 0$$
, $U_{24} = \mathcal{O}(\rho^{-4}) \longrightarrow \partial_{\rho} U_{24} \sim -\frac{4}{\rho} U_{24}$, as $\rho \to \infty$. (4.44b)

Next, we define $\mathbf{V}_{20} = (V_{20}, U_{20})$ to be the solution to

$$\Delta_o \mathbf{V}_{20} + M_c \mathbf{V}_{20} = A^2 F_{20} \,\mathbf{q} \,. \tag{4.45a}$$

We can impose $V_{20} \to 0$ exponentially as $\rho \to \infty$. As indicated in (4.34b), we have

$$U_2 \sim \kappa \log \rho + \mathcal{O}(1)$$
, as $\rho \to \infty$. (4.45b)

Since $U_{24} = \mathcal{O}(\rho^{-4}) \ll 1$ as $\rho \to \infty$, we must have $U_{20} \sim \kappa \log \rho + \mathcal{O}(1)$.

Next, we decompose \mathbf{V}_{20} by first observing that $\mathbf{W}_{2H} \equiv (\partial_S V_c, \partial_S U_c)$ is a radial solution to the homogeneous problem

$$\Delta_{\rho} \mathbf{W}_{2H} + M_{c} \mathbf{W}_{2H} = \mathbf{0}$$
, $\mathbf{W}_{2H} \sim (0, \log \rho + \chi'(S_{c}))$, as $\rho \to \infty$. (4.46)

This suggests that it is convenient to introduce the following decomposition to isolate the two sources of inhomogeneity in (4.45):

$$\mathbf{V}_{20} = \kappa \mathbf{W}_{2H} + A^2 \hat{\mathbf{V}}_{20} \,, \tag{4.47}$$

where $\hat{\mathbf{V}}_{20} = (\hat{V}_{20}, \hat{U}_{20})$ is taken to be the radial solution to

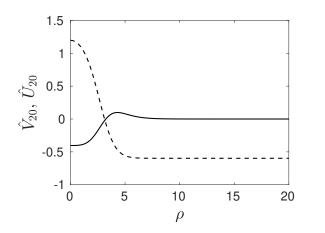
$$\Delta_{\rho} \hat{\mathbf{V}}_{20} + M_c \hat{\mathbf{V}}_{20} = F_{20} \mathbf{q}, \quad \hat{V}_{20} \to 0, \quad \partial_{\rho} \hat{U}_{20} \to 0, \quad \text{as} \quad \rho \to \infty.$$
 (4.48)

In Appendix A we discuss in detail the derivation of the far-field condition for \hat{U}_{20} imposed in (4.48). Moreover, since $\hat{U}_{20} \to U_{20\infty} \neq 0$ as $\rho \to \infty$, at the end of Appendix A we show how this fact can be accounted for in a simple modification of the outer solution given in (2.15).

In view of (4.47) and (4.44), the solution to (4.41a), as written in (4.43), is

$$\mathbf{V}_2 = \kappa \mathbf{W}_{2H} + A^2 \left[\hat{\mathbf{V}}_{20} + \mathbf{V}_{24} \cos(4\phi) \right] . \tag{4.49}$$

In the left and right panels of Fig. 6 we plot the numerically computed solution to (4.48) and (4.44), respectively.



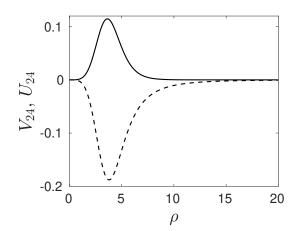


Figure 6: Left panel: Plot of the numerical solution for \hat{V}_{20} (solid line) and \hat{U}_{20} (dashed line). Right panel: Plot of the numerical solution for V_{24} (solid line) and U_{24} (dashed line).

The solvability condition, which yields the amplitude equation for A, arises from the $\mathcal{O}(\sigma^3)$ problem. At this order, we find that $\mathbf{V}_3 = (V_3, U_3)$ satisfies

$$\Delta_{\mathbf{v}}\mathbf{V}_3 + M_c\mathbf{V}_3 = F_3\,\mathbf{q} + \partial_T V_1\,\mathbf{e}_1\,,\tag{4.50a}$$

where we have defined F_3 and \mathbf{e}_1 by

$$F_3 \equiv 2V_c V_1 U_2 + U_1 V_1^2 + 2V_c U_1 V_2 + 2U_c V_1 V_2, \qquad \mathbf{e}_1 \equiv \begin{pmatrix} 1\\0 \end{pmatrix}. \tag{4.50b}$$

Upon substituting (4.40) and (4.49) into F_3 , we can write F_3 in (4.50b) in terms of a truncated Fourier cosine expansion as

$$F_3 = (\kappa g_1 A + g_2 A^3) \cos(2\phi) + g_3 A^3 \cos(6\phi), \qquad (4.51a)$$

where g_1 , g_2 and g_3 are defined by

$$g_1 = 2\Phi_c \partial_S(V_c U_c) + N_c \partial_S(V_c^2), \qquad (4.51b)$$

$$g_2 = 2V_c \Phi_c \hat{U}_{20} + V_c \Phi_c U_{24} + \frac{3}{4} \Phi_c^2 N_c + (V_c N_c + U_c \Phi_c)(2\hat{V}_{20} + V_{24}), \qquad (4.51c)$$

$$g_3 = \frac{1}{4}N_c\Phi_c^2 + V_c\Phi_cU_{24} + (V_cN_c + U_c\Phi_c)V_{24}.$$
(4.51d)

In this way, the solution $V_3 = (V_3, U_3)$ to (4.50a) satisfies

$$\Delta \mathbf{V}_3 + M_c \mathbf{V}_3 = (\kappa g_1 A + g_2 A^3) \cos(2\phi) \,\mathbf{q} + g_3 A^3 \cos(6\phi) \,\mathbf{q} + A' \Phi_c \cos(2\phi) \,\mathbf{e}_1 \,, \tag{4.52}$$

where $A' \equiv dA/dT$. The right-hand side of this expression suggests that we decompose V_3 as

$$\mathbf{V}_3 = \mathbf{W}_2(\rho)\cos(2\phi) + \mathbf{W}_6(\rho)\cos(6\phi), \qquad (4.53a)$$

so that from (4.52) we obtain that \mathbf{W}_2 and \mathbf{W}_6 are radial solutions to

$$\mathcal{L}_2 \mathbf{W}_2 + M_c \mathbf{W}_2 = (\kappa g_1 A + g_2 A^3) \mathbf{q} + A' \Phi_c \mathbf{e}_1, \qquad (4.53b)$$

$$\mathcal{L}_6 \mathbf{W}_6 + M_c \mathbf{W}_6 = g_3 A^3 \mathbf{q} \,. \tag{4.53c}$$

We now impose a solvability condition for the solution to (4.53b). Recall from (3.24) that there is a non-trivial solution $\mathbf{\Phi}_c^* = (\mathbf{\Phi}_c^*, N_c^*)$ to $\mathcal{L}_2 \mathbf{\Phi}_c^* + M_c^T \mathbf{\Phi}_c^* = \mathbf{0}$.

As in the derivation of the eigenvalue expansion in (3.32), we have

$$\int_0^\infty \mathbf{\Phi}_c^* \cdot (\mathcal{L}_2 \mathbf{W}_2 + M_c \mathbf{W}_2) \, \rho \, d\rho = 0 \,. \tag{4.54}$$

This yields that

$$\int_0^\infty \left(\mathbf{\Phi}_c^* \cdot \mathbf{q}\right) \left(\kappa g_1 A + g_2 A^3\right) \rho \, \mathrm{d}\rho = -A' \int_0^\infty \mathbf{\Phi}_c^* \cdot \left(\mathbf{\Phi}_c \, \mathbf{e}_1\right) \rho \, d\rho \,, \tag{4.55}$$

so that upon using $\mathbf{e}_1 = (1,0)$ and $\mathbf{q} = (-1,1)$, we solve for A' to obtain

$$-A' \int_0^\infty \Phi_c \Phi_c^* \rho \, d\rho = \int_0^\infty (\kappa g_1 A + g_2 A^3) (N_c^* - \Phi_c^*) \rho \, d\rho.$$
 (4.56)

By rearranging this expression we conclude that

$$\frac{dA}{dT} = \left[\frac{\kappa \int_0^\infty g_1(\Phi_c^* - N_c^*) \rho \, d\rho}{\int_0^\infty \Phi_c \Phi_c^* \rho \, d\rho} \right] A + \left[\frac{\int_0^\infty g_2(\Phi_c^* - N_c^*) \rho \, d\rho}{\int_0^\infty \Phi_c \Phi_c^* \rho \, d\rho} \right] A^3.$$
 (4.57)

In summary, the normal form of the amplitude equation is given by

$$\frac{dA}{dT} = \kappa c_1 A + c_3 A^3, \quad \text{with} \quad T = \sigma^2 t, \tag{4.58a}$$

where c_1 and c_3 are given by

$$c_{1} = \frac{\int_{0}^{\infty} g_{1}(\Phi_{c}^{*} - N_{c}^{*}) \rho \,d\rho}{\int_{0}^{\infty} \Phi_{c} \Phi_{c}^{*} \rho \,d\rho}, \qquad c_{3} = \frac{\int_{0}^{\infty} g_{2}(\Phi_{c}^{*} - N_{c}^{*}) \rho \,d\rho}{\int_{0}^{\infty} \Phi_{c} \Phi_{c}^{*} \rho \,d\rho},$$
(4.58b)

and g_1 and g_2 are given in (4.51b) and (4.51c), respectively. By comparing our expression for c_1 in (4.58b) with (3.33) we conclude that $c_1 = \lambda_1 \approx 0.2174$, where λ_1 is the eigenvalue for the mode m = 2 instability, as derived in (3.33) when $S = S_c + \sigma^2$ with $\sigma \ll 1$. Moreover, from a numerical quadrature we calculate that $c_3 \approx 0.1224$.

Multiplying both sides of (4.58a) by σ and using the time scale transformation $\frac{d}{dT} = \sigma^{-2} \frac{d}{dt}$, the amplitude equation (4.58a) in terms of $\tilde{A} \equiv \sigma A$ is

$$\frac{d\tilde{A}}{dt} = \kappa \sigma^2 c_1 \tilde{A} + c_3 \tilde{A}^3. \tag{4.59}$$

Since c_1, c_3 are numerically found to be positive, the non-zero steady small amplitude \tilde{A}_0 in (4.59) exists only when $\kappa = -1$. In this case, we have

$$\tilde{A}_0 = \sqrt{\frac{c_1(S_c - S)}{c_3}}, \quad \text{for} \quad S < S_c.$$
 (4.60)

Remark 4.3 By our assumption $\sigma^3 \gg \mathcal{O}(\varepsilon^2)$, we conclude that our weakly nonlinear analysis is valid only when $S_c - S = \sigma^2 \gg \mathcal{O}(\varepsilon^{4/3})$.

4.1 Numerical validation of the amplitude equation

In this subsection we numerically verify the asymptotic approximation of the steady-state in (4.60) as obtained from our amplitude equation. Our approach is to compute the norm difference between the radially symmetric spot solution and its associated bifurcating solution branch originating from the zero eigenvalue crossing of the peanut-shape instability. To do so, we revisit the expansion scheme (4.35) with $V_0 = V_c$ and $\sigma V_1 = \sigma A \cos(2\phi) \Phi_c = \tilde{A} \cos(2\phi) \Phi_c$ for $S = S_c + \kappa \sigma^2$ with $\sigma \ll 1$. This yields the steady-state prediction

$$V(\mathbf{y}; S) = V_c(\rho) + \tilde{A} \Phi_c(\rho) \cos(2\phi) + \mathcal{O}(\sigma^2), \qquad (4.61)$$

with $|\mathbf{y}| = \rho$. We also expand the radially symmetric one-spot inner solution for $S = S_c + \kappa \sigma^2$ as

$$V_0(\rho; S) = V_0(\rho; S_c) + \kappa \sigma^2 \left[\partial_S V_0(\rho; S) \right] |_{S = S_c} + \dots = V_c(\rho) + \mathcal{O}(\sigma^2). \tag{4.62}$$

Let $r = |\mathbf{x}| = \varepsilon \rho$. We define the L_2 -function norm in the quarter disk by

$$||v|| = \left[\int_0^{\pi/2} \int_0^1 v(r,\phi)^2 r \, dr \, d\phi \right]^{1/2} = \varepsilon \left[\int_0^{\pi/2} \int_0^{1/\varepsilon} v(\rho,\phi)^2 \rho \, d\rho \, d\phi \right]^{1/2}.$$

Let $v(r, \phi; S) = V(\mathbf{y}; S)$ and $v_0(r, \phi) = V_0(\rho; S)$. From (4.61) and (4.62), we have

$$||v - v_0||^2 = \varepsilon^2 \int_0^{\pi/2} \int_0^{1/\varepsilon} \left[\tilde{A} \, \Phi_c(\rho) \cos(2\phi) \right]^2 \rho \, d\rho \, d\phi + \mathcal{O}(\varepsilon^2 \sigma^3) \,,$$

$$= \varepsilon^2 \tilde{A}^2 \int_0^{\pi/2} \cos^2(2\phi) d\phi \left(\int_0^{1/\varepsilon} \Phi_c^2(\rho) \rho \, d\rho \right) + \mathcal{O}(\varepsilon^2 \sigma^3) \,. \tag{4.63}$$

Then, by using the normalization condition (3.23), together with the steady-state amplitude in (4.60), our theoretical prediction from the weakly nonlinear analysis for the non-radially symmetric solution branch is that for $S_c - S = \sigma^2 \gg \mathcal{O}(\varepsilon^{4/3})$, we have

$$||v - v_0|| \sim \frac{\varepsilon}{2} \sqrt{\frac{\pi c_1(S_c - S)}{c_3}}, \text{ as } \sigma \to 0^+, \varepsilon \to 0^+,$$
 (4.64)

where $c_1 \approx 0.2174$ and $c_3 \approx 0.1224$.

In Fig. 7 we show a favorable comparison of our weakly nonlinear analysis result (4.64) with corresponding full numerical results computed from the steady-state of the Schnakenberg PDE system (1.1) with $\varepsilon = 0.03$ using the bifurcation software pde2path [34]. The computation is done in the quarter-disk geometry shown in the left panel of Fig. 3. In Fig. 8 we show contour plots, zoomed near the origin, of the non-radially symmetric localized steady-state at four points on the bifurcation diagram in Fig. 7.

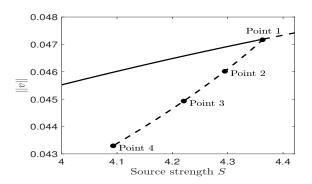
5 Brusselator

We now perform a similar weakly nonlinear analysis for the Brusselator RD model. For this model, it is known that a localized spot undergoes a peanut-shape deformation instability when the source strength exceeds a threshold, with numerical evidence suggesting that this linear instability is the trigger of a nonlinear spot-splitting event (cf. [28], [30], [32]). Our weakly nonlinear analysis will confirm that this peanut-shape symmetry-breaking bifurcation is always subcritical.

The dimensionless Brusselator model in the two-dimensional unit disk Ω is formulated as (cf. [28])

$$v_t = \varepsilon^2 \Delta v + \varepsilon^2 E - v + f u v^2, \quad \tau u_t = D \Delta u + \frac{1}{\varepsilon^2} \left(v - u v^2 \right), \quad \mathbf{x} \in \Omega,$$
 (5.65)

with no-flux boundary conditions $\partial_n u = \partial_n v = 0$ on $\partial\Omega$. In (5.65) the diffusivity D and the feed-rate E are positive parameters, while the constant parameter f satisfies 0 < f < 1. Appendix A of [28] provides the derivation of (5.65) starting from the form of the Brusselator model introduced originally in [26].



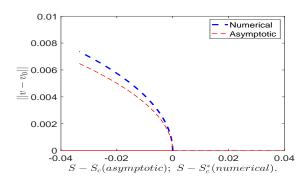


Figure 7: Left panel: The L_2 -norm of steady-state solution to (1.1) with $\varepsilon = 0.03$, as computed by the bifurcation software pde2path [34]. Numerically, the bifurcation occurs at $S_c^* \approx 4.3629$. The heavy solid curve is the radially symmetric spot solution branch. Right panel: Plot of $||v-v_0||$ from the numerically computed branches in the left panel versus $S-S_c^*$, where $S_c^* \approx 4.3629$ is the numerically computed bifurcation value. We compare it with the asymptotic result $\frac{\varepsilon}{2}\sqrt{\frac{\pi c_1(S_c-S)}{c_3}}$ in (4.64), where $S_c \approx 4.3022$ is the asymptotic result computed from the eigenvalue problem (3.20) for the mode m=2 peanut-shaped instability. The bifurcation is subcritical.

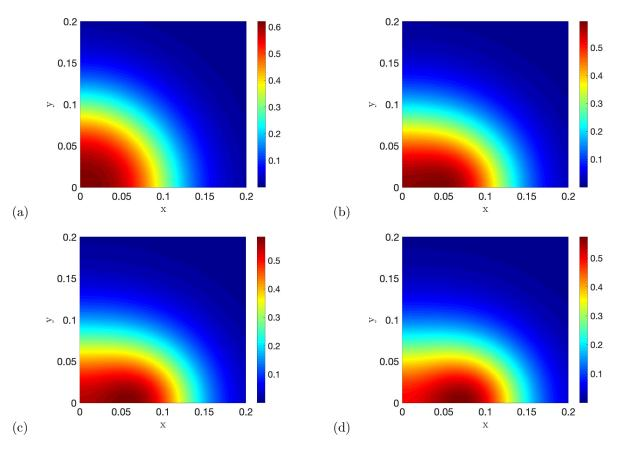


Figure 8: Contour plot of the non-radially symmetric localized solution near the origin (zoomed) at the Points 1, 2, 3 and 4 as indicated in the bifurcation diagram in the left panel of Fig.7.

We first use the method of matched asymptotic expansions to construct a one-spot steady-state solution centered at the origin of the unit disk. In the inner region near $\mathbf{x} = 0$ we introduce V, U and \mathbf{y} by

$$v = \sqrt{D} V(\mathbf{y}), \quad u = U(\mathbf{y})/\sqrt{D}, \quad \text{where} \quad \mathbf{y} = \varepsilon^{-1} \mathbf{x}.$$
 (5.66)

In the inner region, for $\mathbf{y} \in \mathbb{R}^2$, the steady-state problem obtained from (5.65) is

$$\Delta_{\mathbf{y}}V - V + fUV^2 + \frac{\varepsilon^2 E}{\sqrt{D}} = 0, \qquad \Delta_{\mathbf{y}}U + V - UV^2 = 0.$$
 (5.67)

Seeking a radially symmetric solution in the form $V = V_0(\rho) + o(1)$ and $U = U_0(\rho) + o(1)$, with $\rho = |\mathbf{y}|$, we neglect the $\mathcal{O}(\varepsilon^2)$ terms to obtain the radially symmetric core problem

$$\Delta_{\rho}V_{0} - V_{0} + fU_{0}V_{0}^{2} = 0, \quad \Delta_{\rho}U_{0} = U_{0}V_{0}^{2} - V_{0}, \quad \rho > 0,
V'_{0}(0) = U'_{0}(0) = 0; \quad V_{0} \to 0, \quad U_{0} \sim S\log\rho + \chi(S, f) + o(1), \quad \text{as} \quad \rho \to \infty,$$
(5.68)

where $\Delta_{\rho} \equiv \partial_{\rho\rho} + \rho^{-1}\partial_{\rho}$. We observe that the $\mathcal{O}(1)$ term χ , which must be computed numerically, depends on the source strength S and the Brusselator parameter f, with 0 < f < 1. By integrating the U_0 equation in (5.68) we obtain the identity

$$S = \int_0^\infty (U_0 V_0^2 - V_0) \rho \, d\rho \,. \tag{5.69}$$

In the outer region, defined away from an $\mathcal{O}(\varepsilon)$ region near the origin, we obtain $v \sim \varepsilon^2 E + \mathcal{O}(\varepsilon^4)$ and that u satisfies

$$D\Delta u + E + \frac{1}{\varepsilon^2}(v - uv^2) = 0.$$
 (5.70)

Writing $v \sim \varepsilon^2 E + \sqrt{D} V_0(\varepsilon^{-1} |\mathbf{x}|)$ and $u \sim U_0(\varepsilon^{-1} |\mathbf{x}|) / \sqrt{D}$, we calculate in the sense of distributions that, for $\varepsilon \to 0$,

$$\varepsilon^{-2} \left(v - uv^2 \right) \to E + 2\pi \sqrt{D} \int_0^\infty (V_0 - U_0 V_0^2) \rho \, d\rho = E - 2\pi \sqrt{D} S \delta(\mathbf{x}) \,, \tag{5.71}$$

where we used (5.69) to obtain the last equality. Hence, upon matching the outer to the inner solution for u, we obtain the following outer problem:

$$\Delta u = -\frac{E}{D} + \frac{2\pi S}{\sqrt{D}} \delta(\mathbf{x}), \quad \mathbf{x} \in \Omega, \quad \partial_n u = 0, \quad \mathbf{x} \in \partial\Omega,$$

$$u \sim \frac{1}{\sqrt{D}} \left(S \log |\mathbf{x}| + \frac{S}{\nu} + \chi \right) \quad \text{as} \quad \mathbf{x} \to \mathbf{0}, \quad \text{where} \quad \nu \equiv -1/\log \varepsilon.$$
(5.72)

By integrating (5.72) over Ω and using the Divergence theorem together with $|\Omega| = \pi$ we calculate S as

$$S = \frac{E|\Omega|}{2\pi\sqrt{D}} = \frac{E}{2\sqrt{D}}.$$
 (5.73)

The solution to (5.72) is given by

$$u = \frac{1}{\sqrt{D}} \left(S \log |\mathbf{x}| - \frac{Er^2}{4\sqrt{D}} + \frac{S}{\nu} + \chi \right) , \qquad (5.74)$$

where $r = |\mathbf{x}|$. Setting $|\mathbf{x}| = \varepsilon |\mathbf{y}|$, and using $E = 2S\sqrt{D}$, we obtain that

$$u \sim \frac{1}{\sqrt{D}} \left(S \log |\mathbf{y}| + \chi - \frac{S\varepsilon^2 |\mathbf{y}|^2}{2} \right).$$
 (5.75)

This expression is identical to that derived in (2.16) for the Schnakenberg model, and shows that there is an unmatched $\mathcal{O}(\varepsilon^2|\mathbf{y}|^2)$ term feeding back from the outer to the inner region (see Remark 2.1).

Next, we perform a linear stability analysis. Let v_e , u_e denote the steady-state spot solution centered at the origin. We introduce the perturbation

$$v = v_e + e^{\lambda t} \phi, \quad u = u_e + e^{\lambda t} \eta, \tag{5.76}$$

into (5.65) and linearize. In this way, we obtain the eigenvalue problem

$$\varepsilon^2 \Delta \phi - \phi + 2f u_e v_e \phi + f v_e^2 \eta = \lambda \phi , \qquad D \Delta \eta + \frac{1}{\varepsilon^2} (\phi - 2u_e v_e \phi - v_e^2 \eta) = \tau \lambda \eta , \qquad (5.77)$$

with $\partial_n \phi = \partial_n \eta = 0$ on $\partial \Omega$. In the inner region near $\mathbf{x} = 0$ we introduce

$$\begin{pmatrix} \phi \\ \eta \end{pmatrix} = \operatorname{Re}(e^{im\theta}) \begin{pmatrix} \Phi(\rho) \\ N(\rho)/D \end{pmatrix}, \quad \text{where} \quad \rho = |\mathbf{y}| = \varepsilon |\mathbf{x}|, \quad \theta = \arg(\mathbf{y}),$$
 (5.78)

and m = 2, 3, ... With $v_e \sim \sqrt{D}V_0$ and $u_e \sim U_0/\sqrt{D}$, we neglect the $\mathcal{O}(\varepsilon^2)$ terms to obtain the following spectral problem governing non-radially symmetric instabilities of the steady-state spot solution:

$$\mathcal{L}_m \begin{pmatrix} \Phi \\ N \end{pmatrix} + M \begin{pmatrix} \Phi \\ N \end{pmatrix} = \lambda \begin{pmatrix} 1 & 0 \\ 0 & 0 \end{pmatrix} \begin{pmatrix} \Phi \\ N \end{pmatrix} . \tag{5.79a}$$

Here we have defined

$$\mathcal{L}_m \mathbf{\Phi} \equiv \partial_{\rho\rho} \mathbf{\Phi} + \frac{1}{\rho} \partial_{\rho} \mathbf{\Phi} - \frac{m^2}{\rho^2} \mathbf{\Phi} , \qquad M \equiv \begin{pmatrix} 2f U_0 V_0 - 1 & f V_0^2 \\ 1 - 2U_0 V_0 & -V_0^2 \end{pmatrix} . \tag{5.79b}$$

We seek eigenfunctions of (5.79) with $\Phi \to 0$ and $N \to 0$ as $\rho \to \infty$.

Next, we determine the stability threshold for a peanut-shape deformation instability with angular mode m=2. For m=2, the appropriate far-field condition is that $\Phi \to 0$ exponentially and $\partial_\rho N \sim -2N/\rho$ for $\rho \to \infty$. As such, we impose $N' \sim -2N/\rho$ for $\rho \gg 1$. We denote λ_0 as the eigenvalue of (5.79) with the largest real part. Our numerical computations show that for fixed f on 0 < f < 1 we have $\text{Re}(\lambda_0) = 0$ at some $S = S_c(f)$, and that $\text{Re}(\lambda_0) > 0$ for $S > S_c(f)$. In Fig. 9 we plot our results for $S_c(f)$ on 0.15 < f < 0.9. These results are consistent with the corresponding thresholds first computed in §3 of [28] at some specific values of f. Moreover, as shown in Figure 4 of [28], the peanut-splitting mode m=2 is the first mode to lose stability as S, or equivalently E, is increased. Higher modes lose stability at larger value of S. Since in our weakly nonlinear analysis we will only consider the neighbourhood of the instability threshold for the peanut-splitting mode, the higher modes of spot-shape deformation are all linearly stable in this neighborhood.

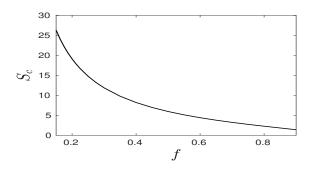


Figure 9: Numerical results, computed from (5.79) with m = 2, for the critical value S_c of the source strength versus the Brusselator parameter f on 0.15 < f < 0.9 at which a one-spot solution first undergoes a peanut-shaped linear instability. The spot is unstable when $S > S_c$.

We denote $V_c(\rho)$ and $U_c(\rho)$ by $V_c \equiv V_0(\rho; S_c)$ and $U_c \equiv U_0(\rho; S_c)$, and we label $\Phi_c \equiv (\Phi_c, N_c)$ as the normalized critical eigenfunction at $S = S_c$, which satisfies

$$\mathcal{L}_2 \mathbf{\Phi}_c + M_c \mathbf{\Phi}_c = \mathbf{0} , \quad M_c \equiv \begin{pmatrix} 2f U_c V_c - 1 & f V_c^2 \\ 1 - 2U_c V_c & -V_c^2 \end{pmatrix} , \quad \text{with} \quad \int_0^\infty \Phi_c^2 \rho \, d\rho = 1 . \tag{5.80}$$

Likewise, at $S = S_c$, there exists a non-trivial normalized solution $\Phi_c^* = (\Phi_c^*, N_c^*)$ to the homogeneous adjoint problem

$$\mathcal{L}_2 \mathbf{\Phi}_c^* + M_c^T \mathbf{\Phi}_c^* = \mathbf{0}, \quad \text{with} \quad \int_0^\infty (\mathbf{\Phi}_c^*)^2 \rho \, d\rho = 1,$$
 (5.81)

where $\Phi_c^* \to 0$ and $\partial_\rho N_c^{*\prime} \sim -2N_c^*/\rho$ as $\rho \to \infty$. In Fig. 10 we plot the core solution V_c and U_c for f = 0.5. In Fig. 11 we plot the numerically computed eigenfunction Φ_c , N_c (left panel) and adjoint eigenfunction Φ_c^* , N_c^* (right panel) when f = 0.5.

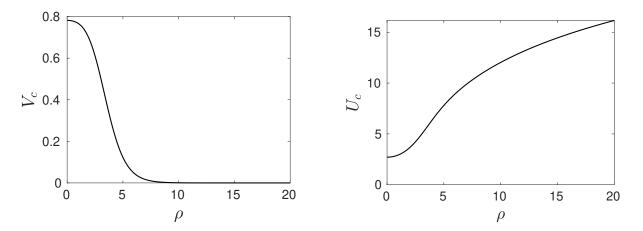


Figure 10: Plot of the core solution, computed numerically from (5.68), at $S = S_c(f)$ where the peanut-shape instability originates when f = 0.5. Left panel: $V_c(\rho)$. Right panel: $U_c(\rho)$.

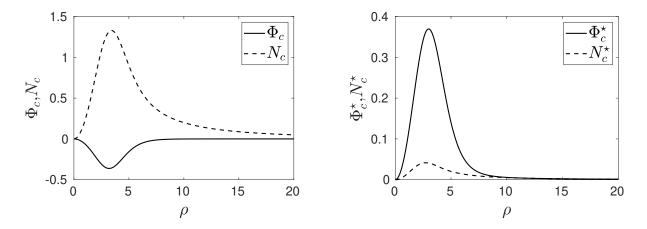


Figure 11: Left panel: Plot of Φ_c (solid curve) and N_c (dashed curve) for f = 0.5, computed numerically from (5.80). Right panel: Plot of Φ_c^* (solid curve) and N_c^* (dashed curve) for f = 0.5, computed numerically from (5.81).

5.1 Amplitude equation for the Brusselator model

We now derive the amplitude equation associated with the peanut-splitting linear stability threshold for the Brusselator. Since this analysis is very similar to that for the Schnakenberg model in §4 we only briefly outline the analysis.

We begin by introducing a neighborhood of S_c and a slow time T defined by

$$S = S_c + \kappa \sigma^2$$
, $\kappa = \pm 1$; $T \equiv \sigma^2 t$. (5.82)

In terms of the inner variables (5.66) and (5.82), we have

$$\sigma^{2}V_{T} = \Delta_{\mathbf{y}}V - V + fUV^{2} + \frac{\varepsilon^{2}E}{\sqrt{D}},$$

$$\frac{\tau}{D}\varepsilon^{2}\sigma^{2}U_{T} = \Delta_{\mathbf{y}}U + V - UV^{2},$$
(5.83)

with $V \to 0$ exponentially as $\rho \to \infty$ and

$$U \sim (S_c + \kappa \sigma^2) \log \rho + \chi(S_c) + \sigma^2 \left[\kappa \chi'(S_c) + \mathcal{O}(1) \right], \quad \text{as} \quad \rho = |\mathbf{y}| \to \infty.$$
 (5.84)

We now use an approach similar to that in §4 to derive the amplitude equation for the Brusselator model. We substitute the expansion (4.35) into (5.83) and collect powers of σ , and we assume that $\sigma^3 \gg \mathcal{O}(\varepsilon^2)$ as in (4.36). To leading order in σ , we obtain that $V_0 = V_c$ and $U_0 = U_c$. The solution (V_1, U_1) of the $\mathcal{O}(\sigma)$ problem is

$$\begin{pmatrix} V_1 \\ U_1 \end{pmatrix} = A(T)\cos(2\phi) \begin{pmatrix} \Phi_c(\rho) \\ N_c(\rho) \end{pmatrix}, \tag{5.85}$$

where A(T) is the unknown amplitude and Φ_c , N_c is the eigenfunction of (5.80).

From our assumption that $\sigma^3 \gg \mathcal{O}(\varepsilon^2)$, we can neglect the $\mathcal{O}(\varepsilon^2)$ terms in (5.83) as well as the $\mathcal{O}(\varepsilon^2)$ feedback term in (5.75) arising from the outer solution. In this way, the $\mathcal{O}(\sigma^2)$ problem for $\mathbf{V}_2 = (V_2, U_2)$ is given on $\mathbf{y} \in \mathbb{R}^2$ by

$$\Delta_{\mathbf{y}} \mathbf{V}_{2} + M_{c} \mathbf{V}_{2} = F_{2} \mathbf{q}, \quad \text{where} \quad F_{2} \equiv U_{c} V_{1}^{2} + 2V_{c} V_{1} U_{1}, \quad \mathbf{q} \equiv \begin{pmatrix} -f \\ 1 \end{pmatrix},
V_{2} \to 0, \quad U_{2} \sim \kappa \left[\log \rho + \frac{\partial \chi(S; f)}{\partial S} \Big|_{S=S_{c}} + \mathcal{O}(1) \right], \quad \text{as} \quad \rho \to \infty.$$
(5.86)

Here M_c is given in (5.80). As we have shown in §4, the solution to (5.86) can be conveniently decomposed as

$$\mathbf{V}_{2} = \kappa \mathbf{W}_{2H} + A^{2} \hat{\mathbf{V}}_{20}(\rho) + A^{2} \mathbf{V}_{24}(\rho) \cos(4\phi), \qquad (5.87)$$

where $\mathbf{W}_{2H} = (\partial_S V_c, \, \partial_S U_c)$. Here $\hat{\mathbf{V}}_{20} = (\hat{V}_{20}, \hat{U}_{20})$ and $\mathbf{V}_{24} = (V_{24}, U_{24})$ satisfy

$$\Delta_{\rho} \hat{\mathbf{V}}_{20} + M_c \hat{\mathbf{V}}_{20} = F_{20} \mathbf{q}; \quad \hat{V}_{20} \to 0, \quad \hat{U}'_{20} \to 0, \quad \text{as} \quad \rho \to \infty,$$
(5.88a)

$$\mathcal{L}_4 \mathbf{V}_{24} + M_c \mathbf{V}_{24} = F_{20} \mathbf{q}; \qquad V_{24} \to 0, \quad U'_{24} \sim -\frac{4U_{24}}{\rho}, \quad \text{as} \quad \rho \to \infty.$$
 (5.88b)

Here $F_{20} = F_{20}(\rho)$ is defined by

$$F_{20} = \frac{1}{2} \left(U_c \Phi_c^2 + 2V_c \Phi_c N_c \right) . \tag{5.89}$$

As in §4, we must numerically compute the solutions to (5.88a) and (5.88b). In Fig. 12 we plot these solutions for f = 0.5. We observe from the left panel of Fig. 12 that \hat{U}_{20} tends to a nonzero constant for $\rho \gg 1$.

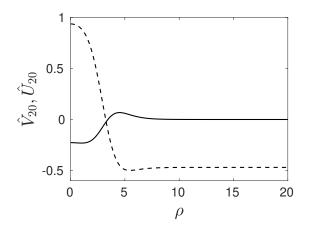
Next, by collecting the $\mathcal{O}(\sigma^3)$ terms in the weakly nonlinear expansion, we find that $\mathbf{V}_3 = (V_3, U_3)$ satisfies

$$\Delta_{\mathbf{y}} \mathbf{V}_3 + M_c \mathbf{V}_3 = F_3 \mathbf{q} + \partial_T V_1 \mathbf{e}_1, \quad \mathbf{V}_3 \to \mathbf{0}, \quad \text{as} \quad \rho \to \infty.$$
 (5.90a)

Here \mathbf{q} is defined in (5.86), while F_3 and \mathbf{e}_1 are defined by

$$F_3 \equiv 2V_c V_1 U_2 + U_1 V_1^2 + 2V_c U_1 V_2 + 2U_c V_1 V_2, \qquad \mathbf{e}_1 \equiv (1, 0).$$
 (5.90b)

By using the expressions for V_1 , U_1 and V_2 , U_2 from (5.85) and (5.87), respectively, we can obtain a modal expansion of F_3 exactly as in (4.51) for the Schnakenberg model. In this way, we obtain (4.52) in which we replace \mathbf{q} by $\mathbf{q} = (-f, 1)$.



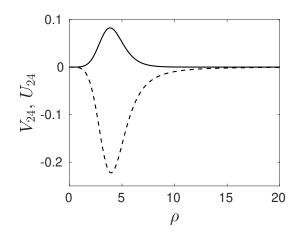


Figure 12: Left panel: \hat{V}_{20} (solid curve) and \hat{U}_{20} (dashed curve) for f = 0.5 as computed numerically from (5.88a). Right panel: \hat{V}_{24} (solid curve) and \hat{U}_{24} (dashed curve) for f = 0.5 as computed numerically from (5.88b).

The remainder of the analysis involving the imposition of the solvability condition to derive the amplitude equation exactly parallels that done in §4. We conclude that the amplitude equation associated with peanut-shape deformations of a a spot is

$$\frac{dA}{dT} = \kappa c_1 A + c_3 A^3, \quad T = \sigma^2 t,$$
 (5.91a)

where c_1 and c_3 , which depend on the Brusselator parameter f, are given by

$$c_{1} = \frac{\int_{0}^{\infty} g_{1}(f\Phi_{c}^{*} - N_{c}^{*}) \rho \,d\rho}{\int_{0}^{\infty} \Phi_{c}\Phi_{c}^{*} \rho \,d\rho}, \quad c_{3} = \frac{\int_{0}^{\infty} g_{2}(f\Phi_{c}^{*} - N_{c}^{*}) \rho \,d\rho}{\int_{0}^{\infty} \Phi_{c}\Phi_{c}^{*} \rho \,d\rho}.$$
 (5.91b)

Here g_1 and g_2 are defined in (4.51b) and (4.51c), respectively, in terms of the Brusselator core solution V_c , U_c , its eigenfunction Φ_c , N_c satisfying (5.80), and the solutions to (5.88a) and (5.88b).

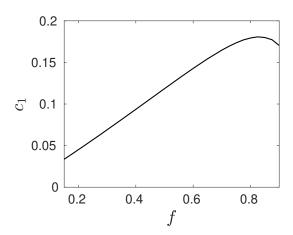
In Fig. 13 we plot the numerically computed coefficients c_1 and c_3 in the amplitude equation (5.91a) versus the Brusselator parameter f on 0.15 < f < 0.9. We observe that both $c_1 > 0$ and $c_3 > 0$ on this range. This establishes that the peanut-shaped deformation of a steady-state spot is always subcritical, and that the emerging solution branch of non-radially symmetric spot equilibria, which exists only if $\kappa = -1$, is linearly unstable. The steady-state amplitude of this bifurcating non-radially symmetric solution branch is

$$\tilde{A}_0 = \sqrt{\frac{c_1(S_c - S)}{c_3}}, \quad \text{valid for} \quad S_c - S = \sigma^2 \gg \mathcal{O}(\varepsilon^{4/3}).$$
 (5.92)

For three values of f, in Fig. 14 we favorably compare our weakly nonlinear analysis result (5.92) with corresponding full numerical results computed from the steady-state of the Brusselator (5.65) with $\varepsilon = 0.01$ in a quarter-disk geometry (see Fig. 3). The full numerical results are obtained using the continuation software pde2path [34], and in Fig. 14 we plot the norm of the deviation from the radially symmetric steady state (see (4.63)).

6 Discussion

We have developed and implemented a weakly nonlinear theory to derive a normal form amplitude equation characterizing the branching behavior associated with peanut-shaped non-radially symmetric linear instabilities of a steady-state spot solution for both the Schnakenberg and Brusselator RD systems. From a numerical computation of the coefficients in the amplitude equation we have shown that such peanut-shaped



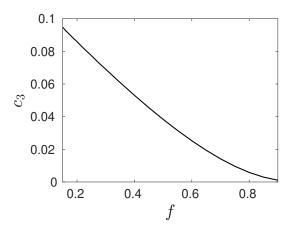


Figure 13: Numerical results for coefficients in the amplitude equation (5.91b). Left panel: c_1 versus f. Right panel: c_3 versus f. For $0.15 \le f \le 0.9$, we conclude that c_1 and c_3 are positive. This shows that the peanut-shape deformation linear instability is subcritical on this range.

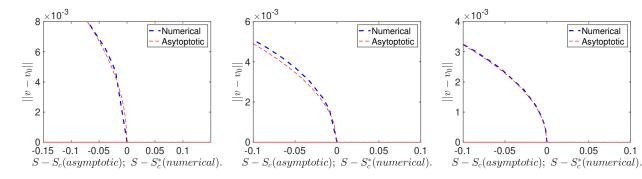


Figure 14: Plot of $||v-v_0||$ versus $S-S_c^*$ computed numerically from the full PDE (5.65) with $\varepsilon=0.01$ using pde2path [34]. Here S_c^* is the numerically computed bifurcation value. Numerical results are compared with the asymptotic result $\frac{\varepsilon\sqrt{\pi}}{2}\tilde{A}_0 = \frac{\varepsilon}{2}\sqrt{\frac{\pi c_1(S_c-S)}{c_3}}$ (see 4.64) for the steady-state amplitude, as given in (5.92), where S_c is the asymptotic result computed from the eigenvalue problem (5.79) for the onset of the mode m=2 peanut-shaped instability. Left panel: f=0.7. Middle panel: f=0.5. Right panel: f=0.35.

linear instabilities for these specific RD systems are always subcritical. A numerical bifurcation study using pde2path [34] of a localized steady-state spot was used to validate the weakly nonlinear theory, and has revealed the existence of a branch of unstable non-radially symmetric steady-state localized spot solutions. Our weakly nonlinear theory provides a theoretical basis for the observations in [13], [28] and [32] (see also [30]) obtained through full PDE simulations that a linear peanut-shaped instability of a localized spot is the mechanism triggering a fully nonlinear spot self-replication event.

We remark that instabilities resulting from non-radially symmetric shape deformations of a steady-state localized spot solution are localized instabilities, since the associated eigenfunction for shape instabilities decays rapidly away from the center of a spot. As a result, our weakly nonlinear analysis predicting a subcritical peanut-shape instability also applies to steady-state spot patterns of the 2-D Gray-Scott model analyzed in [4], which has the same nonlinear kinetics near a spot as does the Schnakenberg RD system.

However, an important technical limitation of our analysis is that our weakly nonlinear theory is restricted to the consideration of steady-state spot patterns, and does not apply to quasi-equilibrium spot patterns where the centers of the spots evolve dynamically on asymptotically long $\mathcal{O}(\varepsilon^{-2})$ time intervals towards a steady-state spatial configuration of spots. For such quasi-equilibrium spot patterns there is a non-vanishing $\mathcal{O}(\varepsilon)$ feedback from the outer solution that results from the interaction of a spot with the domain boundary or with the other spots in the pattern. This $\mathcal{O}(\varepsilon)$ feedback term then violates the asymptotic ordering of the correction terms in our weakly nonlinear perturbation expansion. For steady-state spot patterns there is an asymptotically smaller $\mathcal{O}(\varepsilon^2)$ feedback from the outer solution, and so our weakly nonlinear analysis is valid for $|S - S_c| = \mathcal{O}(\sigma^2)$, under the assumption that $\sigma^3 \gg \mathcal{O}(\varepsilon^2)$ (see Remark 2.1). Here S_c is the spot source strength at which a zero-eigenvalue crossing occurs for a small peanut-shaped deformation of a localized spot. In contrast, for a quasi-equilibrium spot pattern, it was shown for the Schnakenburg model in §2.4 of [13] that, when $S - S_c = \mathcal{O}(\varepsilon)$, the direction of the bulge of a peanut-shaped linear instability is perpendicular to the instantaneous direction of motion of a spot. This result was based on a simultaneous linear analysis of mode m=1 (translation) and mode m=2 (peanut-shape) localized instabilities near a spot. The full PDE simulations in [13] indicate that this linear instability triggers a fully nonlinear spot-splitting event where the spot undergoes a splitting process in a direction perpendicular to its motion. To provide a theoretical understanding of this phenomena it would be worthwhile to extend this previous linear theory of [13] for quasi-equilibrium spot patterns to the weakly nonlinear regime.

Although our weakly nonlinear theory of spot-shape deformation instabilities has only been implemented for the Schnakenberg and Brusselator RD systems, the hybrid analytical-numerical theoretical framework presented herein applies more generally to other reaction kinetics where a localized steady-state spot solution can be constructed. It would be interesting to determine whether one can identify other RD systems where the branching is supercritical, thereby allowing for the existence of linearly stable non-radially symmetric localized spot steady-states.

In another direction, for the Schnakenberg model in a 3-D spatial domain, it was shown recently in [33] through PDE simulations that a peanut-shaped linear instability is also the trigger for a nonlinear spot self-replication event. It would be worthwhile to extend our 2-D weakly nonlinear theory to this more intricate 3-D setting.

7 Acknowledgements

Tony Wong was supported by a UBC Four-Year Graduate Fellowship. Michael Ward gratefully acknowledges the financial support from the NSERC Discovery Grant program. The authors would like to thank Frédéric Paquin- Lefebvre for some insightful discussions.

A Far-field condition for \hat{U}_{20} for the Schnakenberg model

We derive the far-field condition for \hat{U}_{20} used in (4.48) in the derivation of the amplitude equation for peanut-splitting instabilities for the Schnakenberg model. We first observe that the second component \hat{U}_{20} of (4.48) satisfies

$$\hat{U}_{20}^{"} + \frac{1}{\rho}\hat{U}_{20}^{"} - V_c^2\hat{U}_{20} = F_{20} + 2U_cV_c\hat{V}_{20}, \quad \text{for} \quad \rho \ge 0,$$
(A.1)

where F_{20} is defined in (4.42) and where primes indicate derivatives in ρ . For $\rho \to \infty$, we have from the first equation in (4.48) that $\Delta_{\rho}V_c - V_c \sim 0$ with $V_c \to 0$ as $\rho \to \infty$. This yields the asymptotic decay behavior

$$V_c \sim \alpha \rho^{-1/2} e^{-\rho}$$
, so that $V_c' \sim -\left(1 + \frac{1}{2\rho}\right) V_c$, as $\rho \to \infty$, (A.2)

for some $\alpha > 0$. As such, we impose $V'_c = -[1+1/(2\rho)] V_c$ at $\rho = \rho_m \approx 20$ in solving (4.48) numerically. The constant α in (A.2) can be calculated from the limit $\alpha = \lim_{\rho \to \infty} \sqrt{\rho} \, e^{\rho} V_c(\rho)$. Our numerical solution of the BVP problem (4.48) with $\rho_m = 20$ yields $\alpha \approx 32.5$.

To find the asymptotic behavior for \hat{U}_{20} in (A.1) we decompose it into homogeneous and inhomogeneous parts as

$$\hat{U}_{20} = \hat{U}_h + \hat{U}_n \,, \tag{A.3a}$$

where \hat{U}_h and \hat{U}_p satisfies

$$\hat{U}_h'' + \frac{1}{\rho}\hat{U}_h' - V_c^2\hat{U}_h = 0, \qquad \hat{U}_p'' + \frac{1}{\rho}\hat{U}_p' - V_c^2\hat{U}_p = F_{20} + 2U_cV_c\hat{V}_{20}. \tag{A.3b}$$

We first estimate \hat{U}_h for $\rho \to \infty$. By using (A.2) for V_c , and using the dominant balance ansatz $\hat{U}_h = e^R$, we obtain that (A.3b) transforms exactly to

$$\frac{1}{\rho} (\rho R')' + \frac{1}{\rho} R' + (R')^2 \sim \frac{\alpha^2 e^{-2\rho}}{\rho}, \quad \text{as} \quad \rho \to \infty.$$
 (A.4)

To estimate the asymptotic behavior of R' we apply the method of dominant balance. The appropriate balance for $\rho \gg 1$ is found to be $(\rho R')' \sim \alpha^2 e^{-2\rho}$, which yields

$$R' \sim -\frac{\alpha^2 e^{-2\rho}}{2\rho}$$
, for $\rho \gg 1$. (A.5)

Our leading-order balance is self-consistent since we have $(R')^2 \ll \rho^{-1}\alpha^2 e^{-2\rho}$ for $\rho \gg 1$. By integrating R' in (A.5), we get

$$R \sim \frac{\alpha^2 e^{-2\rho}}{4\rho} \left[1 + \mathcal{O}\left(\frac{1}{\rho}\right) \right] + \text{constant}, \quad \text{as} \quad \rho \to \infty.$$
 (A.6)

Therefore, we have

$$\hat{U}_h \sim K \left(1 + \frac{\alpha^2 e^{-2\rho}}{4\rho} \right), \quad \text{as} \quad \rho \to \infty,$$
 (A.7)

for some constant K > 0. By differentiating the ansatz $\hat{U}_h = e^R$, followed by using the estimates (A.5) and (A.7), we obtain

$$\hat{U}_h' = R' \,\hat{U}_h \sim -K \left(\frac{\alpha^2 e^{-2\rho}}{2\rho}\right) \left(1 + \frac{\alpha^2 e^{-2\rho}}{4\rho}\right) , \quad \text{as} \quad \rho \to \infty . \tag{A.8}$$

As a result, we conclude for the homogeneous solution U_h that

$$\hat{U}'_h \to 0$$
 exponentially as $\rho \to \infty$. (A.9)

Next, we consider the particular solution \hat{U}_p satisfying (A.3b). We use the far field behavior $\hat{V}_{20} = \mathcal{O}\left(\rho^{-1/2}e^{-\rho}\right)$, $V_c = \mathcal{O}\left(\rho^{-1/2}e^{-\rho}\right)$, $U_c = \mathcal{O}(\log\rho)$, $\Phi_c = \mathcal{O}\left(\rho^{-1/2}e^{-\rho}\right)$ and $N_c = \mathcal{O}\left(\rho^{-2}\right)$ for $\rho \gg 1$, to deduce from (5.89) that

$$F_{20} = \mathcal{O}\left(\rho^{-1}e^{-2\rho}\log\rho\right)$$
, and $U_cV_c\hat{V}_{20} = \mathcal{O}\left(\rho^{-1}e^{-2\rho}\log\rho\right)$, as $\rho \to \infty$. (A.10)

Therefore, from (A.3b), for $\rho \gg 1$ the particular solution \hat{U}_p satisfies

$$\frac{(\rho \hat{U}_p')'}{\rho} - \mathcal{O}(\rho^{-1} e^{-2\rho}) \hat{U}_p = \mathcal{O}\left(\rho^{-1} e^{-2\rho} \log \rho\right). \tag{A.11}$$

By balancing the first and third terms in this expression we get

$$(\rho \hat{U}_{p}^{\prime})^{\prime} = \mathcal{O}(e^{-2\rho}\log\rho), \quad \text{as} \quad \rho \to \infty.$$
 (A.12)

From this expression, we readily derive that

$$\hat{U}'_{p} = \mathcal{O}\left(\rho^{-1}e^{-2\rho}\log\rho\right), \quad \text{as} \quad \rho \to \infty.$$
 (A.13)

This shows that $\hat{U}'_p \to 0$ exponentially as $\rho \to \infty$. Upon combining this result with (A.9) we conclude that

$$\hat{U}_{20}' = \hat{U}_h' + \hat{U}_p' \to 0$$
, as $\rho \to \infty$. (A.14)

This dominant balance analysis justifies our imposition of the homogeneous Neumann far-field condition for \hat{U}_{20} in (4.48) for the Schnakenberg model. An identical argument can be performed to justify the far-field condition in (5.88a) for the Brusselator model.

From our numerical computation of \hat{U}_{20} from (4.48), shown in Fig. 6, we observe that $\hat{U}_{20} \to U_{20\infty} \neq 0$ as $\rho \to \infty$. We now show how this non-vanishing limit can be accounted for in a modified outer solution. From (4.35) we have for $S = S_c + \kappa \sigma^2$ that

$$U = U_c + \sigma U_1 + \sigma^2 U_2 + \sigma^3 U_3 + \dots,$$
(A.15)

where $U_1 = A\cos(2\phi)N_c$ from (4.40), while $U_2 = \kappa \partial_S U_c + A^2 \hat{U}_{20} + A^2 U_{24}\cos(4\phi)$ from (4.43) and (4.47). Since $U_c \sim S_c \log \rho + \chi(S_c) + o(1)$ as $\rho \to \infty$, while $N_c \to 0$ and $U_{24} \to 0$ as $\rho \to \infty$, we obtain that the far-field behavior of U is

$$U \sim S_c \log \rho + \chi(S_c) + \sigma^2 \left[\kappa \log \rho + \kappa \chi'(S_c) + A^2 \hat{U}_{20\infty} \right] + \dots, \quad \text{as} \quad \rho = |\mathbf{y}| \to \infty,$$
 (A.16)

which specifies the $\mathcal{O}(1)$ term in (4.34b). Since $u = U/\sqrt{D}$ and $S = a/(2\sqrt{D})$ from (2.8), the modified outer solution has the form

$$u = \frac{1}{\sqrt{D}} \left(S_c \log |\mathbf{x}| - \frac{S_c |\mathbf{x}|^2}{2} + \chi(S_c) + \frac{S_c}{\nu} \right) + \sigma^2 u_1 + o(\sigma^2),$$
 (A.17)

where, in the unit disk Ω , u_1 satisfies

$$\Delta u_1 = -\frac{2\kappa}{\sqrt{D}}, \quad \text{in} \quad \mathbf{x} \in \Omega \setminus \{\mathbf{0}\}; \qquad \partial_n u_1 = 0, \quad \mathbf{x} \in \partial\Omega,$$
 (A.18a)

$$u_1 \sim \frac{1}{\sqrt{D}} \left(\kappa \log |\mathbf{x}| + \frac{\kappa}{\nu} + \kappa \chi'(S_c) + A^2 \hat{U}_{20\infty} \right) + o(1), \quad \text{as} \quad \mathbf{x} \to \mathbf{0},$$
 (A.18b)

where $\nu = -1/\log \varepsilon$. To complete the expansion in (A.17) we solve (A.18) to get

$$u_1 = \frac{1}{\sqrt{D}} \left(\kappa \log |\mathbf{x}| + \frac{\kappa}{\nu} - \frac{\kappa |\mathbf{x}|^2}{2} + \kappa \chi'(S_c) + A^2 \hat{U}_{20\infty} \right). \tag{A.19}$$

In this way, the non-vanishing limiting behavior of \hat{U}_{20} as $\rho \to \infty$ leads to only a simple modification of the outer solution as given in (2.15).

Finally, we remark that an identical modification of the outer expansion for the Brusselator model can be done when deriving the amplitude equation for peanut-shaped instability of a localized spot.

References

- [1] Y. A. Astrov, H. G. Purwins, Spontaneous division of dissipative solitons in a planar gas-discharge system with high ohmic electrode, Phys. Lett. A, **358**(5-6), (2006), pp. 404–408.
- [2] D. Avitabile, V. Brena-Medina, M. J. Ward, Spot dynamics in a plant hair initiation model, SIAM J. Appl. Math., 78(1), (2018), pp. 291–319.

- [3] T. K. Callahan, Turing patterns with O(3) symmetry, Physica D, 188(1), (2004), pp. 65–91.
- [4] W. Chen, M. J. Ward, The stability and dynamics of localized spot patterns in the two-dimensional Gray-Scott model, SIAM J. Appl. Dyn. Sys., 10(2), (2011), pp. 582–666.
- [5] M. Cross, P. Hohenburg, Pattern formation outside of equilibrium, Rev. Mod. Physics, 65, (1993), pp. 851-1112.
- [6] P. W. Davis, P. Blanchedeau, E. Dullos and P. De Kepper (1998), Dividing blobs, chemical flowers, and patterned islands in a reaction-diffusion system, J. Phys. Chem. A, 102(43), pp. 8236–8244.
- [7] A. Doelman, R. A. Gardner, T. J. Kaper, Stability analysis of singular patterns in the 1D Gray-Scott model: A matched asymptotics approach, Physica D, 122(1-4), (1998), pp. 1-36.
- [8] S. Ei, Y. Nishiura, K. Ueda, 2^n splitting or edge splitting?: A manner of splitting in dissipative systems, Japan. J. Indus. Appl. Math., 18, (2001), pp. 181-205.
- [9] D. Gomez, L. Mei, J. Wei, Stable and unstable periodic spiky solutions for the Gray-Scott system and the Schnakenberg system, to appear, J. Dyn. Diff. Eqns. (2020).
- [10] E. Knobloch, Spatial localization in dissipative systems, Annu. Rev. Cond. Mat. Phys., 6, (2015), pp. 325–359.
- [11] T. Kolokolnikov, M. Ward, J. Wei, The stability of spike equilibria in the one-dimensional Gray-Scott model: the pulse-splitting regime, Physica D, 202(3-4), (2005), pp. 258–293.
- [12] T. Kolokolnikov, M. J. Ward, J. Wei, Pulse-splitting for some reaction-diffusion systems in one-space dimension, Studies in Appl. Math., 114(2), (2005), pp. 115–165.
- [13] T. Kolokolnikov, M. J. Ward, J. Wei, Spot self-replication and dynamics for the Schnakenberg model in a two-dimensional domain, J. Nonlinear Sci., 19(1), (2009), pp. 1–56.
- [14] K. J. Lee, W. D. McCormick, J. E. Pearson, H. L. Swinney, Experimental observation of self-replicating spots in a reaction-diffusion system, Nature, 369, (1994), pp. 215-218.
- [15] K. J. Lee, H. Swinney, Lamellar structures and self-replicating spots in a reaction-diffusion system, Phys. Rev. E, 51(3), (1995), pp. 1899–1915.
- [16] F. Paquin-Lefebvre, T. Kolokolnikov, M. J. Ward, Competition instabilities of pulse patterns for the 1-d Gierer-Meinhardt model are subcritical, to be submitted, SIAM J. Appl. Math., (2020).
- [17] P. C. Matthews, Transcritical bifurcation with O(3) symmetry, Nonlinearity, 16(4), (2003), pp. 1449–1471.
- [18] P. C. Matthews, Pattern formation on a sphere, Phys. Rev. E., 67(3), (2003), pp. 036206.
- [19] C. Muratov, V. V. Osipov, Static spike autosolitons in the Gray-Scott model, J. Phys. A: Math Gen. 33, (2000), pp. 8893–8916.
- [20] C. Muratov, V. V. Osipov, Spike autosolitons and pattern formation scenarios in the two-dimensional Gray-Scott model, Eur. Phys. J. B. 22, (2001), pp. 213–221.
- [21] Y. Nishiura, Far-from equilibrium dynamics, translations of mathematical monographs, Vol. 209, (2002), AMS Publications, Providence, Rhode Island.
- [22] Y. Nishiura, D. Ueyama, A skeleton structure of self-replicating dynamics, Physica D, 130(1-2), (1999), pp. 73-104.
- [23] , Y. Nishiura, T. Teramoto, K. I. Ueda, Scattering of traveling spots in dissipative systems, Chaos 15(4), 047509 (2005).

- [24] F. Paquin-Lefebrve, W. Nagata, M. J. Ward, Pattern formation and oscillatory dynamics in a 2-d coupled bulk-surface reaction-diffusion system, SIAM J. Appl. Dyn. Sys., 18(3), (2019), pp. 1334-1390.
- [25] J. E. Pearson, Complex patterns in a simple system, Science, 216, (1993), pp. 189–192.
- [26] I. Prigogine, R. Lefever, Symmetry breaking instabilities in dissipative systems. II, J. Chem. Physics, 48, (1968), pp. 1695.
- [27] W. N. Reynolds, S. Ponce-Dawson, J. E. Pearson, Self-replicating spots in reaction-diffusion systems, Phys. Rev. E, **56**(1), (1997), pp. 185-198.
- [28] I. Rozada, S. Ruuth, M. J. Ward, The stability of localized spot patterns for the Brusselator on the sphere, SIAM J. Appl. Dyn. Sys., 13(1), (2014), pp. 564–627.
- [29] T. Teramoto, K. Suzuki, Y. Nishiura, Rotational motion of traveling spots in dissipative systems, Phys. Rev. E. 80(4):046208, (2009).
- [30] P. Trinh, M. J. Ward, The dynamics of localized spot patterns for reaction-diffusion systems on the sphere, Nonlinearity, 29(3), (2016), pp. 766–806.
- [31] A. Turing, The chemical basis of morphogenesis, Phil. Trans. Roy. Soc. B, 327, (1952), pp. 37–72.
- [32] J. Tzou, M. J. Ward, Effect of open systems on the existence, stability, and dynamics of spot patterns in the 2D Brusselator model, Physica D, 373, (2018), pp. 13–37.
- [33] J. Tzou, S. Xie, T. Kolokolnikov, M. J. Ward, The stability and slow dynamics of localized spot patterns for the 3D Schnakenberg reaction-diffusion model, SIAM J. Appl. Dyn. Sys., 16(1), (2017), pp. 294–336.
- [34] H. Uecker, D. Wetzel, J. D. Rademacher, *Pde2path-A Matlab package for continuation and bifurcation in 2D elliptic systems*, Numerical Mathematics: Theory, Methods and Applications, **7**(1), (2014), pp. 58–106.
- [35] D. Ueyama, Dynamics of self-replicating patterns in the one-dimensional Gray-Scott model, Hokkaido Math J., 28(1), (1999), pp. 175-210.
- [36] V. K. Vanag, I. R. Epstein, Localized patterns in reaction-diffusion systems, Chaos 17(3), 037110, (2007).
- [37] F. Veerman, Breathing pulses in singularly perturbed reaction-diffusion systems, Nonlinearity, 28, (2015), pp. 2211-2246.
- [38] D. Walgraef, Spatio-temporal pattern formation, with examples from physics, chemistry, and materials science, in book series, Partially ordered systems, Springer, New York, (1997), 306 p.
- [39] M. J. Ward, Spots, traps, and patches: asymptotic analysis of localized solutions to some linear and nonlinear diffusive processes, Nonlinearity, 31(8), (2018), R189 (53 pages).
- [40] J. Wei, M. Winter, Existence and stability of multiple spot solutions for the Gray-Scott model in ℝ², Physica D, 176(3-4), (2003), pp. 147-180.
- [41] J. Wei, M. Winter, Stationary multiple spots for reaction-diffusion systems, J. Math. Biol., **57**(1), (2008), pp. 53–89.
- [42] J. Wei, M. Winter, Mathematical aspects of pattern formation in biological systems, Applied Mathematical Science Series, Vol. 189, Springer, (2014).
- [43] R. Wittenberg, P. Holmes, The limited effectiveness of normal forms: a critical review and extension of local bifurcation studies of the Brusselator PDE, Physica D, 100(1-2), (1997), pp. 1–40.