On the Performance of Non-Orthogonal Multiple Access (NOMA): Terrestrial vs. Aerial Networks

Mehdi Monemi*, Hina Tabassum**, and Ramein Zahedi**

*Department of Electrical Engineering, Salman Farsi University of Kazerun, Kazerun, Iran

**Department of Electrical Engineering and Computer Science, York University, Canada

(monemi@kazerunsfu.ac.ir, hinat@yorku.ca, rgz96@my.yorku.ca)

arXiv:2002.00826v1 [eess.SP] 3 Feb 2020

Abstract-Non-orthogonal multiple access (NOMA) is a promising multiple access technique for beyond fifth generation (B5G) cellular wireless networks, where several users can be served on a single time-frequency resource block, using the concepts of superposition coding at the transmitter and selfinterference cancellation (SIC) at the receiver. For terrestrial networks, the achievable performance gains of NOMA over traditional orthogonal multiple access (OMA) are well-known. However, the achievable performance of NOMA in aerial networks, compared to terrestrial networks, is not well-understood. In this paper, we provide a unified analytic framework to characterize the outage probabilities of users considering various network settings, such as i) uplink and downlink NOMA and OMA in aerial networks, and ii) uplink and downlink NOMA and OMA in terrestrial networks. In particular, we derive closed-form rate outage probability expressions for two users, considering line-of-sight (LOS) Rician fading channels. Numerical results validate the derived analytical expressions and demonstrate the difference of outage probabilities of users with OMA and NOMA transmissions. Numerical results unveil that the optimal UAV height increases with the increase in Rice-K factor, which implies strong line-of-sight (LOS) conditions.

Index Terms—Non-orthogonal multiple access (NOMA), Unmanned aerial vehicle (UAV), terrestrial/aerial networks, SINR, outage probability.

I. INTRODUCTION

Unmanned aerial vehicle (UAV)-enabled wireless communications is indispensable for seamless functioning of the emerging fifth generation or sixth generation networks [1], [2]. In contrast to terrestrial cellular networks, the distinct features of UAV networks include wider coverage, three dimensional flexible deployment, line-of-sight (LOS) transmissions, and swift on-demand deployment and removal of UAVs [3], [4]. The performance gains of UAV-enabled wireless communications are quite evident in the existing literature with orthogonal multiple access (OMA) transmissions. Nevertheless, to achieve massive connectivity in aerial networks, non-orthogonal multiple access (NOMA) is another potential technique that can serve multiple ground users at the same time/frequency/code domain, but with different power levels [5], [6]. However, the gains of NOMA in aerial networks (when compared to terrestrial networks) are not comprehensively explored taking into account the distinct channel features such as 1) line-ofsight (LoS) Rician fading in aerial networks compared to non-LOS (NLOS) Rayleigh fading in terrestrial networks, and 2) aerial and terrestrial path-loss models.

In what follows, we highlight the existing literature focusing on the uplink and downlink NOMA in UAV networks. In [3], the authors have considered a downlink UAV-assisted NOMA network of two users. By adopting Rician fading for LOS UAV-to-ground links, the relative performance between NOMA and OMA was analyzed. In [7], the authors have focused on optimizing the altitude of the UAV by employing the outage sum rates in a multi-antenna UAV downlink NOMA network. In [8], for downlink UAV NOMA networks, the problem of max-min rate optimization under the constraints related to UAV altitude, the amount of power, and bandwidth allocated to users was considered. In [9], a user pairing and power allocation scheme was presented to maximize the sumrate of users and reduce the energy consumption of the UAV. In [10], joint trajectory design and resource allocation problem was formulated and solved considering both OMA and NOMA modes. In [11], the cyclical NOMA was introduced for UAV networks wherein the UAV's flight cycle was divided into several time slots and the minimum throughput of all ground users was maximized, by jointly optimizing user scheduling and UAV trajectory.

Very few existing works have studied the performance of uplink NOMA in UAV networks due to the distinct desired and interference channel statistics. In [12], the authors studied uplink UAV-assisted backscatter networks, wherein the UAV acts both as a mobile power transmitter and as an information collector. A resource management scheme was proposed to maximize the number of successfully decoded bits while minimizing the UAV's flight time and optimizing its altitude. In [13], an uplink NOMA transmission scheme for multi-UAV aided IoT networking system was proposed, wherein the objective was to maximize the total uplink capacity while optimizing the subchannel assignment, the uplink transmit power of IoT nodes, and the altitude of UAVs. In particular, a clustering method was proposed to group IoT nodes and a low complexity algorithm was designed for efficient subchannel assignment based on the results from clustering. Finally, in [14], maximum stable throughput for uplink NOMA was investigated. By expressing the stability condition in terms of UAV's hovering altitude, beamwidth, and traffic intensity, a

M. Monemi was a visiting research Professor in the York University, Canada. This work was supported by the Discovery Grant from the Natural Sciences and Engineering Research Council of Canada (NSERC).

stabilizing algorithm was devised which recursively controls users' access, and adjusts the altitude and beamwidth.

As in the aforementioned research works, the gains of NOMA over OMA are typically investigated in either downlink or uplink. Different from the literature, this paper provides a unified analytic framework to characterize the outage probabilities of users considering various network settings, such as 1) uplink and downlink NOMA and OMA in aerial networks, and 2) uplink and downlink NOMA and OMA in terrestrial networks. The rate outage probability expressions consider line-of-sight (LOS) Rician fading for aerial transmissions and non-line-of-sight (NLOS) Rayleigh fading for terrestrial transmissions. Numerical results validate the derived analytical expressions and demonstrate the difference of outage probabilities of users in both the aerial and terrestrial networks. Numerical results unveil that the optimal UAV height increases with the increase in Rice-K factor, which implies strong lineof-sight (LOS) conditions. Also, the results demonstrate that the NOMA gains are evident for low to moderate values of target spectral efficiency in aerial networks. On the other hand, in terrestrial networks, NOMA gains can be observed for higher values of target rate threshold.

II. SYSTEM MODEL AND ASSUMPTIONS

A. System Model

We consider a NOMA network for the downlink and uplink transmissions. For either of the uplink and downlink transmission, we consider either terrestrial or aerial UAV base stations (BSs). Fig. 1 shows the downlink and uplink NOMA for UAV network, respectively. The terrestrial or UAV BS communicates with two ground users U_1 and U_2 according to the NOMA transmission principle. We assume that the spectrum resources at UAV for the uplink communication with the users and for the backhaul are orthogonal. Due to high complexity of successive interference cancellation (SIC) with multiple users in NOMA, we focus on the two-user case and defer multi-user case for future works.

We consider three-dimensional Cartesian coordinates (x, y, z) where the ground plane is represented by (x, y, 0). We have N users who are randomly located in the coverage area of the UAV (or terrestrial BS). Out of N users, two users U_1 and U_2 are the users with minimum and maximum distance r_{min} and r_{max} from the cell-center, respectively, and thus, their distances from the UAV can be given as follows:

$$d_1 = d_{\min} = (h^2 + r_{\min}^2)^{\frac{1}{2}},$$
 (1a)

$$d_2 = d_{\max} = (h^2 + r_{\max}^2)^{\frac{1}{2}}.$$
 (1b)

Based on the above, we can generalize the Euclidean distance from the ground users U_1 and U_2 to UAV, respectively, as follows:

$$d_i = (h^2 + r_i^2)^{\frac{1}{2}}, \ i = 1, 2$$
⁽²⁾

where $r_i = \sqrt{x_i^2 + y_i^2}$. For the case of terrestrial BS, we can simply substitute h = 0 and thus we have $d_i = r_i$.

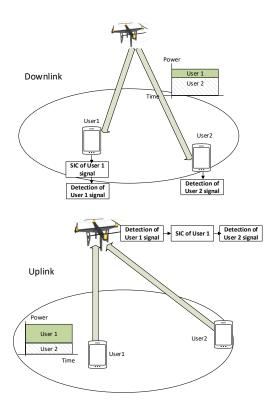


Fig. 1. Graphical illustration of uplink and downlink NOMA in aerial networks.

B. Channel Model

Following [15], the wireless channels between ground users and UAV are assumed to experience large-scale path-loss and small-scale quasi-static frequency non-selective fading.

1) Path-Loss and Fading for Terrestrial Links: For the case of terrestrial BS, the fading for user i is generally assumed to be Rayleigh denoted by Φ_i whose probability density function (pdf) and cumulative distribution function (cdf) of (power) channel gain are expressed, respectively, as follows:

$$f_{\Phi_i}(x) = \lambda_i e^{-\lambda_i x},\tag{3}$$

$$F_{\Phi_i}(x) = 1 - e^{-\lambda_i x},\tag{4}$$

where λ_i is the fading parameter for user *i*. The large-scale path-loss is expressed (in dB) as follows:

$$L_{dB}^{t}(d_{i}) = 10\alpha \log_{10}(d_{i}) + \beta,$$
(5)

where $\beta = 20 \log_{10} \left(\frac{4\pi f_c}{c}\right) + \eta$ in which f_c is the carrier frequency, c is the speed of light, and η is a constant depending on the environment. The corresponding terrestrial channel gain is obtained by

$$G^{t}(d_{i}) = 10^{-0.1L^{t}_{dB}(d_{i})}.$$
(6)

2) Path-Loss and Fading for Aerial Links: For the case of UAV BS, each user *i* establishes aerial link with Rician fading

denoted by χ_i with two degrees of freedom. The pdf of user χ_i is thus expressed as follows:

$$f_{\chi_i}(x) = \frac{(1+K_i)\mathrm{e}^{-K_i}}{\Omega_i} \mathrm{e}^{-\frac{(1+K_i)x}{\Omega_i}} \mathcal{I}_o\left(2\sqrt{\frac{K_i(1+K_i)x}{\Omega_i}}\right),\tag{7}$$

where $\mathcal{I}_o(\cdot)$ is the zeroth-order modified Bessel function of the first kind, and Ω_i and K_i are referred, respectively, as the fading power and Rician shape factor for user *i*. The corresponding cdf is expressed as follows:

$$F_{\chi_i}(x) = 1 - \mathcal{Q}\left(\sqrt{2K_i}, \sqrt{\frac{2(1+K_i)x}{\Omega_i}}\right), \qquad (8)$$

where $Q(a, b) \triangleq \int_{b}^{\infty} x e^{-\frac{a^{2}+x^{2}}{2}} \mathcal{I}_{o}(ax) dx$ denotes the Marcum Q-function of first order [3]. The large-scale aerial path-loss is expressed (in dB) as follows:

$$L^{a}_{dB}(h, r_{i}) = 20 \log\left(\sqrt{h^{2} + r_{i}^{2}}\right) + AP_{LOS}(h, r_{i}) + B.$$
(9)

We have $A = \eta_{\text{LOS}} - \eta_{\text{NLOS}}$ and $B = 20 \log \left(\frac{4\pi f_c}{c}\right) + \eta_{\text{NLOS}}$ in which η_{LOS} and η_{NLOS} are the losses corresponding to the LOS and non-LOS reception depending on the environment. The probability of LOS is represented as [16]:

$$P_{LOS}(h, r_j) = \frac{1}{1 + a \exp\left(-b\left(\arctan\left(\frac{h}{r_j}\right) - a\right)\right)}, \quad (10)$$

where a and b are constant values based on the choice of the urban environment. Finally, the corresponding aerial channel gain is given by

$$G^{a}(h, r_{i}) = 10^{-0.1L^{a}_{dB}(h, r_{i})}.$$
(11)

III. TERRESTRIAL AND AERIAL NOMA VS. OMA

In this section, we first briefly review the uplink and downlink NOMA principles for uplink and downlink scenarios. Then, we characterize the performance of users in NOMA and OMA considering terrestrial (ground BS) and aerial (UAV BS) networks for both the uplink and downlink scenarios. We consider Rician fading for aerial NOMA network and Rayleigh fading for terrestrial NOMA network.

A. Principles of Uplink and Downlink NOMA

Consider a network consisting of a cluster of NOMA users. In the downlink scenario, the total downlink transmit power of BS for a cluster of NOMA users is limited to a maximum allowed power level. The BS transmits the super-imposed signal of NOMA users, while allocating higher and lower power levels to far and near users, respectively. Here, the near user performs successive interference cancellation (SIC). Subsequently, the highest channel gain user cancels all intracluster interferences, whereas the lowest channel gain user receives the interferences from all users within its cluster.

Different from the downlink scenario where the total downlink transmit power is limited, in the uplink scenario, the transmit power level of each user is independently limited to the user's maximum allowed power. Thus, the receiving power from the strongest user is likely the strongest at the BS. Therefore, the strongest user is decoded first at the BS and thus this user experiences the interference from all relatively weaker users in the same NOMA cluster, whereas the weakest user receives no interference from other users.

B. Terrestrial and Aerial OMA: Spectral Efficiency

For both the uplink and downlink OMA transmissions, the channel capacity of user i for the terrestrial and aerial scenarios is obtained, respectively, as follows:

$$C_i^{(\text{oma,t})} = 0.5 \log_2(1 + P_i G^t(d_i) \Phi_i), \ \forall i = 1, 2$$
 (12)

$$C_i^{(\text{oma,a})} = 0.5 \log_2(1 + P_i G^a(h, r_i)\chi_i), \ \forall i = 1, 2$$
 (13)

where P_i is the normalized uplink (or downlink) transmit power of for user *i* with respect to the receiver noise power (i.e., $P_i = P_i^t/n_0$ where P_i^t is the uplink (or downlink) transmit power for user *i* and n_0 is the receiver noise power), G^t and G^a denote the terrestrial and aerial channel power gains given by (6) and (11), respectively, and Φ_i and χ_i are Rayleigh and Rician fading for user *i* respectively. Here, the coefficient 0.5 is used to denote that half of the time is allocated to each user. For example if the time-divisionmultiple-access (TDMA) is employed, each of the two users is only allowed to access half of the time resource. Otherwise the orthogonality assumption is not valid.

C. Terrestrial and Aerial NOMA Spectral Efficiency

In what follows, for the terrestrial and aerial cases, we study the downlink and uplink NOMA separately.

1) Downlink NOMA: Let U_1 and U_2 be strong and weak users respectively (i.e., users with strong and weak channels are referred as near and far users respectively). Also let $P = a_1P + a_2P$ be normalized aggregate downlink BS transmit power for U_1 and U_2 with respect to noise power, where a_1P and a_2P are normalized transmit powers for U_1 and U_2 , respectively. Note that we have $a_1 + a_2 = 1$.

The terrestrial downlink NOMA spectral efficiencies of U_1 and U_2 are given by

$$\underline{C}_{1}^{(\text{noma,t})} = \log_2(1 + a_1 P G^t(d_1) \Phi_1), \tag{14}$$

$$\underline{C}_{2}^{(\text{noma,t})} = \log_2 \left(1 + \frac{a_2 P G^t(d_2) \Phi_2}{a_1 P G^t(d_2) \Phi_2 + 1} \right), \tag{15}$$

and the corresponding spectral efficiencies of U_1 and U_2 in aerial downlink NOMA are given as

$$\underline{C}_{1}^{(\text{noma,a})} = \log_2(1 + a_1 P G^a(h, r_1) \chi_1),$$
(16)

$$\underline{C}_{2}^{(\text{noma,a})} = \log_2 \left(1 + \frac{a_2 P G^a(h, r_2) \chi_2}{a_1 P G^a(h, r_2) \chi_2 + 1} \right).$$
(17)

As seen in (14) and (16), U_1 is exposed to no interference since it performs SIC. On the other hand, the weak user (i.e., U_2) is exposed to the interference from the downlink transmission of U_1 , as can be seen from (15) and (17). The users' spectral efficiencies in aerial and terrestrial NOMA are distinct due to their path-loss models and fading channels. 2) Uplink NOMA: In uplink NOMA, there exists two major differences compared to the downlink NOMA. That is, each user has his own transmit power constraint, thus we do not have the power allocation coefficients as in the downlink NOMA. Besides, as opposed to the downlink NOMA, here the stronger user receives interference from the weaker user as the BS decodes the signal of strongest user first. Therefore, the terrestrial spectral efficiencies for uplink NOMA are expressed in the following equations:

$$\overline{C}_{1}^{(\text{noma,t})} = \log_2 \left(1 + \frac{P_1 G^t(d_1) \Phi_1}{P_2 G^t(d_2) \Phi_2 + 1} \right), \quad (18)$$

$$\overline{C}_2^{(\text{noma,t})} = \log_2(1 + P_2 G^t(d_2) \Phi_2),$$
(19)

and the corresponding spectral efficiencies for aerial uplink NOMA are given by

$$\overline{C}_{1}^{(\text{noma,a})} = \log_2 \left(1 + \frac{P_1 G^a(h, r_1) \chi_1}{P_2 G^a(h, r_2) \chi_2 + 1} \right), \qquad (20)$$

$$\overline{C}_2^{(\text{noma,a})} = \log_2(1 + P_2 G^a(h, r_2)\chi_2).$$
 (21)

D. Analytical Outage Probability Expressions

Let R^{th} be the target spectral efficiency threshold of user $i \in \{1, 2\}$. The NOMA outage probability is then defined as the probability that user *i* does not achieve its target-spectral efficiency threshold, i.e.,

$$P_{out,i}^{(\text{noma})} = \mathbf{Pr}[C_i < R^{th}], \tag{22}$$

where C_i can be either of the spectral efficiencies of uplink/downlink terrestrial/aerial NOMA expressed in the previous section. In what follows, we formally express the analytical terrestrial and aerial outage probabilities of downlink and uplink NOMA separately.

1) Downlink NOMA - Terrestrial and Aerial: By using the downlink terrestrial spectral efficiencies defined in (14) and (15), and aerial spectral efficiencies defined in (16) and (17), the outage probability of users in aerial NOMA and terrestrial NOMA can be derived as in the following lemma.

Lemma 1: For a given channel realization of user i with the terrestrial path-loss $|G^t(d_i)|$ and Rayleigh fading, the downlink outage probability for user $i \in \{1, 2\}$ in terrestrial NOMA can be obtained as follows:

$$\underline{P}_{out,i}^{(\text{noma,t})} = F_{\Phi_i}(\beta_i), \quad i \in \{1,2\}$$
(23)

where $\beta_1 = \frac{2^{R^{th}} - 1}{a_1 P |G^t(d_1)|}, \beta_2 = \frac{(2^{R^{th}} - 1)/P |G^t(d_2)|}{(a_2 - (2^{R^{th}} - 1)a_1)}$, and F_{Φ_i} is given by (4). Similarly, for a given large-scale channel realization $|G^a(h, r_i)|$, the aerial downlink outage probability for user $i \in \{1, 2\}$ with Rician fading can be obtained as:

$$\underline{P}_{out,i}^{(\text{noma,a})} = F_{\chi_i}(\beta_i), \quad i \in \{1,2\}$$
(24)

where $\beta_1 = \frac{2^{R^{th}} - 1}{a_1 P |G^a(h, r_1)|}, \beta_2 = \frac{(2^{R^{th}} - 1)/P |G^a(h, r_2)|}{(a_2 - (2^{R^{th}} - 1)a_1)},$ and F_{χ_i} is given by (8). 2) Uplink NOMA for Near User - Terrestrial and Aerial: Here, we derive analytical expressions for the outage probability of the near user in the uplink terrestrial and aerial NOMA.

Theorem 1: For a given channel realization of near user U_1 , i.e., $|G^t(d_i)|$, the uplink terrestrial NOMA outage probability denoted by $\overline{P}_{out,1}^{(\text{noma,t})}$ is analytically obtained by the following:

$$\overline{P}_{out,1}^{(\text{noma,t})} = 1 - \frac{\lambda_2 e^{-\alpha_2 \lambda_1}}{\lambda_2 + \alpha_1 \lambda_1},$$
(25)

in which $\alpha_1 = (2^{R^{th}} - 1)P_2|G^t(d_2)|/P_1|G^t(d_1)|$ and $\alpha_2 = (2^{R^{th}} - 1)/P_1|G^t(d_1)|.$

Proof: For a given channel realization of U_1 we have:

$$\begin{split} \overline{P}_{out,1}^{(\text{noma,t})} &= \Pr\{\overline{C}_1^{(\text{noma,t})} < R^{th}\} \\ &= \Pr\left\{\frac{P_1|G^t(d_1)|\Phi_1}{P_2|G^t(d_2)|\Phi_2 + 1} < 2^{R^{th}} - 1\right\} \\ &= \Pr\left\{y < \alpha_1 x + \alpha_2\right\}, \end{split}$$

where $y = \Phi_1$ and $x = \Phi_2$ are exponentially distributed variables associated with U_1 and U_2 , respectively, and $\alpha_1 = (2^{R^{th}} - 1)P_2|G^t(d_2)|/P_1|G^a(d_1)|$ and $\alpha_2 = (2^{R^{th}} - 1)/P_1|G^t(d_1)|$. By considering that x and y are uncorrelated random variables, we have

$$\begin{split} \overline{P}_{out,1}^{(\text{noma,t})} &= \Pr\{y < \alpha_1 x + \alpha_2\} \\ &= \int_0^\infty \int_0^{\alpha_1 x + \alpha_2} f_{\phi_1}(y) f_{\phi_2}(x) dy dx \\ &= \lambda_1 \lambda_2 \int_0^\infty \int_0^{\alpha_1 x + \alpha_2} e^{-\lambda_1 y - \lambda_2 x} dy dx \\ &= 1 - \frac{\lambda_2 e^{-\alpha_2 \lambda_1}}{\lambda_2 + \alpha_1 \lambda_1}. \end{split}$$

Theorem 2: For a given channel realization $|G^a(h, r_i)|$, the uplink aerial NOMA outage probability for U_1 denoted by $\overline{P}_{out,1}^{(noma,a)}$ is analytically obtained by the following equation:

$$\overline{P}_{out,1}^{(\text{noma,a})} = n_1 n_2 e^{-(K_1 + K_2)} \sum_{k_1=0}^{\infty} \sum_{k_2=0}^{\infty} \frac{m_1^{k_1} m_2^{k_2}}{4^{k_1 + k_2} k_1! k_2!} \times \left[\frac{1}{n_1^{k_1 + 1} n_2^{k_2 + 1}} - \frac{\alpha_2^{k_1 + k_2 + 1}}{e^{n_2 \alpha_2} \alpha_1^{k_1 + 1}} \sum_{k_3=0}^{k_2} \frac{\alpha_2^{-k_3} n_2^{-k_3 - 1}}{(k_2 - k_3)!} \times \Psi(k_1 + 1, k_1 + k_2 - k_3 + 2, (n_1 + n_2 \alpha_1)(\frac{\alpha_2}{\alpha_1}) \right],$$
(26)

in which $n_i = \frac{1+K_i}{\Omega_i}$, $m_i = \frac{4K_i(1+K_i)}{\Omega_i}$, i = 1, 2, and Ψ is Tricomi Confluent Hyper-Geometric function and $\alpha_1 = (2^{R^{th}} - 1)P_2|G^a(h, r_2)|/P_1|G^a(h, r_1)|$ and $\alpha_2 = (2^{R^{th}} - 1)/P_1|G^a(h, r_1)|$.

Proof: See Appendix I.

The following lemma obtains the uplink terrestrial and aerial outage probability of U_2 which is the farther user.

Lemma 2: For a given large-scale channel realization $|G^t(d_2)|$, the terrestrial uplink outage probability for U_2 is

obtained as follows:

$$\underline{P}_{out,2}^{(\text{noma,t})} = F_{\Phi_2}(\alpha), \qquad (27)$$

where $\alpha = (2^{R^{th}} - 1)/P_2|G^t(d_2)|$ and F_{Φ_2} is given by (4). Besides, for a given large-scale channel realization $|G^a(h, r_2)|$, the aerial uplink outage probability for U_2 is obtained as

$$\underline{P}_{out,2}^{(\text{noma,a})} = F_{\chi_2}(\alpha), \qquad (28)$$

where $\alpha = (2^{R^{th}} - 1)/P_2|G^a(h, r_2)|$ and F_{χ_2} is given by (8).

IV. NUMERICAL RESULTS AND DISCUSSIONS

In this section, we compare the performance of aerial and terrestrial NOMA and OMA for a variety of network parameters. Consider a circular area of radius 500 m. The noise power spectral density is assumed to be 10^{-10} W/Hz, carrier frequency is 2.5 GHz, $\eta_{LOS} = 1.6$, $\eta_{NLOS} = 23$, and the coefficients *a* and *b* in (10) are 12.8 and 0.11, respectively. In all simulation scenarios, we consider the Rayleigh fading parameter λ_i and the Rician fading power Ω_i are equal to unity for $i = \{1, 2\}$. For each snapshot of the simulation, 100 users are considered to be randomly scattered in the cell area.

The distance of each user *i* to the BS (i.e., r_i) is a uniformly distributed random variable (i.e., $r_i \sim U(0, R)$ in which *R* is the cell radius). By using order statistics, the PDF and CDF of the near and far users are obtained, respectively, as follows:

$$f(r_{\min}) = f(r_1) = N \left[1 - F(r) \right]^{N-1} f(r)$$
(29a)

$$f(r_{\max}) = f(r_2) = NF(r)^{N-1}f(r)$$
 (29b)

where $f(r) = 2r/R^2$ and $F(r) = r^2/R^2$ are the PDF and CDF of uniformly distributed variable $r \sim U(0, R)$. Now, by averaging the conditional outage probability $P_{out,1}^{noma}(r_1, r_2)$ of near user in uplink NOMA (25) and (26) over the joint PDF of r_1 and r_2 , we compute the outage numerically through standard mathematical software Mathematica.

$$\mathbb{E}_{r_1,r_2} \{ P_{out,1}^{(\text{noma})}(r_1, r_2) \} \\ = \int \int f(r_1, r_2) P_{out,1}^{(\text{noma})}(r_1, r_2) dr_1 dr_2, \quad i \in \{1, 2\} \\ \approx \int_0^R \int_0^R f(r_1) f(r_2) P_{out,1}^{(\text{noma})}(r_1, r_2) dr_1 dr_2.$$
(30)

Note that the ranked variables r_1 and r_2 are not independent; however, there dependence is relatively weak [17]. Therefore, we approximate the joint PDF $f(r_1, r_2) \approx f(r_1)f(r_2)$. For the far user in uplink NOMA, we compute the outage probability as $\mathbb{E}_{r_2}\{P_{out,2}^{(noma)}(r_2)\}$. On the other hand, for downlink NOMA, the outage probabilities of near and far users can be given as $\mathbb{E}_{r_1}\{P_{out,1}^{(noma)}(r_1)\}$ and $\mathbb{E}_{r_2}\{P_{out,2}^{(noma)}(r_2)\}$, respectively.

A. Validation of derived closed-form outage probabilities

Since the expressions in (23)-(28) are special cases of (26), we validate (26) through Monte-Carlo simulations. Fig. 2 depicts the outage probability $\overline{P}_{out,1}^{(noma,a)}$ in (26) for different

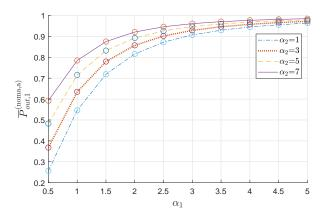


Fig. 2. Comparison of the outage probabilities versus α_1 and α_2 through derived expression in (26) and corresponding values obtained through simulation. Analytical values are shown by lines and Monte-carlo simulations are shown in circles.

values of α_1 and α_2 . It is seen that the values obtained through derived expressions (shown by lines), exactly match those obtained through Monte-Carlo simulations (shown in circles).

B. Downlink NOMA: Terrestrial vs Aerial

In order to compare the performance of NOMA and OMA for user *i*, we define the performance gain of NOMA over OMA in aerial network η^a as follows:

$$\eta_i^a = \overline{P}_{out,i}^{(\text{oma,a})} - \overline{P}_{out,i}^{(\text{noma,a})}$$
(31)

Evidently, if $\eta_i^a > 0$ it demonstrates the superior performance of NOMA over OMA, whereas if $\eta_i^a < 0$ OMA outperforms NOMA. Fig. 3 compares the performance of downlink NOMA for near and far users versus target spectral efficiency threshold (i.e., R^{th}) for different values of power allocation coefficient of near user a_1 . Surprisingly, we note that for aerial scenario, the far user always enjoys positive NOMA gain while the near user experiences negative NOMA gain. For example for $R^{th} = 1$ and $a_1 = 0.1$, the NOMA gain of far user is 0.47, while that of the near user is only -0.09. For terrestrial scenario, no user experiences positive NOMA gain for rather low values of R^{th} , and only near user can obtain reasonable NOMA gain for relatively high values of R^{th} due to SIC. That is, due to the high interference in terrestrial scenario, far user can not generally benefit from NOMA, and the near user can only benefit from NOMA for rather high values of R^{th} . As opposed to terrestrial network, we note that the far user in aerial downlink can benefit from NOMA for lower values of R^{th} compared to the near user. The reason is low interference due to farther transmission distances and LOS transmissions. For some values of R^{th} , the positive NOMA gain of far user notably dominates the negative NOMA gain of near user.

Fig. 4 shows how the altitude of UAV and Rician K factor affect the performance of NOMA in aerial downlink scenario. We note that there always exists some optimal UAV height (i.e., h) for which users yield the best NOMA gain. For example, while it is seen that for K = 10, near user shows the

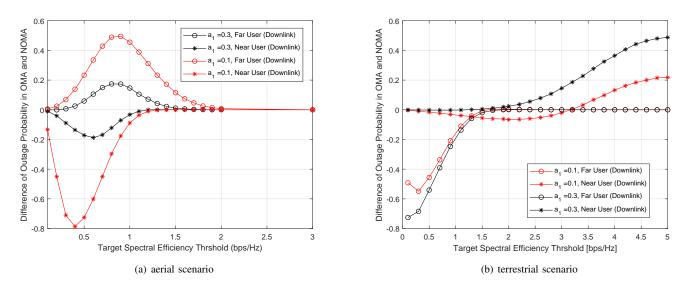


Fig. 3. Comparison of downlink aerial and terrestrial NOMA and OMA outage probabilities for near and far users versus varying target spectral efficiency threshold and power allocation coefficient a_1 , UAV altitude h = 1500 m, BS total transmit power P = 5 W, Rice-K factor K_i =10 and Rayleigh fading factor $\lambda_i = 1$ for $i = \{1, 2\}$.

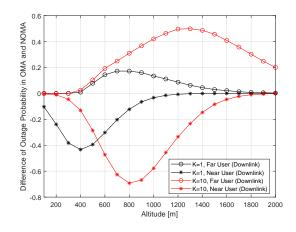


Fig. 4. Comparison of downlink aerial NOMA and OMA outage probabilities for near and far users versus the altitude of UAV and different values of Rician K factor, UAV altitude h = 1500 m, BS total transmit power P = 5 W, and target spectral efficiency threshold $R^{th} = 1$ bps/Hz.

best NOMA gain with h = 1200 m, the overall performance seems to be better at h = 1500 m, wherein near user and far user experience the NOMA gain of +0.45 and -0.08, respectively. Besides, it is seen that far user can benefit more from NOMA with higher values of K, i.e., stronger LOS.

C. Uplink NOMA: Terrestrial vs Aerial

Similar to Fig. 3 employed for the downlink NOMA, Fig. 5 compares the performance of uplink NOMA and OMA versus the target spectral efficiency threshold R^{th} and different values of transmit powers for near and far users. Firstly, it is seen that unlike the downlink NOMA wherein the positive NOMA gain of one user mostly leads to the negative NOMA gain of the user, for the uplink scenario, both users can generally

benefit simultaneously from NOMA for both terrestrial and aerial cases. It is also seen that increasing the transmit power of both near and far users in either of the aerial and terrestrial scenarios, results in the degradation of the performance of far and near user. Besides, since the far user in terrestrial network experiences very poor channel, as shown in the figure, such user can only benefit from NOMA for rather high values of the target spectral efficiency threshold.

Fig. (6) shows the NOMA gain of uplink aerial scenario for different values of Rician K factor versus the altitude of UAV. Similar to the downlink scenario, it is seen that increasing the value of Rician K factor improves the performance of NOMA (by increasing the LOS strong component of signal). More specifically, for K = 1, far user receives negligible NOMA gain, while for K = 10, both users benefit from NOMA compared to the case for K = 1. It is also seen that the optimal height of UAV depends also on the value of K, i.e., for higher values of K, the LOS component of signal has more impact on the performance, and since the LOS probability increases with the height of UAV, it is seen that for higher values of K, the NOMA optimal performance is experienced on higher values of UAV altitude.

V. CONCLUSION

In this work, we provided theoretical expressions and numerical results to compare the outage performance of NOMA and OMA in aerial vs. terrestrial networks considering both the uplink and downlink scenarios. The comparison of NOMA gain for aerial networks and terrestrial networks was explored considering different parameters such as fading shape factor, transmit power level, target spectral efficiency threshold and UAV altitude. For example, it was shown through numerical results that the aerial network yields more NOMA gain for low values of the target spectral efficiency threshold, while

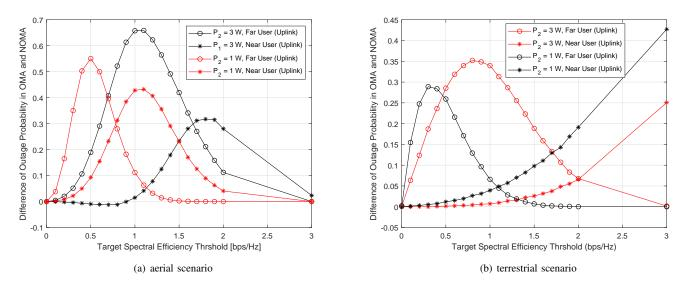


Fig. 5. Comparison of uplink aerial and terrestrial NOMA and OMA outage probabilities for near and far users versus varying target spectral efficiency threshold and power allocation for P_1 and P_2 , UAV altitude h = 600 m, and Rice-K factor $K_i = 10$ and Rayleigh fading factor $\lambda_i = 1$ for $i = \{1, 2\}$.

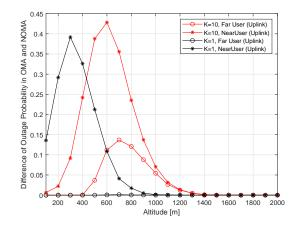


Fig. 6. Difference of OMA and NOMA uplink aerial outage probabilities for near and far users versus the altitude of UAV and different values of Rician K factor, UAV altitude h = 600 m, transmit power per user $P_i = 1$ W, and target spectral efficiency threshold $R^{th} = 1$ bps/Hz.

the trend is reverse for high values of target spectral efficiency threshold.

APPENDIX I Proof of Theorem 2

The outage probability of U_i is given as

$$\overline{P}_{out,i}^{(\text{noma,a})} = \Pr\{\overline{C}_1^{(\text{noma,a})} < R^{th}\}$$
(32)

$$= \Pr\left\{\frac{P_1|G^a(h,r_1)|\chi_1}{P_2|G^a(h,r_2)|\chi_2+1} < 2^{R^{th}} - 1\right\}$$
(33)

$$= \Pr\left\{y < \alpha_1 x + \alpha_2\right\},\tag{34}$$

where $y = \chi_1$ and $x = \chi_2$ are the Rician fading variables associated with U_1 and U_2 , respectively and $\alpha_1 = (2^{R^{th}} - 1)P_2|G^a(h, r_2)|/P_1|G^a(h, r_1)|$ and $\alpha_2 = (2^{R^{th}} - 1)P_2|G^a(h, r_2)|/P_1|G^a(h, r_1)|$

 $1)/P_1|G^a(h,r_1)|$. By considering $n_i = \frac{1+K_i}{\Omega_i}$, $m_i = \frac{4K_i(1+K_i)}{\Omega_i}$, $C = n_1 n_2 e^{-(K_1+K_2)}$, and using the Taylor series of the Modified Bessel function of $I_0(x) = \sum_{k=0}^{\infty} \frac{(x/2)^{2k}}{(k!)^2}$, and by considering that y and x are Rician distributed random variables corresponding to U_1 and U_2 , respectively, (32) can be written as in the following.

$$\begin{split} \overline{P}_{out,1}^{(\text{noma,a})} &= \Pr\{y < \alpha_1 x + \alpha_2\} \\ &= \int_0^{\infty} \int_0^{\alpha_1 x + \alpha_2} f_{\chi_1}(y) f_{\chi_2}(x) dy dx \\ &= C \sum_{k_1=0}^{\infty} \sum_{k_2=0}^{\infty} \int_0^{\infty} \frac{e^{-n_1 x} m_1^{k_1} m_2^{k_2} x^{k_1}}{4^{k_1 + k_2} (k_1! k_2!)^2} \int_0^{\alpha_1 x + \alpha_2} e^{-n_2 y} y^{k_2} dy dx \\ &= C \sum_{k_1=0}^{\infty} \sum_{k_2=0}^{\infty} \int_0^{\infty} \frac{e^{-n_1 x} m_1^{k_1} m_2^{k_2} x^{k_1}}{4^{k_1 + k_2} (k_1! k_2!)^2} \times \\ & \left[e^{-n_2 y} \sum_{k_3=0}^{k_2} \frac{-k_3! \binom{k_2}{k_3}}{(n_2)^{k_3 + 1}} y^{k_2 - k_3} \right]_0^{\alpha_1 x + \alpha_2} dx \\ &= C \sum_{k_1=0}^{\infty} \sum_{k_2=0}^{\infty} \frac{m_1^{k_1} m_2^{k_2}}{4^{k_1 + k_2} (k_1! k_2!)^2} \left[\frac{k_2!}{n_2^{k_2 + 1}} \int_0^{\infty} e^{-n_1 x} x^{k_1} dx - \\ \sum_{k_3=0}^{k_2} \frac{k_3! \binom{k_3}{k_3^{k_3 + 1}}}{n_2^{k_3 + 1}} e^{-n_2 \alpha_2} \int_0^{\infty} e^{-(n_1 + n_2 \alpha_1) x} x^{k_1} (\alpha_1 x + \alpha_2)^{k_2 - k_3} dx \right] \\ &= C \sum_{k_1=0}^{\infty} \sum_{k_2=0}^{\infty} \frac{m_1^{k_1} m_2^{k_2}}{4^{k_1 + k_2} (k_1! k_2!)^2} \times \\ \left[\frac{1}{n_1^{k_1 + 1} n_2^{k_2 + 1}} - \frac{\alpha_2^{k_1 + k_2 + 1}}{e^{n_2 \alpha_2} \alpha_1^{k_1 + 1}} \sum_{k_3=0}^{k_2} \frac{\alpha_2^{-k_3} n_2^{-k_3 - 1}}{(k_2 - k_3)!} \times \\ & \Psi \left(k_1 + 1, k_1 + k_2 - k_3 + 2, (n_1 + n_2 \alpha_1) (\frac{\alpha_2}{\alpha_1}) \right) \right] \end{split}$$

This completes the proof.

REFERENCES

- B. Li, Z. Fei, and Y. Zhang, "UAV communications for 5G and beyond: Recent advances and future trends," *IEEE Internet of Things Journal*, vol. 6, no. 2, pp. 2241–2263, 2018.
- [2] E. Hossain, M. Rasti, H. Tabassum, and A. Abdelnasser, "Evolution toward 5G multi-tier cellular wireless networks: An interference management perspective," *IEEE Wireless Communications*, vol. 21, no. 3, pp. 118–127, 2014.
- [3] P. K. Sharma and D. I. Kim, "UAV-enabled downlink wireless system with non-orthogonal multiple access," in 2017 IEEE Globecom Workshops (GC Wkshps). IEEE, 2017, pp. 1–6.
- [4] S. Sekander, H. Tabassum, and E. Hossain, "Multi-Tier drone architecture for 5G/B5G cellular networks: challenges, trends, and prospects," *IEEE Communications Magazine*, vol. 56, no. 3, pp. 96–103, 2018.
- [5] Z. Ding, Y. Liu, J. Choi, Q. Sun, M. Elkashlan, C. I, and H. V. Poor, "Application of Non-Orthogonal Multiple Access in LTE and 5G networks," *IEEE Communications Magazine*, vol. 55, no. 2, pp. 185– 191, February 2017.
- [6] H. Tabassum, M. S. Ali, E. Hossain, M. J. Hossain, and D. I. Kim, "Uplink vs. downlink NOMA in cellular networks: Challenges and research directions," in 2017 IEEE 85th Vehicular Technology Conference (VTC Spring). IEEE, 2017, pp. 1–7.
- [7] N. Rupasinghe, Y. Yapici, I. Güvenç, and Y. Kakishima, "Nonorthogonal multiple access for mmWave drones with multi-antenna transmission," in 2017 51st Asilomar Conference on Signals, Systems, and Computers. IEEE, 2017, pp. 958–963.
- [8] A. A. Nasir, H. D. Tuan, T. Q. Duong, and H. V. Poor, "UAV-enabled communication using NOMA," *IEEE Transactions on Communications*, 2019.
- [9] M. F. Sohail, C. Y. Leow, and S. Won, "Non-orthogonal multiple access for unmanned aerial vehicle assisted communication," *IEEE Access*, vol. 6, pp. 22716–22727, 2018.
- [10] F. Cui, Y. Cai, Z. Qin, M. Zhao, and G. Y. Li, "Multiple access for mobile-UAV enabled networks: Joint trajectory design and resource allocation," *IEEE Transactions on Communications*, 2019.
- [11] J. Sun, Z. Wang, and Q. Huang, "Cyclical NOMA based UAV-enabled wireless network," *IEEE Access*, vol. 7, pp. 4248–4259, 2018.
- [12] A. Farajzadeh, O. Ercetin, and H. Yanikomeroglu, "UAV data collection over NOMA backscatter networks: UAV altitude and trajectory optimization," arXiv preprint arXiv:1902.03061, 2019.
- [13] R. Duan, J. Wang, C. Jiang, H. Yao, Y. Ren, and Y. Qian, "Resource allocation for multi-UAV aided IoT NOMA uplink transmission systems," *IEEE Internet of Things Journal*, 2019.
- [14] J. B. Seo, S. Pack, and H. Jin, "Uplink NOMA random access for UAV-Assisted communications," *IEEE Transactions on Vehicular Technology*, pp. 1–1, 2019.
- [15] F. Ono, H. Ochiai, and R. Miura, "A wireless relay network based on unmanned aircraft system with rate optimization," *IEEE Transactions on Wireless Communications*, vol. 15, no. 11, pp. 7699–7708, Nov 2016.
- [16] A. Al-Hourani, S. Kandeepan, and S. Lardner, "Optimal LAP altitude for maximum coverage," *IEEE Wireless Commun. Letters*, vol. 3, no. 6, pp. 569–572, 2014.
- [17] H. Tabassum, E. Hossain, M. J. Hossain, and D. I. Kim, "On the spectral efficiency of multiuser scheduling in rf-powered uplink cellular networks," *IEEE transactions on wireless communications*, vol. 14, no. 7, pp. 3586–3600, 2015.