Overfitting Can Be Harmless for Basis Pursuit, But Only to a Degree

Peizhong Ju School of ECE Purdue University West Lafayette, IN 47906 jup@purdue.edu Xiaojun Lin School of ECE Purdue University West Lafayette, IN 47906 linx@purdue.edu

Jia Liu Department of ECE The Ohio State University Columbus, OH 43210 liu@ece.osu.edu

Abstract

Recently, there have been significant interests in studying the so-called "doubledescent" of the generalization error of linear regression models under the overparameterized and overfitting regime, with the hope that such analysis may provide the first step towards understanding why overparameterized deep neural networks (DNN) still generalize well. However, to date most of these studies focused on the min ℓ_2 -norm solution that overfits the data. In contrast, in this paper we study the overfitting solution that minimizes the ℓ_1 -norm, which is known as Basis Pursuit (BP) in the compressed sensing literature. Under a sparse true linear regression model with p *i.i.d.* Gaussian features, we show that for a large range of p up to a limit that grows exponentially with the number of samples n, with high probability the model error of BP is upper bounded by a value that decreases with p. To the best of our knowledge, this is the first analytical result in the literature establishing the double-descent of overfitting BP for finite n and p. Further, our results reveal significant differences between the double-descent of BP and min ℓ_2 -norm solutions. Specifically, the double-descent upper-bound of BP is independent of the signal strength, and for high SNR and sparse models the descent-floor of BP can be much lower and wider than that of min ℓ_2 -norm solutions.

1 Introduction

One of the mysteries of deep neural networks (DNN) is that they are not only heavily overparameterized so that they can fit the training data (even perturbed with noise) nearly perfectly [3, 4, 14, 32], but still produce models that generalize well to new test data [2, 36]. This combination of overfitting and good generalization challenges the classical wisdom in statistical learning (e.g., the well-known bias-variance tradeoff) [10, 20, 21, 23, 31, 34]. As a first step towards understanding why overparameterization and overfitting may be harmless, a line of recent work has focused on linear regression models [6, 7, 8, 19, 25, 29]. Indeed, such results have demonstrated an interesting "double descent" phenomenon for linear models. Roughly speaking, let n be the number of training samples, and p be the number of parameters of a linear regression model. As p approaches n from below, the test error of the model (that tries to best fit the training data) first decreases and then increases to infinity, which is consistent with the well-understood bias-variance trade-off. As p further increases beyond n, overfitting starts to occur (i.e., the training error will always be zero). However, if one chooses the overfitting solution that minimizes the ℓ_2 -norm, the test error decreases again as p increases further. Such observations, although for models very different from DNN, provide some hint why overfitting solutions may still generalize well.

To date most studies along this direction have focused on the minimum ℓ_2 -norm overfitting solutions [7, 19, 25, 28, 29]. One possible motivation is that, at least for linear regression problems, Stochas-

tic Gradient Descent (SGD), which is often used to train DNNs, is believed to produce the min ℓ_2 -norm overfitting solutions [36]. However, it is unclear whether SGD will still produce the min ℓ_2 -norm overfitting solutions for more general models, such as DNN. Therefore, it is important to understand whether and how double-descent occurs for other types of overfitting solutions. Further, the min ℓ_2 -norm solution usually does not promote sparsity. Instead, it tends to yield small weights spread across nearly all features, which leads to distinct characteristics of its double-descent curve (see further comparisons below). The double-descent of other overfitting solutions will likely have different characteristics. By understanding these differences, we may be able to discern which type of overfitting solutions may approximate the generalization power of DNN better.

In this paper, we focus on the overfitting solution with the minimum ℓ_1 -norm. This is known as Basis Pursuit (BP) in the compressed sensing literature [12, 13]. There are several reasons why we are interested in BP with overfitting. First, similar to ℓ_2 -minimization, it does not involve any explicit regularization parameters, and thus can be used even if we do not know the sparsity level or the noise level. Second, it is well-known that using ℓ_1 -norm promotes sparse solutions [9, 12, 16, 27, 33, 37], which is useful in the overparameterized regime. Third, it is known that the ℓ_1 -norm of the model is closely related to its "fat-shattering dimension," which is also related to the Vapnik-Chervonenkis (V-C) dimension and the model capacity [5]. Thus, BP seems to have the appealing flavor of "Occam's razor" [11], i.e., to use the simplest explanation that matches the training data. However, until now the double descent of BP has not been well studied. The numerical results in [29] suggest that, for a wide range of p, BP indeed exhibits double-descent and produces low testerrors. However, no analysis is provided in [29]. In the compressed sensing literature, test-error bounds for BP were provided for the overparameterized regime, see, e.g., [16]. However, the notion of BP therein is different as it requires that the model does *not* overfit the training data. Hence, such results cannot be used to explain the "double-descent" of BP in the overfitting regime. For classification problems, minimum ℓ_1 -norm solutions that interpolate categorical data were studied in [24]. However, the notion of "overfitting" in [24] for classification problems is quite different from that for the regression problems studied in this paper and [29]. To the best of our knowledge, the only work that analyzed the double-descent of overfitting BP in a regression setting is [28]. However, this work mainly studies the setting where both n and p grow to infinity at a fixed ratio. As we show later, BP exhibits interesting dynamics of double-descent when p is exponentially larger than n, which unfortunately collapsed into a single point of $p/n \rightarrow \infty$ in the setting of [28]. In summary, a thorough study of the double-descent of BP for finite n and p is still missing.

The main contribution of this paper is thus to provide new analytical bounds on the model error of BP in the overparameterized regime. As in [7], we consider a simple linear regression model with p *i.i.d.* Gaussian features. We assume that the true model is sparse, and the sparsity level is s. BP is used to train the model by exactly fitting n training samples. For a range of p up to a value that grows exponentially with n, we show an upper bound on the model error that decreases with p, which explains the "double descent" phenomenon observed for BP in the numerical results in [29]. To the best of our knowledge, this is the first analytical result in the literature establishing the double-descent of min ℓ_1 -norm overfitting solutions for finite n and p.

Our results reveal significant differences between the double-descent of BP and min ℓ_2 -norm solutions. First, our upper bound for the model error of BP is independent of the signal strength (i.e., $\|\beta\|_2$ in the model in Eq. (5)). In contrast, the double descent of min ℓ_2 -norm overfitting solutions usually increases with $\|\beta\|_2$, suggesting that some signals are "spilled" into the model error. Second, the double descent of BP is much slower (polynomial in $\log p$) than that of min ℓ_2 -norm overfitting solutions (polynomial in p). On the other hand, this also means that the double-descent of BP manifests over a larger range of p and is easier to observe than that of min ℓ_2 -norm overfitting solutions. Third, with both ℓ_1 -norm and ℓ_2 -norm minimization, there is a "descent floor" where the model error reaches the lowest level. However, at high signal-to-noise ratio (SNR) and for sparse models, the descent floor of BP is both lower (by a factor proportional to $\sqrt{\frac{1}{s}\sqrt{SNR}}$) and wider (for a range

of p exponential in n) than that of min ℓ_2 -norm solutions.

One additional insight revealed by our proof is the connection between the model error of BP and the ability for an overparameterized model to fit *only* the noise. Roughly speaking, as long as the model is able to fit only the noise with small ℓ_1 -norm solutions, BP will also produce small model errors (see Section 4). This behavior also appears to be unique to BP.

Finally, our results also reveal certain limitations of overfitting, i.e., the descent floor of either BP or min ℓ_2 -norm solutions cannot be as low as regularized (and non-overfitting) solutions such as LASSO [33]. However, the type of explicit regularization used in LASSO is usually not used in DNNs. Thus, it remains an open question how to find practical overfitting solutions that can achieve even lower generalization errors without any explicit regularization.

2 Problem setting

Consider a linear model as follows:

$$y = x^T \beta + \epsilon, \tag{1}$$

where $x \in \mathbb{R}^p$ is a vector of p features, $y \in \mathbb{R}$ denotes the output, $\epsilon \in \mathbb{R}$ denotes the noise, and $\beta \in \mathbb{R}^p$ denotes the regressor vector. We assume that each element of x follows *i.i.d.* standard Gaussian distribution, and ϵ follows independent Gaussian distribution with zero mean and variance σ^2 . Let s denote the sparsity of $\underline{\beta}$, i.e., $\underline{\beta}$ has at most s non-zero elements. Without loss of generality, we assume that all non-zero elements of $\underline{\beta}$ are in the first s elements. For any $p \times 1$ vector α (such as $\underline{\beta}$), we use $\alpha[i]$ to denote its *i*-th element, use α_0 to denote the $s \times 1$ vector that consists of the first s elements of α , and use α_1 to denote the $(p-s) \times 1$ vector that consists of the remaining elements of α . With this notation, we have $\underline{\beta} = \begin{bmatrix} \underline{\beta}_0 \\ 0 \end{bmatrix}$.

Let $\underline{\beta}$ be the true regressor and let $\underline{\hat{\beta}}$ be an estimate of $\underline{\beta}$ obtained from the training data. Let $\underline{w} := \hat{\beta} - \beta$. According to our model setting, the expected test error satisfies

$$\mathbb{E}_{x,\epsilon}\left[\left(x^T\underline{\hat{\beta}} - (x^T\underline{\beta} + \epsilon)\right)^2\right] = \mathbb{E}_{x,\epsilon}\left[(x^T\underline{w} - \epsilon)^2\right] = \|\underline{w}\|_2^2 + \sigma^2.$$
 (2)

Since σ^2 is given, in the rest of the paper we will mostly focus on the model error $||\underline{w}||_2$. Note that if $\hat{\beta} = 0$, we have $||\underline{w}||_2^2 = ||\underline{\beta}||_2^2$, which is also the average strength of the signal $x^T\beta$ and is referred to as the "null risk" in [19]. We define the signal-to-noise ratio as SNR := $||\beta||_2^2/\sigma^2$.

We next describe how BP computes $\hat{\beta}$ from training data ($\mathbf{X}_{\text{train}}, \mathbf{Y}_{\text{train}}$), where $\mathbf{X}_{\text{train}} \in \mathbb{R}^{n \times p}$ and $\mathbf{Y}_{\text{train}} \in \mathbb{R}^n$. For ease of analysis, we normalize each column of $\mathbf{X}_{\text{train}}$ as follows. Assume that we have n i.i.d. samples in the form of Eq. (1). For each sample k, we first divide both sides of Eq. (1) by \sqrt{n} , i.e.,

$$\frac{y_k}{\sqrt{n}} = \left(\frac{x_k}{\sqrt{n}}\right)^T \underline{\beta} + \frac{\epsilon_k}{\sqrt{n}}.$$
(3)

We then form a matrix $\mathbf{H} \in \mathbb{R}^{n \times p}$ so that each row k is the sample x_k^T . Writing $\mathbf{H} = [\mathbf{H}_1 \ \mathbf{H}_2 \ \cdots \ \mathbf{H}_p]$, we then have $\mathbb{E}[||\mathbf{H}_i||_2^2] = n$, for each column $i \in \{1, 2, \cdots, p\}$. Now, let $\mathbf{X}_{\text{train}} = [\mathbf{X}_1 \ \mathbf{X}_2 \ \cdots \ \mathbf{X}_p]$ be normalized in such a way that

$$\mathbf{X}_{i} = \frac{\mathbf{H}_{i}}{\|\mathbf{H}_{i}\|_{2}}, \text{ for all } i \in \{1, 2, \cdots, p\},$$

$$(4)$$

and let each row k of $\mathbf{Y}_{\text{train}}$ and ϵ_{train} be the corresponding values of y_k/\sqrt{n} and ϵ_k/\sqrt{n} of the sample. Then, each column \mathbf{X}_i will have a unit ℓ_2 -norm. We can then write the training data as

$$\mathbf{Y}_{\text{train}} = \mathbf{X}_{\text{train}} \beta + \epsilon_{\text{train}},\tag{5}$$

where

$$\beta[i] = \frac{\|\mathbf{H}_i\|_2}{\sqrt{n}} \underline{\beta}[i] \text{ for all } i \in \{1, 2, \cdots, p\}.$$
(6)

Note that the above normalization of $\mathbf{X}_{\text{train}}$ leads to a small distortion of the ground truth from $\underline{\beta}$ to β , but it eases our subsequent analysis. When *n* is large, the distortion is small, which will be made precise below (in Lemma 1). Further, we have $\mathbb{E}[\|\epsilon_{\text{train}}\|_2^2] = \sigma^2$.

In the rest of this paper, we focus on the situation of overparameterization, i.e., p > n. Among many different estimators of β , we are interested in those that perfectly fit the training data, i.e.,

$$\mathbf{X}_{\text{train}}\hat{\boldsymbol{\beta}} = \mathbf{Y}_{\text{train}}.\tag{7}$$

When p > n, there are infinitely many $\hat{\beta}$'s that satisfy Eq. (7). In BP [13], $\hat{\beta}$ is chosen by solving the following problem

$$\min_{\tilde{\beta}} \|\tilde{\beta}\|_{1}, \text{ subject to } \mathbf{X}_{\text{train}} \tilde{\beta} = \mathbf{Y}_{\text{train}}.$$
(8)

In other words, given X_{train} and Y_{train} , BP finds the overfitting solution with the minimal ℓ_1 -norm. Note that as long as X_{train} has full row-rank (which occurs almost surely), Eq. (8) always has a solution. Further, when Eq. (8) has one or multiple solutions, there must exist one with at most n non-zero elements (we prove this fact as Lemma 10 in Appendix A of Supplementary Material). We thus use $\hat{\beta}^{\text{BP}}$ to denote any such solution with at most n non-zero elements. Define $w^{\text{BP}} := \hat{\beta}^{\text{BP}} - \beta$. In the rest of our paper, we will show how to estimate the model error $||w^{\text{BP}}||_2$ of BP as a function of the system parameters such as n, p, s, and σ^2 . Note that before we apply the solution of BP in Eq. (8) to new test data, we should re-scale it back to (see Eq. (6))

$$\underline{\hat{\beta}}^{\mathrm{BP}}[i] = \frac{\sqrt{n}\widehat{\beta}^{\mathrm{BP}}[i]}{\|\mathbf{H}_i\|_2}, \text{ for all } i \in \{1, 2, \cdots, p\},\$$

and measure the generalization performance by the unscaled version of w^{BP} , i.e., $\underline{w}^{BP} = \underline{\hat{\beta}}^{BP} - \underline{\beta}$. The following lemma shows that, when n is large, the difference between w^{BP} and \underline{w}^{BP} in term of either ℓ_1 -norm or ℓ_2 -norm is within a factor of $\sqrt{2}$ with high probability.

Lemma 1. For both d = 1 and d = 2, we have

$$\Pr\left(\left\{\|\underline{w}^{BP}\|_{d} \le \sqrt{2}\|w^{BP}\|_{d}\right\}\right) \ge 1 - \exp\left(-\frac{n}{16} + \ln(2n)\right),\\ \Pr\left(\left\{\|w^{BP}\|_{d} \le \sqrt{2}\|\underline{w}^{BP}\|_{d}\right\}\right) \ge 1 - \exp\left(-\frac{2 - \sqrt{3}}{2}n + \ln(2n)\right).$$

Therefore, in the rest of the paper we will focus on bounding $||w^{BP}||_2$.

Note that the model error of BP was also studied in [16]. However, the notion of BP therein is different in that the estimator $\hat{\beta}$ only needs to satisfy $\|\mathbf{Y}_{\text{train}} - \mathbf{X}_{\text{train}}\hat{\beta}\|_2 \leq \delta$. The main result (Theorem 3.1) of [16] requires δ to be greater than the noise level $\|\epsilon_{\text{train}}\|_2$, and thus cannot be zero. (An earlier version [15] of [16] incorrectly claimed that δ can be 0 when $\|\epsilon_{\text{train}}\|_2 > 0$, which is later corrected in [16].) Therefore, the result of [16] does not capture the performance of BP for the overfitting setting of Eq. (7). Similarly, the analysis of BP in [17] assumes no observation noise, which is also different from Eq. (7).

3 Main results

Our main result is the following upper bound on the model error of BP with overfitting.

Theorem 2 (Upper Bound on $||w^{\text{BP}}||_2$). When $s \leq \sqrt{\frac{n}{7168 \ln(16n)}}$, if $p \in [(16n)^4, \exp(\frac{n}{1792s^2})]$, then with probability at least 1 - 6/p, we have

$$\frac{\|w^{BP}\|_{2}}{\|\epsilon_{train}\|_{2}} \le 2 + 8 \left(\frac{7n}{\ln p}\right)^{1/4}.$$
(9)

It is well known that the model error of the minimum MSE (mean-square-error) solution has a peak when p approaches n from below [7]. Further, when p = n, $\hat{\beta}^{\text{BP}}$ coincides with the min-MSE solution with high probability. Thus, Theorem 2 shows that the model error of overfitting BP must decrease from that peak (i.e., may exhibit double descent) when p increases beyond n, up to a value exponential in n. Note that the assumption $s \leq \sqrt{\frac{n}{7168 \ln(16n)}}$, which states that the true model is

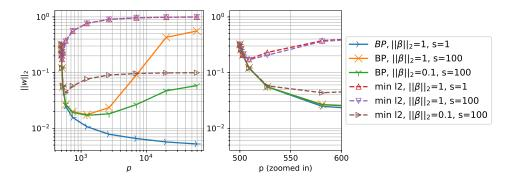


Figure 1: Compare BP with min ℓ_2 -norm for different values of $\|\beta\|_2$ and s, where $\|\epsilon_{\text{train}}\|_2 = 0.01$, n = 500. The right figure is a zoomed-in version of the left figure for $p \in [500, 600]$.

sufficiently sparse¹, implies that the interval $\left[(16n)^4, \exp\left(\frac{n}{1792s^2}\right)\right]$ is not empty. We note that the constants in Theorem 2 may be loose (e.g., the values of *n* and *p* need to be quite large for *p* to fall into the above interval). These large constants are partly due to our goal to obtain high-probability results, and they could be further optimized. Nonetheless, our numerical results below suggest that the predicted trends (e.g., for double descent) hold for much smaller *n* and *p*.

The upper limit of p in Theorem 2 suggests a descent floor for BP, which is stated below. Please refer to Supplementary Material (Appendix G) for the proof.

Corollary 3. If
$$1 \le s \le \sqrt{\frac{n}{7168 \ln(16n)}}$$
, then by setting $p = \left\lfloor \exp\left(\frac{n}{1792s^2}\right) \right\rfloor$, we have
$$\frac{\|w^{BP}\|_2}{\|\epsilon_{train}\|_2} \le 2 + 32\sqrt{14}\sqrt{s}$$
(10)

with probability at least 1 - 6/p.

To the best of our knowledge, Theorem 2 and Corollary 3 are the first in the literature to quantify the double-descent of overfitting BP for finite n and p. Although these results mainly focus on large p, they reveal several important insights, highlighting the significant differences (despite some similarity) between the double-descent of BP and min ℓ_2 -norm solutions. (The codes for the following numerical experiments can be found in our Github page².)

(i) The double-descent upper-bound of BP is independent of $\|\beta\|_2$. In contrast, the descent of min ℓ_2 -norm solutions is raised by $\|\beta\|_2$. The upper bounds in both Theorem 2 and Corollary 3 do not depend on the signal strength $\|\beta\|_2$. For min ℓ_2 -norm overfitting solutions, however, if we let \underline{w}^{ℓ_2} denote the model error, for comparable Gaussian models we can obtain (see, e.g., Theorem 2 of [7]):

$$\mathbb{E}[\|\underline{w}^{\ell_2}\|_2^2] = \|\beta\|_2^2 \left(1 - \frac{n}{p}\right) + \frac{\sigma^2 n}{p - n - 1}, \text{ for } p \ge n + 2.$$
(11)

To compare with Eq. (9), recall that $\mathbb{E}[\|\epsilon_{\text{train}}\|_2^2] = \sigma^2$. (In fact, we can show that, when *n* is large, $\|\epsilon_{\text{train}}\|_2$ is close to σ with high probability. See Supplementary Material (Appendix B).) From Eq. (11), we can see that the right-hand-side increases with $\|\beta\|_2$. This difference between Eq. (9) and Eq. (11) is confirmed by our numerical results in Fig. 1³: When we compare $\|\beta\|_2 = 1$ and $\|\beta\|_2 = 0.1$ (both with s = 100), the descent of min ℓ_2 -norm solutions (dashed \forall and \triangleright) varies significantly with $\|\beta\|_2$, while the descent of BP (solid × and \lor) does not vary much with $\|\beta\|_2$ within the region where the model error decreases with *p*. Intuitively, when the signal strength is strong, it should be easier to detect the true model. The deterioration with $\|\beta\|_2$ suggests that some of the signal is "spilled" into the model error of min ℓ_2 -norm solutions, which does not occur for BP in the descent region.

¹Such sparsity requirements are not uncommon, e.g., Theorem 3.1 of [16] also requires the sparsity to be below some function of M (incoherence of $\mathbf{X}_{\text{train}}$), which is related to n according to Proposition 9 in our paper. ²https://github.com/functionadvanced/basis_pursuit_code

amps.//gitiub.com/functionad/vanced/basis_pursuit_code

³The direction of β is chosen uniformly at random in all simulations.

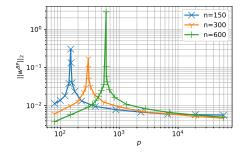


Figure 2: Curves of $||w^{\text{BP}}||_2$ with different n, where $||\beta||_2 = 1$, $||\epsilon_{\text{train}}||_2 = 0.01$, s = 1. (Note that for p < n we report the model error of the min-MSE solutions.)

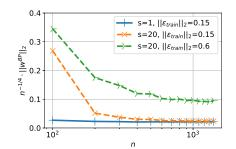


Figure 3: Curves of $n^{-1/4} ||w^{BP}||_2$, where $p = 5000, ||\beta||_2 = 1$.

Remark: Although the term "double descent" is often used in the literature [7], as one can see from Fig. 1, the model error will eventually increase again when p is very large. For BP, the reason is that, when p is very large, there will be some columns of X_{train} very similar to those of true features. Then, BP will pick those very similar but wrong features, and the error will approach the null risk. As a result, the whole double-descent behavior becomes "descent-ascent(p < n)-descent(p > n)-ascent". Note that similar behavior also arises for the model error of min ℓ_2 -norm overfitting solutions (see Fig. 1). Throughout this paper, we will use the term "descent region" to refer to the second descent part (p > n), before the model error ascends for much larger p.

(ii) The descent of BP is slower but easier to observe. The right-hand-side of Eq. (9) is inversely proportional to $\ln^{1/4} p$, which is slower than the inverse-in-*p* descent in Eq. (11) for min ℓ_2 -norm solutions. This slower descent can again be verified by the numerical result in Fig. 1. On the other hand, this property also means that the descent of BP is much easier to observe as it holds for an exponentially-large range of *p*, which is in sharp contrast to min ℓ_2 -norm solutions, whose descent quickly stops and bounces back to the null risk (see Fig. 1).

Readers may ask whether the slow descent in $\ln p$ is fundamental to BP, or is just because Theorem 2 is an upper bound. In fact, we can obtain the following (loose) lower bound:

Proposition 4 (lower bound on $||w^{\text{BP}}||_2$). When $p \le e^{(n-1)/16}/n$, $n \ge s$, and $n \ge 17$, we have

$$\frac{\|w^{BP}\|_2}{\|\epsilon_{train}\|_2} \geq \frac{1}{3\sqrt{2}} \sqrt{\frac{1}{\ln p}}$$

with probability at least 1 - 3/n.

Although there is still a significant gap from the upper bound in Theorem 2, Proposition 4 does imply that the descent of BP cannot be faster than $1/\sqrt{\ln p}$. The proof of Proposition 4 is based on a lower-bound on $||w^{BP}||_1$, which is actually tight. For details, please refer to Supplementary Material (Appendix K).

(iii) Large *n* increases the model error of BP, but large *p* compensates it in such a way that the descent floor is independent of *n*. From Eq. (9), we can observe that, for a fixed *p* inside the descent region, larger *n* makes the performance of BP worse. This is confirmed by our numerical results in Fig. 2: when *p* is relatively small but larger than *n* (i.e., in the descent region), $||w^{BP}||_2$ is larger when *n* increases from n = 150 to n = 600. (Note that when p < n, with high probability overfitting cannot happen, i.e., no solution can satisfy Eq. (7). Instead, for p < n we plot the model error of the min-MSE solutions, which ascends to the peak at p = n right before the descent region.) While surprising, this behavior is however reasonable. As *n* increases, the null space corresponding to Eq. (7) becomes smaller. Therefore, more data means that BP has to "work harder" to fit the noise in those data, and consequently BP introduces larger model errors. On the positive side, while larger *n* degrades the performance of BP, the larger *p* (i.e., overparameterization) helps in a non-trivial way that cancels out the additional increase in model error, so that ultimately the descent floor is

independent of n (see Corollary 3). This is again confirmed by Fig. 2 where the lowest points of the overfitting regime (p > n) of all curves for different n are very close. We note that for the min ℓ_2 -norm solution, one can easily verify that its descent in Eq. (11) stops at $p = \frac{(n+1)|\beta||_2}{||\beta||_2 - \sigma}$, which leads to a descent floor for $||\underline{w}^{\ell_2}||_2$ at the level around $\sqrt{2||\beta||_2 \sigma - \sigma^2}$, independently of n. Further, for p smaller than the above value, its model error will also increase with n. Thus, from this aspect both BP and min ℓ_2 -norm solutions have similar dependency on n. However, as we comment below, the descent floor of BP can be much wider and deeper.

(iv) For high SNR and small s, the descent floor of BP is lower and wider. Comparing the above-mentioned descent floors between BP and min ℓ_2 -norm solutions, we can see, when SNR = $\|\beta\|_2^2/\sigma^2 \gg 1$, the descent floor of BP is about $\Theta(\sqrt{\frac{1}{s}\sqrt{\text{SNR}}})$ lower than that of min ℓ_2 -norm solutions. Further, since the model error of BP decreases in $\ln p$, we expect the descent floor of BP to be significantly wider than that of min ℓ_2 -norm solutions. Both are confirmed numerically in Fig. 1, suggesting that BP may produce more accurate solutions more easily for higher-SNR training data and sparser models.

Finally, Fig. 3 verifies that the quantitative dependency of the model error on n, s and $\|\epsilon_{\text{train}}\|_2$ predicted by our upper bound in Theorem 2 is actually quite tight. For large n, we can see that all curves of $n^{-1/4} \|w^{\text{BP}}\|_2$ approach horizontal lines, suggesting that $\|w^{\text{BP}}\|_2$ is indeed proportional to $n^{1/4}$ in the descent region. (The deviation at small n is because, for such a small n, p = 5000 has already passed the descent region.) Further, we observe that the horizontal part of the blue curve "s = 1, $\|\epsilon_{\text{train}}\|_2 = 0.15$ " almost overlaps with that of the orange curve "s = 20, $\|\epsilon_{\text{train}}\|_2 = 0.15$ ", which matches with Theorem 2 that the descent is independent of s in the descent region. Finally, the horizontal part of the green curve "s = 20, $\|\epsilon_{\text{train}}\|_2 = 0.6$ " are almost 4 times as high as that of the orange curve "s = 20, $\|\epsilon_{\text{train}}\|_2 = 0.15$ ", which matches with Theorem 2 that the descent is independent of s in the descent region. Finally, the horizontal part of the green curve "s = 20, $\|\epsilon_{\text{train}}\|_2 = 0.6$ " are almost 4 times as high as that of the orange curve "s = 20, $\|\epsilon_{\text{train}}\|_2 = 0.15$ ", which matches with Theorem 2 that the descent is proportional to $\|\epsilon_{\text{train}}\|_2$.

We note that with a careful choice of regularization parameters, LASSO can potentially drive the ℓ_2 -norm of the model error to be as low as $\Theta(\sigma\sqrt{s \log p/n})$ [27]. As we have shown above, neither BP nor min ℓ_2 -norm solutions can push the model error to be this low. However, LASSO by itself does not produce overfitting solutions, and the type of explicit regularization in LASSO (to avoid overfitting) is also not used in DNN. Thus, it remains a puzzle whether and how one can design practical overfitting solution that can reach this level of accuracy without any explicit regularization.

4 Main ideas of the proof

In this section, we present the main ideas behind the proof of Theorem 2, which also reveal additional insights for BP. We start with the following definition. Let w^I be the solution to the following problem (recall that w_0 denotes the sub-vector that consists of the first *s* elements of *w*, i.e., corresponding to the non-zero elements of the true regressor β):

$$\min_{w} \|w\|_{1}, \text{ subject to } \mathbf{X}_{\text{train}} w = \epsilon_{\text{train}}, \ w_{0} = \mathbf{0}.$$
(12)

In other words, w^I is the regressor that fits only the noise ϵ_{train} . Assuming that the matrix $[\mathbf{X}_{s+1} \ \mathbf{X}_{s+2} \ \cdots \ \mathbf{X}_p] \in \mathbb{R}^{n \times (p-s)}$ has full row-rank (which occurs almost surely), w^I exists if and only if $p - s \ge n$, which is slightly stricter than p > n. The rest of this paper is based on the condition that w^I exists, i.e., $p - s \ge n$. Notice that in Theorem 2, the condition $p \ge (16n)^4$ already implies that $p \ge (16n)^4 \ge 2n \ge s + n$.

The first step (Proposition 5 below) is to relate the magnitude of w^{BP} with the magnitude of w^{I} . The reason that we are interested in this relationship is as follows. Note that one potential way for an overfitting solution to have a small model error is that the solution uses the (p - s) "redundant" elements of the regressor to fit the noise, without distorting the *s* "significant" elements (that correspond to the non-zero basis of the true regressor). In that case, as (p - s) increases, it will be increasingly easier for the "redundant" elements of the regressor to fit the noise of the regressor to fit the noise of the regressor to fit the noise, and thus the model error may improve with respect to p. In other words, we expect that $||w^{I}||_{1}$ will decrease as p increases. However, it is not always true that, as the "redundant" elements of the regressor fit the noise better, they do not distort the "significant" elements of the regressor. Indeed, ℓ_2 -minimization would be such a counter-example: as p increases, although it is also increasingly easier for the regressor to

fit the noise [29], the "significant" elements of the regressor also go to zero [7]. This is precisely the reason why the model error of the min ℓ_2 -norm overfitting solution in Eq. (11) quickly approaches the null risk $\|\beta\|_2$ as *p* increases. In contrast, Proposition 5 below shows that this type of undesirable distortion will not occur for BP under suitable conditions.

Specifically, define the *incoherence* of X_{train} [15, 16] as

$$M := \max_{i \neq j} \left| \mathbf{X}_i^T \mathbf{X}_j \right|, \tag{13}$$

where \mathbf{X}_i and \mathbf{X}_j denote *i*-th and *j*-th columns of $\mathbf{X}_{\text{train}}$, respectively. Thus, *M* represents the largest absolute value of correlation (i.e., inner-product) between any two columns of $\mathbf{X}_{\text{train}}$ (recall that the ℓ_2 -norm of each column is exactly 1). Further, let

$$K \coloneqq \frac{1+M}{sM} - 4. \tag{14}$$

We then have the following proposition that relates the model error w^{BP} to the magnitude of w^{I} .

Proposition 5. When K > 0, we have

$$\|w^{BP}\|_{1} \leq \left(1 + \frac{8}{K} + 2\sqrt{\frac{1}{K}}\right) \|w^{I}\|_{1} + \frac{2\|\epsilon_{train}\|_{2}}{\sqrt{KM}}.$$
(15)

Please refer to Supplementary Material (Appendix D) for the proof. Proposition 5 shows that, as long as $||w^I||_1$ is small, $||w^{BP}||_1$ will also be small. Note that in Eq. (13), M indicates how similar any two features (corresponding to two columns of $\mathbf{X}_{\text{train}}$) are. As long as M is much smaller than 1/s, in particular if $M \leq 1/(8s)$, then the value of K defined in Eq. (14) will be no smaller than 4. Then, the first term of Eq. (15) will be at most a constant multiple of $||w^I||_1$. In conclusion, $||w^{BP}||_1$ will not be much larger than $||w^I||_1$ as long as the columns of $\mathbf{X}_{\text{train}}$ are not very similar.

Proposition 5 only captures the ℓ_1 -norm of w^{BP} . Instead, the test error in Eq. (2) is directly related to the ℓ_2 -norm of w^{BP} . Proposition 6 below relates $||w^{\text{BP}}||_2$ to $||w^{\text{BP}}||_1$.

Proposition 6. The following holds:

$$||w^{BP}||_2 \le ||\epsilon_{train}||_2 + \sqrt{M} ||w^{BP}||_1$$

The proof is available in Supplementary Material (Appendix E). Note that for an arbitrary vector $\alpha \in \mathbb{R}^p$, we can only infer $\|\alpha\|_2 \leq \|\alpha\|_1$. In contrast, Proposition 6 provides a much tighter bound for $\|w^{BP}\|_2$ when M is small (i.e., the similarity between the columns of $\mathbf{X}_{\text{train}}$ is low).

Combining Propositions 5 and 6, we have the following corollary that relates $||w^{BP}||_2$ to $||w^I||_1$. Corollary 7. When K > 0, we must have

$$\|w^{BP}\|_{2} \leq \left(1 + \frac{2}{\sqrt{K}}\right) \|\epsilon_{train}\|_{2} + \sqrt{M} \left(1 + \frac{8}{K} + \frac{2}{\sqrt{K}}\right) \|w^{I}\|_{1}$$

It remains to bound $||w^I||_1$ and M. The following proposition gives an upper bound on $||w^I||_1$. **Proposition 8.** When $n \ge 100$ and $p \ge (16n)^4$, with probability at least $1 - 2e^{-n/4}$ we have

$$\frac{\|w^I\|_1}{\|\epsilon_{train}\|_2} \le \sqrt{1 + \frac{3n/2}{\ln p}}.$$
(16)

The proof of Proposition 8 is quite involved and is available in Supplementary Material (Appendix H). Proposition 8 shows that $||w^I||_1$ decreases in p at the rate of $O(\sqrt{n/\ln p})$. This is also the reason that $n/\ln p$ shows up in the upper bound in Theorem 2. Further, $||w^I||_1$ is upper bounded by a value proportional to $||\epsilon_{\text{train}}||_2$, which, when combined with Corollary 7, implies that $||w^{\text{BP}}||_2$ is on the order of $||\epsilon_{\text{train}}||_2$. Note that the decrease of $||w^I||$ in p trivially follows from its definition in Eq. (12) because, when w^I contains more elements, the optimal w^I in Eq. (12) should only have a smaller norm. In contrast, the contribution of Proposition 8 is in capturing the exact speed with which $||w^I||_1$ decreases with p, which has not been studied in the literature. When p approaches

 $+\infty$, the upper bound in Eq. (16) becomes 1. Intuitively, this is because with an infinite number of features, eventually there are columns of $\mathbf{X}_{\text{train}}$ that are very close to the direction of ϵ_{train} . By choosing those columns, $\|w^I\|_1$ approaches $\|\epsilon_{\text{train}}\|_2$. Finally, the upper bound in Eq. (16) increases with the number of samples *n*. As we discussed earlier, this is because as *n* increases, there are more constraints in Eq. (12) for w^I to fit. Thus, the magnitude of w^I increases.

Next, we present an upper bound on M as follows.

Proposition 9. When $p \leq e^{n/36}$, with probability at least $1 - 2e^{-\ln p} - 2e^{-n/144}$ we have

$$M \le 2\sqrt{7}\sqrt{\frac{\ln p}{n}}.$$

The proof is available in Supplementary Material (Appendix J). To understand the intuition behind, note that it is not hard to verify that for any $i \neq j$, the standard deviation of $\mathbf{X}_i^T \mathbf{X}_j$ is approximately equals to $1/\sqrt{n}$. Since M defined in Eq. (13) denotes the maximum over $p \times (p-1)$ such pairs of columns, it will grow faster than $1/\sqrt{n}$. Proposition 9 shows that the additional multiplication factor is of the order $\sqrt{\ln p}$. As p increases, eventually we can find some columns that are close to each other, which implies that M is large. When some columns among the last (p - s) columns of $\mathbf{X}_{\text{train}}$ are quite similar to the first s columns, M will be large and BP cannot distinguish the true features from spurious features. This is the main reason that the "double descent" will eventually stop when p is very large, and thus Theorem 2 only holds up to a limit of p.

Combining Propositions 8 and 9, we can then prove Theorem 2. Please refer to Supplementary Material (Appendix F) for details.

5 Conclusions and future work

In this paper, we studied the generalization power of basis pursuit (BP) in the overparameterized regime when the model overfits the data. Under a sparse linear model with *i.i.d.* Gaussian features, we showed that the model error of BP exhibits "double descent" in a way quite different from min ℓ_2 -norm solutions. Specifically, the double-descent upper-bound of BP is independent of the signal strength. Further, for high SNR and sparse models, the descent-floor of BP can be much lower and wider than that of min ℓ_2 -norm solutions.

There are several interesting directions for future work. First, the gap between our upper bound (Theorem 2) and lower bound (Proposition 4) is still large, which suggests rooms to tighten these bounds. Second, these bounds work when p is much larger than n, e.g., $p \sim \exp(n)$. It would be useful to also understand the error bound of BP when p is just a little larger than n (similar to [28] but for finite p and n). Third, we only study isotropic Gaussian features in this paper. It would be important to see if our main conclusions can also be generalized to other feature models (e.g., Fourier features [30]), models with mis-specified features [7, 19, 28], or even the 2-layer neural network models of [26]. Finally, we hope that the difference between min ℓ_1 -norm solutions and min ℓ_2 -norm solutions reported here could help us understand the generalization power of overparameterized DNNs, or lead to training methods for DNNs with even better performance in such regimes.

Acknowledgement

This work has been supported in part by an NSF sub-award via Duke University (NSF IIS-1932630), NSF grants CAREER CNS-1943226, ECCS-1818791, CCF-1758736, CNS-1758757, CNS-1717493, ONR grant N00014-17-1-2417, and a Google Faculty Research Award.

Broader Impact

Understanding the generalization power of heavily over-parameterized networks is one of the most foundation aspects of deep learning. By understanding the double descent of generalization errors for Basis Pursuit (BP) when overfitting occurs, our work advances the understanding of how superior generalization power can arise for overfitting solutions. Such an understanding will contribute

to laying a solid theoretical foundation of deep learning, which in turn may lead to practical guidelines in applying deep learning in diverse fields such as image processing and natural languages processing.

Controlling the ℓ_1 -norm also plays a fundamental role in optimization with sparse models, which have found important applications in, e.g., compressive sensing and matrix completion. Without thoroughly studying the overparameterized regime of BP (which minimizes ℓ_1 -norm while overfitting the data), the theory of double descent remains incomplete.

The insights revealed via our proof techniques in Section 4 (i.e., the relationship between the error of fitting data and the error of fitting only noise) not only help to analyze the double descent of BP, but may also be of value to other more general models.

Potential negative impacts: Our theoretical results in this paper are the first step towards understanding the double descent of BP, and should be used with care. In particular, there is still a significant gap between our upper and lower bounds. Thus, the significance of our theories lies more in revealing the general trend rather than precise characterization of double descent. Further, the Gaussian model may also be a limiting factor. Therefore, more efforts will be needed to sharpen the bounds and generalize the results for applications in practice.

References

- [1] M. Abramowitz and I. A. Stegun. Handbook of Mathematical Functions with Formulas, Graphs, and Mathematical Tables. National Bureau of Standards Applied Mathematics Series 55. Tenth Printing. ERIC, 1972.
- [2] M. S. Advani, A. M. Saxe, and H. Sompolinsky. High-dimensional dynamics of generalization error in neural networks. *Neural Networks*, 132:428–446, 2020.
- [3] A. R. Barron. Universal approximation bounds for superpositions of a sigmoidal function. *IEEE Transactions on Information Theory*, 39(3):930–945, 1993.
- [4] A. R. Barron. Approximation and estimation bounds for artificial neural networks. *Machine Learning*, 14(1):115–133, 1994.
- [5] P. L. Bartlett. The sample complexity of pattern classification with neural networks: the size of the weights is more important than the size of the network. *IEEE Transactions on Information Theory*, 44(2):525–536, 1998.
- [6] P. L. Bartlett, P. M. Long, G. Lugosi, and A. Tsigler. Benign overfitting in linear regression. Proceedings of the National Academy of Sciences, 2020.
- [7] M. Belkin, D. Hsu, and J. Xu. Two models of double descent for weak features. *arXiv preprint arXiv:1903.07571*, 2019.
- [8] M. Belkin, S. Ma, and S. Mandal. To understand deep learning we need to understand kernel learning. In *International Conference on Machine Learning*, pages 541–549, 2018.
- [9] P. J. Bickel, Y. Ritov, and A. B. Tsybakov. Simultaneous analysis of Lasso and Dantzig selector. *The Annals of Statistics*, 37(4):1705–1732, 2009.
- [10] C. M. Bishop. Pattern recognition and machine learning. Springer, 2006.
- [11] A. Blumer, A. Ehrenfeucht, D. Haussler, and M. K. Warmuth. Occam's razor. *Information Processing Letters*, 24(6):377–380, 1987.
- [12] S. Chen and D. L. Donoho. Examples of basis pursuit. In *Wavelet Applications in Signal and Image Processing III*, volume 2569, pages 564–574. International Society for Optics and Photonics, 1995.
- [13] S. S. Chen, D. L. Donoho, and M. A. Saunders. Atomic decomposition by basis pursuit. SIAM Review, 43(1):129–159, 2001.
- [14] G. Cybenko. Approximation by superpositions of a sigmoidal function. Mathematics of Control, Signals and Systems, 2(4):303–314, 1989.

- [15] D. L. Donoho, M. Elad, and V. Temlyakov. Stable recovery of sparse overcomplete representations in the presence of noise. URL https: //statistics.stanford.edu /research /stable-recoverysparse-overcomplete-representations-presence-noise, 2004.
- [16] D. L. Donoho, M. Elad, and V. N. Temlyakov. Stable recovery of sparse overcomplete representations in the presence of noise. *IEEE Transactions on Information Theory*, 52(1):6–18, 2005.
- [17] D. L. Donoho and X. Huo. Uncertainty principles and ideal atomic decomposition. *IEEE transactions on Information Theory*, 47(7):2845–2862, 2001.
- [18] M. Goemans. Chernoff bounds, and some applications. URL http: //math.mit.edu /goemans /18310S15/chernoff-notes.pdf, 2015.
- [19] T. Hastie, A. Montanari, S. Rosset, and R. J. Tibshirani. Surprises in high-dimensional ridgeless least squares interpolation. arXiv preprint arXiv:1903.08560, 2019.
- [20] T. Hastie, R. Tibshirani, and J. Friedman. *The elements of statistical learning: data mining, inference, and prediction.* Springer Science & Business Media, 2009.
- [21] W. James and C. Stein. Estimation with quadratic loss. In *Breakthroughs in Statistics*, pages 443–460. Springer, 1992.
- [22] B. Laurent and P. Massart. Adaptive estimation of a quadratic functional by model selection. *Annals of Statistics*, pages 1302–1338, 2000.
- [23] Y. LeCun, I. Kanter, and S. A. Solla. Second order properties of error surfaces: Learning time and generalization. In Advances in Neural Information Processing Systems, pages 918–924, 1991.
- [24] T. Liang and P. Sur. A precise high-dimensional asymptotic theory for boosting and min- ℓ_1 norm interpolated classifiers. *arXiv preprint arXiv:2002.01586*, 2020.
- [25] S. Mei and A. Montanari. The generalization error of random features regression: Precise asymptotics and double descent curve. *arXiv preprint arXiv:1908.05355*, 2019.
- [26] S. Mei, A. Montanari, and P.-M. Nguyen. A mean field view of the landscape of two-layer neural networks. *Proceedings of the National Academy of Sciences*, 115(33):E7665–E7671, 2018.
- [27] N. Meinshausen and B. Yu. Lasso-type recovery of sparse representations for high-dimensional data. *The Annals of Statistics*, 37(1):246–270, 2009.
- [28] P. P. Mitra. Understanding overfitting peaks in generalization error: Analytical risk curves for l_2 and l_1 penalized interpolation. *arXiv preprint arXiv:1906.03667*, 2019.
- [29] V. Muthukumar, K. Vodrahalli, and A. Sahai. Harmless interpolation of noisy data in regression. In 2019 IEEE International Symposium on Information Theory (ISIT), pages 2299–2303. IEEE, 2019.
- [30] A. Rahimi and B. Recht. Random features for large-scale kernel machines. In Advances in Neural Information Processing Systems, pages 1177–1184, 2008.
- [31] C. Stein. Inadmissibility of the usual estimator for the mean of a multivariate normal distribution. Technical report, Stanford University Stanford United States, 1956.
- [32] M. Telgarsky. Benefits of depth in neural networks. In *Conference on Learning Theory*, pages 1517–1539, 2016.
- [33] R. Tibshirani. Regression shrinkage and selection via the Lasso. *Journal of the Royal Statistical Society: Series B (Methodological)*, 58(1):267–288, 1996.
- [34] A. N. Tikhonov. On the stability of inverse problems. In Dokl. Akad. Nauk SSSR, volume 39, pages 195–198, 1943.

- [35] J. G. Wendel. A problem in geometric probability. Math. Scand, 11:109–111, 1962.
- [36] C. Zhang, S. Bengio, M. Hardt, B. Recht, and O. Vinyals. Understanding deep learning requires rethinking generalization. In *5th International Conference on Learning Representations, ICLR 2017*, 2017.
- [37] P. Zhao and B. Yu. On model selection consistency of Lasso. *Journal of Machine Learning Research*, 7(Nov):2541–2563, 2006.

A Proof of Lemma 10

Lemma 10. If Eq. (8) has one or multiple solutions, there must exist one with at most n non-zero elements.

Proof. We prove by contradiction. Suppose on the contrary that every solution to Eq. (8) has at least (n+1) non-zero elements. Let β_0 denote a solution with the smallest number of non-zero elements. Let \mathcal{A} denote the set of indices of non-zero elements of β_0 . Then, we have $|\mathcal{A}| \ge n+1$. Below, we will show that there must exist another solution to Eq. (8) with strictly fewer non-zero elements than β_0 , which leads to a contradiction. Towards this end, note that since $\mathbf{X}_{\text{train}}$ has only n rows, the subset of columns \mathbf{X}_i , $i \in \mathcal{A}$, must be linear dependent. Therefore, we can always find a non-empty set $\mathcal{B} \in \mathcal{A}$ and coefficients $c_i \neq 0$ for $i \in \mathcal{B}$ such that

$$\sum_{i\in\mathcal{B}}c_i\mathbf{X}_i=\mathbf{0}.$$
(17)

Define $\beta_{\lambda} \in \mathbb{R}^p$ for $\lambda \in \mathbb{R}$ such that

$$\beta_{\lambda}[i] = \begin{cases} \beta_0[i] + \lambda c_i, & \text{if } i \in \mathcal{B}, \\ \beta_0[i], & \text{otherwise.} \end{cases}$$

Note that this definition is consistent with the definition of β_0 when $\lambda = 0$. Thus, for any $\lambda \in \mathbb{R}$, we have

$$\mathbf{X}_{\text{train}}\beta_{\lambda} = \mathbf{X}_{\text{train}}\beta_{0} + \lambda \sum_{j=1}^{\kappa} c_{j}\mathbf{X}_{b_{j}}$$

= $\mathbf{X}_{\text{train}}\beta_{0}$ (by Eq. (17))
= $\mathbf{Y}_{\text{train}}$ (since β_{0} satisfies the constraint of Eq. (8)). (18)

In other words, any β_{λ} also satisfies the constraint of Eq. (8). Define

$$\begin{split} \mathcal{L} &:= \left\{ i \in \mathcal{B} \ \middle| \ -\frac{\beta_0[i]}{c_i} < 0 \right\}, \quad \mathcal{U} := \left\{ i \in \mathcal{B} \ \middle| \ -\frac{\beta_0[i]}{c_i} > 0 \right\}, \\ \mathsf{LB} &:= \left\{ \max_{i \in \mathcal{L}} \left(-\frac{\beta_0[i]}{c_i} \right), \quad \text{if } \mathcal{L} \neq \emptyset, \\ 0, \qquad \text{otherwise,} \\ \mathsf{UB} &:= \left\{ \min_{i \in \mathcal{U}} \left(-\frac{\beta_0[i]}{c_i} \right), \quad \text{if } \mathcal{U} \neq \emptyset, \\ 0, \qquad \text{otherwise.} \end{array} \right. \end{split}$$

Base on those definitions, we immediately have the following two properties for the interval [LB, UB]. First, we must have [LB, UB] $\neq \emptyset$. This can be proved by contradiction. Suppose on the contrary that [LB, UB] = \emptyset . Because by definition LB ≤ 0 and UB ≥ 0 , we must have LB = UB = 0. Because LB = 0, we must have $\mathcal{L} = \emptyset$. Because UB = 0, we must have $\mathcal{U} = \emptyset$. Thus, we have $\mathcal{B} = \mathcal{L} \cup \mathcal{U} = \emptyset$, which contradicts the fact that \mathcal{B} is not empty. We can thus conclude that [LB, UB] $\neq \emptyset$. Second, for any $\lambda \in (LB, UB)$, sign $(\beta_0[i] + \lambda c_i) = \text{sign}(\beta_0[i])$ for all $i \in \mathcal{B}$. This is because

$$\frac{\beta_0[i] + \lambda c_i}{\beta_0[i]} = 1 - \lambda \left(-\frac{c_i}{\beta_0[i]} \right) > \begin{cases} 1 - \mathsf{LB} \cdot \left(-\frac{c_i}{\beta_0[i]} \right) \ge 0, \text{ if } i \in \mathcal{L}, \\ 1 - \mathsf{UB} \cdot \left(-\frac{c_i}{\beta_0[i]} \right) \ge 0, \text{ if } i \in \mathcal{U}. \end{cases}$$

By the second property, we can show that $\|\beta_{\lambda}\|_1$ is a linear function with respect to λ when $\lambda \in [LB, UB]$. Indeed, we can check that $\|\beta_{\lambda}\|_1$ is continuous with respect to λ everywhere and its derivative is a constant in $\lambda \in (LB, UB)$, i.e.,

$$\frac{\partial \|\beta_{\lambda}\|_{1}}{\partial \lambda} \bigg|_{\lambda \in (\mathsf{LB}, \ \mathsf{UB})} = \sum_{i \in \mathcal{B}} c_{i} \cdot \mathsf{sign}(\beta_{0}[i] + \lambda c_{i}) = \sum_{i \in \mathcal{B}} c_{i} \cdot \mathsf{sign}(\beta_{0}[i]).$$
(19)

By the first property, there are only three possible cases to consider.

Case 1: LB < 0 and UB > 0. By linearity, we have

$$\min\{\|\beta_{\mathsf{LB}}\|_1, \|\beta_{\mathsf{UB}}\|_1\} \le \|\beta_0\|_1.$$

Thus, by Eq. (18), we know that either β_{LB} or β_{UB} (or both of them) is a solution of Eq. (8). By the definitions of β_{λ} , LB, and UB, we know that both β_{LB} and β_{UB} have a strictly smaller number of non-zero elements than that of β_0 when LB $\neq 0$ and UB $\neq 0$. This contradicts the assumption that β_0 has the smallest number of non-zero elements.

Case 2: LB < 0 and UB = 0. Since UB = 0, we have $\mathcal{U} = \emptyset$, which implies that $\beta_0[i]/c_i > 0$ for all $i \in \mathcal{B}$, i.e., $\beta_0[i]$ and c_i have the same sign for all $i \in \mathcal{B}$. Thus, the value of Eq. (19) is positive, i.e., $\|\beta_\lambda\|_1$ is monotone increasing with respect to $\lambda \in [LB, UB]$. Thus, we have $\|\beta_{LB}\|_1 \le \|\beta_0\|_1$. By Eq. (18), we know that β_{LB} is a solution of Eq. (8). By the definitions of β_λ and LB, we know that β_{LB} has a strictly smaller number of non-zero elements than that of β_0 when LB $\neq 0$. This contradicts the assumption that β_0 has the smallest number of non-zero elements.

Case 3: LB = 0 and UB > 0. Similar to Case 2, we can show that β_{UB} is a solution of Eq. (8) and has a strictly smaller number of non-zero elements than that of β_0 . This contradicts the assumption that β_0 has the smallest number of non-zero elements.

In conclusion, all cases lead to a contradiction. The result of this lemma thus follows. \Box

B An estimate of $\|\epsilon_{\text{train}}\|_2$ (close to σ with high probability)

Lemma 11 (stated on pp. 1325 of [22]). *Let U follow a chi-square distribution with D degrees of freedom. For any positive x, we have*

$$\Pr\left(\left\{U - D \ge 2\sqrt{Dx} + 2x\right\}\right) \le e^{-x},$$

$$\Pr\left(\left\{D - U \ge 2\sqrt{Dx}\right\}\right) \le e^{-x}.$$

Notice that $n \|\epsilon_{\text{train}}\|_2^2 / \sigma^2$ follows the chi-square distribution with n degrees of freedom. We thus have

$$\Pr\left(\left\{\|\epsilon_{\text{train}}\|_{2}^{2} \leq 2\sigma^{2}\right\}\right) = 1 - \Pr\left(\left\{\frac{n\|\epsilon_{\text{train}}\|_{2}^{2}}{\sigma^{2}} \geq 2n\right\}\right)$$
$$= 1 - \Pr\left(\left\{\frac{n\|\epsilon_{\text{train}}\|_{2}^{2}}{\sigma^{2}} - n \geq n\right\}\right).$$

Now we use the fact that

$$2\sqrt{n\frac{2-\sqrt{3}}{2}n+2\cdot\frac{2-\sqrt{3}}{2}n} = \sqrt{n^2(4-2\sqrt{3})} + (2-\sqrt{3})n$$
$$= \sqrt{n^2(\sqrt{3}-1)^2} + (2-\sqrt{3})n$$
$$= (\sqrt{3}-1)n + (2-\sqrt{3})n$$
$$= n.$$

We thus have

$$\Pr\left(\left\{\|\epsilon_{\text{train}}\|_{2}^{2} \leq 2\sigma^{2}\right\}\right) = 1 - \Pr\left(\left\{\frac{n\|\epsilon_{\text{train}}\|_{2}^{2}}{\sigma^{2}} - n \geq 2\sqrt{n\frac{2-\sqrt{3}}{2}n} + 2 \cdot \frac{2-\sqrt{3}}{2}n\right\}\right)$$
$$\geq 1 - \exp\left(-\frac{2-\sqrt{3}}{2}n\right) \text{ (by Lemma 11 using } x = \frac{2-\sqrt{3}}{2}n\text{)}. \quad (20)$$

We also have

$$\Pr\left(\left\{\|\epsilon_{\text{train}}\|_{2}^{2} \ge \frac{\sigma^{2}}{2}\right\}\right) = 1 - \Pr\left(\left\{\frac{n\|\epsilon_{\text{train}}\|_{2}^{2}}{\sigma^{2}} \le \frac{n}{2}\right\}\right)$$
$$= 1 - \Pr\left(\left\{n - \frac{n\|\epsilon_{\text{train}}\|_{2}^{2}}{\sigma^{2}} \ge \frac{n}{2}\right\}\right)$$
$$= 1 - \Pr\left(\left\{n - \frac{n\|\epsilon_{\text{train}}\|_{2}^{2}}{\sigma^{2}} \ge 2\sqrt{n\frac{n}{16}}\right\}\right)$$
$$\ge 1 - \exp\left(-\frac{n}{16}\right) \text{ (by Lemma 11 using } x = n/16\text{).}$$
(21)

In other words, when n is large, $\|\epsilon_{\text{train}}\|_2^2$ should be close to σ^2 . As a result, in the rest of the paper, we will use $\|\epsilon_{\text{train}}\|_2^2$ as a surrogate for the noise level.

$C \quad \mbox{Proof of Lemma 1 (distortion of } \underline{\beta} \mbox{ due to normalization of } \mathbf{X}_{train} \mbox{ is small})$

From Eq. (6), it is easy to see that the amount of distortion of $\underline{\beta}$ depends on the size of \mathbf{H}_i for those i such that either $\underline{\beta}[i]$ or $\underline{\hat{\beta}}^{BP}[i]$ is non-zero. More precisely, we define the sets

$$\mathcal{A} := \{i: \underline{\beta}[i] \neq 0\} \cup \{i: \underline{\hat{\beta}}^{\mathsf{BP}}[i] \neq 0\} = \{1, 2, \cdots, s\} \cup \{i: \underline{\hat{\beta}}^{\mathsf{BP}}[i] \neq 0\},\$$
$$\mathcal{B} := \mathcal{A} \setminus \{1, \cdots, s\}.$$

Notice that because $\|\hat{\beta}^{\text{BP}}\|_0 = \|\hat{\beta}^{\text{BP}}\|_0 \le n$, the number of elements in \mathcal{A} satisfies $|\mathcal{A}| \le s + n$. Thus, the number of elements in \mathcal{B} satisfies

$$|\mathcal{B}| = |\mathcal{A} \setminus \{1, \cdots, s\}| = |\mathcal{A}| - s \le s + n - s = n.$$
(22)

Then, we have

$$\begin{split} \|\underline{w}^{\mathsf{BP}}\|_{2}^{2} &= \|\underline{\hat{\beta}}^{\mathsf{BP}} - \underline{\beta}\|_{2}^{2} = \sum_{i=1}^{p} \frac{n(\hat{\beta}^{\mathsf{BP}}[i] - \beta[i])^{2}}{\|\mathbf{H}_{i}\|_{2}^{2}} \\ &= \sum_{i \in \mathcal{A}} \frac{n(\hat{\beta}^{\mathsf{BP}}[i] - \beta[i])^{2}}{\|\mathbf{H}_{i}\|_{2}^{2}} \\ &\leq \frac{n}{\min_{i \in \mathcal{A}} \|\mathbf{H}_{i}\|_{2}^{2}} \sum_{i \in \mathcal{A}} (\hat{\beta}^{\mathsf{BP}}[i] - \beta[i])^{2} \\ &= \frac{n}{\min_{i \in \mathcal{A}} \|\mathbf{H}_{i}\|_{2}^{2}} \|\hat{\beta}^{\mathsf{BP}} - \beta\|_{2}^{2} \\ &= \frac{n}{\min_{i \in \mathcal{A}} \|\mathbf{H}_{i}\|_{2}^{2}} \|w^{\mathsf{BP}}\|_{2}^{2}. \end{split}$$
(23)

In the same way, we can get the other side of the bound:

$$\|\underline{w}^{\mathsf{BP}}\|_{2}^{2} \ge \frac{n}{\max_{i \in \mathcal{A}} \|\mathbf{H}_{i}\|_{2}^{2}} \|w^{\mathsf{BP}}\|_{2}^{2}.$$
(24)

Similarly, for ℓ_1 -norm, we have

$$\begin{split} \|\underline{w}^{\mathrm{BP}}\|_{1} &= \|\underline{\hat{\beta}}^{\mathrm{BP}} - \underline{\beta}\|_{1} = \sum_{i=1}^{p} \frac{\sqrt{n} \left| \widehat{\beta}^{\mathrm{BP}}[i] - \beta[i] \right|}{\|\mathbf{H}_{i}\|_{2}} \\ &= \sum_{i \in \mathcal{A}} \frac{\sqrt{n} \left| \widehat{\beta}^{\mathrm{BP}}[i] - \beta[i] \right|}{\|\mathbf{H}_{i}\|_{2}} \\ &\leq \frac{\sqrt{n}}{\min_{i \in \mathcal{A}} \|\mathbf{H}_{i}\|_{2}} \sum_{i \in \mathcal{A}} |\widehat{\beta}^{\mathrm{BP}}[i] - \beta[i]| \\ &= \frac{\sqrt{n}}{\min_{i \in \mathcal{A}} \|\mathbf{H}_{i}\|_{2}} \|\widehat{\beta}^{\mathrm{BP}} - \beta\|_{1} \\ &= \frac{\sqrt{n}}{\min_{i \in \mathcal{A}} \|\mathbf{H}_{i}\|_{2}} \|w^{\mathrm{BP}}\|_{1}, \end{split}$$
(25)

as well as

$$\|\underline{w}^{\mathsf{BP}}\|_{1} \ge \frac{\sqrt{n}}{\max_{i \in \mathcal{A}} \|\mathbf{H}_{i}\|_{2}} \|w^{\mathsf{BP}}\|_{1}.$$
(26)

It only remains to bound the minimum or maximum of $\|\mathbf{H}_i\|_2^2$ over $i \in \mathcal{A}$. Intuitively, for each i, since $\mathbb{E}[\|\mathbf{H}_i\|_2^2] = n$, $\|\mathbf{H}_i\|_2^2$ should be close to n when n is large. However, here the difficulty is that we do not know which elements i belong to \mathcal{A} . If we were to account for all possible $i = 1, 2, \dots, p$, when p is exponentially large in n, our bounds for the minimum and maximum of $\|\mathbf{H}_i\|_2$ would become very loose. Fortunately, for those $i = s + 1, \dots, p$ (i.e., outside of the true basis), we can show that $\|\mathbf{H}_i\|_2^2$ is independent of \mathcal{A} . Using this fact, we can obtain a much tighter bound on the minimum and maximum of $\|\mathbf{H}_i\|_2^2$ on \mathcal{A} . Towards this end, we first show the following lemma:

Lemma 12. $\hat{\beta}^{BP}$ is independent of the size $\|\mathbf{H}_i\|_2$ of \mathbf{H}_i for $i \in \{s + 1, \dots, p\}$. In other words, scaling any \mathbf{H}_i by a non-zero value α_i for any $i \in \{s + 1, \dots, p\}$ does not affect $\hat{\beta}^{BP}$.

Proof. Suppose that \mathbf{H}_i is scaled by any $\alpha_i \neq 0$ for any $i \in \{s + 1, \dots, p\}$. We denote the new \mathbf{H} matrix by \mathbf{H}' , i.e., $\mathbf{H}'_i = \alpha_i \mathbf{H}_i$ for some $i \in \{s + 1, \dots, p\}$. By the normalization in Eq. (4), we know that $\mathbf{X}_{\text{train}}$ does not change after this scaling. Further, because $\underline{\beta}[i] = 0$ for $i \in \{s + 1, \dots, p\}$, $\mathbf{Y}_{\text{train}}$ is also unchanged. Therefore, the BP solution as defined in Eq. (8) will remain the same. \Box

Let $\mathfrak{A} \subseteq \{1, \dots, p\}$ denote any possible realization of the set \mathcal{A} . By Lemma 12 and noting that all \mathbf{H}_i 's are *i.i.d.*, we then get that, for any $h_i \in \mathbb{R}$, $i = 1, \dots, p$, and any fixed set $\mathcal{C} \subseteq \{s + 1, \dots, p\}$,

$$\Pr\left(\left\{\mathcal{A}=\mathfrak{A}, \|\mathbf{H}_i\|_2^2 \ge h_i, i=1,\cdots,s\right\} \middle| \left\{ \|\mathbf{H}_i\|_2^2 \ge h_i, \text{ for all } i \in \mathcal{C} \right\} \right)$$
$$= \Pr\left(\left\{\mathcal{A}=\mathfrak{A}, \|\mathbf{H}_i\|_2^2 \ge h_i, i=1,\cdots,s\right\}\right).$$
(27)

In other words, \mathcal{A} and $\|\mathbf{H}_i\|_2^2$, $i = 1, \dots, s$ are independent of $\|\mathbf{H}_i\|_2^2$, $i = s + 1, \dots, p$. Of course, this is equivalent to stating that $\|\mathbf{H}_i\|_2^2$, $i = s + 1, \dots, p$ are independent of \mathcal{A} and $\|\mathbf{H}_i\|_2^2$, $i = 1, \dots, s$. More precisely, for any $h_i \in \mathbb{R}$, $i = 1, \dots, p$, and any fixed set $\mathcal{C} \subseteq \{s + 1, \dots, p\}$, we have

$$\Pr\left(\left\{\|\mathbf{H}_{i}\|_{2}^{2} \geq h_{i}, \text{ for all } i \in \mathcal{C}\right\} \middle| \left\{\mathcal{A} = \mathfrak{A}, \|\mathbf{H}_{i}\|_{2}^{2} \geq h_{i}, i = 1, \cdots, s\right\}\right)$$

$$= \frac{\Pr\left(\left\{\mathcal{A} = \mathfrak{A}, \|\mathbf{H}_{i}\|_{2}^{2} \geq h_{i}, i = 1, \cdots, s\right\} \middle| \left\{\|\mathbf{H}_{i}\|_{2}^{2} \geq h_{i}, \text{ for all } i \in \mathcal{C}\right\}\right)}{\Pr\left(\left\{\mathcal{A} = \mathfrak{A}, \|\mathbf{H}_{i}\|_{2}^{2}, i = 1, \cdots, s\right\}\right)}$$

$$\cdot \Pr\left(\left\{\|\mathbf{H}_{i}\|_{2}^{2} \geq h_{i}, \text{ for all } i \in \mathcal{C}\right\}\right) \text{ (by Bayes' Theorem)}$$

$$= \Pr\left(\left\{\|\mathbf{H}_{i}\|_{2}^{2} \geq h_{i}, \text{ for all } i \in \mathcal{C}\right\}\right) \text{ (using Eq. (27)).}$$

$$(28)$$

Further, because all \mathbf{H}_i 's are *i.i.d.*, we have

$$\Pr\left(\left\{\|\mathbf{H}_i\|_2^2 \ge h_i, \text{ for all } i \in \mathcal{C}\right\}\right) = \prod_{i \in \mathcal{C}} \Pr\left(\left\{\|\mathbf{H}_i\|_2^2 \ge h_i\right\}\right) = \prod_{i \in \mathcal{C}} \Pr\left(\left\{\|\mathbf{H}_1\|_2^2 \ge h_i\right\}\right).$$

Substituting back to Eq. (28), we have

$$\Pr\left(\left\{\|\mathbf{H}_{i}\|_{2}^{2} \geq h_{i}, \text{ for all } i \in \mathcal{C}\right\} \middle| \left\{\mathcal{A} = \mathfrak{A}, \|\mathbf{H}_{i}\|_{2}^{2} \geq h_{i}, i = 1, \cdots, s\right\}\right)$$
$$= \prod_{i \in \mathcal{C}} \Pr\left(\left\{\|\mathbf{H}_{1}\|_{2}^{2} \geq h_{i}\right\}\right).$$
(29)

We are now ready to bound the probability distribution of $\min_{i \in A} ||\mathbf{H}_i||_2^2$ in Eq. (23). Because $\{1, \dots, s\} \subseteq A$, we have (recalling that $\mathcal{B} = \mathcal{A} \setminus \{1, \dots, s\}$)

$$\Pr\left(\left\{\min_{i\in\mathcal{A}}\|\mathbf{H}_{i}\|_{2}^{2} \geq \frac{n}{2}\right\}\right)$$

$$=\Pr\left(\bigcap_{i\in\mathcal{A}}\left\{\|\mathbf{H}_{i}\|_{2}^{2} \geq \frac{n}{2}\right\}\right)$$

$$=\Pr\left(\left\{\|\mathbf{H}_{i}\|_{2}^{2} \geq \frac{n}{2}, i=1,\cdots,s\right\}\right) \cdot \Pr\left(\bigcap_{i\in\mathcal{B}}\left\{\|\mathbf{H}_{i}\|_{2}^{2} \geq \frac{n}{2}\right\} \left|\left\{\|\mathbf{H}_{i}\|_{2}^{2} \geq \frac{n}{2}, i=1,\cdots,s\right\}\right)$$

$$=\left(1 - \Pr\left(\left\{\|\mathbf{H}_{1}\|_{2}^{2} \geq \frac{n}{2}\right\}\right)\right)^{s} \cdot \Pr\left(\bigcap_{i\in\mathcal{B}}\left\{\|\mathbf{H}_{i}\|_{2}^{2} \geq \frac{n}{2}\right\} \left|\left\{\|\mathbf{H}_{i}\|_{2}^{2} \geq \frac{n}{2}, i=1,\cdots,s\right\}\right)$$
(30)
(because all \mathbf{H}_{i} 's are *i.i.d.*).

We first study the second term of the right-hand-side of Eq. (30) by conditioning on $\mathcal{A} = \mathfrak{A}$. For any possible realization \mathfrak{A} of the set \mathcal{A} , we have

$$\Pr\left(\bigcap_{i\in\mathcal{B}}\left\{\|\mathbf{H}_{i}\|_{2}^{2} \geq \frac{n}{2}\right\} \middle| \left\{\mathcal{A} = \mathfrak{A}, \|\mathbf{H}_{i}\|_{2}^{2} \geq \frac{n}{2}, i = 1, \cdots, s\right\}\right)$$

$$= \Pr\left(\bigcap_{i\in\mathfrak{A}\setminus\{1,\cdots,s\}}\left\{\|\mathbf{H}_{i}\|_{2}^{2} \geq \frac{n}{2}\right\} \middle| \left\{\mathcal{A} = \mathfrak{A}, \|\mathbf{H}_{i}\|_{2}^{2} \geq \frac{n}{2}, i = 1, \cdots, s\right\}\right)$$

$$= \prod_{i\in\mathfrak{A}\setminus\{1,\cdots,s\}}\Pr\left(\left\{\|\mathbf{H}_{1}\|_{2}^{2} \geq \frac{n}{2}\right\}\right) \text{ (by letting } \mathcal{C} = \mathfrak{A}\setminus\{1,\cdots,s\} \text{ in Eq. (29))}$$

$$\geq \left(1 - \Pr\left(\left\{\|\mathbf{H}_{1}\|_{2}^{2} \leq \frac{n}{2}\right\}\right)\right)^{n} \text{ (by Eq. (22)).}$$

$$(31)$$

Since the right-hand-side of Eq. (31) is independent of \mathfrak{A} , we then conclude that

$$\Pr\left(\bigcap_{i\in\mathcal{B}}\left\{\|\mathbf{H}_i\|_2^2 \ge \frac{n}{2}\right\} \left|\left\{\|\mathbf{H}_i\|_2^2 \ge \frac{n}{2}, i=1,\cdots,s\right\}\right\} \ge \left(1 - \Pr\left(\left\{\|\mathbf{H}_1\|_2^2 \le \frac{n}{2}\right\}\right)\right)^n.$$

Substituting back to Eq. (30), we have

$$\Pr\left(\left\{\min_{i\in\mathcal{A}} \|\mathbf{H}_i\|_2^2 \ge \frac{n}{2}\right\}\right) \ge \left(1 - \Pr\left(\left\{\|\mathbf{H}_1\|_2^2 \le \frac{n}{2}\right\}\right)\right)^{n+s}$$
$$\ge \left(1 - \Pr\left(\left\{\|\mathbf{H}_1\|_2^2 \le \frac{n}{2}\right\}\right)\right)^{2n} \text{ (assuming } s \le n)$$
$$\ge (1 - e^{-n/16})^{2n}$$
$$> 1 - 2n \cdot e^{-n/16}$$
(32)

$$=1 - e^{-n/16 + \ln(2n)},\tag{33}$$

where in Eq. (32), we have used results for large deviation analysis on the probability of chi-square distribution (similar to the analysis of getting Eq. (21) in Appendix B). Using similar ideas, we can

also get

$$\Pr\left(\left\{\max_{i\in\mathcal{A}} \|\mathbf{H}_{i}\|_{2}^{2} \leq 2n\right\}\right) \geq \left(1 - \Pr\left(\left\{\|\mathbf{H}_{1}\|_{2}^{2} \geq 2n\right\}\right)\right)^{2n}$$

$$\geq \left(1 - \exp\left(-\frac{2 - \sqrt{3}}{2}n\right)\right)^{2n} \text{ (similar to Eq. (20) in Appendix B)}$$

$$\geq 1 - 2n \cdot \exp\left(-\frac{2 - \sqrt{3}}{2}n\right)$$

$$= 1 - \exp\left(-\frac{2 - \sqrt{3}}{2}n + \ln(2n)\right).$$
(34)

Applying Eq. (33) in Eq. (23) and applying Eq. (34) in Eq. (24), we conclude that

$$\Pr\left(\left\{\|\underline{w}^{\mathsf{BP}}\|_{2} \leq \sqrt{2}\|w^{\mathsf{BP}}\|_{2}\right\}\right) = \Pr\left(\left\{\|\underline{w}^{\mathsf{BP}}\|_{2}^{2} \leq 2\|w^{\mathsf{BP}}\|_{2}^{2}\right\}\right)$$
$$\geq 1 - \exp\left(-\frac{n}{16} + \ln(2n)\right),$$
$$\Pr\left(\left\{\|w^{\mathsf{BP}}\|_{2} \leq \sqrt{2}\|\underline{w}^{\mathsf{BP}}\|_{2}\right\}\right) = \Pr\left(\left\{\|\underline{w}^{\mathsf{BP}}\|_{2}^{2} \leq 2\|w^{\mathsf{BP}}\|_{2}^{2}\right\}\right)$$
$$\geq 1 - \exp\left(-\frac{2 - \sqrt{3}}{2}n + \ln(2n)\right).$$

Applying Eq. (33) in Eq. (25) and applying Eq. (24) in Eq. (26), we conclude that

$$\Pr\left(\left\{\|\underline{w}^{\mathsf{BP}}\|_{1} \leq \sqrt{2}\|w^{\mathsf{BP}}\|_{1}\right\}\right) \geq 1 - \exp\left(-\frac{n}{16} + \ln(2n)\right),$$

$$\Pr\left(\left\{\|w^{\mathsf{BP}}\|_{1} \leq \sqrt{2}\|\underline{w}^{\mathsf{BP}}\|_{1}\right\}\right) \geq 1 - \exp\left(-\frac{2-\sqrt{3}}{2}n + \ln(2n)\right)$$

The result of Lemma 1 thus follows.

D Proof of Proposition 5 (relationship between $||w^{BP}||_1$ and $||w^I||_1$)

Proof. Since we focus on w^{BP} , we rewrite BP in the form of w^{BP} . Notice that

$$\|\hat{\beta}^{\mathsf{BP}}\|_1 = \|w^{\mathsf{BP}} + \beta\|_1 = \|w^{\mathsf{BP}}_0 + \beta_0\|_1 + \|w^{\mathsf{BP}}_1\|_1.$$

Thus, we have

$$w^{\text{BP}} = \underset{w}{\operatorname{arg\,min}} \|w_0 + \beta_0\|_1 + \|w_1\|_1$$

subject to $\mathbf{X}_{\text{train}} w = \epsilon_{\text{train}}.$ (35)

Define $\mathbf{G} := \mathbf{X}_{\text{train}}^T \mathbf{X}_{\text{train}}$ and let I be the $p \times p$ identity matrix. Let $|\cdot|$ denote the operation that takes the component-wise absolute value of every element of a matrix. We have

$$\begin{aligned} \|\epsilon_{\text{train}}\|_{2}^{2} &= \|\mathbf{X}_{\text{train}}w^{\text{BP}}\|_{2}^{2} \\ &= (w^{\text{BP}})^{T}\mathbf{G}w^{\text{BP}} \\ &= \|w^{\text{BP}}\|_{2}^{2} + (w^{\text{BP}})^{T}(\mathbf{G} - \mathbf{I})w^{\text{BP}} \\ &\geq \|w^{\text{BP}}\|_{2}^{2} - |w^{\text{BP}}|^{T}|\mathbf{G} - \mathbf{I}||w^{\text{BP}}| \\ &\stackrel{(a)}{\geq} \|w^{\text{BP}}\|_{2}^{2} - M|w^{\text{BP}}|^{T}|\mathbf{1} - \mathbf{I}||w^{\text{BP}}| \\ &= (1+M)\|w^{\text{BP}}\|_{2}^{2} - M\|w^{\text{BP}}\|_{1}^{2}, \end{aligned}$$
(36)

where in step (a) 1 represents a $p \times p$ matrix with all elements equal to 1, and the step holds because **G** has diagonal elements equal to 1 and off-diagonal elements no greater than M in absolute value. Because w^{I} also satisfies the constraint of (35), by the representation of w^{BP} in (35), we have

$$\|w_0^{\rm BP} + \beta_0\|_1 + \|w_1^{\rm BP}\|_1 \le \|w_0^I + \beta_0\|_1 + \|w_1^I\|_1.$$

By definition (12), we have $w_0^I = \mathbf{0}$ and $||w_1^I||_1 = ||w^I||_1$. Thus, we have

$$\|w_0^{\mathsf{BP}} + \beta_0\|_1 + \|w_1^{\mathsf{BP}}\|_1 \le \|\beta_0\|_1 + \|w^I\|_1$$

By the triangle inequality, we have $\|\beta_0\|_1 - \|w_0^{\text{BP}} + \beta_0\|_1 \le \|w_0^{\text{BP}}\|_1$. Thus, we obtain

$$|w_1^{\text{BP}}|_1 \le ||\beta_0||_1 - ||w_0^{\text{BP}} + \beta_0||_1 + ||w^I||_1 \le ||w_0^{\text{BP}}||_1 + ||w^I||_1.$$
(37)

We now use (36) and (37) to establish (15). Specifically, because $w_0^{\text{BP}} \in \mathbb{R}^s$, we have

$$\|w_0^{\rm BP}\|_2^2 \ge \frac{1}{s} \|w_0^{\rm BP}\|_1^2$$

Thus, we have

$$\|w^{\rm BP}\|_2^2 \ge \|w_0^{\rm BP}\|_2^2 \ge \frac{1}{s} \|w_0^{\rm BP}\|_1^2.$$
(38)

Applying Eq. (37), we have

$$\|w^{\mathsf{BP}}\|_{1} = \|w^{\mathsf{BP}}_{1}\|_{1} + \|w^{\mathsf{BP}}_{0}\|_{1} \le 2\|w^{\mathsf{BP}}_{0}\|_{1} + \|w^{I}\|_{1}.$$
(39)

Substituting Eq. (38) and Eq. (39) in Eq. (36), we have

$$\frac{1+M}{s} \|w_0^{\mathsf{BP}}\|_1^2 - M(2\|w_0^{\mathsf{BP}}\|_1 + \|w^I\|_1)^2 \le \|\epsilon_{\mathrm{train}}\|_2^2,$$

which can be rearranged into a quadratic inequality in $||w_0^{BP}||_1$, i.e.,

$$\left(\frac{1+M}{s} - 4M\right) \|w_0^{\mathsf{BP}}\|_1^2 - 4M\|w^I\|_1\|w_0^{\mathsf{BP}}\|_1 - \left(M\|w^I\|_1^2 + \|\epsilon_{\mathsf{train}}\|_2^2\right) \le 0.$$

Since $K = \frac{1+M}{sM} - 4 > 0$, we have the leading coefficient $\frac{1+M}{s} - 4M = KM > 0$. Solving this quadratic inequality for $||w_0^{\text{BP}}||_1$, we have

$$\begin{split} \|w_0^{\mathrm{BP}}\|_1 \leq & \frac{4M\|w^I\|_1 + \sqrt{(4M\|w^I\|_1)^2 + 4KM\left(M\|w^I\|_1^2 + \|\epsilon_{\mathrm{train}}\|_2^2\right)}}{2KM} \\ &= & \frac{2\|w^I\|_1 + \sqrt{4\|w^I\|_1^2 + K(\|w^I\|_1^2 + \frac{1}{M}\|\epsilon_{\mathrm{train}}\|_2^2)}}{K}. \end{split}$$

Plugging the result into Eq. (39), we have

$$\|w^{\mathsf{BP}}\|_{1} \le \frac{4\|w_{1}^{I}\|_{1} + 2\sqrt{4\|w^{I}\|_{1}^{2} + K(\|w^{I}\|_{1}^{2} + \frac{1}{M}\|\epsilon_{\mathsf{train}}\|_{2}^{2})}}{K} + \|w^{I}\|_{1}$$

This expression already provides an upper bound on $||w^{BP}||_1$ in terms of M and $||w^I||_1$. To obtain an even simpler equation, combining $4||w^I||_1/K$ with $||w^I||_1$, and breaking the square root apart by $\sqrt{a+b+c} \le \sqrt{a} + \sqrt{b} + \sqrt{c}$, we have

$$\begin{split} \|w^{\mathrm{BP}}\|_{1} &\leq \frac{K+4}{K} \|w^{I}\|_{1} + \sqrt{\left(\frac{4\|w^{I}\|_{1}}{K}\right)^{2} + \sqrt{\frac{4\|w^{I}\|_{1}^{2}}{K}}} \\ &+ \sqrt{\frac{4\|\epsilon_{\mathrm{train}}\|_{2}^{2}}{MK}} \\ &= \left(1 + \frac{8}{K} + 2\sqrt{\frac{1}{K}}\right) \|w^{I}\|_{1} + \frac{2\|\epsilon_{\mathrm{train}}\|_{2}}{\sqrt{KM}}. \end{split}$$

The result of the proposition thus follows.

E Proof of Proposition 6 (relationship between $||w^{BP}||_2$ and $||w^{BP}||_1$)

Proof. In the proof of Proposition 5, we have already proven Eq. $(36)^4$. By Eq. (36), we have

$$\begin{split} \|w^{\text{BP}}\|_{2} &\leq \sqrt{\frac{\|\epsilon_{\text{train}}\|_{2}^{2} + M \|w^{\text{BP}}\|_{1}^{2}}{1 + M}} \\ &\leq \sqrt{\|\epsilon_{\text{train}}\|_{2}^{2} + M \|w^{\text{BP}}\|_{1}^{2}} \\ &\leq \|\epsilon_{\text{train}}\|_{2} + \sqrt{M} \|w^{\text{BP}}\|_{1}. \end{split}$$

F Proof of Theorem 2 (upper bound of model error)

The proof consists three steps. In step 1, we verify the conditions for Proposition 8 and get the estimation on $||w^I||_1$ by Proposition 8. In step 2, we verify the conditions for Proposition 9 and get the estimation on M by Proposition 9. In step 3, we combine results in steps 1 and 2 to prove Theorem 2.

Step 1

We first verify that the conditions for Proposition 8 are satisfied. Towards this end, from the assumption of Theorem 2 that

$$p \in \left[(16n)^4, \exp\left(\frac{n}{1792s^2}\right) \right],$$

we have

$$p \ge (16n)^4,\tag{40}$$

and

$$p \le \exp\left(\frac{n}{1792s^2}\right) \le e^{n/1792}$$
 (since $s \ge 1$). (41)

Further, from the assumption of the theorem that $s \leq \sqrt{\frac{n}{7168 \ln(16n)}},$ we have

$$n \ge s^2 \cdot 7168 \ln(16n) \ge 7168 > 100 \text{ (since } s \ge 1 \text{ and } n \ge 1\text{)}.$$
 (42)

Eq. (42) and Eq. (40) imply that the condition of Proposition 8 is satisfied. We thus have, from Proposition 8, with probability at least $1 - 2e^{-n/4}$,

$$\|w^{I}\|_{1} \leq \sqrt{1 + \frac{3n/2}{\ln p}} \|\epsilon_{\text{train}}\|_{2}.$$

From Eq. (41), we have

$$p \le e^{n/1792} \le e^{n/2}$$
$$\implies 1 \le \frac{n/2}{\ln p}.$$

Therefore, we have

$$\Pr\left(\left\{\|w^I\|_1 \le \sqrt{\frac{2n}{\ln p}} \|\epsilon_{\text{train}}\|_2\right\}\right) \ge 1 - 2e^{-n/4}.$$
(43)

=

⁴Notice that in the proof of Proposition 5, to get Eq. (36), we do not need K > 0.

Step 2

Note that Eq. (41) implies that the conditions of Proposition 9 is satisfied. We thus have, from Proposition 9,

$$\Pr\left(\left\{M \le 2\sqrt{7}\sqrt{\frac{\ln p}{n}}\right\}\right) \ge 1 - 2e^{-\ln p} - 2e^{-n/144}.$$
(44)

Step 3

In this step, we will combine results in steps 1 and 2 and proof the final result of Theorem 2. Towards this end, notice that for any event A and any event B, we have

$$\Pr(\{A\} \cap \{B\}) = \Pr(\{A\}) + \Pr(\{B\}) - \Pr(\{A\} \cup \{B\})$$

$$\geq \Pr(\{A\}) + \Pr(\{B\}) - 1.$$

Thus, by Eq. (43) and Eq. (44), we have

$$\Pr\left(\left\{\|w^{I}\|_{1} \leq \sqrt{\frac{2n}{\ln p}} \|\epsilon_{\text{train}}\|_{2}\right\} \cap \left\{M \leq 2\sqrt{7}\sqrt{\frac{\ln p}{n}}\right\}\right)$$
(45)
$$\geq 1 - 2e^{-n/4} - 2e^{-\ln p} - 2e^{-n/144}$$
$$\geq 1 - 6e^{-\ln p} \text{ (since } \ln p \leq n/144 \leq n/4 \text{ by Eq. (41))}$$
$$= 1 - 6/p.$$

It remains to show that the event in (45) implies Eq. (9). Towards this end, note that from $M \le 2\sqrt{7}\sqrt{\frac{\ln p}{n}}$, we have

$$K = \frac{1+M}{sM} - 4 \text{ (by definition in Eq. (14))}$$
$$\geq \frac{1}{sM} - 4. \tag{46}$$

From the assumption of the theorem, we have

$$\exp\left(\frac{n}{1792s^2}\right) \ge p$$

$$\implies \frac{n}{1792s^2} \ge \ln p$$

$$\implies s \le \sqrt{\frac{n}{1792\ln p}} = \frac{1}{16\sqrt{7}}\sqrt{\frac{n}{\ln p}}.$$
 (47)

Applying Eq. (47) to Eq. (46), we have

$$K \ge \frac{1}{\frac{1}{16\sqrt{7}}\sqrt{\frac{n}{\ln p}} \cdot 2\sqrt{7}\sqrt{\frac{\ln p}{n}}} - 4$$

= 8 - 4 = 4.

Applying

$$M \le 2\sqrt{7}\sqrt{\frac{\ln p}{n}}, \ \|w^I\|_1 \le \sqrt{\frac{2n}{\ln p}} \|\epsilon_{\text{train}}\|_2, \text{ and } K \ge 4.$$

$$(48)$$

to Corollary 7, we have

$$\begin{aligned} \|w^{\mathrm{BP}}\|_{2} &\leq 2\|\epsilon_{\mathrm{train}}\|_{2} + \sqrt{2\sqrt{7}} \left(\frac{\ln p}{n}\right)^{1/4} \cdot 4 \cdot \sqrt{\frac{2n}{\ln p}} \|\epsilon_{\mathrm{train}}\|_{2} \\ &= \left(2 + 8\left(\frac{7n}{\ln p}\right)^{1/4}\right) \|\epsilon_{\mathrm{train}}\|_{2}. \end{aligned}$$

The result of Theorem 2 thus follows.

G Proof of Corollary 3 (descent floor)

Proof. For any $a \ge 1$, we have

$$[e^{a}] - e^{a/2} \ge e^{a} - e^{a/2} - 1 = e^{a/2}(e^{a/2} - 1) - 1$$

$$\ge \sqrt{e}(\sqrt{e} - 1) - 1 = e - \sqrt{e} - 1 \approx 0.0696.$$

It implies that $\lfloor e^a \rfloor \ge e^{a/2}$ for any $a \ge 1$. Taking logarithm at both sides, we have $\ln \lfloor e^a \rfloor \ge a/2$ for any $a \ge 1$. When $s \le \sqrt{\frac{n}{7168 \ln(16n)}}$, we have

$$\frac{n}{1792s^2} \ge 4\ln(16n) \ge 1.$$

Thus, by the choice of p in the corollary, we have

$$\ln p = \ln \left[\exp\left(\frac{n}{1792s^2}\right) \right] \ge \frac{n}{3584s^2}.$$
(49)

Substituting Eq. (49) into Eq. (9), we have

$$\frac{\|w^{\text{BP}}\|_2}{\|\epsilon_{\text{train}}\|_2} \le 2 + 8 \left(7 \times 3584 s^2\right)^{1/4} = 2 + 32\sqrt{14}\sqrt{s}.$$

H Proof of Proposition 8 (upper bound of $||w^I||_1$)

Recall that, by the definition of w^I in Eq. (12), w^I is independent of the first s columns of $\mathbf{X}_{\text{train}}$. For ease of exposition, let A denote a $n \times (p-s)$ sub-matrix of $\mathbf{X}_{\text{train}}$ that consists of the last (p-s) columns, i.e.,

$$\mathbf{A} := [\mathbf{X}_{s+1} \ \mathbf{X}_{s+2} \ \cdots \ \mathbf{X}_p].$$

Thus, $||w^I||_1$ equals to the optimal objective value of

$$\min_{\alpha \in \mathbb{R}^{p-s}} \|\alpha\|_1 \text{ subject to } \mathbf{A}\alpha = \epsilon_{\text{train}}.$$
(50)

Let λ be a $n \times 1$ vector that denotes the Lagrangian multiplier associated with the constraint $\mathbf{A}\alpha = \epsilon_{\text{train}}$. Then, the Lagrangian of the problem (50) is

$$L(\alpha, \lambda) := \|\alpha\|_1 + \lambda^T (\mathbf{A}\alpha - \epsilon_{\text{train}}).$$

Thus, the dual problem is

$$\max_{\lambda} h(\lambda),\tag{51}$$

where the dual objective function is given by

$$h(\lambda) = \inf_{\alpha} L(\alpha, \lambda).$$

Let A_i denote the *i*-th column of A. It is easy to verify that

$$\begin{split} h(\lambda) &= \inf_{\alpha} L(\alpha, \lambda) \\ &= \begin{cases} -\infty & \text{if there exists } i \text{ such that } |\lambda^T \mathbf{A}_i| > 1, \\ -\lambda^T \epsilon_{\text{train}} & \text{otherwise.} \end{cases} \end{split}$$

Thus, the dual problem (51) is equivalent to

$$\max_{\lambda} \lambda^{T}(-\epsilon_{\text{train}})$$

subject to $-1 \le \lambda^{T} \mathbf{A}_{i} \le 1$ for all $i \in \{1, 2, \cdots, p-s\}.$ (52)

This dual formulation gives the following geometric interpretation. Consider the \mathbb{R}^n space that λ and \mathbf{A}_i stay in. Since $\|\mathbf{A}_i\|_2 = 1$, the constraint $-1 \leq \lambda^T \mathbf{A}_i \leq 1$ corresponds to the region between two parallel hyperplanes that are tangent to a unit hyper-sphere at \mathbf{A}_i and $-\mathbf{A}_i$, respectively. Intuitively, as p goes to infinity, there will be an infinite number of such hyperplanes. Since \mathbf{A}_i is uniformly random on the surface of a unit hyper-sphere, as p increases, more and more such random hyperplanes "wrap" around the hyper-sphere. Eventually, the remaining feasible region becomes a unit ball. This implies that the maximum value of the problem (52) becomes $\|\epsilon_{\text{train}}\|_2$ when p goes to infinity and the optimal λ is attained when $\lambda^* = -\epsilon_{\text{train}}/\|\epsilon_{\text{train}}\|_2$. Our result in Proposition 8 is also consistent with this intuition that $\|w^I\|_1 \to \|\epsilon_{\text{train}}\|_2$ as $p \to \infty$. Of course, the challenge of Proposition 8 is to establish an upper bound of $\|w^I\|_1$ even for finite p, which we will study below.

Another intuition from this geometric interpretation is that, among all \mathbf{A}_i 's, those "close" to the direction of $\pm \epsilon_{\text{train}}$ matter most, because their corresponding hyperplanes are the ones that wrap the unit hyper-sphere around the point $\lambda^* = -\epsilon_{\text{train}}/||\epsilon_{\text{train}}||_2$. Next, we construct an upper bound of (52) by using q such "closest" \mathbf{A}_i 's.

Specifically, for all $i \in \{1, 2, \dots, p - s\}$, we define

$$\mathbf{B}_i \coloneqq \begin{cases} \mathbf{A}_i & \text{ if } \mathbf{A}_i^T(-\epsilon_{\text{train}}) \geq 0, \\ -\mathbf{A}_i & \text{ otherwise.} \end{cases}$$

Then, we sort \mathbf{B}_i according to the inner product $\mathbf{B}_i^T(-\epsilon_{\text{train}})$. Let $\mathbf{B}_{(1)}, \dots, \mathbf{B}_{(q)}$ be the q vectors with the largest inner products, i.e,

$$\mathbf{B}_{(1)}^{T}(-\epsilon_{\text{train}}) \ge \mathbf{B}_{(2)}^{T}(-\epsilon_{\text{train}}) \ge \dots \ge \mathbf{B}_{(q)}^{T}(-\epsilon_{\text{train}}) \ge 0.$$
(53)

We then relax the dual problem (52) to

$$\max_{\lambda} \lambda^{T}(-\epsilon_{\text{train}})$$

subject to $\lambda^{T} \mathbf{B}_{(i)} \leq 1$ for all $i \in \{1, 2, \cdots, q\}.$ (54)

Note that the constraints in (54) are a subset of those in (52). Thus, the optimal objective value of (54) is an upper bound on that of (52).

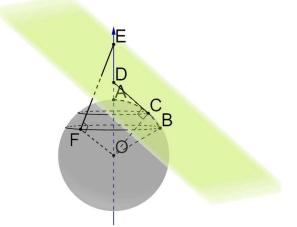


Figure 4: A 3-D geometric interpretation of Problem (54).

Fig. 4 gives an geometric interpretation of (54). In Fig. 4, the gray sphere centered at the origin O denotes the unit hyper-sphere in \mathbb{R}^n . The top (north pole) of the sphere O is denoted by the point A. The north direction denotes the direction of $(-\epsilon_{\text{train}})$. The vector \overrightarrow{OC} denotes some $\mathbf{B}_{(i)}$, $i \in \{1, \dots, q-1\}$. The green plane is tangent to the sphere O at the point C. Thus, the space below the green plane denotes the feasible region defined by the constraint $\lambda^T \mathbf{B}_{(1)} \leq 1$. The point D denotes the intersection of the axis \overrightarrow{OA} and the green plane. Similarly, the vector \overrightarrow{OF} corresponds to $\mathbf{B}_{(q)}$. Note that its corresponding hyperplane (not drawn in Fig. 4) intersects the axis \overrightarrow{OA} at a

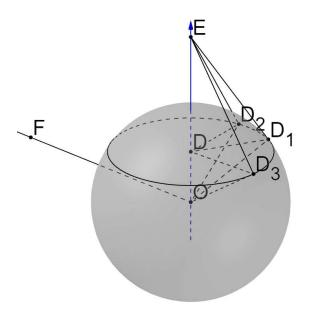


Figure 5: When all the points lie on some hemisphere, the objective value of Problem (56) can be infinity λ takes the direction \overrightarrow{OF} .

higher point *E*. This suggests that, by replacing the vector $\mathbf{B}_{(i)}$ in each of the constraints of (54) by another vector that has a smaller inner-product with $(-\epsilon_{\text{train}})$, the optimal objective value of (54) will be even higher. For example, in Fig. 4, the constraint corresponding to \overrightarrow{OC} is replaced by that corresponding to \overrightarrow{OB} . This procedure is made precise below.

For each $i \in \{1, 2, \cdots, q\}$, we define

$$\mathbf{C}_{(i)} := \frac{\sqrt{1 - \left(\frac{\mathbf{B}_{(q)}^{T}(-\epsilon_{\text{train}})}{\|\epsilon_{\text{train}}\|_{2}}\right)^{2}}}{\sqrt{1 - \left(\frac{\mathbf{B}_{(i)}^{T}(-\epsilon_{\text{train}})}{\|\epsilon_{\text{train}}\|_{2}}\right)^{2}}} \cdot \left(\mathbf{B}_{(i)} - \frac{\mathbf{B}_{(i)}^{T}(-\epsilon_{\text{train}})}{\|\epsilon_{\text{train}}\|_{2}^{2}}(-\epsilon_{\text{train}})\right) + \frac{\mathbf{B}_{(q)}^{T}(-\epsilon_{\text{train}})}{\|\epsilon_{\text{train}}\|_{2}^{2}}(-\epsilon_{\text{train}}).$$
(55)

By the definition of $\mathbf{C}_{(i)}$, it is easy to verify that $\|\mathbf{C}_{(i)}\|_2 = 1$ and $\mathbf{C}_{(i)}^T(-\epsilon_{\text{train}}) = \mathbf{B}_{(q)}^T(-\epsilon_{\text{train}}) \leq \mathbf{B}_{(i)}^T(-\epsilon_{\text{train}})$, for all $i \in \{1, \dots, q\}$. Roughly speaking, $\mathbf{C}_{(i)}$ is the point on the unit-hyper-sphere that is along the same (vertical) longitude as $\mathbf{B}_{(i)}$, but at the same (horizontal) latitude as $\mathbf{B}_{(q)}$.

Then, we can construct another problem as follows:

$$\max_{\lambda} \lambda^{T}(-\epsilon_{\text{train}}) \text{ subject to}$$

$$\lambda^{T} \mathbf{C}_{(i)} \leq 1, \text{ for all } i \in \{1, 2, \cdots, q\}.$$
 (56)

The following lemma shows that the solution to (56) is an upper bound on that of (54).

Lemma 13. *The objective value of Problem* (56) *must be greater than or equal to that of Problem* (54).

See Appendix I.1 for the proof. We draw the geometric interpretation of the problem (56) in Fig. 5. Vectors $\overrightarrow{OD_1}$, $\overrightarrow{OD_2}$, and $\overrightarrow{OD_3}$ represent those vectors $\mathbf{C}_{(i)}$. Since all $\mathbf{C}_{(i)}$'s have the same latitude, points D_1 , D_2 , and D_3 locate on one circle centered at point D (the circle is actually a hyper-sphere in \mathbb{R}^{n-1}). Therefore, tangent planes on those points have the same intersection point E with the axis \overrightarrow{OD} . We wish to argue that the vector \overrightarrow{OE} is the optimal λ for the problem (56). However, it is not always the case. Specifically, when all those $\mathbf{C}_{(i)}$'s lie on some hemisphere in \mathbb{R}^{n-1} , we can find a direction λ such that $\lambda^T(-\epsilon_{\text{train}})$ goes to infinity. For example, in Fig. 5, the direction \overrightarrow{OF} corresponds to such a direction of λ that $\lambda^T(-\epsilon_{\text{train}})$ goes to infinity. For tunately, when q is large enough, the probability that all $\mathbf{C}_{(i)}$'s lie on some hemisphere in \mathbb{R}^{n-1} is very small. Towards this end, we can utilize the following result from [35].

Lemma 14 (From [35]). Let N points be scattered uniformly at random on the surface of a sphere in an n-dimensional space. Then, the probability that all the points lie on some hemisphere equals to

$$2^{-N+1} \sum_{k=0}^{n-1} \binom{N-1}{k}.$$

Applying Lemma 14 to all q points $\mathbf{C}_{(1)}, \dots, \mathbf{C}_{(q)}$ (represented by D_1, D_2, D_3 in Fig. 5) on the sphere in \mathbb{R}^{n-1} , we can quantify the probability that the situation in Fig. 5 does not happen, in which case we can then prove that the vector \overrightarrow{OE} is the optimal λ for the problem (56). Lemma 15 below summarizes this result.

Lemma 15. The problem (56) achieves the optimal objective value at

$$\lambda_* = \frac{-\epsilon_{train}}{\mathbf{B}_{(q)}^T(-\epsilon_{train})}$$

with the probability at least

$$1 - 2^{-q+1} \sum_{i=0}^{n-2} \binom{q-1}{i} \ge 1 - e^{-(q/4-n)}.$$

See Appendix I.2 for the proof. Letting q = 5n, and combining Lemmas 13 and 15, we have the following corollary.

Corollary 16. The following holds

$$\|w^{I}\|_{1} \leq \frac{\|\epsilon_{train}\|_{2}^{2}}{\mathbf{B}_{(5n)}^{T}(-\epsilon_{train})}$$

with probability at least $1 - e^{-n/4}$.

It only remains to bound $\mathbf{B}_{(i)}(-\epsilon_{\text{train}})$. Using the fact that each \mathbf{B}_i is *i.i.d.* and uniformly distributed on the unit-hyper-hemisphere in \mathbb{R}^n , we have the following result.

Lemma 17. When $n \ge 100$ and $p \ge (16n)^4$, the following holds

$$\mathbf{B}_{(5n)}(-\epsilon_{train}) \ge \frac{\|\epsilon_{train}\|_2}{\sqrt{1 + \frac{3n/2}{\ln p}}}$$

with probability at least $1 - e^{-5n/4}$.

See Appendix I.3 for the proof. Combining Corollary 16 and Lemma 17, we then obtain Proposition 8.

I Proofs of supporting results in Appendix H

I.1 Proof of Lemma 13

The proof consists of two steps. In step 1, we will define an intermediate problem (57) below, and show that problem (54) is equivalent to the problem (57). In step 2, we will show that the any feasible λ for the problem (57) is also feasible for the problem (56). The conclusion of Lemma 13 thus follows.

For step 1, the intermediate problem is defined as follows.

$$\max_{\lambda} \lambda^{T} (-\epsilon_{\text{train}}) \text{ subject to}$$

$$\lambda^{T} (-\epsilon_{\text{train}}) \geq \mathbf{B}_{(1)}^{T} (-\epsilon_{\text{train}}),$$

$$\lambda^{T} \mathbf{B}_{(i)} \leq 1 \text{ for all } i \in \{1, 2, \cdots, q\}.$$
(57)

In order to show that this problem is equivalent to (54), we use the following lemma.

Lemma 18. The value of the problem (54) is at least $\mathbf{B}_{(1)}^T(-\epsilon_{train})$.

Proof. Because $|\mathbf{B}_{(1)}^T \mathbf{A}_i| \leq ||\mathbf{B}_{(1)}||_2 ||\mathbf{B}_{(i)}||_2 = 1$ for all $i \in \{1, \dots, q\}$, $\mathbf{B}_{(1)}$ is feasible for the problem (54). The result of this lemma thus follows.

By this lemma, we can add an additional constraint $\lambda^T(-\epsilon_{\text{train}}) \ge \mathbf{B}_{(1)}^T(-\epsilon_{\text{train}})$ to the problem (54) without affecting its solution. This is exactly problem (57). Thus, the problem (54) is equivalent to the intermediate problem (57), i.e., step 1 has been proven. Then, we move on to step 2. We will first use Lemma 19 to show that if $\mathbf{C}_{(i)}$ can be written in the form of

$$\mathbf{C}_{(i)} = \frac{\mathbf{B}_i + k\epsilon_{\text{train}}}{\|\mathbf{B}_{(i)} + k\epsilon_{\text{train}}\|_2},\tag{58}$$

for some k > 0 and $\mathbf{C}_{(i)}^T \epsilon_{\text{train}} \leq 0$, then any λ that satisfies $\lambda^T \mathbf{B}_{(i)} \leq 1$ and $\lambda^T (-\epsilon_{\text{train}}) \geq \mathbf{B}_{(1)}^T (-\epsilon_{\text{train}})$ must also satisfies $\lambda^T \mathbf{C}_{(i)} \leq 1$. After that, we use Lemma 21 to show that all $\mathbf{C}_{(i)}$'s indeed can be expressed in this form. The conclusion of step 2 then follows. Towards this end, Lemma 19 is as follows.

Lemma 19. For all $i \in \{1, 2, \dots, q\}$, for any λ that satisfy

$$\lambda^{T} \mathbf{B}_{i} \leq 1,$$

$$\lambda^{T}(-\epsilon_{train}) \geq \mathbf{B}_{(1)}^{T}(-\epsilon_{train}),$$

we must have

$$\lambda^T \frac{\mathbf{B}_i + k\epsilon_{train}}{\|\mathbf{B}_i + k\epsilon_{train}\|_2} \le 1$$

for any $k \ge 0$ that satisfies $(\mathbf{B}_i + k\epsilon_{train})^T \epsilon_{train} \le 0$.

Proof. We have

$$\frac{\lambda^{T}\mathbf{B}_{i} + \lambda^{T}k\epsilon_{\text{train}}}{\|\mathbf{B}_{i} + k\epsilon_{\text{train}}\|_{2}} \stackrel{(i)}{\leq} \frac{\lambda^{T}\mathbf{B}_{i} + \mathbf{B}_{i}^{T}k\epsilon_{\text{train}}}{\|\mathbf{B}_{i} + k\epsilon_{\text{train}}\|_{2}} \stackrel{(ii)}{=} \frac{1 + \mathbf{B}_{i}^{T}k\epsilon_{\text{train}}}{\|\mathbf{B}_{i} + k\epsilon_{\text{train}}\|_{2}} \stackrel{(iii)}{\leq} \mathbf{B}_{i}^{T} \frac{\mathbf{B}_{i} + k\epsilon_{\text{train}}}{\|\mathbf{B}_{i} + k\epsilon_{\text{train}}\|_{2}} \stackrel{(iv)}{\leq} \|\mathbf{B}_{i}\|_{2} \frac{\|\mathbf{B}_{i} + k\epsilon_{\text{train}}\|_{2}}{\|\mathbf{B}_{i} + k\epsilon_{\text{train}}\|_{2}} \stackrel{(v)}{=} 1.$$

Here are reasons of each step: (i) By Eq. (53), we have $\lambda^T(-\epsilon_{\text{train}}) \ge \mathbf{B}_{(1)}^T(-\epsilon_{\text{train}}) \ge \mathbf{B}_i^T(-\epsilon_{\text{train}})$. Thus, we have $\lambda^T k \epsilon_{\text{train}} \le \mathbf{B}_i^T k \epsilon_{\text{train}}$; (ii) $\lambda^T \mathbf{B}_i \le 1$ by the assumption of the lemma; (iii) $\mathbf{B}_i^T \mathbf{B}_i = 1$ by definition of \mathbf{B}_i ; (iv) Cauchy–Schwarz inequality; (v) $\|\mathbf{B}_i\|_2 = \mathbf{B}_i^T \mathbf{B}_i = 1$.

Then, it only remains to prove that all $C_{(i)}$'s in Eq. (55) can be expressed in the specific form described above in Eq. (58). Towards the end, we need the following lemma, which characterizes important features of $C_{(i)}$.

Lemma 20. For any
$$i \in \{1, \dots, q\}$$
, we must have $\|\mathbf{C}_{(i)}\|_2 = 1$, and $\mathbf{C}_{(i)}^T(-\epsilon_{train}) = \mathbf{B}_{(q)}(-\epsilon_{train})$.

Proof. It is easy to verify that $\mathbf{C}_{(i)}^T(-\epsilon_{\text{train}}) = \mathbf{B}_{(q)}^T(-\epsilon_{\text{train}})$. Here we show how to prove $\|\mathbf{C}_{(i)}\|_2 = \mathbf{C}_{(i)}$ 1. Because

$$\left(\mathbf{B}_{(i)} - \frac{\mathbf{B}_{(i)}^{T}(-\epsilon_{\text{train}})}{\|\epsilon_{\text{train}}\|_{2}^{2}}(-\epsilon_{\text{train}})\right)^{T}(-\epsilon_{\text{train}}) = 0,$$
(59)

we know that the first and the second term on the right hand side (RHS) of Eq. (55) are orthogonal. Thus, we have

 $\|\mathbf{C}_{(i)}\|_{2}^{2} = \|1$ st term on the RHS of Eq. (55) $\|_{2}^{2} + \|2$ nd term on the RHS of Eq. (55) $\|_{2}^{2}$. (60) E (50)

$$\left\|\frac{\mathbf{B}_{(i)}^{T}(-\epsilon_{\text{train}})}{\|\epsilon_{\text{train}}\|_{2}^{2}}(-\epsilon_{\text{train}})\right\|_{2}^{2} + \left\|\mathbf{B}_{(i)} - \frac{\mathbf{B}_{(i)}^{T}(-\epsilon_{\text{train}})}{\|\epsilon_{\text{train}}\|_{2}^{2}}(-\epsilon_{\text{train}})\right\|_{2}^{2} = \|\mathbf{B}_{(i)}\|_{2}^{2} = 1.$$

Notice that

$$\left\|\frac{\mathbf{B}_{(i)}^{T}(-\epsilon_{\text{train}})}{\|\epsilon_{\text{train}}\|_{2}^{2}}(-\epsilon_{\text{train}})\right\|_{2} = \frac{\mathbf{B}_{(i)}^{T}(-\epsilon_{\text{train}})}{\|\epsilon_{\text{train}}\|_{2}}.$$

Thus, we have

$$\left\|\mathbf{B}_{(i)} - \frac{\mathbf{B}_{(i)}^T(-\epsilon_{\text{train}})}{\|\epsilon_{\text{train}}\|_2^2}(-\epsilon_{\text{train}})\right\|_2 = \sqrt{1 - \left(\frac{\mathbf{B}_{(i)}^T(-\epsilon_{\text{train}})}{\|\epsilon_{\text{train}}\|_2}\right)^2}.$$

Thus, we have

$$\|1\text{st term on the RHS of Eq. (55)}\|_{2}^{2} = 1 - \left(\frac{\mathbf{B}_{(q)}^{T}(-\epsilon_{\text{train}})}{\|\epsilon_{\text{train}}\|_{2}}\right)^{2},$$
$$\|2\text{nd term on the RHS of Eq. (55)}\|_{2}^{2} = \left(\frac{\mathbf{B}_{(q)}^{T}(-\epsilon_{\text{train}})}{\|\epsilon_{\text{train}}\|_{2}}\right)^{2}.$$

Applying those to Eq. (60), we then have $\|\mathbf{C}_{(i)}\|_2 = 1$.

Finally, the following lemma shows that
$$C_{(i)}$$
 can be written in the specific form in Eq. (58)
Lemma 21. Each $C_{(i)}$ defined in Eq. (55) satisfies that $C_{(i)}\epsilon_{train} \leq 0$ and

$$\mathbf{C}_{(i)} = \frac{\mathbf{B}_{(i)} + k_{(i)}\epsilon_{train}}{\|\mathbf{B}_{(i)} + k_{(i)}\epsilon_{train}\|_2},\tag{61}$$

where

$$k_{(i)} = \frac{\mathbf{B}_{(i)}^T(-\epsilon_{train})}{\|\epsilon_{train}\|_2^2} - \frac{\sqrt{1 - \left(\frac{\mathbf{B}_{(i)}^T(-\epsilon_{train})}{\|\epsilon_{train}\|_2}\right)^2}}{\sqrt{1 - \left(\frac{\mathbf{B}_{(q)}^T(-\epsilon_{train})}{\|\epsilon_{train}\|_2}\right)^2}} \frac{\mathbf{B}_{(q)}^T(-\epsilon_{train})}{\|\epsilon_{train}\|_2^2} \ge 0.$$

Proof. Using Eq. (59) again, we decompose $\mathbf{B}_{(i)}$ into two parts: one in the direction of $(-\epsilon_{\text{train}})$, the other orthogonal to $(-\epsilon_{\text{train}})$.

$$\mathbf{B}_{(i)} = \frac{\mathbf{B}_{(i)}^T(-\epsilon_{\text{train}})}{\|\epsilon_{\text{train}}\|_2^2}(-\epsilon_{\text{train}}) + \left(\mathbf{B}_{(i)} - \frac{\mathbf{B}_{(i)}^T(-\epsilon_{\text{train}})}{\|\epsilon_{\text{train}}\|_2^2}(-\epsilon_{\text{train}})\right).$$

Thus, we have

$$\begin{split} \mathbf{B}_{(i)} + k_{(i)}\epsilon_{\text{train}} = & \frac{\sqrt{1 - \left(\frac{\mathbf{B}_{(i)}^{T}(-\epsilon_{\text{train}})}{\|\epsilon_{\text{train}}\|_{2}}\right)^{2}}}{\sqrt{1 - \left(\frac{\mathbf{B}_{(q)}^{T}(-\epsilon_{\text{train}})}{\|\epsilon_{\text{train}}\|_{2}}\right)^{2}}} \frac{\mathbf{B}_{(q)}^{T}(-\epsilon_{\text{train}})}{\|\epsilon_{\text{train}}\|_{2}^{2}}(-\epsilon_{\text{train}}) \\ &+ \left(\mathbf{B}_{(i)} - \frac{\mathbf{B}_{(i)}^{T}(-\epsilon_{\text{train}})}{\|\epsilon_{\text{train}}\|_{2}^{2}}(-\epsilon_{\text{train}})\right). \end{split}$$

We then have

$$\begin{split} & \frac{\sqrt{1 - \left(\frac{\mathbf{B}_{(q)}^{T}(-\epsilon_{\text{train}})}{\|\epsilon_{\text{train}}\|_{2}}\right)^{2}}}{\sqrt{1 - \left(\frac{\mathbf{B}_{(i)}^{T}(-\epsilon_{\text{train}})}{\|\epsilon_{\text{train}}\|_{2}}\right)^{2}}} \cdot \left(\mathbf{B}_{(i)} + k_{(i)}\epsilon_{\text{train}}\right) \\ &= \frac{\sqrt{1 - \left(\frac{\mathbf{B}_{(q)}^{T}(-\epsilon_{\text{train}})}{\|\epsilon_{\text{train}}\|_{2}}\right)^{2}}}{\sqrt{1 - \left(\frac{\mathbf{B}_{(i)}^{T}(-\epsilon_{\text{train}})}{\|\epsilon_{\text{train}}\|_{2}}\right)^{2}}} \cdot \left(\mathbf{B}_{(i)} - \frac{\mathbf{B}_{(i)}^{T}(-\epsilon_{\text{train}})}{\|\epsilon_{\text{train}}\|_{2}^{2}}(-\epsilon_{\text{train}})\right) \\ &+ \frac{\mathbf{B}_{(q)}^{T}(-\epsilon_{\text{train}})}{\|\epsilon_{\text{train}}\|_{2}^{2}}(-\epsilon_{\text{train}}) \\ &= \mathbf{C}_{(i)}. \end{split}$$

In other words, $\mathbf{C}_{(i)}$ and $\mathbf{B}_{(i)} + k_{(i)}\epsilon_{\text{train}}$ are along the same direction. Since $\|\mathbf{C}_{(i)}\|_2 = 1$, it must then also be equal to a normalized version of $\mathbf{B}_{(i)} + k_{(i)}\epsilon_{\text{train}}$, i.e.,

$$\frac{\mathbf{B}_{(i)} + k_{(i)}\epsilon_{\text{train}}}{\|\mathbf{B}_{(i)} + k_{(i)}\epsilon_{\text{train}}\|_2} = \mathbf{C}_{(i)}.$$

This verifies (61). Note that $C_{(i)}\epsilon_{\text{train}} = B_{(q)}\epsilon_{\text{train}} \le 0$ by Lemma 20. It then only remains to prove $k_{(i)} \ge 0$. Towards this end, because of Eq. (53), we have

$$\begin{split} \mathbf{B}_{(q)}^{T}(-\epsilon_{\mathrm{train}}) &\leq \mathbf{B}_{(i)}^{T}(-\epsilon_{\mathrm{train}}) \\ \\ \implies \frac{\sqrt{1 - \left(\frac{\mathbf{B}_{(i)}^{T}(-\epsilon_{\mathrm{train}})}{\|\epsilon_{\mathrm{train}}\|_{2}}\right)^{2}}}{\sqrt{1 - \left(\frac{\mathbf{B}_{(q)}^{T}(-\epsilon_{\mathrm{train}})}{\|\epsilon_{\mathrm{train}}\|_{2}}\right)^{2}}} &\leq 1. \end{split}$$

Thus, we have

$$k_{(i)} \ge \frac{\mathbf{B}_{(i)}^T(-\epsilon_{\text{train}})}{\|\epsilon_{\text{train}}\|_2^2} - \frac{\mathbf{B}_{(q)}^T(-\epsilon_{\text{train}})}{\|\epsilon_{\text{train}}\|_2^2} \ge 0.$$

The result of the lemma thus follows.

Combining Lemma 19 and Lemma 21, we have proven that if $\lambda^T(-\epsilon_{\text{train}}) \ge \mathbf{B}_{(1)}^T$ and $\lambda^T \mathbf{B}_{(i)} \le 1$, then $\lambda^T \mathbf{C}_{(i)} \le 1$. Therefore, we have shown step 2, i.e., any feasible λ for the problem (57) is also feasible for the problem (56). The conclusion of Lemma 13 thus follows.

I.2 Proof of Lemma 15

First, we show that λ_* defined in the lemma is feasible for the problem (56). Towards this end, note that because $\mathbf{C}_{(i)}^T(-\epsilon_{\text{train}}) = \mathbf{B}_{(q)}^T(-\epsilon_{\text{train}})$ (see Lemma 20) for all $i \in \{1, 2, \dots, q\}$, we have $\lambda_*^T \mathbf{C}_{(i)} = 1$, which implies that λ_* is feasible for the problem (56). Then, it remains to show that λ_* is optimal for the problem (56) with probability at least $1 - e^{-q/4-n}$.

Next, we will define an event \mathscr{A} with probability no smaller than

$$1 - 2^{-q+1} \sum_{i=0}^{n-2} \binom{q-1}{i},\tag{62}$$

such that λ^* is optimal whenever event \mathscr{A} occurs. Towards this end, consider the null space of $-\epsilon_{\text{train}}$, which is defined as

$$\ker(-\epsilon_{\text{train}}) := \{\lambda \mid \lambda^T(-\epsilon_{\text{train}}) = 0\}.$$

We then decompose all $C_{(i)}$'s into two components, one is in the direction of $-\epsilon_{\text{train}}$, the other is in the null space of $-\epsilon_{\text{train}}$. Specifically, we have

$$\mathbf{C}_{(i)} = \left(\mathbf{C}_{(i)} - \frac{\mathbf{C}_{(i)}^{T}(-\epsilon_{\text{train}})}{\|\epsilon_{\text{train}}\|_{2}^{2}}(-\epsilon_{\text{train}})\right) + \frac{\mathbf{C}_{(i)}^{T}(-\epsilon_{\text{train}})}{\|\epsilon_{\text{train}}\|_{2}^{2}}(-\epsilon_{\text{train}})$$
$$= \left(\mathbf{C}_{(i)} - \frac{\mathbf{C}_{(q)}^{T}(-\epsilon_{\text{train}})}{\|\epsilon_{\text{train}}\|_{2}^{2}}(-\epsilon_{\text{train}})\right) + \frac{\mathbf{C}_{(q)}^{T}(-\epsilon_{\text{train}})}{\|\epsilon_{\text{train}}\|_{2}^{2}}(-\epsilon_{\text{train}}), \tag{63}$$

where in the last step we have used $\mathbf{C}_{(i)}^T(-\epsilon_{\text{train}}) = \mathbf{C}_{(q)}^T(-\epsilon_{\text{train}})$. For conciseness, we define

$$\mathbf{D}_{(i)} := \mathbf{C}_{(i)} - \frac{\mathbf{C}_{(q)}^T(-\epsilon_{\text{train}})}{\|\epsilon_{\text{train}}\|_2^2}(-\epsilon_{\text{train}})$$

Since $\|\mathbf{C}_{(i)}\|_2 = 1$ and $\mathbf{C}_{(i)}$ is orthogonal to $\mathbf{C}_{(i)} - \mathbf{D}_{(i)}$, we have

$$\|\mathbf{D}_{(i)}\|_{2} = \sqrt{\|\mathbf{C}_{(i)}\|_{2}^{2} - \|\mathbf{C}_{(i)} - \mathbf{D}_{(i)}\|_{2}^{2}} = \sqrt{1 - \left(\mathbf{C}_{(q)}^{T}(-\epsilon_{\text{train}})\right)^{2}}.$$

Thus, $\mathbf{D}_{(i)}$ has the same ℓ_2 -norm for all $i \in \{1, \dots, q\}$. Therefore, $\mathbf{D}_{(1)}, \mathbf{D}_{(2)}, \dots, \mathbf{D}_{(q)}$ can be viewed as q points in a sphere in the space $\ker(-\epsilon_{\text{train}})$, which has (n-1) dimensions. By Lemma 21, we know that the projections of $\mathbf{C}_{(i)}$ and $\mathbf{B}_{(i)}$ to the space $\ker(-\epsilon_{\text{train}})$ have the same direction. Because $\mathbf{B}_{(i)}$'s are uniformly distributed on the hemisphere in \mathbb{R}^n , their projections to $\ker(-\epsilon_{\text{train}})$ are also uniformly distributed. Therefore, $\mathbf{D}_{(i)}$'s are uniformly distributed on a (n-1)-dim sphere. By Lemma 14, with probability (62), there exists at least one of the vectors $\mathbf{D}_{(1)}, \mathbf{D}_{(2)}, \dots, \mathbf{D}_{(q)}$ in any hemisphere. Let \mathscr{A} denote this event with probability (62). Note that if we use a vector $\gamma \in \ker(-\epsilon_{\text{train}})$ to represent the axis of any such hemisphere in \mathbf{R}^{n-1} , then whether a vector $\zeta \in \ker(-\epsilon_{\text{train}})$ is on that hemisphere is totally determined by checking whether $\gamma^T \zeta > 0$. Thus, the event \mathscr{A} is equivalent to, for any $\gamma \in \ker(-\epsilon_{\text{train}})$, there exists at least one of the vectors $\mathbf{D}_{(1)}, \mathbf{D}_{(2)}, \dots, \mathbf{D}_{(q)}$.

We now prove the following statement that λ^* is optimal whenever event \mathscr{A} occurs. We prove by contradiction. Assume that event \mathscr{A} occurs, suppose on the contrary that the maximum point is achieved at $\lambda = \mu \neq \lambda_*$ such that $\mu^T(-\epsilon_{\text{train}}) > (\lambda^*)^T(-\epsilon_{\text{train}})$. Since μ meets all constraints, we have

$$(\mu - \lambda_*)^T \mathbf{C}_{(i)} = \mu^T \mathbf{C}_{(i)} - 1 \le 0 \text{ for all } i \in \{1, \cdots, q\}.$$
(64)

Comparing the objective values at μ and λ_* , we have

$$(\mu - \lambda_*)^T (-\epsilon_{\text{train}}) > 0.$$
(65)

Similar to the decomposition of $C_{(i)}$ in Eq. (63), we decompose $(\mu - \lambda_*)$ into two components: one in the direction of $-\epsilon_{\text{train}}$ and the other in the null space of $-\epsilon_{\text{train}}$. Specifically, we have

$$(\mu - \lambda_*) = \left((\mu - \lambda_*) - \frac{(\mu - \lambda_*)^T (-\epsilon_{\text{train}})}{\|\epsilon_{\text{train}}\|_2^2} (-\epsilon_{\text{train}}) \right) + \frac{(\mu - \lambda_*)^T (-\epsilon_{\text{train}})}{\|\epsilon_{\text{train}}\|_2^2} (-\epsilon_{\text{train}}).$$

Thus, we have

$$\begin{split} &(\mu - \lambda_*)^T \mathbf{C}_{(i)} \\ = & \left((\mu - \lambda_*) - \frac{(\mu - \lambda_*)^T (-\epsilon_{\text{train}})}{\|\epsilon_{\text{train}}\|_2^2} (-\epsilon_{\text{train}}) \right)^T \\ & \cdot \left(\mathbf{C}_{(i)} - \frac{\mathbf{C}_{(q)}^T (-\epsilon_{\text{train}})}{\|\epsilon_{\text{train}}\|_2^2} (-\epsilon_{\text{train}}) \right) \\ & + \frac{1}{\|\epsilon_{\text{train}}\|_2^2} \left((\mu - \lambda_*)^T (-\epsilon_{\text{train}}) \right) \left(\mathbf{C}_{(q)}^T (-\epsilon_{\text{train}}) \right). \end{split}$$

For conciseness, we define

$$\delta := (\mu - \lambda_*) - \frac{(\mu - \lambda_*)^T (-\epsilon_{\text{train}})}{\|\epsilon_{\text{train}}\|_2^2} (-\epsilon_{\text{train}}).$$

We then have

$$(\mu - \lambda_*)^T \mathbf{C}_{(i)} = \delta^T \mathbf{D}_{(i)} + \frac{1}{\|\epsilon_{\text{train}}\|_2^2} \left((\mu - \lambda_*)^T (-\epsilon_{\text{train}}) \right) \left(\mathbf{C}_{(q)}^T (-\epsilon_{\text{train}}) \right) \ge \delta^T \mathbf{D}_{(i)}, \quad (66)$$

where the last inequality holds because $(\mu - \lambda_*)^T(-\epsilon_{\text{train}}) > 0$ (by Eq. (65)) and $\mathbf{C}_{(q)}^T(-\epsilon_{\text{train}}) = \mathbf{B}_{(q)}^T(-\epsilon_{\text{train}}) \geq 0$ (by Lemma 20 and Eq. (53)). Since $\delta \in \ker(-\epsilon_{\text{train}})$ and event \mathscr{A} occurs, we can therefore find a $\mathbf{D}_{(k)}$ such that $\delta^T \mathbf{D}_{(k)} > 0$. Letting i = k in Eq. (66), we then have

$$(\mu - \lambda_*)^T \mathbf{C}_{(k)} \ge \delta^T \mathbf{D}_{(k)} > 0$$

which contradicts Eq. (64). Therefore, λ^* must be optimal whenever event \mathscr{A} occurs.

It only remains to show that the probability of event \mathscr{A} given in Eq. (62) is at least $1 - e^{-(q/4-n)}$, which is proven in the following Lemma 22.

Lemma 22.

$$1 - 2^{-q+1} \sum_{i=0}^{n-2} \binom{q-1}{i} \ge 1 - e^{-(q/4-n)}$$

The proof of Lemma 22 uses the following Chernoff bound.

Lemma 23 (Chernoff bound for binomial distribution, Theorem 4(ii) in [18]). Let X be a random variable that follows the binomial distribution $B(m, \overline{p})$, where m denotes the number of experiments and \overline{p} denotes the probability of success for each experiment. Then

$$\Pr\left(\{X \le (1-\delta)m\overline{p}\}\right) \le \exp\left(-\frac{\delta^2 m\overline{p}}{2}\right) \text{ for all } \delta \in (0,1).$$

Proof of Lemma 22: Consider a random variable X with binomial distribution B(q-1, 1/2). We have

$$\Pr\left(\{X \le n-2\}\right) = 2^{-q+1} \sum_{i=0}^{n-2} \binom{q-1}{i}.$$

Let

$$\delta = 1 - \frac{2(n-2)}{q-1}$$
, i.e., $1 - \delta = \frac{2(n-2)}{q-1}$.

Applying Chernoff bound stated in the Lemma 23, we have

$$\Pr\left(\{X \le n-2\}\right) = \Pr\left(\left\{X \le (1-\delta) \frac{q-1}{2}\right\}\right)$$
$$\le e^{-\delta^2(q-1)/4}.$$

Also, we have

$$\begin{split} \delta^2(q-1)/4 &= \frac{1}{4} \left(1 - \frac{2(n-2)}{q-1} \right)^2 (q-1) \\ &\geq \frac{1}{4} \left(1 - \frac{4(n-2)}{q-1} \right) (q-1) \\ &= \frac{1}{4} (q-1 - 4(n-2)) \\ &\geq \frac{q}{4} - n. \end{split}$$

Thus, we have

$$1 - 2^{-q+1} \sum_{i=0}^{n-2} \binom{q-1}{i} = 1 - \Pr\left(\{x \le n-2\}\right)$$
$$\ge 1 - e^{-\delta^2(q-1)/4}$$
$$\ge 1 - e^{-(q/4-n)}.$$

I.3 Proof of Lemma 17

The proof consists of three steps. Recall that $\mathbf{B}_{(5n)}^T(-\epsilon_{\text{train}})$ ranks the 5*n*-th among all $\mathbf{A}_i^T(-\epsilon_{\text{train}})$'s and $\mathbf{A}_i^T \epsilon_{\text{train}}$'s. In step 1, we first estimate the probability distribution about $\mathbf{A}_i^T(-\epsilon_{\text{train}})$. In step 2, we use the result in step 1 to estimate $\mathbf{B}_{5n}^T(-\epsilon_{\text{train}})$. In step 3, we relax and simplify the result in step 2 to get the exact result of Lemma 17. Without loss of generality⁵, we let $\epsilon_{\text{train}} = [-\|\epsilon_{\text{train}}\|_2 \ 0 \ \cdots \ 0]^T$. Thus, $\mathbf{A}_i^T(-\epsilon_{\text{train}}) = \|\epsilon_{\text{train}}\|_2 \mathbf{A}_{i1}$, where \mathbf{A}_{ij} denotes the *j*-th element of the *i*-th column of \mathbf{A} .

Step 1

Notice that A_i (i.e., the *i*-th column of A) is a normalized Gaussian random vector. We use A'_i to denote the standard Gaussian random vector before the normalization, i.e., A'_i is a $n \times 1$ vector where each element follows i.i.d. standard Gaussian distribution. Thus, we have

$$|\mathbf{A}_{i1}| = \frac{|\mathbf{A}'_{i1}|}{\|\mathbf{A}'_{i}\|_{2}} = \frac{|\mathbf{A}'_{i1}|}{\sqrt{(\mathbf{A}'_{i1})^{2} + \sum_{j=2}^{n} (\mathbf{A}'_{ij})^{2}}}.$$

For any k > 1, we then have

$$\Pr\left(\left\{\frac{1}{|\mathbf{A}_{i1}|} \le k\right\}\right) = \Pr\left(\left\{(\mathbf{A}'_{i1})^2 \ge \frac{\sum_{j=2}^n (\mathbf{A}'_{ij})^2}{k^2 - 1}\right\}\right).$$
(67)

Notice that $\sum_{j=2}^{n} (\mathbf{A}'_{ij})^2$ follows the chi-square distribution with (n-1) degrees of freedom. When n is large, $\sum_{j=2}^{n} (\mathbf{A}'_{ij})^2$ should be around its mean value. Further, \mathbf{A}'_{i1} follows standard Gaussian distribution. Next, we use results of chi-square distribution and Gaussian distribution to estimate the distribution of \mathbf{A}_{i1} . The following lemma is useful for approximating a Gaussian distribution.

Lemma 24. When $t \ge 0$, we have

$$\frac{\sqrt{2/\pi} e^{-t^2/2}}{t + \sqrt{t^2 + 4}} \le \Phi^c(t) \le \frac{\sqrt{2/\pi} e^{-t^2/2}}{t + \sqrt{t^2 + \frac{8}{\pi}}}$$

where $\Phi^c(\cdot)$ denotes the complementary cumulative distribution function (cdf) of standard Gaussian distribution, i.e.,

$$\Phi^{c}(t) = \frac{1}{\sqrt{2\pi}} \int_{t}^{\infty} e^{-u^{2}/2} du.$$

⁵Rotating ϵ_{train} around the origin is equivalent to rotating all columns of **A**. Since the distribution of **A**_i is uniform on the unit hyper-sphere in \mathbb{R}^n , such rotation does not affect the objective of the problem (50).

Proof. By (7.1.13) in [1], we know that

$$\frac{1}{x + \sqrt{x^2 + 2}} \le e^{x^2} \int_x^\infty e^{-y^2} dy \le \frac{1}{x + \sqrt{x^2 + \frac{4}{\pi}}} \quad (x \ge 0).$$

Let $x = t/\sqrt{2}$. We have

$$\begin{aligned} \frac{1}{\frac{t}{\sqrt{2}} + \sqrt{\frac{t^2}{2} + 2}} &\leq e^{t^2/2} \int_{\frac{t}{\sqrt{2}}}^{\infty} e^{-y^2} dy \leq \frac{1}{\frac{t}{\sqrt{2}} + \sqrt{\frac{t^2}{2} + \frac{4}{\pi}}} \\ \implies \frac{\sqrt{2/\pi} e^{-t^2/2}}{t + \sqrt{t^2 + 4}} &\leq \frac{1}{\sqrt{\pi}} \int_{\frac{t}{\sqrt{2}}}^{\infty} e^{-y^2} dy \leq \frac{\sqrt{2/\pi} e^{-t^2/2}}{t + \sqrt{t^2 + \frac{8}{\pi}}} \\ \implies \frac{\sqrt{2/\pi} e^{-t^2/2}}{t + \sqrt{t^2 + 4}} &\leq \frac{1}{\sqrt{2\pi}} \int_{t}^{\infty} e^{-\frac{z^2}{2}} dz \leq \frac{\sqrt{2/\pi} e^{-t^2/2}}{t + \sqrt{t^2 + \frac{8}{\pi}}} (\det z := \sqrt{2}y) \\ \implies \frac{\sqrt{2/\pi} e^{-t^2/2}}{t + \sqrt{t^2 + 4}} \leq \Phi^c(t) \leq \frac{\sqrt{2/\pi} e^{-t^2/2}}{t + \sqrt{t^2 + \frac{8}{\pi}}}. \end{aligned}$$

The result of this lemma thus follows.

The following lemma gives an estimate of the probability distribution of A_{i1} . Lemma 25.

$$\Pr\left(\left\{\frac{1}{|\mathbf{A}_{i1}|} \le k\right\}\right) \ge 2\left(1 - \frac{1}{\sqrt{e}}\right)\sqrt{\frac{2}{\pi}}\frac{e^{-t^2/2}}{t + \sqrt{t^2 + 4}},\tag{68}$$

where

$$t = \sqrt{\frac{n + \sqrt{2}\sqrt{n-1}}{k^2 - 1}}.$$

Proof. For any m > 0, we have

$$\Pr\left(\left\{\frac{1}{|\mathbf{A}_{i1}|} \le k\right\}\right) = \Pr\left(\left\{(\mathbf{A}'_{i1})^2 \ge \frac{\sum_{j=2}^n (\mathbf{A}'_{ij})^2}{k^2 - 1}\right\}\right)$$
$$\ge \Pr\left(\left\{(\mathbf{A}'_{i1})^2 \ge \frac{n - 1 + 2\sqrt{(n - 1)m} + 2m}{k^2 - 1}\right\}\right)$$
$$\cdot \Pr\left(\left\{\sum_{j=2}^n (\mathbf{A}'_{ij})^2 \le n - 1 + 2\sqrt{(n - 1)m} + 2m\right\}\right) \text{ (since all } \mathbf{A}'_{ij}\text{ 's are } i.i.d.)$$

Notice that $\sum_{j=2}^{n} (\mathbf{A}'_{ij})^2$ follows chi-square distribution with (n-1) degrees freedom. Applying Lemma 11, we have

$$\Pr\left(\left\{\frac{1}{|\mathbf{A}_{i1}|} \le k\right\}\right)$$

$$\ge \Pr\left(\left\{(\mathbf{A}_{i1}')^2 \ge \frac{n-1+2\sqrt{(n-1)m}+2m}{k^2-1}\right\}\right) \cdot (1-e^{-m})$$

$$=2(1-e^{-m})\Phi^c\left(\sqrt{\frac{n-1+2\sqrt{(n-1)m}+2m}{k^2-1}}\right)$$
(69)

(since the distribution of A_{i1} is symmetric with respect to 0).

We now let m = 1/2 in Eq. (69). Then

$$\sqrt{\frac{n-1+2\sqrt{(n-1)m}+2m}{k^2-1}} = \sqrt{\frac{n+\sqrt{2(n-1)}}{k^2-1}} = t.$$

Applying Lemma 24, the result of this lemma thus follows.

Step 2

Next, we estimate the distribution of $\mathbf{B}_{(5n)}^T(-\epsilon_{\text{train}})$. We first introduce a lemma below, which will be used later.

Lemma 26. If $t \ge 0.5$, then $t + \sqrt{t^2 + 4} < e^{t+0.5}$.

Proof. Let $f(t) = e^{t+0.5} - (t + \sqrt{t^2 + 4})$. Then $f(0.5) \approx 0.157 > 0$. We only need to prove that $df/dt \ge 0$ when $t \ge 0.5$. Indeed, when $t \ge 0.5$, we have

$$\frac{df(t)}{dt} = e^{t+0.5} - 1 - \frac{t}{\sqrt{t^2 + 4}} \ge e - 1 - 1 \ge 0 \text{ (notice that } t \le \sqrt{t^2 + 4} \text{ for any } t\text{).}$$

Now, we estimate $\mathbf{B}_{(5n)}^T(-\epsilon_{\text{train}})$ by the following proposition. **Proposition 27.** *Let*

$$C = \frac{1}{5} \left(1 - \frac{1}{\sqrt{e}} \right) \sqrt{\frac{2}{\pi}} \approx 0.063.$$
(70)

When $p - s \ge ne^{9/8}/C$, the following holds.

$$\frac{\|\epsilon_{train}\|_2}{\mathbf{B}_{(5n)}^T(-\epsilon_{train})} \le \sqrt{1 + \frac{n + \sqrt{2}\sqrt{n-1}}{\left(\sqrt{2\ln\frac{C(p-s)}{n}} - 1\right)^2}},\tag{71}$$

with probability at least $1 - e^{-5n/4}$.

(Notice that, by applying this proposition in Corollary 16, Eq. (71) already suggests an upper bound of $||w^I||_{1.}$)

Proof. For conciseness, we use $\rho(n, k)$ to denote the right-hand-side of Eq. (68), i.e.,

$$\rho(n,k) = 10C \frac{e^{-t^2/2}}{t + \sqrt{t^2 + 4}} \bigg|_{t = \sqrt{\frac{n + \sqrt{2}\sqrt{n-1}}{k^2 - 1}}}.$$

Let k take the value of the RHS of Eq. (71). Then, we have

$$t = \sqrt{\frac{n + \sqrt{2(n-1)}}{k^2 - 1}}$$

= $\sqrt{\frac{n + \sqrt{2(n-1)}}{1 + \frac{n + \sqrt{2(n-1)}}{\left(2\sqrt{\ln \frac{C(p-s)}{n}} - 1\right)^2} - 1}}$
= $\sqrt{2\ln \frac{C(p-s)}{n} - 1.$ (72)

Because $p - s \ge ne^{9/8}/C$, we have $t \ge 0.5$. By Lemma 26, we have $t + \sqrt{t^2 + 4} < e^{t+0.5}$. Thus, we have

$$\rho(n,k) \ge 10C \exp\left(-\frac{t^2}{2} - t - 0.5\right)$$

= $10C \exp\left(-\frac{1}{2}(t+1)^2\right)$
= $10C \frac{n}{C(p-s)}$ (using Eq. (72))
= $\frac{10n}{p-s}$. (73)

By the definition of $\mathbf{B}_{(5n)}$ and Eq. (53), we have

$$\Pr\left(\{\text{Eq. (71)}\}\right) = \Pr\left(\left\{\#\{i \mid i \in \{1, 2, \cdots, p-s\}, \frac{1}{|\mathbf{A}_{i1}|} \le k\} \ge 5n\right\}\right).$$
(74)

Consider a random variable x following the binomial distribution $\mathcal{B}(p-s,\rho(n,k))$. Since \mathbf{A}_{i1} 's are *i.i.d.* and $\Pr\left(\left\{\frac{1}{|\mathbf{A}_{i1}|} \leq k\right\}\right) \geq \rho(n,k)$, we must have

Eq. (74)
$$\ge \Pr(\{x \ge 5n\}) = 1 - \Pr(\{x \le 5n - 1\}) \ge 1 - \Pr(\{x \le 5n\}).$$

It only remains to show that $\Pr(\{x \le 5n\}) \le e^{-5n/4}$. Applying Lemma 23, we have

$$\Pr\left(\{x \le 5n\}\right) = \Pr\left(\{x \le (1-\delta)(p-s)\rho(n,k)\}\right)$$
$$\le e^{-\delta^2(p-s)\rho(n,k)/2},$$
(75)

where

$$\delta = 1 - \frac{5n}{(p-s)\rho(n,k)} \quad (\text{so } 5n = (1-\delta)(p-s)\rho(n,k)).$$

Since $(p-s)\rho(n,k) \ge 10n$ by Eq. (73), we must have $\delta \ge 0.5$. Substituting into Eq. (75), we have $\Pr(\{x \le 5n\}) \le \exp(-0.5^2 \cdot (10n)/2) = e^{-5n/4}$.

Step 3

Notice that by utilizing Proposition 27 and Corollary 16, we already have an upper bound on $||w^I||_1$. To get the simpler form in Lemma 17, we only need to use the following lemma to simplify the expression in Proposition 27.

Lemma 28. When $n \ge 100$ and $p \ge (16n)^4$, we must have

RHS of Eq. (71)
$$\leq \sqrt{1 + \frac{3n/2}{\ln p}}$$
.

Proof. Because n > 100 and $p \ge (16n)^4$, we have $p \ge 10^{12}$. Thus, we ahave

$$\ln p \ge 25 \text{ (since } \ln 10 \approx 2.3 > 25/12)$$

$$\implies \sqrt{\ln p} - 2 \ge 3$$

$$\implies \sqrt{\ln p} - 2 \ge \sqrt{3 \ln 2 + 6} \text{ (since } \ln 2 < 1)$$

$$\implies \frac{1}{2} \left(\sqrt{\ln p} - 2\right)^2 \ge \frac{3}{2} \ln 2 + 3$$

$$\implies \frac{3}{2} (\ln p - \ln 2) \ge \ln p + 2\sqrt{\ln p} + 1 \text{ (by expanding the square and rearranging terms)}$$

$$\implies \sqrt{\ln p} + 1 \le \sqrt{\frac{3}{2}} \sqrt{\ln p - \ln 2} \text{ (by taking square root on both sides).}$$

Because $s \le n$ and $p \ge (16n)^4 \ge 2n$, we have $\ln(p-s) \ge \ln(p-n) \ge \ln(p/2)$. Thus, we have

$$\sqrt{\ln p} + 1 \le \sqrt{\frac{3}{2}}\sqrt{\ln(p-s)}.\tag{76}$$

We still use C defined in Eq. (70). We have

$$p \ge (16n)^4 \implies p \ge \left(\frac{n}{C}\right)^4 + n + \left((16n)^4 - \left(\frac{n}{C}\right)^4 - n\right).$$
(77)

Note that

$$(16n)^{4} - \left(\frac{n}{C}\right)^{4} - n = n \left(n^{3} \left(16^{4} - \left(\frac{1}{C}\right)^{4}\right) - 1\right)$$

$$\geq n \left(n^{3} - 1\right) \text{ (because } 16^{4} - \left(\frac{1}{C}\right)^{4} \approx 16^{4} - \left(\frac{1}{0.063}\right)^{4} > 1)$$

$$\geq 0 \text{ (because } n \geq 1).$$

Applying it in Eq. (77), we have

$$p - n \ge \left(\frac{n}{C}\right)^{4}$$

$$\implies p - s \ge \left(\frac{n}{C}\right)^{4} \text{ (because } s \le n\text{)}$$

$$\implies (p - s)^{-3} \left(\frac{C}{n}\right)^{4} (p - s)^{4} \ge 1$$

$$\implies -3\ln(p - s) + 4\ln\frac{C(p - s)}{n} \ge 0$$

$$\implies 2\ln\frac{C(p - s)}{n} \ge \frac{3}{2}\ln(p - s)$$

$$\implies 2\ln\frac{C(p - s)}{n} \ge (\sqrt{\ln p} + 1)^{2} \text{ (by Eq. (76))}$$

$$\implies \left(\sqrt{2\ln\frac{C(p - s)}{n}} - 1\right)^{2} \ge \ln p.$$
(78)

When $n \ge 100$, we always have

$$n - 1 \le \frac{n^2}{8}$$
$$\implies \sqrt{2}\sqrt{n - 1} \le \frac{n}{2}.$$
(79)

Substituting Eq. (78) and Eq. (79) into the RHS of Eq. (71), the conclusion of this lemma thus follows. $\hfill \Box$

J Proof of Proposition 9 (upper bound of *M*)

For conciseness, we define $G_{ij} := \mathbf{X}_i^T \mathbf{X}_j$. According to the normalization in Eq. (4), we have

$$G_{ij} := \frac{\mathbf{H}_i^T \mathbf{H}_j}{\|\mathbf{H}_i\|_2 \|\mathbf{H}_j\|_2}.$$

Our proof consists of four steps. In step 1, we relate the tail probability of any $|G_{ij}|$ (where $i \neq j$) to the tail probability of $\mathbf{H}_i^T \mathbf{H}_j$. In step 2, we estimate the tail probability of $\mathbf{H}_i^T \mathbf{H}_j$. In step 3, we use union bound to estimate the cdf of M, so that we can get an upper bound on M with high probability. In step 4, we simplify the result derived in step 3.

Step 1: Relating the tail probability of $|G_{ij}|$ to that of $\mathbf{H}_i^T \mathbf{H}_j$.

For any $i \neq j$, we have

$$\Pr\left(\{|G_{ij}| > a\}\right) = \Pr\left(\left\{|G_{ij}| > a, \|\mathbf{H}_i\|_2 \ge \sqrt{\frac{n}{2}}, \|\mathbf{H}_j\|_2 \ge \sqrt{\frac{n}{2}}\right\}\right) + \Pr\left(\left\{|G_{ij}| > a, \left(\|\mathbf{H}_i\|_2 < \sqrt{\frac{n}{2}} \text{ or } \|\mathbf{H}_j\|_2 < \sqrt{\frac{n}{2}}\right)\right\}\right).$$
(80)

The first term can be bounded by

$$\Pr\left(\left\{|G_{ij}| > a, \|\mathbf{H}_i\|_2 \ge \sqrt{\frac{n}{2}}, \|\mathbf{H}_j\|_2 \ge \sqrt{\frac{n}{2}}\right\}\right) \le \Pr\left(\left\{|\mathbf{H}_i^T \mathbf{H}_j| > \frac{na}{2}\right\}\right),$$

because

$$|G_{ij}| > a, \|\mathbf{H}_i\|_2 \ge \sqrt{\frac{n}{2}}, \|\mathbf{H}_j\|_2 \ge \sqrt{\frac{n}{2}} \implies |\mathbf{H}_i^T \mathbf{H}_j| > \frac{na}{2}$$

Thus, we have, from Eq. (80),

$$\Pr\left(\{|G_{ij}| > a\}\right) \leq \Pr\left(\left\{|\mathbf{H}_i^T \mathbf{H}_j| > \frac{na}{2}\right\}\right) + \Pr\left(\left\{\|\mathbf{H}_i\|_2 < \sqrt{\frac{n}{2}}\right\}\right) + \Pr\left(\left\{\|\mathbf{H}_j\|_2 < \sqrt{\frac{n}{2}}\right\}\right)$$

$$= 2\Pr\left(\left\{\mathbf{H}_i^T \mathbf{H}_j > \frac{na}{2}\right\}\right) + 2\Pr\left(\left\{\|\mathbf{H}_i\|_2 < \sqrt{\frac{n}{2}}\right\}\right),$$
(81)

where the last equality is because the distribution of $\mathbf{H}_i^T \mathbf{H}_j$ is symmetric around 0, and \mathbf{H}_j has the same distribution as \mathbf{H}_i . Notice that $\|\mathbf{H}_i\|_2^2$ follows chi-square distribution with *n* degrees of freedom. By Lemma 11 (using x = n/16), we have

$$\Pr\left(\left\{\|\mathbf{H}_{i}\|_{2} < \sqrt{\frac{n}{2}}\right\}\right) = \Pr\left(\left\{\|\mathbf{H}_{i}\|_{2}^{2} < \frac{n}{2}\right\}\right) \le e^{-n/16}.$$

Thus, we have

$$\Pr\left(\{|G_{ij}| > a\}\right) \le 2\Pr\left(\left\{\mathbf{H}_i^T \mathbf{H}_j > \frac{na}{2}\right\}\right) + 2e^{-n/16}.$$
(82)

Step 2: Estimating the tail probability of $\mathbf{H}_{i}^{T}\mathbf{H}_{i}$.

Notice that $\mathbf{H}_i^T \mathbf{H}_j$ is the sum of product of two Gaussian random variables. We will use the Chernoff bound to estimate its tail probability. Towards this end, we first calculate the moment generating function (M.G.F) of the product of two Gaussian random variables.

Lemma 29. If X and Y are two independent standard Gaussian random variables, then the M.G.F of XY is

$$\mathbb{E}[e^{tXY}] = \frac{1}{\sqrt{1-t^2}},$$

for any $t^2 < 1$.

Proof.

$$\begin{split} \mathbb{E}[e^{tXY}] \\ &= \frac{1}{2\pi} \int_{-\infty}^{\infty} \int_{-\infty}^{\infty} e^{txy} e^{-\frac{x^2 + y^2}{2}} dx dy \\ &= \frac{1}{\sqrt{2\pi}} \int_{-\infty}^{\infty} e^{-\frac{x^2}{2}(1 - t^2)} \left(\frac{1}{\sqrt{2\pi}} \int_{-\infty}^{\infty} e^{-\frac{(y - tx)^2}{2}} dy\right) dx \\ &= \frac{1}{\sqrt{2\pi}} \int_{-\infty}^{\infty} e^{-\frac{x^2}{2}(1 - t^2)} dx \\ &= \frac{1}{\sqrt{1 - t^2}}. \end{split}$$

We introduce the following lemma that helps in our calculation later. Lemma 30. For any x > 0,

$$\underset{t \in (0,1)}{\operatorname{arg\,max}} \left(tx + \frac{n}{2} \ln(1 - t^2) \right) = \frac{-n + \sqrt{n^2 + 4x^2}}{2x}$$

Proof. Let

$$f(t) = tx + \frac{n}{2}\ln(1-t^2), \quad t \in (0,1).$$

Then, we have

$$\frac{df(t)}{dt} = x - \frac{nt}{1 - t^2}.$$

Letting df(t)/dt = 0, we have exactly one solution in (0, 1) given by

$$t = \frac{-n + \sqrt{n^2 + 4x^2}}{2x}.$$

Notice that df(t)/dt is monotone decreasing with respect to t and thus f(t) is concave on (0, 1). The result of this lemma thus follows.

We then use the Chernoff bound to estimate $\mathbf{H}_i^T \mathbf{H}_j$ in the following lemma. Lemma 31.

$$\Pr\left(\left\{\mathbf{H}_{i}^{T}\mathbf{H}_{j} > \frac{na}{2}\right\}\right)$$

$$\leq \exp\left(-\frac{n}{2}\left(at + \ln\frac{2t}{a}\right)\right),$$

where

$$t = \frac{-1 + \sqrt{1 + a^2}}{a}.$$

Proof. Notice that

$$\mathbf{H}_i^T \mathbf{H}_j = \sum_{k=1}^n \mathbf{H}_{ik} \mathbf{H}_{jk} = \sum_{k=1}^n Z_k,$$

where $Z_k := \mathbf{H}_{ik} \mathbf{H}_{jk}$. Using the Chernoff bound, we have

$$\Pr\left(\left\{\mathbf{H}_{i}^{T}\mathbf{H}_{j} > x\right\}\right) \leq \min_{t>0} e^{-tx} \prod_{k=1}^{n} \mathbb{E}[e^{tZ_{k}}]$$

Since each Z_k is the product of two independent standard Gaussian variable, using Lemma 30, we have, for any x > 0,

$$\Pr\left(\left\{\mathbf{H}_{i}^{T}\mathbf{H}_{j} > x\right\}\right) \leq \min_{t>0} e^{-tx}(1-t^{2})^{-\frac{n}{2}}$$

$$= \min_{t\in(0,1)} e^{-tx}(1-t^{2})^{-\frac{n}{2}}$$

$$= \min_{t\in(0,1)} e^{-tx-\frac{n}{2}\ln(1-t^{2})}$$

$$= \exp\left(-tx-\frac{n}{2}\ln(1-t^{2})\right)\Big|_{t=\frac{-n+\sqrt{n^{2}+4x^{2}}}{2x}} \text{ (by Lemma 30)}$$

$$= \exp\left(-tx-\frac{n}{2}\ln(nt/x)\right)\Big|_{t=\frac{-n+\sqrt{n^{2}+4x^{2}}}{2x}},$$

where the last equality is because $t = (-n + \sqrt{n^2 + 4x^2})/2x$ is one solution of the quadratic equation in t that $xt^2 + nt - x = 0$ (which implies $1 - t^2 = nt/x$).

Letting $x = \frac{na}{2}$, we get $t = (-1 + \sqrt{1 + a^2})/a$, and

$$\exp\left(-tx - \frac{n}{2}\ln(nt/x)\right) = \exp\left(-\frac{nat}{2} - \frac{n}{2}\ln\frac{2t}{a}\right) = \exp\left(-\frac{n}{2}\left(at + \ln\frac{2t}{a}\right)\right).$$
sult of this lemma thus follows.

The result of this lemma thus follows.

Step 3: Estimating the distribution of *M***.**

Since M is defined as the maximum of all $|G_{ij}|$ for $i \neq j$, we use the union bound to estimate the distribution of M in the following proposition.

Proposition 32.

$$\Pr\left(\left\{M \le 2\sqrt{6}\sqrt{\frac{\ln p}{n}\left(\frac{6\ln p}{n}+1\right)}\right\}\right) \ge 1 - 2e^{-\ln p} - 2e^{-n/16+2\ln p}$$

To prove Proposition 32, we introduce a technique lemma first.

Lemma 33. For any x > 0, we must have

$$\ln x \ge 1 - \frac{1}{x}.$$

Proof. We define a function

$$f(x) := \ln x - (1 - \frac{1}{x}), \quad x > 0.$$

It suffices to show that $\min f(x) = 0$. We have

$$\frac{df(x)}{dx} = \frac{1}{x} - \frac{1}{x^2} = \frac{x-1}{x^2}.$$

Thus, f(x) is monotone decreasing in (0, 1) and monotone increasing in $(1, \infty)$. Thus, min f(x) =f(1) = 0. The conclusion of this lemma thus follows.

We are now ready to prove Proposition 32.

Proof of Proposition 32: Applying Lemma 31 to Eq. (82), we have

$$\Pr\left(\{|G_{ij}| > a\}\right) \le 2\exp\left(-\frac{n}{2}\left(at + \ln\frac{2t}{a}\right)\right) + 2e^{-n/16},\tag{83}$$

where

$$t = \frac{-1 + \sqrt{1 + a^2}}{a}.$$
 (84)

Since $M = \max_{i \neq j} |G_{ij}|$, we have

$$\Pr\left(\{M \le a\}\right)$$

$$=1 - \Pr\left(\bigcup_{i \ne j} \{|G_{ij}| > a\}\right)$$

$$\geq 1 - \sum_{i \ne j} \Pr\left(\{|G_{ij}| > a\}\right) \text{ (by the union bound)}$$

$$=1 - p(p-1) \Pr\left(\{|G_{ij}| > a\}\right) \text{ (since all } G_{ij} \text{ has the same distribution)}$$

$$\geq 1 - e^{2\ln p} \Pr\left(\{|G_{ij}| > a\}\right)$$

$$\geq 1 - 2e^{-n/16+2\ln p}$$

$$-2\exp\left(-\frac{n}{2}\left(at + \ln\frac{2t}{a} - \frac{4\ln p}{n}\right)\right) \text{ (by Eq. (83)).}$$
(85)

Let

$$a = 2\sqrt{6}\sqrt{\frac{\ln p}{n}\left(\frac{6\ln p}{n} + 1\right)}.$$
(86)

Substituting Eq. (86) into Eq. (84), we have

$$at = -1 + \sqrt{1 + a^2}$$

= $-1 + \sqrt{1 + \frac{24 \ln p}{n} + \left(\frac{12 \ln p}{n}\right)^2}$
= $-1 + \sqrt{\left(\frac{12 \ln p}{n} + 1\right)^2}$
= $\frac{12 \ln p}{n}$. (87)

Thus, we have

$$\ln \frac{2t}{a} = \ln \frac{2at}{a^2} = \ln \frac{2 \cdot \frac{12 \ln p}{n}}{24 \cdot \frac{\ln p}{n} \left(\frac{6 \ln p}{n} + 1\right)} = \ln \frac{1}{\frac{6 \ln p}{n} + 1}$$
$$\geq 1 - \left(\frac{6 \ln p}{n} + 1\right) \text{ (by Lemma 33)}$$
$$= -\frac{6 \ln p}{n}. \tag{88}$$

By Eq. (87) and Eq. (88), we have

$$-\frac{n}{2}\left(at + \ln\frac{2t}{a} - \frac{4\ln p}{n}\right) \le -\frac{n}{2}\left(\frac{12\ln p}{n} - \frac{6\ln p}{n} - \frac{4\ln p}{n}\right) = -\ln p.$$

Substituting into Eq. (85), the result of this proposition follows.

Step 4: Simplifying the expression in Proposition 32.

By the assumption of Proposition 9 that $p \leq \exp(n/36)$, we have

$$\frac{6\ln p}{n} + 1 \le \frac{7}{6}.$$

Thus, we have

$$2\sqrt{6}\sqrt{\frac{\ln p}{n}\left(\frac{6\ln p}{n}+1\right)} \le 2\sqrt{7}\sqrt{\frac{\ln p}{n}}.$$
(89)

We also have

$$\frac{-n}{16} + 2\ln p \le \frac{-n}{16} + 2 \cdot \frac{n}{36} = -\frac{n}{144}.$$
(90)

Applying Eq. (89) and Eq. (90) to Proposition 32, we then get Proposition 9.

K Lower bounds

In this section, we first establish a lower bound on $||w^I||_1$. This lower bound now only shows that our upper bound in Prop. 8 is tight (up to a constant factor), but can also be used to derive a lower bound on $||w^{BP}||_1$. We will then use this lower bound on $||w^{BP}||_1$ to prove Prop. 4 (i.e., the lower bound on $||w^{BP}||_2$). As we discussed in the main body of the paper, although our bounds on $||w^{BP}||_2$ are not tight, the bounds on $||w^{BP}||_1$ are in fact tight (up to a constant factor), which will be shown below.

K.1 Lower bound on $||w^I||_1$

A trivial lower bound on $||w^I||_1$ is $||w^I||_1 \ge ||\epsilon_{\text{train}}||_2$. To see this, letting $w^I_{(i)}$ denote the *i*-th element of w^I , we have

$$\|\epsilon_{\text{train}}\|_{2} = \|\mathbf{X}_{\text{train}}w^{I}\|_{2} = \left\|\sum_{i=1}^{p} w_{(i)}^{I}\mathbf{X}_{i}\right\|_{2}$$
$$\leq \sum_{i=1}^{p} |w_{(i)}^{I}| \cdot \|\mathbf{X}_{i}\|_{2} = \|w^{I}\|_{1} \text{ (notice } \|\mathbf{X}_{i}\|_{2} = 1\text{)}.$$

Even by this trivial lower bound, we immediately know that our upper bound on $||w^I||_1$ in Proposition 8 is accurate when $p \to \infty$. Still, we can do better than this trivial lower bound, as shown in Proposition 35 below.

Towards this end, following the construction of Problem (54), it is not hard to show that $\mathbf{B}_{(1)}$, i.e., the vector that has the largest inner-product with $(-\epsilon_{\text{train}})$, defines a lower bound for $||w^I||_1$.

Lemma 34.

$$\|w^I\|_1 \ge \frac{\|\epsilon_{train}\|_2^2}{\mathbf{B}_{(1)}^T(-\epsilon_{train})}$$

Proof. Let

$$\lambda_* = \frac{(-\epsilon_{\text{train}})}{\mathbf{B}_{(1)}^T(-\epsilon_{\text{train}})}.$$

By the definition of $\mathbf{B}_{(1)}$, for any $i \in \{1, 2, \cdots, p-s\}$, we have

$$\left|\lambda_*^T \mathbf{A}_i\right| = \frac{\left|\mathbf{A}_i^T \epsilon_{\text{train}}\right|}{\left|\mathbf{B}_{(1)}^T \epsilon_{\text{train}}\right|} \le 1.$$

In other words, λ_* satisfies all constraints of the problem (52), which implies that the optimal objective value of (52) is at least

$$\lambda_*^T(-\epsilon_{ ext{train}}) = rac{\|\epsilon_{ ext{train}}\|_2^2}{\mathbf{B}_{(1)}^T(-\epsilon_{ ext{train}})}.$$

The result of this lemma thus follows.

By bounding $\mathbf{B}_{(1)}^T(-\epsilon_{\text{train}})$, we can show the following result.

Proposition 35. When $p \le e^{(n-1)/16}/n$ and $n \ge 17$, then

$$\frac{\|w^{I}\|_{1}}{\|\epsilon_{train}\|_{2}} \ge \sqrt{1 + \frac{n}{9\ln p}}$$

with probability at least 1 - 3/n.

The proof is available in Appendix K.4. Comparing Proposition 8 with Proposition 35, we can see that, with high probability, the upper and lower bounds of $||w||_1$ differ by at most a constant factor.

K.2 Lower bounds on $||w^{BP}||_1$ and $||w^{BP}||_2$

Using Prop. 35, we can show the following lower bound on $||w^{BP}||_1$. **Proposition 36** (lower bound on $||w^{BP}||_1$). When $p \le e^{(n-1)/16}/n$ and $n \ge 17$, then $\|w^{BP}\|_1 \ge \frac{1}{3}\sqrt{\frac{n}{\ln p}}\|\epsilon_{train}\|_2$

with probability at least 1 - 3/n.

Proof. We define w^J as the solution to the following optimization problem:

 $\min \|w\|_1$, subject to $\mathbf{X}_{\text{train}}w = \epsilon_{\text{train}}$.

By definition, $\mathbf{X}_{\text{train}} w^{\text{BP}} = \epsilon_{\text{train}}$. Thus, we have $\|w^{\text{BP}}\|_1 \ge \|w^J\|_1$. To get a lower bound on $\|w^J\|_1$, we can directly use the result in Proposition 35 because the definitions of w^I and w^J are essentially the same⁶. We then have,

$$\|w^J\|_1 \ge \sqrt{1 + \frac{n}{9\ln p}} \|\epsilon_{\text{train}}\|_2 \ge \frac{1}{3}\sqrt{\frac{n}{\ln p}} \|\epsilon_{\text{train}}\|_2$$

with probability at least 1 - 3/n. The result of this proposition thus follows.

Next, we proceed to prove Proposition 4, i.e., the lower bound on $||w^{BP}||_2$. Because $||w^{BP}||_0 =$ $\|\hat{\beta}^{\text{BP}} - \beta\|_0 \leq \|\hat{\beta}^{\text{BP}}\|_0 + \|\beta\|_0 \leq n + s$, we then have the following lower bound on $\|w^{\text{BP}}\|_2$ assuming n > s,

$$\|w^{\mathsf{BP}}\|_{2} \ge \frac{\|w^{\mathsf{BP}}\|_{1}}{\sqrt{n+s}} \ge \frac{\|w^{\mathsf{BP}}\|_{1}}{\sqrt{2n}}.$$
(91)

Combining with Prop. 36, we have proved Prop. 4.

K.3 Tightness of the bounds on $||w^{BP}||_1$

As we discussed in the main body of the paper, our upper and lower bounds on $||w^{BP}||_2$ still have a significant gap. Interesting, our bounds on $||w^{BP}||_1$ are tight up to a constant factor, which may be of independent interest. To show this, we first derive the following upper bound on $||w^{BP}||_1$.

Proposition 37 (upper bound on $||w^{\text{BP}}||_1$). When $s \le \sqrt{\frac{n}{7168 \ln(16n)}}$, if $p \in [(16n)^4, \exp(\frac{n}{1792s^2})]$, then

$$\|w^{BP}\|_{1} \leq \left(4\sqrt{2} + \sqrt{\frac{1}{2\sqrt{7}}}\right)\sqrt{\frac{n}{\ln p}}\|\epsilon_{train}\|_{2},$$

with probability at least 1 - 6/p.

Proof. Following the proof of Theorem 2 in Appendix F, we can still get that Eq. (48), i.e.,

$$M \le 2\sqrt{7}\sqrt{\frac{\ln p}{n}}, \ \|w^I\|_1 \le \sqrt{\frac{2n}{\ln p}}\|\epsilon_{\text{train}}\|_2, \text{ and } K \ge 4,$$
(92)

hold with probability at least 1-6/p. Applying Eq. (92) and Proposition 5, we have, with probability at least 1 - 6/p,

$$\begin{split} \|w^{\mathbf{BP}}\|_{1} \leq 4\|w^{I}\|_{1} + \sqrt{\frac{1}{2\sqrt{7}}} \left(\frac{n}{\ln p}\right)^{1/4} \|\epsilon_{\text{train}}\|_{2} \\ \leq 4\sqrt{\frac{2n}{\ln p}} \|\epsilon_{\text{train}}\|_{2} + \sqrt{\frac{1}{2\sqrt{7}}} \left(\frac{n}{\ln p}\right)^{1/4} \|\epsilon_{\text{train}}\|_{2} \\ \leq \left(4\sqrt{2} + \sqrt{\frac{1}{2\sqrt{7}}}\right) \sqrt{\frac{n}{\ln p}} \|\epsilon_{\text{train}}\|_{2}, \end{split}$$

where the last inequality is because $\frac{n}{\ln p} > 1$, and therefore $\left(\frac{n}{\ln p}\right)^{1/2} \leq \left(\frac{n}{\ln p}\right)^{1/2}$.

⁶Notice that the proof of Proposition 35 does not require s > 0. Therefore, we can just let s = 0 so that w^{I} there becomes w^J .

Comparing with Prop. 36, we can see that our upper and lower bounds on $||w^{BP}||_1$ differ by at most a constant factor.

K.4 Proof of Proposition 35

To prove Proposition 35, we will prove a slightly stronger result in Proposition 38 given below. **Proposition 38.** When $(p - s) \le e^{(n-1)/16}/n$ and $n \ge 17$, the following holds.

$$\frac{\|w^I\|_1}{\|\epsilon_{train}\|_2} \ge \sqrt{1 + \frac{n-1}{4\ln n + 4\ln(p-s)}},\tag{93}$$

with probability at least 1 - 3/n.

To prove Proposition 38, we introduce a technical lemma first. Lemma 39. For any $x \in [0, 1)$, we have

$$\ln(1-x) \ge \frac{-x}{\sqrt{1-x}}.$$
(94)

Proof. Let

$$f(x) = \ln(1-x) + \frac{x}{\sqrt{1-x}}$$

Note that f(0) = 0. Thus, it suffices to show that $df(x)/dx \ge 0$ when $x \in [0, 1)$. Indeed, we have

$$\frac{df(x)}{dx} = \frac{-1}{1-x} + \frac{\sqrt{1-x} - x\frac{-1}{2\sqrt{1-x}}}{1-x}$$
$$= \frac{-\sqrt{1-x} + 1 - x + x/2}{(1-x)^{3/2}}$$
$$= \frac{2-x - 2\sqrt{1-x}}{2(1-x)^{3/2}}$$
$$= \frac{(1-\sqrt{1-x})^2}{2(1-x)^{3/2}}$$
$$\ge 0.$$

The result of this lemma thus follows.

We are now ready to prove Proposition 38.

Proof of Proposition 38: Because of Lemma 34, we only need to show that

$$\frac{\|\epsilon_{\text{train}}\|_2}{\mathbf{B}_{(1)}^T(-\epsilon_{\text{train}})} \ge \sqrt{1 + \frac{n-1}{4\ln n + 4\ln(p-s)}},$$

with probability at least 1 - 3/n. Similar to what we do in Appendix I.3, without loss of generality, we let $\epsilon_{\text{train}} = [-\|\epsilon_{\text{train}}\|_2 \ 0 \ \cdots \ 0]^T$. Thus,

$$\frac{\|\epsilon_{\text{train}}\|_2}{\mathbf{B}_{(1)}^T(-\epsilon_{\text{train}})} = \frac{1}{\max_i |\mathbf{A}_{i1}|}.$$

We uses the following two steps in order to get an upper bound of $1/\max_i |\mathbf{A}_{i1}|$. Step 1: estimate the distribution of $1/|\mathbf{A}_{i1}|$ for any $i \in \{1, \dots, p-s\}$. Step 2: utilizing the fact that all \mathbf{A}_{i1} 's are independent, we estimate $1/\max_i |\mathbf{A}_{i1}|$ base on the result in Step 1.

The Step 1 proceeds as following. For any $i \in \{1, \dots, p-s\}$ and any $k \ge 0$, we have

$$\Pr\left(\left\{\frac{1}{|\mathbf{A}_{i1}|} \ge k\right\}\right)$$
$$= \Pr\left(\left\{(\mathbf{A}'_{i1})^2 \le \frac{\sum_{j=2}^n (\mathbf{A}'_{ij})^2}{k^2 - 1}\right\}\right) \text{ (by Eq. (67))}.$$

Therefore, for any m > 0, we have

$$\Pr\left(\left\{\frac{1}{|\mathbf{A}_{i1}|} \ge k\right\}\right)$$

$$\ge \Pr\left(\left\{(\mathbf{A}'_{ij})^2 \le \frac{n-1-2\sqrt{(n-1)m}}{k^2-1}\right\}\right)$$

$$\cdot \Pr\left(\left\{\sum_{j=2}^{n} (\mathbf{A}'_{ij})^2 > n-1-2\sqrt{(n-1)m}\right\}\right) \text{ (because all } \mathbf{A}'_{ij}\text{ 's are independent)}$$

$$\ge \left(1-2\Phi^c\left(\sqrt{\frac{n-1-2\sqrt{(n-1)m}}{k^2-1}}\right)\right)$$

$$\cdot (1-e^{-m}) \text{ (by Lemma 11).}$$
(95)

Let $\boldsymbol{m}=(n-1)/16$ and define

$$t := \sqrt{\frac{(n-1)/2}{k^2 - 1}}.$$
(96)

We have

$$\sqrt{\frac{n-1-2\sqrt{(n-1)m}}{k^2-1}} = t.$$
(97)

Substituting Eq. (97) and m = (n-1)/16 to Eq. (95), we have

$$\begin{aligned} &\Pr\left(\left\{\frac{1}{|\mathbf{A}_{i1}|} \ge k\right\}\right) \ge \left(1 - e^{-(n-1)/16}\right) (1 - 2\Phi^c(t)) \\ &\ge \left(1 - e^{-(n-1)/16}\right) \left(1 - \frac{2\sqrt{2/\pi}e^{-t^2/2}}{t + \sqrt{t^2 + \frac{8}{\pi}}}\right) \text{(by Lemma 24)} \\ &\ge \left(1 - e^{-(n-1)/16}\right) \left(1 - e^{-t^2/2}\right) \text{ (since } t \ge 0 \implies t + \sqrt{t^2 + 8/\pi} \ge 2\sqrt{2/\pi}\text{)}. \end{aligned}$$

Now, let k take the value of the RHS of Eq. (93), i.e.,

$$k = \sqrt{1 + \frac{n-1}{4\ln n + 4\ln(p-s)}}.$$

By Eq. (96), we have

$$\begin{split} t^2 =& \frac{(n-1)/2}{k^2 - 1} \\ =& \frac{(n-1)/2}{\left(\sqrt{1 + \frac{n-1}{4\ln n + 4\ln(p-s)}}\right)^2 - 1} \text{ (substituting the value of } k)} \\ =& 2\ln n + 2\ln(p-s), \end{split}$$

which implies that

$$e^{-t^2/2} = \frac{1}{n(p-s)}.$$

Thus, we have

$$\Pr\left(\left\{\frac{1}{|\mathbf{A}_{i1}|} \ge k\right\}\right) \ge \left(1 - e^{-(n-1)/16}\right) \left(1 - \frac{1}{n(p-s)}\right).$$
(98)

Next, in Step 2, we use Eq. (98) to estimate $1/\max_i |\mathbf{A}_{i1}|$. Since all \mathbf{A}_{i1} 's are independent, we have

$$\begin{aligned} &\Pr\left(\left\{\frac{1}{\max_{i}|\mathbf{A}_{i1}|} \ge k\right\}\right) \\ &= \prod_{i=1}^{p-s} \Pr\left(\left\{\frac{1}{|\mathbf{A}_{i1}|} \ge k\right\}\right) \text{ (since all } \mathbf{A}_{i1} \text{ are independent)} \\ &\ge \left(\left(1 - e^{-(n-1)/16}\right) \left(1 - \frac{1}{n(p-s)}\right)\right)^{p-s} \text{ (by Eq. (98))} \\ &= \exp\left(\left(p-s\right) \ln(1 - e^{-(n-1)/16})\right) \\ &\cdot \exp\left(\left(p-s\right) \ln(1 - \frac{1}{n(p-s)})\right) \\ &\ge \exp\left(-\frac{(p-s)e^{-(n-1)/16}}{\sqrt{1 - e^{-(n-1)/16}}}\right) \exp\left(\left(p-s\right) \frac{-\frac{1}{n(p-s)}}{\sqrt{1 - \frac{1}{n(p-s)}}}\right) \end{aligned}$$

(by Lemma 39)

$$= \exp\left(-\frac{(p-s)e^{-(n-1)/16}}{\sqrt{1-e^{-(n-1)/16}}}\right) \exp\left(\frac{-1}{n\sqrt{1-\frac{1}{n(p-s)}}}\right)$$
$$\ge \left(1 - \frac{(p-s)e^{-(n-1)/16}}{\sqrt{1-e^{-(n-1)/16}}}\right) \left(1 - \frac{1}{n\sqrt{1-\frac{1}{n(p-s)}}}\right)$$
(because $e^x \ge 1+x$)

$$\geq \left(1 - \frac{1}{n\sqrt{1 - e^{-(n-1)/16}}}\right) \left(1 - \frac{1}{n\sqrt{1 - 1/17}}\right)$$
(based on the commution of the properties i.e.

(based on the assumption of the proposition, i.e., $p - s \le e^{(n-1)/16}/n$ and $n(p-s) \ge n \ge 17$)

$$\geq \left(1 - \frac{1}{n\sqrt{1 - 1/e}}\right) \left(1 - \frac{1}{n\sqrt{1 - 1/17}}\right) \text{ (because } n \geq 17\text{)}$$

$$= 1 - \frac{1}{n\sqrt{1 - 1/e}} - \frac{1}{n\sqrt{1 - 1/17}} + \frac{1}{n\sqrt{1 - 1/e}} \frac{1}{n\sqrt{1 - 1/17}}$$

$$\geq 1 - \frac{2}{\sqrt{1 - 1/e}} \cdot \frac{1}{n} \text{ (because } 17 > e\text{)}$$

$$\geq 1 - 3/n \text{ (because } e \geq 9/5\text{)}.$$

The result of this proposition thus follows.

Finally, we use the following lemma to simplify the expression in Proposition 38. The result of Proposition 35 thus follows.

Lemma 40. If $n \ge 17$, then

$$\sqrt{1 + \frac{n-1}{4\ln p + 4\ln(p-s)}} \ge \sqrt{1 + \frac{n}{9\ln p}}.$$

Proof. Because $n \ge 17$, we have

$$\frac{n-1}{n} = 1 - \frac{1}{n} \ge 1 - \frac{1}{17} \ge \frac{8}{9}.$$

Therefore, we have

$$\frac{n-1}{n} \ge \frac{4}{9} + \frac{4}{9}$$

$$\implies \frac{n-1}{n} \ge \frac{4\ln p}{9\ln p} + \frac{4\ln(p-s)}{9\ln p}$$

$$\implies \frac{n-1}{n} \ge \frac{4\ln p + 4\ln(p-s)}{9\ln p}$$

$$\implies \frac{n-1}{4\ln p + 4\ln(p-s)} \ge \frac{n}{9\ln p}$$

$$\implies \sqrt{1 + \frac{n-1}{4\ln p + 4\ln(p-s)}} \ge \sqrt{1 + \frac{n}{9\ln p}}.$$

	I	