NLocalSAT: Boosting Local Search with Solution Prediction

Wenjie Zhang¹, Zeyu Sun¹, Qihao Zhu¹, Ge Li¹, Shaowei Cai², Yingfei Xiong¹ and Lu Zhang¹

¹Key Laboratory of High Confidence Software Technologies (Peking University), MoE; Software Institute, Department of Computer Science and Technology, Peking University; ²State Key Laboratory of Computer Science, Institute of Software; Chinese Academy of Sciences; School of Computer Science and Technology, University of Chinese Academy of Sciences; {zhang_wen_jie,szy_,zhuqh,lige,xiongyf,zhanglucs}@pku.edu.cn, caisw@ios.ac.cn

Abstract

The boolean satisfiability problem is a famous NPcomplete problem in computer science. An effective way for this problem is the stochastic local search (SLS). However, in this method, the initialization is assigned in a random manner, which impacts the effectiveness of SLS solvers. To address this problem, we propose NLocalSAT. NLocalSAT combines SLS with a solution prediction model, which boosts SLS by changing initialization assignments with a neural network. We evaluated NLocalSAT on five SLS solvers (CCAnr, Sparrow, CPSparrow, YalSAT, and probSAT) with problems in the random track of SAT Competition 2018. The experimental results show that solvers with NLocalSAT achieve $27\% \sim 62\%$ improvement over the original SLS solvers.

1 Introduction

Boolean satisfiability (also referred to as propositional satisfiability and abbreviated as SAT) is the problem to determine whether there exists a set of assignments for a given boolean formula to make the formula evaluate to true. SAT is widely used in solving combinatorial problems, which are generated from various applications, such as program analysis [Harris *et al.*, 2010], program verification [Leino, 2010], and scheduling [Kasi and Sarma, 2013]. These applications first reduce the target problem into a SAT formula and then find a solution using a SAT solver. However, the SAT problem has proven to be NP-complete [Cook, 1971], which means that algorithms for solving SAT problems may need exponential time in the worst case. Therefore, many techniques have been proposed to increase the efficiency of the search process of SAT solvers.

The state-of-the-art SAT solvers can be divided into two categories, CDCL (Conflict Driven Clause Learning) solvers and SLS (Stochastic Local Search) solvers. CDCL solvers are based on the deep backtracking search, which assigns one variable each time and backtracks when a conflict occurs. On the other hand, SLS solvers initialize an assignment for all variables and then find a solution by constantly flipping the assignment of variables to optimize some score.

Over the last few years, artificial neural networks have been widely used in many problems [Edwards and Xie, 2016; Selsam and Bjørner, 2019]. A neural network is a machine learning model with a large number of parameters. Neural networks have been used on many data structures, such as sequences [Mikolov *et al.*, 2010], images [Simonyan and Zisserman, 2015], and graphs [Edwards and Xie, 2016]. The graph convolutional network (GCN) [Edwards and Xie, 2016] is a neural network model on graph structures, which extracts both structural information and information on nodes in a graph. GCN performs well on many tasks on graphs.

There have been some studies on solving SAT problems with neural networks. Some of them use end-to-end neural networks to solve SAT problems directly as the outputs of the neural networks, while others use neural network predictions to boost CDCL solvers. Selsam et al. proposed an end-to-end neural network model to predict whether a SAT problem is satisfiable [Selsam *et al.*, 2019] in 2019. Later, Selsam et al. modified NeuroSAT to NeuroCore [Selsam and Bjørner, 2019]. NeuroCore guides CDCL solvers with unsat-core predictions which are computed every certain interval in the neural network on GPUs. CDCL solvers with NeuroCore solve 6%-11% more problems than the original.

In this paper, we propose *NLocalSAT*, which is the first method that uses a neural network to boost SLS solvers and the first off-line method to boost SAT solvers with neural networks. Different from NeuroCore which induces large overhead to CDCL by an on-line prediction¹, *NLocalSAT* uses the prediction in an off-line way. In this method, the neural network is computed only once for each SAT problem.

In our proposed method, we first train a neural network to predict the solution space of a SAT problem. Then, we combine SLS solvers with the neural network by modifying the solvers' initialization assignments under the guidance of the output of the neural network. Such combination induces limited overhead, and it can easily be applied to SLS solvers. Furthermore, we evaluated SLS solvers, and *NLocalSAT* solves $27\% \sim 62\%$ more problems than the original SLS solvers. Such experimental results show the effectiveness of *NLocalSAT*.

Contributions (1) We train a neural network to predict the solution of a SAT problem. (2) We propose a method to boost SLS solvers by modifying its initialization of assignments

¹The on-line prediction means to predict every certain interval in CDCL.

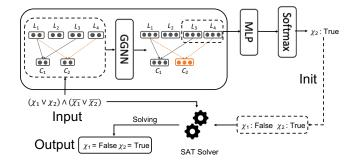


Figure 1: The overview of our model, NLocalSAT.

with the guidance of predictions of the neural network. (3) To the best of our knowledge, we are the first to combine the SLS with a neural network model and we are the first to propose an off-line method to boost SAT solvers with a neural network.

2 Approach

Figure 1 shows an overview of our model, *NLocalSAT*. Our model combines a neural network and an SLS solver. Given a satisfiable input formula, the neural network is to output a candidate solution and the solver is to find a final solution with the guidance of the neural network. For an input formula, we first transfer it into a formula graph, which is further fed to a graph-based neural network for extracting features. Then, different from previous works, where the neural network is to predict the satisfiability of the whole problem in NeuroSAT and to predict whether the variable is in the unsatcore in NeuroCore, the neural network in *NLocalSAT* outputs a candidate solution for the formula by a multi-layer perceptron after the neural network. We use this candidate solution to initialize the assignments of an SLS SAT solver to guide the search process.

2.1 Formula Graph

To take the structural information of an input formula into consideration, we first transfer it into a formula graph. A general boolean formula can be any expressions consisting of variables, conjunctions, disjunctions, negations, and constants. All boolean formulas can be reduced into an equisatisfiable conjunctive normal form (CNF) with linear length in linear time [Tseitin, 1983]. In a CNF, a SAT problem is a conjunction of clauses $C_1 \wedge C_2 \wedge \cdots \wedge C_n$. Each clause is a disjunction of literals (i.e., variables and negated variables) $C_i = L_{i1} \lor L_{i2} \lor \cdots \lor L_{in}$, where $L_{ij} = x_k$ or $L_{ij} = \neg x_k$. In this paper, we assume that all SAT problems are in CNFs. A SAT problem S in the CNF can be seen as a bipartite graph G = (C, L, E), where C (clause set of S) and L (literal set of S) are the node sets of G and E is the edge set of G. (c, l)is in E if and only if the literal l is in the clause c. A is the adjacent matrix of the bipartile graph G. The element A_{ij} of the adjacent matrix equals to one when there is an edge between node i and node j, otherwise 0. For example, $(x_1 \lor x_2) \land \neg (x_1 \land x_3)$ is a boolean formula. This boolean formula can be converted into $(x_1 \lor x_2) \land (\neg x_1 \lor \neg x_3)$ in the




Figure 2: The bipartite graph representation for the CNF formula.

conjunctive normal form. The bipartite graph for this problem is shown in Figure 2. The adjacency matrix for this graph is

$$A = \begin{pmatrix} 1 & 0 & 1 & 0 & 0 & 0 \\ 0 & 1 & 0 & 0 & 0 & 1 \end{pmatrix}.$$

2.2 Graph-Based Neural Network

The graph-based neural network aims to predict the candidate solution for a SAT problem. The network consists of a gated graph convolutional network to extract structural information about the graph and a two-layer perceptron to predict the solution.

Gated Graph Convolutional Network

Inspired by NeuroSAT [Selsam *et al.*, 2019], we use a similar gated graph convolutional network (GGCN) to extract features of variables. The gated graph convolutional network (GGCN) takes the adjacency matrix as the input and outputs the features of each variable extracted from the graph.

In a SAT problem, the satisfiability is not influenced by the names of clauses and literals (e.g., the satisfiability of two formulas $(x_1 \vee x_2)$, $(x_3 \vee x_4)$). To use this property, for an input formula graph G, we initialize each clause $c_i \in G$ as a vector $\mathbf{c}^{(\text{init})} \in \mathbb{R}^d$, each literal $l_i \in G$ as another vector $\mathbf{l}^{(\text{init})} \in \mathbb{R}^d$, where d is the embedding size and d is set to 64 in this paper. These vectors are further fed to GGCN to extract structural information in the graph.

Each iteration of GGCN is an update for the vectors of these nodes where each node updates its vector by taking its neighbors' information (vectors). Formally, at the t-th iteration, the detailed computations for clause c and literal l are represented by

$$c_t = \text{LSTMCell}(c_{t-1}, \sum_{l' \in G} \tilde{A}_{cl'} l'_{t-1})$$
 (1)

$$\boldsymbol{l}_{t} = \text{LSTMCell}(\boldsymbol{l}_{t-1}, \sum_{c' \in G} \tilde{A}_{c'l} \boldsymbol{c}'_{t} + \neg \boldsymbol{l}_{t-1})$$
 (2)

Here, \dot{A} is a normalized adjacency matrix for the graph (the detailed computation is presented in Equation 3). l_t' and c_t' denote the vector of the literal l' and clause c' at the t-th iteration. $\neg l_t$ is the vector of negated literal of l at the t-th iteration. $c_0 = c_0' = e^{(\text{init})}$, $l_0 = l_0' = l^{(\text{init})}$. The LSTMCell is a long short-term memory (LSTM) unit with layer normalization.

We use normalization in convolution to improve scalability. Because in a SAT problem, there can be any number of nodes adjacent to one, so if we simply add all vectors together, the summation is unbounded. We use symmetrical normalization

$$\tilde{A} = S_1^{-1/2} A S_2^{-1/2},\tag{3}$$

where S_1 and S_2 are the diagonal matrices with summation of A in columns and rows. In the implementation, a small number (10^{-6}) is added to the diagonal elements of S_1 and S_2 to avoid division by zero.

We apply the GGCN layer of 16 iterations on the initial value and get a vector containing structural information about each literal. Then, the two vectors for a literal and its negation are concatenated for each variable.

Two-layer Perceptron

After applying GGCN, vectors of nodes contain structural information of literals. A two-layer perceptron MLP with hidden 512 size is applied on the vector for each variable to extract classification information from the structural information. Through a softmax function, we get the probability for the variable to be true.

$$P(v = \text{FALSE}), P(v = \text{TRUE})$$

$$= \operatorname{softmax} \{ \mathbf{W}_2 \text{ ReLU} [\mathbf{W}_1(\mathbf{l}_v : \mathbf{l}_{\neg v}) + \mathbf{b}_1] + \mathbf{b}_2 \},$$
(4)

where W_1, W_2, b_1, b_2 are weights and biases for the two perceptrons and the colon indicates the connection of two vectors.

Loss Function

Our model is trained by minimizing the cross-entropy loss against the ground truth. For the predicted variables $\langle v_1, v_2 \cdots, v_n \rangle$, where n denotes the number of variables, the cross-entropy loss is computed as

$$Loss = -\sum_{i=1}^{n} [g(v_i) \log(P(v = \text{TRUE})) + (1 - g(v_i)) \log(P(v = \text{FALSE}))],$$
(5)

where $g(v_i)$ denotes the ground truth of v_i .

2.3 Training Data

The goal of our network is to predict the solution to the SAT problem, so we should generate training data for SAT problems with solution labeling. Due to the scarcity of SAT Competition data, using additionally generated small SAT instances could help provide thorough training. We generate two training datasets and train our model in order. Our model is first pretrained with a large number of generated small SAT instances. We generate tens of millions of small SAT instances with solution labeling because these small problems are easy to solve. Such large amounts of data can make the training process more effective and avoid overfitting. These small instances can help our network better learn structural information. Then, our model is fine-tuned on a dataset generated from SAT Competitions. By finely tuning on the dataset from SAT Competition instances, our model can learn specific information in the field and learn to predict the solution on large instances.

Small Generated Instances

We generate small instances containing 10 to 20 variables by a random generator. The number of clauses is 2 to 6 times the number of variables. Each clause contains 3 variables with the probability of 0.8 and 2 variables with the probability of

0.2. Each clause is generated randomly by randomly selecting variables or negated variables from the problem.

After the generation of problems, we solve these problems with a complete backtracking solver. We drop those unsatisfied problems because our model only learns to predict the solution of a satisfiable SAT problem. However, there can be more than one solution for a specific SAT instance, which can confuse the neural network. We depend on the solution space to tackle this problem. The solver maintains a counter for each variable and each negated variable. In the solving process, the solver explores all solutions instead of stopping after one specific solution. When the solver finds a solution, the counters of literals in the solution will increase by 1. When the whole search process finishes, the solver reports for each variable whether the variable itself or its negated form appears more in the solutions. If the variable itself appears more, we label this variable as 1. If the negated variable appears more, we label this variable as 0. We use this value as training labeling for the variable.

After data generation, we pretrain *NLocalSAT* on these small instances. In the implementation, small data instances have higher overhead during model training, so we combine several instances into one larger batch. Since our model is independent of the order of variables, we can simply combine two or more instances via concatenating edges and labels of these instances.

SAT Competition Instances

To train our model on larger instances, we generate training data from SAT problems in random tracks of SAT Competitions. We use a SAT solver to get one solution for each problem. Problems that are not solved by the solver will be removed. We then use the solution as labeling in the training data.

Training on GPU requires more memory than evaluation. So, if the problem is too large to fit in the memory of our GPU during training, we will cut these problems into smaller ones. Let us denote the largest number of variables that can fit into the memory of our GPU as N_L . For every large instance, we first get a solution S_0 with a SAT solver. Then, we sample N_L variables X_0 from all variables. For one clause c in the original SAT problem, if c contains no literals from X_0 , the clause is removed. If c is not satisfied on c after removing literals that are not from c0, the clause is also removed. Clauses with only one literal are also removed to prevent the problem from being too easy. Otherwise, the clause c remains in the problem. If the sampling generates a problem with too few clauses, the problem is removed because this will lead to too many solutions.

2.4 Combination with Local Search

Stochastic local search algorithms can be considered as an optimization process. The solver flips the assignments of variables to maximize some total score. For example, we can use the number of clauses that evaluate to true as the score. When the score reaches the number of clauses, the problem is solved. Algorithm 1 shows a general algorithm in a local search solver.

Algorithm 1 A general algorithm for stochastic local search solvers

```
Data: SAT problem P

while End condition not reached do

S \leftarrow initialize assignment randomly;

while Restart condition not reached do

if P evaluate to true under S then

Return S;

end if

l \leftarrow Select a variable by some heuristics;

Flip(S, l);

end while

end while
```

In SLS solvers, it is not counter-intuitive that the initial assignment has a great impact on whether it can quickly find a solution, because there can be many local minima in the problem and badly initialized assignments near a local optimum can cause the SLS solvers to get stuck. Intuitively, the closer to the solution of the problem, the less likely it is to encounter local minima. In order to avoid falling into the local optimum, these solvers restart the searching process by reassigning new random values to variables after a period of time without a score increase. However, most of the existing SLS solvers initialize assignments in a random manner. Random generation of initial values can explore more space for the SAT problem. However, if the distance between initial values and solution values is too large, the solver is more likely to fall into a local optimum.

We propose a new initialization method using the output of our neural network. Before starting the solver, we run our neural network to predict a solution. We replace the initialization function with our neural initialization, where, instead of randomly generating 0 or 1, the function assigns the predicted values to a variable with a probability of p_0 and assigns the negation of the predicted value with a probability of $1-p_0$. This neural-initialization function keeps the assignment with a probability of p_0 to explore near the candidate solution and explores new solution space with a probability of $1 - p_0$ in case that the neural networks' prediction is wrong. The initialization process is shown in Algorithm 2. Algorithm 3 shows the architecture of our modified SLS solvers. Note that our neural network model is executed only once for one SAT problem. Though the cost of computing a neural network is high, the cost of calling a neural network only once is acceptable, which consumes 0.1 seconds to tens of seconds depending on the size of the problem.

3 Experiments

3.1 Datasets

Our model was trained on a dataset with generated problems with small SAT instances (denoted as $Dataset_{small}$) and a dataset with problems in random tracks of SAT Competitions in 2012, 2013, 2014, 2016, 2017 (denoted as $Dataset_{comp}$) (The competition of SAT in 2015 was called SAT Race 2015. There was no random track in SAT Race 2015). Our model was evaluated on problems in the random track of SAT Com-

Algorithm 2 Initialization of variables using neural network values

Data: Probability p_0 , Assignment of variables assignment, Neural network predictions N

```
\begin{array}{l} \textbf{for } i < \text{number of variables do} \\ \textbf{if } \mathrm{rand}() < p_0 \textbf{ then} \\ \text{assignment}[i] \leftarrow N[i] \\ \textbf{else} \\ \text{assignment}[i] \leftarrow \neg N[i] \\ \textbf{end if} \\ \textbf{end for} \end{array}
```

petition in 2018 (denoted as $Dataset_{eval}$) with 255 SAT instances in total. We found that there are several duplicate problems in 2018 and previous years, so we removed them from the training and validation datasets to ensure problems in the $Dataset_{eval}$ are generated with different random seeds with those in $Dataset_{comp}$. So, it's almost impossible to have isomorphic problems between these two datasets. However, there will be some similar substructures between the training set and the test set, so that neural networks can predict by learning these substructures.

The $Dataset_{comp}$ and the $Dataset_{eval}$ both contain two categories of problems, i.e., uniformly generated random SAT problems (denoted as Uniform) [Heule, 2018] and hard SAT problems generated with a predefined solution (denoted as Predefined) [Balyo and Chrpa, 2018].

3.2 Pretraining

In $Dataset_{small}$, we generated about 2.5×10^7 small problems and combined them into about 4×10^5 batches with about ten thousand variables each as our pretraining dataset. We generated 200 batches in the same approach with different random seeds as validation data during pretraining.

We trained our model to converge using the ADAM [Kingma and Ba, 2015] optimizer with its default parameters by minimizing the cross-entropy of predicted values and label values on $Dataset_{small}$. After pretraining, the precision on the validation dataset is 98%, i.e., the network can predict correctly 98% of variables

Algorithm 3 A general algorithm for stochastic local search solvers with *NLocalSAT* (The underlined code is the different part from the original solvers)

```
Data: SAT problem P
N \leftarrow \text{predicting solution of } P \text{ by } NLocalSAT;}
\text{while } \text{End condition not reached do}
S \leftarrow \text{initialize assignment with } N;
\text{while } \text{Restart condition not reached do}
\text{if } P \text{ evaluate to true under } S \text{ then}
\text{Return } S;
\text{end if}
l \leftarrow \text{Select a variable by some heuristics;}
\text{Flip}(S, l);
\text{end while}
\text{end while}
```

whose solution space is larger on these small SAT problems.

3.3 Training

We used $Dataset_{comp}$ as the training dataset and the validation dataset. We loaded the pretrained model and continued to train with the same optimizer and loss function. After training, the precision on the validation dataset is 95%.

3.4 Evaluation

We tested our proposed method on five recent SLS solvers, i.e., CCAnr [Cai et al., 2015], Sparrow [Balint and Fröhlich, 2010], CPSparrow, YalSAT[Biere, 2016], probSAT[Balint and Schöning, 2014]. These solvers have performed very well among SLS solvers on random tracks of SAT Competitions in recent years. CCAnr is an SLS solver proposed in 2015 to capture structural information on SAT problems. CCAnr is a variant of CCASat [Cai and Su, 2013]. CCAnr performs better on all tracks of SAT Competitions than CCASat. Sparrow is a clause weighting SLS solver. CPSparrow is a combination of Sparrow and a preprocessor Coprocessor [Balint and Manthey, 2013]. CPSparrow is the best pure SLS solver in the random track of SAT Competition 2018. YalSAT is the champion of the random track of SAT Competition 2017.

Due to the strong randomness of SLS solvers, the experiments for SLS solvers were performed three times with three different random seeds and then aggregated the results.

We evaluated these original solvers and those modified with *NLocalSAT* on *Dataset*_{eval}. We also evaluated three other solvers MapleLCMDistChronoBT [Ryvchin and Nadel, 2018], gluHack, and Sparrow2Riss [Balint and Manthey, 2018] under the same set. MapleLCMDistChronoBT and Sparrow2Riss are the champions of SAT Competition 2018 in the main track and the random track. gluHack is the best CDCL solver of SAT Competition 2018 in the random track. MapleLCMDistChronoBT is a CDCL solver with recently proposed techniques to improve performance such as chronological backtracking [Nadel and Ryvchin, 2018], learned clause minimization [Luo *et al.*, 2017], and so on. Sparrow2Riss is a combination of Coprocessor, Sparrow, and a CDCL solver Riss.

We set up a timeout limit to 1000 seconds. Solvers failed to find a solution within the time limit will be killed immediately. Our experiments were performed on a work station with an Intel Xeon E5-2620 CPU and a TITAN RTX GPU. During our experiment, the time for initialization of the GPU environment was ignored but the time of the GPU computation was included in the total time.

4 Results

4.1 Number of Problems Solved

Table 1 shows the number of problems solved in 1000 seconds time limit. Each row represents a tested solver. The experiments of SLS solvers are performed three times to reduce the randomness of results. Each number in the rows of SLS solvers is the average and the standard deviation of results in the three experiments. Each column in the table represents a category of problems in the dataset. The number in

Table 1: Number of problems solved in time limit by different solvers. (Mean values and standard deviations of results with three different random seeds)

Solver	Predefined(165)	Uniform(90)	Total(255)
CCAnr	107.3 ± 1.2	18.0 ± 0.8	125.3 ± 1.2
CCAnr with NLocalSAT	165.0 ± 0.0	12.7 ± 0.9	177.7 ± 0.9
Sparrow	126.7 ± 0.5	23.7 ± 1.7	150.3 ± 1.2
Sparrow with <i>NLocalSAT</i>	165.0 ± 0.0	31.0 ± 0.8	196.0 ± 0.8
CPSparrow	128.0 ± 0.8	27.0 ± 1.6	155.0 ± 1.4
CPSparrow with <i>NLocalSAT</i>	165.0 ± 0.0	32.0 ± 0.8	197.0 ± 0.8
YalSAT	75.0 ± 0.0	49.5 ± 1.5	124.5 ± 1.5
YalSAT with <i>NLocalSAT</i>	165.0 ± 0.0	37.3 ± 0.9	202.3 ± 0.9
probSAT	75.7 ± 0.5	51.0 ± 0.0	126.7 ± 0.5
probSAT with <i>NLocalSAT</i>	165.0 ± 0.0	40.7 ± 1.2	205.7 \pm 1.2
Sparrow2Riss	165	23	188
gluHack	165	0	165
MapleLCMDistBT	165	0	165

parentheses indicates the total number of problems in the category. $Dataset_{eval}$ contains unsatisfiable problems [Heule, 2018]. However, no solvers reported unsatisfiability on any problems within the time limit. So, the solved problems in Table 1 are all satisfiable ones.

The experimental result shows that solvers with NLocal-SAT solve more problems than the original ones. CCAnr, Sparrow, CPSparrow, YalSAT, and probSAT with NLocal-SAT solve respectively 41%, 30%, and 27%, 62%, and 62% more problems than the original solvers. This improvement has been shown in *Predefined* problems and in *Uniform* problems on Sparrow and CPSparrow. Sparrow with NLocalSAT and CPSparrow with *NLocalSAT* solve more problems than all other solvers including the champions on SAT Competition 2018. Sparrow2Riss is a combination of a preprocessor, an SLS solver, and a CDCL solver, thus showing good performance, but the SLS solvers with NLocalSAT still outperforms Sparrow2Riss. CDCL solvers perform well on Predefined problems and NLocalSAT can help to improve performance particularly on this category, from which we can conclude that *NLocalSAT* can improve particularly on those problems, on which CDCL solvers perform well. NLocalSAT may capture some structural information to boost SLS solvers on these problems.

4.2 Time of Solving Problems

Figure 3 shows the relationship between the number of problems solved and time consumption comparing solvers with *NLocalSAT* and without *NLocalSAT*. In this figure, we can see that some simple problems which are solved within 1 second with the original solver need more solving time with *NLocalSAT* than the original solver. This is because the neural network computation takes a certain amount of time before the solver starts and this time is especially noticeable for simple problems. But on hard problems, our modifications can improve the solver significantly.

Table 2 compares the average running time with the timeout penalty (PAR-2) between different solvers. The PAR-2 running time of problems that are not solved by the solver in the time limit is twice of the time limit (i.e., 2000 seconds in our experiments). The PAR-2 score was used in previous

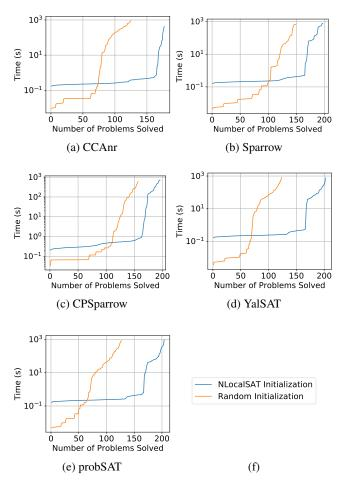


Figure 3: Cactus plots comparing *NLocalSAT* initialization with random initialization over CCAnr, Sparrow, and CPSparrow.

SAT Competitions. Values in this table show that solvers with *NLocalSAT* are slightly slower on easy problems but much faster on hard problems, particularly, on *Predefined*. Solvers with *NLocalSAT* can find a solution faster than those without *NLocalSAT* on most problems, i.e., solvers with *NLocalSAT* are more effective than the original ones.

5 Related Work

Recently, several studies have investigated how to make use of neural networks in solving NP-complete constraint problems. There are two categories of methods to solve NP-complete problems using neural networks. The first category of methods is end-to-end approaches using end-to-end neural networks to solve problems, i.e., given the problem as an input, the neural network outputs the solution directly. In these methods, the neural network can learn to solve the problem itself [Amizadeh *et al.*, 2019; Galassi *et al.*, 2018; Selsam *et al.*, 2019; Xu *et al.*, 2018; Prates *et al.*, 2019]. However, due to the accuracy and structural limitations of neural networks, the end-to-end methods can only solve small problems. The other category of methods is heuristic methods that treat neural networks as heuristics [Balunovic *et al.*, 2018;

Table 2: Average running time with timeout penalty comparing different solvers. (Mean values and standard deviations of results with three different random seeds)

Solver	Predefined(165)	Uniform(90)	Total(255)
CCAnr	747 ± 15	1644 ± 11	1063 ± 7 ${f 613 \pm 5}$
CCAnr with NLocalSAT	0.30 ± 0.00	1736 ± 16	
Sparrow	472 ± 7	1531 ± 24	846 ± 3 487 ± 3
Sparrow with <i>NLocalSAT</i>	0.26 ± 0.00	1379 ± 9	
CPSparrow	457 ± 11	1454 ± 38	809 ± 13 $\mathbf{489 \pm 3}$
CPSparrow with <i>NLocalSAT</i>	0.35 ± 0.06	1385 ± 9	
YalSAT	1095 ± 3	962 ± 33	1048 ± 9
YalSAT with <i>NLocalSAT</i>	0.26 ± 0.00	1226 ± 23	433 \pm 8
probSAT	1086 ± 5	928 ± 3	1030 ± 3 408 ± 9
probSAT with NLocalSAT	0.26 ± 0.00	1155 ± 26	
Sparrow2Riss	107.7	1560	620
gluHack	15.0	2000	715
MapleLCMDistBT	8.8	2000	711

Li et al., 2018; Selsam and Bjørner, 2019]. Among these methods, traditional solvers work with neural networks together. Neural networks generate some predictions, and the solvers will use these predictions as heuristics to solve the problem. Constraints in the problems can be maintained in the solver, so these methods can solve large-scale problems. Our proposed method (i.e., NLocalSAT) belongs to the second category, heuristic methods, so NLocalSAT can be used for larger instances than those end-to-end methods. Balunovic et al. [Balunovic et al., 2018] proposed a method to learn a strategy for Z3, which greatly improves the efficiency of Z3. Li et al. [Li et al., 2018] proposed a model on solving maximal independent set problems with a tree search algorithm. NeuroCore [Selsam and Bjørner, 2019] is a method to improve CDCL solvers with predictions of unsat-cores. None of these methods is used to boost stochastic local search solvers with solution predictions and none of these is an offline method to boost SAT solvers. The training data used in NLocalSAT are solutions of problems or solution space distribution of problems, which is also different from previous works, where NeuroSAT uses the satisfiability of problems and NeuroCore uses unsat-core predictions.

6 Conclusion and Future Work

This paper explores a novel perspective of combining SLS with a solution prediction model. We propose *NLocalSAT* to boost SLS solvers. Experimental results show that *NLocalSAT* significantly increases the number of problems solved and decreases the solving time for hard problems. In particular, Sparrow and CPSparrow with our proposed *NLocalSAT* perform better than state-of-the-art CDCL, SLS, and hybrid solvers on the random track of SAT Competition 2018.

NLocalSAT can boost SLS SAT solvers effectively. With this learning-based method, we may build a domain-specific SAT solver without expertise in the domain by training *NLocalSAT* with SAT instances from the domain. It is also interesting to further explore building domain-specific solvers with *NLocalSAT*.

References

- [Amizadeh *et al.*, 2019] Saeed Amizadeh, Sergiy Matusevych, and Markus Weimer. Learning to solve circuit-sat: An unsupervised differentiable approach. In *ICLR*, 2019.
- [Balint and Fröhlich, 2010] Adrian Balint and Andreas Fröhlich. Improving stochastic local search for SAT with a new probability distribution. In *SAT*, 2010.
- [Balint and Manthey, 2013] Adrian Balint and Norbert Manthey. Boosting the performance of SLS and CDCL solvers by preprocessor tuning. In *POS*, 2013.
- [Balint and Manthey, 2018] Adrian Balint and Norbert Manthey. Sparrowtoriss. *Proceedings of SAT Competition* 2018, 2018.
- [Balint and Schöning, 2014] Adrian Balint and Uwe Schöning. probsat. *Proceedings of SAT Competition* 2018, 2014.
- [Balunovic et al., 2018] Mislav Balunovic, Pavol Bielik, and Martin T. Vechev. Learning to solve SMT formulas. In NeurIPS, 2018.
- [Balyo and Chrpa, 2018] Tomás Balyo and Lukás Chrpa. Using algorithm configuration tools to generate hard SAT benchmarks. In *SOCS*, 2018.
- [Biere, 2016] Armin Biere. Splatz, lingeling, plingeling, treengeling, yalsat entering the sat competition 2016. *Proceedings of SAT Competition 2016*, 2016.
- [Cai and Su, 2013] Shaowei Cai and Kaile Su. Local search for boolean satisfiability with configuration checking and subscore. *Artif. Intell.*, 204, 2013.
- [Cai *et al.*, 2015] Shaowei Cai, Chuan Luo, and Kaile Su. Ccanr: A configuration checking based local search solver for non-random satisfiability. In *SAT*, 2015.
- [Cook, 1971] Stephen A. Cook. The complexity of theoremproving procedures. In *Proceedings of the 3rd Annual ACM Symposium on Theory of Computing*, 1971.
- [Edwards and Xie, 2016] Michael Edwards and Xianghua Xie. Graph based convolutional neural network. *arXiv* preprint arXiv:1609.08965, 2016.
- [Galassi *et al.*, 2018] Andrea Galassi, Michele Lombardi, Paola Mello, and Michela Milano. Model agnostic solution of csps via deep learning: A preliminary study. In *CPAIOR*, 2018.
- [Harris *et al.*, 2010] William R. Harris, Sriram Sankaranarayanan, Franjo Ivancic, and Aarti Gupta. Program analysis via satisfiability modulo path programs. In *POPL*, 2010.
- [Heule, 2018] Marijn JH Heule. Generating the uniform random benchmarks. *Proceedings of SAT Competition 2018*, 2018.
- [Kasi and Sarma, 2013] Bakhtiar Khan Kasi and Anita Sarma. Cassandra: proactive conflict minimization through optimized task scheduling. In *ICSE*, 2013.
- [Kingma and Ba, 2015] Diederik P. Kingma and Jimmy Ba. Adam: A method for stochastic optimization. In *ICLR*, 2015.

- [Leino, 2010] K. Rustan M. Leino. Dafny: An automatic program verifier for functional correctness. In *LPAR-16*, 2010.
- [Li et al., 2018] Zhuwen Li, Qifeng Chen, and Vladlen Koltun. Combinatorial optimization with graph convolutional networks and guided tree search. In *NeurIPS*, 2018.
- [Luo *et al.*, 2017] Mao Luo, Chu-Min Li, Fan Xiao, Felip Manyà, and Zhipeng Lü. An effective learnt clause minimization approach for CDCL SAT solvers. In *IJCAI*, 2017.
- [Mikolov et al., 2010] Tomas Mikolov, Martin Karafiát, Lukás Burget, Jan Cernocký, and Sanjeev Khudanpur. Recurrent neural network based language model. In INTER-SPEECH, 2010.
- [Nadel and Ryvchin, 2018] Alexander Nadel and Vadim Ryvchin. Chronological backtracking. In *SAT*, 2018.
- [Prates *et al.*, 2019] Marcelo O. R. Prates, Pedro H. C. Avelar, Henrique Lemos, Luís C. Lamb, and Moshe Y. Vardi. Learning to solve np-complete problems: A graph neural network for decision TSP. In *AAAI*, 2019.
- [Ryvchin and Nadel, 2018] Vadim Ryvchin and Alexander Nadel. Maple_lcm_dist_chronobt: Featuring chronological backtracking. *Proceedings of SAT Competition 2018*, 2018.
- [Selsam and Bjørner, 2019] Daniel Selsam and Nikolaj Bjørner. Guiding high-performance SAT solvers with unsat-core predictions. In *SAT*, 2019.
- [Selsam *et al.*, 2019] Daniel Selsam, Matthew Lamm, Benedikt Bünz, Percy Liang, Leonardo de Moura, and David L. Dill. Learning a SAT solver from single-bit supervision. In *ICLR*, 2019.
- [Simonyan and Zisserman, 2015] Karen Simonyan and Andrew Zisserman. Very deep convolutional networks for large-scale image recognition. In *ICLR* 2015, 2015.
- [Tseitin, 1983] Grigori S Tseitin. On the complexity of derivation in propositional calculus. In *Automation of reasoning*. Springer, 1983.
- [Xu et al., 2018] Hong Xu, Sven Koenig, and T. K. Satish Kumar. Towards effective deep learning for constraint satisfaction problems. In CP, 2018.