Quantum Private Information Retrieval from Coded and Colluding Servers

Matteo Allaix *, Lukas Holzbaur [†], Tefjol Pllaha *, Camilla Hollanti *

Aalto University, Finland. E-mails: {matteo.allaix, tefjol.pllaha, camilla.hollanti}@aalto.fi Technical University of Munich, Germany. E-mail: lukas.holzbaur@tum.de

Abstract-In the classical private information retrieval (PIR) setup, a user wants to retrieve a file from a database or a distributed storage system (DSS) without revealing the file identity to the servers holding the data. In the quantum PIR (QPIR) setting, a user privately retrieves a classical file by receiving quantum information from the servers. The QPIR problem has been treated by Song et al. in the case of replicated servers, both without collusion and with all but one servers colluding. In this paper, the QPIR setting is extended to account for maximum distance separable (MDS) coded servers. The proposed protocol works for any [n, k]-MDS code and t-collusion with t = n - k. Similarly to the previous cases, the rates achieved are better than those known or conjectured in the classical counterparts. Further, it is demonstrated how the protocol can adapted to achieve significantly higher retrieval rates from DSSs encoded with a locally repairable code (LRC) with disjoint repair groups, each of which is an MDS code.

I. INTRODUCTION

Private information retrieval (PIR), a problem initially introduced by Chor et al. [2], enables an user to download a data item from a database without revealing the identity of the retrieved item to the database owner (user privacy). If additionally the user is supposed to obtain no information about any file other than the requested file (server privacy), the problem is referred to as symmetric PIR. In recent years, PIR has gained renewed interest in the setting of distributed storage systems (DSSs), where the servers are storing possibly large files. To protect from data loss in the case of the failure of some number of servers, such systems commonly employ either replication (all servers store all files completely) or erasure-correcting codes (each server stores specific linear combinations of symbols of each file). Popular classes of the latter include maximum distance separable (MDS) codes [3] and locally repairable codes (LRCs) [4], [5], [6], [7]. A further extension of the PIR problem considers the case of collusion, where the index of the file requested by the user is required to be private even if an (unknown) subset of servers cooperates. The capacity of PIR is known in a variety of settings [8],

[9], [10], [11], [12], but is still open for coded and colluding servers [13], [14]. Progress towards the general coded colluded PIR capacity was recently made in [15], [16].

1

The problem of PIR has been also been considered in the quantum communication setting [22], [23], [24], where the problem is referred to as quantum PIR (QPIR). More recently, Song et al. [18], [20], [25] introduced a scheme for a replicated storage system with classical files, where the servers respond to user's (classical) queries by sending quantum systems. The user is then able to privately retrieve the file by measuring the quantum systems. The servers are assumed to share some maximally entangled states, while the user and the servers are not entangled. The non-colluding case was considered in [18], and was shown to have capacity¹ equal to one. This is in stark contrast to the classical replicated (asymptotic) PIR capacity of $1 - \frac{1}{n}$ for *n* servers. The case of QPIR for all but one servers colluding, *i.e.*, t = n - 1, was considered in [20], again achieving higher capacity than the classical counterpart. In this case, the QPIR capacity is $\frac{2}{n}$, while classically (and asymptotically) it is $\frac{1}{n}$. In [25], the authors extend their work [18], [20] by considering symmetric QPIR that can resist any tservers colluding. They prove that the *t*-private QPIR capacity is 1 for $1 \le t \le n/2$ and 2(n-t)/n for n/2 < t < n and they use the stabilizer formalism [26] to construct a capacityachieving protocol. For the reader's convenience, we report some known results on the capacity in Table I.

A. Contributions

We consider an MDS coded storage system with (classical) files, where the servers respond to user's (classical) queries by sending quantum systems. The user is then able to privately retrieve the file by measuring the quantum systems. The servers are assumed to share some maximally entangled states, while the user and the servers share no entanglement. We generalize the QPIR protocol for replicated storage systems protecting against collusion of all but one servers [20] to the case of [n, k]-MDS coded servers and arbitrary t-collusion. That is, we extend from the case of t = n - 1 collusion to t = n - k collusion. Hence, the protocol of [20] is the special case of k = 1 in our protocol. This can be seen as trading off collusion protection for reduced storage overhead. The achieved rate $\sim \frac{2}{k+t}$ (cf. Theorem 1) is higher than the

L. Holzbaur was supported by TU Munich - Institute for Advanced Study, funded by the German Excellence Initiative and EU 7th Framework Programme under Grant Agreement No. 291763 and the German Research Foundation (Deutsche Forschungsgemeinschaft, DFG) under Grant No. WA3907/1-1. T. Pllaha was partially supported by Academy of Finland, under the Grant No. 319578. C. Hollanti and M. Allaix were supported by the Academy of Finland, under Grants No. 303819 and 318937. C. Hollanti was also supported by the TU Munich - Institute for Advanced Study, funded by the German Excellence Initiative and the EU 7th Framework Programme under Grant Agreement No. 291763, via a Hans Fischer Fellowship.

Parts of this paper have been presented at the 2020 IEEE International Symposium on Information Theory (ISIT) [1].

¹The quantum PIR schemes in [18], [20], [25] and in this work are symmetric, *i.e.*, the user obtains no information about any file except the requested one. However, for the comparison of our rates to the classical setting we will primarily focus on the (higher) non-symmetric rates for the latter, as we consider this to be the more important setting.

Table I. Known capacity results with n servers. For the classical PIR capacities, we report the asymptotic results with respect to the number of files. The acronym SPIR stands for symmetric PIR. The QPIR results were proved for n = 2, n = t + 1, and n = k + t servers, respectively. The result in red is a conjectured result, but a protocol achieving that rate was proposed in [13]. The result in green is proved in this paper.

CAPACITIES	PIR	ref.	SPIR	ref.	QPIR	ref.
Replicated storage, no collusion	$1 - \frac{1}{n}$	[17]	$1 - \frac{1}{n}$	[9]	1	[18]
Replicated storage, <i>t</i> -collusion	$1 - \frac{t}{n}$	[8]	$1 - \frac{t}{n}$	[19]	$\geq \frac{2}{t+2}$	[20]
[n, k]-MDS coded storage, t-collusion	$1 - \frac{k+t-1}{n}$	[16]	$1 - \frac{k+t-1}{n}$	[21]	$\geq \frac{2}{k+t+1}$	_

conjectured asymptotic rate $\frac{1}{k+t}$ in the classical coded and colluding PIR [13].

The setup is closely related to the classical PIR schemes of [27], [13], for more details see Remark 3. In the following we set the number of servers to be n = k + t. However, note that the scheme can also be applied to storage systems with n' > k + t servers by performing it on any subset of k + t servers.

Further, we consider LRC coded storage and adapt our QPIR scheme accordingly. The new scheme can achieve a higher rate, which interestingly enough, does not depend on the length of the code (or number of servers). As usual, this comes with a trade-off on collusion resistance.

II. BASICS ON PIR AND QUANTUM COMPUTATION

A. Notation

For any two vectors $u = (u_1, \ldots, u_n), v = (v_1, \ldots, v_n)$ of the same length n we denote their inner product by $\langle u, v \rangle =$ $u_1v_1 + \cdots + u_nv_n$. We will denote by [n] the set $\{1, 2, \ldots, n\}$, $n \in \mathbb{N}$, and by \mathbb{F}_q the finite field of q elements. In this paper, we only consider characteristic two, *i.e.*, q is a power of two. We denote a linear code of length n and dimension k by [n, k].

Let $\Gamma = {\gamma_1, ..., \gamma_\mu}$ be a basis of \mathbb{F}_{q^μ} over \mathbb{F}_q . For $\alpha \in \mathbb{F}_{q^\mu}$ denote by φ the bijective, \mathbb{F}_q -linear map

$$\varphi : \mathbb{F}_{q^{\mu}} \to \mathbb{F}_{q}^{\mu}$$
$$\alpha = \sum_{i=1}^{\mu} \alpha_{i} \gamma_{i} \mapsto (\alpha_{1}, \dots, \alpha_{\mu}).$$
(1)

For a vector $v \in \mathbb{F}_{q^{\mu}}^{n}$ we write, by slight abuse of notation, $\varphi(v) = (\varphi(v_1), \varphi(v_2), ..., \varphi(v_n))$ for the component-wise application of the mapping.

B. Linear codes and Distributed Data Storage

PIR is closely related to distributed data storage, especially when considering PIR from coded storage. Generally, the goal of a DSS is to increase the system reliability, by distributing the data such that a limited number of failed servers does not incur data loss. To achieve this, each file x^i is split into βk parts, which are viewed as elements of \mathbb{F}_q , arranged in an $\beta \times k$ matrix. Each row is then encoded with a linear code C, a subspace of \mathbb{F}_q^n , where *n* is the number of server in the DSS. We denote its dimension by *k*, refer to *n* as the length of the code C, and to an element of \mathbb{F}_q as a symbol, e.g., "a symbol of file x^i " refers to one of the elements of \mathbb{F}_q that make up file x^i . For short, we say C is an [n, k] code. A matrix $\mathbf{G}_C \in \mathbb{F}_q^{k \times n}$

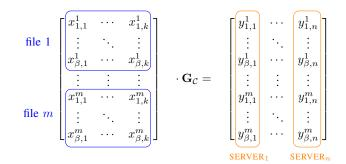


Figure 1. Illustration of a DSS storing m files, each consisting of βk symbols. The matrix $\mathbf{G}_{\mathcal{C}}$ is a generator matrix of an [n, k] code \mathcal{C} .

is said to be a generator matrix of an [n, k] code C if its krows are a basis of the linear space C. A message $m \in \mathbb{F}_q^k$ is encoded to a codeword $c \in C$ by $c = m \cdot \mathbf{G}_C$. This encoding gives β codewords $y_b^i \in C, b \in [\beta]$ per file x^i . Server s then stores the s-th position of each codeword. An illustration of such a DSS is given in Figure 1. As the symbols of each codeword are distributed over the n servers, a server failure now corresponds to a symbol erasure in each codeword. It is well known that a code can correct any d-1 erasures, where d denotes the minimum distance

$$d(\mathcal{C}) = \min_{\substack{c_1, c_2 \in \mathcal{C} \\ c_1 \neq c_2}} d_{\mathsf{H}}(c_1, c_2)$$

and $d_{\rm H}(c_1, c_2)$ is the Hamming distance between c_1 and c_2 . If the code we are referring to is clear from context, we write simply write d instead of d(C). In the first part of this work, we focus on MDS codes, *i.e.*, [n, k] codes of minimum distance d = n - k + 1 (for details see [3, Chapter 11]). In Section VI we consider LRCs, a class of codes that recently attracted a lot of attention [4], [5], [6], [7]. A formal definition and some more details on these codes are given in the respective section.

For the PIR scheme introduced in the following, we also require the concept of a dual code \mathcal{C}^{\perp} of \mathcal{C} , which is the dual space of \mathcal{C} in \mathbb{F}_q^n . For MDS codes it is well known (cf. [3, Chapter 11]) that the dual of an MDS code is again an MDS code. Finally, we use the notion of an information set $\mathcal{I} \subset [n]$ of a code, which refers to any subset of positions of a code \mathcal{C} for which the subspace obtained by restricting the code \mathcal{C} to the positions indexed by \mathcal{I} is of dimension k. Intuitively, an information set is a subset of positions of a codeword which allows for a unique recovery of the corresponding message/file.

C. Quantum Computation

In this section we introduce the notation related to quantum computation to be used later on. For details we refer the reader to [28].

A *qubit* is a 2-dimensional Hilbert space \mathcal{H} along with a computational basis, that is, a prespecified orthonormal basis $\mathcal{B} = \{|0\rangle, |1\rangle\}$. One typically takes $\mathcal{H} = \mathbb{C}^2$. A *state* of \mathcal{H} is a unit vector $|\psi\rangle \in \mathcal{H}$, while $\langle \psi |$ denotes the adjoint of $|\psi\rangle$, that is, $\langle \psi | = |\psi\rangle^{\dagger}$. Thus, $\langle \phi | \psi \rangle$ and $|\phi\rangle \langle \psi |$ define inner and outer products respectively.

We will work with multiple 2-qubit systems $\mathcal{H} = \mathcal{H}_i \otimes \mathcal{H}_j$, where *i* and *j* are labels that we assign to the qubits. In this case the computational basis is $\mathcal{B}^{\otimes 2} = \{|a\rangle \mid a \in \mathbb{F}_2^2\}$, where $|a\rangle = |a_1\rangle \otimes |a_2\rangle$. We will also use the *maximally entangled* state

$$|\Phi\rangle = \frac{1}{\sqrt{2}} \left(|00\rangle + |11\rangle\right). \tag{2}$$

For $a, b \in \mathbb{F}_2$, the *Pauli rotations* are defined as

$$\mathbf{X} = \begin{bmatrix} 0 & 1\\ 1 & 0 \end{bmatrix} = \sum_{i=0}^{1} |i+1\rangle\langle i| \Rightarrow \mathbf{X}^{b} = \sum_{i=0}^{1} |i+b\rangle\langle i|,$$
$$\mathbf{Z} = \begin{bmatrix} 1 & 0\\ 0 & -1 \end{bmatrix} = \sum_{i=0}^{1} (-1)^{i} |i\rangle\langle i| \Rightarrow \mathbf{Z}^{a} = \sum_{i=0}^{1} (-1)^{ai} |i\rangle\langle i|.$$

For $a, b \in \mathbb{F}_2$, the Weyl operator is defined as

$$\mathbf{W}(a,b) = \mathbf{Z}^{a}\mathbf{X}^{b} = (-1)^{ab} \sum_{j=0}^{1} (-1)^{aj} |j+b\rangle\langle j|.$$
 (3)

Notice that, by the bijection given in (1), we can equivalently define the Weyl operator with an element of \mathbb{F}_4 as input. We will write $\mathbf{W}_i(a, b)$ when the Weyl operator acts on the qubit with label *i*. With this notation, the following properties of the Weyl operator are well-known and easy to verify:

$$\mathbf{W}(a,b)^{\dagger} = (-1)^{ab} \mathbf{W}(a,b), \tag{4}$$

$$\mathbf{W}(a_1, b_1)\mathbf{W}(a_2, b_2) = (-1)^{a_2b_1}\mathbf{W}(a_1 + a_2, b_1 + b_2),$$
(5)
$$\mathbf{W}(a, b)^{\dagger}\mathbf{W}(a, b) = \mathbf{W}(a, b)\mathbf{W}(a, b)^{\dagger} = \mathbf{I}_2,$$
(6)

$$\mathbf{W}_{2}(a,b)|\Phi\rangle = (-1)^{ab}\mathbf{W}_{1}(a,b)|\Phi\rangle, \tag{6}$$

where $|\Phi\rangle$ is defined on qubits $\mathcal{H}_1 \otimes \mathcal{H}_2$ and \mathbf{I}_2 is the 2×2 identity matrix. The set

$$\mathcal{B}_{\mathbb{F}_{2}^{2}} \coloneqq \left\{ \mathbf{B}_{(a,b)} \coloneqq \mathbf{W}_{1}(a,b) | \Phi \rangle \langle \Phi | \mathbf{W}_{1}(a,b)^{\dagger} \mid a,b \in \mathbb{F}_{2} \right\}$$

is a projection-valued measure (PVM), that is, the matrix $\mathbf{B}_{(a,b)}$ is a Hermitian projector for any $(a,b) \in \mathbb{F}_2^2$ and satisfies the *completeness equation* [28]. The *Bell measurement* is the measurement defined by the PVM $\mathcal{B}_{\mathbb{F}_2^2}$ described above.

In the following we will require the *two-sum transmission* protocol [20].

Two-sum transmission protocol: This protocol allows to send the sum of two pairs of classical bits by communicating two qubits. Suppose that Alice and Bob possess a qubit \mathcal{H}_A and \mathcal{H}_B , respectively, and share the maximally entangled state $|\Phi\rangle \in \mathcal{H}_A \otimes \mathcal{H}_B$. They would like to send the sum of Alice's information $(a_1, a_2) \in \mathbb{F}_2^2$ and Bob's information $(b_1, b_2) \in \mathbb{F}_2^2$ to Carol through two quantum channels. Notice that there is no communication between Alice and Bob, and that neither of

them learns data from the other party. The protocol is depicted in Figure 2 and is given as follows:

- (1) Alice and Bob apply the unitaries $\mathbf{W}_A(a_1, a_2)$ on \mathcal{H}_A and $\mathbf{W}_B(b_1, b_2)$ on \mathcal{H}_B , respectively;
- (2) Alice and Bob send the qubits \mathcal{H}_A and \mathcal{H}_B , respectively, over *noiseless* quantum channels;
- (3) Carol performs a Bell measurement on the system $\mathcal{H}_A \otimes \mathcal{H}_B$ and obtains $(a_1 + b_1, a_2 + b_2)$ as the protocol output.

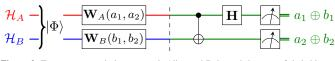


Figure 2. Two-sum transmission protocol: Alice and Bob send the sum of their bits to Carol.

Later on, we will see that, with the aid of isomorphism (1), the two-sum protocol can be used to transmit the sum of values from an extension field.

D. Private Information Retrieval

Consider a storage system storing m files x^i , $i \in [m]$, as described in Section II-B.

In a PIR protocol a user desiring the K-th file x^K chooses a query $Q^{K} = \{Q_{1}^{K}, \dots, Q_{n}^{K}\}$ from a query space \mathcal{Q} and transmits Q_s^K to the s-th servers. In the non-quantum PIR setting the response A_s^K from the s-th server is a deterministic function of the received query Q_s^K and the shares of the (encoded) files it stores. We denote by $A^K = \{A_1^K, \dots, A_n^K\}$ the set of responses from all servers. In this work, we consider an extended setting where the user and the servers are also allowed to communicate quantum systems. Briefly, in this QPIR setting, we have n servers and server s possesses qubits that share entanglement with qubits stored by servers s-1and s+1, respectively. The total number of pairs which share a maximally entangled state is denoted by q_{ent} . Each server applies some standard quantum operations depending on (a function of) the received query and the shares of the (encoded) files it stores to its qubits (e.g., applying a Weyl operator on a qubit or a Bell measurement on a pair of qubits) and responds by sending the remaining (non-measured) qubits to the user. The total number of qubits that the servers prepare at the beginning of the protocol is denoted by q_{in} , while the total number of qubits that are transmitted from the servers to the user is denoted by q_{out} .

Definition 1 (Correctness). A QPIR protocol is said to be correct if the user can retrieve the desired file $x^K, K \in [m]$ from the responses of the servers.

As usual, we assume honest-but-curious servers who follow the assigned protocol, but might try to determine the index Kof the file desired by the user.

Definition 2 (Privacy with t-Collusion). User privacy: Any set of at most t colluding servers learns no information about the index K of the desired file.

Server privacy: The user does not learn any information about the files other than the requested one. Symmetric scheme: A scheme with both user and server privacy is called symmetric.

Formally, the QPIR rate in this setting is defined in the following. As customary, we assume that the size of the query vectors is negligible compared to the size of the files.

Definition 3 (QPIR Rate). For a QPIR scheme, i.e., a PIR scheme with classical files, classical queries from user to servers and quantum responses from servers to user, the rate is the number of retrieved information bits of the requested file per downloaded response qubit, i.e.,

$$R_{\text{QPIR}} = \frac{\#information \ bits \ in \ a \ file}{\#downloaded \ qubits} = \frac{\beta k \log_2(q)}{\mathfrak{q}_{\text{out}}}$$

For comparison, we also informally define the PIR rate in the non-quantum setting as the number of retrieved information bits of the requested file per downloaded response bit, i.e..

$$R_{\rm PIR} = \frac{\text{\#information bits in a file}}{\text{\#downloaded bits}} .$$
(8)

The PIR capacity is the supremum of PIR rates of all possible PIR schemes, for a fixed parameter setting.

Remark 1. In this setting we assume that the user does not share any entanglement with the servers. Hence, the maximal number of information bits obtained when receiving a qubit, i.e., the number of bits that can be communicated by transmitting a qubit from a server to the user without privacy considerations, is the binary logarithm of the dimension of the corresponding Hilbert space [29]. In this context, with a single qubit we cannot transmit more than 1 bit of classical information.

III. [3,2]-CODED QPIR EXAMPLE WITH NO COLLUSION

To provide some intuition on the general scheme presented in Section IV, we begin with a simple illustrative example. Let us assume n = 3 servers which contain, respectively, the pieces $y_1^i = x_1^i$, $y_2^i = x_2^i$ and $y_3^i = x_1^i + x_2^i$ for $i \in [m]$. For simplicity, we suppose that $x_1^i, x_2^i \in \mathbb{F}_2^2$ for each $i \in [m]$. Note that the storage is MDS-coded (single parity check code). In our QPIR scheme we assume that servers have access to standard quantum resources such as Bell-state preparation and Bell-basis measurement.

Preparation Step. For each $p \in [2]$ the servers prepare the following qubits and states. Server 2 possesses 4 qubits $\mathcal{H}_{2}^{\mathcal{L},(p)}$, $\mathcal{H}_{2}^{\mathcal{R},(p)}$, $\mathcal{H}_{2}^{(p)}$ and $\mathcal{H}_{2}^{\mathcal{A},(p)}$, and the first and the last server possess qubits $\mathcal{H}_{1}^{(p)}$ and $\mathcal{H}_{3}^{(p)}$, respectively. Each pair $\left(\mathcal{H}_{1}^{(p)},\mathcal{H}_{2}^{\mathcal{L},(p)}\right), \left(\mathcal{H}_{2}^{\mathcal{R},(p)},\mathcal{H}_{3}^{(p)}\right)$ and $\left(\mathcal{H}_{2}^{(p)},\mathcal{H}_{2}^{\mathcal{A},(p)}\right)$ shares a maximally entangled state $|\Phi\rangle^{(p)}$. Thus, in this step servers prepare a total of $\mathfrak{q}_{\mathsf{in}}\,=\,2\,\cdot\,(4\,+\,1\,+\,1)\,=\,12$ qubits and $q_{ent} = 2 \cdot 3 = 6$ pairs which share a maximally entangled state.

The protocol for querying the K-th file x^{K} is depicted in Figure 3 and is described as follows:

(1) Suppose we want to retrieve the piece y_p^K from server $p \in [2]$. The user generates a uniformly random bit vector $Q^{(p)} = (Q^{1,(p)}, \ldots, Q^{m,(p)})$. Let $Q_p^{(p)} \coloneqq Q^{(p)} + e_K^m$ and $Q_s^{(p)} = Q^{(p)}$ for any $s \in [n] \setminus \{p\}$, where $Q^{(p)} + e_K^m$ means that we are flipping the K-th bit of the query $Q^{(p)}$.

- (2) The user sends the query $Q_s^{(p)}$ to server s for each $s \in [3]$. (3) Server $s \in [3]$ computes $H_s^{(p)} = \sum_{i=1}^m Q_s^{i,(p)} y_s^i \in \mathbb{F}_2^2$. The first and the last server apply $\mathbf{W}_1(H_1^{(p)})$ and $\mathbf{W}_3(H_3^{(p)})$ to the qubits $\mathcal{H}_1^{(p)}$ and $\mathcal{H}_3^{(p)}$, respectively. Server 2 applies $\mathbf{W}_{2^{\mathcal{L}}}\left(H_2^{(p)}\right)$ to the qubit $\mathcal{H}_2^{\mathcal{L},(p)}$ and performs a Bell measurement on $\mathcal{H}_{2}^{\mathcal{L},(p)} \otimes \mathcal{H}_{2}^{\mathcal{R},(p)}$ whose outcome is denoted by $G_{2}^{(p)} \in \mathbb{F}_{2}^{2}$. Then, server 2 applies $\mathbf{W}_{2}\left(G_{2}^{(p)}\right)$ to the qubit $\mathcal{H}_2^{(p)}$. This last operation initializes the twosum transmission protocol (cf. Sec. II-C) between server 2 and the user: the input qubits $\mathcal{H}_2^{(p)} \otimes \mathcal{H}_2^{\mathcal{A},(p)}$ are used
- to send $G_2^{(p)} + (0,0)$ to the user. (4) Each server sends its qubit $\mathcal{H}_{A_{(p)}}^{(p)}$ to the user. Server 2 also sends its additional qubit $\mathcal{H}_2^{\mathcal{A},(p)}$.
- (5) The user performs a Bell measurement to the pair $\mathcal{H}_2^{(p)} \otimes \mathcal{H}_2^{\mathcal{A},(p)}$ to retrieve $G_2^{(p)} + (0,0)$ via the two-sum transmission protocol. Then he applies $\mathbf{W}_3(G_2^{(p)})$ to the qubit $\mathcal{H}_3^{(p)}$ and performs a Bell measurement on $\mathcal{H}_1^{(p)}\otimes\mathcal{H}_3^{(p)}$, whose outcome is y_p^K with probability 1.
- (6) Repeat all the previous steps for every piece $p \in [2]$.
- (7) The user reconstructs the desired file $x^{K} = (x_{1}^{K}, x_{2}^{K}) =$ $(y_1^K, y_2^K).$

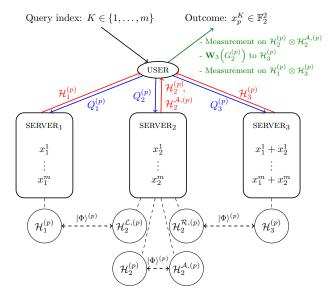


Figure 3. QPIR protocol with a [3,2]-parity-check code, as described in Section III. Step 2 is depicted in blue, Step 4 in red and Step 5 in green.

The operations performed by the servers and the download step (Step 4) are visualized in Figure 4. After Step 4, the user possesses the entangled pairs of qubits $\mathcal{H}_2^{(p)} \otimes \mathcal{H}_2^{(\lambda,(p))}$ and $\mathcal{H}_1^{(p)} \otimes \mathcal{H}_3^{(p)}$ for each $p \in [2]$. The states of those two pairs

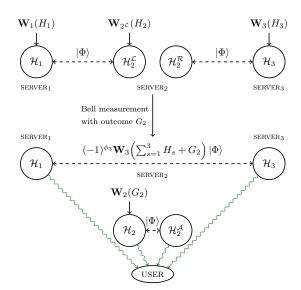


Figure 4. Illustration of the operations performed by the servers in the [3, 2]-coded QPIR example with no collusion, as described in Section III. The download step is depicted in green. These operations are performed for every $p \in [2]$. Here, we dropped the superscript (p) for a clearer visualization.

are, respectively,

$$\begin{aligned} \mathbf{W}_{2} \Big(G_{2}^{(p)} \Big) |\Phi\rangle^{(p)}, \\ (-1)^{\phi_{3}^{(p)}} \mathbf{W}_{3} \Big(\sum_{s=1} H_{s}^{(p)} + G_{2}^{(p)} \Big) |\Phi\rangle^{(p)} \\ &= (-1)^{\phi_{3}^{(p)}} \mathbf{W}_{3} \Big(y_{p}^{K} + G_{2}^{(p)} \Big) |\Phi\rangle^{(p)}, \end{aligned}$$

where $\phi_3^{(p)} \in \mathbb{F}_2$ is determined upon $H_1^{(p)}, H_2^{(p)}, H_3^{(p)}$ and $G_2^{(p)}$. The last equality holds for every $p \in [2]$. In fact, assuming p = 1,

$$\sum_{s=1}^{3} H_{s}^{(1)} = \sum_{i=1}^{m} \left(Q^{i} + \delta_{iK}\right) x_{1}^{i} + \sum_{i=1}^{m} Q^{i} x_{2}^{i} + \sum_{i=1}^{m} Q^{i} \left(x_{1}^{i} + x_{2}^{i}\right)$$
$$= \sum_{i=1}^{m} Q^{i} x_{1}^{i} + x_{1}^{K} + \sum_{i=1}^{m} Q^{i} x_{2}^{i} + \sum_{i=1}^{m} Q^{i} \left(x_{1}^{i} + x_{2}^{i}\right)$$
$$= \sum_{i=1}^{m} Q^{i} \left(\overline{x_{1}^{i} + x_{2}^{i} + x_{1}^{i} + x_{2}^{i}}\right) + x_{1}^{K} = x_{1}^{K}.$$

The proof for p = 2 is the same. Performing a Bell measurement on the first pair, the user retrieves $G_2^{(p)}$ and then applies $\mathbf{W}\left(G_2^{(p)}\right)$ to the qubit $\mathcal{H}_3^{(p)}$. Doing so, the state of the second pair becomes

$$(-1)^{\phi_{3}^{(p)}} \mathbf{W}_{3} \left(G_{2}^{(p)} \right) \mathbf{W}_{3} \left(y_{p}^{K} + G_{2}^{(p)} \right) |\Phi\rangle^{(p)}$$

$$\stackrel{(5)}{\cong} (-1)^{\phi_{u}^{(p)}} \mathbf{W}_{3} \left(y_{p}^{K} + \overline{G_{2}^{(p)} + G_{2}^{(p)}} \right) |\Phi\rangle^{(p)}$$

$$= (-1)^{\phi_{u}^{(p)}} \mathbf{W}_{3} \left(y_{p}^{K} \right) |\Phi\rangle^{(p)},$$

where $\phi_u^{(p)} \in \mathbb{F}_2$ is determined upon $\phi_3^{(p)}, G_2^{(p)}$ and $y_p^K + G_2^{(p)}$. Performing now the Bell measurement on the second pair, the user retrieves y_p^K with probability 1.

User and server secrecy follow by Lemma 2. We now notice

that a total of 4 qubits are transmitted to the user in each instance of Step 4. Hence, the rate is $R_{\text{QPIR}} = \frac{2 \cdot 2}{2 \cdot 4} = \frac{1}{2}$, since we recover four bits and download a total of $q_{\text{out}} = 8$ qubits over two rounds.

Here, we are not taking advantage of the two-sum transmission protocol in order to send the component $G_2^{(p)}$ during each round from server 2 to the user. For details to a more practical solution, we refer the reader to Remark 2.

IV. [n, k]-MDS CODED QPIR WITH *t*-COLLUSION

Let n be the number of servers, $L = \min \{l \in \mathbb{N} : 4^l \ge n\}$ and \mathbb{F}_{4^L} be the finite field with 4^L elements. We present a protocol with user and server secrecy, in which the user retrieves a file x^K from a DSS of n servers coded with an [n, k]-MDS storage code C with base field \mathbb{F}_{4^L} . We consider the base field \mathbb{F}_{4^L} for two reasons: first, MDS codes are known to exist for any length n and dimension k with $k \leq n$, if the number of elements in the finite field is at least the length n of the code (cf. [3, Chapter 10]); second, the (encoded) files need to be written as sequences of elements in \mathbb{F}_4 via bijection 1 in order to be transmitted, since the Weyl operator requires a symbol of \mathbb{F}_4 as input. We denote the $k \times n$ generator matrix of the code by $\mathbf{G}_{\mathcal{C}}$. In this setting, we can protect against (n-k)-collusion. Each file x^i is split into k pieces and then divided into β stripes $x_b^i = (x_{b,1}^i, \dots, x_{b,k}^i)$, *i.e.*, the set of files is given by $\mathcal{X} = \left\{ x_b^i \in (\mathbb{F}_{4^L})^k : i \in [m], b \in [\beta] \right\}$ with file size $F = k\beta \log_2(4^L) = 2kL\beta$. Server $s \in [n]$ stores the symbols $y_{\cdot,s}^i = (y_{1,s}^i, \dots, y_{\beta,s}^i)$, where $y_{b,s}^i$ is the s-th element of the vector $x_b^i \mathbf{G}_c$.

Since the storage code is MDS, we need any k symbols of the codeword in order to retrieve the file [3]. Without loss of generality, we will retrieve the symbols stored in the first k servers, *i.e.*, we will retrieve the symbols $y_{\cdot,s}^K$ from server $s \in [k]$ after β rounds.

A. A coded QPIR scheme

Preparation Step. For each $p \in [k]$ the servers prepare the following qubits and states. Server $s \in \{2, \ldots, n-1\}$ possesses $3L\beta$ qubits $\mathcal{H}_{s}^{\mathcal{L},(l,b,p)}$, $\mathcal{H}_{s}^{\mathcal{R},(l,b,p)}$ and $\mathcal{H}_{s}^{(l,b,p)}$, where $l \in [L]$, $b \in [\beta]$. The first and the last server possess $L\beta$ qubits $\mathcal{H}_{1}^{(l,b,p)} = \mathcal{H}_{1}^{\mathcal{R},(l,b,p)}$ and $\mathcal{H}_{n}^{(l,b,p)} = \mathcal{H}_{n}^{\mathcal{L},(l,b,p)}$, respectively. If n is odd, server n-1 possesses $L\beta$ additional qubits $\mathcal{H}_{n-1}^{\mathcal{A},(l,b,p)}$. Each pair $\left(\mathcal{H}_{s}^{\mathcal{R},(l,b,p)}, \mathcal{H}_{s+1}^{\mathcal{L},(l,b,p)}\right)$ and $\left(\mathcal{H}_{2c}^{(l,b,p)}, \mathcal{H}_{2c+1}^{(l,b,p)}\right)$ shares a maximally entangled state $|\Phi\rangle^{(l,b,p)}$ for any $s \in [n-1]$ and for any $c \in \left[\lfloor\frac{n}{2}\rfloor - 1\right]$. If nis odd, then an additional $|\Phi\rangle^{(l,b,p)}$ is shared between $\mathcal{H}_{n-1}^{(l,b,p)}$ and $\mathcal{H}_{n-1}^{\mathcal{A},(l,b,p)}$. Thus, if n is even, in this step servers prepare a total of $\mathfrak{q}_{\mathrm{in}} = k(3L\beta(n-2)+2L\beta) = kL\beta(3n-4)$ qubits and $\mathfrak{q}_{\mathrm{ent}} = kL\beta(n-1) + kL\beta\left(\frac{n}{2} - 1\right) = kL\beta\frac{3n-4}{2}$ pairs which share a maximally entangled state. If n is odd, they prepare a total of $\mathfrak{q}_{\mathrm{in}} = k(3L\beta(n-2) + 3L\beta) = 3kL\beta(n-1)$ qubits and $\mathfrak{q}_{\mathrm{ent}} = kL\beta(n-1) + kL\beta\left(\frac{n-1}{2} - 1\right) + kL\beta = 3kL\beta\frac{n-1}{2}$ pairs which share a maximally entangled state.

The protocol for querying the K-th file x^{K} is depicted in Figure 5 and is described as follows:

(1) Suppose the user wants to retrieve the symbols $y_{,p}^{K}$ stored in server $p \in [k]$. Then, he generates n - k independent and uniformly random vectors $Z_1^{(p)}, \ldots, Z_{n-k}^{(p)} \in (\mathbb{F}_{4^L})^m$, encodes them as codewords of the dual code of C and adds a 1 in position K to the query directed to server p. In other words, the user builds the queries $Q_1^{(p)}, \ldots, Q_n^{(p)}$ multiplying the random vectors by the generator matrix $\mathbf{G}_{\mathcal{C}^{\perp}}$ of the dual code \mathcal{C}^{\perp} , *i.e.*,

$$\begin{bmatrix} Q_1^{(p)} & \cdots & Q_n^{(p)} \end{bmatrix} = \begin{bmatrix} Z_1^{(p)} & \cdots & Z_{n-k}^{(p)} \end{bmatrix} \cdot \mathbf{G}_{\mathcal{C}^{\perp}} + \boldsymbol{\xi}_{K,p}$$

where $\boldsymbol{\xi}_{K,p}$ is an $m \times n$ matrix whose (K, p)-th entry is 1 and all the other entries are 0.

- (2) The user send query $Q_s^{(p)}$ to each server $s \in [n]$.
- (3) In round b, server $s \in [n]$ computes $H_s^{(b,p)}$ $\langle Q_s^{(p)}, y_{b,s} \rangle \in \mathbb{F}_{4^L}$, where $y_{b,s} = \left(y_{b,s}^1, \dots, y_{b,s}^m\right)$, and divides it into L elements $H_s^{(1,b,p)}, \dots, H_s^{(L,b,p)}$ of \mathbb{F}_2^2 by the bijection φ defined in (1). For each $l \in [L]$, the servers perform these steps:
 - (a) server 1 and server n apply $\mathbf{W}\left(H_1^{(l,b,p)}\right)$ and $\mathbf{W}\left(H_n^{(l,b,p)}\right)$ to the qubits $\mathcal{H}_1^{(l,b,p)}$ and $\mathcal{H}_n^{(l,b,p)}$, respectively;
 - (b) server $s \in \{2, \ldots, n-1\}$ applies $\mathbf{W}\left(H_s^{(l,b,p)}\right)$ to the qubit $\mathcal{H}_{s}^{\mathcal{L},(l,b,p)}$ and performs a Bell measurement on $\mathcal{H}_{s}^{\mathcal{L},(l,b,p)} \otimes \mathcal{H}_{s}^{\mathcal{R},(l,b,p)}$ the outcome of which is denoted by $G_{s}^{(l,b,p)} \in \mathbb{F}_{2}^{2}$. Then, server s applies $\mathbf{W}\left(G_{s}^{(l,b,p)}\right)$ to the qubit $\mathcal{H}_{s}^{(l,b,p)}$. This last operation initializes the two-sum transmission protocol (cf. Sec. II-C) between servers 2c and 2c + 1, $c \in \left[\left\lfloor\frac{n}{2}\right\rfloor - 1\right]$, and the user: the input qubits $\mathcal{H}_{2c}^{(l,b,p)} \otimes \mathcal{H}_{2c+1}^{(l,b,p)}$ are used to send $G_{2c}^{(l,b,p)} + G_{2c+1}^{(l,b,p)}$ to the user. If n is odd, the operation on server n-1 initializes the two-sum transmission protocol between server n-1 and the user: the input qubits $\mathcal{H}_{n-1}^{(l,b,p)} \otimes \mathcal{H}_{n-1}^{\mathcal{A},(l,b,p)}$ are used to send $G_{n-1}^{(l,b,p)} + \dots$ (0,0) to the user.
- (4) Each server sends its L qubits $\mathcal{H}_s^{(l,b,p)}$ to the user. If n is odd, server n-1 sends its additional L qubits $\mathcal{H}_s^{\mathcal{A},(l,b,p)}$.
- (5) For each $l \in [L]$, the user performs the following steps:
 - (a) If *n* is even, he performs a Bell measurement on each pair $\mathcal{H}_{2c}^{(l,b,p)} \otimes \mathcal{H}_{2c+1}^{(l,b,p)}$ to retrieve $G_{2c}^{(l,b,p)} + G_{2c+1}^{(l,b,p)}$ via the two-sum transmission protocol for every $c \in [\frac{n}{2}-1]$, and computes $G^{(l,b,p)} = \sum_{c=1}^{\frac{n}{2}-1} \left(G_{2c}^{(l,b,p)} + G_{2c+1}^{(l,b,p)} \right)$. If n is odd, he also performs a Bell measurement on the pair $\mathcal{H}_{n-1}^{(l,b,p)} \otimes \mathcal{H}_{n-1}^{\mathcal{A},(l,b,p)}$ to retrieve $G_{n-1}^{(l,b,p)}$ and computes $G^{(l,b,p)} = \sum_{c=1}^{\lfloor \frac{n}{2} \rfloor - 1} \left(G_{2c}^{(l,b,p)} + G_{2c+1}^{(l,b,p)} \right) + G_{n-1}^{(l,b,p)}$.
 - (b) He applies $\mathbf{W}(G^{(l,b,p)})$ to the qubit $\mathcal{H}_n^{(l,b,p)}$ and performs a Bell measurement on $\mathcal{H}_1^{(l,b,p)} \otimes \mathcal{H}_n^{(l,b,p)}$, whose outcome is $y_{b,p}^{K,(l)}$ with probability 1. Finally, he reconstructs $y_{b,p}^K$ from the *L* outcomes through

the bijection (1).

- (6) Repeat Steps 3, 4 and 5 for every round $b \in [\beta]$.
- (7) Repeat all the previous steps for every piece $p \in [k]$.
- (8) Now the user possesses $\left\{y_{b,p}^{K}: b \in [\beta], p \in [k]\right\}$. First, he reconstructs $y_{\cdot,p}^K$ from the β elements of \mathbb{F}_{4^L} for each $p \in$ [k] and builds $y^{K} = \left(y_{\cdot,1}^{K}, \ldots, y_{\cdot,k}^{K}\right)$. Then, he computes the desired file x^K from the equation $y^K = x^K \mathbf{G}'_{\mathcal{C}}$, where $\mathbf{G}_{\mathcal{C}}'$ is the $k \times k$ submatrix of $\mathbf{G}_{\mathcal{C}}$ constructed with its first k columns.

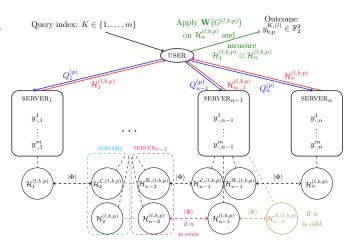


Figure 5. QPIR protocol with an [n, k]-MDS code as described in Section IV-A. Step 2 is depicted in blue, Step 4 in red and Step 5 in green. Steps 4 and 5 are repeated $L\beta$ times per piece. The maximally entangled state $|\Phi\rangle$ in the figure denotes $|\Phi\rangle^{(l,b,p)}$.

Remark 2. In the case of an odd number n of servers, since we are not taking advantage of the two-sum transmission protocol in order to send the components $G_{n-1}^{(l,b,p)}$ during each round from server n-1 to the user, we could use classical channels instead of quantum operations and quantum channels to improve the stability of the transmission. We choose to keep the quantum operations in order to have the servers' response completely described by quantum operations. A more practical way to keep the quantum operations, which uses less quantum resources but achieves the same result, would be to simply send the qubits from server n-1 each communicating one single bit of information without using the entanglement and the Bell measurement. In this scenario, server n-1 prepares the basis state $|G_{n-1}^{(l,b,p)}\rangle$ on $\mathcal{H}_{n-1}^{(l,b,p)} \otimes \mathcal{H}_{n-1}^{\mathcal{A},(b,p)}$, while the user, once he has received the qubits from the servers, performs a basis measurement on $\mathcal{H}_{n-1}^{(l,b,p)} \otimes \mathcal{H}_{n-1}^{\mathcal{A},(b,p)}$ to retrieve $G_{n-1}^{(l,b,p)}$. Instead, for ease of notation, we choose to describe the generation of this response consistent with the generation of the other responses.

B. Properties of the coded QPIR scheme

Lemma 1. The scheme of Section IV-A is correct, i.e., fulfills Definition 1.

Proof. The final state before the measurement performed by the user is reached in the same way as the one of the QPIR protocol in [20] for each $p \in [k]$. Thus, during round $b \in [\beta]$ and for packet $l \in [L]$, that final state is

$$(-1)^{\widetilde{\phi}_n} \mathbf{W}_n\left(\sum_{s=1}^n H_s^{(l,b,p)}\right) |\Phi\rangle,\tag{9}$$

where $\widetilde{\phi}_n \in \mathbb{F}_2$ is determined upon $H_1^{(l,b,p)}, \ldots, H_n^{(l,b,p)}, G_1^{(l,b,p)}, \ldots, G_{n-1}^{(l,b,p)}$ and $G^{(l,b,p)}$.

We need to prove that the outcome of the measurement performed on the system $\mathcal{H}_1^{(l,b,p)} \otimes \mathcal{H}_n^{(l,b,p)}$ is $y_{b,p}^{K,(l)}$ for every $b \in [\beta], p \in [k]$ and $l \in [L]$. Suppose L = 1 and fixed b, p. We have $\mathcal{H}_s^{(b,p)} = \langle Q_s^{(p)}, y_{b,s} \rangle$. Defining $e_p^n = (\delta_{1,p}, \dots, \delta_{n,p})$ where $\delta_{i,j}$ is the Kronecker's delta², $\delta_{i,K}e_p^n$ is the *i*-th row of $\boldsymbol{\xi}_{K,p}$. Therefore,

$$\begin{split} \sum_{s=1}^{n} H_{s}^{(b,p)} &= \sum_{s=1}^{n} \langle Q_{s}^{(p)}, y_{b,s} \rangle = \sum_{s=1}^{n} \sum_{i=1}^{m} Q_{s}^{i,(p)} y_{b,s}^{i} \\ &= \sum_{i=1}^{m} \sum_{s=1}^{n} Q_{s}^{i,(p)} y_{b,s}^{i} = \sum_{i=1}^{m} \langle Q^{i,(p)}, \overline{(y_{b,1}^{i}, \dots, y_{b,n}^{i})} \rangle \\ &= \sum_{i=1}^{m} y_{b}^{i} \left(Q^{i,(p)} \right)^{\dagger} = \sum_{i=1}^{m} \left(x_{b}^{i} \mathbf{G}_{\mathcal{C}} \right) \left(Z^{i,(p)} \mathbf{G}_{\mathcal{C}^{\perp}} + \delta_{i,K} e_{p}^{n} \right)^{\dagger} \\ &= \sum_{i=1}^{m} x_{b}^{i} \overbrace{\mathbf{G}_{\mathcal{C}} (\mathbf{G}_{\mathcal{C}^{\perp}})^{\mathsf{T}}}^{0} \left(Z^{i,(p)} \right)^{\dagger} + x_{b}^{K} \mathbf{G}_{\mathcal{C}} \left(e_{p}^{n} \right)^{\dagger} \\ &\stackrel{(a)}{=} y_{b}^{K} \left(e_{p}^{n} \right)^{\dagger} = y_{b,p}^{K}, \end{split}$$

where (a) holds because the dual of a code is its nullspace. If L > 1, we have that $H_s^{(l,b,p)}$ is the *l*-th entry of $\langle Q_s^{(p)}, y_{b,s} \rangle$ written as vector of $(\mathbb{F}_2^2)^L$. Then, by the same arguments as above, we get $\sum_{s=1}^n H_s^{(l,b,p)} = y_{b,p}^{K,(l)}$. As the bijection of (1) between \mathbb{F}_{4^L} and $(\mathbb{F}_2^2)^L$ preserves addition, we have that

$$\begin{split} \sum_{s=1}^{n} H_{s}^{(b,p)} &= \sum_{s=1}^{n} \left(H_{s}^{(1,b,p)}, \dots, H_{s}^{(L,b,p)} \right) \\ &\stackrel{(1)}{=} \left(\sum_{s=1}^{n} H_{s}^{(1,b,p)}, \dots, \sum_{s=1}^{n} H_{s}^{(L,b,p)} \right) \\ &= \left(y_{b,p}^{K,(1)}, \dots, y_{b,p}^{K,(L)} \right) = y_{b,p}^{K}. \end{split}$$

The same argument applies to the packetization of the element $G^{(b,p)} = (G^{(1,b,p)}, \ldots, G^{(L,b,p)})$. Thus, the correctness of the protocol is proved for every $n \in \mathbb{N}$.

Remark 3. The presented scheme can be viewed as the "quantum version" of the PIR scheme for MDS coded storage in [27], for those familiar with the schemes of [27], [13] we shortly elaborate on their connection to the presented scheme here. In [27] the vector holding the n replies of the servers (denoted H_s in our work) can be viewed as a random codeword of a single parity check (SPC) code plus one symbol of the desired file added in one (known) position. As is the definition of SPCs, summing over all components of this received vector leaves only the symbol of the desired file. This

 $^2 {\rm The}$ Kronecker's delta is defined to be $\delta_{i,j}=1$ if $i=j, \ \delta_{i,j}=0$ otherwise.

sum is exactly the sum in (9). In [13] the scheme of [27] was generalized to any number of colluding servers t and storage code dimension k with $t + k \leq n$, allowing for the recovery of up to n - (k + t - 1) symbols in each round. Similarly, the received vector is a random codeword, but symbols of the desired file are added in multiple positions. To recover each of the desired symbols, the user performs multiple, distinct linear combinations of the remaining positions. In this case, for a fixed dimension k and collusion resistance t, every additional symbol that is retrieved gives an additional symbol of the desired file, as the same symbols can be used to perform the respective linear combination for each symbol. The property that allows our quantum PIR protocol, as well as the protocols in [18], [20], to increase the rate compared to the classic setting is the fact that the user already receives a linear combination of these elements as an outcome of the quantum measurement, and therefore does not have to download all the symbols H_s separately. However, this quantum measurement entails that only one single linear combination can be performed, and thereby only one symbol retrieved per round. This leads to the condition n - (k + t - 1) = 1 or equivalently n = k + t. Note that since the restriction of an MDS code to a subset of positions is again an MDS code, we can always apply the protocol to a subset of k + t servers if the actual number of servers in a storage system is n > k + t.

Lemma 2. The scheme of Section IV-A is symmetric and protects against t-collusion in the sense of Definition 2.

Proof. Privacy in the quantum part of the protocol follows directly from the privacy of the protocol with all but one servers colluding. For details, we refer the reader to [20]. Intuitively, a colluding set of servers has access to their received queries and quantum states entangled with states of servers (possibly) outside of the colluding set. They could infer some more information about the file index by measuring these states, however, as this would consume the entanglement, the correctness of the protocol cannot be guaranteed anymore in this case. As the servers are honest-but-curious, *i.e.*, have to ensure that the user obtains the requested file, this is not possible with the specified number q_{ent} of qubits sharing a maximally entangled state. On the other hand, any set of at most t colluding nodes can in any case share all data between them, so increasing the number of qubits sharing a maximally entangled state within this colluding set does not breach privacy. It remains to be shown that the queries received by a set of at most t colluding nodes reveal no information about the file index, which directly follows from the privacy of the protocol in [27]. For completeness, we include a short proof here for both user and server privacy. Consider a set $\mathcal{T} \subset [n]$ with $|\mathcal{T}| \leq t$ of colluding servers. The set of queries these servers receive is given by $\{Q_s^{(p)} \mid s \in \mathcal{T}, p \in [k]\}$. By the MDS property of the dual code \mathcal{C}^{\perp} any subset of t columns of $\mathbf{G}_{\mathcal{C}^{\perp}}$ is linearly independent. As the vectors $Z_1^{(p)}, ..., Z_{n-k}^{(p)}$ are uniformly distributed and chosen independently for each $p \in [k]$, any subset of t columns of

$$\left[\begin{array}{ccc} Z_1^{(p)} & \cdots & Z_{n-k}^{(p)} \end{array}\right] \cdot \mathbf{G}_{\mathcal{C}^{\perp}}$$

is statistically independent and uniformly distributed. The sum of a uniformly distributed vector and an independently chosen vector is again uniformly distributed, and therefore adding the matrix $\boldsymbol{\xi}_{K,p}$ does not incur any dependence between any subset of t columns and the file index K. Thus, user privacy is achieved. For each $l \in [L]$, server secrecy is achieved because in every round b the received state of the user is independent of the fragments $y_{b,p}^{i,(l)}$ with $i \neq K$ and the measurement outcomes $G_s^{(l,b,p)}$ are mutually independent and independent of any file for all $s \in \{2, \ldots, n-1\}$.

Unlike in the classical setting, the servers in the quantum setting do not need access to some shared randomness that is hidden from the user to achieve server secrecy. However, this should not be viewed as an inherent advantage since the servers instead share entanglement.

Theorem 1. The QPIR rate of the scheme in Section IV-A is

$$R_{\text{QPIR}} = \begin{cases} \frac{2}{k+t}, & \text{if } k+t \text{ is even,} \\ \frac{2}{k+t+1}, & \text{if } k+t \text{ is odd.} \end{cases}$$

Proof. As increasing *n* will not affect the rate, let us assume n = k + t. See Remark 3 for more detailed discussion. The upload cost is $U_{\text{QPIR}} = kn |Q| = kmn$ and $\lim_{F \to \infty} \frac{U_{\text{QPIR}}}{F} = \lim_{\beta \to \infty} \frac{kmn}{2kL\beta} = 0$. Hence, we consider the upload cost to be negligible compared to the download cost for a large file size *F*. The download cost is Ln or L(n+1) qubits per round and piece, *i.e.*, $\mathfrak{q}_{\text{out}} = kLn\beta$ or $\mathfrak{q}_{\text{out}} = kL(n+1)\beta$ qubits, if *n* is even or odd, respectively. The information retrieved is a symbol of \mathbb{F}_{4^L} per round and piece, *i.e.*, $I_{\text{QPIR}} = k\beta \log_2(4^L) = 2kL\beta$ bits. Thus, the rate is $R_{\text{QPIR}} = \frac{2kL\beta}{kLn\beta} = \frac{2}{n}$ if *n* is even and $R_{\text{QPIR}} = \frac{2kL\beta}{kL(n+1)\beta} = \frac{2}{n+1}$ if *n* is odd.

V. [4,2]-CODED QPIR EXAMPLE

Let us consider n = 4 servers. Then L = 1, and the base field is $\mathbb{F}_4 = \{0, 1, \alpha, \alpha^2\}$ where α is a primitive element that satisfies

$$\alpha^2 + \alpha + 1 = 0. \tag{10}$$

Suppose also $\beta = 1$, hence the set of files $x^i = (x_1^i, x_2^i)$ is given by $\mathcal{X} = \{x^i \in (\mathbb{F}_4)^2 : i \in [m]\}$. The files are encoded with a [4, 2]-Reed–Solomon storage code with generator matrix

$$\mathbf{G}_{\mathcal{C}} = \begin{bmatrix} 1 & 0 & \alpha^2 & \alpha \\ 0 & 1 & \alpha & \alpha^2 \end{bmatrix}.$$

Hence, the codewords are

$$y^{i} = x^{i} \mathbf{G}_{\mathcal{C}} = \begin{bmatrix} x_{1}^{i} & x_{2}^{i} & \alpha^{2} x_{1}^{i} + \alpha x_{2}^{i} & \alpha x_{1}^{i} + \alpha^{2} x_{2}^{i} \end{bmatrix}.$$

Server $s \in [4]$ stores the *s*-th symbol of y^i , namely y_s^i . **Preparation Step**. For each $p \in [2]$ the servers prepare the following qubits and states. Server $s \in \{2, 3\}$ possesses 3 qubits $\mathcal{H}_s^{\mathcal{L},(p)}$, $\mathcal{H}_s^{\mathcal{R},(p)}$ and $\mathcal{H}_s^{(p)}$. The first and the last server possess qubits $\mathcal{H}_1^{(p)}$ and $\mathcal{H}_3^{(p)}$, respectively. Each pair $(\mathcal{H}_1^{(p)}, \mathcal{H}_2^{\mathcal{L},(p)})$, $(\mathcal{H}_2^{\mathcal{R},(p)}, \mathcal{H}_3^{\mathcal{L},(p)})$, $(\mathcal{H}_3^{\mathcal{R},(p)}, \mathcal{H}_4^{(p)})$ and $(\mathcal{H}_2^{(p)}, \mathcal{H}_3^{(p)})$ shares a maximally entangled state $|\Phi\rangle^{(p)}$. Thus, in this step servers prepare a total of $q_{in} = 2 \cdot (3 \cdot 2 + 2) = 16$ qubits and The protocol for querying the K-th file x^K is depicted in Figure 6 and is described as follows:

(1) The user wants to retrieve the symbol y_p^K stored in server $p \in [2]$. He generates two independent and uniformly random vectors $Z_1^{(p)}, Z_2^{(p)} \in (\mathbb{F}_4)^m$, and encodes them as codewords of the dual code of C. In other words, the user builds the queries $Q_1^{(p)}, \ldots, Q_4^{(p)}$ multiplying the random vectors by the generator matrix³ $\mathbf{G}_{\mathcal{C}^{\perp}} = \mathbf{G}_{\mathcal{C}}$, *i.e.*, during round p the queries are

$$\begin{bmatrix} Q_1^{(p)} & Q_2^{(p)} & Q_3^{(p)} & Q_4^{(p)} \end{bmatrix} = \begin{bmatrix} Z_1^{(p)} & Z_2^{(p)} \end{bmatrix} \mathbf{G}_{\mathcal{C}^{\perp}} + \boldsymbol{\xi}_{K,p}$$
$$= \begin{bmatrix} Z_1^{(p)} & Z_2^{(p)} & \alpha^2 Z_1^{(p)} + \alpha Z_2^{(p)} & \alpha Z_1^{(p)} + \alpha^2 Z_2^{(p)} \end{bmatrix} + \boldsymbol{\xi}_{K,p}$$

where $\xi_{K,p}$ is a matrix whose (K, p)-th entry is 1 and all the other entries are 0.

- (2) The user sends query $Q_s^{(p)}$ to each server $s \in [4]$.
- (3) Server $s \in [4]$ computes $H_s^{(p)} = \langle Q_s^{(p)}, y_s \rangle \in \mathbb{F}_4$. For bijection (1) each $H_s^{(p)}$ can be written as an element of \mathbb{F}_2^2 . Then, the first and the last server apply $\mathbf{W}(H_1^{(p)})$ and $\mathbf{W}(H_4^{(p)})$ to the qubits $\mathcal{H}_1^{(p)}$ and $\mathcal{H}_4^{(p)}$, respectively. Server $s \in \{2, 3\}$ applies $\mathbf{W}(H_s^{(p)})$ to the qubit $\mathcal{H}_s^{\mathcal{L},(p)}$ and performs a Bell measurement on $\mathcal{H}_s^{\mathcal{L},(p)} \otimes \mathcal{H}_s^{\mathcal{R},(p)}$ whose outcome is denoted by $G_s^{(p)} \in \mathbb{F}_2^2$. Finally, server s applies $\mathbf{W}(G_s^{(p)})$ to the qubit $\mathcal{H}_s^{(p)}$. This last operation initializes the two-sum transmission protocol (cf. Sec. II-C) between server 2, server 3 and the user: the input qubits $\mathcal{H}_2^{(p)} \otimes \mathcal{H}_3^{(p)}$ are used to send $G_2^{(p)} + G_3^{(p)}$ to the user.
- (4) Each server sends its qubit $\mathcal{H}_s^{(p)}$ to the user.
- (5) The user performs a Bell measurement to the pair $\mathcal{H}_2^{(p)} \otimes \mathcal{H}_3^{(p)}$ to retrieve $G^{(p)} = G_2^{(p)} + G_3^{(p)}$ via the two-sum transmission protocol. He applies $\mathbf{W}(G^{(p)})$ to the qubit $\mathcal{H}_4^{(p)}$ and performs a Bell measurement on $\mathcal{H}_1^{(p)} \otimes \mathcal{H}_4^{(p)}$, whose outcome is y_p^K with probability 1.
- (6) Repeat all the previous steps for every piece $p \in [2]$.
- (7) Since servers 1 and 2 contain the symbols x_1^i and x_2^i respectively, the user can directly build the file $x^K = (x_1^K, x_2^K)$.

The operations performed by the servers and the download step (Step 4) are visualized in Figure 7. After these steps, the user possesses the entangled pairs of qubits $\mathcal{H}_2^{(p)} \otimes \mathcal{H}_3^{(p)}$ and $\mathcal{H}_1^{(p)} \otimes \mathcal{H}_4^{(p)}$ for each $p \in [2]$. The states of those two pairs are, respectively,

$$\mathbf{W}_{2}\left(G_{2}^{(p)}\right)\mathbf{W}_{3}\left(G_{3}^{(p)}\right)|\Phi\rangle^{(p)} \stackrel{(7),(5)}{\cong} (-1)^{\phi_{G}^{(p)}}\mathbf{W}_{3}\left(G^{(p)}\right)|\Phi\rangle^{(p)},$$
$$(-1)^{\phi_{4}^{(p)}}\mathbf{W}_{4}\left(\sum_{s=1}^{4}H_{s}^{(p)}+G^{(p)}\right)|\Phi\rangle^{(p)},$$

where $\sum_{s=1}^{4} H_s^{(p)} = x_p^K$, $\phi_G^{(p)} \in \mathbb{F}_2$ is determined upon $G_2^{(p)}$ and $G_3^{(p)}$, and $\phi_4^{(p)} \in \mathbb{F}_2$ is determined upon

³The code chosen in this example is self-dual.

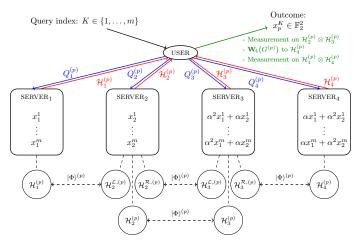


Figure 6. QPIR protocol with an [4, 2]-RS code, as described in Section V. Step 2 is depicted in blue, Step 4 in red and Step 5 in green.

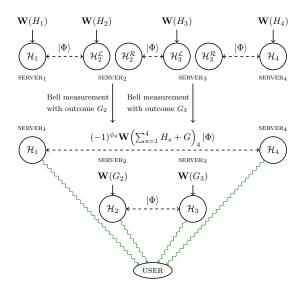


Figure 7. Servers' operations and download step (depicted in green) for the QPIR protocol with a [4, 2]-RS code, as described in Section V. These operations are performed for every $p \in [2]$. Here, we dropped the superscript (p) for a clearer visualization.

 $H_1^{(p)},H_2^{(p)},H_3^{(p)},H_4^{(p)}$ and $G^{(p)}.$ In fact, assuming p=1,

$$\begin{split} \sum_{s=1}^{4} H_s^{(1)} &= \sum_{i=1}^{m} \left(Q_1^i + \delta_{iK} \right) y_1^i + \sum_{i=1}^{m} Q_2^i y_2^i + \sum_{i=1}^{m} Q_3^i y_3^i \\ &+ \sum_{i=1}^{m} Q_4^i y_4^i = \sum_{i=1}^{m} Z_1^i x_1^i + x_1^K + \sum_{i=1}^{m} Z_2^i x_2^i \\ &+ \sum_{i=1}^{m} \left(\alpha^2 Z_1^i + \alpha Z_2^i \right) \left(\alpha^2 x_1^i + \alpha x_2^i \right) \\ &+ \sum_{i=1}^{m} \left(\alpha Z_1^i + \alpha^2 Z_2^i \right) \left(\alpha x_1^i + \alpha^2 x_2^i \right) \\ &\stackrel{(10)}{\cong} x_1^K + \sum_{i=1}^{m} Z_1^i x_1^i + \sum_{i=1}^{m} Z_2^i x_2^i + \sum_{i=1}^{m} \alpha Z_1^i x_1^i \\ &+ \sum_{i=1}^{m} Z_1^i x_2^i + \sum_{i=1}^{m} Z_2^i x_1^i + \sum_{i=1}^{m} \alpha^2 Z_2^i x_2^i + \sum_{i=1}^{m} \alpha^2 Z_1^i x_1^i \\ &+ \sum_{i=1}^{m} Z_1^i x_2^i + \sum_{i=1}^{m} Z_2^i x_1^i + \sum_{i=1}^{m} \alpha Z_2^i x_2^i \stackrel{(10)}{\cong} x_1^K. \end{split}$$

The proof for p = 2 is the same. Performing a Bell measurement on the first pair, the user retrieves $G^{(p)}$ and then applies $\mathbf{W}(G^{(p)})$ to the qubit $\mathcal{H}_4^{(p)}$. Doing so, the state of the second pair becomes

$$(-1)^{\phi_4^{(p)}} \mathbf{W}_4 \left(G^{(p)} \right) \mathbf{W}_4 \left(x_p^K + G^{(p)} \right) |\Phi\rangle^{(p)}$$
$$\stackrel{(5)}{=} (-1)^{\phi_u^{(p)}} \mathbf{W}_4 \left(x_p^K \right) |\Phi\rangle^{(p)},$$

where $\phi_u^{(p)} \in \mathbb{F}_2$ is determined upon $\phi_4^{(p)}, G^{(p)}$ and $x_p^K + G^{(p)}$. Performing now the Bell measurement on the second pair, the user retrieves x_p^K with probability 1. After retrieving x_1^K and x_2^K , the user depacketizes the requested file x^K .

User and server secrecy follow by Lemma 2. We now notice that a total of 4 qubits are transmitted to the user in each instance of Step 4. Hence, the rate is $R_{\text{QPIR}} = \frac{2 \cdot 2}{2 \cdot 4} = \frac{1}{2}$, since we recover four bits and download $q_{\text{out}} = 8$ qubits over two rounds.

For the related quantum circuits, see the Figure in Appendix.

VI. QPIR FROM DATABASES ENCODED WITH LOCALLY REPAIRABLE CODES

In this section we consider the application of the introduced protocol to a DSS encoded with an LRC [4], [5], [6], a code that allows for a small number code servers to be recovered locally, i.e., by only downloading data from a small subset of other servers that are in the same repair set^4 . For the classical setting this has been treated in [30], [31], [13]. Locality comes at the cost of a smaller minimum distance of the code, thereby establishing a trade-off between the locality and maximum number of server failures that is guaranteed to not induce data loss. The restriction of the rate for the scheme presented in Section IV-A arises from only being able to download a single symbol of the codeword corresponding to the desired file in each round (cf. Rem. 3). Interestingly, for a scheme with this restriction, regardless of whether it is a quantum or a classical system, it can be advantageous in terms of the retrieval rate to operate on a storage system that is encoded with a locally repairable code (LRC). Without such a restriction on the number of downloaded symbols, LRCs are not known to be able to improve the retrieval rates. Here, we only consider LRCs with disjoint repair sets, as formally defined in Definition 4. For a set of integers $\mathcal{A} \subset [n]$ denote the restriction of the [n, k] code C to the coordinates indexed by \mathcal{A} by $\mathcal{C}|_{\mathcal{A}}$.

Definition 4. An [n, k] code C is said to have (r, ρ) -locality if there exists a partition $\mathcal{P} = \{\mathcal{A}_1, ..., \mathcal{A}_\mu\}$ of [n] into sets \mathcal{A}_l with $|\mathcal{A}_l| \leq r + \rho - 1$, $\forall l \in [\mu]$ such that for the distance of the code restricted to the positions indexed by \mathcal{A}_l it holds that $d(\mathcal{C}_{\mathcal{A}_l}) \geq \rho$, $\forall l \in [\mu]$.

The sets $A_1, ..., A_{\mu}$ are referred to as the repair sets of the code and the restriction $C|_{A_l}$ of the code C to the positions of

⁴Note that in order to retrieve the *message* (part of a file) from a (nontrivial) LRC codeword, it is not sufficient to access a single repair set, *i.e.*, any information set of an LRC consists of positions from multiple repair sets.

 A_l as the *l*-th local code. We say a locally repairable code is *optimal* if it fulfills the Singleton-like bound [5], [6]

$$d(\mathcal{C}) \le n - k + 1 - \left(\left\lceil \frac{k}{r} \right\rceil - 1 \right) (\rho - 1)$$

with equality. A multitude of such optimal code families exist, e.g., see [4], [6], [7]. For simplicity, here we assume that r|k, so we can omit the ceiling operation. For an optimal LRC the local codes are $[r+\rho-1, r]$ -MDS codes [4], [6]. It can readily be seen that picking from $\frac{k}{r}$ local codes arbitrary r positions each results in an information set, by restricting the LRC to a subset $S \subset [n]$ of positions that is the union of $\frac{k}{r}$ repair sets. Then the distance is

$$d(\mathcal{C}|_{\mathcal{S}}) \ge n - k + 1 - \left(\frac{k}{r} - 1\right)(\rho - 1)$$
$$- \underbrace{\left(\frac{n}{r + \rho - 1} - \frac{k}{r}\right)(r + \rho - 1)}_{\text{maximal decrease in distance due to puncturing}} = \rho$$

and since each of the remaining repair sets is an $[r + \rho - 1, r]$ MDS code, it holds that $d(C|_S) = \rho$. Clearly, puncturing each of these local codes in any $\rho - 1$ positions does not decrease the dimension of the local code, and thereby also not the overall dimension. It follows that the remaining k positions form an information set of the LRC.

In the following we denote by PIR(n, k, t, i, j) a PIR scheme that retrieves 1 symbol with index j of the codeword corresponding to the *i*-th file from an [n, k] MDS coded storage system. The scheme for DSSs encoded with an LRC presented here relies on the repeated application of such a scheme to specific subsets of positions/servers. Note that the scheme introduced in Section IV-A can be viewed as a PIR(n, k, n-k, i, j) scheme applied in multiple rounds, once for each $j \in [k]$.

Now let the storage code C be an optimal $[n, k, r, \rho]$ LRC as in Definition 4 and $\mathcal{I} \subset \bigcup_{l=1}^{k/r} A_l$ be such that $|\mathcal{I} \cap A_l| = r, \forall l \in [\frac{k}{r}]$ (w.l.o.g. we choose the first $\frac{k}{r}$ repair sets $\mathcal{A}_1, ..., \mathcal{A}_{\frac{k}{r}}$). As shown above, performing the PIR scheme $\mathsf{PIR}(r + \rho - 1, r, \rho - 1, i, j), \forall j \in \mathcal{I}$ on the MDS code $\mathcal{C}_{\mathcal{A}_l}$ given by the repair set with $j \in \mathcal{A}_l$, results in an information set of the LRC and therefore allows for the *i*-th file to be recovered.

Corollary 1. Let $PIR(r + \rho - 1, r, \rho - 1, i, j)$ be the QPIR scheme of Section IV-A. Then, the retrieval rate of the above QPIR scheme from a DSS encoded with an $[n, k, r, \rho]$ LRC is

$$R_{\text{QPIR}} = \begin{cases} \frac{2}{r+t}, & \text{if } r+t \text{ is even,} \\ \frac{2}{r+t+1}, & \text{if } r+t \text{ is odd,} \end{cases}$$

for $0 \leq t < \rho$.

Proof. By Theorem 1 the rate of the scheme from Section IV-A, which is applied repeatedly to retrieve all symbols indexed by \mathcal{I} , is given by

$$R_{\text{QPIR}}^{\text{local}} = \left\{ \begin{array}{ll} \frac{2}{r+t}, & \text{ if } r+t \text{ is even,} \\ \frac{2}{r+t+1}, & \text{ if } r+t \text{ is odd,} \end{array} \right.$$

where $t = \rho - 1$. As the scheme is applied to the local repair

sets a total of k times to obtain k symbols of the desired file, the overall rate is equal to the local rate $R_{\text{QPIR}}^{\text{local}}$.

Note that for LRC coded storage the QPIR rate does no longer directly depend on the length n of the code. Since the locality parameter r is usually considerably smaller than the code dimension k, this results in an increase in the retrieval rate compared to the rate for MDS coded storage of Theorem 1. On the other hand, as ρ is typically small, this comes at the cost of a lowered resistance against collusion and total number of server failures that can be tolerated. However, the scheme is still able to resist more than $t = \rho - 1$ colluding servers, provided that no more than t servers collude per local group. Explicitly, for such collusion patterns, the scheme can resist collusion of up to $t\mu = (\rho - 1)\mu$ servers.

VII. CONCLUSIONS AND FUTURE WORK

In the classical private information retrieval (PIR) setup, a user wants to retrieve a file from a database or a distributed storage system (DSS) without revealing the file identity to the servers holding the data. In the quantum PIR (QPIR) setting, a user privately retrieves a classical file by receiving quantum information from the servers. The QPIR problem has been treated by Song et al. in the case of replicated servers, both without collusion and with all but one servers colluding. In this paper, the QPIR setting was extended to account for maximum distance separable (MDS) coded servers. The proposed protocol works for any [n, k]-MDS code and tcollusion with t = n - k. Similarly to the previous cases, the rates achieved are better than those known or conjectured in the classical counterparts. It was also demonstrated how the retrieval rates can be significantly improved by using locally repairable codes (LRCs) consisting of disjoint repair groups, each of which is an MDS code. Our next goal is to find the capacity of QPIR from coded and colluding servers. We may also consider different approaches (e.g., divide the servers into pairs and use the two-sum transmission protocol from each pair to the user), malicious servers and arbitrary coded servers in future work.

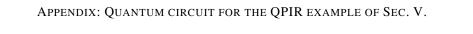
ACKNOWLEDGMENTS

The authors would like to thank Prof. M. Hayashi and S. Song for helpful discussions.

REFERENCES

- M. Allaix, L. Holzbaur, T. Pllaha, and C. Hollanti, "Quantum private information retrieval from MDS-coded and colluding servers," *arXiv* preprint arXiv:2001.05883, 2020.
- [2] B. Chor, O. Goldreich, E. Kushilevitz, and M. Sudan, "Private information retrieval," in *Proceedings of IEEE 36th Annual Foundations of Computer Science*. IEEE, 1995, pp. 41–50.
- [3] F. J. MacWilliams and N. J. A. Sloane, *The theory of error-correcting codes*, ser. North-Holland Mathematical Library. Elsevier, 1977, vol. 16.
- [4] C. Huang, M. Chen, and J. Li, "Pyramid codes: Flexible schemes to trade space for access efficiency in reliable data storage systems," ACM *Transactions on Storage (TOS)*, vol. 9, no. 1, pp. 1–28, 2013.
- [5] P. Gopalan, C. Huang, H. Simitci, and S. Yekhanin, "On the locality of codeword symbols," *IEEE Transactions on Information theory*, vol. 58, no. 11, pp. 6925–6934, 2012.
- [6] G. M. Kamath, N. Prakash, V. Lalitha, and P. V. Kumar, "Codes with local regeneration and erasure correction," *IEEE Transactions on Information Theory*, vol. 60, no. 8, pp. 4637–4660, 2014.

- [7] I. Tamo and A. Barg, "A family of optimal locally recoverable codes," *IEEE Transactions on Information Theory*, vol. 60, no. 8, pp. 4661– 4676, 2014.
- [8] H. Sun and S. A. Jafar, "The capacity of robust private information retrieval with colluding databases," *IEEE Transactions on Information Theory*, vol. 64, no. 4, pp. 2361–2370, 2017.
- [9] —, "The capacity of symmetric private information retrieval," *IEEE Transactions on Information Theory*, vol. 65, no. 1, pp. 322–329, 2018.
- [10] K. Banawan and S. Ulukus, "The capacity of private information retrieval from coded databases," *IEEE Transactions on Information Theory*, vol. 64, no. 3, pp. 1945–1956, 2018.
- [11] Q. Wang and M. Skoglund, "Symmetric private information retrieval for MDS coded distributed storage," in 2017 IEEE International Conference on Communications (ICC). IEEE, 2017, pp. 1–6.
- [12] K. Banawan and S. Ulukus, "The capacity of private information retrieval from Byzantine and colluding databases," *IEEE Transactions* on *Information Theory*, vol. 65, no. 2, pp. 1206–1219, Feb 2019.
- [13] R. Freij-Hollanti, O. W. Gnilke, C. Hollanti, and D. A. Karpuk, "Private information retrieval from coded databases with colluding servers," *SIAM Journal on Applied Algebra and Geometry*, vol. 1, no. 1, pp. 647–664, 2017.
- [14] H. Sun and S. A. Jafar, "Private information retrieval from MDS coded data with colluding servers: Settling a conjecture by Freij-Hollanti et al." *IEEE Transactions on Information Theory*, vol. 64, no. 2, pp. 1000– 1022, Feb 2018.
- [15] L. Holzbaur, R. Freij-Hollanti, and C. Hollanti, "On the capacity of private information retrieval from coded, colluding, and adversarial servers," in 2019 IEEE Information Theory Workshop (ITW). IEEE, 2019, pp. 1–5.
- [16] L. Holzbaur, R. Freij-Hollanti, J. Li, and C. Hollanti, "Towards the capacity of private information retrieval from coded and colluding servers," arXiv preprint arXiv:1903.12552, 2020.
- [17] H. Sun and S. A. Jafar, "The capacity of private information retrieval," *IEEE Transactions on Information Theory*, vol. 63, no. 7, pp. 4075–4088, 2017.
- [18] S. Song and M. Hayashi, "Capacity of quantum private information retrieval with multiple servers," arXiv preprint arXiv:1903.10209, 2019.
- [19] Q. Wang and M. Skoglund, "Secure symmetric private information retrieval from colluding databases with adversaries," in 2017 55th Annual Allerton Conference on Communication, Control, and Computing (Allerton), 2017, pp. 1083–1090.
- [20] S. Song and M. Hayashi, "Capacity of quantum private information retrieval with collusion of all but one of servers," *arXiv preprint arXiv*:1903.12556, 2019.
- [21] Q. Wang and M. Skoglund, "Linear symmetric private information retrieval for MDS coded distributed storage with colluding servers," in 2017 IEEE Information Theory Workshop (ITW). IEEE, 2017, pp. 71– 75.
- [22] I. Kerenidis and R. De Wolf, "Quantum symmetrically-private information retrieval," *Information Processing Letters*, vol. 90, no. 3, pp. 109–114, 2004.
- [23] F. L. Gall, "Quantum private information retrieval with sublinear communication complexity," arXiv preprint arXiv:1107.5881, 2011.
- [24] V. Giovannetti, S. Lloyd, and L. Maccone, "Quantum private queries," *Physical review letters*, vol. 100, no. 23, p. 230502, 2008.
- [25] S. Song and M. Hayashi, "Capacity of quantum private information retrieval with colluding servers," arXiv preprint arXiv:2001.04436, 2020.
- [26] D. Gottesman, "Stabilizer codes and quantum error correction," PhD thesis, California Institute of Technology, 1997.
- [27] R. Tajeddine, O. W. Gnilke, and S. El Rouayheb, "Private information retrieval from MDS coded data in distributed storage systems," *IEEE Transactions on Information Theory*, vol. 64, no. 11, pp. 7081–7093, 2018.
- [28] M. A. Nielsen and I. L. Chuang, *Quantum computation and quantum information*. Cambridge University Press, Cambridge, 2000.
- [29] A. S. Holevo, "Bounds for the quantity of information transmitted by a quantum communication channel," *Problemy Peredachi Informatsii*, vol. 9, no. 3, pp. 3–11, 1973.
- [30] U. Martínez-Peñas, "Private information retrieval from locally repairable databases with colluding servers," in 2019 IEEE International Symposium on Information Theory (ISIT). IEEE, 2019, pp. 1057–1061.
- [31] S. Kumar, E. Rosnes, and A. G. i Amat, "Private information retrieval in distributed storage systems using an arbitrary linear code," in 2017 IEEE International Symposium on Information Theory (ISIT). IEEE, 2017, pp. 1421–1425.



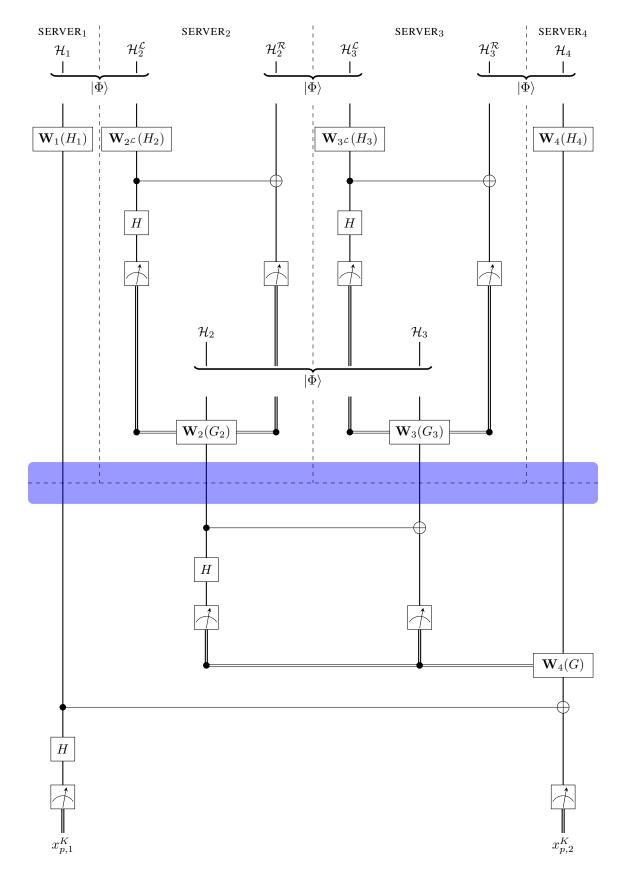


Figure 8. Quantum circuit for the [4, 2]-Reed–Solomon coded QPIR example. The blue rectangle represents the transmission of the four qubits from the servers to the user through 4 quantum channels.