Pathway Testing in Metabolomics with Globaltest, Allowing Post Hoc Choice of Pathways

Ningning Xu*

Department of Biomedical Data Sciences, Leiden University Medical Center and

Aldo Solari

Department of Economics, Management and Statistics, University of Milano-Bicocca and

Jelle Goeman

Department of Biomedical Data Sciences, Leiden University Medical Center

February 5, 2021

Abstract

The Globaltest is a powerful test for the global null hypothesis that there is no association between a group of features and a response of interest, which is popular in pathway testing in metabolomics. Evaluating multiple pathways, however, requires multiple testing correction. In this paper, we propose a multiple testing method, based on closed testing, specifically designed for the Globaltest. The proposed method controls the family-wise error rate simultaneously over all possible feature sets, and therefore allows post hoc inference, i.e. the researcher may choose the pathway database after seeing the data without jeopardizing error control. To circumvent the exponential computation time of closed testing, we derive a novel

^{*}The authors acknowledge NWO VIDI grant number 639.072.412.

shortcut that allows exact closed testing to be performed on the scale of metabolomics data. An R package ctgt is available on CRAN. We illustrate the shortcut on several metabolomics data examples.

Keywords: family-wise error rate; high-dimensional data; pathway analysis; selective inference;

1 Introduction

In high-dimensional data, features may often be meaningfully taken together in sets or groups. It has been suggested in genomics that pathways, sets of biologically related genes, can better reflect the underlying biological events than single-SNP analysis (Wang et al., 2010). This is especially true in metabolomics, where each metabolic pathway is a group of functionally-associated metabolites. Analyzing metabolomics data in terms of such pathways provides mechanistic insights into the underlying biology (Xia et al., 2015).

Many methods can be used for pathway testing in metabolomics, for instance "GSEA" (Subramanian et al., 2005), "PAGE" (Kim and Volsky, 2005) and "SAM-GS" (Dinu et al., 2007). One very popular method is the Globaltest (Goeman et al., 2004), originally proposed in the context of gene set testing in transcriptomics. Goeman et al. (2006) proved that Globaltest is locally most powerful on average in a neighborhood of the null hypothesis and remains valid and powerful in high-dimensional data with more features than observations. Furthermore, the method adapts to the correlation structure in the data. In MetaboAnalyst (Xia et al., 2015), a web-based analytical pipeline for metabolomics data, Globaltest is the default testing approach for pathway analysis.

When many pathways are tested, multiple testing correction methods are necessary. Researchers may either control the family-wise error rate (FWER), the probability of at least one false rejection, or the false discovery rate (FDR), the expected proportion of false rejections among all rejections. We follow Meijer and Goeman (2016), who argued that FWER is more appropriate for pathway testing than FDR, which can be difficult to interpret when pathways are nested. To control FWER, several multiple testing methods have been proposed combining Globaltest with Bonferroni, such as the Focus Level procedure (Goeman and Mansmann, 2008), DAG (Meijer and Goeman, 2015), and Structured Holm

(Meijer and Goeman, 2016). All these methods control the error rate over a collection of pathways that must be specified before the data are seen. When there are numerous pathways with large overlaps, Bonferroni-based methods may be overly conservative.

There have been a surge of specialized databases for metabolic pathways in the past decade (Likić, 2006), such as KEGG (Kyoto Encyclopedia of Genes and Genomes) (Kanehisa et al., 2002), WikiPathways (Slenter et al., 2017), BioCyc (Karp et al., 2019) and SMPDB (The Small Molecule Pathway Database) (Frolkis et al., 2010). While the information in these pathway databases overlaps, the databases differ markedly from each other. Each contains many unique pathways not present in other databases. Even when the same pathway is present in multiple databases, the metabolites associated with the pathway in each database can be quite different (Mubeen et al., 2019). The abundance of pathway information in all these databases is in principle a good thing, providing a wealth of information for the researcher to use. However it creates a conundrum when correcting for multiple testing, since current methods require researchers to declare, before seeing the data, which pathway database(s) will be used. Researchers either have to restrict to a single database, limiting the information available to them, or declare to use all databases and incur an unnecessarily large multiple testing penalty due to the numerous overlapping pathways. Too often, current practice, unfortunately, is to correct for multiple testing only within each database even when multiple databases have been used (López-Ibáñez et al., 2016).

To illustrate the loss of FWER control when correcting for multiple testing only within database, we simulated null data by permuting the 0/1 response 2000 times based on a real data set with 92 observations and 47 metabolites (Taware et al., 2018). We consider a total of 6 annotation databases: "KEGG", "Biocyc", "SMPDB", "Biofunction", "Protein"

from Metabolites Biological Role (MBROLE) (López-Ibáñez et al., 2016) and "Wiki" from "rWikiPathways" (Slenter et al., 2017). Table 1 shows that DAG, Focus Level and Structured Holm control the FWER at the pre-specified level of 5% within each database, as expected. However, when considering all databases simultaneously, an error corresponds to rejecting at least one true null hypothesis in any database. In this case, DAG, Focus Level and Structured Holm have a FWER of 11.9%, 12.3% and 8.3%, respectively, largely exceeding the 5% level.

Table 1: FWER for different methods (DAG, Focus Level and Structured Holm at level 5%) per database and simultaneously over all databases.

Database	KEGG	Biocyc	SMPDB	Biofunction	Protein	Wiki	Overall
No. of pathways	16	18	4	8	12	7	65
DAG	3.9%	3.5%	4.5%	3.4%	4.4%	3.0%	11.9%
Focus Level	3.8%	3.6%	4.5%	3.7%	3.8%	3.1%	12.3%
Structured Holm	2.3%	2.9%	3.2%	3.6%	2.7%	2.9%	8.3%

Ideally, researchers should be able to choose the pathway databases after seeing the data, while still maintaining strict FWER control. Such post hoc inference is possible using closed testing (Marcus et al., 1976). Closed testing controls FWER for all possible feature sets, and therefore allows researchers to postpone the selection of pathways of interest after seeing the data. Goeman et al. (2019) proved that only closed testing procedures are admissible for FWER control of pathways, i.e. all other procedures either are equivalent to closed testing or can be improved using closed testing. Closed testing has been explored for pathway analysis in genomics by ("SEA", Ebrahimpoor et al., 2019), building upon applications in

neuroimaging (Rosenblatt et al., 2018). However, "SEA" uses the Simes' test (Simes, 1986) as the pathway test, which requires assumption on positive dependence of p-values (Sarkar and Chang, 1997) and is conservative when p-values are strongly dependent. Simes is an unusual pathway test to use in metabolomics, and it would be desirable to use Globaltest instead.

In this work, we develop closed testing for FWER control with Globaltest pathway analysis for application to metabolomics. The major challenge to perform closed testing is computational: it requires exponentially many tests. We develop novel shortcuts to overcome this limitation by reducing the exponential number of Globaltests to linear. We first propose a "single-step" shortcut that is fast but approximate to the full closed testing procedure. It guarantees strong FWER control but may be conservative. To gain power, we then embed the single-step shortcut within a branch and bound algorithm, leading to an "iterative" shortcut. The iterative shortcut will approximate the full closed testing procedure closer and closer as we iterate longer, trading computation time for power and converging eventually to the exact closed testing result. On the scale of typical metabolomics data (\approx 300 features), the exact closed testing result for a pathway can be obtained in seconds on a regular PC.

Although Globaltest is derived in the context of all generalized linear models we focus in this paper on logistic regression only, which is the most popular generalized linear model used with Globaltest. We first revisit Globaltest and its properties in Section 2 and the closed testing procedure in Section 3. We introduce the main idea of the single-step shortcut in Section 4 and the iterative extension in Section 5. In the remaining sections, we explore applications of our method on real metabolomics datasets.

2 The Globaltest

The data generated in metabolomics usually consist of measurements performed on subjects under different conditions. Suppose we have n independent subjects on which we have measured hundreds of metabolite variables and a 0/1 response representing two different conditions. We gather the n observations into a response vector \mathbf{y} and a design matrix partitioned into an $n \times m$ matrix \mathbf{X} of metabolites and an $n \times z$ matrix \mathbf{Z} including the intercept term and potential confounders we would like to adjust for, e.g. age and gender. As we are interested in large-scale metabolomics, we allow the number of metabolites to be larger than the number of subjects, i.e. m > n, although we assume that z < n.

To denote a pathway we will use the index set $R \subset \{1, ..., m\}$ of the metabolites it includes, and we will write r = |R| for its cardinality and \mathbf{X}_R for the submatrix of \mathbf{X} formed from columns indexed by R. Globaltest (Goeman et al., 2004, 2006, 2011) is a powerful testing method to test pathways for association with the response, especially in the case that many metabolites in the pathway are associated with the response in a small way. The Globaltest assumes the logistic model

$$\mathbb{E}(\mathbf{y} \mid \mathbf{Z}, \mathbf{X}_R) = h(\mathbf{Z}\boldsymbol{\gamma} + \mathbf{X}_R\boldsymbol{\beta}),\tag{1}$$

to test the null hypothesis

$$\beta = 0$$

for a r-dimensional vector $\boldsymbol{\beta}$, where $h(t) = \exp(t)/(1 + \exp(t))$ is the standard logistic function and $\boldsymbol{\gamma}$ is a z-dimensional vector of nuisance parameters.

The Globaltest statistic for testing $\beta = 0$ in the model (1) is given by

$$g_R = \mathbf{y}^{\mathsf{T}} (\mathbf{I} - \mathbf{H}) \mathbf{X}_R \mathbf{X}_R^{\mathsf{T}} (\mathbf{I} - \mathbf{H}) \mathbf{y}$$
 (2)

where **I** is the identity matrix of size n and $\mathbf{H} = \mathbf{Z}(\mathbf{Z}^{\mathsf{T}}\mathbf{Z})^{-1}\mathbf{Z}^{\mathsf{T}}$. It can be seen from (2) that the Globaltest statistic is the sum of the test statistics calculated for the single metabolites in R, that is, $g_R = \sum_{i \in R} g_i$, where $g_i = \mathbf{y}^{\mathsf{T}}(\mathbf{I} - \mathbf{H})\mathbf{X}_i\mathbf{X}_i^{\mathsf{T}}(\mathbf{I} - \mathbf{H})\mathbf{y}$.

Theorem 1 in Goeman et al. (2011) shows that the null distribution of g_R is asymptotically equivalent to a weighted sum of independent χ_1^2 variables, i.e.

$$\sum_{i=1}^{n} \lambda_i^R \chi_1^2 \tag{3}$$

where the weights $\lambda_1^R \geq \cdots \geq \lambda_n^R$ are the eigenvalues of the positive semidefinite matrix $\mathbf{\Sigma}^{1/2}(\mathbf{I} - \mathbf{H})\mathbf{X}_R\mathbf{X}_R^{\mathsf{T}}(\mathbf{I} - \mathbf{H})\mathbf{\Sigma}^{1/2}$ in descending order. Here $\mathbf{\Sigma}$ is the diagonal covarance matrix of \mathbf{y} under the null hypothesis, with entries $\mathbb{E}(\mathbf{y} \mid \mathbf{Z})(1 - \mathbb{E}(\mathbf{y} \mid \mathbf{Z}))$.

For a pre-specified significance level α , we can approximate the Globaltest critical value

$$c_R = c(\boldsymbol{\lambda}^R)$$

by the $1-\alpha$ quantile of the asymptotic null distribution, where we have made the dependence of c_R on the eigenvalues $\lambda^R = (\lambda_1^R, \dots, \lambda_n^R)$ explicit. To compute the critical value c_R , Goeman et al. (2011) suggested to use the algorithms proposed by Imhof (1961) and Robbins and Pitman (1949). Robbins' algorithm, though slightly slower on average, is numerically more stable and less vulnerable to the problem of premature convergence.

The following Proposition 1 shows that the Globaltest $\phi_R = \mathbb{1}\{g_R \geq c_R\}$ is an asymptotically valid α -level test. The proof is in the supplementary material.

Proposition 1. Assume that the logistic model in (1) holds with $\beta = 0$, then

$$\lim_{n\to\infty} \mathbb{E}(\phi_R) \le \alpha,$$

that is, the Globaltest has asymptotic type I error control.

3 Closed Testing

When testing pathways, we are interested in finding pathways in which there is evidence of some association between the signal of the metabolites in the pathway and the response. We suppose some metabolites are associated with the response and some metabolites are not associated with the response, i.e. null metabolites. As usual with Globaltest, we adopt the self-contained paradigm for pathway testing (Goeman and Bühlmann, 2007), in which a null pathway is defined as a pathway containing only null metabolites. Let $F = \{1, \dots, m\}$ be the set of all metabolites, and $N \subseteq F$ the set of all null metabolites. For any pathway $R \subseteq F$, the self-contained null hypothesis of pathway R is

$$H_R: R \subseteq N.$$
 (4)

To allow post hoc inference we will control FWER for the family $\mathcal{F}=2^F$ of all 2^m possible pathways. The collection of null pathways is $\mathcal{N}=\{I\in\mathcal{F}\colon I\subseteq N\}$. Our goal is to design a test procedure that rejects the collection of pathways $\mathcal{X}\subseteq\mathcal{F}$ in such a way that FWER is controlled, i.e.

$$\Pr(\mathcal{X} \cap \mathcal{N} \neq \emptyset) \le \alpha. \tag{5}$$

To obtain such FWER control we will use the closed testing procedure (Marcus et al., 1976). Closed testing requires that the family of hypotheses is closed under intersection: for all H_A , H_B in the family we should have $H_A \cap H_B$ in the family. This is easy to check for the hypothesis family $\{H_I: I \in \mathcal{F}\}$, since $H_A \cap H_B = H_{A \cup B}$. A null hypothesis H_I is rejected by closed testing if and only if all the hypotheses that are implied by it have been rejected by a level α test. Formally, suppose for every $I \in \mathcal{F}$, ψ_I is a test of H_I with 1 indicating rejection and 0 non-rejection. Closed testing rejects $\mathcal{X} = \{I \in \mathcal{F}: \psi_I^F = 1\}$,

where

$$\psi_I^F = \min\{\psi_S \colon I \subseteq S \subseteq F\}.$$

The closed testing has FWER control (5) if ψ_N is a valid α -level test of H_N , i.e. when $\mathbb{E}(\psi_N) \leq \alpha$ (Marcus et al., 1976). This generalizes to asymptotic FWER control if the test for H_N is asymptotically valid, as we summarize in the following Proposition 2; see supplementary material for the proof.

Proposition 2. If
$$\lim_{n\to\infty} \mathbb{E}(\psi_N) \leq \alpha$$
, then $\lim_{n\to\infty} \Pr(\mathcal{X} \cap \mathcal{N} \neq \emptyset) \leq \alpha$.

Based on the discussion above, to be able to use closed testing with Globaltest, we need to assume that the Globaltest ϕ_N is an asymptotically valid α -level test of H_N . We thus assume that the logistic model holds for model N, i.e.

Assumption 1
$$\mathbb{E}(\mathbf{y} \mid \mathbf{Z}, \mathbf{X}_N) = h(\mathbf{Z}\boldsymbol{\gamma}).$$

Under this assumption, Globaltest for H_N is an asymptotically valid α level test, based on Proposition 1, and consequently FWER control (5) applies by Proposition 2. We note that we only need to assume the correct model specification for one single logistic regression model, i.e. model N. This is important, since it is not generally possible for several nested logistic models to be simultaneously valid (Gail et al., 1984). This robustness to model misspecification is a useful and often overlooked property of closed testing.

4 Single-step Shortcut

A hypothesis H_R can be rejected by closed testing if all hypotheses H_S with $R \subseteq S \subseteq F$ are rejected by the Globaltest at level α . However, this results in exponential computational complexity of closed testing, which can be problematic for large-scale metabolomics

data sets. Shortcuts, efficient algorithms, are thus necessary to reduce computation time (Brannath and Bretz, 2010; Gou et al., 2014; Dobriban, 2018). Shortcuts can be exact or approximate. Approximate shortcuts control FWER, but sacrifice power relative to the full closed testing procedure. In this paper, we first derive an approximate single-step shortcut and subsequently an exact iterative shortcut for closed testing with Globaltest. We start with the single-step shortcut.

4.1 Main Idea

For any set R of interest, closed testing rejects H_R with asymptotic FWER control at level α if and only if

$$g_S \ge c_S$$
, for all $R \subseteq S \subseteq F$.

This means that naively we have to calculate test statistics and critical values of Globaltest for a total of $2^{|F|-|R|}$ hypotheses.

For illustration, we use a recurring toy example with n = 100 observations, m = 5 features and a binary response. Let $F = \{1, 2, 3, 4, 5\}$ be the index set of all features. Suppose that we want to test whether $R = \{3\}$ is associated with the response or not. By closed testing, we have to calculate all test statistics g_S and critical values c_S for testing all H_S with $R \subseteq S \subseteq F$. All g_S and g_S are presented in Figure 1 by circles and triangles respectively. For each pair of (g_S, c_S) , if circles are above triangles, closed testing then rejects H_R .

Define $\ell_S = \sum_{i=1}^n \lambda_i^S$ as the "level" of H_S . This definition facilitates the construction of the "single-step" shortcut since the comparison between g_S and c_S is restricted to the range $[\ell_R, \ell_F]$; see the x-axis in Figure 1. The main idea of the single-step shortcut is as follows. We propose to construct a minimum test statistic line $g_{min}(\ell)$ and a maximal critical value

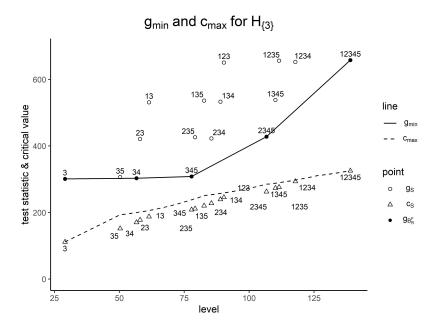


Figure 1: Single-step shortcut for testing $H_{\{3\}}$. Circles and triangles denote test statistics and critical values, respectively, for all H_S with $R \subseteq S \subseteq F$. The solid line represents the minimum test statistic $g_{min}(\ell)$ and the dashed line represents the maximal critical value $c_{max}(\ell)$.

line $c_{max}(\ell)$, both are monotonically increasing on $\ell \in [\ell_R, \ell_F]$ such that

$$g_S \ge g_{min}(\ell_S)$$
 (i)

and

$$c_S \le c_{max}(\ell_S). \tag{ii}$$

If such $g_{min}(\ell)$ and $c_{max}(\ell)$ can be established, we then simply compare the two lines instead of the exponentially many test statistics and critical values. When the g_{min} line is above the c_{max} line, H_R is surely rejected by closed testing, as the following lemma says.

Lemma 1. If g_{min} and c_{max} satisfy (i) and (ii), respectively, then closed testing rejects H_R at level α when $g_{min}(\ell) \geq c_{max}(\ell) \ \forall \ \ell \in [\ell_R, \ell_F]$.

Proof of Lemma 1 is in the supplemental file. In the following we will show how to construct $g_{min}(\ell)$ and $c_{max}(\ell)$.

4.2 The Minimum Test Statistic

We define the minimum test statistic $g_{min}(\ell)$, $\ell \in [\ell_R, \ell_F]$ by using the lower convex hull algorithm (Brönnimann et al., 2004). Given a set of points in the plane, the lower convex hull algorithm computes a line through the bottommost-leftmost point and the topmost-rightmost point (on the x-coordinate) via concatenating a certain in-between bottommost points such that all points are above or on the line. See for example the solid line in Figure 1, where the bottommost-leftmost point is $R = \{3\}$, the topmost-rightmost point is $F = \{1, 2, 3, 4, 5\}$ and the bottommost points are $\mathcal{B}_R^F = \{\{3\}, \{34\}, \{3, 4, 5\}, \{2, 3, 4, 5\}, \{1, 2, 3, 4, 5\}\}$.

By definition of lower convex hull, we have that

Lemma 2. $g_{min}(\ell)$ satisfies (i) for all S with $R \subseteq S \subseteq F$.

More details about the technical constructions of $g_{min}(\ell)$ are available in the supplementary file along with the proof of Lemma 2. It is worth noting that constructing $g_{min}(\ell)$ in this way dramatically reduces the computational burden, since exponentially many calculations of the full closed testing is prevented. In the following, we will introduce the second half of the shortcut: how to compute the maximal critical values.

4.3 The Maximal Critical Value

As discussed in Section 2, the critical value is a function of the eigenvalue vector, and so is the maximal critical value. We thus need to find out a numeric vector for which the corresponding critical value is maximal among all the critical values at the same level. To establish such a vector, we first introduce the definition of majorization (Horn and Johnson, 2012):

Definition Let vectors $\lambda = (\lambda_1, \dots, \lambda_n)$ with $\lambda_1 \geq \dots \geq \lambda_n$ and $\delta = (\delta_1, \dots, \delta_n)$ with $\delta_1 \geq \dots \geq \delta_n$ be given. Then λ is said to majorize δ , i.e. $\lambda \succ \delta$ if $\sum_{i=1}^s \lambda_i \geq \sum_{i=1}^s \delta_i$ for all $s = 1, \dots, n$ with equality for s = n.

By inclusion principle for hermitian and positive semi-definite matrix (Horn and Johnson, 2012), we learn that $\lambda_i^R \leq \lambda_i^S \leq \lambda_i^F$, $i = 1, \dots, n$ for $R \subseteq S \subseteq F$, where λ_i^R , λ_i^S and λ_i^F are the *i*-th largest eigenvalues of matrices as defined in Equation (3) in Section 2. Thus, $\boldsymbol{\lambda}^S$ is between the upper bound $\boldsymbol{\lambda}^F$ and the lower bound $\boldsymbol{\lambda}^R$. Then at level $\ell \in [\ell_R, \ell_F]$, we define a "majorizing vector" as

$$\hat{\boldsymbol{\lambda}}_{R}^{F}(\ell) = (\lambda_{1}^{F}, \cdots, \lambda_{i_{\ell}-1}^{F}, \eta(\ell), \lambda_{i_{\ell}+1}^{R}, \cdots, \lambda_{n}^{R}). \tag{6}$$

where $j_{\ell} = \min\{s : \sum_{i=1}^{s} \lambda_{i}^{F|R} \geq (\ell - \ell_{R})\}$, $\boldsymbol{\lambda}^{F|R} = (\lambda_{1}^{F} - \lambda_{1}^{R}, \dots, \lambda_{n}^{F} - \lambda_{n}^{R})$ is the pairwise difference of $\boldsymbol{\lambda}^{F}$ and $\boldsymbol{\lambda}^{R}$ and $\eta(\ell) = \lambda_{j\ell}^{R} + (\ell - \ell_{R} - \sum_{i=1}^{j_{\ell}-1} \lambda_{i}^{F|R})$. For the special case with $j_{\ell} = 1$, we let $\eta(\ell) = \lambda_{j\ell}^{R} + (\ell - \ell_{R})$ and thus $\hat{\boldsymbol{\lambda}}_{R}^{F}(\ell) = (\eta(\ell), \lambda_{2}^{R}, \dots, \lambda_{n}^{R})$. It is also obvious that $\hat{\boldsymbol{\lambda}}_{R}^{F}(\ell_{F}) = \boldsymbol{\lambda}_{F}$.

The majorizing vector at level ℓ simply takes the first few largest values of the upper bound λ^F as head and the last few smallest values of the lower bound λ^R as tail, and connecting them by an $\eta(\ell)$ such that $\hat{\lambda}_R^F(\ell)$ is in descending order and its sum is ℓ based on Equation (6). Obviously, $\hat{\lambda}_R^F(\ell)$ is still bounded by λ^F and λ^R , but it majorizes all other eigenvalue vectors at the same level ℓ .

We argue that the critical value that is computes by the majorizing vector is maximal among the ones at the same level, in terms of the following theorem in Bock et al. (1987).

Theorem 1. Suppose that $\lambda > \delta$. Then there exists an α_0 such that, for $\alpha \leq \alpha_0$, we have

$$c(\lambda) > c(\delta)$$
.

A proof of Theorem 1 is in Bock et al. (1987), we only change notations. Note that the theorem only holds for small significance level, i.e. $\alpha \leq \alpha_0$.

By combining Theorem 1 and the definition of the majorizing vector, we define the maximal critical value as:

$$c_{max}(\ell) = c(\hat{\lambda}_R^F(\ell)), \tag{7}$$

which has the property described in the following lemma,

Lemma 3. For $\alpha \leq \alpha_0$, $c_{max}(\ell)$ satisfies (ii) for all S with $R \subseteq S \subseteq F$.

In above lemma we may see that the validity of c_{max} depends on α_0 , which has to be sufficiently large for Lemma 3 to be useful. Diaconis and Perlman (1990) compared the tail probabilities of $\sum_{i=1}^{n} \lambda_i \chi_1^2$ and $\sum_{i=1}^{n} \delta_i \chi_1^2$ with $\lambda \succ \delta$. They conjectured that the corresponding cumulative distribution functions (cdf) of $\sum_{i=1}^{n} \lambda_i \chi_1^2$ and $\sum_{i=1}^{n} \delta_i \chi_1^2$ cross exactly once, implying that α_0 would be far from 0 or 1. However, their conjecture was disproved by Yu (2017) who showed that the two cdfs cross an odd number of times (but sometimes more than once). However, the cdf of $\sum_{i=1}^{n} \lambda_i \chi_1^2$ will be always below that of $\sum_{i=1}^{n} \delta_i \chi_1^2$ after the last crossing point, as Theorem 1 claims. The value of α_0 in the paper is exactly tail probability corresponding to the last crossing point. Usually, practitioners would like to take significance level $\alpha = 5\%$,

which requires $5\% \le \alpha_0$. We tested this in the real data examples, where we find that α_0 is typically in the range of 25% to 30%; more details are available in the supplementary file. Because of the model robustness of closed testing mentioned in Section 3, we only need $5\% \le \alpha_0$ for hypothesis H_N .

In the toy example in Figure 1, given the upper bound λ^F and the lower bound λ^R with $R = \{3\}$, the $c_{max}(\ell)$ line and the exact critical values c_S for all H_S are presented as dashed line and triangle points. It is clear that $c_{max}(\ell)$ is above all exact critical values. In addition to avoiding the exponentially many critical value computations, we further note that calculating $\hat{\lambda}_R^F(\ell)$ for all possible levels only requires calculation of eigenvalues λ^F and λ^R once. This significantly reduces the computing time especially for large matrices (i.e. large n).

4.4 Sure or Unsure Outcomes

With everything set in place, we check whether H_R can be rejected by the single-step shortcut via checking if the minimum test statistic line is above the maximal critical value line. If $g_{min}(\ell) \geq c_{max}(\ell)$, $\ell \in [\ell_R, \ell_F]$, H_R is surely rejected by the closed testing procedure based on Lemma 1. For example, $H_{\{3\}}$ in Figure 1 is rejected by closed testing at level 5%, as the g_{min} line is totally above the c_{max} line indicating that all hypotheses corresponding to the supersets of $\{3\}$ are rejected. Otherwise, we turn to the conclusion that H_R cannot be rejected by closed testing so as to guarantee the FWER control. We thus summarize the "reject" and "not reject" rule of the single-step shortcut as:

Reject H_R if $g_{min}(\ell) \geq c_{max}(\ell), \forall \ell \in [\ell_R, \ell_F]$ and do not reject H_R otherwise.

In fact, however, uncertainty regarding to the "not reject" output of the single-step

shortcut will occur when $g_{min}(\ell) < c_{max}(\ell)$ for some ℓ . In this case, we further check the exact test statistics and exact critical values for all sets in \mathcal{B}_R^F , the bottommost points defined in Section 4.2; see the supplement for technical definition. If there exists a set $B_i \in \mathcal{B}_R^F$ such that $g_{B_i} < c_{B_i}$, we are certain that closed testing does not reject H_R . For example when testing $H_{\{2\}}$ in Figure 2, we find that Globaltest does not reject $H_{\{24\}}$ and $H_{\{245\}}$ so that $H_{\{2\}}$ cannot be rejected by closed testing. On the other hand, if $g_{B_i} \geq c_{B_i}$ for all $B_i \in \mathcal{B}_R^F$, we will be inconclusive about the "not reject" of H_R by closed testing, which is the case in the top subfigure of Figure 3, where we cannot determine that $H_{\{1\}}$ is not rejected by closed testing.

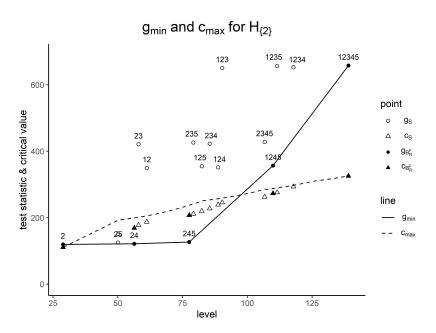


Figure 2: Single-step shortcut for testing $H_{\{2\}}$. Filled circles and triangles represent the exact test statistics and critical values for $B_i \in \mathcal{B}_R^F$.

To further improve the computational efficiency of the single-step shortcut, we derive

a fast algorithm to check if $g_{min}(\ell) \geq c_{max}(\ell), \forall \ell \in [\ell_R, \ell_F]$ in the supplementary material, with an illustration on the toy example mentioned above. Regarding to the potential uncertainties of the single-step shortcut, we describe a novel improvement to it in the following section.

5 Iterative Shortcut

Clearly, the single-step shortcut is approximate in the sense that it gives at most the same rejections as the full closed testing procedure, but possibly fewer because we might get unsure outcomes. Next, we investigate how we can make it exact. If an unsure outcome is obtained from the single-step shortcut, we turn to the branch and bound algorithm of Land and Doig (1960), which is a commonly used tool for solving NP-hard optimization problems.

The branch and bound algorithm consists of two principles: a recursive branching rule that partitions the search space into smaller sub-spaces and a bounding rule that used for tracking the optimization in the sub-spaces and pruning those sub-spaces that it can prove will not contain an optional solution. Westfall and Tobias (2007) has introduced its application in closed testing with max T test. We show in this paper how it can be used to reduce the conservativeness of the single-step shortcut at the expense of an increased computational burden.

Suppose that the single-step shortcut produces an unsure outcome when testing H_R . This means that the g_{min} line crosses the c_{max} line in the space of $\{S : R \subseteq S \subseteq F\}$ and $g_{B_i} \geq c_{B_i}$ for all $B_i \in \mathcal{B}_R^F$. In terms of the branch and bound algorithm, we first split $\{S : R \subseteq S \subseteq F\}$ into two disjoint sub-spaces by distinguishing whether or not $u \in F \setminus R$ is included: $\mathbb{S}^1 = \{S : R \subseteq S \subseteq F \setminus \{u\}\}$ and $\mathbb{S}^2 = \{S : R \cup \{u\}\} \subseteq S \subseteq F\}$. We clearly explain in the supplement how to determine u together with the technical constructions of g_{min} . Secondly, we compute the g_{min} line and the c_{max} line separately for each subspace. If $g_{min} \geq c_{max}$ in both subspaces, we stop branching and conclude that H_R is rejected by closed testing, as all H_S that are split into two subspaces are all rejected by Globaltest. If there exists a subspace, say \mathbb{S}^1 , such that $g_{B_i} < c_{B_i}$ for some $B_i \in \mathcal{B}_R^{F \setminus \{u\}}$, we can also stop branching and conclude that closed testing does not reject H_R . Otherwise, there exists a subspace for which uncertainty remains. In this case, we can repeat the above steps until we get sure outcomes or we exceed the allotted computational capacity.

Illustration of the branch and bound algorithm can be seen in Figure 3, where we are unsure to reject H_1 or not by the single-step shortcut. After splitting the full space into two: $\{S: R \subseteq S \subseteq F \setminus \{3\}\}$ and $\{S: R \cup \{3\} \subseteq S \subseteq F\}$, updated g_{min} and c_{max} lines are calculated in each subspace. It is clear that $g_{min} \geq c_{max}$ holds in each subspace so that H_1 is definitely rejected by closed testing.

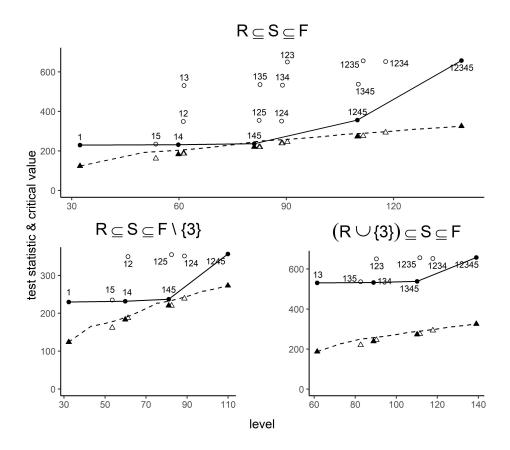


Figure 3: Iterative shortcut rejects $H_{\{1\}}$.

By embedding the branch and bound algorithm, we iterate the single-step shortcut to achieve an iterative shortcut. We outline the iterative shortcut as an algorithm in the supplementary file. The theoretical property of the iterative shortcut is investigated by the following lemma, a proof of which can be seen in the supplement:

Lemma 4. Closed testing rejects H_R only if it is rejected by the iterative shortcut.

Obviously, the stopping rule of the iterative shortcut depends on the number of iterations: how many times we iterate the single-step shortcut. The more iterations, the more

power we gain. Moreover, we allow user to prespecify the number of iterations to save computation time but without sacrificing FWER control. If we apply the shortcut long enough so that no unsure outcomes left, the full closed testing solution will be obtained.

As described in Section 3, \mathcal{X} is the rejection set of closed testing. Let \mathcal{X}_d be the rejection set of the iterative shortcut with d iterations prespecified. Specifically, \mathcal{X}_0 is the set of rejections by the single-step shortcut and $\mathcal{X}_{\infty} = \lim_{d\to\infty} \mathcal{X}_d$ is the asymptotic rejection set of iterative shortcut. Obviously, $\mathcal{X}_{\infty} = \mathcal{X}$ holds as there are totally 2^{m-r} sub-spaces created after infinite branching, which are exactly corresponding to all possible supersets of R. Thus, we have the following convergence property of the iterative shortcut:

Lemma 5.
$$\mathcal{X}_0 \subseteq \mathcal{X}_d \subseteq \mathcal{X}_{\infty} = \mathcal{X}$$
.

There is clearly a trade-off between computing time and coming close to the full closed testing when applying branch and bound algorithm. We can trade time for power, i.e. more iterations, closer to the full closed testing procedure but also more burdensome. But we also allow to limit the number of iterations to reduce the computation time in practice.

6 Applications on Metabolomics Data

To investigate the power property of closed testing with Globaltest (CTGT), we apply it to four real metabolomics data sets, whose role on regulatory pathways of human pathophysiology, ranging from aging to disease, has been highlighted. The detailed information of the four data sets are listed in Table 2. "Eisner" is downloaded from MetaboAnalyst (Xia et al., 2015), "Bordbar", "Taware" and "Al-Mutawa" are studies published in MetaboLights (Haug et al., 2020). To normalize the data containing only positive values, such as Eisner, we use the logarithm transformation with base 2. while for the data containing negative

values or zeros, such as "Bordbar", "Taware" and "Al-Mutawa", we use the generalized logarithm (Durbin et al., 2002).

To be able to compare CTGT with DAG, Structured Holm (SH) and Focus Level (FL), we chose pathways of interest a priori: the union of pathways from Biocyc, KEGG, SMPDB and WikiPathways. The first three annotation vocabularies are provided by "MBROLE" and the last is generated by "rWikiPathways" (Slenter et al., 2017). We include individual metabolites as single pathways, after removing missing values and filtering out lowly expressed metabolites. Information of pathways, including the total number of pathways to be tested, the mean size and the maximal size, is presented in Table 3. In addition, we consider closed testing with Simes's test (CTST) as a competitor, which is post hoc as well.

Table 2: Information of four metabolomics data sets.

Data set	Response	Cases/Controls	Reference
Eisner	cachexic muscle loss	47/30	Eisner et al. (2011)
Bordbar	stimulated lipopolysaccharide	6/6	Bordbar et al. (2012)
Taware	head and neck carcinoma	53/39	Taware et al. (2018)
Al-Mutawa	hypoxic preconditioning	25/19	Al-Mutawa et al. (2018)

We describe the total number of rejections per method together with the number of shared rejections of any two methods as a lower triangular table for each data set separately, see in Table 4. Within each data set, CTGT represents the exact closed testing with Globaltest, i.e. the iterative shortcut without unsure outcomes, which can be achieved by setting a large enough number of iterations, we set 20000 in this analysis. This does not

Table 3: Summary of pathways per data set.

Data set	Samples	Metabolites	Pathways	Mean size	Max size
Eisner	77	63	187	2	17
Bordbar	12	51	250	3	38
Taware	92	47	61	2	12
Al-Mutawa	44	261	760	10	173

mean we have to iterate 20000 times, since the iterative shortcut stops whenever there is no unsure outcomes left. For example, no unsure outcomes are left after iterating 2645 times for Eisner.

It is shown in Table 4 that the CTGT method discovers more pathways than its competitors for data sets Eisner and Bordbar. Especially for Bordbar with only 12 samples but 51 metabolites, the small sample size could weaken the effects of metabolites to some extent, thereby leading to good power of Globaltest. Furthermore, the small sample size influences CTGT method less than the Bonferroni-based methods and CTST due to their reliance on very small tail probabilities. We note that not all results are in favor of CTGT, for example for Taware and Al-Mutawa in Table 4. In Taware, the low dimensionality and relatively few small-size pathways to be tested make DAG, SH and FL powerful. Remark that we chose the pathways of interest a priori, but only CTST and CTGT retain type I error control if pathways are chosen post hoc. In other words, the more pathway databases included, the less powerful DAG, SH and FL become.

To gain insight into the rejected pathways per method, we take Eisner as an illustration. We sort all rejected pathways by the rank of their size as shown in Figure 4, where we can

Table 4: Number of rejections per method on the diagonal and number of shared rejections of any two methods under the diagonal for Eisner, Bordbar, Taware and Al-Mutawa.

	Eisner				Bordbar					
CTGT	CTST	SH	FL	DAG	CTGT	CTST	FL	DAG	SH	
144					248					
130	139				244	244				
101	102	102			105	105	105			
89	89	88	89		62	62	40	62		
88	88	87	84	88	0	0	0	0	0	
	Taware					Al-Mutawa				
DAG	SH	CTST	FL	CTGT	CTST	SH	DAG	FL	CTGT	
32					704					
32	32				693	693				
32	32	32			683	681	683			
30	30	30	30		653	653	651	653		
24	24	24	24	27	585	583	585	580	586	

see that the rejected pathways by CTGT are mainly large ones. This implies that CTGT is preferable for testing large-size pathways. CTST, DAG, SH and FL are, in contrast, powerful for small-size pathways, especially when there are many features with strong signal. However, they are sensitive to the total number of hypotheses and the sample size.

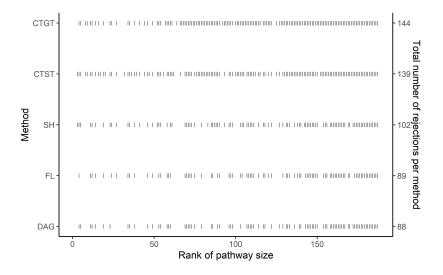


Figure 4: Rejected pathways per method for Eisner.

As demonstrated in Lemma 5 that CTGT method gets more powerful with more iterations, and when it has zero unsure outcomes it corresponds to the exact closed testing procedure. We take Al-Mutawa as an example to illustrate Lemma 5. We first apply the single-step shortcut to Al-Mutawa, which generates 58 unsure outcomes. Given a sequence of increasing numbers as specified iterations, we show in Figure 5 that more iterations, less unsure outcomes but more certain outcomes (i.e. 57 are surely rejected and 1 is surely not rejected) and accordingly longer computing time. Also note that the gain of power is mainly from the initial 5000 iterations, suggesting that unnecessary computing burden can be avoid by the iterative shortcut without much loss of power. The computing time is

calculated based on a Dell PowerEdage M620 machine with CPU Intel E5-2697.

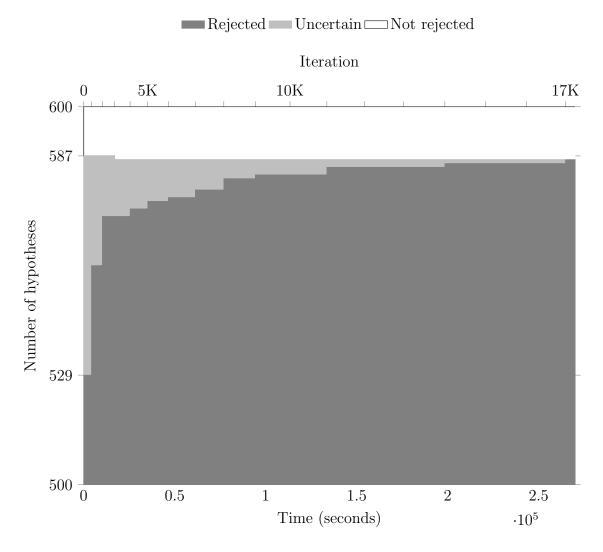


Figure 5: Number of rejected, unsure and not rejected hypotheses with increasing computing time and iterations.

7 Discussion

We have proposed a novel multiple testing procedure based on closed testing with Globaltest, with main applications on metabolomics annotation databases, for example pathway databases. Closed testing is a powerful and robust procedure for FWER control. Globaltest is a powerful test for pathway analysis, especially when there are many weak features in the data. It can adapt to the actual correlation structure of features. Moreover, it is valid in high-dimensional settings, which are becoming increasingly common especially in the area of biomedical science.

Our method is post hoc, i.e. it controls FWER for all possible feature sets so that it allows the choice of feature sets of interest to be made after seeing the data. This is the most distinguishing property of our method. When multiple annotation databases are of interest, type I error remains under control, even when databases are chosen in a data-driven way. Still, the new method has comparable power to competing methods even when databases are specified beforehand.

To reduce the computational burden of closed testing, we have derived a shortcut in two steps: a single-step shortcut and an iterative shortcut. Based on these shortcuts, a hypothesis may be rejected by closed testing without carrying out the full procedure. The single-step shortcut might still have inconclusive outcomes. It is complemented by the iterative shortcut using the branch and bound algorithm on pathways with unsure outcome. We allow the iterative shortcut to stop at any point while retaining FWER control. With more iterations the method will get closer to the full closed testing procedure but will also be more time-consuming. Once there are no uncertain outcomes left, the iterative shortcut becomes the full closed testing procedure. We have implemented both shortcuts in the R package ctgt.

A potential limitation of the method is that it is only valid for small significance level α , i.e. $\alpha \leq \alpha_0$, but we have shown in the supplement that α_0 is usually greater than most values of α that are used in practice.

Another advantage of closed testing with Globaltest is that no tests are performed at reduced significance levels, what the Bonferroni-based methods do. This may improve the finite sample performance of the method, since the convergence of the type I error of tests to their nominal size tends to be faster for large α levels than for small α levels (Feller, 1957).

References

- Al-Mutawa, Y. K., A. Herrmann, C. Corbishley, P. D. Losty, M. Phelan, and V. Sée (2018). Effects of hypoxic preconditioning on neuroblastoma tumour oxygenation and metabolic signature in a chick embryo model. *Bioscience reports* 38(4), BSR20180185.
- Bock, M., P. Diaconis, F. Huffer, and M. Perlman (1987). Inequalities for linear combinations of gamma random variables. *Canadian Journal of Statistics* 15(4), 387–395.
- Bordbar, A., M. L. Mo, E. S. Nakayasu, A. C. Schrimpe-Rutledge, Y.-M. Kim, T. O. Metz, M. B. Jones, B. C. Frank, R. D. Smith, S. N. Peterson, et al. (2012). Model-driven multi-omic data analysis elucidates metabolic immunomodulators of macrophage activation. Molecular systems biology 8(1).
- Brannath, W. and F. Bretz (2010). Shortcuts for locally consonant closed test procedures.

 Journal of the American Statistical Association 105 (490), 660–669.
- Brönnimann, H., J. Iacono, J. Katajainen, P. Morin, J. Morrison, and G. Toussaint (2004).

- Space-efficient planar convex hull algorithms. Theoretical Computer Science 321(1), 25–40.
- Diaconis, P. and M. D. Perlman (1990). Bounds for tail probabilities of weighted sums of independent gamma random variables, Volume Volume 16 of Lecture Notes-Monograph Series, pp. 147–166. Hayward, CA: Institute of Mathematical Statistics.
- Dinu, I., J. D. Potter, T. Mueller, Q. Liu, A. J. Adewale, G. S. Jhangri, G. Einecke, K. S. Famulski, P. Halloran, and Y. Yasui (2007). Improving gene set analysis of microarray data by sam-gs. *BMC bioinformatics* 8(1), 242.
- Dobriban, E. (2018). Flexible multiple testing with the fact algorithm. arXiv preprint arXiv:1806.10163.
- Durbin, B. P., J. S. Hardin, D. M. Hawkins, and D. M. Rocke (2002). A variance-stabilizing transformation for gene-expression microarray data. *Bioinformatics* 18(suppl_1), S105–S110.
- Ebrahimpoor, M., P. Spitali, K. Hettne, R. Tsonaka, and J. Goeman (2019, 07). Simultaneous Enrichment Analysis of all Possible Gene-sets: Unifying Self-Contained and Competitive Methods. *Briefings in Bioinformatics*.
- Eisner, R., C. Stretch, T. Eastman, J. Xia, D. Hau, S. Damaraju, R. Greiner, D. S. Wishart, and V. E. Baracos (2011). Learning to predict cancer-associated skeletal muscle wasting from 1h-nmr profiles of urinary metabolites. *Metabolomics* 7(1), 25–34.
- Feller, W. (1957). An introduction to probability theory and its applications, Volume 1. John Wiley & Sons.

- Frolkis, A., C. Knox, E. Lim, T. Jewison, V. Law, D. D. Hau, P. Liu, B. Gautam, S. Ly, A. C. Guo, et al. (2010). Smpdb: the small molecule pathway database. *Nucleic acids research* 38(suppl_1), D480–D487.
- Gail, M. H., S. Wieand, and S. Piantadosi (1984). Biased estimates of treatment effect in randomized experiments with nonlinear regressions and omitted covariates. Biometrika 71(3), 431–444.
- Goeman, J., J. Hemerik, and A. Solari (2019). Only closed testing procedures are admissible for controlling false discovery proportions. arXiv preprint arXiv:1901.04885.
- Goeman, J. J. and P. Bühlmann (2007). Analyzing gene expression data in terms of gene sets: methodological issues. *Bioinformatics* 23(8), 980–987.
- Goeman, J. J. and U. Mansmann (2008). Multiple testing on the directed acyclic graph of gene ontology. *Bioinformatics* 24(4), 537–544.
- Goeman, J. J., S. A. van de Geer, F. de Kort, and H. C. van Houwelingen (2004). A global test for groups of genes: testing association with a clinical outcome. *Bioinformatics* 20(1), 93–99.
- Goeman, J. J., S. A. van de Geer, and H. C. van Houwelingen (2006). Testing against a high dimensional alternative. *Journal of the Royal Statistical Society Series B* 68(3), pp.477–493.
- Goeman, J. J., H. C. van Houwelingen, and L. Finos (2011). Testing against a high-dimensional alternative in the generalized linear model: asymptotic type i error control. *Biometrika* 98(2), 381–390.

- Gou, J., A. C. Tamhane, D. Xi, and D. Rom (2014). A class of improved hybrid hochberg—hommel type step-up multiple test procedures. *Biometrika* 101(4), 899–911.
- Haug, K., K. Cochrane, V. C. Nainala, M. Williams, J. Chang, K. V. Jayaseelan, and C. O'Donovan (2020). Metabolights: a resource evolving in response to the needs of its scientific community. *Nucleic Acids Research* 48(D1), D440–D444.
- Horn, R. A. and C. R. Johnson (2012). *Matrix analysis*. Cambridge university press.
- Imhof, J. (1961). Computing the distribution of quadratic forms in normal variables. Biometrika 48(3/4), 419-426.
- Kanehisa, M. et al. (2002). The kegg database. In *Novartis Foundation Symposium*, pp. 91–100. Wiley Online Library.
- Karp, P. D., R. Billington, R. Caspi, C. A. Fulcher, M. Latendresse, A. Kothari, I. M. Keseler, M. Krummenacker, P. E. Midford, Q. Ong, et al. (2019). The biocyc collection of microbial genomes and metabolic pathways. *Briefings in Bioinformatics* 20(4), 1085–1093.
- Kim, S.-Y. and D. J. Volsky (2005). Page: parametric analysis of gene set enrichment. BMC bioinformatics 6(1), 144.
- Land, A. H. and A. G. Doig (1960). An automatic method of solving discrete programming problems. *Econometrica* 28(3), 497–520.
- Likić, V. A. (2006). Databases of metabolic pathways. *Biochemistry and Molecular Biology Education* 34(6), 408–412.

- López-Ibáñez, J., F. Pazos, and M. Chagoyen (2016). Mbrole 2.0—functional enrichment of chemical compounds. *Nucleic acids research* 44 (W1), W201–W204.
- Marcus, R., P. Eric, and K. R. Gabriel (1976). On closed testing procedures with special reference to ordered analysis of variance. *Biometrika* 63(3), 655–660.
- Meijer, R. J. and J. J. Goeman (2015). A multiple testing method for hypotheses structured in a directed acyclic graph. *Biometrical Journal* 57(1), 123–143.
- Meijer, R. J. and J. J. Goeman (2016). Multiple testing of gene sets from gene ontology: possibilities and pitfalls. *Briefings in bioinformatics* 17(5), 808–818.
- Mubeen, S., C. T. Hoyt, A. Gemünd, M. Hofmann-Apitius, H. Fröhlich, and D. Domingo-Fernández (2019). The impact of pathway database choice on statistical enrichment analysis and predictive modeling. *Frontiers in genetics* 10, 1203.
- Robbins, H. and E. J. G. Pitman (1949, 12). Application of the method of mixtures to quadratic forms in normal variates. *Ann. Math. Statist.* 20(4), 552–560.
- Rosenblatt, J. D., L. Finos, W. D. Weeda, A. Solari, and J. J. Goeman (2018). All-resolutions inference for brain imaging. *Neuroimage* 181, 786–796.
- Sarkar, S. K. and C.-K. Chang (1997). The simes method for multiple hypothesis testing with positively dependent test statistics. *Journal of the American Statistical Association* 92(440), 1601–1608.
- Simes, R. J. (1986). An improved bonferroni procedure for multiple tests of significance. Biometrika 73(3), 751–754.

- Slenter, D. N., M. Kutmon, K. Hanspers, A. Riutta, J. Windsor, N. Nunes, J. Mélius, E. Cirillo, S. L. Coort, D. Digles, et al. (2017). Wikipathways: a multifaceted pathway database bridging metabolomics to other omics research. *Nucleic acids research* 46(D1), D661–D667.
- Subramanian, A., P. Tamayo, V. K. Mootha, S. Mukherjee, B. L. Ebert, M. A. Gillette, A. Paulovich, S. L. Pomeroy, T. R. Golub, E. S. Lander, et al. (2005). Gene set enrichment analysis: a knowledge-based approach for interpreting genome-wide expression profiles. Proceedings of the National Academy of Sciences 102(43), 15545–15550.
- Taware, R., K. Taunk, J. A. Pereira, A. Shirolkar, D. Soneji, J. S. Câmara, H. Nagarajaram, and S. Rapole (2018). Volatilomic insight of head and neck cancer via the effects observed on saliva metabolites. *Scientific reports* 8(1), 17725.
- Wang, K., M. Li, and H. Hakonarson (2010). Analysing biological pathways in genome-wide association studies. *Nature Reviews Genetics* 11(12), 843–854.
- Westfall, P. H. and R. D. Tobias (2007). Multiple testing of general contrasts: Truncated closure and the extended shaffer-royen method. *Journal of the American Statistical Association* 102(478), 487–494.
- Xia, J., I. V. Sinelnikov, B. Han, and D. S. Wishart (2015). Metaboanalyst 3.0—making metabolomics more meaningful. *Nucleic acids research* 43(W1), W251–W257.
- Yu, Y. (2017). On the unique crossing conjecture of diaconis and perlman on convolutions of gamma random variables. *The Annals of Applied Probability* 27(6), 3893–3910.