# A statistical test for correspondence of texts to the Zipf—Mandelbrot law \*

Anik Chakrabarty<sup>†</sup>, Mikhail Chebunin<sup>‡</sup>, Artyom Kovalevskii <sup>§</sup> Ilya Pupyshev <sup>¶</sup>Natalia Zakrevskaya <sup>∥</sup>, Qianqian Zhou <sup>\*\*</sup>

### Abstract

We analyse correspondence of a text to a simple probabilistic model. The model assumes that the words are selected independently from an infinite dictionary. The probability distribution correspond to the Zipf-Mandelbrot law. We count sequentially the numbers of different words in the text and get the process of the numbers of different words. Then we estimate Zipf—Mandelbrot law parameters using the same sequence and construct an estimate of the expectation of the number of different words in the text. Then we subtract the corresponding values of the estimate from the sequence and normalize along the coordinate axes, obtaining a random process on a segment from 0 to 1. We prove that this process (the empirical text bridge) converges weakly in the uniform metric on C(0, 1) to a centered Gaussian process with continuous a.s. paths. We develop and implement an algorithm for approximate calculation of eigenvalues of the covariance function of the limit Gaussian process, and then an algorithm for calculating the probability distribution of the integral of the square of this process. We use the algorithm to analyze uniformity of texts in English, French, Russian and Chinese.

### 1 Introduction

Our analysis is based on the fact that a text in any natural language can be divided into words. The source material for our analysis is a text in which words

<sup>\*</sup>The research was supported by RFBR grant 19-51-53010.

<sup>&</sup>lt;sup>†</sup>E-mail: a.chakrabarty@g.nsu.ru, Novosibirsk State University, Novosibirsk, Russia

 $<sup>^{\</sup>ddagger}$ E-mail: chebuninmikhail@gmail.com, Sobolev Institute of Mathematics, Novosibirsk State University, Novosibirsk, Russia

E-mail: artyom.kovalevskii@gmail.com, Novosibirsk State Technical University, Novosibirsk State University, Novosibirsk, Russia

 $<sup>\</sup>P$ E-mail: iluxa 1@<br/>ngs.ru, Novosibirsk State Technical University, Novosibirsk State University, Novosibirsk, Russia

 $<sup>\| {\</sup>rm E-mail: natali.erlagol@gmail.com, Novosibirsk State Technical University, Novosibirsk, Russia$ 

 $<sup>^{\</sup>ast\ast}$ E-mail: qianqzhou@yeah.net, School of Mathematical Sciences, Nankai University, Tianjin 300071, China

are separated and punctuation marks are excluded. In addition, all capital letters (if any) are replaced by lowercase.

We test the hypothesis H that a text matches a simple probabilistic model. This model is:

1) the potential number of different words (the volume of the dictionary) is infinitely large;

2) words are selected from the dictionary independently of each other with the same discrete probability distribution;

3) this probability distribution has a very specific form: if we arrange an infinite dictionary according to word probabilities, then the probability of occurrence of a word with number i is

$$p_i = c(i+q)^{-\alpha}, \quad i \ge 1, \quad \alpha = 1/\theta, \quad 0 < \theta < 1, \quad q > -1.$$
 (1)

c > 0 is a normalizing constant ensuring equality of the sum of the probabilities to 1.

These assumptions have a long history. Power-law character of decay of probabilities together with the infinity of the dictionary proposed by Zipf (1936). Mandelbrot (1965) noted that shift q is required to better match real texts. Modern large-scale studies (see Petersen et al., 2012) show that the process of the emergence of new words never stops, but very long sequences of texts show a slightly lower frequency of new words than this is predicted by the formula (1). Therefore, we will test the hypothesis H for not very long texts. (less than  $10^5$  words). We will demonstrate an example of non-correspondence of a long text to the hypothesis H.

The second assumption of the independence of the choice of consecutive words is obviously false for any meaningful text. We can easily reject it statistically. If we calculate the relative frequency of the word *and* in an English text, and then the relative frequency of the sequence *and and* (that is, two *and* in succession), then, according to H, the second should be approximately equal to the square of the first. In practice, the second is much smaller, often it is simply zero.

But we are not ready to abandon the assumption of independence. This assumption is a base of our analysis. Therefore, we choose a characteristic that changes little when rearranging neighboring words. This is the number of different words of the text, more precisely, a sequence of numbers of different words of the text  $R_1, \ldots, R_n$ . Under this assumption of independence, Bahadur proved the law of large numbers  $R_n/\mathbf{E}R_n \to 1$  in probability, and Karlin proved strong law of large numbers  $R_n/\mathbf{E}R_n \to 1$  a.s. and the central limit theorem:  $(R_n - \mathbf{E}R_n)/\sqrt{\mathbf{Var}R_n}$  converges weakly to the standard normal law.

Thus, we consider a text as a random sequence, we construct the sequence  $R_1, \ldots, R_n$  and study it using the methods of the theory of random processes: we invent parameter estimates and construct the empirical text bridge, that is, a random process built on the parameter estimates and the sequence of numbers of different words. We find the limit Gaussian process in the sense of weak convergence in C(0, 1). Then we calculate the distribution function G of the integral of the squared limit process based on the Smirnov (1937) formula.

Eigenvalues of the covariance function that are necessary for applying the Smirnov formula are calculated approximately as the eigenvalues of the matrix  $Q = (q_{ij})_{i,j=1}^{100}$  composed of coefficients

$$q_{ij} = \int_0^1 \int_0^1 \hat{K}(s,t) \sin \pi i s \sin \pi j t \, ds dt.$$
 (2)

We calculate  $q_{ij}$  by a fast algorithm that reduces double integrals to definite integrals.

Asymptotics of  $R_n$  and similar statistics (in particular, the number of unique words, that is, words with exactly one occurrence in the text) have been studied by a number of authors. The Gaussian approximation under assumptions (1) was studied by Karlin, and beyond these assumptions by Dutko (1989), Gnedin, Hansen and Pitman (2007), Hwang and Janson (2008), Barbour and Gnedin (2009). Barbour (2009) proposed translated Poisson approximation for the number of unique words. New papers by Ben-Hamou, Boucheron and Ohannessian (2017) and Decrouez, Grabchak and Paris (2018) proved new general facts about these statistics.

The main result on which our study is based is the functional central limit theorem for the sequence  $R_1, \ldots, R_n$ . It was proven by Chebunin and Kovalevskii (2016) in preparation for this study. Note that the Gaussian process which is the limit for this sequence can be found also in Durieu and Wang (2016) as a limit for another prelimit process. Its generalization is in Durieu, Samorodnitsky and Wang (2019).

Zipf parameter estimates were proposed by Nicholls (1987), Chebunin and Kovalevskii (2019b), but we need a special estimate for which we can calculate joint limit distribution of it and of the sequence  $R_1, \ldots, R_n$ . This estimate is proposed in Chebunin and Kovalevskii (2019a). Zakrevskaya and Kovalevskii (2019) used the estimate in analysis of Shakespeare's sonnets.

Bahadur proved that under H the mathematical expectation of the number of different words grows according to an asymptotically power law. This fact is known to experts in natural language processing as Herdan's law (Herdan, 1960) or Heaps' law (Heaps, 1978). Van Leijenhorst and van der Weide (2005), Eliazar (2011) analyzed the relationship between the Zipf's law and Heaps' law based on probabilistic models that were different from H.

Gerlach and Altmann (2013) noted specifically that there is no mathematically correct statistical test for correspondence of a text to the Zipf's law. We proposed such a test in Chebunin and Kovalevskii (2019a). We are developing the algorithm and applying it to texts in different languages in the present paper.

The rest of the paper is organised as follows. The neccessary theoretical results are in Section 2, the algorythm is in Section 3, and results of text analysis are in Section 4. Proofs and calculation of matrix Q are in Appendixes 1 and 2.

### 2 Theoretical results

Note that constant c in (1) is

$$c = \left(\zeta(\alpha, q+1)\right)^{-1},$$
  
$$\zeta(\alpha, x) = \sum_{i=0}^{\infty} (i+x)^{-\alpha}$$

is Hurvitz zeta function.

Let n be a number of words in a text.

Let  $R_k$  be the number of different words among first k words of the text. Let  $R_0 = 0$ . We have  $R_1 = 1$ ,  $R_0 < R_1 \le R_2 \le \ldots \le R_n$ . Bahadur (1960) proved that

$$\mathbf{E}R_j \sim c^{\theta} \Gamma(1-\theta) j^{\theta},\tag{3}$$

where  $\Gamma(x) = \int_0^\infty y^{x-1} e^{-y} dy$  is the Euler gamma function. Bahadur also proved convergence in probability  $R_j / \mathbf{E} R_j \xrightarrow{p} 1$ .

Karlin (1967) proved that  $R_i/\mathbf{E}R_i \stackrel{a.s.}{\rightarrow} 1$ , which is equivalent to

$$R_j \sim C_1 j^{\theta} \text{ a.s.},$$
 (4)

thanks to (3). Here  $C_1 = c^{\theta} \Gamma(1-\theta)$ , coefficients c and  $\theta$  are from (3).

Chebunin and Kovalevskii (2016) proved the Functional Central Limit Theorem, that is, the weak convergence of the process  $\{(R_{[nt]} - \mathbf{E}R_{[nt]})/\sqrt{\mathbf{E}R_n}, 0 \le t \le 1\}$  to a centered Gaussian process Z with continuous a.s. sample paths and covariance function of the form

$$K(s,t) = (s+t)^{\theta} - \max(s^{\theta}, t^{\theta}).$$

We propose the following estimator for parameter  $\theta$  (Chebunin and Kovalevskii, 2019a)

$$\widehat{\theta} = \int_0^1 \log^+ R_{[nt]} \, dA(t)$$

with function  $A(\cdot)$  such that

$$\int_0^1 \log t \, dA(t) = 1, \quad A(0) = A(+0) = A(1) = 0, \tag{5}$$

here  $\log^+ x = \max(\log x, 0)$ . We assume  $A(\cdot)$  to be the sum of a step function and a piecewise continuously differentiable function on [0, 1]. Let A(t) = 0,  $t \in [0, \delta]$  for some  $\delta \in (0, 1)$ .

The next theorem follows from Theorems 2.1, 2.2 by Chebunin and Kovalevskii (2019a).

**Theorem 2.1** The estimator  $\hat{\theta}$  is strongly consistent, and

$$\sqrt{\mathbf{E}R_n}(\widehat{\theta}-\theta) - \int_0^1 t^{-\theta} Z_n(t) \, dA(t) \to_p 0$$

From Theorem 2.1, it follows that  $\hat{\theta}$  converges to  $\theta$  with rate  $(\mathbf{E}R_n)^{-1/2}$ , and normal random variable  $\int_0^1 t^{-\theta} Z_{\theta}(t) dA(t)$  has variance  $\int_0^1 \int_0^1 (st)^{-\theta} K(s,t) dA(s) dA(t)$ . **Example 2.1** Take

$$A(t) = \begin{cases} 0, & 0 \le t \le 1/2; \\ -(\log 2)^{-1}, & 1/2 < t < 1; \\ 0, & t = 1. \end{cases}$$

Then

$$\widehat{\theta} = \log_2(R_n/R_{[n/2]}), \quad n \ge 2.$$

Note that, in this example, for any function g on [0, 1],

$$\int_0^1 g(t) \, dA(t) = \frac{g(1) - g(1/2)}{\log 2}.$$

Let us introduce the process  $\widehat{Z}_n$ :

$$\widehat{Z}_n(k/n) = \left(R_k - (k/n)^{\widehat{\theta}}R_n\right)/\sqrt{R_n},$$

 $0 \le k \le n$ . Let for  $0 \le t \le 1/n$  and  $0 \le k \le n-1$ 

$$\widehat{Z}_n\left(\frac{k}{n}+t\right) = \widehat{Z}_n(k/n) + nt\left(\widehat{Z}_n((k+1)/n) - \widehat{Z}_n(k/n)\right).$$

Let

$$K^{0}(s,t) = \mathbf{E}Z^{0}_{\theta}(s)Z^{0}_{\theta}(t) = K(s,t) - s^{\theta}K(1,t) - t^{\theta}K(s,1) + s^{\theta}t^{\theta}K(1,1).$$

**Theorem 2.2** (Theorem 4.1 by Chebunin and Kovalevskii, 2019)  $\hat{Z}_n$  converges weakly to  $\hat{Z}_{\theta}$  as  $n \to \infty$ , where

$$\widehat{Z}_{\theta}(t) = Z_{\theta}^{0}(t) - t^{\theta} \log t \int_{0}^{1} u^{-\theta} Z_{\theta}(u) \, dA(u),$$

$$\begin{split} Z^0_\theta(t) &= Z_\theta(t) - t^\theta Z_\theta(1), \, 0 \leq t \leq 1. \\ \text{The correlation function of } Z^0_\theta \text{ is given by} \end{split}$$

$$K^{0}(s,t) = \mathbf{E}Z^{0}_{\theta}(s)Z^{0}_{\theta}(t) = K(s,t) - s^{\theta}K(1,t) - t^{\theta}K(s,1) + s^{\theta}t^{\theta}K(1,1).$$

**Corollary 2.1** Let  $\widehat{W}_n^2 = \int_0^1 \left(\widehat{Z}_n(t)\right)^2 dt$ . Then  $\widehat{W}_n^2$  converges weakly to  $\widehat{W}_{\theta}^2 = \int_{0}^{1} \left( \widehat{Z}_{\theta}(t) \right)^2 dt.$ 

 $\widehat{W}_n^2$  has the following representation

$$\widehat{W}_n^2 = \frac{1}{3n} \sum_{k=1}^{n-1} \widehat{Z}_n\left(\frac{k}{n}\right) \left(2\widehat{Z}_n\left(\frac{k}{n}\right) + \widehat{Z}_n\left(\frac{k+1}{n}\right)\right).$$

The p-value of the goodness-of fit test is  $1 - \widehat{F}_{\theta}(\widehat{W}_{n,obs}^2)$ . Here  $\widehat{F}_{\theta}$  is the cumulative distribution function of  $\widehat{W}_{\theta}^2$ , and  $\widehat{W}_{n,obs}^2$  is the observed value of  $\widehat{W}_n^2$ .

One can estimate  $F_{\theta}$  by simulations or find it explicitly using the Smirnov's formula (Smirnov, 1937): if  $W_{\theta}^2 = \sum_{k=1}^{\infty} \frac{\eta_k^2}{\lambda_k}$ ,  $\eta_1, \eta_2, \ldots$  are independent and have standard normal distribution,  $0 < \lambda_1 < \lambda_2 < \ldots$ , then

$$F_{\theta}(x) = 1 + \frac{1}{\pi} \sum_{k=1}^{\infty} (-1)^k \int_{\lambda_{2k-1}}^{\lambda_{2k}} \frac{e^{-\lambda x/2}}{\sqrt{-D(\lambda)}} \cdot \frac{d\lambda}{\lambda}, \ x > 0, \tag{6}$$
$$D(\lambda) = \prod_{k=1}^{\infty} \left(1 - \frac{\lambda}{\lambda_k}\right).$$

The integrals in the RHS of (6) must tend to 0 monotonically as  $k \to \infty$ , and  $\lambda_k^{-1}$  are the eigenvalues of kernel  $K^0$ , see Smirnov (1937).

Let us introduce the empirical bridge of a text  $\widetilde{Z}_n$  by substituting

$$r(k) = \sum_{i=1}^{\infty} \left( 1 - (1 - \widehat{p}_i)^k \right)$$

instead of  $(k/n)^{\widehat{\theta}}R_n$  in  $\widehat{Z}_n$ , that is,

$$\widetilde{Z}_n(k/n) = \left(R_k - r(k)\right)/\sqrt{R_n},$$

 $\begin{array}{l} 0 \leq k \leq n. \\ \text{Here} \end{array}$ 

$$\widehat{p}_i = c(i+\widehat{q})^{-1/\widehat{\theta}}, \quad i \ge 1,$$

 $\widehat{q}$  is such that  $r(n) = R_n$ .

**Theorem 2.3** If H is true then there is  $\hat{q}$  such that  $r(n) = R_n$  a.s. There is convergence  $\hat{Z}_n - \tilde{Z}_n \to 0$  a.s. uniformly on q in any segment in  $(-1, \infty)$ . Proof of this theorem is postponed to Appendix 1.

## 3 Algorithm

Note that

$$\begin{aligned} r(k) &= \sum_{i=1}^{\infty} \left( 1 - \sum_{j=0}^{k} C_{k}^{j} (-1)^{j} (\widehat{p}_{i})^{j} \right) \\ &= \sum_{j=1}^{k} C_{k}^{j} (-1)^{j+1} \sum_{i=1}^{\infty} \widehat{c}^{j} (i+\widehat{q})^{-j/\widehat{\theta}} \\ &= \sum_{j=1}^{k} C_{k}^{j} (-1)^{j+1} \zeta(j/\widehat{\theta}, 1+\widehat{q}) \left( \zeta(1/\widehat{\theta}, 1+\widehat{q}) \right)^{-j} \end{aligned}$$

So we have the finite formula to calculate  $r(1), \ldots, r(n)$ . This formula is not good for large k due to high complexity of calculations of binomial coefficients. So we use an appoximation by substituting an intergal instead of series residual

$$r(k) \approx \sum_{i=1}^{M} (1 - (1 - \hat{p}_i)^k) + \int_{M+0.5 + \hat{q}}^{\infty} (1 - \exp(-k\hat{c}y^{-\hat{\alpha}})dy)$$

$$=\sum_{i=1}^{M} (1-(1-\widehat{p}_i)^k) + (k\widehat{c})^{\widehat{\theta}} \int_{0}^{\widehat{kcN}^{-\widehat{\alpha}}} z^{-\widehat{\theta}} e^{-z} dz - N(1-\exp(-k\widehat{c}N^{-\widehat{\alpha}})),$$

 $\widehat{\alpha} = 1/\widehat{\theta}, N = M + 0.5 + \widehat{q}.$ We use M = 1000. We calculate the integral using incomplete Gamma function.

We find  $\hat{q}$  by dichotomy method for  $r(n) = R_n$  with 20 iterations on segment [-0.9, 40].

Elementary calculations give

$$\begin{split} \widehat{K}(s,t) &= \mathbf{E}\widehat{Z}(s)\widehat{Z}(t) \\ &= K^0(s,t) - t^{\theta}\log t \frac{K(s,1) - 2^{\theta}K(s,1/2)}{\log 2} - s^{\theta}\log s \frac{K(t,1) - 2^{\theta}K(t,1/2)}{\log 2} \\ &\quad + s^{\theta}t^{\theta}(\log s + \log t) \frac{K(1,1) - 2^{\theta}K(1,1/2)}{\log 2} \\ &\quad + s^{\theta}t^{\theta}\log s\log t \frac{K(1,1) - 2^{\theta+1}K(1,1/2) + 2^{2\theta}K(1/2,1/2)}{\log^2 2}. \end{split}$$

Now we represent kernel  $\widehat{K}$  by matrix  $Q = (q_{ij})_{i,j=1}^{100}$  by calculation

$$q_{ij} = \int_0^1 \int_0^1 \widehat{K}(s,t) \sin \pi i s \sin \pi j t \, ds dt.$$

Calculations are in Appendix. We calculate eigenvalues  $\hat{\lambda}_i$ ,  $1 \leq i \leq 100$ , of matrix Q. Then we use the Smirnov formula to calculate the p-value.

#### Text analysis $\mathbf{4}$

Let 
$$W_n^2 = \int_0^1 (Z_n^0(t))^2 dt$$
. It is equal to  
$$W_n^2 = \frac{1}{3n} \sum_{k=1}^{n-1} Z_n^0\left(\frac{k}{n}\right) \left(2Z_n^0\left(\frac{k}{n}\right) + Z_n^0\left(\frac{k+1}{n}\right)\right).$$

Then  $W_n^2$  converges weakly to  $W_{\theta}^2 = \int_0^1 \left( Z_{\theta}^0(t) \right)^2 dt.$ 

So the test rejects the basic hypothesis if  $W_n^2 \ge C$ . The p-value of the test is  $1 - F_{\theta}(W_{n,obs}^2)$ . Here  $F_{\theta}$  is the cumulative distribution function of  $W_{\theta}^2$  and  $W_{n,obs}^2$  is a concrete value of  $W_n^2$  for observations under consideration.

There is an example of French poetry, *Les Regrets* by Joachim du Bellay (1558), sonnet 1 (Fig. 1) and Shakespeare's sonnet 1 (Fig. 2).

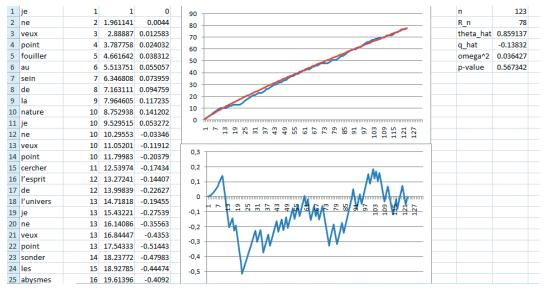


Figure 1: Les Regrets by Joachim du Bellay (1558), sonnet 1

All results for Shakespeare's sonnets are in Appendix 3. Estimates of  $\theta$  are restricted by 0.95.

This approach can work with texts on any language.

The first stanza of the first chapter of Eugene Onegin by Pushkin (Fig. 3).

We used hieroglyphs instead of words when analyzing Chinese texts. On the first stage, we substituted hieroglyphs by their html codes. *Danqing Painting* by Du Fu (Fig. 4).

An example of a nonhomogeneous text is Shakespeare's sonnet 1 with 3 repeated lines (Fig. 5).

Another example of nonhomogeneity is a text from different languages. The example is Du Bellay's sonnet 1 + Shakespeare's sonnet 1 (Fig. 6).

To have nonhomogeneity for a text in one language we need more long texts. Here the first three stanzas of *Childe Harold's Pilgrimage* by Byron and the first three Shakespeare's sonnets (Fig. 7).

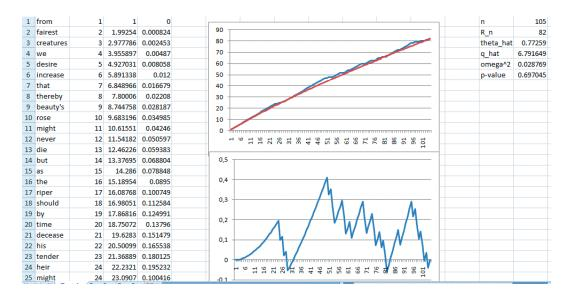


Figure 2: Shakespeare's sonnet 1

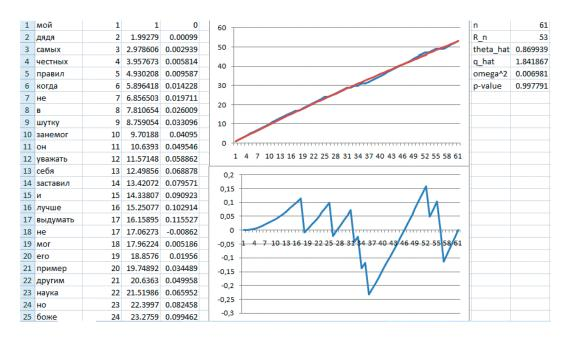


Figure 3: The first stanza of the first chapter of Eugene Onegin by Pushkin

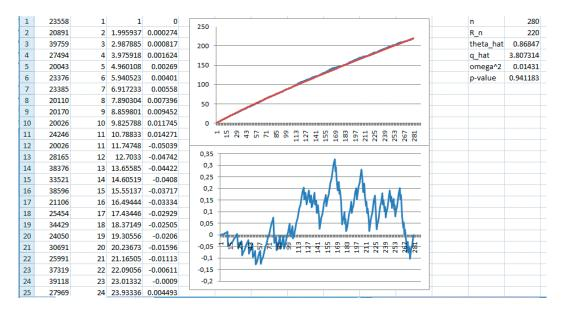


Figure 4: Danqing Painting by Du Fu

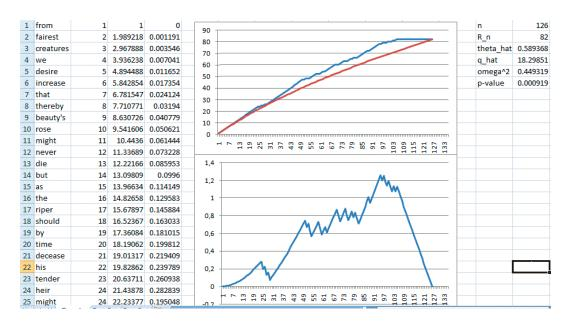


Figure 5: Shakespeare's sonnet 1 with 3 repeated lines

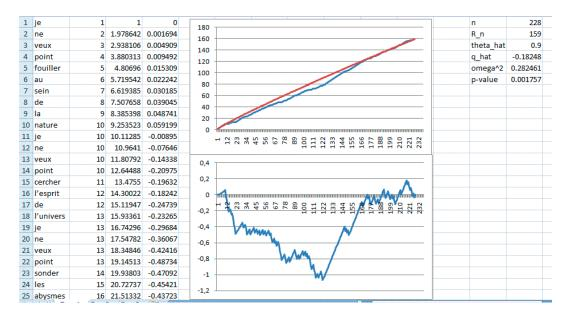


Figure 6: Du Bellay's sonnet 1 + Shakespeare's sonnet 1

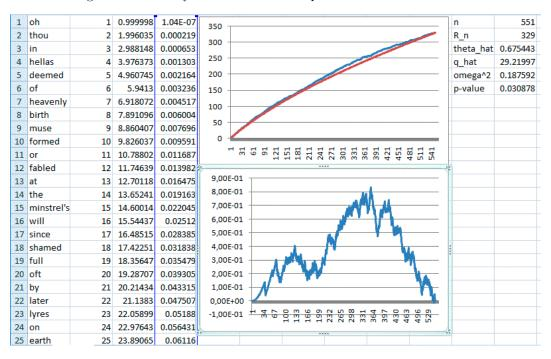


Figure 7: The first three stanzas of *Childe Harold's Pilgrimage* by Byron and the first three Shakespeare's sonnets

#### Discussion $\mathbf{5}$

There are some open questions in the application of this approach. The first open question is Poisson approximation. If the number of identical words is small, then the Gaussian approximation is inaccurate. Barbour (2009) proposed an approximation by a translated Poisson distribution. We need a functional version of his theorem.

Another open question is the implementation of Simon model. Let  $R_{n,1}$  be the number of words that occur exactly once. Under the assumptions made, there should be convergence  $R_{n,1}/R_n \to \theta$  a.s. (Karlin, 1967). But real texts behave differently. Typically, the number of words that occur once is significantly less than  $\theta R_n$ .

Simon (1955) proposed the next stochastic model: the (n + 1)-th word in the text is new with probability p; it coincides with each of the previous words with probability (1-p)/n. The drawback of Simon's model is that the number of different words grows linearly. We need some kind of hybrid of an infinite urn model and Simon's model.

## Appendix 1. Proof of Theorem 2.3

 $\hat{\phantom{a}}$ 

Remember that

$$\widehat{\theta} = \log_2^+ (R_n/R_{n/2}),$$
$$r(k) = \sum_{i=1}^\infty (1 - (1 - \widehat{p}_i)^k),$$
$$\widehat{p}_i = \widehat{c}(i + \widehat{q})^{-1/\widehat{\theta}}.$$

From Lemma 1 in Gnedin et al. (2007) we have

$$|\mathbf{E}R_n - \mathbf{E}R_{\Pi(n)}| < \frac{2}{n}\mathbf{E}R_{n,2} \le \frac{2}{n} \times \frac{n}{2} = 1.$$

Karlin (1967) proposed representation

$$\mathbf{E}R_{\Pi(t)} = \int_0^\infty \alpha(ty) \frac{1}{y^2} e^{-1/y} dy,$$
$$\alpha(x) = \max\{j | p_j \ge \frac{1}{x}\}.$$

In our case

$$\alpha(x) = [(cx)^{\theta} - q].$$

We represent

$$\Gamma(k-\gamma) = \int_0^\infty y^{\gamma-k-1} e^{-1/y} dy.$$

So

$$(ct)^{\theta}\Gamma(1-\theta) - q - 1 \leq \mathbf{E}R_{\Pi(n)} \leq (ct)^{\theta}\Gamma(1-\theta) - q,$$

$$\mathbf{E}R_n = (ct)^{\theta} \Gamma(1-\theta) - q + T_n, \quad |T_n| < 2,$$
$$|r(n) - (\widehat{c}t)^{\widehat{\theta}} \Gamma(1-\widehat{\theta}) + \widehat{q}| < 2 \text{ a.s.}$$

Now we estimate

$$\max_{1 \le k \le n} \frac{|(k/n)^{\widehat{\theta}} R_n - r(k)|}{\sqrt{R_n}}.$$

We have

$$\begin{aligned} |(k/n)^{\widehat{\theta}}R_n - r(k)| &= |(k/n)^{\widehat{\theta}}r(n) - r(k)| \\ < |(k/n)^{\widehat{\theta}}((\widehat{c}n)^{\widehat{\theta}}\Gamma(1-\widehat{\theta}) - \widehat{q}) - (\widehat{c}k)^{\widehat{\theta}}\Gamma(1-\widehat{\theta}) + \widehat{q}| + 4 \\ &= |\widehat{q}(1 - (k/n)^{\widehat{\theta}})| + 4 \le \widehat{q} + 4. \end{aligned}$$

As  $R_n \to \infty$  a.s., it is enough to prove consistency of  $\widehat{q}$  to have

$$\max_{1 \le k \le n} \frac{|(k/n)^{\widehat{\theta}} R_n - r(k)|}{\sqrt{R_n}} \to 0$$

in probability.

# Appendix 2. Calculation of $q_{ij}$

We calculate

$$\begin{split} q_{ij} &= \int_0^1 \int_0^1 \widehat{K}(s,t) \sin \pi i s \sin \pi j t \, ds dt. \\ \text{We know } K(s,t) &= (s+t)^{\theta} - \max(s^{\theta},t^{\theta}), \\ \widehat{K}(s,t) &= K(s,t) - s^{\theta} K(1,t) - t^{\theta} K(s,1) + s^{\theta} t^{\theta} K(1,1) \\ -t^{\theta} \log t \frac{K(s,1) - 2^{\theta} K(s,1/2)}{\log 2} - s^{\theta} \log s \frac{K(t,1) - 2^{\theta} K(t,1/2)}{\log 2} \\ +s^{\theta} t^{\theta} (\log s + \log t) \frac{K(1,1) - 2^{\theta} K(1,1/2)}{\log 2} \\ +s^{\theta} t^{\theta} \log s \log t \frac{K(1,1) - 2^{\theta+1} K(1,1/2) + 2^{2\theta} K(1/2,1/2)}{\log^2 2}. \end{split}$$

Let us denote

$$J_{ij} = \int_0^1 \int_0^1 (s+t)^\theta \sin \pi i s \sin \pi j t \, ds dt,$$
$$a(\theta, k, x) = \int_0^x t^\theta \sin \pi k t \, dt, \quad b(\theta, k, x) = \int_0^x t^\theta \cos \pi k t \, dt,$$
$$A_i = \int_0^1 t^\theta \sin \pi i t \, dt = a(\theta, i, 1), \quad B_i = \int_1^2 t^\theta \sin \pi i t \, dt = a(\theta, i, 2) - a(\theta, i, 1),$$

$$C_{i} = \int_{0}^{1} t^{\theta+1} \cos \pi it \, dt = b(\theta+1, i, 1),$$

$$D_{i} = \int_{1}^{2} t^{\theta}(2-t) \cos \pi it \, dt = 2b(\theta, i, 2) - 2b(\theta, i, 1) - b(\theta+1, i, 2) + b(\theta+1, i, 1),$$

$$E_{ij} = \int_{0}^{1} t^{\theta} \sin \pi it \cos \pi jt \, dt, \quad F_{i} = \int_{0}^{1} K(t, 1) \sin \pi it \, dt,$$

$$G_{i} = \int_{0}^{1} t^{\theta} \log t \sin \pi it \, dt, \quad H_{i} = \int_{0}^{1} K(t, 1/2) \sin \pi it \, dt.$$

Then we have

$$\begin{split} q_{ij} &= J_{ij} - \frac{1}{\pi j} (A_i - E_{ij}) - \frac{1}{\pi i} (A_j - E_{ji}) \\ &- A_i F_j - A_j F_i + K(1,1) A_i A_j \\ &- G_j \frac{F_i - 2^{\theta} H_i}{\log 2} - G_i \frac{F_j - 2^{\theta} H_j}{\log 2} \\ &+ (A_i G_j + A_j G_i) \frac{K(1,1) - 2^{\theta} K(1,1/2)}{\log 2} \\ &+ G_i G_j \frac{K(1,1) - 2^{\theta+1} K(1,1/2) + 2^{2\theta} K(1/2,1/2)}{\log^2 2}. \end{split}$$

We calculate  $J_{ij}$  substituting  $t = u - s, s \le u \le s + 1$ . So

$$J_{ij} = \int_0^1 u^\theta \, du \int_0^u \sin \pi i s \sin \pi j (u-s) \, ds + \int_1^2 u^\theta \, du \int_{u-1}^1 \sin \pi i s \sin \pi j (u-s) \, ds.$$

If  $i \neq j$  then we have

$$\begin{split} J_{ij} &= \frac{1}{2} \int_0^1 u^\theta \, du \int_0^u (\cos \pi (is - ju + js) - \cos \pi (is + ju - js)) \, ds \\ &+ \frac{1}{2} \int_1^2 u^\theta \, du \int_{u-1}^1 (\cos \pi (is - ju + js) - \cos \pi (is + ju - js)) \, ds \\ &= \frac{1}{2} \int_0^1 u^\theta \left( \frac{\sin \pi iu + \sin \pi ju}{\pi (i+j)} - \frac{\sin \pi iu - \sin \pi ju}{\pi (i-j)} \right) \, du \\ &+ \frac{1}{2} \int_1^2 u^\theta \left( \frac{\sin (\pi (i+j) - \pi ju) + \sin (\pi (i+j) - \pi iu)}{\pi (i+j)} - \frac{\sin (\pi (i-j) + \pi ju) + \sin (\pi (i-j) - \pi iu)}{\pi (i-j)} \right) \, du \\ &= \frac{iA_j - jA_i - (-1)^{i+j} (iB_j - jB_i)}{\pi (i^2 - j^2)}. \end{split}$$

If i = j then we have

$$J_{ii} = \frac{1}{2} \int_0^1 u^\theta \, du \int_0^u (\cos \pi (2is - iu) - \cos \pi iu) \, ds + \frac{1}{2} \int_1^2 u^\theta \, du \int_{u-1}^1 (\cos \pi (2is - iu) - \cos \pi iu) \, ds$$

$$= \frac{1}{2} \int_0^1 \left( u^\theta \frac{\sin \pi i u}{\pi i} - u^{\theta+1} \cos \pi i u \right) du$$
$$+ \frac{1}{2} \int_1^2 u^\theta \frac{\sin(2\pi i - \pi i u) - \sin(2\pi i u - 2\pi i - \pi i u)}{2\pi i} du - \frac{1}{2} \int_1^2 u^\theta (2 - u) \cos \pi i u \, du$$
$$= \frac{A_i - B_i}{2\pi i} - \frac{C_i + D_i}{2}.$$

We know

$$\begin{split} a(\theta,k,x) &= \pi k x^{\theta+2} {}_{1} F_{2} \left( \theta/2 + 1, 3/2, \theta/2 + 2, -k^{2} \pi^{2} x^{2}/4 \right) / (\theta + 2), \\ b(\theta,k,x) &= x^{\theta+1} {}_{1} F_{2} \left( \theta/2 + 1/2, 1/2, \theta/2 + 3/2, -k^{2} \pi^{2} x^{2}/4 \right) / (\theta + 1), \\ E_{ij} &= \frac{1}{2} A_{i+j} + \frac{1}{2} A_{i-j}, \\ F_{i} &= (-1)^{i} B_{i} + \frac{(-1)^{i} - 1}{\pi i}, \\ G_{i} &= \int_{0}^{1} t^{\theta} \log t \sum_{k=0}^{\infty} \frac{(-1)^{k} (\pi i t)^{2k+1}}{(2k+1)!} dt = -\sum_{k=0}^{\infty} \frac{(-1)^{k} (\pi i)^{2k+1}}{(2k+1)! (2k+\theta+2)^{2}} \\ &= -\pi i {}_{2} F_{3} \left( \theta/2 + 1, \theta/2 + 1, 3/2, \theta/2 + 2, \theta/2 + 2, -i^{2} \pi^{2}/4 \right) / (\theta + 2)^{2}, \\ H_{i} &= \int_{1/2}^{3/2} t^{\theta} \sin(\pi i t - \pi i/2) dt + (\cos(\pi i/2) - 1)2^{-\theta} / (\pi i) - \int_{1/2}^{1} t^{\theta} \sin \pi i t dt \\ &= \pi i \cos(\pi i/2) \left( (3/2)^{\theta+2} {}_{1} F_{2} \left( \theta/2 + 1, 3/2, \theta/2 + 2, -i^{2} \pi^{2}/16 \right) \right) / (\theta + 2) \\ - \sin(\pi i/2) \left( (3/2)^{\theta+1} {}_{1} F_{2} \left( \theta/2 + 1/2, 1/2, \theta/2 + 3/2, -9i^{2} \pi^{2}/16 \right) \\ - 2^{-\theta-1} {}_{1} F_{2} \left( \theta/2 + 1/2, 1/2, \theta/2 + 3/2, -i^{2} \pi^{2}/16 \right) \right) / (\theta + 1) \end{split}$$

+ $(\cos(\pi i/2)-1)2^{-\theta}/(\pi i)-A_i+\pi i2^{-\theta-2}{}_1F_2(\theta/2+1,3/2,\theta/2+2,-i^2\pi^2/16)/(\theta+2).$ 

 $_1F_2$  and  $_2F_3$  are generalized hypergeometric functions, hyp1f2 and hyp2f3 in Python.

| [          |     |                 |                   |               |            |         |
|------------|-----|-----------------|-------------------|---------------|------------|---------|
| Sonnet No. | n   | $R_n$           | $\widehat{	heta}$ | $\widehat{q}$ | $\omega^2$ | p-value |
| I          | 98  | 77              | 0.7911            | 5.1473        | 0.03139    | 0.6646  |
| II         | 106 | 82              | 0.7877            | 5.2669        | 0.04696    | 0.4492  |
| III        | 106 | $\overline{75}$ | 0.7859            | 2.9632        | 0.01184    | 0.9769  |
| IV         | 96  | 74              | 0.8344            | 2.0164        | 0.02212    | 0.8257  |
| V          | 96  | 80              | 0.9469            | -0.5618       | 0.01114    | 0.9824  |
| VI         | 100 | 70              | 0.7030            | 7.4855        | 0.03214    | 0.6579  |
| VII        | 92  | 72              | 0.9031            | -0.0988       | 0.00808    | 0.9970  |
| VIII       | 101 | 78              | 0.8931            | 0.0952        | 0.01886    | 0.8818  |
| IX         | 110 | 82              | 0.7877            | 4.2580        | 0.02714    | 0.7374  |
| Х          | 106 | 75              | 0.8890            | -0.2561       | 0.00732    | 0.9985  |
| XI         | 107 | 81              | 0.8804            | 0.3084        | 0.05376    | 0.3641  |
| XII        | 109 | 81              | 0.9136            | -0.4344       | 0.03236    | 0.6379  |
| XIII       | 100 | 72              | 0.9031            | -0.4163       | 0.01530    | 0.9375  |
| XIV        | 106 | 78              | 0.8097            | 2.5711        | 0.02065    | 0.8525  |
| XV         | 104 | 79              | 0.8280            | 2.2487        | 0.03427    | 0.6150  |
| XVI        | 101 | 80              | 0.8301            | 3.0005        | 0.02032    | 0.8580  |
| XVII       | 115 | 89              | 0.8319            | 2.7590        | 0.04821    | 0.4288  |
| XVIII      | 107 | 79              | 0.8119            | 2.5560        | 0.02585    | 0.7592  |
| XIX        | 106 | 83              | 0.9500            | -0.7264       | 0.02625    | 0.7437  |
| XX         | 106 | 85              | 0.8858            | 0.7206        | 0.00733    | 0.9984  |
| XXI        | 109 | 78              | 0.8260            | 1.4855        | 0.01187    | 0.9768  |
| XXII       | 112 | 74              | 0.7665            | 2.8193        | 0.02753    | 0.7315  |
| XXIII      | 105 | 77              | 0.8074            | 2.5866        | 0.05756    | 0.3420  |
| XXIV       | 112 | 78              | 0.7776            | 3.2625        | 0.02204    | 0.8286  |
| XXV        | 101 | 78              | 0.8591            | 1.1303        | 0.01408    | 0.9537  |
| XXVI       | 111 | 76              | 0.8217            | 1.1439        | 0.04744    | 0.4388  |
| XXVII      | 103 | 77              | 0.8405            | 1.4188        | 0.03409    | 0.6166  |
| XXVIII     | 109 | 75              | 0.8713            | -0.0671       | 0.01646    | 0.9210  |
| XXIX       | 107 | 79              | 0.9462            | -0.7709       | 0.01810    | 0.8933  |
| XXX        | 109 | 81              | 0.7549            | 6.4163        | 0.02698    | 0.7415  |
| XXXI       | 108 | 73              | 0.6200            | 14.3674       | 0.14907    | 0.0698  |
| XXXII      | 104 | 80              | 0.9125            | -0.3063       | 0.03731    | 0.5592  |
| XXXIII     | 103 | 82              | 0.8981            | 0.2218        | 0.00551    | 0.9998  |
| XXXIV      | 112 | 86              | 0.8564            | 1.3410        | 0.01778    | 0.9004  |
| XXXV       | 99  | 74              | 0.8171            | 2.3136        | 0.01207    | 0.9750  |
| XXXVI      | 107 | 76              | 0.7561            | 4.7499        | 0.07452    | 0.2364  |
| XXXVII     | 107 | 74              | 0.7500            | 4.4181        | 0.04462    | 0.4813  |
| XXXVIII    | 103 | 83              | 0.8205            | 4.2305        | 0.01956    | 0.8713  |
| XXXIX      | 111 | 77              | 0.8405            | 0.7001        | 0.02212    | 0.8255  |
| XL         | 111 | 80              | 0.9500            | -0.8142       | 0.21140    | 0.0068  |

Appendix 3. Shakespeare's sonnets

| Sonnet No.    |              | л               | $\widehat{\theta}$ | ~                            | $\omega^2$               | 1                  |
|---------------|--------------|-----------------|--------------------|------------------------------|--------------------------|--------------------|
| XLI           | n<br>102     | $R_n$ $72$      | 0.7949             | $\frac{\widehat{q}}{2.3792}$ | $\frac{\omega}{0.06757}$ | p-value<br>0.2699  |
| XLI           | $102 \\ 120$ | 72<br>71        | 0.7949<br>0.7235   | $\frac{2.3792}{3.2051}$      | 0.06757<br>0.04893       | $0.2699 \\ 0.4369$ |
| XLII<br>XLIII | 120          | 69              | 0.7255<br>0.5850   | 3.2051<br>13.1416            | 0.04893<br>0.14373       | 0.4309<br>0.0823   |
| XLIII<br>XLIV |              | 69<br>83        | 0.5850<br>0.8359   |                              |                          | 0.0823<br>0.9602   |
| XLIV          | 110     98   | $\frac{83}{78}$ | 0.8359<br>0.9500   | $1.9066 \\ -0.7064$          | $0.01353 \\ 0.01251$     | 0.9602<br>0.9706   |
|               |              |                 |                    |                              |                          |                    |
| XLVI          | 107          | 67<br>62        | 0.8182             | 0.4581                       | 0.05119                  | 0.3994             |
| XLVII         | 113          | 68              | 0.8021             | 0.6272                       | 0.02254                  | 0.8192             |
| XLVIII        | 111          | 83              | 0.8515             | 1.1455                       | 0.01952                  | 0.8713             |
| XLIX          | 104          | 74              | 0.8001             | 2.3442                       | 0.01550                  | 0.9353             |
| L             | 110          | 83              | 0.8359             | 1.9066                       | 0.01981                  | 0.8667             |
| LI            | 108          | 80              | 0.8301             | 1.8074                       | 0.03863                  | 0.5495             |
| LII           | 102          | 76              | 0.8050             | 2.9384                       | 0.00851                  | 0.9958             |
| LIII          | 99           | 62              | 0.7063             | 4.2012                       | 0.03664                  | 0.5900             |
| LIV           | 103          | 77              | 0.7749             | 4.8369                       | 0.01686                  | 0.9156             |
| LV            | 99           | 74              | 0.7832             | 4.1136                       | 0.04431                  | 0.4807             |
| LVI           | 105          | 80              | 0.8625             | 0.8972                       | 0.01015                  | 0.9890             |
| LVII          | 110          | 79              | 0.8944             | -0.2682                      | 0.01576                  | 0.9311             |
| LVIII         | 103          | 70              | 0.8439             | 0.3739                       | 0.01275                  | 0.9685             |
| LIX           | 101          | 78              | 0.8260             | 2.6102                       | 0.01904                  | 0.8801             |
| LX            | 100          | 79              | 0.7960             | 5.1082                       | 0.01822                  | 0.8941             |
| LXI           | 114          | 78              | 0.8097             | 1.6042                       | 0.01677                  | 0.9168             |
| LXII          | 98           | 66              | 0.8946             | -0.4938                      | 0.01837                  | 0.8899             |
| LXIII         | 103          | 78              | 0.7618             | 6.2212                       | 0.02466                  | 0.7823             |
| LXIV          | 104          | 74              | 0.9241             | -0.6534                      | 0.06417                  | 0.2700             |
| LXV           | 106          | 85              | 0.9337             | -0.4770                      | 0.01424                  | 0.9511             |
| LXVI          | 82           | 65              | 0.8524             | 1.3890                       | 0.00781                  | 0.9976             |
| LXVII         | 100          | 74              | 0.9241             | -0.5877                      | 0.01644                  | 0.9204             |
| LXVIII        | 99           | 75              | 0.9500             | -0.7739                      | 0.02632                  | 0.7423             |
| LXIX          | 114          | 81              | 0.8480             | 0.7358                       | 0.01090                  | 0.9843             |
| LXX           | 102          | 75              | 0.8890             | -0.1060                      | 0.01452                  | 0.9481             |
| LXXI          | 115          | 76              | 0.7885             | 1.9740                       | 0.01484                  | 0.9442             |
| LXXII         | 110          | 75              | 0.7370             | 4.9806                       | 0.03965                  | 0.5455             |
| LXXIII        | 112          | 77              | 0.7590             | 3.9825                       | 0.01696                  | 0.9140             |
| LXXIV         | 106          | 67              | 0.6738             | 6.6998                       | 0.10606                  | 0.1348             |
| LXXV          | 109          | 77              | 0.8074             | 2.0411                       | 0.02854                  | 0.7118             |
| LXXVI         | 107          | 72              | 0.6464             | 11.2969                      | 0.10129                  | 0.1534             |
| LXXVII        | 101          | 70              | 0.9500             | -0.8438                      | 0.02176                  | 0.8277             |
| LXXVIII       | 102          | 74              | 0.7665             | 4.4436                       | 0.07051                  | 0.2570             |
| LXXIX         | 108          | 74              | 0.7500             | 4.2387                       | 0.03531                  | 0.6059             |
| LXXX          | 108          | 81              | 0.8641             | 0.7063                       | 0.01128                  | 0.9815             |

| Sonnet No. | n               | $R_n$            | $\widehat{\theta}$ | $\widehat{q}$      | $\omega^2$         | p-value          |
|------------|-----------------|------------------|--------------------|--------------------|--------------------|------------------|
| LXXXI      | $\frac{n}{107}$ | $\frac{n_n}{77}$ | 0.8074             | $\frac{q}{2.2956}$ | 0.00920            | 0.9934           |
| LXXXII     | 99              | 79               | 0.8074<br>0.9115   | -0.1166            | 0.00920<br>0.01598 | 0.9934<br>0.9276 |
| LXXXIII    | 99<br>108       | 79               | 0.9113<br>0.8775   | -0.1100<br>0.1367  | 0.01598<br>0.01685 | 0.9270<br>0.9150 |
| LXXXIV     | 108             | 77               | 0.8175             | 2.4361             | 0.01035<br>0.01776 | 0.9150<br>0.9015 |
| LXXXV      | $100 \\ 103$    | 80               | 0.7370             | 9.6313             | 0.01170            | 0.3013<br>0.4585 |
| LXXXVI     | 105             | 80               | 0.8957             | 0.2286             | 0.04070            | 0.4505<br>0.9517 |
| LXXXVI     | 110             | 81               | 0.9305             | -0.6463            | 0.01423<br>0.02146 | 0.3311<br>0.8340 |
| LXXXVIII   | 103             | 74               | 0.3303             | -0.0405<br>7.5928  | 0.02140<br>0.07136 | 0.0340<br>0.2616 |
| LXXXIX     | 103             | 79               | 0.8280             | 2.2487             | 0.07130            | 0.2010<br>0.5403 |
| XC         | 111             | 74               | 0.8280             | 5.6453             | 0.03550<br>0.02559 | 0.3403<br>0.7669 |
| XCI        | 107             | 76               | 0.9500             | -0.8264            | 0.02003<br>0.09217 | 0.1262           |
| XCI        | 112             | 74               | 0.7337             | 4.4914             | 0.03364            | 0.6326           |
| XCIII      | $112 \\ 107$    | 79               | 0.8443             | 1.1796             | 0.03304            | 0.0320<br>0.9822 |
| XCIV       | 96              | 74               | 0.9500             | -0.7554            | 0.03898            | 0.5299           |
| XCV        | 104             | 82               | 0.9500             | -0.7170            | 0.04642            | 0.4318           |
| XCVI       | 111             | 82               | 0.8657             | 0.5435             | 0.02981            | 0.6856           |
| XCVII      | 100             | 84               | 0.9166             | 0.1683             | 0.00588            | 0.9997           |
| XCVIII     | 110             | 79               | 0.7960             | 2.8866             | 0.01799            | 0.8978           |
| XCIX       | 115             | 81               | 0.7853             | 3.1985             | 0.02053            | 0.8551           |
| С          | 101             | 78               | 0.9279             | -0.5258            | 0.00548            | 0.9998           |
| CI         | 106             | 77               | 0.7590             | 5.1635             | 0.01166            | 0.9782           |
| CII        | 108             | 79               | 0.8443             | 1.0814             | 0.00717            | 0.9987           |
| CIII       | 108             | 74               | 0.6095             | 16.4318            | 0.21617            | 0.0247           |
| CIV        | 107             | 85               | 0.9500             | -0.7013            | 0.01698            | 0.9115           |
| CV         | 98              | 62               | 0.6874             | 5.3704             | 0.02029            | 0.8592           |
| CVI        | 103             | 75               | 0.9069             | -0.4228            | 0.02428            | 0.7829           |
| CVII       | 104             | 83               | 0.8672             | 1.3581             | 0.00865            | 0.9955           |
| CVIII      | 106             | 85               | 0.9016             | 0.2122             | 0.02197            | 0.8261           |
| CIX        | 108             | 72               | 0.7776             | 2.3672             | 0.01819            | 0.8947           |
| CX         | 110             | 84               | 0.8225             | 2.8207             | 0.01456            | 0.9479           |
| CXI        | 103             | 76               | 0.7885             | 3.6411             | 0.02730            | 0.7344           |
| CXII       | 109             | 69               | 0.7510             | 2.7209             | 0.03853            | 0.5594           |
| CXIII      | 110             | 74               | 0.7665             | 3.0736             | 0.03382            | 0.6274           |
| CXIV       | 106             | 75               | 0.6897             | 9.5564             | 0.10235            | 0.1416           |
| CXV        | 105             | 83               | 0.7026             | 15.1808            | 0.09517            | 0.1605           |
| CXVI       | 103             | 78               | 0.8260             | 2.2610             | 0.01148            | 0.9800           |
| CXVII      | 103             | 73               | 0.9044             | -0.4676            | 0.02718            | 0.7296           |
| CXVIII     | 105             | 80               | 0.8625             | 0.8972             | 0.03203            | 0.6482           |
| CXIX       | 106             | 77               | 0.8238             | 1.7197             | 0.05184            | 0.3919           |
| CXX        | 108             | 76               | 0.8050             | 2.0566             | 0.02387            | 0.7950           |

| Sonnet No. | n   | $R_n$ | $\widehat{\theta}$ | $\widehat{q}$ | $\omega^2$ | p-value |
|------------|-----|-------|--------------------|---------------|------------|---------|
| CXXI       | 107 | 79    | 0.7188             | 9.0289        | 0.03333    | 0.6383  |
| CXXII      | 100 | 80    | 0.8141             | 4.2738        | 0.02785    | 0.7235  |
| CXXIII     | 109 | 80    | 0.8301             | 1.6843        | 0.01845    | 0.8899  |
| CXXIV      | 102 | 76    | 0.8729             | 0.3330        | 0.01468    | 0.9461  |
| CXXV       | 100 | 83    | 0.8672             | 2.0726        | 0.00523    | 0.9999  |
| CXXVI      | 88  | 68    | 0.8207             | 2.4595        | 0.02146    | 0.8380  |
| CXXVII     | 102 | 79    | 0.8608             | 1.1231        | 0.02098    | 0.8454  |
| CXXVIII    | 104 | 80    | 0.8790             | 0.4621        | 0.03259    | 0.6373  |
| CXXIX      | 102 | 71    | 0.7574             | 3.9305        | 0.02730    | 0.7358  |
| CXXX       | 114 | 81    | 0.8641             | 0.2990        | 0.00732    | 0.9985  |
| CXXXI      | 111 | 73    | 0.7636             | 2.8441        | 0.03039    | 0.6829  |
| CXXXII     | 107 | 80    | 0.7984             | 3.5647        | 0.01857    | 0.8884  |
| CXXXIII    | 112 | 73    | 0.6820             | 7.4823        | 0.03948    | 0.5530  |
| CXXXIV     | 112 | 71    | 0.8099             | 0.7968        | 0.05417    | 0.3717  |
| CXXXV      | 108 | 71    | 0.7068             | 5.7796        | 0.11681    | 0.1039  |
| CXXXVI     | 114 | 68    | 0.5956             | 11.5040       | 0.13579    | 0.0915  |
| CXXXVII    | 115 | 81    | 0.8480             | 0.6669        | 0.00795    | 0.9973  |
| CXXXVIII   | 109 | 74    | 0.7832             | 2.4423        | 0.01640    | 0.9224  |
| CXXXIX     | 113 | 82    | 0.9500             | -0.8080       | 0.02000    | 0.8600  |
| CXL        | 111 | 84    | 0.7776             | 5.4863        | 0.01730    | 0.9088  |
| CXLI       | 110 | 81    | 0.8007             | 3.1756        | 0.01889    | 0.8830  |
| CXLII      | 109 | 74    | 0.7176             | 6.0534        | 0.02093    | 0.8485  |
| CXLIII     | 112 | 78    | 0.7155             | 7.2400        | 0.04597    | 0.4701  |
| CXLIV      | 105 | 74    | 0.8171             | 1.5352        | 0.00950    | 0.9922  |
| CXLV       | 89  | 70    | 0.8439             | 1.7819        | 0.01051    | 0.9869  |
| CXLVI      | 105 | 76    | 0.8217             | 1.7322        | 0.01653    | 0.9205  |
| CXLVII     | 100 | 72    | 0.7949             | 2.6716        | 0.01535    | 0.9375  |
| CXLVIII    | 116 | 77    | 0.8745             | -0.2326       | 0.05124    | 0.3900  |
| CXLIX      | 110 | 72    | 0.9220             | -0.7360       | 0.02077    | 0.8471  |
| CL         | 112 | 72    | 0.7437             | 3.4057        | 0.06262    | 0.3135  |
| CLI        | 110 | 82    | 0.7877             | 4.2580        | 0.03491    | 0.6088  |
| CLII       | 115 | 70    | 0.7030             | 4.5331        | 0.03797    | 0.5716  |
| CLIII      | 102 | 75    | 0.8194             | 2.0017        | 0.06991    | 0.2506  |
| CLIV       | 100 | 74    | 0.7500             | 6.0394        | 0.03911    | 0.5516  |

### Acknowledgements

The research was supported by RFBR grant 19-51-53010. The authors like to thank Sergey Foss for helpful and constructive comments and suggestions.

BAHADUR, R. R., 1960. On the number of distinct values in a large sample from an infinite discrete distribution. Proceedings of the National Institute of Sciences of India, 26A, Supp. II, 67–75.

BARBOUR, A. D., 2009. Univariate approximations in the infinite occupancy scheme. Alea 6, 415–433.

BARBOUR, A. D., GNEDIN, A. V., 2009. Small counts in the infinite occupancy scheme. Electronic Journal of Probability, Vol. 14, Paper no. 13, 365–384.

BEN-HAMOU, A., BOUCHERON, S., OHANNESSIAN, M. I., 2017. Concentration inequalities in the infinite urn scheme for occupancy counts and the missing mass, with applications, Bernoulli, V. 23, No. 1, 249–287.

CHEBUNIN, M., KOVALEVSKII, A., 2016. Functional central limit theorems for certain statistics in an infinite urn scheme. Statistics and Probability Letters, V. 119, 344–348.

CHEBUNIN, M. G., KOVALEVSKII, A. P., 2019a. A statistical test for the Zipf's law by deviations from the Heaps' law, Siberian Electronic Mathematical Reports, V. 16, 1822–1832.

CHEBUNIN, M., KOVALEVSKII, A., 2019b. Asymptotically Normal Estimators for Zipf's Law, Sankhya A, V. 81, 482–492.

DECROUEZ, G., GRABCHAK, M., PARIS, Q., 2018. Finite sample properties of the mean occupancy counts and probabilities, Bernoulli, V. 24, No. 3, 1910–1941.

DURIEU, O., WANG, Y., 2016. From infinite urn schemes to decompositions of self-similar Gaussian processes, Electron. J. Probab., V. 21, paper No. 43, 23 pp.

DURIEU, O., SAMORODNITSKY, G., WANG, Y., 2019. From infinite urn schemes to selfsimilar stable processes, Stochastic Processes and their Applications (in press).

DUTKO, M., 1989. Central limit theorems for infinite urn models, Ann. Probab. 17, 1255–1263.

ELIAZAR, I., 2011. The Growth Statistics of Zipfian Ensembles: Beyond Heaps' Law, Physica (Amsterdam) 390, 3189.

GERLACH, M., AND ALTMANN, E. G., 2013. Stochastic Model for the Vocabulary Growth in Natural Languages. Physical Review X 3, 021006.

GNEDIN, A., HANSEN, B., PITMAN, J., 2007. Notes on the occupancy problem with infinitely many boxes: general asymptotics and power laws. Probability Surveys, Vol. 4, 146–171.

HEAPS, H. S., 1978. Information Retrieval: Computational and Theoretical Aspects, Academic Press.

HERDAN, G., 1960. Type-token mathematics, The Hague: Mouton.

HWANG, H.-K., JANSON, S., 2008. Local Limit Theorems for Finite and Infinite Urn Models. The Annals of Probability, Vol. 36, No. 3, 992–1022.

VAN LEIJENHORST, D. C., VAN DER WEIDE, T. P., 2005. A Formal Derivation of Heaps' Law, Information Sciences (NY) 170, 263.

MANDELBROT, B., 1965. Information Theory and Psycholinguistics. In: B.B. Wolman and E. Nagel. Scientific psychology. Basic Books.

NICHOLLS, P. T., 1987. Estimation of Zipf parameters. J. Am. Soc. Inf. Sci., V. 38, 443–445.

PETERSEN, A. M., TENENBAUM, J. N., HAVLIN, S., STANLEY, H. E., PERC, M., 2012. Languages cool as they expand: Allometric scaling and the decreasing need for new words. Scientific Reports 2, Article No. 943.

SMIRNOV, N.V., 1937. On the omega-squared distribution, Mat. Sb. 2, 973–993 (in Russian).

ZAKREVSKAYA, N., KOVALEVSKII, A., 2019. An omega-square statistics for analysis of correspondence of small texts to the Zipf—Mandelbrot law. In: Applied methods of statistical analysis. Statistical computation and simulation. Proceedings of the International Workshop, Novosibirsk, NSTU, 488–494.

ZIPF, G. K., 1936. The Psycho-Biology of Language, Routledge, London, 1936.