Attention-Aware Answers of the Crowd

Jingzheng Tu[†], Guoxian Yu[†], Jun Wang[†], Carlotta Domeniconi[‡], Xiangliang Zhang[§]

Abstract

Crowdsourcing is a relatively economic and efficient solution to collect annotations from the crowd through online platforms. Answers collected from workers with different expertise may be noisy and unreliable, and the quality of annotated data needs to be further maintained. Various solutions have been attempted to obtain high-quality annotations. However, they all assume that workers' label quality is stable over time (always at the same level whenever they conduct the tasks). In practice, workers' attention level changes over time, and the ignorance of which can affect the reliability of the annotations. In this paper, we focus on a novel and realistic crowdsourcing scenario involving attention-aware annotations. We propose a new probabilistic model that takes into account workers' attention to estimate the label quality. Expectation propagation is adopted for efficient Bayesian inference of our model, and a generalized Expectation Maximization algorithm is derived to estimate both the ground truth of all tasks and the label-quality of each individual crowd worker with attention. In addition, the number of tasks best suited for a worker is estimated according to changes in attention. Experiments against related methods on three realworld and one semi-simulated datasets demonstrate that our method quantifies the relationship between workers' attention and label-quality on the given tasks, and improves the aggregated labels.

1 Introduction

Crowdsourcing is the process of collecting annotations of large-scale and complex data from online workers. It's an inexpensive mechanism that enables leveraging the power of crowds. Many crowdsourcing platforms (e.g., Amazon Mechanical Turk¹, CrowdFlower², and Baidu Test³) have been developed and are widely-used. Tasks that are difficult for computers, but comparatively easy for humans, e.g. protein structure prediction [1], sequence alignment [2] and sentiment analysis [3], are successfully addressed with crowd-sourcing.

In crowdsourcing, different workers provide answers (annotations or labels) based on their domain of expertise. Since workers usually have different skills with respect to a given task, answers from different workers may be very noisy or, in some cases, inaccurate. Annotations provided by less competent workers are more error-prone. Furthermore, due to budget constraints, in practice, we may be able to collect only a small number of answers, and sometimes no answer at all. In such cases, it is unreliable to infer the ground truth for each task using a simple algorithm like majority voting [4].

Several approaches have been developed to derive highquality answers. Ground truth inference algorithms model the expertise of workers [5], the biases of workers [6], and the difficulty of tasks [7]. Task assignment strategies assign tasks to workers with specific qualities [8], or assign tasks to domain expert workers [9]. All these methods assume that the quality of the labels contributed by workers is fixed over time. However, in realistic crowdsourcing scenarios, this is not true, as the span of *attention*⁴ of a worker may change as he goes through the tasks to be labeled, and thus has impact on the quality of the answers. This problem of unstable answer quality should be investigated because a) the answers provided by a focused worker are more reliable; b) when a worker's attention decreases, it's wise to stop assigning additional tasks to the same worker; and c) an incentive strategy can be adopted to stimulate the worker for more reliable answers. Therefore, we target on studying the attention-aware answers of crowds.

In this paper, we propose a probabilistic model (called A3C) for crowdsourcing attention-aware answers. A3C assumes that the label-quality of a worker varies as his attention changes during the labeling process. A3C adopts different distributions to model the variation tendency of different types of workers (e.g., experts, normal workers, spammers), and leverages the features of each task to obtain reliable aggregated labels, based on the assumption that similar samples

^{*}Corresponding Author: Guoxian Yu (gxyu@swu.edu.cn). This paper was accepted by SDM'2020.

[†]Southwest University,{tujinzheng, gxyu, kingjun}@swu.edu.cn.

[‡]George Mason University, carlotta@cs.gmu.edu.

[§]King Abdullah University of Science and Technology, xiangliang.zhang@kaust.edu.sa

¹https://www.mturk.com/

²https://www.figure-eight.com/

³http://test.baidu.com/crowdtest/

⁴In this paper, the definition of attention is the ability to focus on finishing something. We study the process of the effect of attention on answering crowdsourcing tasks, rather than the process of attention being influenced by certain factors (e.g., fatigue, frustration, or some combination of other concepts).

have similar labels. We use expectation propagation (EP) [10] to perform an efficient approximate Bayesian inference of our probabilistic model. Based on the EP approximation inference, a generalized Expectation Maximization (GEM) algorithm is derived to estimate both the ground truth of all tasks and the label-quality of each individual worker according to attention. The main contributions of our work are summarized as follows:

- 1. To the best of our knowledge, A3C is the first approach that models the variation of a worker's label-quality from the perspective of his/her attention for a group of given tasks. A3C leverages the Gaussian, Poisson, and Uniform distributions to model the variable attention of experts, normal workers, and spammers, respectively. The suitable number of tasks for experts and normal workers is also estimated.
- A3C uses a back-up mechanism to deal with noisy answers [11]. It enables robustness, especially when errors in labeling occur far from the decision boundaries. A3C further utilizes a generalized Expectation Maximization algorithm to estimate the ground truth and the label-quality of each individual worker.
- 3. Our extensive results validate the advantages of our proposed A3C approach over the competing solutions [12, 13, 5, 14, 15] in aggregating answers. Attention models using the Poisson, Gaussian, and Uniform distributions are explored. The results show that our method can explore the variation relationship between workers' attention and label-quality on the given tasks, especially for the *normal workers*. We also study the reasons why the label-quality of experts and spammers is not influenced by variations in attention.

The rest of the paper is organized as follows. We briefly review related work in Section 2, and then elaborate on the proposed algorithm and its optimization in Section 3. Section 4 provides the experimental results and analysis, and Section 5 discusses conclusions and ideas for future work.

2 Related Work

Crowdsourcing utilizes the capabilities of the crowd to deal with computer-hard tasks. Due to the diverse backgrounds of workers, answers may vary in quality. Several approaches have been proposed to achieve high quality answers in crowdsourcing. In the following, we review some representative solutions from the perspective of improving collected data quality and selecting workers.

Improving data quality. The most intuitive strategy to deal with the low quality of data annotation is to improve the quality of the data itself [12, 5, 13, 14, 16, 17]. The Dawid-Skene (DS) model [12] is a standard probabilistic model for

label inference from multiple annotations using Expectation-Maximization (EM). Whitehill et al. [5] further modeled both worker reliability and the difficulty of tasks using EM. Zhang et al. [13] created probabilistic features for each task and used a K-Means algorithm to cluster all tasks, where each cluster is mapped to a specific class label. However, they do not produce an estimate of workers' skills. Zhang et al. [14] introduced an adaptive weighted majority voting (AWMV) approach. AWMV uses the frequency of positive labels in multiple noisy label sets of each task to estimate a bias rate, and then assigns weights, derived from the bias rate, to negative and positive labels. These methods tackle the problem of identifying low quality answers in different ways [12, 5, 14, 16, 13, 17]. However, they all ignore the intrinsic *features* of tasks, which can improve the quality of aggregated labels. Ma et al. [15] proposed a probabilistic model (FaitCrowd) to jointly model the process of generating the question's content and workers' answers to estimate both the topical expertise and correctness simultaneously. Zhang et al. [18] proposed the BiLayer Clustering to cluster the conceptual-level and physical-level features of tasks. Atarashi et al. [19] presented a generative deep learning model to leverage unlabeled data effectively by introducing latent features.

Selecting workers. Another intuitive strategy is to identify workers that produce better results. Instead of waiting for tasks to be pulled by random workers, it may be more effective to proactively push tasks to the selected workers. If both the skills required by a task and those possessed by workers are defined, tasks can be automatically assigned to matched workers. For example, Ipeirotis et al. [20] used scalar scores to evaluate the quality of workers and to reject (or block) low-quality workers during the assignment of tasks. CrowdDQS selects workers with the high expected accuracy to complete the given task [21]. Fan et al. [8] proposed an adaptive crowdsourcing framework (iCrowd). iCrowd dynamically estimates the accuracy of a worker based on her/his performance on the completed tasks, and predicts which tasks are well fit for the worker. Kobren [22] presented a model that predicts the 'survival probability' of a worker at any given moment, and then leveraged this survival model to dynamically decide which tasks to assign.

Other approaches have been explored to obtain highquality answers, such as giving incentives to workers, improving task design, and estimating the suitable number of workers for a task [23]. Giving incentives acts on the motivation that pushes workers to perform well [24]. Methods on improving task design focus on refining the description or structure of a task, so that workers can easily understand the task [25]. Estimating the suitable number of workers for a task entails quantifying the optimal number of workers needed for a given task, under budget constraints [26].

All the aforementioned solutions make the underly-

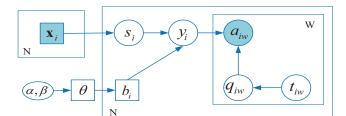


Figure 1: The probabilistic graphical model of A3C. Circular nodes are random variables and square nodes are factor nodes. The shaded nodes represent observed values (worker annotations (a_{iw}) and task features (\mathbf{x}_i)). The model describes the process of generating an answer a_{iw} for task \mathbf{x}_i by worker w with label-quality q_{iw} . q_{iw} is influenced by the worker's attention t_{iw} .

ing assumption that the label-quality of a worker is **fixed** throughout the completion of an assignment. As previously argued, this assumption is violated in practice. [27, 28, 29] show that long sequences of monotonous tasks incite boredom, or that underutilization is related to misdirection of attention resources or withdrawal. However, they did not concretely study the influence or change of the attention on the crowdsourcing tasks. To achieve more realistic models, our A3C approach considers attention-aware answers of crowds. A3C uses different distributions to model the variation of workers' attention, and the impact that a changing attention has on the label-quality for a set of given tasks. In addition, A3C leverages features of tasks to achieve more reliable aggregated labels. The proper number of tasks to be assigned to workers is also estimated.

3 The Proposed Methodology

3.1 Problem Definition In crowdsourcing, we are provided with a set $\mathcal{X} = {\{\mathbf{x}_i\}}_i^N$ of tasks, and a distinct label set $C = \{1, \dots, C\}$. Each task has a *d*-dimensional feature vector $\mathbf{x}_i = [x_{i1}, x_{i2}, \cdots, x_{id}]$ to represent its characteristics. Let s_i denote a latent random variable with a Gaussian process prior. Suppose there are W workers to annotate a group of N tasks in any order, and the ordering of the labels of each task is assumed to be the same. Each worker w either annotates a task once, or does not at all. This follows the rule of current crowdsourcing systems, where each task can be accepted and completed at most once by a specific worker. We denote the true label of x_i (usually unknown) as y_i . The label of \mathbf{x}_i annotated by worker w is a_{iw} , where $a_{iw} = c \in \{0\} \cup \mathcal{C}$. In particular, $a_{iw} = 0$ means that worker w does not provide any answer for x_i . $\mathbf{a}_i = \{a_{iw}\}_{w=1}^W$ represents all the labels for \mathbf{x}_i annotated by W workers. Let $\mathbf{Y} = \{y_i, \cdots, y_N\}$, $\mathbf{S} = \{\mathbf{s}_i, \cdots, \mathbf{s}_N\}$, and $\mathbf{A} = \{\mathbf{a}_1, \cdots, \mathbf{a}_N\}.$

Although the worker's attention changes over time, it is difficult to strictly mimic the time factor. Given this, we use a surrogate, where the worker's attention changes with the number of completed tasks. This surrogate is reasonable, since the number of tasks completed by a worker is positively correlated with time. We propose a novel probabilistic generative model, illustrated in Figure 1. This model describes the process that generates noisy answers $\{a_{iw}\}_{i=1,w=1}^{N,W}$ of multiple workers of different label-quality q_{iw} . The worker's quality (q_{iw}) depends on the attention t_{iw} , as the number of completed tasks increases. Our goal is to study **the variational relationship between the worker's label-quality and attention**, the number of tasks appropriate for each worker, and the true labels.

3.2 Attention-Aware Probabilistic Model Given a group of tasks \mathcal{X} , each worker w (with label-quality q_w) independently completes a subset of tasks of \mathcal{X} , and provides the answers a_{iw} . The worker's attention changes as the number of completed tasks progresses, which in turn can influence q_w , and consequently a_{iw} . To approximate the above process, we define the conditional joint probability of our probabilistic model as follows:

(3.1)
$$p(\mathbf{S}, \mathbf{Y}, \mathbf{A}, \mathbf{b}, \theta | \mathcal{X}, \alpha, \beta, t) \propto p(\theta) p(\mathbf{b} | \theta) p(\mathbf{S} | \mathcal{X})$$
$$\cdot \prod_{i=1}^{N} \left\{ p(y_i | \mathbf{s}_i, b_i) \prod_{w=1}^{W} p(a_{iw} | y_i, q_{iw}) p(q_{iw} | t_{iw}) \right\}$$

where $p(\theta)$ denotes the probability with respect to the prior of the binary variables $\{b_i\}_{i=1}^N$. $p(\mathbf{b}|\theta)$ represents the probability of each b_i under the condition θ . $p(\mathbf{S}|\mathcal{X})$ calculates the probability of the random variable \mathbf{s}_i with respect to each $\mathbf{x}_i \, . \, p(y_i|\mathbf{s}_i, b_i)$ denotes the conditional probability of the true label. $p(a_{iw}|y_i, q_{iw})$ denotes the probability that the worker with quality q_{iw} and attention t_{iw} gives the answer a_{iw} for the task \mathbf{x}_i . $p(q_{iw}|t_{iw})$ represents the conditional probability of the worker label-quality. Note that the index *i* is used to differentiate different tasks, and not to indicate the order according to which tasks are completed by the workers.

In this model, $p(\mathbf{S}|\mathcal{X})$ is a Gaussian process prior with kernel tricks [30],

(3.2)
$$p(\mathbf{S}|\mathcal{X}) = \prod_{c=1}^{C} \mathcal{N}(\mathbf{S}_{c}|\mathbf{0}, \mathbf{K}_{c})$$

where $\mathbf{K}_c = [k(\mathbf{x}_i, \mathbf{x}_j)]_{i,j=1}^N$ is a kernel matrix defined over the tasks annotated with class label c. This treatment ensures that similar tasks have similar prediction scores. In theory, any valid kernel that measures the similarity among tasks (e.g., RBF and liner kernels) can be applied here.

However, labeling errors in the context of Eq. (3.2) are often contaminated with additive Gaussian noise, which can result in over-fitting problems when errors are actually observed far from the boundaries. The following $p(y_i|\mathbf{s}_i, b_i)$ is a back-up mechanism [11] to deal with the issue, and it's

defined as follows:

(3.3)
$$p(y_i|\mathbf{s}_i, b_i) = \left[\prod_{c \neq y_i} \mathbb{I}\left(\mathbf{s}_{i, y_i} - \mathbf{s}_{i, c}\right)\right]^{1-b_i} \left[\frac{1}{C}\right]^{b_i}$$

where $\mathbb{I}(x) = 1$ if x > 0 and $\mathbb{I}(x) = 0$, otherwise. A set of binary latent variables $\mathbf{b} = \{b_i, \dots, b_N\}$, one per task, is introduced to indicate whether $\mathbf{s}_{i,y_i} \ge \mathbf{s}_{i,c}$ for any $c = y_i$ $(b_i = 1)$, otherwise $(b_i = 0)$. We observe that the first term in Eq. (3.3) directly depends on the accuracy of \mathbf{s}_{i,y_i} . In particular, it takes value 1 when the corresponding task is correctly classified, and 0 otherwise. Our model is robust when the observed data contain errors in labeling points which are far from the decision boundaries. This is because the likelihood function described in Eq. (3.3) considers only the total number of prediction errors made by \mathbf{s}_{i,y_i} , rather than the distance between the wrongly predicted tasks and the decision boundary.

 $q_{iw} \in [0, 1]$ represents the quality of the labels given by worker w to task i. A larger q_{iw} value leads to a higher probability that a_{iw} will be consistent with the true label y_i . On the other hand, a smaller q_{iw} results in a higher probability that worker w will make mistakes. Thus, the conditional probability $p(a_{iw}|y_i, q_{iw})$ is defined as follows: (3.4)

$$p(a_{iw}|y_i, q_{iw}) = q_{iw}\mathbb{I}(y_i = a_{iw}) + (1 - q_{iw})\mathbb{I}(y_i \neq a_{iw})$$

Alternative definitions of the quality of labels are also suitable for our model.

In practice, when a worker performs a job on a group of given tasks, his/her attention varies as the completed tasks accumulate. It is usually difficult for the online worker to maintain a high attention level to complete all the given tasks. Suppose the worker's attention gradually increases at the start, and when a certain amount of tasks is completed, the worker's attention decreases. To model this process, we use a Poisson distribution⁵ (shown in Figure 2 (left)) to describe the variation of the worker's attention as follows:

(3.5)
$$t_{iw} \sim Poi(\frac{N_w}{\lambda_w}) \approx (2\pi i)^{-1/2} e^{-\frac{N_w}{\lambda_w}} \left(\frac{N_w e}{\lambda_w i}\right)^i$$

where N_w is the number of tasks given to worker w, and N_w/λ_w is the parameter that captures the variation of a worker's attention. The expectation and variance of the Poisson distribution are both N_w/λ_w . λ_w also indicates the suitable number of tasks for the *w*-th worker. If the number of annotated tasks is larger than λ_w , the attention will decrease. This phenomenon will be explored in the experiments. Other distributions can be used to describe a varying attention. We investigate the uniform and Gaussian




Figure 2: Attention (t_w) vs. number of completed tasks (#tasks) modeled under different distributions.

distributions for different types of workers. The variation of attention under different distributions is shown in Figure 2.

It is recognized that a worker is more likely to make mistakes when his level of attention is low. Vice versa, a worker with high attention level tends to give high-quality answers. In this paper, for simplicity, $p(q_{iw}|t_{iw})$ is defined as:

$$(3.6) p(q_{iw}|t_{iw}) \propto t_{iw}$$

We do not have any preference for a particular task to be considered as an outlier. Thus, $p(\mathbf{b}|\theta)$ is set to a prior factorizing multivariate Bernoulli distribution as follows:

(3.7)
$$p(\mathbf{b}|\theta) = \prod_{i=1}^{N} \theta^{b_i} (1-\theta)^{1-b_i}$$

where θ is the prior fraction of training instances expected to be outliers. The prior θ is unknown and thus is set to be a conjugate beta distribution as:

(3.8)
$$p(\theta) = \text{Beta}(\theta|\alpha,\beta) = \frac{\theta^{\alpha-1}(1-\theta)^{\beta-1}}{\text{Beta}(\alpha,\beta)}$$

where α and β are free hyper-parameters. The input values of α and β do not have a large influence on the final model, provided that most of the tasks are correctly aggregated. In addition, their values are kept small so that Eq. (3.8) is not too constraining. In this paper, the values of α and β estimated by a generalized Expectation Maximization (see Section 3.3) are similar, and they do not influence the performance of our method. We finally set $\alpha = 2$ and $\beta = 9$.

3.3 Learning with Generalized Expectation Maximization In order to evaluate the quality and attention of multiple workers, we need to estimate the parameter $\Theta = \{\alpha, \beta, \{\lambda_w\}_{w=1}^W, \{q_{iw}\}_{i=1,w=1}^{N,W}\}$. Thus, we use a generalized Expectation Maximization algorithm (GEM) with the lower bound of the log likelihood defined as follows: (3.9)

$$\begin{split} &\log p\left(\mathbf{A}, \mathbf{S} | \mathcal{X}, \Theta\right) \\ &\geq \sum_{b_i} \int_{\mathbf{S}} Q\left(\mathbf{S}\right) \log \frac{p(\mathbf{b} | \theta) p(\theta) p\left(\mathbf{T}, \mathbf{S} | \mathcal{X}, \Theta\right)}{Q\left(\mathbf{S}\right)} \\ &= C + \sum_{b_i} \sum_{i=1}^{N} \int_{\mathbf{s}_i} q\left(\mathbf{s}_i\right) \log \left\{ p\left(b_i | \theta\right) p(\theta) p\left(\mathbf{a}_i | \mathbf{s}_i, b_i, q_{iw}, t_{iw}\right) \right\} d\mathbf{s}_i \end{split}$$

The GEM works as follows.

E-Step: Given the current parameter Θ_p , the features \mathcal{X} and the observed answers **A**, we conduct the Expectation

⁵The standard formula for the Poisson distribution is $P(k, \lambda) = \frac{\lambda^k}{k!}e^{-\lambda}$. Here, we use the Stirling formula $(k! \approx \sqrt{2\pi}k^{k+\frac{1}{2}}e^{-k})$ [31] to approximate the probability of Poisson distribution.

Propagation inference to obtain an approximate inference of $Q(\mathbf{S}) \sim p(\mathbf{S} | \mathcal{X}, \mathbf{A}, \Theta_p).$

Generalized M-Step: To achieve a new Θ , we maximize the lower bound of $\log p(\mathbf{A}, \mathbf{S}|\mathcal{X}, \Theta)$, and then replace Θ_p . Since the closed-form solution of Θ is intractable, the L-BFGS-B algorithm [32] is used to find a numerical estimation that maximizes the lower bound in Eq. (3.9) by gradient ascent, which is guaranteed to obtain a local optimal solution.

4 Experiments

4.1 Experimental Setup Datasets: We use four (three real and one semi-synthetic) datasets for the experiments. **Dog** [33] contains 800 images of 4 breeds of dogs from ImageNet [34]. The images are annotated by 52 workers. **Bird** [33] contains 2000 instances with 10 category labels from ImageNet [34]. The annotations are collected from AMT and are made by 65 workers. **Game** [35] is collected from a crowdsourcing platform via an Android App based on the TV game show. It contains 2,103 questions, 37,029 workers, 214,849 answers, and 12,995 unique words. We select a subset of workers (200) and their answers by Gibbs sampling. **News** [36] contains documents of four topics from the 20NewsGroup dataset. Note that, although the global true labels are known, we only use them when we calculate the evaluation metric.

Based on the classification in [37, 38], we simulated the crowdsourced labels for each instance in the **News** dataset with the protocol used in [39]. The Dog, Bird, and News datasets only contain worker annotations and tasks without features. To measure the similarity between tasks, we extracted a feature vector for each task. For images, we extracted feature vectors using a deep convolutional neural network, namely VGG-NET [40]. We used the output of the last fully connected layer as the feature vector of the image. The number of features is 1000. For a document, we extracted its feature vector using TF-IDF. The dot-product kernel defined in Eq. (3.2) is used to measure the similarity between tasks.

Evaluation metric: We compare our A3C with the baseline methods in terms of **Accuracy**.

Comparing methods: We compare A3C against five methods, MV, DS[12], GLAD[5], FaitCrowd [15], GTIC[13], and AWMV[14]. All were reviewed in the Related Work Section. All the comparing algorithms run on the whole dataset to calculate the class label of all tasks. The evaluation metric is then computed against the ground truth. The initial values of the parameters for each algorithm are set as recommended by the authors. The DS and GLAD (EMbased) algorithms stop at convergence. To avoid oscillations of the target function around a local optimum, we also set a maximum number of iterations (50). For GTIC, we set K = C, where K is the number of clusters for k-means. We

set $\alpha = 2, \beta = 9$ for A3C.

4.2 Comparison against state-of-the-art methods It is difficult to extend the comparing methods to the attention scenario. Therefore, we introduce A3C(nA), a variant of A3C, which does not consider attention. A3C(nA) sets $p(q_{iw}|t_{iw}) = 1$. We compare A3C(nA) against the state-of-the-art methods under the no-attention scenario, to show the performance of A3C(nA) and the comparing methods on class label aggregation.

The results are given in Table 1. FaitCrowd is designed for text data, and therefore its accuracy is given for Game and News only. We have the following observations: 1) A3C(nA) achieves the highest Accuracy on all four datasets. Both A3C(nA) and FaitCrowd outperform the other methods on the Game and News datasets. This is because A3C(nA) and FaitCrowd take into account the intrinsic features of the tasks, while the others do not. A3C(nA) assumes that similar tasks have similar class labels, and this largely improves label aggregation. The back-up mechanism used in A3C(nA)is robust to noise and can further improve the performance. This is why A3C(nA) achieves better results than FaitCrowd; 2) GTIC often outperforms MV, DS, and AWMV, because it has the ability of grouping examples with similar feature patterns into clusters. In addition, it is generally capable of assigning the most appropriate class label to each task; 3) DS almost always outperforms GLAD; this phenomenon can be explained by the fact that DS models the entire confusion matrices of all workers, and the probabilities of all classes; 4) MV always achieves the worst results, since it does not account for the features of tasks, and connections between answers. From these observations, we can draw the conclusion that A3C(nA) (without considering workers' attention) can effectively aggregate the workers' answers by utilizing the back-up mechanism and the intrinsic features of tasks.

Table 1: Accuracy of A3C(nA) and the comparing methods on the four original datasets on aggregating class labels. The best results are in **boldface**. All the variances are typically less than 1% for 10 runs and omitted here. A3C(nA) does not model attention variance.

Datasets	MV	GLAD	DS	AWMV	GTIC	FaitCrowd	A3C(nA)
Dog	0.826	0.831	0.842	0.861	0.852	-	0.875
Bird	0.813	0.818	0.822	0.81	0.815	-	0.867
Game	0.815	0.845	0.862	0.884	0.895	0.912	0.920
News	0.672	0.744	0.759	0.784	0.821	0.849	0.861

Figure 3 shows the global label-quality distribution of all workers on the four datasets, where the label-quality of each worker is computed by A3C(nA), using a generalized Expectation Maximization algorithm as in Eq. (3.9). The global label-quality of each worker is defined as the probability that he correctly annotates the tasks. A3C(nA) can effectively estimate the global label-quality of each worker

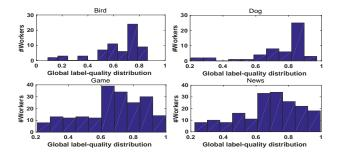


Figure 3: Global label-quality distribution of all workers on different datasets.

on different datasets. From the whole distribution of different datasets, we find that the proportion of the workers whose global label-quality $q_w \geq 0.6$ within 60%~70%, and the proportion of the workers whose global label-quality $q_w < 0.4$ is about 12%. By referring to the statistical results in [37, 38] and the evaluation in [39], the proportion of $q_w \ge 0.6(q_w < 0.4)$ is about 60% (9%), which are close to the specified portions of experts, normal workers and spammers. Taking the Bird dataset as an example, the number of workers whose $q_w \ge 0.6$ is about 42 (64.6%). In addition, A3C(nA) identifies the low-quality workers (even Spammers), whose label-quality is smaller than 0.5. For the real-world datasets, we do not know the actual value of the worker's label-quality. Therefore, we use the known $\{q_w\}_{w=1}^W$ values on the News dataset, to further verify the reliability of global label-quality q_w of workers estimated by A3C(nA). We find that the difference between the estimated and true values is less than 0.02. Thus, we can draw the conclusion that A3C(nA) can effectively and accurately estimate the global label-quality of workers.

4.3 Attention-aware Answers with Different Attention Distributions

4.3.1 Poisson Distribution. To understand the behavior of A3C, we simulate attention-aware answers on all the datasets. On the Bird dataset, the global label-quality estimated by A3C(nA) can be viewed as an average on the completed tasks. We let the attention of worker w follow a Poisson distribution. The worker's attention and the label-quality are positively correlated. Thus, the label-quality of worker w follows a Poisson distribution, and the average is q_w . When given a task \mathbf{x}_i , the worker will re-annotate it according to the label-quality q_{iw} . Finally, we can obtain a new semisynthetic Bird dataset with worker attention, called Bird(P). For News dataset, instead of a fixed label-quality, we adopt a variational quality of workers following a Poisson distribution. All the workers re-answer the tasks using [39].

For further analysis, according to [39, 38], we select an expert $(q_{iw} \ge 0.9)$, a normal worker $(q_{iw} \in [0.6, 0.9))$ and a spammer $(q_{iw} < 0.5)$. Figure 4 reports the partial results

of the label-quality with respect to the three workers on each dataset. From Figure 4, we have the following observations: 1) For normal workers, as the number of accomplished tasks increases, the label-quality on different tasks (q_{iw}) first goes up, and then decreases. A3C assumes that the label-quality (q_{iw}) and the attention (t_{iw}) are positively correlated; that is, the workers' attention can influence the label-quality of the worker on a given task. The higher the attention is, the higher the label-quality is. In addition, the extent of the decline is relatively large, i.e. when attention decreases, the worker is more likely to make mistakes. These phenomena are consistent with actual crowdsourcing: a normal worker has an initial warm-up period, until he/she reaches complete focus on the task. With time, the attention will decrease due to fatigue or other factors. 2) For experts, whose global labelquality is very high, the variation of attention for a given task is small. This is because experts are generally more careful on providing answers, or can easily annotate the tasks with correct answers, due to their expertise. 3) Spammers simply provide random or uniform answers; as such, attention has close to zero influence on their label-quality.

4.3.2 Gaussian distribution. We conduct additional experiments to investigate the impact of different attention distributions. In this case, we let the worker's attention t_w follow a Gaussian distribution. As for the Gaussian distribution, we obtain three new datasets, called Bird(G), News(G), and Game(G). To explore the crowd answers and the relationship between the worker's label-quality and attention, we substitute t_{iw} in Eq. (3.5) with a Gaussian distribution with mean $\frac{N_w}{\mu_w}$ and variance σ_w^2 . That is, $t_{iw} \sim N(\frac{N_w}{\mu_w}, \sigma_w^2)$. The same Expectation Propagation and a Generalized Expectation Maximization are used to estimate both the ground truth of all tasks and the label-quality of each individual worker. We select the same expert, normal worker and spammer as in Figure 4, and report the results under the Gaussian distribution in Figure 5.

From Figure 5, we observe the following: 1) For the normal worker, the label-quality increases at the beginning and decreases as the completed tasks increase. This observation confirms that workers' attention can influence the label-quality on a given task; 2) For the same reasons discussed under the Poisson distribution, the label-quality of the expert and the spammer workers is nearly invariable to changes in attention.

Comparing Figures 4 and 5, we can find that: 1) The Poisson and the Gaussian distributions can capture the relationship between workers' attention and label-quality on a given task. 2) Normal workers' attention is usually relatively low at the beginning, and goes up as the number of assigned tasks increases, but decreases when the completed tasks exceed a certain number. 3) For the normal worker, the extent of the decline is different for different distributions.

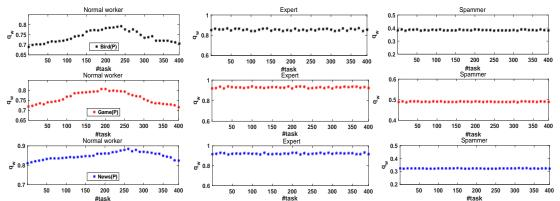


Figure 4: Label-quality q_{iw} vs. number of accomplished tasks with respect to different types of workers (Normal, Expert, and Spammer). Workers' attention follows a Poisson distribution (Figure 2, left).

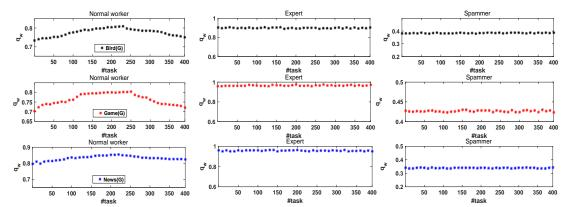


Figure 5: Label-quality q_{iw} vs. number of accomplished tasks with respect to different types of workers (Normal, Expert, and Spammer). Workers' attention follows a Gaussian distribution (Figure 2, middle).




Figure 6: Label-quality q_{iw} vs. the number of accomplished tasks with respect to different types of workers (Normal, Expert, and Spammer). Workers' attention follows a uniform distribution (Figure 2, right).

The Poisson distribution declines faster than the Gaussian. These phenomena are consistent with the nature of the two distributions (Figure 2). 4) The label-quality of the expert and the spammer workers is not affected by attention. Overall, our method can effectively explore the relationship between workers' attention and the label-quality on given tasks, especially for normal workers.

4.3.3 Uniform distribution. Attention under the uniform distribution is also studied. In this case, the attention on all given tasks does not change. Thus, the label-quality will not change. That is, $p(q_{iw}|t_{iw}) = 1$ in Eq. (3.6). We report the label-quality of the same normal worker, expert, and spammer in Figure 6. As expected, each type of workers has the same label-quality on all given tasks. We leave the study of complex distribution mixtures to

future investigation. In addition, workers answer tasks in any order. A worker may finish one task ahead of others. Therefore, we select three workers, instead of computing the average of workers' performance in each category to show the relationship between the label quality and attention.

To explore the effect of attention on aggregating truths, we compare A3C against with A3C(nA) on the semisynthetic datasets with Poisson distribution. Table 2 shows that A3C outperforms A3C(nA) on aggregating true labels. This is because A3C considers the impact of workers' attention on their label-quality while A3C(nA) does not. A3C can utilize the high-quality answers and reduce the impact of low-quality answers annotated with lower attention. Compared with Table 1, the Accuracy of A3C(nA) gets a bit lower, that is because some answers are changed according to the label-quality when generating the semi-synthetic data. In addition, we test on the semi-synthetic datasets with Gaussian distribution, we get the similar results and conclusions as with Poisson distribution.

Table 2: Accuracy of A3C and A3C(nA) on aggregating class labels with attention in Poisson distribution (P) and Gaussian distribution (G).

Datasets	Dog(P)/(G)	Bird(P)/(G)	Game(P)/(G)	News(P)/(G)	
A3C	0.875/0.863	0.876/0.872	0.932/0.944	0.861/0.866	
A3C(nA)	0.860/0.852	0.851/0.860	0.910/0.918	0.855/0.841	

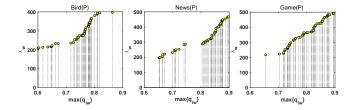


Figure 7: λ_w vs. the maximal label-quality $(\max\{q_{iw}\})$ in ascending order on different datasets with the Poisson distribution.

4.4 Analysis on the Estimated Number of Tasks When studying the variation of workers' attention, it's important to explore how many tasks are suitable for the worker under high attention conditions. λ in Eq. (3.5) indicates the suitable number of tasks for a worker. From the previous analysis, we have seen that both experts and spammers are not influenced by attention. Thus, as the evaluation done in [39], we report the results of the normal workers, whose maximal label-quality is $\max\{q_{iw}\} \in [0.6, 0.9)$, on Bird(P), Game(P), and News(P). We sort the selected workers in ascending order according to the label-quality, and report the values of λ in Figure 7. We assume that the task requester does not assign new tasks to a worker when the attention of the worker starts to fall. We realize that workers can still complete tasks with relatively high q_{iw} when the attention starts to fall and is still within a certain range. We consider λ_w a reasonable value because i) the exact number of tasks suitable for a worker is hard to estimate due to the complexity of real-world crowdsourcing; and ii) if the worker's attention drops too much, t_{iw} can still be stimulated by other factors.

Figure 7 shows the following. 1) A3C can compute customized λ_w values for different workers. 2) Workers with low quality have small λ_w values, which suggests that workers with low label-quality should not be assigned too many tasks. Different workers are suitable for different numbers of given tasks, which is consistent with the realistic scenario. 3) As expected, workers with higher label-quality can complete more tasks. By studying the variation of a worker's attention, we can estimate λ_w , which can be used to collect good answers with confidence. In addition, the value of λ_w can be stored and leveraged for a worker w for future crowdsourcing tasks.

When attention follows the Gaussian distribution, the value of μ_w reflects the suitable number of tasks for a worker. Following the same process as in Figure 7, we report the results of normal workers, whose maximal labelquality is $\max\{q_{iw}\} \in [0.6, 0.9)$, on Bird(G), News(G), and Game(G). The results are shown in Figure 8. We can see that A3C can estimate individual values for μ_w . Again, workers with low label-quality should be assigned fewer tasks, while workers with high label-quality can complete more tasks. These observations are similar to those of Fig. 7. The difference between Fig. 7 and Fig. 8 is that the appropriately suitable number of tasks for a worker

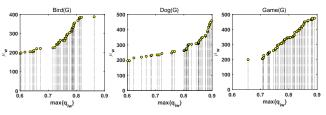


Figure 8: μ_w vs. the maximal label-quality $(\max\{q_{iw}\})$ in ascending order on different datasets with the Gaussian distribution.

estimated by A3C is different, but adjacent. In this paper, we adopt the Poisson distribution for two reasons: 1) it contains only one parameter and can be more easily estimated; 2) the tendency of studied q_{iw} is relatively more suitable for the normal workers.

From the results and analysis above, we can conclude that A3C can learn the attention, labeling-quality, and approximately suitable number of tasks for a worker. In this way, a task requester can obtain a relatively high-quality answers by rejecting spammers, and reasonably assign tasks within the budget.

5 Conclusion

In this paper, we explore attention-aware answers of crowds, which is a novel, realistic, but unexplored scenario of crowdsourcing. We develop a probabilistic model approach called A3C to tackle the problem. A3C assumes that the labelquality of a worker changes over time as his attention level also changes. We adopt different distributions to model the variation trend of different types of workers (e.g., experts, normal workers, and spammers). We perform extensive experiments on three real-world and one semi-synthetic datasets. The results show that A3C outperforms other related methods in aggregating labels. In addition, A3C can effectively explore the relationship between the worker's quality and attention, and accurately estimate the labelquality and the suitable number of tasks of each worker. In the future, we will incorporate the worker's expertise into attention-aware crowdsourcing, and investigate online crowdsourcing with different attention distributions.

References

- [1] S. Cooper, F. Khatib, A. Treuille, J. Barbero, J. Lee, M. Beenen, A. Leaver-Fay, D. Baker, Z. Popović *et al.*, "Predicting protein structures with a multiplayer online game," *Nature*, vol. 466, no. 7307, p. 756, 2010.
- [2] K. R. Lakhani, K. J. Boudreau, P.-R. Loh, L. Backstrom, C. Baldwin, E. Lonstein, M. Lydon, A. MacCormack, R. A. Arnaout, and E. C. Guinan, "Prize-based contests can provide solutions to computational biology problems," *Nature Biotechnology*, vol. 31, no. 2, p. 108, 2013.
- [3] X. Liu, M. Lu, B. C. Ooi, Y. Shen, S. Wu, and M. Zhang, "Cdas: a crowdsourcing data analytics system," *VLDB*, vol. 5, no. 10, pp. 1040–1051, 2012.

- [4] V. S. Sheng, F. Provost, and P. G. Ipeirotis, "Get another label? improving data quality and data mining using multiple, noisy labelers," in *KDD*, 2008, pp. 614–622.
- [5] J. Whitehill, P. Ruvolo, T. Wu, J. Bergsma, and J. Movellan, "Whose vote should count more: optimal integration of labels from labelers of unknown expertise," in *NeurIPS*, 2009, pp. 2035–2043.
- [6] H. Zhuang and J. Young, "Leveraging in-batch annotation bias for crowdsourced active learning," in WSDM, 2015, pp. 243–252.
- [7] A. Kurve, D. J. Miller, and G. Kesidis, "Multicategory crowdsourcing accounting for variable task difficulty, worker skill, and worker intention," *TKDE*, vol. 27, no. 3, pp. 794–809, 2015.
- [8] J. Fan, G. Li, B. C. Ooi, K.-I. Tan, and J. Feng, "icrowd: An adaptive crowdsourcing framework," in *SIGMOD*, 2015, pp. 1015–1030.
- [9] E. Simpson and S. Roberts, "Bayesian methods for intelligent task assignment in crowdsourcing systems," in *Decision Making: Uncertainty, Imperfection, Deliberation and Scalability*, 2015, pp. 1–32.
- [10] T. P. Minka, "A family of algorithms for approximate bayesian inference," Ph.D. dissertation, MIT, 2001.
- [11] D. Hernández-Lobato, J. M. Hernández-Lobato, and P. Dupont, "Robust multi-class gaussian process classification," in *NeurIPS*, 2011, pp. 280–288.
- [12] A. P. Dawid and A. M. Skene, "Maximum likelihood estimation of observer error-rates using the em algorithm," *Journal of the Royal Statistical Society: Series C (Applied Statistics)*, vol. 28, no. 1, pp. 20–28, 1979.
- [13] J. Zhang, V. S. Sheng, J. Wu, and X. Wu, "Multi-class ground truth inference in crowdsourcing with clustering," *TKDE*, vol. 28, no. 4, pp. 1080–1085, 2016.
- [14] J. Zhang, V. S. Sheng, Q. Li, J. Wu, and X. Wu, "Consensus algorithms for biased labeling in crowdsourcing," *Information Sciences*, vol. 382, pp. 254–273, 2017.
- [15] F. Ma, Y. Li, Q. Li, M. Qiu, J. Gao, S. Zhi, L. Su, B. Zhao, H. Ji, and J. Han, "Faitcrowd: Fine grained truth discovery for crowdsourced data aggregation," in *KDD*, 2015, pp. 745–754.
- [16] G. Chen, S. Zhang, D. Lin, H. Huang, and P. A. Heng, "Learning to aggregate ordinal labels by maximizing separating width," in *ICML*, 2017, pp. 787–796.
- [17] J. Tu, G. Yu, C. Domeniconi, J. Wang, G. Xiao, and M. Guo, "Multi-label answer aggregation based on joint matrix factorization," in *ICDM*, 2018, pp. 517–526.
- [18] J. Zhang, V. S. Sheng, and T. Li, "Label aggregation for crowdsourcing with bi-layer clustering," in *SIGIR*, 2017, pp. 921–924.
- [19] K. Atarashi, S. Oyama, and M. Kurihara, "Semi-supervised learning from crowds using deep generative models," in *AAAI*, 2018, pp. 1555–1562.
- [20] P. G. Ipeirotis, F. Provost, and J. Wang, "Quality management on amazon mechanical turk," in *KDD*, 2010, pp. 64–67.
- [21] A. R. Khan and H. Garcia-Molina, "Crowddqs: Dynamic question selection in crowdsourcing systems," in *SIGMOD*, 2017, pp. 1447–1462.
- [22] A. Kobren, C. H. Tan, P. Ipeirotis, and E. Gabrilovich, "Getting more for less: Optimized crowdsourcing with dynamic

tasks and goals," in WWW, 2015, pp. 592-602.

- [23] R. Drapeau, L. B. Chilton, J. Bragg, and D. S. Weld, "Microtalk: Using argumentation to improve crowdsourcing accuracy," in *HCOMP*, 2016, pp. 32–41.
- [24] C.-J. Ho, A. Slivkins, S. Suri, and J. W. Vaughan, "Incentivizing high quality crowdwork," in WWW, 2015, pp. 419–429.
- [25] J. Rogstadius, V. Kostakos, A. Kittur, B. Smus, J. Laredo, and M. Vukovic, "An assessment of intrinsic and extrinsic motivation on task performance in crowdsourcing markets," in *ICWSM*, 2011, pp. 321–328.
- [26] C.-J. Ho and J. W. Vaughan, "Online task assignment in crowdsourcing markets," in AAAI, 2012, pp. 45–51.
- [27] N. Pattyn, X. Neyt, D. Henderickx, and E. Soetens, "Psychophysiological investigation of vigilance decrement: boredom or cognitive fatigue?" *Physiology & behavior*, vol. 93, no. 1-2, pp. 369–378, 2008.
- [28] Y. K. Goldberg, J. D. Eastwood, J. LaGuardia, and J. Danckert, "Boredom: An emotional experience distinct from apathy, anhedonia, or depression," *Journal of Social and Clinical Psychology*, vol. 30, no. 6, pp. 647–666, 2011.
- [29] P. Dai, J. M. Rzeszotarski, P. Paritosh, and E. H. Chi, "And now for something completely different: Improving crowdsourcing workflows with micro-diversions," in *CSCW*, 2015, pp. 628–638.
- [30] C. K. Williams and D. Barber, "Bayesian classification with gaussian processes," *PAMI*, vol. 20, no. 12, pp. 1342–1351, 1998.
- [31] H. Robbins, "A remark on stirling's formula," *The American Mathematical Monthly*, vol. 72, no. 10, pp. 1096–1098, 1965.
- [32] C. Zhu, R. H. Byrd, P. Lu, and J. Nocedal, "Algorithm 778: Lbfgs-b: Fortran subroutines for large-scale bound-constrained optimization," *ACM Transactions on Mathematical Software*, vol. 23, no. 4, pp. 550–560, 1997.
- [33] S. Liu, C. Chen, Y. Lu, F. Ouyang, and B. Wang, "An interactive method to improve crowdsourced annotations," *TVCG*, vol. 25, no. 1, pp. 235–245, 2019.
- [34] J. Deng, W. Dong, R. Socher, L.-J. Li, K. Li, and L. Fei-Fei, "Imagenet: A large-scale hierarchical image database," in *ICCV*, 2009, pp. 248–255.
- [35] B. I. Aydin, Y. S. Yilmaz, and M. Demirbas, "A crowdsourced 'who wants to be a millionaire?" player," *Concurrency and Computation: Practice and Experience*, p. e4168, 2017.
- [36] K. Lang, "Newsweeder: Learning to filter netnews," in *ICML*, 1995, pp. 331–339.
- [37] J. Vuurens, A. P. de Vries, and C. Eickhoff, "How much spam can you take? an analysis of crowdsourcing results to increase accuracy," in *SIGIR*, 2011, pp. 21–26.
- [38] G. Kazai, J. Kamps, and N. Milic-Frayling, "Worker types and personality traits in crowdsourcing relevance labels," in *CIKM*, 2011, pp. 1941–1944.
- [39] N. Q. V. Hung, N. T. Tam, L. N. Tran, and K. Aberer, "An evaluation of aggregation techniques in crowdsourcing," in *WISE*, 2013, pp. 1–15.
- [40] K. Simonyan and A. Zisserman, "Very deep convolutional networks for large-scale image recognition," arXiv preprint arXiv:1409.1556, 2014.