2DR₁-PCA and **2DL**₁-PCA: two variant **2DPCA** algorithms based on none L_2 norm

Xing Liu^{a,b}, Xiao-Jun Wu^{a,b,*}, Zi-Qi Li^{a,b}

^aJiangnan University, School of Internet of Things Engineering, Lihu Avenue, Wuxi, China ^bJiangsu Provincial Laboratory of Pattern Recognition and Computational Intelligence, Lihu Avenue, Wuxi, China

Abstract. In this paper, two novel methods: $2DR_1$ -PCA and $2DL_1$ -PCA are proposed for face recognition. Compared to the traditional 2DPCA algorithm, $2DR_1$ -PCA and $2DL_1$ -PCA are based on the R_1 norm and L_1 norm, respectively. The advantage of these proposed methods is they are less sensitive to outliers. These proposed methods are tested on the ORL, YALE and XM2VTS databases and the performance of the related methods is compared experimentally.

Keywords: Face recognition; 2DR₁-PCA; 2DL₁-PCA; R₁ norm; L₁ norm.

*Xiao-Jun Wu, wu_xiaojun@jiangnan.edu.cn

1 Introduction

Feature extraction by dimensionality reduction is a critical step in pattern recognition. Principal component analysis (PCA) is a classic method for dimensionality reduction in the field of face recognition, which was proposed by Turk and Pentland in Ref. 1. Yang *et al.*² presented two-dimensional PCA (2DPCA) to improve the efficiency of feature extraction, in which image matrices were used directly. Two-dimensional weighted PCA (2DWPCA) was developed in Ref. 3 to improve the performance of 2DPCA. The complete 2DPCA method was presented in Ref. 4 to reduce the feature coefficients needed for face recognition compared to 2DPCA. In kernel PCA (KPCA),⁵ samples were mapped into a high dimensional and linearly separable kernel space and then PCA was employed for feature extraction. Chen *et al.*⁶ presented a pattern classification method based on PCA and KPCA (kernel principal component analysis), in which within-class auxiliary training samples were used to improve the performance. Liu *et al.*⁷ proposed a 2DECA method, in which features are selected in 2DPCA subspace based on the Renyi entropy contribution instead of cumulative variance contribution. Moreover, some approaches based on linear discriminant analysis (LDA) were explored.^{8–10}

Contrast to the above L_2 norm based methods, Kwak¹¹ developed L_1 -PCA by using L_1 norm. Ding *et al.*¹² proposed a rotational invariant L_1 norm PCA (R₁-PCA). These none L_2 norm based algorithms are less sensitive to the presence of outliers.

In this paper we propose $2DR_1$ -PCA and $2DL_1$ -PCA algorithms for face recognition by utilizing the advantages of L_1 norm method and 2DPCA. Instead of using image vectors in R_1 -PCA and L_1 -PCA, we use image matrices in $2DR_1$ -PCA and $2DL_1$ -PCA directly for features extraction. Compared to the 1-D methods, the corresponding 2-D methods have two main advantages: higher efficiency and recognition accuracy. We extend R_1 -PCA and L_1 -PCA to their two dimensional case and the $2DR_1$ -PCA and $2DL_1$ -PCA methods are proposed.

This paper is organized as follows: We give a brief introduction to the R_1 -PCA and L_1 -PCA algorithms in Section 2. In Section 3, the 2DR₁-PCA and 2DL₁-PCA algorithms are proposed. In Section 4, the mentioned methods are compared through experiments. Finally, conclusions are drawn in Section 5.

2 Fundamentals of subspace methods based on none L₂ norm

In this paper, we use $X = [x_1, x_2, x_3, \dots, x_i, \dots, x_n]$ to denote the training set of 1-D methods, where x_i is a *d*-dimensional vector.

2.1 R_1 -PCA

R₁-PCA algorithm tries to find a subspace by minimizing the following error function

$$E_{R_1} = \|X - WV\|_{R_1} \tag{1}$$

where W is the projection matrix, V is defined as $V = W^T X$, and $\|\cdot\|_{R_1}$ denotes the R_1 norm, which is defined as

$$||X||_{R_1} = \sum_{i=1}^n \left(\sum_{j=1}^d x_{ji}^2\right)^{\frac{1}{2}}$$
(2)

In R₁-PCA algorithm, the training set X should be centered, i.e., $x_i = x_i - \bar{x}$, where \bar{x} is the mean vector of X, which is given by $\bar{x} = \frac{1}{n} \sum_{i=1}^{n} x_i$.

The principal eigenvectors of the R_1 -covariance matrix is the solution to R_1 -PCA algorithm. The weighted version of R_1 -covariance matrix is defined as

$$C_r = \sum_{i} \omega_i x_i x_i^T, \omega_i^{(L_1)} = \frac{1}{\|x_i - WW^T x_i\|}$$
(3)

The weight has many forms of definitions. For the Cauchy robust function, the weight is

$$\omega_i^{(C)} = \left(1 + \left\|x_i - WW^T x_i\right\|^2 / c^2\right)^{-1}$$
(4)

The basic idea of R_1 -PCA is starting with an initial guess $W^{(0)}$ and then iterate W with the following equations until convergence

$$\begin{cases} W^{\left(t+\frac{1}{2}\right)} = C_r\left(W^{(t)}\right)W^{(t)}\\ W^{(t+1)} = \text{orthoronalize}\left(W^{\left(t+\frac{1}{2}\right)}\right) \end{cases}$$
(5)

The concrete algorithm is given in Algorithm 1.

Algorithm 1 R₁-PCA algorithm

- **Input:** The training set $X = [x_1, x_2, x_3, \dots, x_i, \dots, x_n]$ and the subspace dimension k. Then the training set X is centered.
 - 1: Initialization: Compute standard PCA and obtain W_0 . Set $W = W_0$.
- 2: Calculate the Cauchy weight: Compute residue $S_i = \sqrt{x_i^T x_i - x_i^T W W^T x_i}$ Compute $c = me \operatorname{dian}(s_i)$ Compute $\omega_i = \left(1 + ||x_i - W W^T x_i||^2 / c^2\right)^{-1}$ 3: Calculate the covariance matrix: $C_r = \sum_i \omega_i x_i x_i^T$ 4: Update W: $W^{(t+\frac{1}{2})} = C_r (W^{(t)}) W^{(t)}$ $W^{(t+1)} = \operatorname{orthoronalize} (W^{(t+\frac{1}{2})})$ 5: Convergence check: If $W^{t+1} \neq W^t$, go to Step 4. Else go to Step 6. 6: Calculate the uncentered data: $\forall i, x_i = x_i + \bar{x}$. 7: Projection: $V = W^T X$. **Output:** W and V.

$2.2 L_1$ -PCA

The L_1 norm is used in L_1 -PCA for minimizing the following error function

$$E_{L_1} = \|X - WV\|_{L_1} \tag{6}$$

where W is the projection matrix, V is defined as $V = W^T X$, and $\|\cdot\|_{L_1}$ denotes the L₁ norm, which is defined as

$$\|X\|_{L_1} = \sum_{i=1}^d \sum_{j=1}^n |X_{ij}| \tag{7}$$

In order to obtain a subspace with the property of robust to outliers and invariant to rotations, the L_1 norm is adopted to maximize the following equation

$$W^* = \max_{W} \left\| W^T X \right\|_{L_1}, \text{ subject to } W^T W = I$$
(8)

It is difficult to solve the multidimensional version. Instead of using projection matrix W, a column vector w is used in equation (8) and the following equation is obtained

$$w^* = \max_{w} \|w^T X\|_{L_1}$$
, subject to $\|w\|_2 = 1$ (9)

Then a greedy search method is used for solving (9), which is summarized in Algorithm 2.

Algorithm 2 L₁-PCA Input: The training set $X = [x_1, x_2, x_3, \dots, x_i, \dots, x_n]$. 1: Initialization: Initialize w_0 by random numbers. Then set $w(0) = w(0)/||w(0)||_2, t = 0$ 2: Polarity check: $\forall i \in \{1, 2, 3, \dots, n\}$, if $w^T(t)x_i < 0, p_i(t) = -1$, otherwise, $p_i(t) = 1$. 3: Flipping and maximization: Set $t = t + 1, w(t) = \sum_{i=1}^n p_i(t-1)x_i, w(t) = w(t)/||w(t)||_2$. 4: Convergence check: If $w(t) \neq w(t-1)$, go to step 2. Else if *i* exists such that $w^T(t)x_i = 0$, set $w(t) = (w(t) + \Delta w)/||w(t) + \Delta w||_2$, where Δw is a small nonzero random vector. Go to step 2. Otherwise, set $w^* = w(t)$ and stop. Output: The projection vector *w*.

One best feature is extracted by the above algorithm. In order to obtain a k dimensional pro-

jection matrix instead of a vector, an algorithm based on the greedy search method is given as

follows

$$w_0 = \mathbf{0}, \{x_i^0 = x_i\}_{i=1}^n$$

For j = 1 to k

$$\forall i \in \{1, 2, 3 \cdots, n\}, x_i^j = x_i^{j-1} - w_{j-1} \left(w_{j-1}^T x_i^{j-1} \right)$$

Apply the L₁-PCA procedure to $X^j = \begin{bmatrix} x_1^j, \cdots, x_n^j \end{bmatrix}$ to find w_j

End

3 2DR₁-PCA and 2DL₁-PCA algorithms

In 2-D methods, $F = [F_1, F_2, F_3, \dots, F_i, \dots, F_n]$ is used to denote the training set, where F_i is a $r \times n'$ matrix.

 $3.1 \ 2DR_1$ -PCA

In this paper we propose $2DR_1$ -PCA algorithm, in which we iterate the projection matrix W with an initial matrix W^0 until convergence.

First, the training set F is centered, i.e., $F_i = F_i - \overline{F}$, where \overline{F} is the mean matrix of F, defined as $\overline{F} = \frac{1}{n} \sum_{i=1}^{n} F_i$.

The R₁ covariance matrix is defined as

$$C_r = \sum_{i=1}^n \omega_i F_i F_i^T \tag{10}$$

The Cauchy weight is defined as

$$\begin{cases} W_{i}^{(C)} = \left(1 + \left\|F_{i} - WW^{T}F_{i}\right\|_{F}^{2}/c^{2}\right)^{-1} \\ c = median(s_{i}) \end{cases}$$
(11)

The residue s_i is defined as

$$s_i = \left\| F_i - W W^T F_i \right\|_F \tag{12}$$

After obtaining the eigenvectors of C_r , the iterative formula is similar to which used in the R₁-PCA algorithm

$$\begin{cases}
W^{\left(t+\frac{1}{2}\right)} = C_r\left(W^{(t)}\right)W^{(t)} \\
W^{(t+1)} = orthoronalize\left(W^{\left(t+\frac{1}{2}\right)}\right)
\end{cases}$$
(13)

The 2DR₁-PCA algorithm is outlined in Algorithm 3.

Algorithm 3 The 2DR₁-PCA algorithm

Input: The training set $F = [F_1, F_2, F_3, \dots, F_i, \dots, F_n]$ and the subspace dimension k. Then the training set F is centered. 1: Initialization: Compute standard 2DPCA and obtain W_0 . Set $W = W_0$. 2: Calculate the Cauchy weight: Compute residue $s_i = ||F_i - WW^TF_i||_F$. Compute $c = \text{median}(s_i)$. Compute $\omega_i^{(C)} = (1 + ||F_i - WW^TF_i||_F^2/c^2)^{-1}$ 3: Calculate the covariance matrix: $C_r = \sum_{i=1}^n \omega_i F_i F_i^T$ 4: Update W: $W^{(t+\frac{1}{2})} = C_r(W^{(t)}) W^{(t)}$

- $W^{(t+1)} =$ orthoronalize $\left(W^{\left(t+\frac{1}{2}\right)}\right)$
- 5: Convergence check: If $W^{t+1} \neq W^t$, go to Step 4. Else go to Step 6.
- 6: Calculate the uncentered data: $\forall i, F_i = F_i + \overline{F}$
- 7: Projection: $V = W^T X$.
- **Output:** W and V.

$3.2 \quad 2DL_1$ -PCA

Compared to L_1 -PCA, in the two dimensional case we want to find a column vector to solve the following problem

$$w^* = \max_{w} \left\| w^T F \right\|_{L_1} = \max_{w} \sum_{i=1}^n \left\| w^T F_i \right\|_{L_1}, \text{ subject to } \|w\|_2 = 1$$
(14)

In fact, $w^T F$ is a row vector. The number of maximum absolute value in a vector contributes most to its L₁ norm. Assume that the column index of the maximum absolute value in $w^T F$ is *i*, we can calculate w^* by the *i*th column of F_i . The 2DL₁-PCA algorithm is given in Algorithm 4.

Then we can obtain a k dimensional projection matrix from the following algorithm.

 $w_0 = \mathbf{0}, \{F_i^0 = F_i\}_{i=1}^n.$

Algorithm 4 The 2DL₁-PCA algorithm

Input: The training set $F = [F_1, F_2, F_3, \cdots, F_i, \cdots, F_n]$.

- 1: Initialization: Pick any w_0 . set $w(0) = w(0)/||w(0)||_2$, and t = 0.
- 2: Polarity check: For all $i \in \{1, \dots, n\}, v = w^T(t)F_i, [mv \ mi] = \max(abs(v)), q_i(t) = mi$, if $v(mi) < 0, p_i(t) = -1$, else $p_i(t) = 1$.
- 3: Flipping and maximization: Set t = t + 1, and $w(t) = \sum_{i=1}^{n} p_i(t-1)F_i(:, q_i(t-1))$, Set $w(t) = w(t)/||w(t)||_2$.
- 4: Convergence check: If w(t) ≠ w(t − 1), go to step 3. Else if i exists such that w^T(t)F_i(:, q_i(t)) = 0, set w(t) = (w(t) + Δw(t))/||w(t) + Δw||₂, and go to step 3. Here Δw is a small nonzero random vector. Otherwise, set w^{*} = w(t) and stop.

Output: The projection vector w.

For j = 1 to k $\forall i \in \{1, 2, 3 \cdots, n\}, F_i^j = F_i^{j-1} - w_{j-1} \left(w_{j-1}^T F_i^{j-1} \right).$ Apply the L₁-PCA procedure to $F^j = \left[F_1^j, \cdots, F_n^j \right]$ to find w_j .

End

4 Experimental results and analysis

Three databases: ORL, Yale and XM2VTS are used to test methods mentioned above. The recognition accuracy and running time of extracting features are recorded.

The ORL database contains face images from 40 different people and each person has 10 images, the resolution of which is 92×112 . Variation of expression (smile or not) and face details (wear a glass or not) are contained in the ORL database images. In the following experiments, 5 images are selected as the training samples and the rest are selected as the test samples.

The Yale database is provided by Yale University. This database contains face images from 15 different people and each has 11 images. The resolution of Yale database images is 160×121 . In the following experiments, 6 images are selected as the training samples and the rest are selected as the test samples.

The XM2VTS¹³ database offers synchronized video and speech data as well as image sequences allowing multiple view of the face. It contains frontal face images taken of 295 subjects at one month intervals taken over a period of few months. The resolution of XM2VTS is 55×51 . In the following experiments, 4 images are selected as the training samples and the rest are selected as the test samples.

4.1 R_1 -PCA and 2D R_1 -PCA

The experimental results of R_1 -PCA and $2DR_1$ -PCA are shown in Table 1, and the number of iterations of R_1 -PCA and $2DR_1$ -PCA is 120.

Table 1 Experimental results of R ₁ -PCA and 2DR ₁ -PCA							
		ORL	Yale	XM2VTS			
Recognition accuracy							
	PCA	0.90	0.77	0.71			
	R ₁ -PCA	0.88	0.77	0.71			
	$2DR_1$ -PCA	0.90	0.80	0.78			
Running time							
	PCA	1.37	0.36	17.27			
	R ₁ -PCA	914.21	411.06	1409.30			
	2DR ₁ -PCA	403.90	372.76	619.78			

The initial projection matrix W^0 is obtained by PCA (2DPCA) at the beginning of R₁-PCA (2DR₁-PCA). The final projection matrix W is obtained by an iterative method starting with W^0 . As a result of the iteration, the computational complexity is high. Meanwhile, they have nearly the same recognition accuracy.

In the experiment of R_1 -PCA algorithm tested on the ORL database, the convergence process is shown in Fig. 1 (a), in which the *y*-coordinate denotes the norm of projection matrix and the *x*-coordinate denotes the number of iterations. The norm of a projection matrix is used to observe its convergent process. After iterating at least 100 times the projection matrix *W* converges. As a comparison, $2DR_1$ -PCA just needs less than 30 iteration to obtain a convergent projection matrix, which is shown in Fig. 1 (b). Image matrices used in $2DR_1$ -PCA leads to a faster convergence.

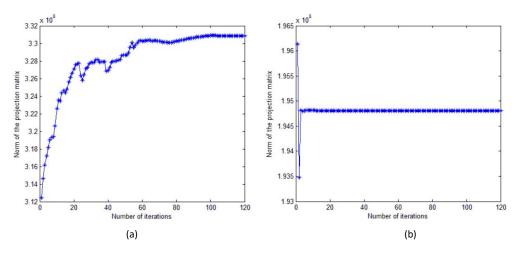


Fig 1 The convergence illustration of iterating 120 times on the ORL database. (a) R₁-PCA. (b) 2DR₁-PCA.

The convergence illustration tested on the Yale database is shown in Fig. 2. The convergent speed of R_1 -PCA is similar to that of $2DR_1$ -PCA. In the experiment tested on the XM2VTS database, the convergent speed of $2DR_1$ -PCA is much faster than that of R_1 -PCA shown in Fig. 3. In other words, the efficiency of $2DR_1$ -PCA is higher than that of R_1 -PCA.

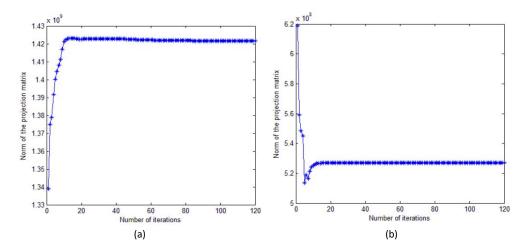


Fig 2 The convergence illustration of iterating 120 times on the Yale database. (a) R₁-PCA. (b) 2DR₁-PCA.

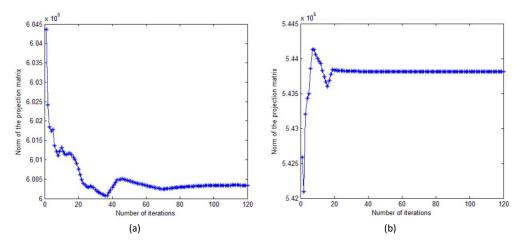


Fig 3 The convergence illustration of iterating 120 times on the XM2VTS database. (a) R₁-PCA. (b) 2DR₁-PCA.

4.2 L_1 -PCA and 2DL₁-PCA

The experimental results of L₁-PCA and 2DL₁-PCA are shown in Table 2.

Table 2 Experimental results of L ₁ -PCA and 2DL ₁ -PCA								
		ORL	Yale	XM2VTS				
	Recognition	accurac	у					
	PCA	0.90	0.77	0.71				
	L_1 -PCA	0.90	0.76	0.71				
	$2DL_1$ -PCA	0.91	0.80	0.76				
	Running tim	e						
	PCA	1.37	0.36	17.27				
	L_1 -PCA	15.96	5.15	83.52				
	$2DL_1$ -PCA	3.52	3.62	40.43				

From Table 2 we can see that the performance of $2DL_1$ -PCA is better than that of L_1 -PCA and PCA. In $2DL_1$ -PCA, image matrices are used directly for feature extraction. Features extracted by $2DL_1$ -PCA is less than features extracted by L_1 -PCA.

We implement another experiment on the ORL database. Different number of features is extracted by PCA, L_1 -PCA and 2DL₁-PCA, respectively. Then these features are used for face recognition. The experimental result is shown in Fig. 4, from which we can see that less features extracted by 2DL₁-PCA achieves a higher recognition accuracy.

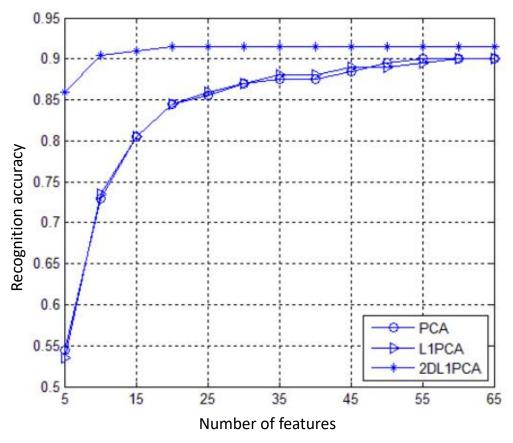


Fig 4 Recognition accuracy versus different number of features on the ORL database.

5 Conclusions

In this paper we proposed $2DR_1$ -PCA and $2DL_1$ -PCA for face recognition. We extend R_1 -PCA and L_1 -PCA to their 2-D case so that image matrices could be directly used for feature extraction. Compared to the L_2 norm based methods, these L_1 norm based methods are less sensitive to outliers. We analyze the performance of $2DR_1$ -PCA and $2DL_1$ -PCA against R_1 -PCA and L_1 -PCA algorithms based on experiments. The experimental results show that the performance of $2DR_1$ -PCA and $2DL_1$ -PCA, respectively.

Acknowledgments

This work was partially supported by the National Natural Science Foundation of China (Grant No.61672265 and U1836218) and the 111 Project of Ministry of Education of China (Grant No.

B12018).

References

- 1 M. Turk and A. Pentland, "Eigenfaces for recognition," *Journal of cognitive neuroscience* **3**(1), 71–86 (1991).
- 2 J. Yang, D. Zhang, A. F. Frangi, *et al.*, "Two-dimensional pca: a new approach to appearancebased face representation and recognition," *IEEE transactions on pattern analysis and machine intelligence* **26**(1), 131–137 (2004).
- 3 V. D. M. Nhat and S. Lee, "Two-dimensional weighted pca algorithm for face recognition," in
 2005 International Symposium on Computational Intelligence in Robotics and Automation,
 219–223, IEEE (2005).
- 4 A. Xu, X. Jin, Y. Jiang, *et al.*, "Complete two-dimensional pca for face recognition," in *18th International Conference on Pattern Recognition (ICPR'06)*, **3**, 481–484, IEEE (2006).
- 5 M.-H. Yang, N. Ahuja, and D. Kriegman, "Face recognition using kernel eigenfaces," in *Proceedings 2000 International Conference on Image Processing (Cat. No. 00CH37101)*, 1, 37–40, IEEE (2000).
- 6 S. Chen, X. Wu, and H. Yin, "Kpca method based on within-class auxiliary training samples and its application to pattern classification," *Pattern Analysis and Applications* 20(3), 749–767 (2017).
- 7 X. Liu and X.-J. Wu, "Eca and 2deca: Entropy contribution based methods for face recognition inspired by keca," in 2011 International Conference of Soft Computing and Pattern Recognition (SoCPaR), 544–549, IEEE (2011).

- 8 W. Xiao-Jun, J. Kittler, Y. Jing-Yu, *et al.*, "A new direct lda (d-lda) algorithm for feature extraction in face recognition," in *Proceedings of the 17th International Conference on Pattern Recognition*, 2004. ICPR 2004., **4**, 545–548, IEEE (2004).
- 9 Y.-J. Zheng, J.-Y. Yang, J. Yang, *et al.*, "Nearest neighbour line nonparametric discriminant analysis for feature extraction," *Electronics Letters* **42**(12), 679–680 (2006).
- 10 Y.-j. Zheng, J. Yang, J.-y. Yang, *et al.*, "A reformative kernel fisher discriminant algorithm and its application to face recognition," *Neurocomputing* **69**(13-15), 1806–1810 (2006).
- 11 N. Kwak, "Principal component analysis based on 11-norm maximization," *IEEE transactions* on pattern analysis and machine intelligence **30**(9), 1672–1680 (2008).
- 12 C. Ding, D. Zhou, X. He, *et al.*, "R1-pca: rotational invariant 11-norm principal component analysis for robust subspace factorization," in *Proceedings of the 23rd international conference on Machine learning*, 281–288, ACM (2006).
- K. Messer, J. Matas, J. Kittler, et al., "Xm2vtsdb: The extended m2vts database," in Second international conference on audio and video-based biometric person authentication, 964, 965–966 (1999).

List of Figures

- 1 The convergence illustration of iterating 120 times on the ORL database. (a) R_1 -PCA. (b) 2DR₁-PCA.
- The convergence illustration of iterating 120 times on the Yale database. (a) R₁ PCA. (b) 2DR₁-PCA.

- The convergence illustration of iterating 120 times on the XM2VTS database. (a)
 R₁-PCA. (b) 2DR₁-PCA.
- 4 Recognition accuracy versus different number of features on the ORL database.

List of Tables

- 1 Experimental results of R₁-PCA and 2DR₁-PCA
- 2 Experimental results of L₁-PCA and 2DL₁-PCA