# Exploiting Style and Attention in Real-World Super-Resolution

Xin Ma<sup>1,2</sup>, Yi Li<sup>1,2</sup>, Huaibo Huang<sup>1,2</sup>, Mandi Luo<sup>1,2</sup>, Ran He<sup>1,2</sup>

<sup>1</sup>School of Artificial Intelligence, University of Chinese Academy of Sciences <sup>2</sup>NLPR & CEBSIT, CASIA

{xin.ma, yi.li, huaibo.huang}@cripac.ia.ac.cn, luomandi2019@ia.ac.cn, rhe@nlpr.ia.ac.cn

Abstract-Real-world image super-resolution (SR) is a challenging image translation problem. Low-resolution (LR) images are often generated by various unknown transformations rather than by applying simple bilinear down-sampling on highresolution (HR) images. To address this issue, this paper proposes a novel pipeline which exploits style and attention mechanism in real-world SR. Our pipeline consists of a style Variational Autoencoder (styleVAE) and a SR network incorporated with attention mechanism. To get real-world-like low-quality images paired with the HR images, we design the styleVAE to transfer the complex nuisance factors in real-world LR images to the generated LR images. We also use mutual information estimation (MI) to get better style information. For our SR network, we firstly propose a global attention residual block to learn longrange dependencies in images. Then another local attention residual block is proposed to enforce the attention of SR network moving to local areas of images in which texture detail will be filled. It is worth noticing that styleVAE can be presented in a plug-and-play manner and thus can help to improve the generalization and robustness of our SR method as well as other SR methods. Extensive experiments demonstrate that our method surpasses the state-of-the-art work, both quantitatively and qualitatively.

### I. INTRODUCTION

Single image super-resolution (SISR) aims to infer a natural high-resolution (HR) image from the degraded low-resolution (LR) input. SISR technology is widely used in a variety of computer vision tasks, e.g., security surveillance, medical image processing, and face recognition.

Recently, many deep learning based super-resolution (SR) methods have been greatly developed and achieved promising results. These methods are mostly trained on paired LR and HR images, while the LR images are usually obtained by performing a predefined degradation mode on the HR images, e.g., bicubic interpolation. Different from them, we argue that it will hinder the generalization and robustness of an SR method if it is trained on man-made image pairs, especially when confronting real-world LR images.

In fact, there is a huge difference between the LR images after bicubic interpolation and real-world LR images. There are various nuisance factors leading to image quality degeneration, e.g., motion blur, lens aberration and sensor noise. Moreover, these nuisance factors are usually unknown and mixed up with each other, making the real-world SR task blind and thus stunning challenging. The LR generated manually can only simulate limited patterns and methods trained on them inherently lack the ability of dealing with real-world SR issues. As presented in the second row of Fig. 1. The performance



Fig. 1: Comparison of our method with SRGAN [1]. (a) Input real-world LR images. (b) Results of SRGAN ( $8\times$ ). (c) Results of our method ( $8\times$ ).

of SRGAN drops dramatically when fed with real-world LR images and natural HR images can not be produced anymore.

Despite these, relatively less attention has been paid to the problem of how to super-resolve real-world LR images until now. Some generative adversarial network (GAN) based methods [2], [3] have made some explorations, but the effects are primary and there is still much room for improvement. A straightforward idea is to capture a large number of different resolution images simultaneously in the same scene. However, it is not a reasonable solution considering human and material constraints. In order to solve this problem in an efficient manner, we propose a generative network based on variational autoencoders (VAEs) to synthesize real-world-like LR images. In this paper, we conduct experiments on face images (i.e., face hallucination), but the proposed method is also applicable to other image types.

The essential idea is derived from the separable property of image style and image content, which has been widely explored in image style transfer [4]–[6]. It means that one can change the style of an image while preserving its content. Based on these previous researches, we propose to consider the fore-mentioned nuisance factors as a special case of image styles. We then design styleVAE to transfer the complex nuisance factors in real-world LR images to generated LR images. In this manner, real-world-like LR images as well as LR-HR pairs can be generated automatically. Furthermore, styleVAE can be presented as a plug-and-play component and can also be applied to existing SR methods to improve their generalization and robustness.

In addition to styleVAE, we build an SR network for realworld super-resolution. Most CNN-based SR methods impel element-wise features to be equal, which limits the ability of a deep neural network to represent different types of information, e.g. low-frequency and high-frequency information. The progress in biology inspires us with the observation that human visual perception systems follow the principle of global priority. Following this principle, our proposed SR network consists mainly of two modules. On the one hand, we develop a global attention residual block (GARB) to capture long-range dependency correlations, helping the SR network to focus on global topology information. On the other hand, we also introduce a local attention residual block (LARB) for better feature learning, which is essential to infer high-frequency information in images.

Our major contributions in this paper can be summarized as follows:

- We propose to generate real-world-like LR images by transfering various degradation modes in reality and obtain paired LR and HR images with a newly designed styleVAE. It is worth noticing that styleVAE can be presented in a plug-and-play manner, promoting the generalization and robustness of existing SR methods.
- An SR network is developed for real-world superresolution. There are two main components within the SR network. We propose GARB to adaptively rescale features via considering inter-dependencies among feature elements. At the same time, LARB is introduced to maximize the recovery of high-frequency information.
- Extensive experiments on real-world LR images demonstrate that styleVAE effectively facilitates SR methods and the proposed SR network achieves state-of-the-art results in terms of visual and numerical quality.

## II. RELATED WORK

Super-Resolution Neural Networks. Last few years, machine learning has enjoyed another Renaissance based on deep learning. Some surprising results have been achieved by deep learning-based methods in the field of super-resolution. Dong et al. [7] firstly attempted to use deep convolutional neural networks (CNNs) called SRCNN. Kim et al. [8] designed a deeper network by using residual learning to get more network capacity. Johnson et al. [9] calculated mean square error (MSE) on feature maps to improve the perceptual quality of the output. Shi et al. [10] proposed an up-sample mode called sub-pixel convolution layer, which can super-resolve LR images in real-time. Ledig et al. [1] firstly adopted GAN-based networks [11] to reconstruct photo-realistic images. To address the problem of lacking high-frequency textures, Sajjadi et al. [12] proposed a novel application for automating texture synthesis. Zhang et al. [13] proposed a novel residual dense network (RDN), which can make full use of the hierarchical

features of LR images. Li *et al.* [14] proposed a novel multiscale residual network to utilize image features fully. Li *et al.* [15] exploited feedback mechanisms in SISR.

Face Super-Resolution. Unlike general SISR, face superresolution focuses more on face-specific information. The resolution of face image in training datasets is smaller, usually  $16 \times 16$  or  $32 \times 32$ . Some previous methods make use of the specific static information of face images obtained by face analysis technique. Zhu et al. [16] utilized the dense correspondence field estimation to help recovering textual details. Meanwhile, some other methods use face image prior knowledge obtained by CNN or GAN-based network. For example, Yu et al. [17], [18] adopt a GAN-based network to hallucinate face images. Yu et al. [19] used a spatial transformer network to address the problem of face scale and misalignment. Chen and Bulat [20], [21] utilized facial geometric priors, such as parsing maps or face landmark heatmaps, to super-resolve LR face images. Moreover, some wavelet-based methods have also been proposed. Huang et al. [22], [23] introduced a method combined with wavelet transformation to predict the corresponding wavelet coefficients.

**Variational Autoencoder.** Variational Autoencoder [24] consists of two networks, which are an inference network (E) and a generator network (D). The inference network (E)  $q_{\phi}(z|x)$  encodes the variable x into a latent code z which is supposed to approximate the prior p(z). D samples the variable x from the given latent code z. VAE should maximize the variational lower bound (also called evidence lower bound, ELBO):

$$logp_{\theta}(x) \ge \mathbb{E}_{q_{\phi}(z|x)}[logp_{\theta}(x|z)] - D_{KL}(q_{\phi}(z|x))|p(z)),$$
(1)

where the first item denotes the process of reconstructing x from the posterior  $q_{\phi}(z|x)$ . The second item means Kullback-Leibler divergence between the prior and the posterior distribution.

#### III. METHODOLOGY

Fig. 2 shows the overall architecture of our method that consists of two stages. In the first stage, styleVAE is proposed to generate real-world-like LR images. In the second stage, the generated LR images paired with the corresponding HR images are fed into the SR network for super-resolution. After training, our proposed pipeline can produce pleasing reconstructed images for real-world SISR. In this section, we firstly introduce how to generate real-world-like LR images by using styleVAE and then detail the SR network.

#### A. Style Variational Autoencoder

We now describe how to simulate real-world LR images by using styleVAE in detail. We can get a more stable training process using VAE rather than GAN [11]. Moreover, with the help of style transfer, both the style of real-world LR images and the content of HR images are preserved well. To better encode style information, we also maximize the mutual

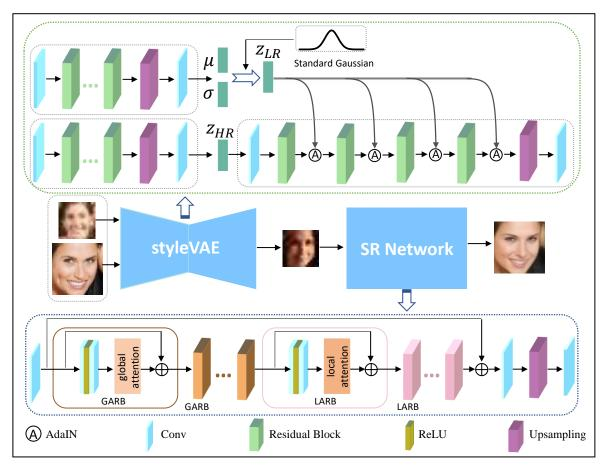


Fig. 2: The overall architecture of our proposed method. The proposed styleVAE takes unpaired LR and HR images as its inputs to generate real-world-like LR images. Our proposed SR network takes paired real-world-like LR and HR images as its inputs. By simulating image degradation processes in reality through styleVAE, we can improve the performance of SR methods for real-world SISR.

information between the input and the generated images. Some generated examples are shown in Fig 6.

Style Transfer. There are various nuisance factors in realworld LR images, including motion blur, lens aberration, and sensor noise and so on. We expect to transfer nuisance factors in real-world LR images to generated LR images. We choose Adaptive Instance Normal (AdaIN) to achieve our purpose due to its suitableness, efficiency and compact representation. Fig. 2 shows the architecture of our proposed styleVAE, there are two inference networks  $E_{LR}$  (the upper left corner) and  $E_{HR}$ (the lower left corner), and one generator G (the bottom right corner) in styleVAE.  $E_{LR}$  and  $E_{HR}$  project input real-world LR images and HR images into two latent spaces, representing style information and content information, respectively. The two latent codes produced by the inference networks  $E_{LR}$ and  $E_{HR}$  are combined in a style transfer way (AdaIN) rather than concatenated directly. The style information y (i.e.,  $Z_{LR}$ ) can control AdaIN [4], [5] operations after each residual block in the generator G. The AdaIN can be calculated as follows:

$$AdaIN(x,y) = y_s \frac{x - \mu(x)}{\sigma(x)} + y_b,$$
(2)

where x denotes the feature maps from the previous layer.  $y_s$  and  $y_b$  are obtained from y through a fully connected layer and used as the scale factor and the bias, respectively. Note that the AdaIN calculation for each feature map x is independent.

Following VAE, we use the Kullback-Leibler (KL) divergence to regularize the latent space obtained by  $E_{LR}$ . The distribution of the latent space is supposed to approximate Gaussian distribution. Thus, sampling from Gaussian distribution provides us the possibility to produce LR images with diversity. The  $E_{LR}$  branch has two output variables, i.e.,  $\mu$  and  $\sigma$ . To a reparameterization trick, we have  $Z_{LR} = \mu_{LR} + \sigma \odot \epsilon$ , where  $\epsilon \sim \mathcal{N}(0, I)$ ,  $\odot$  means Hadamard product;  $\mu$  and  $\sigma$  denote the mean and the standard deviation, respectively. Given N data samples, the posterior distribution  $q_{\phi}(z|x_{LR})$  is constrained through Kullback-Leibler divergence:

$$\mathcal{L}_{kl} = KL(q_{\phi}(z|x_{LR})||p(z))$$
  
=  $\frac{1}{2N} \sum_{i=1}^{N} \sum_{j=1}^{M} (1 + \log(\sigma_{ij}^2) - \mu_{ji}^2 - \sigma_{ij}^2),$  (3)

where  $q_{\phi}(\cdot)$  is the inference network  $E_{LR}$ . The prior p(z) is the standard multivariate Gaussian distribution. M is the

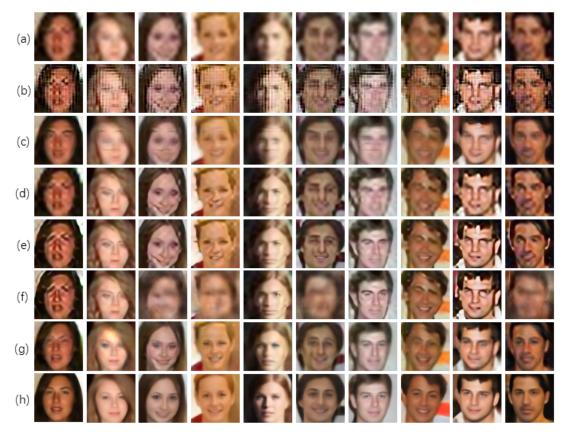


Fig. 3: Comparisons with the state-of-art methods  $(4\times)$ . (a) Input real-world LR images. (b) Results of SRCNN [7]. (c) Results of SRGAN [1]. (d) Results of VDSR [8]. (e) Results of EDSR [25]. (f) Results of RDN [13]. (g) Results of [2]'s method (h) Our results. Compared with other methods, our proposed pipeline can reconstruct sharper SR images with better details.

dimension of z.

The generator  $p_{\theta}(y_{LR}|z_{LR}, z_{HR})$  in styleVAE is required to generate LR images  $y_{LR}$  from the latent space  $z_{HR}$  and the learned distribution  $z_{LR}$ . Similar [5], [23], we use a pre-trained VGG network [26] to calculate the following loss function:

$$\mathcal{L}_{style} = \alpha \mathcal{L}_c + \beta \mathcal{L}_s, \tag{4}$$

where  $\alpha$  and  $\beta$  are the weights for the content loss and the style loss, respectively. Here we set  $\alpha$  and  $\beta$  to 1 and 0.1, respectively. The content loss function is expected to ensure that generated LR images can retain the content of the corresponding HR images ( $x_{HR}$ ). It defines at a specific layer J of the VGG network [26]:

$$\mathcal{L}_c = \left\| \phi^J(y_{LR}) - \phi^J(x_{HR}) \right\|_F^2, \tag{5}$$

where  $y_{LR}$  and  $x_{HR}$  denote generated the LR images and the corresponding HR images, respectively. We resize the size of  $x_{HR}$  to match that of  $y_{LR}$ . Furthermore,  $\mathcal{L}_s$  is defined by a weighted sum of the style loss at different layers of the pre-trained VGG network:

$$\mathcal{L}_s = \sum_i w_i \mathcal{L}_s^i(y_{LR}, x_{LR}), \tag{6}$$

where  $w_i$  is the trade-off factor for the style loss  $\mathcal{L}_s^i$  at i - th layer of the pre-trained VGG network.  $\mathcal{L}_s^i$  is computed as the

Euclidean distance between the Gram matrices of the feature maps for  $y_{LR}$  and  $x_{LR}$ . In [27], this style loss has been studied in detail.

**Mutual information maximization.** The purpose of the inference network  $E_{LR}$  is to extract the style information, which is essential for the subsequent generator. To gain style representation better, the mutual information between real-world and generated LR images is required to be maximized. Inspired by [28], we estimate the mutual information between two random high dimensional variables by using the gradient descent over neural networks. It could be mathematically formulated as follows:

$$\mathcal{L}_{mi} = \sup_{\theta \in \Theta} \mathbb{E}_{p_{(x_{LR}, y_{LR})}}[T_{\theta}] - log(\mathbb{E}_{p(x_{LR}) \otimes p(x_{HR})}[e^{T_{\theta}}]),$$
(7)

where  $T_{\theta}$  denotes a static deep neural network parameterized by  $\theta \in \Theta$ . The inputs of the  $T_{\theta}$  are empirically drawn from the joint distribution  $p_{(x_{LR},y_{LR})}$  and the product of the marginal  $p_{x_{LR}} \otimes p_{y_{LR}}$ . More details can be found in our supplementary materials.

According to all the loss functions mentioned above, the overall loss to optimize styleVAE can be formulated as:

$$\mathcal{L}_{styleVAE} = \lambda_1 \mathcal{L}_{kl} + \lambda_2 \mathcal{L}_{style} + \lambda_3 \mathcal{L}_{mi}, \qquad (8)$$

where  $\lambda_1$ ,  $\lambda_2$ , and  $\lambda_3$  are the trade-off factors.

# B. Super-Resolution Network

As illustrated in [29], TP-GAN simultaneously perceives global topology information and local texture information and achieves pleasing results. Different from it, our proposed SR network firstly build global topology structures or sketches by using global attention residual block (GARB) [30]. Then our SR network focus on filling local details into coarse SR images through local attention residual block (LARB) [31]. The SR network accepts LR images produced by styleVAE as inputs and mainly contains 8 GARBs and LARBs, respectively. We train our SR network with L1 for better performance instead of L2 [32].

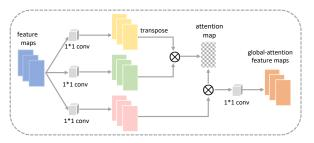


Fig. 4: The proposed GA module in GARB. The  $\otimes$  denotes the matrix multiplication operation.

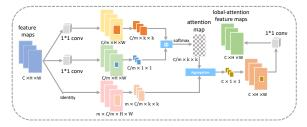


Fig. 5: The proposed LA module in LARB. Different from GA, it can obtain the composability between target pixel and a pixel from visible scope of the target pixel instead of all pixel of images.

**Global Attention Residual Block.** We now describe GARB in detail. Most existing models depend heavily on convolution layers to learn the dependencies of different regions of input images for capturing global topology information. But this way leads to incorrect geometric or structural patterns. we propose a global attention residual block to learn long-range dependencies by using global attention (GA) module [30], [33]. It can maintain efficiency in calculation and statistics. Fig. 4 shows the structure of the GA module. There is a skip connection in GARB due to the success of residual blocks (RBs) [13] (See Fig. 2). The GA module can be formulated as follows:

$$\beta_{j,i} = \frac{exp(s_{i,j})}{\sum_{i=1}^{N} exp(s_{i,j})},$$
(9)

where  $s_{i,j} = f(x_i)^T g(x_j)$   $(f(x) = W_f x, g(x) = W_g x)$ represents that the feature maps of the former hidden layer are projected into two latent spaces to obtain the attention value.  $\beta_{i,j}$  indicates the degree of attention that the  $i^{th}$  position receives when generating the  $j^{th}$  area. The output of the attention layer is defined as:

$$o_j = v(\sum_{i=1}^N \beta_{(j,i)} h(x_i)),$$
(10)

where  $h(x_i) = W_h x_i$ ,  $v(x_i) = W_v x_i$ . The above  $W_f$ ,  $W_g$ ,  $W_h$ ,  $W_v$  are implemented by a convolution layer with kernel size  $1 \times 1$ . We connect  $o_i$  and  $x_i$  in a residual way, so the final output is shown as below:

$$y_i = \lambda o_i + x_i,\tag{11}$$

where  $\lambda$  is a learnable scalar.



Fig. 6: Examples of different LR images generated by style-VAE. The first row is input HR images. The other rows are generated LR images. We discover that styleVAE can produce a variety of real-world-like LR images.

Local Attention Residual Block. SISR can be seen as the process of filling local details into coarse SR images. we expect SR networks can generate as more local details as possible. Convolution variants also process aggregation computation in a local neighborhood. But the performance of them are usually saturated with the size of neighborhoods larger than  $3 \times 3$ . Thus we propose a local attention residual block (LARB) to capture local details though local attention (LA) module [31]. The LA module forms local pixel pairs with a flexible bottom-up way, which can efficiently deal with visual patterns with increasing size and complexity. The structure of LARB and the LA module are shown in Fig. 2 and Fig. 5, respectively. We use a general method of relational modeling to calculate the LA module and can be defined as:

$$\omega(p',p) = softmax(\Phi(f_{\theta_q}(x_{p'}), f_{\theta_k}(x_p))), \qquad (12)$$

where  $\omega(p', p)$  obtains a representation at one pixel by computing the composability between it (target pixel p') and a pixel p in its visible position range. Transformation functions  $f_{\theta_q}$  and  $f_{\theta_k}$  are implemented by  $1 \times 1$  convolution layer. The function  $\Phi$  is chosen the squared difference:

$$\Phi(q_{p'}, k_p) = -(q_{p'} - k_p)^2.$$
(13)

METHOD	PSNR	SSIM	FID
BICUBIC	21.19	0.5570	288.47
SRCNN [7]	19.57	0.4030	256.78
SRGAN [1]	20.36	0.5007	179.70
VDSR [8]	20.61	0.5584	144.29
EDSR [25]	20.44	0.5137	129.93
RDN [13]	18.18	0.4063	162.04
Bulat's [2]	22.76	0.6296	149.97
OURS	24.16	0.7197	98.61

TABLE I: The second and third columns show PSNR and SSIM based performance on synthetic real-world-like LR images (Higher is better). The fourth column shows FID based performance on our testing dataset (Lower is better).

#### **IV. EXPERIMENTAL RESULTS**

In this section, we firstly introduce the datasets and implementation in detail. Then we evaluate our proposed method from both qualitative and quantitative aspects.

## A. Datasets and Implementation

**Training dataset.** As illustrated in [2], we select the following four datasets to build the HR training dataset that contains 180k faces. The first is a subset of VGGFace2 [34] that contains images with 10 large poses for each identity (9k identities). The second is a subset of Celeb-A [35] that contains 60k faces. The third is the whole AFLW [36] that contains 25k faces used for facial landmark localization originally. The last is a subset of LS3D-W [37] that contains face images with various poses.

We also utilize the WIDER FACE [38] to build a real-world LR dataset. WIDER FACE is a face detection benchmark dataset that consists of more than 32k images affected by various of noise and degradation types. We randomly select 90% images in the LR training dataset.

**Testing dataset.** Another 10% images from WIDER FACE described in the latest section are selected as real-world LR testing dataset. We conduct experiments on it to verify the performance of our proposed method.

**Implementation Details.** Our proposed styleVAE is trained on the unpaired training HR and LR images for 10 epochs. After that, the paired LR-HR dataset is created used to train the SR network with 50 epochs. We train our styleVAE and SR network through the ADAM algorithm [39] with  $\beta_1 = 0.9$ ,  $\beta_2 = 0.999$ . The learning rate is initially set to  $10^{-4}$  and remains unchanged during the training process. The weights  $\lambda_1$ ,  $\lambda_2$  and  $\lambda_3$  are set as 0.01, 1 and 0.1, respectively. We use PyTorch to implement our models and train them on NVIDIA Titan Xp GPUs.

#### B. Experiments on Real-World Images

In this section, We conduct experiments on the testing dataset described in Section 4.1. In order to evaluate the performance of our proposed method, we compare with the following state-of-the-art methods both numerically and qualitatively: SRCNN [7], SRGAN [1], VDSR [8], EDSR [25], Bulat's method [2] and RDN [40]. We retrain all these compared

methods for the sake of fairness on our HR training dataset with the default configurations described in their respective papers. Note that LR images are produced by applying a bicubic kernel to the corresponding HR images.

In numerical terms, we use Fréchet Inception Distance (FID) [41] to measure the quality of the generated images since there are no corresponding HR images. The quantitative results of different SR methods on our testing dataset are summarized in Table I (with the factor  $\times$ 4). It clearly demonstrates that our proposed method is superior to other compared approaches and achieves the best performance on the testing dataset. We also discover that the performances of compared methods trained on bicubic-downsampled LR images are degraded when applied to real-world LR images. The main reason is that nuisance factors, e.g. motion blur, lens aberration and sensor noise, are not taken into synthetic LR images, our method is superior to all compared methods, and the FID value is reduced by a maximum of 158.17.

In Fig. 3, we visually show the qualitative results the our testing dataset with  $\times 4$  scale. There are significant artifacts in HR images generated by shallower networks, e.g. SRCNN [7] and SRGAN [1]. Serious mesh phenomenons are found in reconstructed images by SRCNN. We can also discover that generated images of VDSR [8], EDSR [25] and RDN [13] are usually distorted. On the contrary, SR images generated by our proposed method are more realistic than Bulat's method [2], since LR images produced by styleVAE exceedingly resemble real-world LR images.

### C. Experiments on Real-World-Like Images

In order to verify the performance of the proposed method on LR images with unknown degradation modes, we conduct experiment on synthetic real-world-like LR images obtained by styleVAE with  $\times 4$  scale. We utilize images from LFW [42]–[45] as the HR image inputs of styleVAE to generate realworld-like LR images. The second and third columns of Table I report PSNR and SSIM results of different SR methods. We find that the performances of compared methods are very limited, even lower than that of bicubic up-sampling directly. It also demonstrates that simulating real-world-like LR images is an effective way to improve performance when applied to real-world LR images.

# D. Experiments on deep Plug-and-Play Super-Resolution

To further validate the effectiveness of styleVAE, we design two pipelines with the help of plug-and-play framework. We can simply plug styleVAE into SR networks to replace bicubic down-sampled LR images that are used in many previous SR methods. We choose two of the compared methods as the plugged SR networks: a shallower SR network SRCNN [7] and a deeper SR network EDSR. Thus there are four versions of SR networks: SRCNN-B and EDSR-B, trained on bicubic down-sampled LR images, SRCNN-S and EDSR-S, trained on LR images generated by styleVAE. The FID results on our testing dataset are reported in Table II. As can be seen




Fig. 7: Results of experiments on deep plug-and-play superresolution. (a) Results of SRCNN-B. (b) Results of SRCNN-S. (c) Results of EDSR-B. (d) Results of EDSR-S. (e) Results of our method. This suggests that the performance of SR methods can be improved by training on LR images generated by styleVAE.

DATA TYPE	SCALE	SRCNN	EDSR
BICUBIC	$\times 4$	256.78	129.93
styleVAE		198.75	107.63

TABLE II: Results of experiments on deep plug-and-play SR in FID. (Lower is better).

from Table II, the FID values of SRCNN-B and EDSR-B (the second row of Table II) are higher than those of EDSR-S and EDSR-S (the last row of the Table II). By simulating real-world LR images using styleVAE, SRCNN can gain an improvement 58.3 (the third column of Table II) and EDSR can be improved by 22.3 (the last column of Table II).

We also demonstrate the visual results in Fig. 7. As shown in Fig. 7, compared (a) with (b), SRCNN-S can effectively eliminate the mesh phenomenon in the image generated by SRCNN-B. When training on LR images generated by styleVAE, EDSR-S can produce more pleasing results (d) rather than distorted reconstructed images (c) by EDSR-B. Compared (b), (d) and (e), our proposed method is able to generate sharper images.

#### E. Ablation studies

**StyleVAE.** In order to investigate the effectiveness of the mutual information estimation (MI) and Adaptive Instance Normalization (AdaIN) used in styleVAE, we train several other variants of styleVAE: remove MI or/and AdaIN. To evaluate the performance of these variants of styleVAE, we measure FID between LR images generated by these variants and real-world LR images from our testing dataset. FID results are provided in Table IV. When both AdaIN and MI are removed, the FID value is relatively high. After arbitrarily adding one of the two, the value of FID is decreased. For both MI and AdaIN used in styleVAE, the FID result is the lowest. We also evaluate how similar the synthetic LR

GA	×	×	$\checkmark$	$\checkmark$
LA	×	$\checkmark$	×	$\checkmark$
PSNR	30.08	30.18	30.27	30.43

TABLE III: Ablation investigation on the effects of the GA and LA modules in SR network. The PSNR (dB) values are reported on LFW (higher is better).

AdaIN MI	× ×	×	✓ ×	$\checkmark$
FID	26.6	25.78	24.63	18.77

TABLE IV: Investigations of AdaIN and MI in styleVAE. We also evaluate how similar the synthetic LR images by bicubic down-sample and real-world LR images in WIDER FACE. The FID value between these is 31.20 (Lower is better).

images by bicubic down-sample and real-world LR images from WIDER FACE. The FID result is found as 31.20. These results faithfully indicate that AdaIN and MI are essential for styleVAE.

**SR network.** Similar to the ablation investigation of styleVAE, we also train several variants of the proposed SR network: remove the GA or/and LA module(s) in the SR network. These several variants are trained on LR images produced by performing bicubic interpolation on corresponding HR images. In Table III, when both the GA and LA modules are removed, the PSNR value on LFW (with upscale factor  $\times$ 4) is the lowest. When the LA module is added, the PSNR value is increased by 0.1 dB. After adding the GA module, the performance reaches 30.27 dB. When both attention modules are added, the performance is the best, with a PSNR of 30.43 dB. These experimental results clearly demonstrate that these two attention modules are necessary for the proposed SR network and can greatly improve its performance.

#### V. CONCLUSION

We propose a novel two-stage process to address the challenging problem of super-resolving real-world LR images. The proposed pipeline unifies a style-based Variational Autoencoder (styleVAE) and an SR network. Due to the participation of nuisance factors transfer and VAE, styleVAE can generate real-world-like LR images. Then the generated LR images paired with the corresponding HR images are fed into the SR network. Our SR network firstly learns long-range dependencies by using GARB. Then the attention of SR network moves to local areas of images in which texture detail will be filled out through LARB. Extensive experiments show our superiority over existing state-of-the-art SR methods and the ability of styleVAE to facilitate method generalization and robustness to real-world cases.

#### References

[1] C. Ledig, L. Theis, F. Huszár, J. Caballero, A. Cunningham, A. Acosta, A. Aitken, A. Tejani, J. Totz, Z. Wang *et al.*, "Photo-realistic single image super-resolution using a generative adversarial network," in *Proceedings of the IEEE conference on computer vision and pattern recognition*, 2017, pp. 4681–4690.

- [2] A. Bulat, J. Yang, and G. Tzimiropoulos, "To learn image superresolution, use a gan to learn how to do image degradation first," in *Proceedings of the European Conference on Computer Vision (ECCV)*, 2018, pp. 185–200.
- [3] R. Zhou and S. Susstrunk, "Kernel modeling super-resolution on real low-resolution images," in *Proceedings of the IEEE International Conference on Computer Vision*, 2019, pp. 2433–2443.
- [4] L. A. Gatys, A. S. Ecker, and M. Bethge, "Image style transfer using convolutional neural networks," in *Proceedings of the IEEE conference* on computer vision and pattern recognition, 2016, pp. 2414–2423.
- [5] X. Huang and S. Belongie, "Arbitrary style transfer in real-time with adaptive instance normalization," in *Proceedings of the IEEE International Conference on Computer Vision*, 2017, pp. 1501–1510.
- [6] D. Kotovenko, A. Sanakoyeu, S. Lang, and B. Ommer, "Content and style disentanglement for artistic style transfer," in *Proceedings of the IEEE International Conference on Computer Vision*, 2019, pp. 4422– 4431.
- [7] C. Dong, C. C. Loy, K. He, and X. Tang, "Image super-resolution using deep convolutional networks," *IEEE transactions on pattern analysis* and machine intelligence, vol. 38, no. 2, pp. 295–307, 2015.
- [8] J. Kim, J. Kwon Lee, and K. Mu Lee, "Accurate image super-resolution using very deep convolutional networks," in *Proceedings of the IEEE* conference on computer vision and pattern recognition, 2016, pp. 1646– 1654.
- [9] J. Johnson, A. Alahi, and L. Fei-Fei, "Perceptual losses for real-time style transfer and super-resolution," in *European conference on computer vision*. Springer, 2016, pp. 694–711.
- [10] W. Shi, J. Caballero, F. Huszár, J. Totz, A. P. Aitken, R. Bishop, D. Rueckert, and Z. Wang, "Real-time single image and video superresolution using an efficient sub-pixel convolutional neural network," in *Proceedings of the IEEE conference on computer vision and pattern recognition*, 2016, pp. 1874–1883.
- [11] I. Goodfellow, J. Pouget-Abadie, M. Mirza, B. Xu, D. Warde-Farley, S. Ozair, A. Courville, and Y. Bengio, "Generative adversarial nets," in *Advances in neural information processing systems*, 2014, pp. 2672– 2680.
- [12] M. S. Sajjadi, B. Scholkopf, and M. Hirsch, "Enhancenet: Single image super-resolution through automated texture synthesis," in *Proceedings* of the IEEE International Conference on Computer Vision, 2017, pp. 4491–4500.
- [13] Y. Zhang, Y. Tian, Y. Kong, B. Zhong, and Y. Fu, "Residual dense network for image super-resolution," in *Proceedings of the IEEE Conference on Computer Vision and Pattern Recognition*, 2018, pp. 2472– 2481.
- [14] J. Li, F. Fang, K. Mei, and G. Zhang, "Multi-scale residual network for image super-resolution," in *Proceedings of the European Conference on Computer Vision (ECCV)*, 2018, pp. 517–532.
- [15] Z. Li, J. Yang, Z. Liu, X. Yang, G. Jeon, and W. Wu, "Feedback network for image super-resolution," in *Proceedings of the IEEE Conference on Computer Vision and Pattern Recognition*, 2019, pp. 3867–3876.
- [16] S. Zhu, S. Liu, C. C. Loy, and X. Tang, "Deep cascaded bi-network for face hallucination," in *European conference on computer vision*. Springer, 2016, pp. 614–630.
- [17] X. Yu and F. Porikli, "Face hallucination with tiny unaligned images by transformative discriminative neural networks," in *Thirty-First AAAI Conference on Artificial Intelligence*, 2017.
- [18] —, "Ultra-resolving face images by discriminative generative networks," in *European conference on computer vision*. Springer, 2016, pp. 318–333.
- [19] —, "Hallucinating very low-resolution unaligned and noisy face images by transformative discriminative autoencoders," in *Proceedings* of the IEEE Conference on Computer Vision and Pattern Recognition, 2017, pp. 3760–3768.
- [20] Y. Chen, Y. Tai, X. Liu, C. Shen, and J. Yang, "Fsrnet: End-to-end learning face super-resolution with facial priors," in *Proceedings of the IEEE Conference on Computer Vision and Pattern Recognition*, 2018, pp. 2492–2501.
- [21] A. Bulat and G. Tzimiropoulos, "Super-fan: Integrated facial landmark localization and super-resolution of real-world low resolution faces in arbitrary poses with gans," in *Proceedings of the IEEE Conference on Computer Vision and Pattern Recognition*, 2018, pp. 109–117.
- [22] H. Huang, R. He, Z. Sun, and T. Tan, "Wavelet-smet: A wavelet-based cnn for multi-scale face super resolution," in *Proceedings of the IEEE International Conference on Computer Vision*, 2017, pp. 1689–1697.

- [23] —, "Wavelet domain generative adversarial network for multi-scale face hallucination," *International Journal of Computer Vision*, vol. 127, no. 6-7, pp. 763–784, 2019.
- [24] D. P. Kingma and M. Welling, "Auto-encoding variational bayes," 2013.
- [25] B. Lim, S. Son, H. Kim, S. Nah, and K. M. Lee, "Enhanced deep residual networks for single image super-resolution," in *Proceedings of the IEEE* conference on computer vision and pattern recognition workshops, July 2017.
- [26] K. Simonyan and A. Zisserman, "Very deep convolutional networks for large-scale image recognition," arXiv preprint arXiv:1409.1556, 2014.
- [27] Y. Li, N. Wang, J. Liu, and X. Hou, "Demystifying neural style transfer," arXiv preprint arXiv:1701.01036, 2017.
- [28] M. I. Belghazi, A. Baratin, S. Rajeswar, S. Ozair, Y. Bengio, A. Courville, and R. D. Hjelm, "Mine: mutual information neural estimation," arXiv preprint arXiv:1801.04062, 2018.
- [29] R. Huang, S. Zhang, T. Li, and R. He, "Beyond face rotation: Global and local perception gan for photorealistic and identity preserving frontal view synthesis," in *Proceedings of the IEEE International Conference* on Computer Vision, 2017, pp. 2439–2448.
- [30] H. Zhang, I. Goodfellow, D. Metaxas, and A. Odena, "Self-attention generative adversarial networks," arXiv preprint arXiv:1805.08318, 2018.
- [31] H. Hu, Z. Zhang, Z. Xie, and S. Lin, "Local relation networks for image recognition," arXiv preprint arXiv:1904.11491, 2019.
- [32] H. Zhao, O. Gallo, I. Frosio, and J. Kautz, "Loss functions for neural networks for image processing," arXiv preprint arXiv:1511.08861, 2015.
- [33] X. Wang, R. Girshick, A. Gupta, and K. He, "Non-local neural networks," in *Proceedings of the IEEE Conference on Computer Vision* and Pattern Recognition, 2018, pp. 7794–7803.
- [34] Q. Cao, L. Shen, W. Xie, O. M. Parkhi, and A. Zisserman, "Vggface2: A dataset for recognising faces across pose and age," in *International Conference on Automatic Face and Gesture Recognition*, 2018.
- [35] Z. Liu, P. Luo, X. Wang, and X. Tang, "Deep learning face attributes in the wild," in *Proceedings of the IEEE international conference on computer vision*, 2015, pp. 3730–3738.
- [36] M. Koestinger, P. Wohlhart, P. M. Roth, and H. Bischof, "Annotated facial landmarks in the wild: A large-scale, real-world database for facial landmark localization," in 2011 IEEE international conference on computer vision workshops (ICCV workshops). IEEE, 2011, pp. 2144–2151.
- [37] A. Bulat and G. Tzimiropoulos, "How far are we from solving the 2d & 3d face alignment problem? (and a dataset of 230,000 3d facial landmarks)," in *International Conference on Computer Vision*, 2017.
- [38] S. Yang, P. Luo, C.-C. Loy, and X. Tang, "Wider face: A face detection benchmark," in *Proceedings of the IEEE conference on computer vision* and pattern recognition, 2016, pp. 5525–5533.
- [39] D. P. Kingma and J. Ba, "Adam: A method for stochastic optimization," arXiv preprint arXiv:1412.6980, 2014.
- [40] Y. Zhang, K. Li, K. Li, L. Wang, B. Zhong, and Y. Fu, "Image superresolution using very deep residual channel attention networks," in *Proceedings of the European Conference on Computer Vision (ECCV)*, 2018, pp. 286–301.
- [41] M. Heusel, H. Ramsauer, T. Unterthiner, B. Nessler, and S. Hochreiter, "Gans trained by a two time-scale update rule converge to a local nash equilibrium," in *Advances in Neural Information Processing Systems*, 2017, pp. 6626–6637.
- [42] G. B. Huang, M. Ramesh, T. Berg, and E. Learned-Miller, "Labeled faces in the wild: A database for studying face recognition in unconstrained environments," University of Massachusetts, Amherst, Tech. Rep. 07-49, October 2007.
- [43] G. B. H. E. Learned-Miller, "Labeled faces in the wild: Updates and new reporting procedures," University of Massachusetts, Amherst, Tech. Rep. UM-CS-2014-003, May 2014.
- [44] G. B. Huang, V. Jain, and E. Learned-Miller, "Unsupervised joint alignment of complex images," in 2007 IEEE 11th International Conference on Computer Vision, 2007.
- [45] G. B. Huang, M. Mattar, H. Lee, and E. Learned-Miller, "Learning to align from scratch," in *Advances in neural information processing* systems, 2012.