# The Virtual Element Method for a Minimal Surface Problem

P. F. Antonietti<sup>1</sup>, S. Bertoluzza<sup>2</sup>, D. Prada<sup>3</sup>, and M. Verani<sup>4</sup>

<sup>1</sup> MOX, Dipartimento di Matematica, Politecnico di Milano, Italy; *e-mail: paola.antonietti@polimi.it* 

<sup>2</sup>Istituto di Matematica Applicata e Tecnologie Informatiche -CNR, Pavia, Italy *e-mail: silvia.bertoluzza@imati.cnr.it* 

<sup>3</sup>Istituto di Matematica Applicata e Tecnologie Informatiche -CNR, Pavia, Italy *e-mail: daniele.prada@imati.cnr.it* 

<sup>4</sup> MOX, Dipartimento di Matematica, Politecnico di Milano, Italy and Istituto di Matematica Applicata e Tecnologie Informatiche -CNR, Pavia, Italy *e-mail: marco.verani@polimi.it* 

December 23, 2019

#### Abstract

In this paper we consider the Virtual Element discretization of a minimal surface problem, a quasi-linear elliptic partial differential equation modeling the problem of minimizing the area of a surface subject to a prescribed boundary condition. We derive optimal error estimate and present several numerical tests assessing the validity of the theoretical results.

## 1 Introduction

In recent years, the numerical approximation of partial differential equations on computational meshes composed by arbitrarily-shaped polygonal/polyhedral (polytopal, for short) elements has been the subject of an intense research activity. Examples of such methods include the Mimetic Finite Difference method, the Polygonal Finite Element Method, the polygonal Discontinuous Galerkin Finite Element Methods, the Hybridizable Discontinuous Galerkin and Hybrid High-Order Methods, the Gradient Discretization method, the Finite Volume Method, the BEM-based FEM, the Weak Galerkin method and the Virtual Element method (VEM). For more details see the special issue [6] and the references therein. VEM has been introduced in [10] for elliptic problems and later extended to several different linear and non-linear differential problems. While the analysis of linear problems is much more flourished, the study of Virtual Element discretization for non-linear problems is much less developed (see, e.g., [4, 15, 11, 9, 5, 7, 12, 20, 3, 2, 1, 17]). In this paper we contribute to fill this gap by addressing the (lowest order) Virtual Element discretization of a minimal surface problem (see, e.g., [13] for its finite element discretization). More precisely, in Section 2 we introduce the continuous problem together with its Virtual Element discretization, while in Section 3 we derive optimal error estimate in the  $H^1$ -norm, under a condition on the discrete solution, the validity of which can be checked "a posteriori". Finally, in Section 4 we present several numerical results assessing the validity of the theoretical estimate and confirming that optimal convergence is indeed achieved. Moreover, the convergence properties in the  $L^2$ -norm is numerically investigated.

#### 1.1 Notation

Throughout the paper we shall use the standard notation of the Sobolev spaces  $H^m(\mathcal{D})$  for a nonnegative integer m and an open bounded domain  $\mathcal{D}$ . The *m*-th seminorm of the function v will be denoted by

$$|v|^{2}_{m,\mathcal{D}} = \sum_{|\alpha|=m} \left\| \frac{\partial^{|\alpha|} v}{\partial_{x_{1}}^{\alpha_{1}} \partial_{x_{2}}^{\alpha_{2}}} \right\|_{0,\mathcal{D}}^{2}$$

where  $\|\cdot\|_{0,\mathcal{D}}$  stands for the  $L^2(\mathcal{D})$  norm and we set  $|\alpha| = \alpha_1 + \alpha_2$  for the nonnegative multi-index  $\alpha = (\alpha_1, \alpha_2)$ . For any integer  $m \ge 0$ ,  $\mathbb{P}^m(\mathcal{D})$  is the space of polynomials of total degree up to m defined on  $\mathcal{D}$ . Moreover,  $n = (n_1, n_2)$  is the outward unit normal vector to  $\partial \mathcal{D}$ , the boundary of  $\mathcal{D}$ . Finally, we will employ the symbol  $\lesssim$  for an inequality holding up to a constant independent of the mesh size.

## 2 Continuous problem and its VEM discretization

Let  $\Omega\subseteq \mathbb{R}^2$  be a bounded open set. In the following, we will employ the following notation

$$f(\cdot) = \sqrt{1 + |\nabla(\cdot)|^2}.$$

Let  $\varphi$  be a function given on the boundary  $\Gamma = \partial \Omega$ . The minimal surface problem amounts to finding a function u which minimizes the functional

$$J(v) = \int_{\Omega} f(v) dx$$

over a suitable space of functions which are equal to  $\varphi$  on  $\Gamma$ . The existence and uniqueness of a solution is a delicate mathematical issue (see, e.g., [13] and the references therein). Here, with the aim of simplifying the analysis, we follow the framework considered, e.g., in [13] and make the following hypotheses: the domain  $\Omega$  is a convex polygonal set and the function  $\varphi$  is the trace over  $\Gamma$  of a function (by abuse of notation still denoted by  $\varphi$ ) of  $H^2(\Omega)$ . Moreover, for the subsequent discussion, as in [13], we consider that the minimal surface problem consists in solving the following:

$$u = \operatorname*{arg\,min}_{v \in V^{\varphi}} J(v), \tag{1}$$

where  $V^{\varphi} = \{v \in H^1(\Omega) : u = \varphi \text{ on } \partial\Omega\}$ . Note that u is the solution to (1) if and only if  $u \in V^{\varphi}$  solves

$$\int_{\Omega} \frac{\nabla u \cdot \nabla v}{f(u)} = 0 \qquad \forall v \in V^0 = H_0^1(\Omega).$$
(2)

Let  $\{\mathcal{T}_h\}_h$  be a sequence of decompositions (meshes) of  $\Omega$  into non-overlapping polygons E. Each mesh  $\mathcal{T}_h$  is labeled by the mesh size parameter h, which will be defined below, and satisfies suitable regularity assumptions that are customarily made to prove the convergence of the method and derive an estimate of the approximation error. These regularity assumptions are introduced and discussed in Section 3. Let  $\mathcal{E}_h$  be the set of edges of  $\mathcal{T}_h$  such that  $\mathcal{E}_h = \mathcal{E}_h^i \cup \mathcal{E}_h^\Gamma$ , where  $\mathcal{E}_h^i$  and  $\mathcal{E}_h^\Gamma$  are the set of interior and boundary edges, respectively. Similarly, we denote by  $V_h = V_h^i \cup V_h^\Gamma$  the set of vertices in  $\mathcal{T}_h$ , where  $V_h^i$  and  $V_h^\Gamma$ are the sets of interior and boundary vertices, respectively. Accordingly,  $V_h^E$  is the set of vertices of E. Moreover, |E| and |e| denote the area of cell E and the length of edge e, respectively,  $\partial E$  is the boundary of E,  $h_E$  is the diameter of E and the mesh size parameter is defined as  $h = \max_{E \in \mathcal{T}_h} h_E$ .

Let us introduce the usual local lowest order conforming Virtual Element space on the polygon E (see, e.g., [10])

$$V_h^E = \{ v_h \in H^1(E) : \Delta v_h = 0 \text{ in } E, v_h \in C^0(\partial E), v_h|_e \in \mathbb{P}^1(e) \ \forall e \in \partial E \},$$

where, for D d-dimensional domain,  $\mathbb{P}^1(D)$  denotes the space of d-variate polynomials of order less than or equal to one on D. Accordingly, the global Virtual Element space is defined as follows

$$V_h^{\varphi} = \{ v_h \in H^1(\Omega) : v_h|_E \in V_h^E, v_h(V) = \varphi(V) \text{ for each vertex } V \in V_h^{\Gamma} \}.$$

Consistently, we denote by  $V_h^0$  the global VEM space with homogeneous Dirichlet boundary conditions.

Let  $S^E(\cdot, \cdot)$  be the usual stabilization term employed for constructing the VEM discretization of the Laplace problem, i.e. the Euclidean scalar product associated with the degrees of freedom (here the vertex values). See, e.g., [10, 8] for further details. Moreover, let  $\Pi_E^{\nabla} \colon V_h^E \to \mathbb{P}^1(E)$  the usual elliptic projection operator (see, e.g., [10]).

We introduce the local discrete function  $f_h^E: V_h^E \to \mathbb{R}$  defined as

$$f_h^E(v_h) = \sqrt{1 + |\nabla \Pi_E^{\nabla} v_h|^2 + |E|^{-1} S^E((I - \Pi_E^{\nabla}) v_h, (I - \Pi_E^{\nabla}) v_h)}.$$
 (3)

Roughly speaking,  $f_h^E(\cdot)$  represents an approximation to  $\sqrt{1+|(\nabla \cdot)|_E|^2}$ .

Having in mind the above definitions, the discrete virtual counterpart of the continuous minimization problem (1) reads as follows

$$u_h = \underset{v_h \in V_h^{\varphi}}{\operatorname{arg\,min}} J_h(v_h), \quad \text{with} \quad J_h(v_h) = \sum_{E \in \mathcal{T}_h} \int_E f_h^E(v_h) \, dx. \tag{4}$$

Thus, the Virtual Element discretization of (2) is as follows: find  $u_h \in V_h^{\varphi}$  such that

$$A_h(u_h; u_h, v_h) = 0 \tag{5}$$

for all  $v_h \in V_h^0$ , where  $A_h(w_h; u_h, v_h) = \sum_E A_h^E(w_h; u_h, v_h)$  and

$$A_h^E(w_h; u_h, v_h) = \int_E \frac{\nabla \Pi_E^{\nabla} u_h \cdot \nabla \Pi_E^{\nabla} v_h}{f_h^E(w_h)} \, dx + \frac{S^E((I - \Pi_E^{\nabla}) u_h, (I - \Pi_E^{\nabla}) v_h)}{f_h^E(w_h)}. \tag{6}$$

Note that as  $f_h^E(w_h)$  is constant on each polygon E, the form  $A_h^E(\cdot;\cdot,\cdot)$  can be equivalently written as

$$A_{h}^{E}(w_{h};u_{h},v_{h}) = \frac{a_{h}^{E}(u_{h},v_{h})}{f_{h}^{E}(w_{h})}$$
(7)

where

$$a_h^E(u_h, v_h) = \int_E \nabla \Pi_E^{\nabla} u_h \cdot \nabla \Pi_E^{\nabla} v_h dx + S^E((I - \Pi_E^{\nabla})u_h, (I - \Pi_E^{\nabla})v_h)$$

is the classical local discrete VEM bilinear form for the Laplace problem. It is worth remembering (see, e.g., [10]) that  $a_h^E(\cdot, \cdot)$  satisfies the following two crucial properties:

(i) **Consistency**: for every polynomial  $q \in \mathbb{P}^1(E)$  and function  $v_h \in V_h^E$  we have:

$$a_h^E(v_h, q) = a^E(v_h, q); \tag{8}$$

(*ii*) **Stability**: there exist two positive constants  $\alpha_*$ ,  $\alpha^*$  independent of h and E such that for every  $v_h \in V_h^E$  it holds:

$$\alpha_* a^E(v_h, v_h) \le a^E_h(v_h, v_h) \le \alpha^* a^E(v_h, v_h). \tag{9}$$

Remark that requiring that the stability condition (ii) holds is equivalent to requiring that there exists positive constants  $\tilde{\alpha}_*$  and  $\tilde{\alpha}^*$  such that, for all  $v_h \in$  $V_h^{\tilde{E}}$  with  $\Pi_E^{\nabla} v_h = 0$  it holds:

$$\widetilde{\alpha}_* a^E(v_h, v_h) \le S^E(v_h, v_h) \le \widetilde{\alpha}^* a^E(v_h, v_h), \tag{10}$$

(see [10] for more details). Existence and uniqueness of the solution  $u_h \in V_h^{\varphi}$  follow by working on the discrete cost functional  $J_h(v_h)$  as in [13]. For future use, we set  $a^E(u_h, v_h) = \int_E \nabla u_h \cdot \nabla v_h dx$ .

## **3** Error analysis

We make the following regularity assumptions on the mesh sequence  $\{\mathcal{T}_h\}_h$ :

- (H) there exists a constant  $\rho_0 > 0$  independent of  $\mathcal{T}_h$ , such that for every element *E* it holds:
  - (H1) E is star-shaped with respect to all the points of a ball of radius  $\rho_0 h_E$
  - (H2) every edge  $e \in \mathcal{E}_h$  has length  $|e| \ge \rho_0 h_E$ .

The assumptions (H1)-(H2) are standard (see, e.g., [10]) and allow to define, for every smooth enough function v, an "interpolant"  $v_I$  in  $V_h^{\varphi}$  such that it holds  $|v - v_I|_{1,\Omega} \lesssim h$  (see [10]).

We now state the main result of the paper.

**Theorem 3.1.** Let  $u \in H^2(\Omega) \cap W^{1,\infty}(\Omega)$  be the continuous solution to (1), and let  $u_h \in V_h^{\varphi}$  be the VEM solution to (5). Letting

$$C(u_{h}) = h^{-1} \sqrt{\sum_{E} S^{E}((I - \Pi_{E}^{\nabla})u_{h}, (I - \Pi_{E}^{\nabla})u_{h})},$$

it holds

$$|u - u_h|_{1,\Omega} \lesssim (1 + C(u_h))^2 h.$$
 (11)

**Corollary 3.2.** Assume that  $C(u_h) \leq 1$ . Then it holds that

$$|u - u_h|_{1,\Omega} \lesssim h.$$

*Proof.* By triangle inequality we have

$$|u - u_h|_{1,\Omega} \le |u - u_I|_{1,\Omega} + |u_I - u_h|_{1,\Omega}.$$

In the following, we adapt the ideas of [16] to the present context. We preliminary observe that the following holds true

$$|u_{I} - u_{h}|_{1,\Omega} = \left(\sum_{E \in \mathcal{T}_{h}} \int_{E} \frac{|\nabla(u_{I} - u_{h})|^{2}}{f_{h}^{E}(u_{h})} f_{h}^{E}(u_{h})\right)^{1/2} \\ \leq \left(\max_{E} |f_{h}^{E}(u_{h})|\right)^{1/2} \left(\sum_{E \in \mathcal{T}_{h}} \int_{E} \frac{|\nabla(u_{I} - u_{h})|^{2}}{f_{h}^{E}(u_{h})}\right)^{1/2}.$$
 (12)

The remaining part of the proof is devoted to show:

(i) 
$$\left(\sum_{E\in\mathcal{T}_h}\int_E \frac{|\nabla(u_I-u_h)|^2}{f_h^E(u_h)}\right)^{1/2} \lesssim (1+C(u_h))h;$$

(*ii*)  $\max_{E} |f_h^E(u_h)| \lesssim (1 + C(u_h))^2.$ 

Let us first prove (i). We start by observing that, thanks to (10), we have

$$|u_h - \Pi_E^{\nabla} u_h|_{1,h} \lesssim C(u_h)h \tag{13}$$

where where  $|v|_{1,h}^2 = \sum_{E \in \mathcal{T}_h} \|\nabla v\|_{0,E}^2$ . By using the stability property of  $a_h^E(\cdot, \cdot)$ , as  $f_h^E(u_h)$  is constant on E, we get the following inequalities with  $\delta_h = u_h - u_I$ 

$$\sum_{E \in \mathcal{T}_{h}} \int_{E} \frac{|\nabla(u_{I} - u_{h})|^{2}}{f_{h}^{E}(u_{h})} \lesssim \sum_{E \in \mathcal{T}_{h}} \frac{a_{h}^{E}(\delta_{h}, \delta_{h})}{f_{h}^{E}(u_{h})}$$
$$\lesssim \left| -\sum_{E \in \mathcal{T}_{h}} \frac{a_{h}^{E}(u_{I}, \delta_{h})}{f_{h}^{E}(u_{h})} \right|, \qquad (14)$$

where in the last step we employ (5) with  $\delta_h \in V_h^0$ . Let  $u_{\pi}|_E$  be the  $L^2(E)$  projection of u onto  $\mathbb{P}^1(E)$ . By employing the consistency and stability properties of  $a_h^E(\cdot, \cdot)$  together with the fact that u is solution to (1), it is immediate to check that the following holds

$$-\sum_{E\in\mathcal{T}_{h}}\frac{a_{h}^{E}(u_{I},\delta_{h})}{f_{h}^{E}(u_{h})} = -\sum_{E\in\mathcal{T}_{h}}\left\{\frac{a_{h}^{E}(u_{I}-u_{\pi},\delta_{h})}{f_{h}^{E}(u_{h})} + \frac{a_{h}^{E}(u_{\pi},\delta_{h})}{f_{h}^{E}(u_{h})}\right]$$
(15)  
$$\pm \frac{a^{E}(u,\delta_{h})}{f_{h}^{E}(u_{h})} - \int_{E}\frac{\nabla u \cdot \nabla \delta_{h}}{f(u)}dx\right\}$$
$$= \sum_{E\in\mathcal{T}_{h}}\frac{a_{h}^{E}(u_{\pi}-u_{I},\delta_{h})}{f_{h}^{E}(u_{h})} + \sum_{E\in\mathcal{T}_{h}}\frac{a^{E}(u-u_{\pi},\delta_{h})}{f_{h}^{E}(u_{h})}$$
$$+ \sum_{E\in\mathcal{T}_{h}}\int_{E}\nabla u \cdot \nabla \delta_{h}\left(\frac{1}{f(u)} - \frac{1}{f_{h}^{E}(u_{h})}\right)dx$$
$$= A + B + C.$$
(16)

We now bound the three terms separately. By combining the Cauchy-Schwarz inequality with the fact that  $f_h^E(u_h)$  is constant and larger than 1 on each polygon E, we have

$$A \le (|u - u_{\pi}|_{1,h} + |u - u_{I}|_{1,\Omega}) \left( \sum_{E \in \mathcal{T}_{h}} \int_{E} \frac{|\nabla(u_{I} - u_{h})|^{2}}{f_{h}^{E}(u_{h})} dx \right)^{1/2},$$
(17)

and

$$B \le |u - u_{\pi}|_{1,h} \left( \sum_{E \in \mathcal{T}_h} \int_E \frac{|\nabla(u_I - u_h)|^2}{f_h^E(u_h)} dx \right)^{1/2}.$$
 (18)

Finally, setting  $\gamma = \max_{\bar{\Omega}} \frac{|\nabla u|}{f(u)}$ , employing the definitions of  $f(\cdot)$  and  $f_h^E(\cdot)$  and observing that  $f(u) \ge |\nabla u|$ , the following holds

$$\begin{split} C &= \sum_{E \in \mathcal{T}_{h}} \int_{E} \nabla u \cdot \nabla \delta_{h} \frac{[f_{h}^{E}(u_{h})]^{2} - f^{2}(u)}{f(u)f_{h}^{E}(u_{h})(f(u) + f_{h}^{E}(u_{h}))} dx \\ &\leq \gamma \sum_{E \in \mathcal{T}_{h}} \int_{E} |\nabla \delta_{h}| \frac{|f^{2}(u) - [f_{h}^{E}(u_{h})]^{2}|}{f_{h}^{E}(u_{h})(f(u) + f_{h}^{E}(u_{h}))} dx \\ &= \gamma \sum_{E \in \mathcal{T}_{h}} \left\{ \int_{E} |\nabla \delta_{h}| \frac{||\nabla u|^{2} - |\nabla \Pi_{E}^{\nabla} u_{h}|^{2}|}{f_{h}^{E}(u_{h})(f(u) + f_{h}^{E}(u_{h}))} dx \\ &+ \int_{E} |\nabla \delta_{h}| \frac{|E|^{-1}S^{E}((I - \Pi_{E}^{\nabla})u_{h}, (I - \Pi_{E}^{\nabla})u_{h}))}{f_{h}^{E}(u_{h})(f(u) + f_{h}^{E}(u_{h}))} dx \right\} = C.I + C.II \end{split}$$

As  $f_h^E(u_h) \ge |\nabla \Pi_E^{\nabla} u_h|$ , we can bound

$$C.I = \gamma \sum_{E \in \mathcal{T}_h} \int_E |\nabla \delta_h| \frac{\left| |\nabla u|^2 - |\nabla \Pi_E^{\nabla} u_h|^2 \right|}{f_h^E(u_h)(f(u) + f_h^E(u_h))} dx$$
  
$$\leq \gamma \sum_{E \in \mathcal{T}_h} \int_E |\nabla \delta_h| \frac{|\nabla (u - \Pi_E^{\nabla} u_h)|(|\nabla u| + |\nabla \Pi_E^{\nabla} u_h|)}{f_h^E(u_h)(f(u) + f_h^E(u_h))} dx$$
  
$$\leq \gamma \sum_{E \in \mathcal{T}_h} \int_E |\nabla \delta_h| \frac{|\nabla (u - \Pi_E^{\nabla} u_h)|}{f_h^E(u_h)} dx.$$

Now, employing the Cauchy-Schwarz inequality and noticing that  $f_h^E(u_h) \ge 1$ , we have the following

$$C.I \lesssim \gamma \left( \sum_{E \in \mathcal{T}_h} \int_E \frac{|\nabla \delta_h|^2}{f_h^E(u_h)} dx \right)^{1/2} \left\{ \left( \sum_{E \in \mathcal{T}_h} \int_E \frac{|\nabla \delta_h|^2}{f_h^E(u_h)} dx \right)^{1/2} + |u - u_I|_{1,\Omega} + |u_h - \Pi_E^{\nabla} u_h|_{1,h} \right\}$$
  
$$\leq \gamma \left( \sum_{E \in \mathcal{T}_h} \int_E \frac{|\nabla \delta_h|^2}{f_h^E(u_h)} dx \right)^{1/2} \left\{ \left( \sum_{E \in \mathcal{T}_h} \int_E \frac{|\nabla \delta_h|^2}{f_h^E(u_h)} dx \right)^{1/2} + |u - u_I|_{1,\Omega} + C(u_h)h \right\}, \quad (19)$$

where we used the stability property (13) and the definition of the constant  $C(u_h)$ . On the other hand, as  $f_h^E(u_h) > 1$  clearly implies  $[f_h^E(u_h)]^2 \ge [f_h^E(u_h)]^{3/2}$ , we have

$$C.II \leq \gamma \sum_{E \in \mathcal{T}_{h}} \int_{E} \frac{|\nabla \delta_{h}|}{2[f_{h}^{E}(u_{h})]^{1/2}} \frac{|E|^{-1}S^{E}((I - \Pi_{E}^{\nabla})u_{h}, (I - \Pi_{E}^{\nabla})u_{h}))}{f_{h}^{E}(u_{h})} dx$$

$$\leq \gamma \sum_{E \in \mathcal{T}_{h}} \int_{E} \frac{|\nabla \delta_{h}|}{2[f_{h}^{E}(u_{h})]^{1/2}} |E|^{-1/2} (S^{E}((I - \Pi_{E}^{\nabla})u_{h}, (I - \Pi_{E}^{\nabla})u_{h})))^{1/2} dx$$

$$\leq \gamma \left(\sum_{E \in \mathcal{T}_{h}} \int_{E} \frac{|\nabla \delta_{h}|^{2}}{f_{h}^{E}(u_{h})}\right)^{1/2} C(u_{h})h, \qquad (20)$$

where we used  $f_h^E(u_h) \ge |E|^{-1/2} (S^E((I - \Pi_E^{\nabla})u_h, (I - \Pi_E^{\nabla})u_h)))^{1/2}$  and employed the Cauchy-Schwarz inequality once again. Setting

$$T = \sum_{E \in \mathcal{T}_h} \int_E \frac{|\nabla \delta_h|^2}{f_h^E(u_h)} dx$$

and plugging the above inequalities for A, B, C into (14) we obtain

$$T \lesssim T^{\frac{1}{2}}(|u - u_{\pi}|_{1,h} + |u - u_{I}|_{1,\Omega}) + T^{\frac{1}{2}}|u - u_{\pi}|_{1,h} + \gamma T^{\frac{1}{2}}\left(T^{\frac{1}{2}} + |u - u_{I}|_{1,\Omega} + 2C(u_{h})h\right).$$

Noticing that  $\gamma < 1$  we get

$$T^{1/2} \lesssim \frac{1}{1-\gamma} (|u-u_{\pi}|_{1,h} + |u-u_{I}|_{1} + C(u_{h})h), \qquad (21)$$

which, using standard error estimates, implies  $T^{1/2} \leq (1 + C(u_h))h$ .

Finally, we prove (ii). In particular, from (i) we have

$$\left(\int_E \frac{|\nabla \delta_h|^2}{f_h^E(u_h)} dx\right)^{1/2} \lesssim (1 + C(u_h))h$$

for any  $E \in \mathcal{T}_h$ , which implies

$$\left(\int_{E} \frac{|\nabla u_{h}|^{2}}{f_{h}^{E}(u_{h})} dx\right)^{1/2} \lesssim \left(\int_{E} \frac{|\nabla \delta_{h}|^{2}}{f_{h}^{E}(u_{h})} dx\right)^{1/2} + \left(\int_{E} \frac{|\nabla u_{I}|^{2}}{f_{h}^{E}(u_{h})} dx\right)^{1/2} \\ \lesssim (1 + C(u_{h}))h + |u|_{W^{1,\infty}} \left(\int_{E} dx\right)^{1/2} \\ \lesssim (1 + C(u_{h}))h, \qquad (22)$$

where we employed the fact that  $f_h^E(u_h) \ge 1$  on each E, the  $H^1$ -stability of the interpolation operator  $(\cdot)_I$  and  $|E| \simeq h^2$ .

On the other hand, using the fact that  $f_h^E(u_h)$  is constant on each E and employing the  $H^1$ -orthogonality property of the elliptic projector  $\Pi_E^{\nabla}$  we have

$$\int_{E} \frac{|\nabla u_{h}|^{2}}{f_{h}^{E}(u_{h})} dx = \int_{E} \frac{|\nabla \Pi_{E}^{\nabla} u_{h}|^{2}}{f_{h}^{E}(u_{h})} dx + \int_{E} \frac{|\nabla (I - \Pi_{E}^{\nabla}) u_{h}|^{2}}{f_{h}^{E}(u_{h})} dx$$
$$\gtrsim \int_{E} \frac{|\nabla \Pi_{E}^{\nabla} u_{h}|^{2}}{f_{h}^{E}(u_{h})} dx + \frac{S^{E}((I - \Pi_{E}^{\nabla}) u_{h}, (I - \Pi_{E}^{\nabla}) u_{h})}{f_{h}^{E}(u_{h})}, (23)$$

where in the last step we employed (10). Combining (22) and (23), and observing that  $\Pi_E^{\nabla} u_h$  and  $S^E((I - \Pi_E^{\nabla})u_h, (I - \Pi_E^{\nabla})u_h)$  are both constant on E yield

$$\int_{E} \frac{|\nabla \Pi_{E}^{\nabla} u_{h}|^{2} + |E|^{-1} S^{E}((I - \Pi_{E}^{\nabla}) u_{h}, (I - \Pi_{E}^{\nabla}) u_{h})}{f_{h}^{E}(u_{h})} dx \lesssim (1 + C(u_{h}))^{2} h^{2},$$

and thus

$$\frac{|\nabla \Pi_E^{\nabla} u_h|^2 + |E|^{-1} S^E((I - \Pi_E^{\nabla}) u_h, (I - \Pi_E^{\nabla}) u_h)}{f_h^E(u_h)} \lesssim (1 + C(u_h))^2,$$

which, recalling the definition of  $f_h^E(u_h)$ , implies

$$|\nabla \Pi_E^{\nabla} u_h|^2 + |E|^{-1} S^E((I - \Pi_E^{\nabla}) u_h, (I - \Pi_E^{\nabla}) u_h) \lesssim (1 + C(u_h))^4.$$

This yields (ii). By combining (i) and (ii) with (12) we finally obtain the thesis.  $\hfill\square$ 

**Remark 3.3.** Observe that, while (11) is not properly an *a priori* estimate on the error, as the quantity  $C(u_h)$  on the right hand side depends on the discrete solution and, consequently on *h*, such a quantity can be computed *a posteriori*, allowing us to check whether it remains bounded, thus providing a useful bound. Observe also that such a quantity is obtained by combining local contributions, so that, should it be too big, its distribution might (heuristically) provide some information on how to refine the mesh in order to obtain a better solution.

## 4 Numerical Experiments

The discrete VE problem (5) is solved using a classical fixed point algorithm, i.e. iterate on k the following: given  $u_h^k \in V_h^{\varphi}$ , find  $u_h^{k+1} \in V_h^{\varphi}$  such that

$$A_h(u_h^k; u_h^{k+1}, v_h) = 0 \qquad \forall v_h \in V_h^0 \quad (linearized \ problem).$$

Fixed point iterations are stopped as soon as  $||u_h^{k+1} - u_h^k||_{\infty}/||u_h^k||_{\infty}$  is less than a prescribed tolerance  $tol = 10^{-9}$ , whereas at each iteration, the discrete linear system is solved using a direct solver.

To assess the convergence properties of our Virtual Element discretization, we introduce the following error quantities:

$$e_{H^1} = \frac{||\nabla u - \Pi_0^0 \nabla u_h||_{L^2(\Omega)}}{||\nabla u||_{L^2(\Omega)}}, \qquad e_{L^2} = \frac{||u - \Pi_1^0 u_h||_{L^2(\Omega)}}{||u||_{L^2(\Omega)}},$$

where  $\Pi_k^0$  is the  $L^2$ -projection onto the space of polynomials of degree k, k = 0, 1. The exact solution u is evaluated analytically, whenever possible. Otherwise, it is approximated by the solution  $u_h^{\text{FEM}}$  computed with the finite element method on a very fine grid of  $\Omega$ . Estimated convergence rates (ecr) are computed with respect to the total number of degrees of freedom N, under the assumption  $N \approx O(h^{-2})$ . All the numerical experiments are performed on Voronoi meshes that are either uniform or random, see Figure 1. For each mesh, we collect the following informations (see tables below):

- the maximum diameter over all the elements of the mesh (h);
- the number of degrees of freedom (N);




Figure 1: Example of the meshes used in the numerical tests.

- the number of fixed-point iterations required to reach convergence (It);
- the computed errors  $e_{H^1}$  and  $e_{L^2}$  measured in the  $H^1$  and  $L^2$  norms, respectively, and the corresponding estimated convergence rates (ecr);
- the constant  $C(u_h)$  defined in Theorem 3.1, computed by using either the actual diameter h (see the column named  $C_1$ ) or  $1/\sqrt{N} \approx h$  (see the column named  $C_2$ ).

#### 4.1 Test 1

Here we consider a test problem originally proposed by Concus [14] that provided the following analytic solution to the minimal surface problem on the square  $\Omega = (0.25, 0.75) \times (0.25, 0.75)$ :

$$u(x,y) = \sqrt{\cosh^2(y) - x^2}.$$

Note that  $u \in H^2(\Omega) \cap W^{1,\infty}(\Omega)$ . An example of computed solution on a coarse mesh is shown in Figure 2. Experiments are performed on uniform (Table 1) and random Voronoi meshes (Table 2). The assumption  $C(u_h) \leq 1$  is verified and the rate of convergence in the  $H^1$ -norm is in agreement with Theorem 3.1. Moreover, the reported rate of convergence in the  $L^2$ -norm seems to be 2.

#### 4.2 Test 2

Here we consider another test problem for which an analytic solution is known [18]. Let us consider the following convex domain

$$\Omega = \left\{ \mathbf{x} = (x, y) \in \mathbb{R}^2 \mid \|\mathbf{x}\|_2 < 4 \cap x > 1 \right\}.$$

An explicit example of minimal surface on  $\Omega$  is given by

$$u(x,y) = a \log\left(\frac{b + \sqrt{b^2 - a^2}}{r + \sqrt{r^2 - a^2}}\right),$$

where we take a = 0.75, b = 4 and  $r = \sqrt{x^2 + y^2}$ . Note that  $u \in H^2(\Omega) \cap W^{1,\infty}(\Omega)$ . This minimal surface is also known as *catenoid*. A typical solution

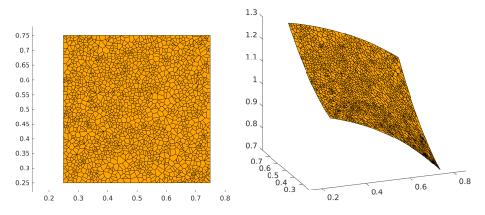


Figure 2: Example 4.1: example of the computational mesh (left) and corresponding computed solution (right).

Table 1: Example 4.1: computed errors and estimated convergence rates (uniform Voronoi meshes).

-

Mesh	h	N	It	$e_{H^1}$	ecr	$e_{L^2}$	ecr	$C_1$	$C_2$
u-concus <sub>1</sub>	$1.82 \cdot 10^{-2}$	4082	17	$7.32 \cdot 10^{-3}$	-	$1.23 \cdot 10^{-5}$	-	0.13	0.16
u-concus <sub>2</sub>	$1.23 \cdot 10^{-2}$	8165	17	$5.14 \cdot 10^{-3}$	1.02	$6.18 \cdot 10^{-6}$	1.98	0.14	0.15
u-concus <sub>3</sub>	$8.47 \cdot 10^{-3}$	16323	17	$3.64 \cdot 10^{-3}$	0.99	$3.21 \cdot 10^{-6}$	1.89	0.15	0.16
u-concus <sub>4</sub>	$6.36 \cdot 10^{-3}$	32657	17	$2.56 \cdot 10^{-3}$	1.01	$1.52 \cdot 10^{-6}$	2.15	0.14	0.16
u-concus <sub>5</sub>	$4.51 \cdot 10^{-3}$	65293	17	$1.82 \cdot 10^{-3}$	0.99	$7.96 \cdot 10^{-7}$	1.87	0.14	0.16
u-concus <sub>6</sub>	$3.00 \cdot 10^{-3}$	130567	17	$1.28 \cdot 10^{-3}$	1.00	$4.04 \cdot 10^{-7}$	1.96	0.15	0.16
u-concus <sub>7</sub>	$2.24 \cdot 10^{-3}$	261206	17	$9.08 \cdot 10^{-4}$	1.00	$1.98 \cdot 10^{-7}$	2.06	0.14	0.16
$u\text{-}\mathrm{concus}_8$	$1.52 \cdot 10^{-3}$	522279	17	$6.42 \cdot 10^{-4}$	1.00	$9.94 \cdot 10^{-8}$	1.99	0.14	0.16

Table 2: Example 4.1: computed errors and estimated convergence rates (random Voronoi meshes).

Mesh	h	N	It	$e_{H^1}$	$\operatorname{ecr}$	$e_{L^2}$	$\operatorname{ecr}$	$C_1$	$C_2$
$\operatorname{concus}_1$	$3.41 \cdot 10^{-2}$	3716	17	$9.32 \cdot 10^{-3}$	-	$2.74 \cdot 10^{-5}$	-	0.09	0.19
$\operatorname{concus}_2$	$2.53 \cdot 10^{-2}$	7450	17	$6.41 \cdot 10^{-3}$	1.08	$1.11 \cdot 10^{-5}$	2.58	0.08	0.18
$\operatorname{concus}_3$	$1.72 \cdot 10^{-2}$	14693	17	$4.58 \cdot 10^{-3}$	0.99	$5.94 \cdot 10^{-6}$	1.85	0.09	0.19
$\mathrm{concus}_4$	$1.29 \cdot 10^{-2}$	29487	17	$3.22 \cdot 10^{-3}$	1.01	$3.04 \cdot 10^{-6}$	1.92	0.08	0.19
$\operatorname{concus}_5$	$9.16 \cdot 10^{-3}$	59011	17	$2.26 \cdot 10^{-3}$	1.02	$1.58 \cdot 10^{-6}$	1.89	0.08	0.18
$\operatorname{concus}_6$	$7.24 \cdot 10^{-3}$	118053	17	$1.60 \cdot 10^{-3}$	1.00	$7.45 \cdot 10^{-7}$	2.17	0.07	0.19
$\mathrm{concus}_7$	$4.92 \cdot 10^{-3}$	235898	17	$1.13 \cdot 10^{-3}$	1.00	$3.71 \cdot 10^{-7}$	2.02	0.08	0.19
$\operatorname{concus}_8$	$3.57 \cdot 10^{-3}$	472263	17	$8.01 \cdot 10^{-4}$	1.00	$1.84 \cdot 10^{-7}$	2.02	0.08	0.19

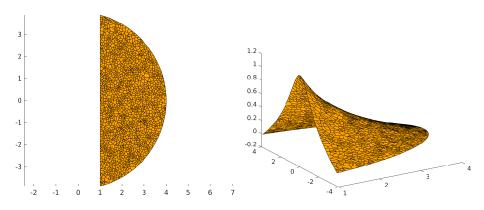


Figure 3: Example 4.2: example of the computational mesh (left) and corresponding computed solution (right).

Table 3: Example 4.2: computed errors and estimated convergence rates (uniform Voronoi meshes).

Mesh	h	N	It	$e_{H^1}$	ecr	$e_{L^2}$	ecr	$C_1$	$C_2$
u-sector <sub>1</sub>	$1.41 \cdot 10^{-1}$	4080	20	$2.57 \cdot 10^{-2}$	-	$3.75 \cdot 10^{-4}$	-	0.20	1.78
u-sector <sub>2</sub>	$1.03 \cdot 10^{-1}$	8158	21	$1.75 \cdot 10^{-2}$	1.11	$1.72 \cdot 10^{-4}$	2.25	0.19	1.74
u-sector <sub>3</sub>	$6.98 \cdot 10^{-2}$	16309	21	$1.26 \cdot 10^{-2}$	0.94	$8.94 \cdot 10^{-5}$	1.89	0.20	1.77
u-sector <sub>4</sub>	$5.18 \cdot 10^{-2}$	32640	22	$8.94 \cdot 10^{-3}$	1.00	$4.51 \cdot 10^{-5}$	1.97	0.19	1.76
u-sector <sub>5</sub>	$3.59 \cdot 10^{-2}$	65271	22	$6.38 \cdot 10^{-3}$	0.97	$2.29 \cdot 10^{-5}$	1.96	0.19	1.78
u-sector <sub>6</sub>	$2.56 \cdot 10^{-2}$	130572	23	$4.43 \cdot 10^{-3}$	1.05	$1.12 \cdot 10^{-5}$	2.08	0.19	1.74
u-sector <sub>7</sub>	$1.81 \cdot 10^{-2}$	261077	23	$3.14 \cdot 10^{-3}$	0.99	$5.58 \cdot 10^{-6}$	2.00	0.19	1.76
u-sector <sub>8</sub>	$1.30 \cdot 10^{-2}$	522210	23	$2.22 \cdot 10^{-3}$	1.01	$2.76 \cdot 10^{-6}$	2.03	0.19	1.76

on a coarse mesh is shown in Figure 3. Experiments are performed on uniform Voronoi meshes (Table 3) and random Voronoi meshes (Table 4). Again,  $C(u_h) \leq 1$  and the rate of convergence in the  $H^1$ -norm is in agreement with Theorem 3.1, whereas the computed rate of convergence in the  $L^2$ -norm seems to be 2.

#### 4.3 Test 3

Here we consider the so called Scherk's fifth surface [19] which is another minimal surface that can be expressed on  $\Omega = (-0.8, 0.8) \times (-0.8, 0.8)$  as follows

$$u(x, y) = \sin^{-1}(\sinh x \sinh y).$$

A typical solution on a coarse mesh is shown in Figure 4. Experiments are performed on uniform Voronoi meshes (Table 5) and random Voronoi meshes (Table 6). The assumption  $C(u_h) \leq 1$  is satisfied, and, as predicted by our

Mesh	h	N	It	$e_{H^1}$	ecr	$e_{L^2}$	ecr	$C_1$	$C_2$
$sector_1$	$2.78 \cdot 10^{-1}$	4198	19	$3.04 \cdot 10^{-2}$	-	$6.54 \cdot 10^{-4}$	-	0.12	2.18
$sector_2$	$2.26 \cdot 10^{-1}$	8330	19	$2.30 \cdot 10^{-2}$	0.81	$3.99 \cdot 10^{-4}$	1.44	0.11	2.27
$sector_3$	$1.48 \cdot 10^{-1}$	16588	21	$1.54 \cdot 10^{-2}$	1.18	$1.61 \cdot 10^{-4}$	2.64	0.11	2.18
$sector_4$	$1.07 \cdot 10^{-1}$	33080	22	$1.11 \cdot 10^{-2}$	0.95	$8.75 \cdot 10^{-5}$	1.76	0.11	2.22
$sector_5$	$7.99 \cdot 10^{-2}$	65973	22	$7.81 \cdot 10^{-3}$	1.01	$4.46 \cdot 10^{-5}$	1.95	0.11	2.23
$sector_6$	$5.48 \cdot 10^{-2}$	131673	23	$5.48 \cdot 10^{-3}$	1.03	$2.08 \cdot 10^{-5}$	2.21	0.11	2.21
$sector_7$	$4.04 \cdot 10^{-2}$	262975	23	$3.90 \cdot 10^{-3}$	0.98	$1.06 \cdot 10^{-5}$	1.96	0.11	2.25
$sector_8$	$2.85 \cdot 10^{-2}$	525468	23	$2.72 \cdot 10^{-3}$	1.03	$5.12 \cdot 10^{-6}$	2.09	0.11	2.23

Table 4: Example 4.2: computed errors and estimated convergence rates (random Voronoi meshes).

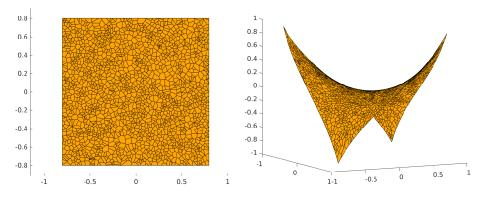


Figure 4: Example 4.3: example of the computational mesh (left) and corresponding computed solution (right).

theoretical analysis, we observe a linear convergence in the  $H^1$  norm. Moreover, second order convergence in the  $L^2$  norm is also observed.

#### 4.4 Test 4

The minimal surface problem (4) is solved on  $\Omega=(0,1)^2$  with the following boundary conditions

$$\begin{cases} \varphi = 0 & \text{on } y = 0 \text{ and } x = 0, \\ \varphi = x & \text{on } y = 1, \\ \varphi = y & \text{on } x = 1. \end{cases}$$

A typical solution on a coarse mesh is shown in Figure 5. We recall that by properly rotating and translating this minimal surface, it is possible to obtain the so-called Schwarz D surface (see Figure 6). Results on uniform and random Voronoi meshes are shown in Tables 7 and 8, respectively. The reference FEM

Mesh	h	N	It	$e_{H^1}$	$\operatorname{ecr}$	$e_{L^2}$	$\operatorname{ecr}$	$C_1$	$C_2$
u-scherk <sub>1</sub>	$5.85 \cdot 10^{-2}$	4079	25	$2.83 \cdot 10^{-2}$	-	$7.51 \cdot 10^{-4}$	-	0.55	2.05
$u-scherk_2$	$3.88 \cdot 10^{-2}$	8158	27	$1.97 \cdot 10^{-2}$	1.04	$3.57 \cdot 10^{-4}$	2.14	0.56	1.97
$u-scherk_3$	$2.79 \cdot 10^{-2}$	16323	29	$1.40 \cdot 10^{-2}$	0.99	$1.80 \cdot 10^{-4}$	1.97	0.55	1.96
$u-scherk_4$	$1.96 \cdot 10^{-2}$	32664	31	$9.79 \cdot 10^{-3}$	1.03	$8.67 \cdot 10^{-5}$	2.11	0.54	1.92
u-scherk <sub>5</sub>	$1.38 \cdot 10^{-2}$	65275	29	$6.99 \cdot 10^{-3}$	0.97	$4.50 \cdot 10^{-5}$	1.89	0.54	1.91
$u-scherk_6$	$1.01 \cdot 10^{-2}$	130555	30	$4.92 \cdot 10^{-3}$	1.01	$2.27 \cdot 10^{-5}$	1.98	0.52	1.89
$u-scherk_7$	$7.06 \cdot 10^{-3}$	261164	31	$3.48 \cdot 10^{-3}$	1.00	$1.12 \cdot 10^{-5}$	2.02	0.52	1.89
$u-scherk_8$	$5.04 \cdot 10^{-3}$	522210	30	$2.47 \cdot 10^{-3}$	0.99	$5.61 \cdot 10^{-6}$	2.00	0.52	1.88

Table 5: Example 4.3: computed errors and estimated convergence rates (uniform Voronoi meshes).

Table 6: Example 4.3: computed errors and estimated convergence rates (random Voronoi meshes).

Mesh	h	N	It	$e_{H^1}$	ecr	$e_{L^2}$	ecr	$C_1$	$C_2$
$\operatorname{scherk}_1$	$1.18 \cdot 10^{-1}$	4098	29	$3.54 \cdot 10^{-2}$	-	$1.45 \cdot 10^{-3}$	-	0.31	2.36
$\operatorname{scherk}_2$	$7.67 \cdot 10^{-2}$	8197	31	$2.44 \cdot 10^{-2}$	1.07	$6.57 \cdot 10^{-4}$	2.28	0.33	2.32
$\operatorname{scherk}_3$	$5.48 \cdot 10^{-2}$	16391	34	$1.76 \cdot 10^{-2}$	0.95	$3.76 \cdot 10^{-4}$	1.61	0.33	2.30
$\mathrm{scherk}_4$	$4.15 \cdot 10^{-2}$	32778	34	$1.25 \cdot 10^{-2}$		$1.73 \cdot 10^{-4}$	2.24	0.31	2.33
$\operatorname{scherk}_5$	$2.85 \cdot 10^{-2}$	65551	33	$8.77 \cdot 10^{-3}$		$8.59 \cdot 10^{-5}$	2.02	0.32	2.31
$\mathrm{scherk}_6$	$2.13 \cdot 10^{-2}$	131087	36	$6.22 \cdot 10^{-3}$	0.99	$4.45 \cdot 10^{-5}$	1.90	0.30	2.31
$\mathrm{scherk}_7$	$1.75 \cdot 10^{-2}$	262167	35	$4.35 \cdot 10^{-3}$	1.03	$2.10 \cdot 10^{-5}$	2.17	0.26	2.29
$\operatorname{scherk}_8$	$1.08 \cdot 10^{-2}$	524326	32	$3.10 \cdot 10^{-3}$	0.98	$1.08 \cdot 10^{-5}$	1.93	0.29	2.30

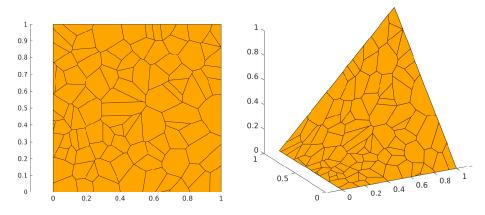


Figure 5: Example 4.4: example of the computational mesh (left) and corresponding computed solution (right).

Table 7: Example 4.4: computed errors and estimated convergence rates (uniform Voronoi meshes).

Mesh	h	N	It	$e_{H^1}$	ecr	$e_{L^2}$	ecr	$C_1$	$C_2$
u-square <sub>1</sub>	$3.40 \cdot 10^{-2}$	4077	22	$1.14 \cdot 10^{-2}$	-	$1.12 \cdot 10^{-4}$	-	0.23	0.50
u-square <sub>2</sub>	$2.70 \cdot 10^{-2}$	8155	22	$8.00 \cdot 10^{-3}$	1.02	$5.50 \cdot 10^{-5}$	2.05	0.20	0.49
u-square <sub>3</sub>	$1.74 \cdot 10^{-2}$	16325	22	$5.70 \cdot 10^{-3}$	0.98	$2.78 \cdot 10^{-5}$	1.97	0.22	0.49
u-square <sub>4</sub>	$1.21 \cdot 10^{-2}$	32636	22	$4.02 \cdot 10^{-3}$	1.00	$1.39 \cdot 10^{-5}$	2.01	0.23	0.49
u-square <sub>5</sub>	$8.70 \cdot 10^{-3}$	65297	22	$2.85 \cdot 10^{-3}$	1.00	$6.89 \cdot 10^{-6}$	2.02	0.22	0.49
u-square <sub>6</sub>	$6.11 \cdot 10^{-3}$	130532	22	$2.02 \cdot 10^{-3}$	0.99	$3.44 \cdot 10^{-6}$	2.00	0.22	0.49
u-square <sub>7</sub>	$4.47 \cdot 10^{-3}$	261135	22	$1.44 \cdot 10^{-3}$	0.98	$1.72 \cdot 10^{-6}$	2.00	0.21	0.49
$\mathrm{u}\text{-}\mathrm{square}_8$	$3.11 \cdot 10^{-3}$	522236	22	$1.03 \cdot 10^{-3}$	0.97	$8.60 \cdot 10^{-7}$	2.00	0.22	0.49

solution is computed on a Delaunay triangular mesh with 7767583 nodes and 15524627 triangles. Also in this case we observe  $C(u_h) \leq 1$ , a linear convergence in the  $H^1$  norm, and a quadratic convergence in the  $L^2$  norm.

#### 4.5 Test 5

Here we consider a minimal surface problem on the unit disk, where the boundary condition is  $\varphi(x, y) = x^2$ . A typical solution on a coarse mesh is shown in Figure 7. Results on uniform and random Voronoi meshes are shown in Tables 9 and 10, respectively. Again,  $C(u_h) \leq 1$  and we observe a linear convergence in the  $H^1$  norm. Moreover, second order convergence in the  $L^2$  norm is also observed.

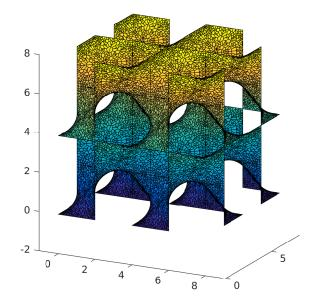


Figure 6: Example 4.4: representation of the Schwarz D surface obtained by rotating and translating the *patch* shown in Figure 5.

Mesh	h	N	It	$e_{H^1}$	ecr	$e_{L^2}$	ecr	$C_1$	$C_2$
$square_1$	$6.38 \cdot 10^{-2}$	5006	22	$1.28 \cdot 10^{-2}$	-	$1.71 \cdot 10^{-4}$	-	0.14	0.61
$square_2$	$4.34 \cdot 10^{-2}$	10008	22	$9.09 \cdot 10^{-3}$	0.99	$8.51 \cdot 10^{-5}$	2.02	0.14	0.62
$square_3$	$3.47 \cdot 10^{-2}$	20007	22	$6.38 \cdot 10^{-3}$	1.02	$4.19 \cdot 10^{-5}$	2.05	0.13	0.62
$square_4$	$2.41 \cdot 10^{-2}$	40011	22	$4.51 \cdot 10^{-3}$	1.00	$2.08 \cdot 10^{-5}$	2.02	0.13	0.61
$square_5$	$1.73 \cdot 10^{-2}$	80007	22	$3.21 \cdot 10^{-3}$	0.98	$1.06 \cdot 10^{-5}$	1.95	0.13	0.62
$square_6$	$1.14 \cdot 10^{-2}$	160028	22	$2.27 \cdot 10^{-3}$	1.00	$5.25 \cdot 10^{-6}$	2.03	0.14	0.62
$square_7$	$8.86 \cdot 10^{-3}$	320020	22	$1.61 \cdot 10^{-3}$	0.98	$2.63 \cdot 10^{-6}$	1.99	0.12	0.62
$square_8$	$6.25 \cdot 10^{-3}$	640035	22	$1.15 \cdot 10^{-3}$	0.98	$1.31 \cdot 10^{-6}$	2.01	0.12	0.62

Table 8: Example 4.4: computed errors and estimated convergence rates (random Voronoi meshes).

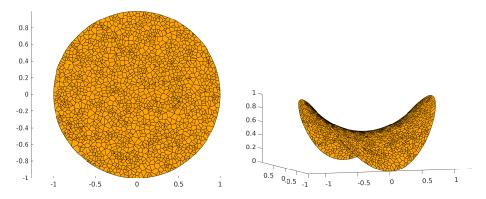


Figure 7: Example 4.5: example of the computational mesh (left) and corresponding computed solution (right).

Table 9: Example 4.5: computed errors and estimated convergence rates (uniform Voronoi meshes).

Mesh	h	N	It	$e_{H^1}$	ecr	$e_{L^2}$	ecr	$C_1$	$C_2$
u-circ <sub>1</sub>	$6.17 \cdot 10^{-2}$	4074	22	$2.49 \cdot 10^{-2}$	-	$2.18 \cdot 10^{-4}$	-	0.42	1.64
u-circ <sub>2</sub>	$4.25 \cdot 10^{-2}$	8166	22	$1.76 \cdot 10^{-2}$	1.00	$1.09 \cdot 10^{-4}$	2.00	0.43	1.64
u-circ <sub>3</sub>	$3.05 \cdot 10^{-2}$	16303	22	$1.24 \cdot 10^{-2}$	1.00	$5.40 \cdot 10^{-5}$	2.03	0.42	1.65
u-circ <sub>4</sub>	$2.16 \cdot 10^{-2}$	32619	22	$8.80 \cdot 10^{-3}$	1.00	$2.69 \cdot 10^{-5}$	2.01	0.42	1.63
u-circ <sub>5</sub>	$1.51 \cdot 10^{-2}$	65275	23	$6.23 \cdot 10^{-3}$	0.99	$1.35 \cdot 10^{-5}$	1.99	0.43	1.64
u-circ <sub>6</sub>	$1.06 \cdot 10^{-2}$	130546	23	$4.43 \cdot 10^{-3}$	0.99	$6.72 \cdot 10^{-6}$	2.01	0.43	1.64
u-circ <sub>7</sub>	$7.73 \cdot 10^{-3}$	261069	23	$3.16 \cdot 10^{-3}$	0.97	$3.35 \cdot 10^{-6}$	2.00	0.41	1.64
$\mathrm{u} ext{-}\mathrm{circ}_8$	$5.46 \cdot 10^{-3}$	522188	23	$2.27 \cdot 10^{-3}$	0.95	$1.68 \cdot 10^{-6}$	2.00	0.41	1.64

Table 10: Example 4.5: computed errors and estimated convergence rates (random Voronoi meshes).

Mesh	h	N	It	$e_{H^1}$	ecr	$e_{L^2}$	ecr	$C_1$	$C_2$
$\operatorname{circ}_1$	$1.21 \cdot 10^{-1}$	4238	21	$3.11 \cdot 10^{-2}$	-	$4.28 \cdot 10^{-4}$	-	0.27	2.13
$\operatorname{circ}_2$	$8.72 \cdot 10^{-2}$	8398	22	$2.19 \cdot 10^{-2}$	1.03	$2.05 \cdot 10^{-4}$	2.15	0.26	2.11
$\operatorname{circ}_3$	$6.23 \cdot 10^{-2}$	16662	22	$1.55 \cdot 10^{-2}$	1.01	$1.02 \cdot 10^{-4}$	2.03	0.26	2.10
$\operatorname{circ}_4$	$4.55 \cdot 10^{-2}$	33175	22	$1.09 \cdot 10^{-2}$	1.00	$5.07 \cdot 10^{-5}$	2.04	0.25	2.10
$\operatorname{circ}_5$	$3.38 \cdot 10^{-2}$	66096	23	$7.74 \cdot 10^{-3}$	1.00	$2.54 \cdot 10^{-5}$	2.00	0.24	2.08
$\operatorname{circ}_6$	$2.42 \cdot 10^{-2}$	131883	23	$5.48 \cdot 10^{-3}$	1.00	$1.26 \cdot 10^{-5}$	2.03	0.24	2.08
$\operatorname{circ}_7$	$1.80 \cdot 10^{-2}$	263268	23	$3.90 \cdot 10^{-3}$	0.98	$6.31 \cdot 10^{-6}$	2.01	0.22	2.08
$\operatorname{circ}_8$	$1.20 \cdot 10^{-2}$	525901	23	$2.78 \cdot 10^{-3}$	0.97	$3.12 \cdot 10^{-6}$	2.03	0.24	2.08

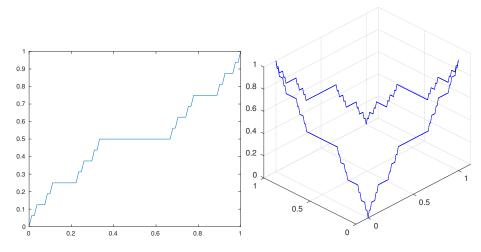


Figure 8: Example 4.6: fourth iterate of a sequence of function converging to the Cantor function on [0, 1] (left) which is used as as boundary condition for Example 4.6 (right).

#### 4.6 Test 6

In the last example, the minimal surface problem is again solved on  $\Omega = (0, 1)^2$ . As Dirichlet boundary conditions, we require the solution to match proper reflections of the fourth iterate of a sequence of functions converging to the Cantor function (see Figure 8). Note that the exact solution does not satisfy the regularity assumptions of Theorem 3.1. A typical solution on a coarse mesh is shown in Figure 9. Results on uniform and random Voronoi meshes are shown in Tables 11 and 12, respectively. The reference FEM solution is computed on a Delaunay triangular mesh with 7768041 nodes and 15525051 triangles. Such mesh is constructed in order to have all the nodes where the Dirichlet data is just continuous as boundary nodes. Observe that the assumption  $C(u_h) \leq 1$ does not hold in this case. This example shows that a lack of regularity in the boundary data may severely affect the convergence properties of the method.

## 5 Conclusions

We presented the lowest order Virtual Element discretization of a minimal surface problem. Optimal error estimate in the  $H^1$ -norm has been derived and several numerical tests assessing the validity of the theoretical results have been presented. Moreover, the convergence properties in the  $L^2$ -norm has been numerically investigated.

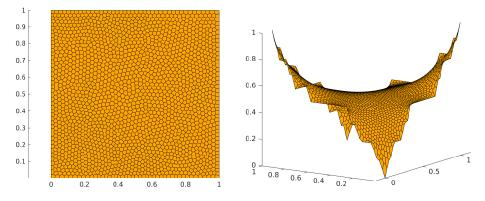


Figure 9: Example 4.6: example of the computational mesh (left) and corresponding computed solution (right).

Table 11: Example 4.6: computed errors and estimated convergence rates (uniform Voronoi meshes).

Mesh	h	N	It	$e_{H^1}$	ecr	$e_{L^2}$	ecr	$C_1$	$C_2$
u-square <sub>1</sub>	$3.40 \cdot 10^{-2}$	4077	31	$4.61 \cdot 10^{-1}$	-	$3.01 \cdot 10^{-2}$	-	3.37	7.33
u-square <sub>2</sub>	$2.70 \cdot 10^{-2}$	8155	45	$4.19 \cdot 10^{-1}$	0.27	$2.42 \cdot 10^{-2}$	0.64	3.98	9.71
u-square <sub>3</sub>	$1.74 \cdot 10^{-2}$	16325	45	$3.90 \cdot 10^{-1}$	0.21	$2.11 \cdot 10^{-2}$	0.38	6.55	14.57
u-square <sub>4</sub>	$1.21 \cdot 10^{-2}$	32636	46	$2.83 \cdot 10^{-1}$	0.93	$4.37 \cdot 10^{-3}$	4.55	7.86	17.20
u-square <sub>5</sub>	$8.70 \cdot 10^{-3}$	65297	59	$3.42 \cdot 10^{-1}$	-0.55	$1.28 \cdot 10^{-2}$		9.12	20.26
u-square <sub>6</sub>	$6.11 \cdot 10^{-3}$	130532	67	$3.68 \cdot 10^{-1}$	-0.21	$1.36 \cdot 10^{-2}$	-0.18	10.45	23.07
u-square <sub>7</sub>	$4.47 \cdot 10^{-3}$	261135	84	$2.70 \cdot 10^{-1}$	0.90	$6.28 \cdot 10^{-3}$	2.24	11.19	25.58
u-square <sub>8</sub>	$3.11 \cdot 10^{-3}$	522236	100	$3.08 \cdot 10^{-1}$	-0.38	$7.09 \cdot 10^{-3}$	-0.35	12.48	28.08

Table 12: Example 4.6: computed errors and estimated convergence rates (random Voronoi meshes).

Mesh	h	N	It	$e_{H^1}$	ecr	$e_{L^2}$	$\operatorname{ecr}$	$C_1$	$C_2$
$square_1$	$6.38 \cdot 10^{-2}$	5006	44	$5.38 \cdot 10^{-1}$	-	$3.32 \cdot 10^{-2}$	-	2.54	11.47
$square_2$	$4.34 \cdot 10^{-2}$	10008	50	$5.37 \cdot 10^{-1}$	0.00	$3.10 \cdot 10^{-2}$	0.19	4.02	17.49
$square_3$	$3.47 \cdot 10^{-2}$	20007	54	$5.74 \cdot 10^{-1}$	-0.19	$5.02 \cdot 10^{-2}$	-1.39	3.81	18.71
$square_4$	$2.41 \cdot 10^{-2}$	40011	57	$3.93 \cdot 10^{-1}$	1.09	$8.67 \cdot 10^{-3}$	5.07	5.21	25.08
$square_5$	$1.73 \cdot 10^{-2}$	80007	70	$4.38 \cdot 10^{-1}$	-0.31	$1.38 \cdot 10^{-2}$	-1.34	6.14	29.99
$square_6$	$1.14 \cdot 10^{-2}$	160028	85	$4.53 \cdot 10^{-1}$	-0.10	$2.12 \cdot 10^{-2}$	-1.23	8.81	40.18
$square_7$	$8.86 \cdot 10^{-3}$	320020	97	$3.13 \cdot 10^{-1}$	1.07	$7.97 \cdot 10^{-3}$	2.82	8.73	43.77
$\operatorname{square}_8$	$6.25 \cdot 10^{-3}$	640035	113	$3.07 \cdot 10^{-1}$	0.05	$6.11 \cdot 10^{-3}$	0.77	10.18	50.90

### Acknowledgments

The authors are members of the INdAM Research group GNCS and this work is partially funded by INDAM-GNCS. P.F.A. and M.V. acknowledge the financial support of MIUR though the PRIN grant n. 201744KLJL.

## References

- D. Adak, E. Natarajan, and S. Kumar. Convergence analysis of virtual element methods for semilinear parabolic problems on polygonal meshes. *Numer. Methods Partial Differential Equations*, 35(1):222–245, 2019.
- [2] D. Adak, E. Natarajan, and S. Kumar. Virtual element method for semilinear hyperbolic problems on polygonal meshes. Int. J. Comput. Math., 96(5):971–991, 2019.
- [3] D. Adak, S. Natarajan, and E. Natarajan. Virtual element method for semilinear elliptic problems on polygonal meshes. *Appl. Numer. Math.*, 145:175–187, 2019.
- [4] P. F. Antonietti, L. Beirão da Veiga, S. Scacchi, and M. Verani. A C<sup>1</sup> Virtual Element Method for the Cahn–Hilliard equation with polygonal meshes. SIAM J. Numer. Anal., 54(1):34–56, 2016.
- [5] E. Artioli, L. Beirão da Veiga, C. Lovadina, and E. Sacco. Arbitrary order 2D virtual elements for polygonal meshes: part II, inelastic problem. *Comput. Mech.*, 60(4):643–657, 2017.
- [6] L. Beirão da Veiga and A. Ern. Preface [Special issue—Polyhedral discretization for PDE]. ESAIM Math. Model. Numer. Anal., 50(3):633–634, 2016.
- [7] L. Beirão da Veiga, C. Lovadina, and D. Mora. A virtual element method for elastic and inelastic problems on polytope meshes. *Comput. Methods Appl. Mech. Engrg.*, 295:327–346, 2015.
- [8] L. Beirão da Veiga, C. Lovadina, and A. Russo. Stability analysis for the virtual element method. *Math. Models Methods Appl. Sci.*, 27(13):2557– 2594, 2017.
- [9] L. Beirão da Veiga, C. Lovadina, and G. Vacca. Virtual elements for the Navier-Stokes problem on polygonal meshes. SIAM J. Numer. Anal., 56(3):1210–1242, 2018.
- [10] L. Beirão da Veiga, F. Brezzi, A. Cangiani, G. Manzini, L. Marini, and A. Russo. Basic principles of Virtual Element Methods. *Mathematical Models and Methods in Applied Sciences*, 23(01):199–214, 2013.

- [11] E. Cáceres, G. N. Gatica, and F. A. Sequeira. A mixed virtual element method for quasi-Newtonian Stokes flows. SIAM J. Numer. Anal., 56(1):317–343, 2018.
- [12] A. Cangiani, P. Chatzipantelidis, G. Diwan, and E. H. Georgoulis. Virtual element method for quasilinear elliptic problems. Technical report, arXiv:1707.01592, 2017.
- [13] P. G. Ciarlet. The finite element method for elliptic problems. North-Holland Publishing Co., Amsterdam-New York-Oxford, 1978. Studies in Mathematics and its Applications, Vol. 4.
- [14] P. Concus. Numerical solution of the minimal surface equation. Math. Comp., 21:340–350, 1967.
- [15] G. N. Gatica, M. Munar, and F. A. Sequeira. A mixed virtual element method for a nonlinear Brinkman model of porous media flow. *Calcolo*, 55(2):Art. 21, 36, 2018.
- [16] C. Johnson and V. Thomée. Error estimates for a finite element approximation of a minimal surface. *Math. Comp.*, 29:343–349, 1975.
- [17] X. Liu and Z. Chen. A virtual element method for the Cahn-Hilliard problem in mixed form. Appl. Math. Lett., 87:115–124, 2019.
- [18] J. C. C. Nitsche. On new results in the theory of minimal surfaces. Bull. Amer. Math. Soc., 71:195–270, 1965.
- [19] O. Trasdahl and E. M. Ronquist. High order numerical approximation of minimal surfaces. J. Comput. Phys., 230(12):4795–4810, 2011.
- [20] F. Wang and H. Wei. Virtual element methods for the obstacle problem. IMA J. Numer. Anal., 10.1093/imanum/dry055, 2018.