Article Kernel-Based Ensemble Learning in Python

Benjamin Guedj ^{1,‡}, Bhargav Srinivasa Desikan ^{2,‡}

- ¹ Inria and University College London; benjamin.guedj@inria.fr
- ² University of Chicago; bhargav@uchicago.edu
- * Correspondence: benjamin.guedj@inria.fr
- ‡ Both authors contributed equally to this work.

Abstract: We propose a new supervised learning algorithm, for classification and regression problems where two or more preliminary predictors are available. We introduce KernelCobra, a non-linear learning strategy for combining an arbitrary number of initial predictors. KernelCobra builds on the COBRA algorithm introduced by Biau *et al.* [1], which combined estimators based on a notion of proximity of predictions on the training data. While the COBRA algorithm used a binary threshold to declare which training data were close and to be used, we generalize this idea by using a kernel to better encapsulate the proximity information. Such a smoothing kernel provides more representative weights to each of the training points which are used to build the aggregate and final predictor, and KernelCobra systematically outperforms the COBRA algorithm. While COBRA is intended for regression, KernelCobra deals with classification and regression. KernelCobra is included as part of the open source Python package Pycobra (0.2.4 and onward), introduced by Guedj and Srinivasa Desikan [2]. Numerical experiments assess the performance (in terms of pure prediction and computational complexity) of KernelCobra on real-life and synthetic datasets.

Keywords: machine learning; python; ensemble learning ; kernels ; open source software

1. Introduction

In the fields of machine learning and statistical learning, ensemble methods consist in combining several estimators (or predictors) to create a new superior estimator. Ensemble methods (also known as aggregation in the statistical literature) have attracted a tremendous interest in recent years, and for a few problems are considered state-of-the-art techniques, as discussed by Bell and Koren [3]. There is a wide variety of ensemble algorithms (some of which are discussed in Dietterich [4], Giraud [5] and Shalev-Shwartz and Ben-David [6]), with a crushing majority devoted to linear or convex combinations.

In this paper we propose a non-linear way of combining estimators, adding to a streamline of works pioneered by Mojirsheibani [7]. Our method (KernelCobra) extends the COBRA (standing for COmBined Regression Alternative) algorithm introduced by Biau *et al.* [1]. The COBRA algorithm is motivated by the idea that non-linear, data-dependent techniques can provide flexibility not offered by existing (linear) ensemble methods. By using information of proximity between the training data and predictions on test data, training points are collected to perform the aggregate. The COBRA algorithm selects training points by checking if the proximity is less than a data dependant threshold ϵ , resulting in a binary decision (either keep the point or discard it). The KernelCobra algorithm we introduce in the present paper aims to smoothen this data point selection process by introducing a kernel-based method in assigning weights to various points in the collective. The only weights that points could take in the COBRA algorithm were 0 or 1, whereas our smoothed scheme will span real values between 0 and 1. We provide a python implementation of KernelCobra in the python package Pycobra, introduced and described by Guedj and

Srinivasa Desikan [2]. We assess on numerical experiments that KernelCobra consistently outperforms the original COBRA algorithm in a variety of situations.

The paper is organized as follows. Section 2 discusses related work and Section 3 introduces the ideas leading to KernelCobra. Section 4 presents the actual implementations of KernelCobra in the pycobra Python library. Section 5 illustrates the performance (both in prediction accuracy and computational complexity) on real-life and synthetic datasets, along with comparable aggregation techniques. Section 6 presents avenues for future work.

2. Related work

Our algorithm is inspired by the work of Biau *et al.* [1] which introduced the COBRA algorithm. COBRA itself is inspired by the seminal work by Mojirsheibani [7], where the idea of using consensus between machines to create an aggregate was first discussed. Our algorithm KernelCobra is a strict generalisation of COBRA.

In a work parallel to ours, the idea of using the distance between points in the output space is also explored by Fischer and Mougeot [8], where weights are assigned to points based on proximity of the prediction in the output space and the training data. However, the method employed (which we will now refer to as MixCobra) also uses the input data while constructing the aggregate. While it is true that more data-dependant information might improve the quality of the aggregate, we argue that in cases with high-dimensional input data, proximity between points will not add much useful information. Computing distance metrics in high dimensions is a computational challenge which, in our view, could undermine the statistical performance [see 9, for a discussion]. While using both input and output information might provide satisfactory results in lower dimensions, non-linear ensemble learning algorithms arguably perform particularly well in high dimensions as they are not affected by the dimension of the input space. This edge is lost in the MixCobra method.

KernelCobra overcomes this problem by only considering proximity of data points in the prediction space, allowing to perform faster calculations. This makes KernelCobra a promising candidate for high dimensional learning problems: as a matter of fact, KernelCobra is not affected at all by the curse of dimensionality, with the complexity only increasing with the number of preliminary estimators.

In a recent work, the original COBRA algorithm (as implemented by the pycobra Python library, see Guedj and Srinivasa Desikan [2]) has successfully been adapted by Guedj and Rengot [10] to perform image denoising. The authors report that the COBRA-based denoising algorithm outperforms significantly most state-of-the-art denoising algorithms on a benchmark dataset, calling for the broadcasting of non-linear ensemble methods in computer vision and image processing communities.

3. KernelCobra: a kernelized version of COBRA

Throughout this section, we assume that we are given a training sample $D_n = (\mathbf{X}_1, Y_1), \dots, (\mathbf{X}_n, Y_n)$ of i.i.d. copies of $(\mathbf{X}, Y) \in \mathbb{R}^d \times \mathbb{R}$ (with the notation $\mathbf{X} = (X_1, \dots, X_d)$). We assume that $\mathbb{E}Y^2 < \infty$. The space \mathbb{R}^d is equipped with the standard Euclidean metric. Our goal is to consistently estimate the regression function $r^*(\mathbf{x}) = \mathbb{E}[Y|\mathbf{X} = \mathbf{x}]$, for some new query point $\mathbf{x} \in \mathbb{R}^d$, using the data D_n .

To begin with, the original data set D_n is split into two data sequences $D_k = (\mathbf{X}_1, Y_1), \dots, (\mathbf{X}_k, Y_k)$ and $D_\ell = (\mathbf{X}_{k+1}, Y_{k+1}), \dots, (\mathbf{X}_n, Y_n)$, with $\ell = n - k \ge 1$. For ease of notation, the elements of D_ℓ are renamed $(\mathbf{X}_1, Y_1), \dots, (\mathbf{X}_l, Y_l)$, similar to the notation used by Biau *et al.* [1].

Now, suppose that we are given a collection of $M \ge 1$ competing estimators (referred to as machines from now on) $r_{k,1}, \ldots, r_{k,M}$ to estimate r^* . These preliminary machines are assumed to be generated using only the first sub-sample D_k . In all practical scenarios, machines can be any machine learning algorithm, from classical linear regression all the way up to a deep neural network, including naive Bayes, decision

trees, penalised regression, random forest, *k*-nearest neighbors, and so on. These machines have no restrictions in their nature: they can be parametric or nonparametric. The only condition is that each of these machines m = 1, ..., M is able to provide an estimation $r_{k,m}(\mathbf{x})$ of $r^*(\mathbf{x})$ on the basis of D_k alone. Let us stress here that the number of machines M is fixed.

As a gentle start, we now introduce a version of KernelCobra with the Euclidean distance d_{ε} and an exponential form of the weights – these will be eventually generalised.

Given the collection of basic machines $\mathbf{r}_k = (r_{k,1}, ..., r_{k,M})$, we define the aggregated estimator for any $\mathbf{x} \in \mathbb{R}^d$ as

$$T_n(\mathbf{r}_k(\mathbf{x})) = \sum_{i=1}^{\ell} W_{n,i}(x) Y_i,$$
(1)

where the random weights $W_{n,i}(\mathbf{x})$ are given by

$$W_{n,i}(\mathbf{x}) = \frac{\exp\left\{-\lambda \sum_{m=1}^{M} d_{\varepsilon}(r_{k,m}(\mathbf{X}_{i}), r_{k,m}(\mathbf{x}))\right\}}{\sum_{j=1}^{\ell} \exp\left\{-\lambda \sum_{m=1}^{M} d_{\varepsilon}(r_{k,m}(\mathbf{X}_{j}), r_{k,m}(\mathbf{x}))\right\}}.$$
(2)

The hyperparameter $\lambda > 0$ acts as a temperature parameter, to adjust the level of fit to data, and will be optimised in numerical experiments using cross-validation. Let us stress here that $d_{\varepsilon}(a, b)$ denotes the Euclidean distance between any two points $a, b \in \mathbb{R}$. In (2), this serves as a way to measure the proximity or coherence between predictions on training data and predictions made for the new query point, across all machines.

This form (2) is more smooth than the form introduced in the COBRA algorithm [1] and is reminiscent of exponetial weights. We call the aggregated estimator in (1) with weights defined in (2) KernelCobra.

A more generic form is given by

$$W_{n,i}(\mathbf{x}) = \frac{\sum_{m=1}^{M} K(r_{k,m}(\mathbf{X}_i), r_{k,m}(\mathbf{x}))}{\sum_{j=1}^{\ell} \sum_{m=1}^{M} K(r_{k,m}(\mathbf{X}_j), r_{k,m}(\mathbf{x}))},$$
(3)

where *K* denotes a kernel used to capture the proximity between predictions on training and query data, across machines. We call the aggregated estimator in (1) with weights defined in (3) general KernelCobra.

This is a generalisation of the initial COBRA weights which are given by Biau *et al.* [1, Eq. 2.1]

$$W_{n,i}(\mathbf{x}) = \frac{\mathbf{1}_{\bigcap_{m=1}^{M} \{ |r_{k,m}(\mathbf{X}_i) - r_{k,m}(\mathbf{x})| \le \epsilon \}}}{\sum_{j=1}^{\ell} \mathbf{1}_{\bigcap_{m=1}^{M} \{ |r_{k,m}(\mathbf{X}_j) - r_{k,m}(\mathbf{x})| \le \epsilon \}}},$$
(4)

where ϵ is a (possibly data-dependent) threshold parameter. It can be seen that rather than the bumpy behaviour of (4) (which can take values only in {0,1/*M*,2/*M*,...,1}), the version we propose in (2) and (3) take continuous values in (0,1), adding more flexibility. Rather than a threshold to keep or discard data point *i* in the weights, its influence is now always considered, by a measure of how preliminary machines predict outcomes for the new query point which are close to the predictions made for point *i*. In other words, a data point *i* will have more influence on the aggregated estimator (its weight will be higher) if machines predict similar outcome for *i* and the new query point. Let us stress here that KernelCobra, as the initial COBRA algorithm, aggregate machines in a non-linear way: the aggregated estimator in (1) is a weighted combination of *observed outputs* Y_i s, *not* of initial machines (which serve to build the weights). As such, it is fairly different from most aggregation schemes which form linear combinations of machines' outcomes. Note also that computing the weights defined in (2) and (3) involve elementary computations over *scalars* (each machine's prediction over the training sample and the new query point) rather than *d*-dimensional vectors. As highlighted above, both versions of KernelCobra avoid the curse of dimensionality.

General KernelCobra allows for the use of any kernel which might be preferred by practitioners – it is the generic version of our algorithm. In practice, we have found that the KernelCobra defined with weights in (2) provides interesting empirical results, and is more interpretable. We thus provide both versions as they express a trade-off between generality and ease of interpretation and use.

We now devote the remainder of this section to two interesting byproducts of our approach, to the unsupervised setting and for classification.

3.1. The unsupervised setting

As COBRA and KernelCobra are non-linear aggregation methods, the final estimator is a weighted combination of observed outputs Y_i s. We can turn our approach to a more classical linear aggregation scheme, to the notable point that none of the approach depends on Y_i s, therefore allowing to consider the unsupervised setting. This differs from classical linear or convex aggregation methods such as exponential weights: the weights depend on a measure of performance such as an empirical risk, which will involve Y_i s.

We can now throw away all Y_j s for $j = 1, ..., \ell$ and we propose the following estimator for any new query point $\mathbf{x} \in \mathbb{R}^d$:

$$T_n(\mathbf{r}_k(\mathbf{x})) = \sum_{i=1}^{\ell} W_{n,i}(\mathbf{x}) \sum_{m=1}^{M} r_{k,m}(\mathbf{X}_i) W_{n,m}.$$
 (5)

Our first set of weights $(W_{n,i}(\mathbf{x}))_{i=1}^{\ell}$ is given by (2) or (3), and serves to weight data points. Our second set of weights $(W_{n,m})_{m=1}^{M}$ used to aggregate the predictions of each machine, can be any sequence of weights summing up to 1, and serves to weight machines.

In other words, once the machines have been trained (either in a supervised setting using the outputs in subsample D_k , or in an unsupervised setting by discarding all outputs across the dataset D), the estimator defined in (5) no longer needs outputs from the second half of the dataset D_ℓ , therefore extending to semi-supervised and unsupervised settings, further illustrating the flexibility of our approach.

3.2. Classification

Non-linear aggregation of classifiers has been studied by Mojirsheibani [7], Mojirsheibani [11] (where a kernel is also used to smoothen the point selection process). The papers Mojirsheibani [12] and Balakrishnan and Mojirsheibani [13] focus on using the misclassification error to build the aggregate. We here provide a simple extension of our approach to classification.

For binary classification ($\mathcal{Y} = \{0, 1\}$), the combined classifier is given by

$$C_n(\mathbf{x}) = \begin{cases} 1, & \text{if } \sum_{i=1}^{\ell} Y_i W_{n,i}(\mathbf{x}) \ge \frac{1}{2}, \\ 0, & \text{otherwise.} \end{cases}$$
(6)

The weights can be chosen as (2) or (3).

We also provide a combined classifier for the multi-class setting: let us assume that \mathcal{Y} is a finite discrete set of classes,

$$C_n(\mathbf{x}) = \underset{k \in \mathcal{Y}}{\arg\max} \sum_{i=1}^{\ell} \mathbb{1}[Y_i = k] W_{n,i}(\mathbf{x})$$
(7)

To conclude this section, let us mention that Biau *et al.* [1, Theorem 2.1] proved that the combined estimator with weights chosen as in the initial COBRA algorithm (4) enjoys an oracle guarantee: the average quadratic loss of the estimator is upper bounded by the best (lowest) quadratic loss of the machines up to a remainder term of magnitude $O(\ell^{-\frac{2}{M+2}})$. This result is remarkable as it does not involve the ambient dimension *d* but rather the (fixed) number of machines *M*. We focus in the present paper on the introduction of KernelCobra and its variants, and its implementation in Python (detailed in the next section) – we leave for a future work the extension of Biau *et al.* [1]'s theoretical results.

4. Implementation

All new algorithms described in the present paper are implemented in the Python library pycobra (from version 0.2.4 and onward), we refer to Guedj and Srinivasa Desikan [2] for more details.

The python library pycobra can be installed via pip using the command pip install pycobra. The PyPi page for pycobra is https://pypi.org/project/pycobra/. The code for pycobra is open source and can be found on GitHub at https://github.com/bhargavvader/pycobra. The documentation for pycobra is hosted at https://modal.lille.inria.fr/pycobra/.

We describe the general KernelCobra algorithm in Algorithm 1.

Algorithm 1: General KernelCobra
Data: input vector X , Kernel, [Kernel Parameters], basic-machines, training-set-responses,
training-set
training-set is the set composed of all data_point and the responses.
training-set-responses is the set composed of the responses.
Result: prediction Y
weights = [];
weights is a list of size ℓ with each index mapping to information of proximity of a data point;
for machine j in basic-machines do
pred = basic-machines[j](X)
where basic-machines[j] (X) denotes the prediction made by machine j at point x;
for index, vector in training-set-responses do
weights[index] += Kernel(pred, basic-machines[j](vector));
end
end
weights = weights / sum(weights) ;
result = training-set-responses * weights ;

KernelCobra is implemented as part of the KernelCobra class in the pycobra package. The estimator is scikit-learn compatible (see Pedregosa *et al.* [14]), and works similarly to the other estimators provided in the pycobra package. The only hyperparameter accepted in creating the object is a random state object.

The pred method implements the algorithm described in Algorithm 1, and the predict method serves as a wrapper for the pred method to ensure it is scikit-learn compatible. It should be noted that the predict method can be customised to pass any user-defined kernel (along with parameters), as suggested by (3). The default behaviour of the predict method is set to use the weights defined in (2).

Similarly to the other estimators provided in pycobra, KernelCobra can be used with the Diagnostics and Visualisation classes, which are used for debugging and visualising the model. Since it abides the scikit-learn ecosystem, one can use either GridSearchCV or the Diagnostics class to tune the parameters for KernelCobra (such as the temperature parameter).

The default regression machines used for KernelCobra are the scikit-learn implementations of Lasso, Random Forest, Decision Trees and Ridge regression. This is merely an editorial choice to have the

algorithm up and ready immediately, but let us stress here that one can provide *any* own estimator using the load_machine method, with the only constraint being that it was trained on D_k , and that it has a valid predict method.

We also provide the pseudo-code for the variant of KernelCobra in semi-supervised or unsupervised settings defined by (5) (Algorithm 2), along with the variant for multi-class classification defined by (7) (Algorithm 3).

To conclude this section, let us mention that the complexity of all presented algorithms is $O(M\ell)$ as we loop over all data points in the subsample D_{ℓ} and over all machines.

5. Numerical Experiments

We have conducted numerical experiments to assess the merits of KernelCobra in terms of statistical performance, and computational cost. We compare pythonic implementations of KernelCobra, MixCobra, the original COBRA algorithm as implemented by pycobra, and the default scikit-learn machines used to create our aggregate.

We test our method on four synthetic data-sets and two real world data-sets, and report statistical accuracy and CPU-timing. The synthetic datasets are generated using scikit-learn's make-regression, make-friedman1 and make-sparse-uncorrelated functions. The two real world datasets are the Boston Housing dataset, and the Diabetes dataset.

Table 1 wraps up our results for statistical accuracy and establishes KernelCobra as a promising new kernel-based ensemble learning algorithm. Figure 1 compares the computational cost of the original COBRA, MixCobra and KernelCobra. As both COBRA and KernelCobra drop the input data, they do not suffer from an increase of data dimensionality and significantly outperform MixCobra.

The pycobra package also offers a visualisation suite which gives QQ-plots, boxplots of errors, and comparison between the predictions of machines and the aggregate along with the true values. We report a sample of those outputs in Figure 2.

Algorithm 3: KernelCobra for classification						
Data: input vector X, basic-machines, training-set-responses, training-set						
machine-predictions						
# training-set is the set composed of all data_point and the responses.						
# training-set-responses is the set composed of the responses.						
<pre># machine-predictions is the dictionary mapping the constituent machines and their predictions</pre>						
on the training-set						
Result: prediction Y						
<pre>machine-set = [];</pre>						
# machine-set is a dictionary which stores the label predicted for each point in the training set;						
for machine j in basic-machines do						
pred = basic-machines[j](X)						
# where basic-machines[j] (X) denotes the prediction made by machine j at point X;						
for index in training-set-responses do						
if <i>machine-predictions[machine][index]</i> == <i>pred</i> then						
add index to machine-set[machine]						
end						
end						
end						
return the majority vote on machine-set, as defined by (7);						

Last but not least, we provide a sample of decision boundaries for the classification variant of KernelCobra on three datasets, in Figure 3, Figure 4 and Figure 5. These three datasets are scikit-learn generic datasets for classification - linearly-separable, make-moons, make-circles. The nature of these datasets provide us a way to visualise how ClassifierCobra classifies with regard to the default classifiers used.

Some notes about the nature of the experiments and the performance. KernelCobra is the best performing machine for 4 out of 6 datasets. These values are achieved using an optimally derived bandwidth parameter for that dataset. This is calculated using the optimal-kernelbandwidth function in the Diagnostics class of the pycobra package. The default bandwidth values do not perform as well, and if we further fine tune the bandwidth value, we would get potentially better results. MixCobra has similar tunable parameters which affect its performance, but takes significantly longer, as there are 3 parameters to tune. We use the default range of parameters to test before choosing optimal parameters for both KernelCobra and MixCobra in the results displayed.

When considering both the CPU timing to find optimal parameters and the statistical performance, KernelCobra outperforms the initial COBRA algorithm.

6. Conclusion and future work

We have introduced a generalisation of the COBRA algorithm from Biau *et al.* [1] which can be used for classification and regression (either supervised, semi-supervised and unsupervised). Our approach, called KernelCobra delivers a kernel-based ensemble learning algorithm which is versatile, computationally cheap and flexible. All variants of KernelCobra ship as part of the pycobra Python library introduced by Guedj and Srinivasa Desikan [2] (from version 0.2.4), and are designed to be used in a scikit-learn environment. We will conduct in future work a theoretical analysis of the kernelised COBRA algorithm to complete the theory provided by Biau *et al.* [1].

Author Contributions: Both authors contributed equally to this work.

	Gaussian	Sparse	Diabetes	Boston	Linear	Friedman
random-forest	12266.640297	3.35474	2924.12121	18.47003	0.116743	5.862687
	(1386.2011)	(0.3062)	(415.4779)	(4.0244)	(0.0142)	(0.706)
ridge	491.466644	1.23882	2058.08145	13.907375	0.165907	6.631595
	(201.110142)	(0.0311)	(127.6948)	(2.2957)	(0.0101)	(0.2399)
svm	1699.722724	1.129673	8984.301249	74.682848	0.178525	7.099232
	(441.8619)	(0.0421)	(236.8372)	(114.9571)	(0.0155)	(0.3586)
tree	22324.209936	6.304297	5795.58075	32.505575	0.185554	11.136161
	(3309.8819)	(0.9771)	(1251.3533)	(14.2624)	(0.0246)	(1.73)
Cobra	1606.830549	1.951787	2506.113231	16.590891	0.12352	5.681025
	(651.2418)	(0.5274)	(440.1539)	(8.0838)	(0.0109)	(1.3613)
KernelCobra	488.141132	1.11758	2238.88967	12.789762	0.113702	4.844789
	(189.9921)	(0.1324)	(1046.0271)	(9.3802)	(0.0089)	(0.5911)
MixCobra	683.645028	1.419663	2762.95792	16.228564	0.104243	5.068543
	(196.7856)	(0.1292)	(512.6755)	(12.7125)	(0.0104)	(0.6058)

Table 1. For each estimator (first column) and each dataset (first row), we report the mean RMSE (along with standard deviation) over 100 independent runs. Bold numbers indicate the best method for each dataset.

Funding: A substantial fraction of this work has been carried out while both authors were affiliated to Inria, Lille - Nord Europe research centre, Modal project-team.

Conflicts of Interest: The authors declare no conflict of interest.

References

- 1. Biau, G.; Fischer, A.; Guedj, B.; Malley, J.D. COBRA: A combined regression strategy. *Journal of Multivariate Analysis* **2016**, 146, 18–28.
- 2. Guedj, B.; Srinivasa Desikan, B. Pycobra: A Python Toolbox for Ensemble Learning and Visualisation. *Journal of Machine Learning Research* **2018**, *18*, 1–5.
- 3. Bell, R.M.; Koren, Y. Lessons from the Netflix prize challenge. *ACM SIGKDD Explorations Newsletter* 2007, 9, 75–79.
- 4. Dietterich, T.G. Ensemble methods in machine learning. International workshop on multiple classifier systems. Springer, 2000, pp. 1–15.
- 5. Giraud, C. Introduction to high-dimensional statistics; Chapman and Hall/CRC, 2014.
- 6. Shalev-Shwartz, S.; Ben-David, S. *Understanding machine learning: From theory to algorithms*; Cambridge university press, 2014.
- 7. Mojirsheibani, M. Combining classifiers via discretization. *Journal of the American Statistical Association* **1999**, 94, 600–609.
- 8. Fischer, A.; Mougeot, M. Aggregation using input–output trade-off. *Journal of Statistical Planning and Inference* **2019**, 200, 1–19.
- 9. Steinbach, M.; Ertöz, L.; Kumar, V. The challenges of clustering high dimensional data. In *New directions in statistical physics*; Springer, 2004; pp. 273–309.
- 10. Guedj, B.; Rengot, J. Non-linear aggregation of filters to improve image denoising. To appear at Computing Conference 2020, 2019. arXiv preprint arXiv:1904.00865.
- 11. Mojirsheibani, M. A kernel-based combined classification rule. *Statistics & probability letters* **2000**, *48*, 411–419.
- 12. Mojirsheibani, M. An almost surely optimal combined classification rule. *Journal of multivariate analysis* **2002**, *81*, 28–46.
- 13. Balakrishnan, N.; Mojirsheibani, M. A simple method for combining estimates to improve the overall error rates in classification. *Computational Statistics* **2015**, *30*, 1033–1049.

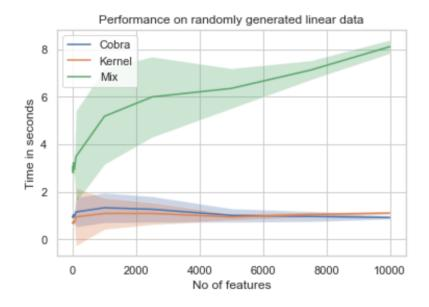
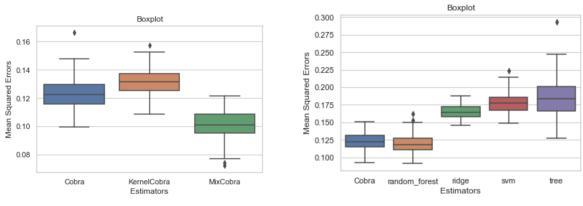


Figure 1. CPU timing for building the initial COBRA estimator, MixCobra and KernelCobra. Each line is the average over 100 independent runs, and shades are standard deviations.

 Pedregosa, F.; Varoquaux, G.; Gramfort, A.; Michel, V.; Thirion, B.; Grisel, O.; Blondel, M.; Prettenhofer, P.; Weiss, R.; Dubourg, V.; Vanderplas, J.; Passos, A.; Cournapeau, D.; Brucher, M.; Perrot, M.; Duchesnay, É. Scikit-learn: Machine learning in Python. *Journal of Machine Learning Research* 2011, 12, 2825–2830.





(a) COBRA, MixCobra, KernelCobra.

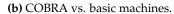


Figure 2. Boxplot of errors over 100 independent runs.

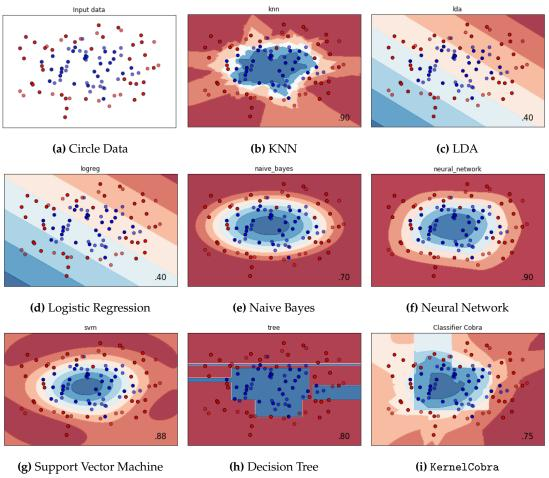
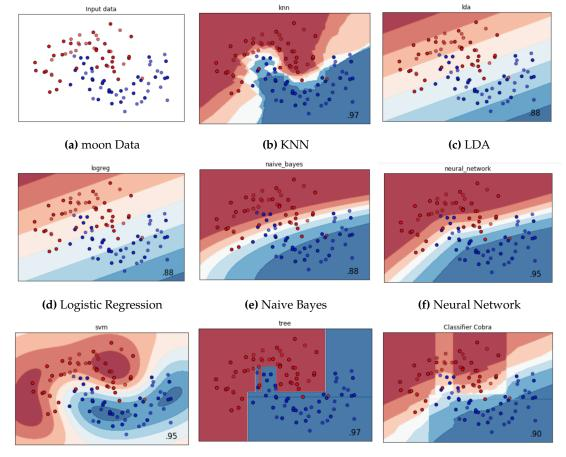
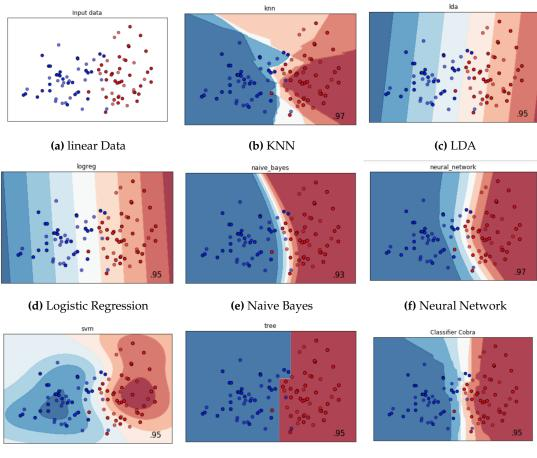


Figure 3. Decision boundaries of base classifiers and KernelCobra on the circle dataset.



(g) Support Vector Machine(h) Decision Tree(i) KernelCobraFigure 4. Decision boundaries of base classifiers and KernelCobra on the moon dataset.



(g) Support Vector Machine(h) Decision Tree(i) KernelCobraFigure 5. Decision boundaries of base classifiers and KernelCobra on the linear dataset.