# Angular Learning: Toward Discriminative Embedded Features

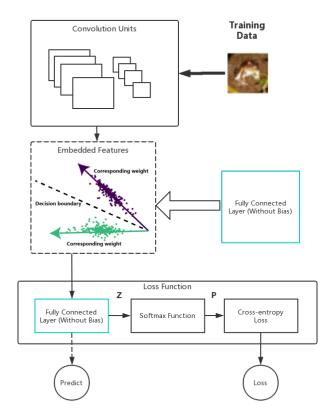
JT Wu<sup>1</sup> and L. Wang

Abstract. The margin-based softmax loss functions greatly enhance intra-class compactness and perform well on the tasks of face recognition and object classification. Outperformance, however, depends on the careful hyperparameter selection. Moreover, the hard angle restriction also increases the risk of overfitting. In this paper, angular loss suggested by maximizing the angular gradient to promote intra-class compactness avoids overfitting. Besides, our method has only one adjustable constant for intra-class compactness control. We define three metrics to measure inter-class separability and intra-class compactness. In experiments, we test our method, as well as other methods, on many well-known datasets. Experimental results reveal that our method has the superiority of accuracy improvement, discriminative information, and time-consumption.

# 1 INTRODUCTION

Traditional representation learning methods, like Locally Linear Embedding (LLE) [20], Laplacian Eigenmap [2] and Hessian LLE [5], can not produce a meaningful feature embedding or distance metric. More important, these traditional methods can not deal with unseen samples. A neural network with a single layer is linear separability. Hence, the outputs of the second last fully connected layer are excellent features for distinguishing classes. representation learning by Deep Convolutional Neural Network (DCNN) embedding can generate embedded features for unseen samples and achieves excellent performance on face recognition tasks [25, 21, 26]. Figure 1 illustrates the general framework of representation learning by DCNN. The softmax function following cross-entropy loss is the most common component in DCNN on classification tasks. However, the learned features are separable but not discriminative enough. This shortage raises the risk of learned features being misclassified near the decision boundary. Many researchers have noticed that by designing specific loss functions, discriminative features will improve performance.

Contrastive loss [9] and triplet loss [22] use data pairs to enhance intra-class compactness and enlarge inter-class separability. They emphasize the relationship between features but increase the number of training pairs, which are theoretically up to  $O(N^2)$  for the contrastive loss and to  $O(N^3)$  for the triplet loss (where N is the size of the training set). Additionally, the complex form of these loss functions makes it hard to train. To encourage the intra-class compactness with low computational overhead, center loss [31] converges the learned features to their corresponding class centers. However, experiments (see in Table [2,3]) show that this method declines the inter-class separability.



**Figure 1.** The framework of convolution representation learning. In representation learning, the weights of the last fully connected layer, also seemed as a part of loss function, help the convolution units learn good feature embedding.

A study line of margin-based methods [27, 29, 30], has several good properties, including clear geometric interpretation, strong intra-class compactness and easy to implement. They also demonstrate the power of margin in representation learning. Margin is a hard constraint which enforces features belonging to different classes far away. ArcFace, the outstanding one on margin-based methods, defines an addictive angular margin parameter m to enforce the intraclass angle smaller than the inter-class angle significantly,  $\theta_{y_i} < \max(\theta_j) - m$ . Nevertheless, the high performance needs a careful selection of hyperparameters, and the tiny intra-class angles may cause overfitting.

In this paper, an angular loss is proposed to generate discrimina-

<sup>&</sup>lt;sup>1</sup> University of Jinan, Jinan 250022, China, email: clouderow@gmail.com

tive features. Our objective is that a loss function with a high angular gradient leads to a low intra-class angle. We also argue that marginbased methods face the risk of overfitting—for some cases, the feature of a mislabeled or high variance sample, forced into the center of this class, declines generalization ability. Our method has not this kind of hard constraint on features, allowing outliers separable. Without losing flexibility, our method also provides a hyperparameter *s* to adjust the intra-class compactness. The summary of our contributions in this work is the following:

- We cast a new viewpoint on the weakness of the softmax loss. i.e., the angular gradient of the softmax loss is closing to zero while the intra-class features are converging to the corresponding center.
- We propose a novel loss function, angular loss, which has an intra-class compactness regulation that is elastic. The approach promotes the angle small by the angular gradient in a soft way, rather than providing a restriction on the angles in a hard way like margin-base methods.
- Experimental results on datasets of Fashion-MNIST, CIFAR10, and CIFAR100 reveal the effectiveness of our method.

In Section 2, we describe the preliminary knowledge and the methods we are going to compare. Section 3 introduces our method and the angular gradient. Empirically, our method consistently outperforms other methods on the accuracy, intra-class compactness, and computational efficiency, as shown in Section 4. For clarity, our work demonstrates a novel, convenient, and adjustable way to achieve intra-class compactness.

# 2 RELATED WORKS

#### 2.1 Softmax loss

In supervised representation learning by DCNN, the softmax loss obtains a fully connected layer, a softmax function, and a cross-entropy loss function, defined by [18], shown in Figure 1. The representation of data learned by the deep convolution units usually transforms high dimension feature to low dimension embedded feature. And the class probabilities of a sample x, symbolized by P(c), is calculated by the softmax function:

$$P(c = i|f; x) = \frac{e^{f(x)_i}}{\sum_{j=1}^{C} e^{f(x)_j}}$$
 for  $i = 1, \dots, C$ 

where C is the number of classes and f represents the DCNN. Then we get the loss by the cross-entropy loss,

$$L = -\log(P(c=y))$$

where y is the ground truth label for the sample x. To better describe the following methods, in this paper, we define that Z is the output of the fully connected layer, P is the output of the softmax function, and L is the final output of the loss function. For convenience, we denote the output of the convolution units or embedded feature just by x. And the superscript of those symbols distinguishes between different loss functions.

In the softmax loss, the last fully connected layer calculates the similarity between the feature x and class c by dot product,  $Z_c^1 = W_c^T x + b_c$ , where W are the weight matrix of this layer. Finally, the original softmax loss can be written as:

$$L^{\text{original\_soft}} = -\frac{1}{N} \sum_{i=1}^{N} \log \frac{e^{W_{y_i}^T x_i + b_{y_i}}}{\sum_{j=1}^{C} e^{W_j^T x_i + b_j}}.$$
 (1)

where  $x_i$  is the embedded feature of *i*-th sample, N is the number of a mini-batch size and  $y_i$  is the lable of *i*-th sample. SphereFace [17] studies the effects of bias b. They find that omitting the bias does no harm to the performance but makes it easy to analyze. So we follow this modified softmax loss:

$$L^{\text{soft}} = -\frac{1}{N} \sum_{i=1}^{N} \log \frac{e^{W_{y_i}^T x_i}}{\sum_{j=1}^{C} e^{W_j^T x_i}}$$
$$= -\frac{1}{N} \sum_{i=1}^{N} \log \frac{e^{\left\|W_{y_i}^T\right\| \|x_i\| \cos(\theta_{y_i})}}{\sum_{j=1}^{C} e^{\left\|W_j^T\right\| \|x_i\| \cos(\theta_j)}}$$
(2)

where  $\theta$  is the angle between two vectors;  $\theta_j$  denotes the angle between this feature and the weight vector of class j or  $W_j$ .

The traditional softmax loss is the standard method on classification task. However, recent studies show that this method cannot generate discriminative features. The features near the decision boundary are more likely to be misclassified. To be discriminative features helps the ability of generalization on unseen samples.

# 2.2 ArcFace

Weight normalization [31] can not only accelerate training but also solve the imbalanced data problem by rebalancing the weight of each class [8]. Following [17, 29, 28], we fix the weight  $||W_j|| = 1$ ,  $||x_i|| = 1$  by  $l_2$  normalisation and multiplied a rescale hyperparameter s, so the formulation becomes

$$L^{\text{cosine}} = -\frac{1}{N} \sum_{i=1}^{N} \log \frac{e^{s \, \cos(\theta_{y_i})}}{e^{s \, \cos(\theta_{y_i})} + \sum_{j=1, j \neq y_i}^{C} s \, e^{\cos(\theta_j)}}.$$
 (3)

L-softmax [18] provides a new way, incorporating margin, to enhance intra-class compactness and inter-class separability simultaneously. ArcFace, L-softmax and soft-margin [30] use different margin penalty and achieve good results, however, ArcFace was proved outstanding on them [4]. ArcFace applies an angular margin m to penalise the angle: $cos(\theta_{y_i} + m) < cos(\theta_j)$ . Therefore the final formulation of the ArcFace loss can be written as:

$$L^{\text{ArcFace}} = -\frac{1}{N} \sum_{i=1}^{N} \log \frac{e^{s \cos(\theta_{y_i} + m)}}{e^{s \cos(\theta_{y_i} + m)} + \sum_{j=1, j \neq y_i}^{C} e^{s \cos(\theta_j)}}.$$
 (4)

The margin-based methods decrease the probability of the ground truth class. It constrain the distribution of features strictly, that may cause overfitting.

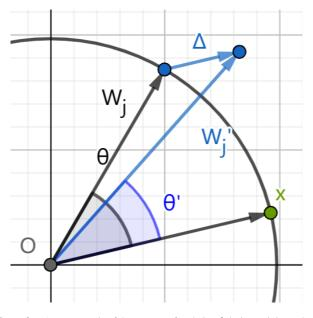
# 2.3 Center loss

The center loss's intuition is to minimize intra-class variations. To achieve that, it decreases the euclidean distance between the feature  $x_i$  and the class center  $c_{y_i}$  directly, as formulated :

$$L^{C} = \frac{1}{2N} \sum_{i=1}^{N} \|x_{i} - c_{y_{i}}\|_{2}^{2},$$
(5)

where  $c_{y_i}$  denotes the  $y_i$ -th class center of the feature  $x_i$ . c will converge to the center of the features of every class as the entire training set is taken into account. Besides, it needs the softmax loss to keep different classes separated. The final formulation is balanced the softmax loss (modified) and the center loss by a scale parameter  $\lambda$ :

$$L^{\text{center}} = \lambda L^{C} + L^{\text{soft}}$$
$$= \frac{\lambda}{2N} \sum_{i=1}^{N} \|x_{i} - c_{y_{i}}\|_{2}^{2} - \frac{1}{N} \sum_{i=1}^{N} \log \frac{e^{W_{y_{i}}^{T} x_{i}}}{\sum_{j=1}^{C} e^{W_{j}^{T} x_{i}}}.$$
(6)



**Figure 2.** A toy example of the process of updating  $\theta$  during training, where x' denotes the normalized feature,  $W_j$  is normalized too and  $\Delta$  is the gradient of last layer.  $W'_j$  will become closer to x if j represents the ground truth label, j == y.

# **3 METHOD**

SphereFace [17] provides a new view on the weights of the last fully connected layer, representing the centers of each class in angular space. Enlightened by this, we draw a theory—minimizing the angle can achieve discriminative features and the fast way to decrease the angle  $\theta$  is maximizing the gradient of  $\theta$ .

In this paper, we propose a novel loss function named angular loss, which adds arccos after the last fully connected layer, to give a constant gradient.

$$L^{\rm Arc} = -\frac{1}{N} \sum_{i=1}^{N} \log \frac{e^{s \,\theta_{y_i}}}{\sum_{j=1}^{C} e^{s \,\theta_j}}.$$
 (7)

For convenience, we give a shorthand for each method, soft for the softmax loss, center for the center loss, ArcFace for the ArcFace loss, and Arc for the angular loss.

#### 3.1 Gradient analysis

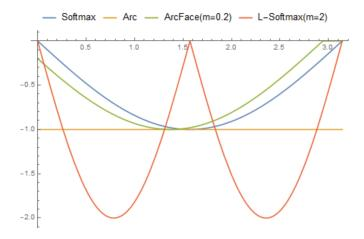
We investigate the change of the intra-class angle while training. To simplify this problem, we assume that the features x remain unchanged on our analysis because the features are not updated directly by backpropagation. Figure 2 illustrates how  $\theta$  is updated during training. The angular gradient indicates the change of the intraclass angle. Hence, our intuitive objective is to design a loss function which has a large angular gradient.

In softmax, the partial angular gradient is

$$\frac{\partial Z^{\text{soft}}}{\partial \theta_j} = \frac{\partial \|W_j^T\| \|x^i\| \cos(\theta_j)}{\partial \theta_j}$$

$$= - \|W_j^T\| \|x^i\| \sin(\theta_j).$$
(8)

In ArcFace, the rescale parameter s has no effect on gradient, and  $Z^{\text{ArcFace}} = \begin{cases} s \ \cos(\theta_j + m) & j = y_i \\ s \ \cos(\theta_j) & j \neq y_i \end{cases}$ . The derivation of  $Z^{\text{ArcFace}}$  is



**Figure 3.** The partial gradient  $\frac{\partial Z}{\partial \theta}$  of four loss functions, including the softmax, ArcFace, L-Softmax [18] and angular (our method) loss. s = 1 for all these losses.

$$\frac{\partial Z^{\text{ArcFace}}}{\partial \theta_j} = \begin{cases} -s \, \sin(\theta_j + m) & j = y_i \\ -s \, \sin(\theta_j) & j \neq y_i \end{cases} \tag{9}$$

The angular loss has a constant gradient, enhancing the intra-class compactness consistently.

$$\frac{\partial Z^{\text{Arc}}}{\partial \theta_j} = -s. \tag{10}$$

Figure 3 compares the gradient of four loss functions. In softmax, the gradient goes down to zero when  $\theta$  is closing to zero. That means it is hard to optimize the intra-class compactness when  $\theta$  is small. That ArcFace solves this problem by offset avoids the range of zero gradients. The sharp curve in L-Softmax leads to a smaller range of small angular gradient. Nevertheless, L-Softmax still has the zero angular gradient that makes it hard to train.

# 3.2 Adjustable constant

Our method defines an extra constant s, which squeezes/stretches the P(j) curvature. The angle between the feature and the mismatched class is close to  $\frac{\pi}{2}$ , similar to the situation in [33]. Therefore, we assume that  $\theta_{i,y_i} = 0, \theta_{j,y_i} = \frac{\pi}{2}(j \neq y_i)$ . P(j) becomes

$$P(j) = \begin{cases} \frac{e^{s \pi}}{e^{s \pi} + (C-1)e^{s \frac{\pi}{2}}} & j = y_i \\ \frac{e^{s \frac{\pi}{2}}}{e^{s \pi} + (C-1)e^{s \frac{\pi}{2}}} & j \neq y_i \end{cases}$$

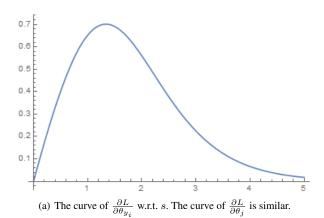
First, we should ensure that  $P(y_i)$  is far bigger than P(j), that is,  $\frac{P(y_i)}{P(j)}$  is very large. Empirically, *s* should be greater than 3. Then, let's consider the angular gradient. According to the chain rule:

$$\frac{\partial L}{\partial \theta} = \frac{\partial L}{\partial Z} \frac{\partial Z}{\partial \theta}$$

combining EQ10, the angular gradient of angular loss is

$$\frac{\partial L^{\text{Arc}}}{\partial \theta_j} = \begin{cases} -s \left( \frac{e^{s \pi}}{e^{s \pi} + (C-1)e^{s \frac{\pi}{2}}} - 1 \right) & j = y_i \\ -s \frac{e^{s \frac{\pi}{2}}}{e^{s \pi} + (C-1)e^{s \frac{\pi}{2}}} & j \neq y_i \end{cases}$$
(11)

Mathematically, the intra-class angle will keep decreasing when the angular gradient is bigger than zero. Therefore, the larger s produces the smaller intra-class angle. We conduct the experiment on



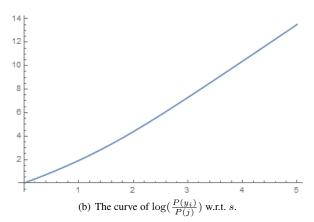


Figure 4. The trade-off between a high angular gradient and high confidence.

Fashion-MNIST comparing s = 1, 3, 5, 7, 12, 20 and detect the WC-Intra (Defined in EQ14) for every 200 iterations. The results in Figure 5 reveals that the constant *s* adjusts the intra-class compactness. And *s* increases the confidence of this class, as shown in Figure 4.

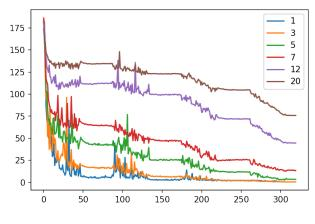


Figure 5. WC-Intra angle vs. iteration.

## **4 EXPERIMENTS**

# 4.1 General experimental settings

Fashion-MNIST [32]: The Fashion-MNIST is a dataset of Zalando's article images designed for a replacement of the original MNIST[15].

Both are simple and light datasets, however, the most simple classification can reach 90% test accuracy on MNIST. Many researchers have replaced MNIST to Fashion-MNIST in order to verify their ideas.

**CIFAR10/CIFAR10+** [14]: The CIFAR10 dataset, containing ten classes, is widely used for image classification tasks. It is separated into a training set with 50000 samples and a test set with 10000 samples. CIFAR10+ denotes the CIFAR10 with data augment. For the data augmentation, we follow the transformations in [16]: a  $32 \times 32$  random cropping with 4-pixel padding on each side, a random flipping with the probability of 0.5, and a z-score normalization.

**CIFAR100/CIFAR100+** [14]: We also testify our method on CI-FAR100 dataset, which has the same image size but is more complex. Due to the similarity of CIFAR10 and CIFAR100, we remain our experiment setting almost unchanged. CIFAR100+ denotes CIFAR100 dataset with data augmentation.

Architecture: Deep residual networks [10] have been widely used in image classification tasks [11, 6], improving the performance of the deep convolutional neural networks. Though many other modern architectures, such as Inception-ResNet, WideResNet, ResNext [12], are proposed. Our purpose is not achieving the best result of cifar10 but varifies the efficiency of our method. So we use the original ResNet and some modern training techniques introduced by Leslie Smith [23]. He also provides a practical approach to select hyperparameters (such as learning rate, weight decay, batch\_size). We follow this one cycle policy to change the learning rates. We summarize our experiments settings on Table 1.

**Table 1.** The training settings of our experiments. "CNU" denotes the Convolution Units, and "Ir" denotes the learning rate. Though the learning rate of these loss functions are different, all of them are well trained, reaching high accuracy (above 99.9%) on training set. In all experiments, weight decay is 0.0005 and optimizer is Adam [13].

Dataset	Fashion-MNIST	CIFAR10	CIFAR100
CNU	ResNet20	ResNet18	ResNet34
epochs	60	160	160
batch_size	256	128	128
lr(Soft)	0.1	0.01	0.01
lr(Arc)	0.1	0.1	0.1
lr(ArcFace)	0.1	0.1	0.1
lr(Center)	0.01	0.01	0.01

#### 4.2 Angle descent verification

In this section, we demonstrate the effectiveness of our method to descent the angle from different aspects. First, we use a toy example to plot the actual feature distribution; Second, we monitor the angles while training; Last, we give the confusion matrix to grasp the similarity of different features on real datasets (CIFAR10 and CI-FAR100).

#### 4.2.1 Intuitive interpretation

We conduct this experiment on the Fashion-MNIST dataset. For visualizing the embedded features, we set the dimension of features as two and follow the training settings listed in Table 1. Figure 6 plots the distribution of features comparing the angular loss with the other loss functions, showing that the softmax loss generates roughly separable features, and other methods can produce discriminative features. ArcFace and Arc generate explicitly discriminative features; however, Arc is more tolerate on the outlier.

#### 4.2.2 Angle histogram

Our method can directly optimize the angle between embedded feature and its target vector. To proof that, we define the following metrics [4]:

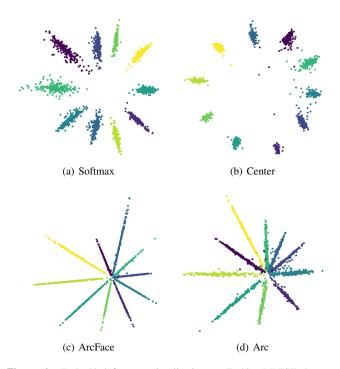
WC-Intra = 
$$\frac{1}{C} \sum_{j=1}^{C} \langle \text{Center}_j, W_j \rangle$$
 (12)

W-Inter = 
$$\frac{1}{C^2 - C} \sum_{j=1}^{C} \sum_{i=1, i \neq j}^{C} \langle W_i, W_j \rangle$$
(13)

$$\text{C-Inter} = \frac{1}{C^2 - C} \sum_{j=1}^{C} \sum_{i=1, i \neq j}^{C} \langle \text{Center}_j, W_j \rangle \qquad (14)$$

where C is the number of class,  $\text{Center}_j = \bar{x}$  is the mean of the features belonging to the same class j, and  $\langle a, b \rangle$  denotes the angle between a and b. "W-Inter" refers to the mean of angles between different target vectors  $W_j^T$ . "C-Inter" refers to the mean of angles between different classes' feature center. "WC-Intra" refers to the mean of the angles between target vectors  $W_j^T$  and feature center of the class j. Table 2 and 3 give the details of angle statistics on CIFAR10 and CIFAR100+ dataset. To be attention, the intra-class angle of ArcFace is extraordinarily little, and that we argue that it probably causes overfitting.

We give the angle histograms of different classes to capture the dynamic change of the intra-class angles in Figure 7. At the end of every epoch, we randomly pick 200 samples belonging to class 0 and measure the angle  $\theta_0$  for each sample. In comparison with the softmax method, our approach will reduce the target angle faster and be at a lower level.



**Figure 6.** Embedded features visualization on Fashion-MNIST dataset. Specially, we set the dimension of the features as 2. Though the features in Arc and ArcFace, nearing the origin of coordinates, seemed are close, they are far in angular space.

 Table 2.
 The angle statistics under different losses on CIFAR10+. ArcFace

 and Arc enlarge both inter-class separability and intra-class compactness.

Method	W-Inter	C-Inter	WC-Intra
Soft	1.2679	1.6366	0.9089
Arc	1.6821	1.6822	0.0039
ArcFace	1.6821	1.6821	0.0021
Center	1.4749	1.6430	0.5604

 Table 3.
 The angle statistics (rad) under different methods on CIFAR100.

 ArcFace and Arc enlarge both inter-class separability and intra-class compactness.

Method	W-Inter	C-Inter	WC-Intra
Soft	1.5680	1.5648	0.4056
Arc	1.5404	1.5395	0.0301
ArcFace	1.6256	1.6244	0.0103
Center	1.5712	1.5601	0.3467

#### 4.2.3 Confusion matrix visualization

Visualization is difficult for high-dimensional features. Hence the comparison of the confusion matrix is given in Figure 8 to show the cosine similarity of features. In particular, on CIFAR10 dataset, we randomly select 10 features for each class, consisting of a total of 100 features; on CIFAR100 dataset, we randomly select one feature for each class. The learned features will then be applied to L2 standardization and calculated by

$$CM_{ij} = x_i^T x_j . (15)$$

One can see that ArcFace and Arc greatly enhance intra-class compactness and enlarge the inter-class separability.

#### 4.3 Performance

We have proved our method can enhance the intra-class compactness. All these experiments show that our method can significantly decrease the intra-class angle as our theory infers. In this part, we compare four loss functions: the softmax loss, the center loss, the ArcFace loss, and the angular loss (ours).

The experiment on Fashion-MNIST, shown in Table 5, reveals our method and center loss are best. Table 6 and 7 reveal Arc is the best and ArcFace is better. That means discriminative information improves the accuracy, however ArcFace faces the problem of overfitting.

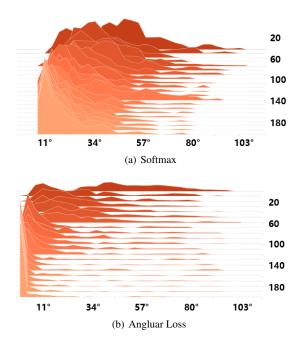
#### 4.4 Computational efficiency

In this part, we use different epochs to train our model while keeping the other settings the same in Table 1. Results in Table 4 reveal our method accelerates training.

 Table 4.
 The error rate(%) vs. epochs. Every row indicates one experiment.

 Our method consistently outperforms others within the same training epochs.

Epochs	Soft	Arc	ArcFace	Center
10	15.72	12.09	14.08	17.67
20	12.55	8.65	9.23	10.73
80	9.43	6.07	6.22	6.64
200	6.21	5.68	6.22	6.60



**Figure 7.** Visualization of the angle histogram in tensorboard [1]. Each slice in the figure displays the angle histogram of intra-class. The slices depicts the change of angle during the training process. The top slice referring to the angle histogram at epoch 0 is darker and the lower slices referring to higher epoch are lighter.

**Table 5.** The error rate (%) on Fashion-MNIST dataset.

Method	error_rate
Genetic DCNN [19]	5.4
CNN [3]	7.46
Soft	6.30
Arc	6.04
ArcFace	6.27
Center	6.04

**Table 6.** Recognition error rate (mean $\pm$ std%) on CIFAR10 without dataaugmentation and CIFAR10+ with data augmentation. Every result is evaluated five times.

Method	Params(M)	CIFAR10	CIFAR10+
EM-Softmax [30]	15.2	-	6.69
Maxout [7]	-	9.38	-
All-CNN [24]	1.3	9.08	7.25
Softmax	11.22	$13.16 \pm 0.31$	5.73±0.22
Center	11.22	$12.22 \pm 0.45$	5.40±0.21
Arc	11.22	11.77±0.31	5.23±0.19
ArcFace	11.22	$12.11 \pm 0.45$	$5.34 \pm 0.12$

**Table 7.** Recognition error rate (mean $\pm$ std%) on CIFAR100+ dataset withdata augmentation. Every result is evaluated five times.

Method	Params(M)	Top1	Top5
EM-Softmax [30]	31.1	27.26	-
Maxout [7]	-	38.57	-
All-CNN [24]	1.4	33.71	-
Softmax	21.54	25.64±0.12	$10.58 \pm 0.26$
Center	21.54	25.33±0.96	8.19±0.58
Arc	21.54	24.29±0.08	$10.07 \pm 0.23$
ArcFace	21.54	25.56±0.16	9.74±0.31




Figure 8. The confusion matrix on CIFAR10 and CIFAR100 dataset.

# 5 CONCLUSION

In this paper, we proposed an angular loss function, which has a constant *s* to adjust the compactness of learned features. Our work also provides a potential direction to encourage intra-class compactness by the angular gradient analysis. Comparing to the hard constraint on margin-based methods, our method avoids overfitting by a soft way. The experiments also have demonstrated that our method outperforms the state-of-the-art. Moreover, our method can accelerate training.

# ACKNOWLEDGEMENTS

This work was supported by National Natural Science Foundation of China under Grant No. 61872419, No. 61573166, No. 61572230, No. 61873324, No. 81671785, No. 61672262. Shandong Provincial Natural Science Foundation No. ZR2019MF040, No. ZR2018LF005. Shandong Provincial Key R&D Program under Grant No. 2019GGX101041, No. 2018GGX101048, No. 2016ZDJS01A12, No. 2016GGX101001, No. 2017CXZC1206. Taishan Scholar Project of Shandong Province, China.

#### REFERENCES

- [1] Martín Abadi, Ashish Agarwal, Paul Barham, Eugene Brevdo, Zhifeng Chen, Craig Citro, Greg S. Corrado, Andy Davis, Jeffrey Dean, Matthieu Devin, Sanjay Ghemawat, Ian Goodfellow, Andrew Harp, Geoffrey Irving, Michael Isard, Yangqing Jia, Rafal Jozefowicz, Lukasz Kaiser, Manjunath Kudlur, Josh Levenberg, Dan Mané, Rajat Monga, Sherry Moore, Derek Murray, Chris Olah, Mike Schuster, Jonathon Shlens, Benoit Steiner, Ilya Sutskever, Kunal Talwar, Paul Tucker, Vincent Vanhoucke, Vijay Vasudevan, Fernanda Viégas, Oriol Vinyals, Pete Warden, Martin Wattenberg, Martin Wicke, Yuan Yu, and Xiaoqiang Zheng. TensorFlow: Large-scale machine learning on heterogeneous systems, 2015. Software available from tensorflow.org.
- [2] Mikhail Belkin and Partha Niyogi, 'Laplacian eigenmaps and spectral techniques for embedding and clustering', in *Advances in neural information processing systems*, pp. 585–591, (2002).
- [3] Shobhit Bhatnagar, Deepanway Ghosal, and Maheshkumar H Kolekar, 'Classification of fashion article images using convolutional neural networks', in 2017 Fourth International Conference on Image Information Processing (ICIIP), pp. 1–6. IEEE, (2017).
- [4] Jiankang Deng, Jia Guo, Niannan Xue, and Stefanos Zafeiriou, 'Arcface: Additive angular margin loss for deep face recognition', in *Proceedings of the IEEE Conference on Computer Vision and Pattern Recognition*, pp. 4690–4699, (2019).
- [5] David L Donoho and Carrie Grimes, 'Hessian eigenmaps: Locally linear embedding techniques for high-dimensional data', *Proceedings of the National Academy of Sciences*, **100**(10), 5591–5596, (2003).
- [6] Thibaut Durand, Taylor Mordan, Nicolas Thome, and Matthieu Cord, 'Wildcat: Weakly supervised learning of deep convnets for image classification, pointwise localization and segmentation', in *Proceedings of the IEEE conference on computer vision and pattern recognition*, pp. 642–651, (2017).
- [7] Ian J Goodfellow, David Warde-Farley, Mehdi Mirza, Aaron Courville, and Yoshua Bengio, 'Maxout networks', arXiv preprint arXiv:1302.4389, (2013).
- [8] Yandong Guo and Lei Zhang. One-shot face recognition by promoting underrepresented classes, 2017.
- [9] Raia Hadsell, Sumit Chopra, and Yann LeCun, 'Dimensionality reduction by learning an invariant mapping', in 2006 IEEE Computer Society Conference on Computer Vision and Pattern Recognition (CVPR'06), volume 2, pp. 1735–1742. IEEE, (2006).
- [10] Kaiming He, Xiangyu Zhang, Shaoqing Ren, and Jian Sun, 'Deep residual learning for image recognition', in *Proceedings of the IEEE conference on computer vision and pattern recognition*, pp. 770–778, (2016).
- [11] Shawn Hershey, Sourish Chaudhuri, Daniel PW Ellis, Jort F Gemmeke, Aren Jansen, R Channing Moore, Manoj Plakal, Devin Platt, Rif A

Saurous, Bryan Seybold, et al., 'Cnn architectures for large-scale audio classification', in 2017 ieee international conference on acoustics, speech and signal processing (icassp), pp. 131–135. IEEE, (2017).

- [12] Asifullah Khan, Anabia Sohail, Umme Zahoora, and Aqsa Saeed Qureshi. A survey of the recent architectures of deep convolutional neural networks, 2019.
- [13] Diederik P. Kingma and Jimmy Ba. Adam: A method for stochastic optimization, 2014.
- [14] Alex Krizhevsky, Vinod Nair, and Geoffrey Hinton, 'Cifar-10 and cifar-100 datasets', URI: https://www. cs. toronto. edu/kriz/cifar. html, 6, (2009).
- [15] Yann LeCun, 'The mnist database of handwritten digits', http://yann. lecun. com/exdb/mnist/, (1998).
- [16] Chenyu Lee, Saining Xie, Patrick W Gallagher, Zhengyou Zhang, and Zhuowen Tu, 'Deeply-supervised nets', 562–570, (2015).
- [17] Weiyang Liu, Yandong Wen, Zhiding Yu, Ming Li, Bhiksha Raj, and Le Song, 'Sphereface: Deep hypersphere embedding for face recognition', in *Proceedings of the IEEE conference on computer vision and pattern recognition*, pp. 212–220, (2017).
- [18] Weiyang Liu, Yandong Wen, Zhiding Yu, and Meng Yang, 'Largemargin softmax loss for convolutional neural networks.', in *ICML*, volume 2, p. 7, (2016).
- [19] Benteng Ma and Yong Xia, 'Autonomous deep learning: A genetic dcnn designer for image classification'.
- [20] Sam T Roweis and Lawrence K Saul, 'Nonlinear dimensionality reduction by locally linear embedding', *science*, 290(5500), 2323–2326, (2000).
- [21] Swami Sankaranarayanan, Azadeh Alavi, and Rama Chellappa, 'Triplet similarity embedding for face verification', *arXiv preprint arXiv:1602.03418*, (2016).
- [22] Florian Schroff, Dmitry Kalenichenko, and James Philbin, 'Facenet: A unified embedding for face recognition and clustering', in *Proceedings* of the IEEE conference on computer vision and pattern recognition, pp. 815–823, (2015).
- [23] Leslie N. Smith. A disciplined approach to neural network hyperparameters: Part 1 – learning rate, batch size, momentum, and weight decay, 2018.
- [24] Jost Tobias Springenberg, Alexey Dosovitskiy, Thomas Brox, and Martin Riedmiller, 'Striving for simplicity: The all convolutional net', arXiv preprint arXiv:1412.6806, (2014).
- [25] Yi Sun, Yuheng Chen, Xiaogang Wang, and Xiaoou Tang, 'Deep learning face representation by joint identification-verification', in *Advances* in neural information processing systems, pp. 1988–1996, (2014).
- [26] Yaniv Taigman, Ming Yang, Marc'Aurelio Ranzato, and Lior Wolf, 'Deepface: Closing the gap to human-level performance in face verification', in *Proceedings of the IEEE conference on computer vision* and pattern recognition, pp. 1701–1708, (2014).
- [27] Feng Wang, Jian Cheng, Weiyang Liu, and Haijun Liu, 'Additive margin softmax for face verification', *IEEE Signal Processing Letters*, 25(7), 926–930, (2018).
- [28] Feng Wang, Xiang Xiang, Jian Cheng, and Alan Loddon Yuille, 'Normface', Proceedings of the 2017 ACM on Multimedia Conference - MM 17, (2017).
- [29] Hao Wang, Yitong Wang, Zheng Zhou, Xing Ji, Dihong Gong, Jingchao Zhou, Zhifeng Li, and Wei Liu, 'Cosface: Large margin cosine loss for deep face recognition', in *Proceedings of the IEEE Conference on Computer Vision and Pattern Recognition*, pp. 5265–5274, (2018).
- [30] Xiaobo Wang, Shifeng Zhang, Zhen Lei, Si Liu, Xiaojie Guo, and Stan Z Li, 'Ensemble soft-margin softmax loss for image classification', arXiv preprint arXiv:1805.03922, (2018).
- [31] Yandong Wen, Kaipeng Zhang, Zhifeng Li, and Yu Qiao, 'A discriminative feature learning approach for deep face recognition', in *European conference on computer vision*, pp. 499–515. Springer, (2016).
- [32] Han Xiao, Kashif Rasul, and Roland Vollgraf. Fashion-mnist: a novel image dataset for benchmarking machine learning algorithms, 2017.
- [33] Xiao Zhang, Rui Zhao, Yu Qiao, Xiaogang Wang, and Hongsheng Li. Adacos: Adaptively scaling cosine logits for effectively learning deep face representations, 2019.