ON HOMOTOPY TYPES OF DIFFEOLOGICAL CELL COMPLEXES

TADAYUKI HARAGUCHI AND KAZUHISA SHIMAKAWA

ABSTRACT. We introduce the notion of smooth cell complexes and its subclass consisting of gathered cell complexes within the category of diffeological spaces (cf. Definitions 1 and 3). It is shown that the following hold.

- With respect to the *D*-topology, every smooth cell complex is a topological cell complex (cf. Proposition 2). It is paracompact and Hausdorff if it is countable (cf. Proposition 8).
- (2) Every continuous map between gathered cell complexes is continuously homotopic to a smooth map (cf. Theorem 5).
- (3) Any topological cell complex is continuously homotopy equivalent to a gathered (hence smooth) cell complex (cf. Theorem 6).
- (4) Every *D*-open cover of a smooth countable cell complex has a subordinate partition of unity by smooth functions (cf. Theorem 9).

1. Smooth relative cell complexes

In this section we give the notion of smooth cell complexes and its fundamental properties. To make the statement more precise, we shall work in the category **Diff** of diffeological spaces. As described in [7], the category **Diff** is complete, cocomplete and cartesian closed. Moreover, there is a left adjoint functor T from **Diff** to the category **Top** of topological spaces which assigns to every diffeological space X its underlying space equipped with D-topology (cf. [12, Proposition 2.1]). Throughout the paper, \mathbb{R}^n denotes the *n*-dimensional Euclidean space equipped with the standard diffeology consisting of all smooth parametrizations of \mathbb{R}^n . Denote by ∂I^n the boundary of the *n*-dimensional cube I^n , and let

$$L^{n-1} = \partial I^{n-1} \times I \cup I^{n-1} \times \{0\} \text{ and } J^{n-1} = \partial I^{n-1} \times I \cup I^{n-1} \times \{1\}$$

for each $n \ge 1$. We regard I^n , ∂I^n , L^{n-1} and J^{n-1} as subspaces of \mathbb{R}^n .

Let \mathcal{C} be a category with all small colimits and δ an ordinal. A colimit preserving functor $Z: \delta \to \mathcal{C}$ is called a δ -sequence (cf. [6, Definition 2.1.1]) if for all limit ordinals $\beta < \delta$, the induced map

$$\operatorname{colim}_{\alpha < \beta} Z_{\alpha} \to Z_{\beta}$$

is an isomorphism.

Given two smooth maps $f: Y \to Z$ and $g: Y' \to Z$ between diffeological spaces, we denote by $f \cup g$ the composition

$$\bigtriangledown \circ (f \coprod g) \colon Y \coprod Y' \to Z \coprod Z \to Z,$$

Date: December 12, 2019.

²⁰¹⁰ Mathematics Subject Classification. Primary 57R12; Secondary 57R19, 58A05.

Key words and phrases. diffeological space, D-Topology, partition of unity, smooth cell complex, Whitney approximation.

where \bigtriangledown is the foloding map of $Z \mid Z$ onto Z.

Definition 1 ([5, Definition 5.12]). Let (X, A) be a pair of diffeological spaces. We say that (X, A) is a smooth relative cell complex if there is an ordinal δ and a δ -sequence $Z: \delta \to \text{Diff}$ such that the inclusion $i: A \to X$ coincides with the composition $Z_0 \to \text{colim} Z$ and that for each β such that $\beta + 1 < \delta$, there exists a pushout square

that is, $Z_{\beta+1}$ is an adjunction space $Z_{\beta} \cup_{\phi_{\beta+1}} I^{n_{\beta+1}}$. Then $i_{\beta+1} \cup \Phi_{\beta+1}$ coincides with the subduction from $Z_{\beta} \coprod I^{n_{\beta+1}}$ to $Z_{\beta+1}$. We call $\phi_{\beta+1}$ and $\Phi_{\beta+1}$ attaching and characteristic maps, respectively. We say that X is a smooth cell complex if A is the empty set.

Remark. N. Iwase and N. Izumida [8] intoroduces smooth CW complexes by using characteristic maps from the unit disks instead of cubes. On the other hand, H. Kihara [10] uses the notion of smooth simplicial cell complexes when discussing the model structure of diffeological spaces.

Let $T: \operatorname{Diff} \to \operatorname{Top}$ be the functor which assigns to every diffeological space the underlying space having the *D*-topology associated with *X*.

Proposition 2. Let (X, A) be a smooth relative cell complex given by a δ -sequence $Z: \delta \to \text{Diff}$. Then its image (TX, TA) under $T: \text{Diff} \to \text{Top}$ is a topological relative cell complex in the sense of [6, Chapter 2.4].

Proof. For each β such that $\beta + 1 < \delta$, the pair $(TI^{n_{\beta+1}}, T\partial I^{n_{\beta+1}})$ is homeomorphic to the pair $(I^{n_{\beta+1}}, \partial I^{n_{\beta+1}})$ of topological subspaces of $\mathbf{R}^{n_{\beta+1}}$ by [2, Lemma 3.17]. Since the functor T preserves colimits, we have a pushout square

Therefore, $TZ: \delta \to \text{Top}$ is a δ -sequence such that the inclusion $Ti: TA \to TX$ coincides with the composition $TZ_0 \to \text{colim}TZ$.

Remark. Let A be a subspace of a diffeological space X. In general, the D-topological space TA is not a topological subspace of TX (cf. [2, 3.3]). But in the situation of Proposition 2, the D-topological space TZ_{β} is a subspace of TX, for every $\beta < \delta$. Thus we can discuss the D-topology on smooth relative cell complexes just as in the case of topological relative cell complexes.

Recall from [5, Definition 3.8] that a smooth map from a cubical subcomplex K of I^n (e.g. I^n , ∂I^n , L^{n-1} or J^{n-1}) to a diffeological space X is called to be ϵ -tame if we have

$$f(t_1, \cdots, t_{j-1}, t_j, t_{j+1}, \cdots, t_n) = f(t_1, \cdots, t_{j-1}, \alpha, t_{j+1}, \cdots, t_n)$$

for every $(t_1, \dots, t_n) \in K$ and $\alpha \in \{0, 1\}$ such that $|t_j - \alpha| \leq \epsilon$ holds. Moreover a smooth homotopy $H: Y \times I \to Z$ between diffeological spaces is called ϵ -tame, where $0 < \epsilon \leq 1/2$, if we have

$$H(y,t) = H(y,\alpha)$$

for each $(y,t) \in Y \times I$ such that $|t - \alpha| \leq \epsilon$. We use the abbreviation "tame" to mean ϵ -tame for some $\epsilon > 0$.

Definition 3. A smooth relative cell complex is called to be *gathered* if its all attaching maps are tame.

The following proposition plays a key role in the proofs of our main results.

Proposition 4 ([5, Proposition 6.9]). Let X be a gathered cell complex, and let L be a cubical subcomplex of I^n . Let f be a continuous map form I^n to TX such that its ristriction to L is a smooth tame map. Then there exists a tame map $g: I^n \to X$ such that f and Tg are continuously homotopic relative to L.

2. The Whitney apprximation on smooth cell complexes

The classical Whitney approximation theorem states that any continuous map between smooth manifolds is homotopic to a smooth map (cf. [11, Theorem 6.19]). In this section we will extend this theorem on gathered cell complexes.

Theorem 5. Let (X, A) and (Y, B) be relative gathered cell complexes. Let f be a continuous map from (TX, TA) to (TY, TB) such that its restriction to A is a smooth map. Then there exists a smooth map $g: (X, A) \to (Y, B)$ such that f and Tg are continuously homotopic relative to TA.

Proof. Let (X, A) be a relative gathered cell complex given by a δ -sequence $Z : \delta \to$ **Diff.** Starting from the trivial homotopy of $g_0 = f|A$, we inductively construct a smooth map $g_\beta : (Z_\beta, A) \to (Y, B)$ and a continuous homotopy $h_\beta : TZ_\beta \times I \to TY$ between $f|TZ_\beta$ and Tg_β relative to A.

For each β such that $\beta + 1 < \delta$, let $\phi_{\beta+1} : \partial I^{n_{\beta+1}} \to Z_{\beta}$ and $\Phi_{\beta+1} : I^{n_{\beta+1}} \to Z_{\beta+1}$ be an attaching and a characteristic maps, respectively. Suppose we have a smooth map $g_{\beta} : Z_{\beta} \to Y$ and a continuous tame homotopy $h_{\beta} : TZ_{\beta} \times I \to TY$ between $f|TZ_{\beta}$ and Tg_{β} relative to A. Then put $G_{\beta} = h_{\beta} \circ (\phi_{\beta+1} \times 1) \cup f \circ \Phi_{\beta+1} : L^{n_{\beta+1}} \to TY$. Let us take such $\epsilon > 0$ that $\phi_{\beta+1}$ and h_{β} are ϵ -tame, and let $R_{\epsilon} : I^{n_{\beta+1}} \times I \to L^{n_{\beta+1}}$ be an ϵ -approximate retraction (cf. [5, Lemma 3.12]) which is σ -tame ($\sigma < \epsilon$). Then the composition $G_{\beta} \circ R_{\epsilon} : I^{n_{\beta+1}} \times I \to TY$ coincides with G_{β} on $\partial I^{n_{\beta+1}} \times I$. But then, there exist by Proposition 4 a tame map $G' : I^{n_{\beta+1}} \times I \to Y$ and a continuous tame homotopy $K : I^{n_{\beta+1}} \times I \times I \to TY$ between $G_{\beta} \circ R_{\epsilon}$ and TG' relative to $\partial I^{n_{\beta+1}} \times \{1\}$. In fact, $K(v, 1, t) = g_{\beta}(\phi_{\beta+1}(v))$ holds for $(v, 1, t) \in \partial I^{n_{\beta+1}} \times \{1\} \times I$. Thus we get a σ -tame $g' = G'|I^{n_{\beta+1}} \times \{1\} : I^{n_{\beta+1}} \to Y$ and a tame homotopy $\tilde{G} : I^{n_{\beta+1}} \times I \to TY$ from $f \circ \Phi_{\beta+1}$ to g' given by the formula

$$\tilde{G}(s,t) = \begin{cases} G_{\beta} \circ R_{\epsilon}(s,t) & 0 \le t \le 1 - \sigma/2 \\ K(s,1,(2t-2+\sigma)/\sigma) & 1 - \sigma/2 \le t \le 1. \end{cases}$$

Now, we have a diagram

$$(TZ_{\beta} \times I) \coprod (I^{n_{\beta+1}} \times I) \xrightarrow{h_{\beta} \cup \tilde{G}} TY$$

$$\downarrow$$

$$TZ^{\beta+1} \times I.$$

Since the vertical arrow is a quotient map, there exists a continuous tame homotopy $h_{\beta+1}: TZ_{\beta+1} \times I \to TY$ making the diagram above commutative. Clearly, $h_{\beta+1}$ gives $f|TZ_{\beta+1} \simeq Tg_{\beta+1}$ rel TA, where $g_{\beta+1}: Z_{\beta+1} \to Y$ is a smooth tame map induced by the map $g_{\beta} \cup g': Z_{\beta} \coprod I^{n_{\beta+1}} \to Y$.

Suppose now that β is a limit ordinal of δ . Then we have $Z_{\beta} \cong \operatorname{colim}_{\alpha < \beta} Z_{\alpha}$. For each $\alpha < \beta$, suppose there exists a smooth map $g_{\alpha} \colon Z_{\alpha} \to Y$ and a continuous homotopy $F_{\alpha} \colon TZ_{\alpha} \times I \to Y$ between $f|TZ_{\alpha}$ and Tg_{α} such that for each $\tilde{\alpha} < \alpha$,

$$g_{\alpha}|Z_{\tilde{\alpha}} = g_{\tilde{\alpha}}: Z_{\tilde{\alpha}} \to Y \text{ and } F_{\alpha}|TZ_{\tilde{\alpha}} \times I = F_{\tilde{\alpha}}: TZ_{\tilde{\alpha}} \times I \to TY$$

hold. Since the functor T preserves the colimits, we have

$$\operatorname{colim}_{\alpha < \beta}(TZ_{\alpha} \times I) \cong (\operatorname{colim}_{\alpha < \beta}TZ_{\alpha}) \times I \cong TZ_{\beta} \times I.$$

Thus we get a smooth map $g_{\beta} = \operatorname{colim}_{\alpha < \beta} g_{\alpha} \colon Z_{\beta} \to Y$ and a continuous homotopy $F_{\beta} = \operatorname{colim}_{\alpha < \beta} F_{\alpha} \colon TZ_{\beta} \times I \to TY$ between $f | TZ_{\beta}$ and Tg_{β} . This completes the induction step and proves Theorem 5.

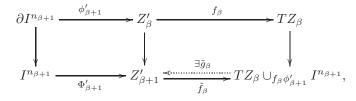
3. Smoothing of topological cell complexes

In this section we show that every topological cell complex is continuously homotopy equivalent to a smooth cell complex. (Compare [8, Theorem A.1].)

Theorem 6. Let X' be a topological cell complex given by a δ -sequence Z': $\delta \rightarrow$ **Top.** Then there exists a gathered cell complex X such that X' is continuously homotopy equivalent to TX.

Proof. Since Z_0 is the empty set, Z_1 is a point. We shall inductively construct a gathered cell complex Z_β and a continuous homotopy equivalence $f_\beta \colon Z'_\beta \to TZ_\beta$ such that $f_\beta | Z'_\alpha = f_\alpha \colon Z'_\alpha \to TZ_\alpha$ holds for each $\alpha < \beta$.

For each β such that $\beta + 1 < \delta$, suppose we have a gathered cell complex Z_{β} and a continuous homotopy equivalence $f_{\beta} \colon Z'_{\beta} \to TZ_{\beta}$. Then there exist homotopies $H'_{\beta} \colon Z'_{\beta} \times I \to Z'_{\beta}$ and $H_{\beta} \colon TZ_{\beta} \times I \to TZ_{\beta}$ satisfying $1 \simeq g_{\beta}f_{\beta}$ and $1 \simeq f_{\beta}g_{\beta}$, where $g_{\beta} \colon TZ_{\beta} \to Z'_{\beta}$ is a homotopy inverse. Then we have the following commutative diagram consisting of pushout squares

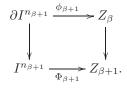


where $\phi'_{\beta+1}$ and $\Phi'_{\beta+1}$ are attaching and characteristic maps, respectively. There exists the homotopy inverse \tilde{g}_{β} of \tilde{f}_{β} by [1, 7.5.7]. Then we can construct homotopies

 $1 \simeq \tilde{g}_{\beta}\tilde{f}_{\beta}$ and $1 \simeq \tilde{f}_{\beta}\tilde{g}_{\beta}$ extending H'_{β} and H_{β} , respectively. By Proposition 4 there exists a tame map $\phi_{\beta+1} : \partial I^{n_{\beta+1}} \to Z_{\beta}$ satisfying

(1)
$$f_{\beta} \circ \phi_{\beta+1}' \simeq T \phi_{\beta+1} : \partial I^{n_{\beta+1}} \to T Z_{\beta}.$$

We define $Z_{\beta+1}$ by the following pushout square



Since the functor T preserves colimits, and since the pair $(TI^{n_{\beta+1}}, T\partial I^{n_{\beta+1}})$ is homeomorphic to the pair $(I^{n_{\beta+1}}, \partial I^{n_{\beta+1}})$ by [2, Lemma 3.17], the adjunction space $TZ_{\beta+1}$ is obtained by gluing $I^{n_{\beta+1}}$ to TZ_{β} along an attaching map $T\phi_{\beta+1}$. Then there is a homotopy equivalence

$$\iota: TZ_{\beta} \cup_{f_{\beta}\phi'_{\beta+1}} I^{n_{\beta+1}} \to TZ_{\beta+1} \text{ rel } TZ_{\beta}$$

by the conditions [1, 7.5.5] and (1). Let $\iota': TZ_{\beta+1} \to TZ_{\beta} \cup_{f_{\beta}\phi'_{\beta+1}} I^{n_{\beta+1}}$ be the homotopy inverse of ι . Let us define homotopy equivalences $f_{\beta+1}: Z'_{\beta+1} \to TZ_{\beta+1}$ and $g_{\beta+1}: TZ_{\beta+1} \to Z'_{\beta+1}$ by the compositions $\iota \circ \tilde{f}_{\beta}$ and $\tilde{g}_{\beta} \circ \iota'$, respectively.

$$Z'_{\beta+1} \underbrace{\xleftarrow{\tilde{g}_{\beta}}}_{\tilde{f}_{\beta}} TZ_{\beta} \cup_{f_{\beta}\phi'_{\beta+1}} I^{n_{\beta}} \underbrace{\xleftarrow{\iota'}}_{\iota} TZ_{\beta+1}$$

Then we can construct homotopies

$$H'_{\beta+1} \colon Z'_{\beta+1} \times I \to Z'_{\beta+1} \text{ and } H_{\beta+1} \colon TZ_{\beta+1} \times I \to TZ_{\beta+1}$$

satisfying $1 \simeq g_{\beta+1}f_{\beta+1}$ and $1 \simeq f_{\beta+1}g_{\beta+1}$ which can be extended to H'_{β} and H_{β} , respectively.

Let β be a limit ordinal of δ . Suppose for each $\alpha < \beta$, there exist a gathered cell complex Z_{α} and a continuous homotopy equivalence $f_{\alpha} \colon Z'_{\alpha} \to TZ_{\alpha}$ such that the restriction $f_{\alpha}|Z'_{\alpha}$ is a homotopy equivalence $f_{\tilde{\alpha}} \colon Z'_{\alpha} \to TZ_{\tilde{\alpha}}$ for each $\tilde{\alpha} < \alpha$. Then we have a gathered cell complex Z_{β} defined by colim $_{\alpha < \beta} Z_{\alpha}$ and a continuous homotopy equivalence $f_{\beta} = \operatorname{colim}_{\alpha < \beta} f_{\alpha} \colon Z'_{\beta} \to TZ_{\beta}$.

Therefore we have a gathered cell complex $X = \operatorname{colim} Z$ given by the δ -sequence $Z: \delta \to \operatorname{Diff}$ and a continuous homotopy equivalence $\operatorname{colim} f_{\beta}: X' \to TX$. \Box

4. PARTITION OF UNITY ON SMOOTH CELL COMPLEXES

In this section we show that every smooth cell complex admits a partition of unity by smooth functions.

Let X be a diffeological space. If $\psi: X \to \mathbf{R}$ is a real-valued smooth map, the support of ψ , denoted by $\operatorname{supp}\psi$, is the closure, with respect to the *D*-topology, of the set of points such that ψ is non-zero:

$$\operatorname{supp}\psi = \{ x \in X \mid \psi(x) \neq 0 \}.$$

A collection of subsets of X is called locally finite if each $x \in X$ has a D-open neighbourhood that intersects with only finitely many members of of the collection. Let $\mathcal{U} = \{A_{\lambda}\}_{\lambda \in \Lambda}$ be an arbitrary D-open cover of X. We say that a collection $\{\psi_{\lambda} \colon X \to \mathbf{R} \mid \lambda \in \Lambda\}$ is a partition of unity subordinate to \mathcal{U} if the following conditions are satisfied

- (1) $0 \le \psi_{\lambda}(x) \le 1$ for all $\lambda \in \Lambda$ and all $x \in X$
- (2) $\operatorname{supp}\psi_{\lambda} \subset A_{\lambda}$ for all $\lambda \in \Lambda$
- (3) the set $\{\operatorname{supp}\psi_{\lambda} \mid \lambda \in \Lambda\}$ of supports is locally finite and
- (4) $\sum_{\lambda} \psi_{\lambda}(x) = 1$ for all $x \in X$.

In particular, any diffeological subcartesian space has a partition of unity subordinate to arbitrary D-open cover (cf. [4, Theorem 3.3]).

Lemma 7. Let X be a smooth cell complex given by a δ -sequence $Z: \delta \to \text{Diff}$, where δ is a countable ordinal. Let A and B be D-closed and D-open sets of X, respectively, such that $A \subset B$ holds. Then there exists a smooth map $f: X \to I$ such that $f \equiv 1$ on A and supp $f \subset B$.

Proof. Let β_0 be the minimum value $\beta < \delta$ satisfying $Z_\beta \cap A \neq \emptyset$. If $\beta_0 = 0$ holds, we define the constant map $f_{\beta_0} \colon Z_{\beta_0} \to I$ with the value $1 \in I$. Let $\beta_0 > 0$ and let $\Phi_{\beta_0} \colon I^{n_{\beta_0}} \to Z_{\beta_0}$ be a characteristic map. Then there exists an open set M'_{β_0} of $I^{n_{\beta_0}}$ such that

$$\Phi_{\beta_0}^{-1}(A) \subset M'_{\beta_0} \subset \overline{M'}_{\beta_0} \subset \operatorname{Int} I^{n_{\beta_0}} \cap \Phi_{\beta_0}^{-1}(B),$$

since $I^{n_{\beta_0}}$ is a normal space. There exists a smooth map $f'_{\beta_0}: I^{n_{\beta_0}} \to I$ such that

$$f'_{\beta_0}|\overline{M'}_{\beta_0} \equiv 1, \operatorname{supp} f'_{\beta_0} \subset \operatorname{Int} I^{n_{\beta_0}} \cap \Phi^{-1}_{\beta_0}(B)$$

by [11, Corollary 2.19]. Since $i_{\beta_0} \cup \Phi_{\beta_0}$ is a subduction, there exists a smooth map $f_{\beta_0}: \mathbb{Z}_{\beta_0} \to I$ such that the following diagram commutes

$$\begin{array}{c|c}
Z_{\beta_0-1} \coprod I^{n_{\beta_0}} & \xrightarrow{C_0 \cup f'_{\beta_0}} \\
\downarrow & & \downarrow \\
i_{\beta_0} \cup \Phi_{\beta_0} \\
\downarrow & & \exists f_{\beta_0} \\
Z_{\beta_0}, \\
\end{array} \xrightarrow{} I$$

where $C_0: Z_{\beta_0-1} \to I$ is the constant map with the value $0 \in I$. Let M_{β_0} be a *D*-open set $\Phi_{\beta_0}(M'_{\beta_0})$ of Z_{β_0} . Then we have the following conditions

- (1) $Z_{\beta_0} \cap A \subset \underline{M}_{\beta_0} \subset \overline{M}_{\beta_0} = \Phi_{\beta_0}(\overline{M'}_{\beta_0}) \subset Z_{\beta_0} \cap B$,
- (2) $f_{\beta_0} \equiv 1$ on \overline{M}_{β_0} and
- (3) $\operatorname{supp} f_{\beta_0} \subset Z_{\beta_0} \cap B.$

Let $\beta_0 < \beta$ and suppose there are a *D*-open set M_β of Z_β and a smooth map $f_\beta: Z_\beta \to I$ satisfying the following conditions

- (1) $Z_{\beta} \cap A \subset M_{\beta} \subset \overline{M}_{\beta} \subset Z_{\beta} \cap B, \ Z_{\beta-1} \cap M_{\beta} = M_{\beta-1},$
- (2) $f_{\beta} \equiv 1$ on \overline{M}_{β} and
- (3) $\operatorname{supp} f_{\beta} \subset Z_{\beta} \cap B$.

Let $\phi_{\beta+1}: \partial I^{n_{\beta+1}} \to Z_{\beta}$ and $\Phi_{\beta+1}: I^{n_{\beta+1}} \to Z_{\beta+1}$ be attaching and characteristic maps, respectively. Then there exists a *D*-open set $M'_{\beta+1}$ of $I^{n_{\beta+1}}$ satisfying

$$\Phi_{\beta+1}^{-1}(A) \subset M_{\beta+1}' \subset \overline{M'}_{\beta+1} \subset \Phi_{\beta+1}^{-1}(B) \text{ and } M_{\beta+1}' \cap \partial I^{n_{\beta+1}} \subset \phi_{\beta+1}^{-1}(M_{\beta})$$

since $I^{n_{\beta+1}}$ is a normal space. Let us define a smooth map

$$f'_{\beta+1} \colon \partial I^{n_{\beta+1}} \cup \overline{M'}_{\beta+1} \to I$$

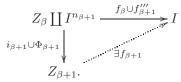
by the formula

$$f'_{\beta+1}(t) = \begin{cases} f_{\beta}\phi_{\beta+1}(t) & t \in \partial I^{n_{\beta+1}} \\ 0 & t \in \overline{M'}_{\beta+1}. \end{cases}$$

Then, by Tietze extension theorem (cf. [13]), there exists a continuous function $f'_{\beta+1}: I^{n_{\beta+1}} \to I$ such that it extends $f'_{\beta+1}$ and $\operatorname{supp} f''_{\beta+1} \subset \Phi_{\beta+1}^{-1}(B)$ holds. Moreover there exists a smooth map $f''': I^{n_{\beta+1}} \to I$ satisfying

$$f''' \simeq f''_{\beta+1} \text{ (rel } \partial I^{n_{\beta+1}} \cup \overline{M'}_{\beta+1} \text{) and } \operatorname{supp} f'''_{f_{\beta+1}} \subset \Phi_{\beta+1}^{-1}(B),$$

by the Whitney approximation theorem (cf. [11, Theorem 6.19]). Now we have a smooth map $f_{\beta+1}: Z_{\beta+1} \to I$ extending f_{β} and making the following diagram commutative



Let $M_{\beta+1}$ be the adjunction space $M_{\beta} \cup_{\phi_{\beta+1}} M'_{\beta+1}$. Then it is *D*-open in $Z_{\beta+1}$ and the closure $\overline{M}_{\beta+1}$ is $\overline{M}_{\beta} \cup_{\phi_{\beta+1}} \overline{M'}_{\beta+1}$. Now, we get the following conditions

- (1) $Z_{\beta+1} \cap A \subset M_{\beta+1} \subset \overline{M}_{\beta+1} \subset Z_{\beta+1} \cap B, \ Z_{\beta} \cap M_{\beta+1} = M_{\beta},$
- (2) $f_{\beta+1} \equiv 1$ on $\overline{M}_{\beta+1}$ and
- (3) $\operatorname{supp} f_{\beta+1} \subset Z_{\beta+1} \cap B.$

Therefore we can construct a smooth map $f: X \to I$ given by $\operatorname{colim} f_{\beta}$. Then it satisfies $f \equiv 1$ on A and $\operatorname{supp} f \subset B$.

A topological space is called a paracompactum if it is a paracompact Hausdorff space. We know that a topological CW complex is a paracompactum (cf. [3, Theorem 1.3.5]). Now we have the following.

Proposition 8. Let X be a smooth cell complex given by a δ -sequence $Z: \delta \to \text{Diff}$, where δ is a countable ordinal. Then TX is a paracompactum.

Proof. Suppose Z_{β} is a paracompactum for each $\beta \geq 0$. Since the functor T preserves the colimits and the pair $(TI^{n_{\beta+1}}, T\partial I^{n_{\beta+1}})$ is homeomorphic to the pair $(I^{n_{\beta+1}}, \partial I^{n_{\beta+1}})$ by [2, Lemma 3.17], we have the following pushout square

Then $TZ_{\beta+1}$ is a paracompactum by [9, Exercise 7.18]. Therefore we get a paracompactum $X = \operatorname{colim} Z$ by [3, Proposition A.5.1].

Theorem 9. Let X be a smooth cell complex given by a δ -sequence $Z \colon \delta \to \text{Diff}$, where δ is a countable ordinal. Then for any D-open cover $\mathcal{U} = \{U_{\lambda}\}_{\lambda \in \Lambda}$ of X, there exists a partition of unity $\{\psi_{\lambda} \colon X \to \mathbf{R} \mid \lambda \in \Lambda\}$ subordinate to \mathcal{U} .

Proof. Since TX is a paracompactum by Proposition 8, there exists a locally finite D-open cover $\{U'_{\lambda}\}$ such that $U'_{\lambda} \subset \overline{U'}_{\lambda} \subset U_{\lambda}$ holds for each $\lambda \in \Lambda$. Then we get

a smooth map $f_{\lambda} \colon X \to I$ such that $\operatorname{supp} f_{\lambda} \subset U_{\lambda}$ and $f_{\lambda} \equiv 1$ on $\overline{U'}_{\lambda}$. Define a smooth map $\psi_{\lambda} \colon X \to \mathbf{R}$ by

$$\psi_{\lambda}(x) = \frac{f_{\lambda}(x)}{\sum_{\lambda \in \Lambda} f_{\lambda}(x)}.$$

Then $\{\psi_{\lambda} : X \to \mathbf{R} \mid \lambda \in \Lambda\}$ is a partition of unity subordinate to \mathcal{U} .

References

- [1] R. Brown, Topology and groupoids, BookSurge Publishing, 2006.
- J. Daniel Christensen, Gordon Sinnamon and Enxin Wu, The D-topology for diffeological spaces, Pacific Journal of Mathematics, 272(1), 87–110(2014).
- [3] R. Fritsch and R. A. Piccinini, *Celluar structures in topology*, Cambridge Studies in Advanced Mathematics, Vol. 19. Cambridge University Press, Cambridge(1990).
- [4] Tadayuki Haraguchi, Long exact sequences for de Rham cohomology of diffeological spaces, Kyushu J. Math., 68(2), 333–345(2014)
- [5] T. Haraguchi and K. Shimakawa, A model structure on the category of diffeological spaces, arXiv:1311.5668
- [6] M. Hovey, *Model categories*, Mathematical Surveys and Monographs, vol. 63, American Mathematical Society, Providence, RI, 1999.
- [7] P. Iglesias-Zemmour, *Diffeology*, Mathematical Surveys and Monographs, vol. 165, American Mathematical Society, Providence, RI, 2013.
- [8] N. Iwase and N. Izumida, Mayer-Vietoris sequence for differentiable/diffeological spaces, Algebraic Topology and Related Topics, Trends in Mathematics, 123–151(2019).
- [9] I. M. James, General Topology and Homotopy Theory, Springer-Verlag New York(1984).
- [10] Hiroshi Kihara, Model category of diffeological spaces, Journal of Homotopy and Related Structures, 14(1), 51–90(2019).
- [11] J. M. Lee, Introduction to smooth manifolds, GTM, vol. 218, Springer, 2012.
- [12] K. Shimakawa, K. Yoshida, and T. Haraguchi, Homology and cohomology via enriched bifunctors, Kyushu J. Math., 72(2), 239–252(2018).
- [13] Paul Urysohn, Über die Mächtigkeit der zusammenhängenden Mengen, Mathematische Annalen, 94(1), 262–295(1925).

Faculty of Education for Human Growth, Nara Gaken University, Nara 636-8503, Japan

E-mail address: t-haraguchi@naragakuen-u.jp

GRADUATE SCHOOL OF NATURAL SCIENCE AND TECHNOLOGY, OKAYAMA UNIVERSITY, OKAYAMA 700-8530, JAPAN

E-mail address: kazu@math.okayama-u.ac.jp