Context R-CNN: Long Term Temporal Context for Per-Camera Object Detection

Sara Beery^{*†}, Guanhang Wu[†], Vivek Rathod[†], Ronny Votel[†], Jonathan Huang[†] California Institute of Technology^{*} Google[†]

Abstract

In static monitoring cameras, useful contextual information can stretch far beyond the few seconds typical video understanding models might see: subjects may exhibit similar behavior over multiple days, and background objects remain static. Due to power and storage constraints, sampling frequencies are low, often no faster than one frame per second, and sometimes are irregular due to the use of a motion trigger. In order to perform well in this setting, models must be robust to irregular sampling rates. In this paper we propose a method that leverages temporal context from the unlabeled frames of a novel camera to improve performance at that camera. Specifically, we propose an attention-based approach that allows our model, Context R-CNN, to index into a long term memory bank constructed on a per-camera basis and aggregate contextual features from other frames to boost object detection performance on the current frame.

We apply Context R-CNN to two settings: (1) species detection using camera traps, and (2) vehicle detection in traffic cameras, showing in both settings that Context R-CNN leads to performance gains over strong baselines. Moreover, we show that increasing the contextual time horizon leads to improved results. When applied to camera trap data from the Snapshot Serengeti dataset, Context R-CNN with context from up to a **month** of images outperforms a single-frame baseline by 17.9% mAP, and outperforms S3D (a 3d convolution based baseline) by 11.2% mAP.

1. Introduction

We seek to improve recognition within passive monitoring cameras, which are static and collect sparse data over long time horizons.¹ Passive monitoring deployments are ubiquitous and present unique challenges for computer vision but also offer unique opportunities that can be leveraged for improved accuracy.

For example, depending on the triggering mechanism and the camera placement, large numbers of photos at any given camera location can be empty of any objects of interest (up to 75% for some ecological camera trap datasets) [31]. Further, as the images in static passive-monitoring




Figure 1: Visual similarity over long time horizons. In static cameras, there exists significantly more long term temporal consistency than in data from moving cameras. In each case above, the images were taken on separate days, yet look strikingly similar.

cameras are taken automatically (without a human photographer), there is no guarantee that the objects of interest will be centered, focused, well-lit, or an appropriate scale. We break these challenges into three categories, each of which can cause failures in single-frame detection networks:

- **Objects of interest partially observed.** Objects can be very close to the camera and occluded by the edges of the frame, partially hidden in the environment due to camouflage, or very far from the camera.
- **Poor image quality.** Objects are poorly lit, blurry, or obscured by weather conditions like snow or fog.
- **Background distractors.** When moving to a new camera location, there can exist salient background objects that cause repeated false positives.

These cases are often difficult even for humans. On the other hand, there are aspects of the passive monitoring problem domain that can give us hope — for example, subjects often exhibit similar behavior over multiple days, and background objects remain static, suggesting that it would be beneficial to provide temporal context in the form of additional frames from the same camera. Indeed we would expect humans viewing passive monitoring footage to often rewind to get better views of a difficult-to-see object.

¹Models and code will be released online.



(a) Object moving out of frame.



Figure 2: Static Monitoring Camera Challenges. Images taken without a human photographer have no quality guarantees; we highlight challenges which cause mistakes in single-frame systems (left) and are fixed by our model (right). False single-frame detections are in **red**, detections missed by the single-frame model and corrected by our method are in green, and detections that are correct in both models are in **blue**. Note that in camera traps, the intra-image context is very powerful due to the group behavior of animal species.

These observations forms the intuitive basis for our model that can learn how to find and use other potentially easier examples from the same camera to help improve detection performance (see Figure 2). Further, like most real-world data [42], both traffic camera and camera trap data have long-tailed class distributions. By providing context for rare classes from other examples, we improve perfor-

mance in the long tail as well as on common classes.

More specifically, we propose a detection architecture, *Context R-CNN*, that learns to differentiably index into a long-term memory bank while performing detection within a static camera. This architecture is flexible and is applicable even in the aforementioned low, variable framerate scenarios. At a high level, our approach can be framed as a non-parametric estimation method (like nearest neighbors) sitting on top of a high-powered parametric function (Faster R-CNN). When train and test locations are quite different, one might not expect a parametric method to generalize well [6], whereas Context R-CNN is able to leverage an unlabeled 'neighborhood' of test examples for improved generalization.

We focus on two static-camera domains:

- **Camera traps** are remote static monitoring cameras used by biologists to study animal species occurrence, populations, and behavior. Monitoring biodiversity quantitatively can help us understand the connections between species decline and pollution, exploitation, urbanization, global warming, and policy.
- **Traffic cameras** are static monitoring cameras used to monitor roadways and intersections in order to analyze traffic patterns and ensure city safety.

In both domains, the contextual signal within a single camera location is strong, and we allow the network to determine which previous images were relevant to the current frame, regardless of their distance in the temporal sequence. This is important within a static camera, as objects exhibit periodic, habitual behavior that causes them to appear days or even weeks apart. For example, an animal might follow the same trail to and from a watering hole in the morning and evening every night, or a bus following its route will return periodically throughout the day.

To summarize our main contributions:

- We propose *Context R-CNN*, which leverages temporal context for improving object detection regardless of frame rate or sampling irregularity. It can be thought of as a way to improve generalization to novel cameras by incorporating unlabeled images.
- We demonstrate major improvements over strong single-frame baselines; on a commonly-used camera trap dataset we improve mAP at 0.5 IoU by 17.9%.
- We show that Context R-CNN is able to leverage up to a month of temporal context which is significantly more than prior approaches.

2. Related Work

Single frame object detection. Driven by popular benchmarks such as COCO [25] and Open Images [22], there

have been a number of advances in single frame object detection in recent years. These detection architectures include anchor-based models, both single stage (e.g., SSD [27], RetinaNet [24], Yolo [32, 33]) and two-stage (e.g., Fast/Faster R-CNN [14, 18, 34], R-FCN [10]), as well as more recent anchor-free models (e.g., CornerNet [23], CenterNet [56], FCOS [41]). Object detection methods have shown great improvements on COCO- or Imagenet-style images, but these gains do not always generalize to challenging real-world data (See Figure 2).

Video object detection. Single frame architectures then form the basis for video detection and spatio-temporal action localization architectures, which build upon single frame models by incorporating contextual cues from other frames in order to deal with more specific challenges that arise in video data including motion blur, occlusion, and rare poses. Leading methods have used pixel level flow (or flow-like concepts) to aggregate features [7, 57–59] or used correlation [13] to densely relate features at the current timestep to an adjacent timestep. Other papers have explored the use of 3d convolutions (e.g., I3D, S3D) [8,29,48] or recurrent networks [20,26] to extract better temporal features. Finally, many works apply video specific postprocessing to smooth predictions along time, including tubelet smoothing [15] or SeqNMS [16].

Object-level attention-based temporal aggregation methods. The majority of the above video detection approaches are not well suited to our target setting of sparse, irregular frame rates. For example, flow based methods, 3d convolutions and LSTMs typically assume a dense, regular temporal sampling. And while models like LSTMs can theoretically depend on all past frames in a video, their effective temporal receptive field is typically much smaller. To address this limitation of recurrent networks, the NLP community has introduced attention-based architectures as a way to take advantage of long range dependencies in sentences [3, 12, 43]. The vision community has followed suit with attention-based architectures [28, 38, 39] that leverage longer term temporal context.

Along the same lines and most relevant to our work, there are a few recent works [11, 37, 46, 47] that rely on non-local attention mechanisms in order to aggregate information at the object level across time. For example, Wu et al [46] applied non-local attention [45] to person detections to accumulate context from pre-computed feature banks (with frozen pre-trained feature extractors). These feature banks extend the time horizon of their network up to 60s in each direction, achieving strong results on spatio-temporal action localization. We similarly use a frozen feature extractor that allows us to create extremely long term memory banks which leverage the spatial consistency of static cameras and habitual behavior of the subjects across long time horizons (up to a month). However Wu et al use a

3d convnet (I3D) for short term features which is not wellsuited to our setting due to low, irregular frame rate. Instead we use a single frame model for the current frame which is more similar to [11, 37, 47] who proposed variations of this idea for video object detection achieving strong results on the Imagenet Vid dataset. In contrast to these three papers, we augment our model with an additional dedicated short term attention mechanism which we show to be effective in experiments. Uniquely, our approach also allows negative examples into memory which allows the model to learn to ignore salient false positives in empty frames due to their immobility; we find that our network is able to learn background classes (e.g., rocks, bushes) without supervision.

More generally, our paper adds to the growing evidence that this attention-based approach of temporally aggregating information at the object level is highly effective for incorporating more context in video understanding. We argue in fact that it is especially useful in our setting of sparse irregular frame samples from static cameras. Whereas a number of competing baselines like 3d convolutions and flow based techniques perform nearly as well as these attentionbased models on Imagenet Vid, the same baselines are not well-suited to our setting. Thus, we see a larger performance boost from prior, non-attention-based methods to our attention-based approach.

Camera traps and other visual monitoring systems. Image classification and object detection have been increasingly explored as a tool for reducing the arduous task of classifying and counting animal species in camera trap data [4-6, 30, 31, 35, 44, 50, 51, 54]. Detection has been shown to greatly improve the generalization of these models to new camera locations [6]. It has also been shown in [6, 31, 50]that temporal information is useful. However, previous methods cannot report per-image species identifications (instead identifying a class at the burst level), cannot handle image bursts containing multiple species, and cannot provide per-image localizations and thus species counts, all of which are important to biologists.

In addition, traffic cameras, security cameras, and weather cameras on mountain passes are all frequently stationary and used to monitor places over long time scales. For traffic cameras, prior work focuses on crowd counting (e.g., counting the number of vehicles or humans in each image) [2, 9, 36, 53, 55]. Some recent works have investigated using temporal information in traffic camera datasets [49, 52], but these methods only focus on short term time horizons, and do not take advantage of long term context.

3. Method

Our proposed approach, Context R-CNN, builds a "memory bank" based on contextual frames and modifies a detection model to make predictions conditioned on this memory bank. In this section we discuss (1) the rationale

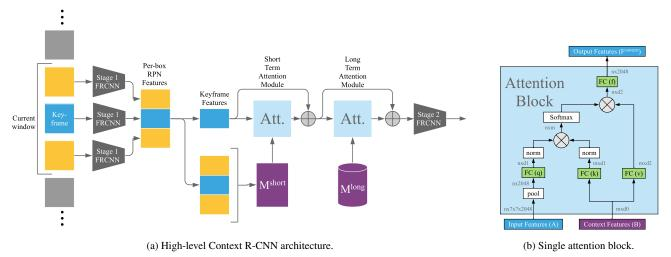


Figure 3: Context R-CNN Architecture. (a) The high-level architecture of the model, with short term and long term attention used sequentially. Short term and long term attention are modular, and the system can operate with either or both. (b) We see the details of our implementation of an attention block, where n is the number of boxes proposed by the RPN for the keyframe, and m is the number of comparison features. For short term attention, m is the total number of proposed boxes across all frames in the window, shown in (a) as M^{short} . For long term attention, m is the number of features in the long term memory bank M^{long} associated with the current clip. See Section 3.1 for details on how this memory bank is constructed.

behind our choice of detection architecture, (2) how to represent contextual frames, and (3) how to incorporate these contextual frame features into the model to improve current frame predictions.

Due to our sparse, irregular input frame rates, typical temporal architectures such as 3d convnets and recurrent neural networks are not well-suited, due to a lack of interframe temporal consistency (there are significant changes between frames). Instead, we build Context R-CNN on top of single frame detection models. Additionally, building on our intuitions that moving objects exhibit periodic behavior and tend to appear in similar locations, we hope to inform our predictions by conditioning on instance level features from contextual frames. Because of this last requirement, we choose the Faster R-CNN architecture [34] as our base detection model as this model remains a highly competitive meta-architecture and provides clear choices for how to extract instance level features. Our method is easily applicable to any two stage detection framework.

As a brief review, Faster R-CNN proceeds in two stages. An image is first passed through a first-stage region proposal network (RPN) which, after running non-max suppression, returns a collection of class agnostic bounding box proposals. These box proposals are then passed into the second stage, which extracts instance-level features via the ROIAlign operation [17, 19] which then undergo classification and box refinement.

In Context R-CNN, the first-stage box proposals are instead routed through two attention-based modules that (differentiably) index into memory banks, allowing the model to incorporate features from contextual frames (seen by the same camera) in order to provide local and global temporal context. These attention-based modules return a contextually-informed feature vector which is then passed through the second stage of Faster R-CNN in the ordinary way. In the following section (3.1), we discuss how to represent features from context frames using a memory bank and detail our design of the attention modules. See Figure 3 for a diagram of our pipeline.

3.1. Building a memory bank from context features

Long Term Memory Bank (M^{long}) . Given a keyframe i_t , for which we want to detect objects, we iterate over all frames from the same camera within a pre-defined time horizon $i_{t-k} : i_{t+k}$, running a frozen, pre-trained detector on each frame. We build our long term memory bank (M^{long}) from feature vectors corresponding to resulting detections. Given the limitations of hardware memory, deciding what to store in a memory bank is a critical design choice. We use three strategies to ensure that our memory bank can feasibly be stored.

- We take instance level feature tensors after cropping proposals from the RPN and save only a spatially pooled representation of each such tensor concatenated with a spatiotemporal encoding of the datetime and box position (yielding per-box embedding vectors).
- We curate by limiting the number of proposals for which we store features — we consider multiple strategies for deciding which and how many features to save to our memory banks, see Section 5.2 for more details.

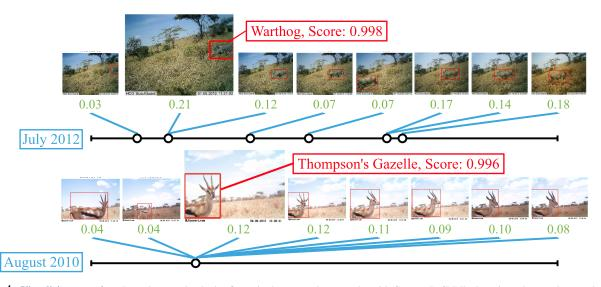


Figure 4: Visualizing attention. In each example, the keyframe is shown at a larger scale, with Context R-CNN's detection, class, and score shown in red. We consider a time horizon of one month, and show the images and boxes with highest attention weights (shown in green). The model pays attention to objects of the same class, and the distribution of attention across time can be seen in the timelines below each example. A warthogs' habitual use of a trail causes useful context to be spread out across the month, whereas a stationary gazelle results in the most useful context to be from the same day. The long term attention module is adaptive, choosing to aggregate information from whichever frames in the time horizon are most useful.

• We rely on a pre-trained single frame Faster R-CNN with Resnet-101 backbone as a frozen feature extractor (which therefore need not be considered during backpropagation). In experiments we consider an extractor pretrained on COCO alone, or fine-tuned on the training set for each dataset. We find that COCO features can be used effectively but that best performance comes from a fine-tuned extractor (see Table 1(c)).

Together with our sparse frame rates, by using these strategies we are able to construct memory banks holding up to 8500 contextual features — in our datasets, this is sufficient to represent a month's worth of context from a camera.

Short Term Memory (M^{short}). In our experiments we show that it is helpful to include a separate mechanism for incorporating short term context features from nearby frames, using the same, trained first-stage feature extractor as for the keyframe. This is different from our long term memory from above which we build over longer time horizons with a frozen feature extractor. In contrast to long term memory, we do not curate the short term features: for small window sizes it is feasible to hold features for all box proposals in memory. We take the stacked tensor of cropped instance-level features across all frames within a small window around the current frame (typically < 5 frames) and globally pool across the spatial dimensions (width and height). This results in a matrix of shape (# proposals per frame*# frames) × (feature depth) containing a single embedding vector per box proposal (which we call our Short Term Memory, Mshort), that is then passed into the short term attention block.

3.2. Attention module architecture

We define an attention block [43] which aggregates from context features keyed by input features as follows (see Figure 3): Let A be the tensor of input features from the current frame (which in our setting has shape $[n \times 7 \times 7 \times 2048]$, with n the number of proposals emitted by the the first-stage of Faster R-CNN). We first spatially pool A across the feature width and height dimensions, yielding A^{pool} with shape $[n \times 2048]$. Let B be the matrix of context features, which has shape $[m \times d_0]$. We set $B = M^{short}$ or M^{long} . We define $k(\cdot; \theta)$ as the key function, $q(\cdot; \theta)$ as the query function, $v(\cdot;\theta)$ as the value function, and $f(\cdot;\theta)$ as the final projection that returns us to the correct output feature length to add back into the input features. We use a distinct θ (θ^{long} or θ^{short}) for long term or short term attention respectively. In our experiments, k, q, v and f are all fully-connected layers, with output dimension 2048. We calculate attention weights w using standard dot-product attention:

$$w = \text{Softmax}\left(\left(k(A^{pool};\theta) \cdot q(B;\theta)\right) / (T\sqrt{d})\right), \quad (1)$$

where T > 0 is the softmax temperature, w the attention weights with shape $[n \times m]$, and d the feature depth (2048).

We next construct a context feature $F^{context}$ for each box by taking a projected, weighted sum of context features:

$$F^{context} = f(w \cdot v(B;\theta);\theta), \tag{2}$$

where $F^{context}$ has shape $[n \times 2048]$ in our setting. Finally, we add $F^{context}$ as a per-feature-channel bias back into our original input features A.

4. Data

Our model is built for variable, low-frame-rate realworld systems of static cameras, and we test our methods on two such domains: camera traps and traffic cameras. Because the cameras are static, we split each dataset into separate camera locations for train and test, to ensure our model does not overfit to the validation set [6].

Camera Traps. Camera traps are usually programmed to capture an image burst of 1 - 10 frames (taken at 1 fps) after each motion trigger, which results in data with variable, low frame rate. In this paper, we test our systems on the Snapshot Serengeti (SS) [40] and Caltech Camera Traps (CCT) [6] datasets, each of which have humanlabeled ground truth bounding boxes for a subset of the data. We increase the number of bounding box labeled images for training by pairing class-agnostic detected boxes from the Microsoft AI for Earth MegaDetector [5] with image-level species labels on our training locations. SS has 10 publicly available seasons of data. We use seasons 1-6, containing 225 cameras, 3.2M images, and 48 classes. CCT contains 140 cameras, 243K images, and 18 classes. Both datasets have large numbers of false motion triggers, 75% for SS and 50% for CCT; thus many images contain no animals. We split the data using the location splits proposed in [1], and evaluate on the images with human-labeled bounding boxes from the validation locations for each dataset (64K images across 45 locations for SS and 62K images across 40 locations for CCT).

Traffic Cameras. The CityCam dataset [53] contains 10 types of vehicle classes, around 60K frames and 900K annotated objects. It covers 17 cameras monitoring downtown intersections and parkways in a high-traffic city, and "clips" of data are sampled multiple times per day, across months and years. The data is diverse, covering day and nighttime, rain and snow, and high and low traffic density. We use 13 camera locations for training and 4 cameras for testing, with both parkway and downtown locations in both sets.

5. Experiments

We evaluate all models on held-out camera locations, using established object detection metrics: mean average precision (mAP) at 0.5 IoU and Average Recall (AR). We compare our results to a (comparable) single-frame baseline for all three datasets. We focus the majority of our experiments on a single dataset, Snapshot Serengeti, investigating the effects of both short term and long term attention, the feature extractor, the long term time horizon, and the frame-wise sampling strategy for M^{long} . We further explore the addition of multiple features per frame in CityCam.

5.1. Main Results

Context R-CNN strongly outperforms the single-frame Faster RCNN with Resnet-101 baseline on both the Snapshot Serengeti (SS) and Caltech Camera Traps (CCT)

	SS		CCT		CC	
Model	mAP	AR	mAP	AR	mAP	AR
Single Frame	37.9	46.5	56.8	53.8	38.1	28.2
Context R-CNN	55.9	58.3	76.3	62.3	42.6	30.2
(a) Results across datasets						

SS	mAP	AR	SS	mAP	AR	
One minute	50.3	51.4	One box per frame	55.6	57.5	
One hour	52.1	52.5	COCO features	50.3	55.8	
One day	52.5	52.9	Only positive boxes	53.9	56.2	
One week	54.1	53.2	Subsample half	52.5	56.1	
One month	55.6	57.5	Subsample quarter	50.8	55.0	
(b) Time horizon		(c) Selecting m	emory			

SS	mAP	AR
Single Frame	37.9	46.5
Maj. Vote	37.8	46.4
ST Spatial	39.6	36.0
S3D	44.7	46.0
SF Attn	44.9	50.2
ST Attn	46.4	55.3
LT Attn	55.6	57.5
ST+LT Attn	55.9	58.3

CC	mAP	AR			
Single Frame	38.1	28.2			
Top 1 Box	40.5	29.3			
Top 8 Boxes	42.6	30.2			
(e) Adding boxes to M^{long}					

(d) Comparison across models

Table 1: **Results.** All results are based on Faster R-CNN with a Resnet 101 backbone. We consider the Snapshot Serengeti (SS), Caltech Camera Traps (CCT), and CityCam (CC) datasets. All mAP values employ an IoU threshold of 0.5, and AR is reported for the top prediction (AR@1).

datasets, and shows promising improvements on CityCam (CC) traffic camera data as well (See Table 1 (a)). For all experiments, unless otherwise noted, we use a fine-tuned dataset specific feature extractor for the memory bank. We show an absolute mAP at 0.5 IoU improvement of 19.5% on CCT, 17.9% on SS, and 4.5% on CC. Recall improves as well, with AR@1 improving 2% on CC, 11.8% on SS, and 8.5% on CCT.

For SS, we also compare against several baselines with access to short term temporal information (Table 1(d)). All short term experiments use an input window of 3 frames. Our results are as follows:

- We first consider a simple majority vote (**Maj. Vote**) across the high-confidence single-frame detections within the window, and find that it does not improve over the single-frame baseline.
- We attempt to leverage the static-ness of the camera by taking a temporal-distance-weighted average of the RPN box classifier features from the key frame with the cropped RPN features from the same box locations from the surrounding frames (**ST Spatial**), and find it outperforms the single-frame baseline by 1.9% mAP.
- S3D [48], a popular video object detection model, outperforms single-frame by 6.8% mAP despite being designed for consistently sampled high frame rate video.
- Since animals in camera traps occur in groups, crossobject intra-image context is valuable. An intuitive

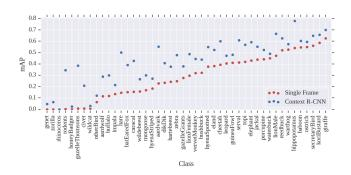


Figure 5: Performance per class. Our performance improvement is consistent across classes: we visualize SS per-species mAP from the single-frame model to our best long term and short term memory model.

baseline is to restrict the short term attention context window (M^{short}) to the current frame (**SF Attn**). This removes temporal context, showing how much improvement we gain from explicitly sharing information across the box proposals in a non-local way. We see that we can gain 7% mAP over a vanilla single-frame model by adding this non-local attention module.

- When we increase the short term context window to three frames, keyframe plus two adjacent, (ST Attn) we see an additional improvement of 1.5% mAP.
- If we consider *only* long term attention with a time horizon of one month (LT Attn), we see a 9.2% mAP improvement over short term attention.
- By combining both attention modules into a single model (ST+LT Attn), we see our highest performance at 55.9% mAP, and show in Figure 5 that we improve for all classes in the imbalanced dataset.

5.2. Changing the Time Horizon (Table 1(b))

We ablate our long term only attention experiments by increasing the time horizon of M^{long} , and find that performance increases as the the time horizon increases. We see a large performance improvement over the single-frame model even when only storing a minute-worth of representations in memory. This is due to the sampling strategy, as highly-relevant bursts of images are captured for each motion trigger. The long term attention block can adaptively determine how to aggregate this information, and there is much useful context across images within a single burst. However, some cameras take only a single image at a trigger; in these cases the long term context becomes even more important. The adaptability of Context R-CNN to be trained on and improve performance across data with not only variable frame rates, but also with different sampling strategies (time lapse, motion trigger, heat trigger, and bursts of 1-10 images per trigger) is a valuable attribute of our system.

In Figure 6, we explore the time differential between the top scoring box for each image and the features it most closely attended to, using a threshold of 0.01 on the attention weight. We can see day/night periodicity in the week-

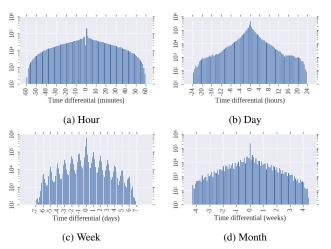


Figure 6: Attention over time. We threshold attention weights at 0.01, and plot a histogram of time differentials from the highest-scoring object in the keyframe to the attended frames for varied long term time horizons. Note that the y-axis is in log scale. The central peak of each histogram shows the value of nearby frames, but attention covers the breadth of what is provided: namely, if given a month worth of context, Context R-CNN will use it. Also note a strong day/night periodicity when using a weeklong or month-long memory bank.

and month-long plots, showing that attention is focused on objects captured at the same time of day. As the time horizon increases, the temporal diversity of the attention module increases and we see that Context R-CNN attends to what is available across the time horizon, with a tendency to focus higher on images nearby in time (see examples in Figure 4).

5.3. Contextual features for constructing M^{long} .

Feature extractor (Table 1(c)). For Snapshot Serengeti, we consider both a feature extractor trained on COCO, and one trained on COCO and then fine-tuned on the SS training set. We find that while a month of context from a feature extractor tuned for SS achieves 5.3% higher mAP than one trained only on COCO, we are able to outperform the single-frame model by 12.4% using memory features that have never before seen a camera trap image.

Subsampling memory (Table 1(c)). We further ablate our long term memory by decreasing the stride at which we store representations in the memory bank, while maintaining a time horizon of one month. If we use a stride of 2, which subsamples the memory bank by half, we see a drop in performance of 3.1% mAP at 0.5. If we increase the stride to 4, we see an additional 1.7% drop. If instead of increasing the stride, we instead subsample by taking only positive examples (using an oracle to determine which images contain animals for the sake of the experiment), we find that performance still drops (explored below).

Keeping representations from empty images. In our static camera scenario, we choose to add features into our

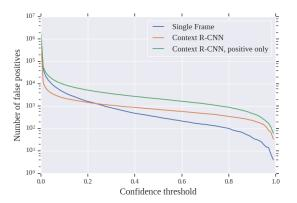


Figure 7: False positives on empty images. When adding features from empty images to the memory bank, we reduce false positives across all confidence thresholds compared to the same model without negative representations. Note that the y-axis is in log scale. The single frame model has fewer high-confidence false positives than either context model, but when given positive and negative context Context R-CNN is able to suppress low-confidence detections. By analyzing Context R-CNN's 100 most high-confidence detections on images labeled "empty" we found 97 images where the annotators missed animals.

long term memory bank from all frames, both empty and non-empty. The intuition behind this decision is the existence of salient background objects in the static camera frame which do not move over time, and can be repeatedly and erroneously detected by single-frame architectures. We assume that the features from the frozen extractor are visually representative, and thus sufficient for both foreground and background representation. By saving representations of highly-salient background objects, we thus hope to allow the model to learn per-camera salient background classes and positions without supervision, and to suppress these objects in the detection output.

In Figure 7, we see that adding empty representations reduces the number of false positives across all confidence thresholds compared to the same model with only positive representations. We investigated the 100 highest confidence "false positives" from Context R-CNN, and found that in almost all of them (97/100), the model had correctly found and classified animals that were missed by human annotators. The Snapshot Serengeti dataset reports 5% noise in their labels [40], and looking at the high-confidence predictions of Context R-CNN on images labeled "empty" is intuitively a good way to catch these missing labels. Some of these are truly challenging, where the animal is difficult to spot and the annotator mistake is unfortunate but reasonable. Most are truly just label noise, where the existence of an animal is obvious, suggesting that our performance improvement estimates are likely conservative.

Keeping multiple representations per image (Table 1(e)). In Snapshot Serengeti, there are on average 1.6 objects and 1.01 classes per image across the non-empty images, and 75% of the images are empty. The majority of the images contain a single object, while a few have large herds of a single species. Given this, choosing only the top-scoring detection to add to memory makes sense, as that object is likely to be representative of the other objects in the image (e.g., keeping only one zebra example from an image with a herd of zebra). In CityCam, however, on average there are 14 objects and 4 classes per frame, and only 0.3%of frames are empty. In this scenario, storing additional objects in memory is intuitively useful, to ensure that the memory bank is representative of the camera location. We investigate adding features from the top-scoring 1 and 8 detections, and find that selecting 8 objects per frame yields the best performance (see Table 1(e)). A logical extension of our approach would be selecting objects to store based not only on confidence, but also diversity.

Failure modes. One potential failure case of this similaritybased attention approach is the opportunity for hallucination. If one image in a test location contains something that is very strongly misclassified, that one mistake may negatively influence other detections at that camera. For example, when exploring the confident "false positives" on the Snapshot Serengeti dataset (which proved to be almost universally true detections that were missed by human annotators) the 3/100 images where Context R-CNN erroneously detected an animal were all of the same tree, highly confidently predicted to be a giraffe.

6. Conclusions and Future Work

In this work, we contribute a model that leverages percamera temporal context up to a month, far beyond the time horizon of previous approaches, and show that in the static camera setting, attention-based temporal context is particularly beneficial. Our method, Context R-CNN, is general across static camera domains, improving detection performance over single-frame baselines on both camera trap and traffic camera data. Additionally, Context R-CNN is adaptive and robust to passive-monitoring sampling strategies that provide data streams with low, irregular frame rates.

It is apparent from our results that what and how much information is stored in memory is both important and domain specific. We plan to explore this in detail in the future, and hope to develop methods for curating diverse memory banks which are optimized for accuracy and size, to reduce the computational and storage overheads at training and inference time while maintaining performance gains.

7. Acknowlegdements

We would like to thank Pietro Perona, David Ross, Zhichao Lu, Ting Yu, Tanya Birch and the Wildlife Insights Team, Joe Marino, and Oisin MacAodha for their valuable insight. This work was supported by NSFGRFP Grant No. 1745301, the views are those of the authors and do not necessarily reflect the views of the NSF.

References

- Lila.science. http://lila.science/. Accessed: 2019-10-22.6
- [2] Carlos Arteta, Victor Lempitsky, and Andrew Zisserman. Counting in the wild. pages 483–498, 2016. 3
- [3] Dzmitry Bahdanau, Kyunghyun Cho, and Yoshua Bengio. Neural machine translation by jointly learning to align and translate. *arXiv preprint arXiv:1409.0473*, 2014. 3
- [4] Sara Beery, Yang Liu, Dan Morris, Jim Piavis, Ashish Kapoor, Markus Meister, and Pietro Perona. Synthetic examples improve generalization for rare classes. *arXiv preprint* arXiv:1904.05916, 2019. 3, 12
- [5] Sara Beery and Dan Morris. Efficient pipeline for automating species id in new camera trap projects. *Biodiversity Information Science and Standards*, 3:e37222, 2019. 3, 6
- [6] Sara Beery, Grant Van Horn, and Pietro Perona. Recognition in terra incognita. In *Proceedings of the European Conference on Computer Vision (ECCV)*, pages 456–473, 2018. 2, 3, 6
- [7] Gedas Bertasius, Lorenzo Torresani, and Jianbo Shi. Object detection in video with spatiotemporal sampling networks. In *Proceedings of the European Conference on Computer Vision (ECCV)*, pages 331–346, 2018. 3
- [8] Joao Carreira and Andrew Zisserman. Quo vadis, action recognition? a new model and the kinetics dataset. In proceedings of the IEEE Conference on Computer Vision and Pattern Recognition, pages 6299–6308, 2017. 3
- [9] Antoni B Chan, Zhang-Sheng John Liang, and Nuno Vasconcelos. Privacy preserving crowd monitoring: Counting people without people models or tracking. pages 1–7, 2008.
 3
- [10] Jifeng Dai, Yi Li, Kaiming He, and Jian Sun. R-fcn: Object detection via region-based fully convolutional networks. In *Advances in neural information processing systems*, pages 379–387, 2016. 3
- [11] Hanming Deng, Yang Hua, Tao Song, Zongpu Zhang, Zhengui Xue, Ruhui Ma, Neil Robertson, and Haibing Guan. Object guided external memory network for video object detection. In *Proceedings of the IEEE International Conference* on Computer Vision, pages 6678–6687, 2019. 3
- [12] Jacob Devlin, Ming-Wei Chang, Kenton Lee, and Kristina Toutanova. Bert: Pre-training of deep bidirectional transformers for language understanding. arXiv preprint arXiv:1810.04805, 2018. 3
- [13] Christoph Feichtenhofer, Axel Pinz, and Andrew Zisserman. Detect to track and track to detect. In *Proceedings of the IEEE International Conference on Computer Vision*, pages 3038–3046, 2017. 3
- [14] Ross Girshick. Fast r-cnn. In Proceedings of the IEEE international conference on computer vision, pages 1440–1448, 2015. 3
- [15] Georgia Gkioxari and Jitendra Malik. Finding action tubes. In Proceedings of the IEEE conference on computer vision and pattern recognition, pages 759–768, 2015. 3
- [16] Wei Han, Pooya Khorrami, Tom Le Paine, Prajit Ramachandran, Mohammad Babaeizadeh, Honghui Shi, Jianan Li,

Shuicheng Yan, and Thomas S Huang. Seq-nms for video object detection. *arXiv preprint arXiv:1602.08465*, 2016. 3

- [17] Kaiming He, Georgia Gkioxari, Piotr Dollár, and Ross Girshick. Mask r-cnn. In *Proceedings of the IEEE international* conference on computer vision, pages 2961–2969, 2017. 4
- [18] Kaiming He, Xiangyu Zhang, Shaoqing Ren, and Jian Sun. Deep residual learning for image recognition. In Proceedings of the IEEE conference on computer vision and pattern recognition, pages 770–778, 2016. 3
- [19] Jonathan Huang, Vivek Rathod, Chen Sun, Menglong Zhu, Anoop Korattikara, Alireza Fathi, Ian Fischer, Zbigniew Wojna, Yang Song, Sergio Guadarrama, et al. Speed/accuracy trade-offs for modern convolutional object detectors. In *Proceedings of the IEEE conference on computer vision and pattern recognition*, pages 7310–7311, 2017. 4, 12
- [20] Kai Kang, Hongsheng Li, Tong Xiao, Wanli Ouyang, Junjie Yan, Xihui Liu, and Xiaogang Wang. Object detection in videos with tubelet proposal networks. In *Proceedings of the IEEE Conference on Computer Vision and Pattern Recognition*, pages 727–735, 2017. 3
- [21] Sameer Kumar, Victor Bitorff, Dehao Chen, Chiachen Chou, Blake Hechtman, HyoukJoong Lee, Naveen Kumar, Peter Mattson, Shibo Wang, Tao Wang, et al. Scale mlperf-0.6 models on google tpu-v3 pods. arXiv preprint arXiv:1909.09756, 2019. 12
- [22] Alina Kuznetsova, Hassan Rom, Neil Alldrin, Jasper Uijlings, Ivan Krasin, Jordi Pont-Tuset, Shahab Kamali, Stefan Popov, Matteo Malloci, Tom Duerig, et al. The open images dataset v4: Unified image classification, object detection, and visual relationship detection at scale. *arXiv preprint arXiv:1811.00982*, 2018. 2
- [23] Hei Law and Jia Deng. Cornernet: Detecting objects as paired keypoints. In *Proceedings of the European Conference on Computer Vision (ECCV)*, pages 734–750, 2018. 3
- [24] Tsung-Yi Lin, Priya Goyal, Ross Girshick, Kaiming He, and Piotr Dollár. Focal loss for dense object detection. In *Proceedings of the IEEE international conference on computer vision*, pages 2980–2988, 2017. 3
- [25] Tsung-Yi Lin, Michael Maire, Serge Belongie, James Hays, Pietro Perona, Deva Ramanan, Piotr Dollár, and C Lawrence Zitnick. Microsoft coco: Common objects in context. In *European conference on computer vision*, pages 740–755. Springer, 2014. 2, 12
- [26] Mason Liu and Menglong Zhu. Mobile video object detection with temporally-aware feature maps. In *Proceedings* of the IEEE Conference on Computer Vision and Pattern Recognition, pages 5686–5695, 2018. 3
- [27] Wei Liu, Dragomir Anguelov, Dumitru Erhan, Christian Szegedy, Scott Reed, Cheng-Yang Fu, and Alexander C Berg. Ssd: Single shot multibox detector. In *European conference on computer vision*, pages 21–37. Springer, 2016. 3
- [28] Jiasen Lu, Dhruv Batra, Devi Parikh, and Stefan Lee. Vilbert: Pretraining task-agnostic visiolinguistic representations for vision-and-language tasks. arXiv preprint arXiv:1908.02265, 2019. 3
- [29] Wenjie Luo, Bin Yang, and Raquel Urtasun. Fast and furious: Real time end-to-end 3d detection, tracking and motion

forecasting with a single convolutional net. In *Proceedings of the IEEE conference on Computer Vision and Pattern Recognition*, pages 3569–3577, 2018. 3

- [30] Agnieszka Miguel, Sara Beery, Erica Flores, Loren Klemesrud, and Rana Bayrakcismith. Finding areas of motion in camera trap images. In *Image Processing (ICIP), 2016 IEEE International Conference on*, pages 1334–1338. IEEE, 2016. 3
- [31] Mohammad Sadegh Norouzzadeh, Anh Nguyen, Margaret Kosmala, Alexandra Swanson, Meredith S Palmer, Craig Packer, and Jeff Clune. Automatically identifying, counting, and describing wild animals in camera-trap images with deep learning. *Proceedings of the National Academy of Sciences*, 115(25):E5716–E5725, 2018. 1, 3
- [32] Joseph Redmon, Santosh Divvala, Ross Girshick, and Ali Farhadi. You only look once: Unified, real-time object detection. In *Proceedings of the IEEE conference on computer vision and pattern recognition*, pages 779–788, 2016. 3
- [33] Joseph Redmon and Ali Farhadi. Yolo9000: better, faster, stronger. In *Proceedings of the IEEE conference on computer* vision and pattern recognition, pages 7263–7271, 2017. 3
- [34] Shaoqing Ren, Kaiming He, Ross Girshick, and Jian Sun. Faster r-cnn: Towards real-time object detection with region proposal networks. In *Advances in neural information processing systems*, pages 91–99, 2015. 3, 4
- [35] Stefan Schneider, Graham W Taylor, and Stefan Kremer. Deep learning object detection methods for ecological camera trap data. In 2018 15th Conference on Computer and Robot Vision (CRV), pages 321–328. IEEE, 2018. 3
- [36] Ankit Parag Shah, Jean-Bapstite Lamare, Tuan Nguyen-Anh, and Alexander Hauptmann. Cadp: A novel dataset for cctv traffic camera based accident analysis. In 2018 15th IEEE International Conference on Advanced Video and Signal Based Surveillance (AVSS), pages 1–9. IEEE, 2018. 3
- [37] Mykhailo Shvets, Wei Liu, and Alexander C Berg. Leveraging long-range temporal relationships between proposals for video object detection. In *Proceedings of the IEEE International Conference on Computer Vision*, pages 9756–9764, 2019. 3
- [38] Weijie Su, Xizhou Zhu, Yue Cao, Bin Li, Lewei Lu, Furu Wei, and Jifeng Dai. Vl-bert: Pre-training of generic visuallinguistic representations. *arXiv preprint arXiv:1908.08530*, 2019. 3
- [39] Chen Sun, Austin Myers, Carl Vondrick, Kevin Murphy, and Cordelia Schmid. Videobert: A joint model for video and language representation learning. arXiv preprint arXiv:1904.01766, 2019. 3
- [40] Alexandra Swanson, Margaret Kosmala, Chris Lintott, Robert Simpson, Arfon Smith, and Craig Packer. Snapshot serengeti, high-frequency annotated camera trap images of 40 mammalian species in an african savanna. *Scientific data*, 2:150026, 2015. 6, 8
- [41] Zhi Tian, Chunhua Shen, Hao Chen, and Tong He. Fcos: Fully convolutional one-stage object detection. arXiv preprint arXiv:1904.01355, 2019. 3
- [42] Grant Van Horn, Oisin Mac Aodha, Yang Song, Yin Cui, Chen Sun, Alex Shepard, Hartwig Adam, Pietro Perona, and

Serge Belongie. The inaturalist species classification and detection dataset. In *Proceedings of the IEEE conference on computer vision and pattern recognition*, pages 8769–8778, 2018. 2, 12

- [43] Ashish Vaswani, Noam Shazeer, Niki Parmar, Jakob Uszkoreit, Llion Jones, Aidan N Gomez, Łukasz Kaiser, and Illia Polosukhin. Attention is all you need. In *Advances in neural information processing systems*, pages 5998–6008, 2017. 3, 5
- [44] Alexander Gomez Villa, Augusto Salazar, and Francisco Vargas. Towards automatic wild animal monitoring: Identification of animal species in camera-trap images using very deep convolutional neural networks. *Ecological Informatics*, 41:24–32, 2017. 3
- [45] Xiaolong Wang, Ross Girshick, Abhinav Gupta, and Kaiming He. Non-local neural networks. In *Proceedings of the IEEE Conference on Computer Vision and Pattern Recognition*, pages 7794–7803, 2018. 3
- [46] Chao-Yuan Wu, Christoph Feichtenhofer, Haoqi Fan, Kaiming He, Philipp Krahenbuhl, and Ross Girshick. Long-term feature banks for detailed video understanding. In Proceedings of the IEEE Conference on Computer Vision and Pattern Recognition, pages 284–293, 2019. 3
- [47] Haiping Wu, Yuntao Chen, Naiyan Wang, and Zhaoxiang Zhang. Sequence level semantics aggregation for video object detection. In *Proceedings of the IEEE International Conference on Computer Vision*, pages 9217–9225, 2019. 3
- [48] Saining Xie, Chen Sun, Jonathan Huang, Zhuowen Tu, and Kevin Murphy. Rethinking spatiotemporal feature learning: Speed-accuracy trade-offs in video classification. In *Proceedings of the European Conference on Computer Vision* (ECCV), pages 305–321, 2018. 3, 6
- [49] Feng Xiong, Xingjian Shi, and Dit-Yan Yeung. Spatiotemporal modeling for crowd counting in videos. pages 5151– 5159, 2017. 3
- [50] Hayder Yousif, Jianhe Yuan, Roland Kays, and Zhihai He. Fast human-animal detection from highly cluttered cameratrap images using joint background modeling and deep learning classification. In *Circuits and Systems (ISCAS), 2017 IEEE International Symposium on*, pages 1–4. IEEE, 2017.
 3
- [51] Xiaoyuan Yu, Jiangping Wang, Roland Kays, Patrick A Jansen, Tianjiang Wang, and Thomas Huang. Automated identification of animal species in camera trap images. EURASIP Journal on Image and Video Processing, 2013(1):52, 2013. 3
- [52] Shanghang Zhang, Guanhang Wu, Joao P Costeira, and José MF Moura. Fcn-rlstm: Deep spatio-temporal neural networks for vehicle counting in city cameras. In *Proceedings of the IEEE International Conference on Computer Vision*, pages 3667–3676, 2017. 3
- [53] Shanghang Zhang, Guanhang Wu, Joao P Costeira, and Jose MF Moura. Understanding traffic density from largescale web camera data. In *Proceedings of the IEEE Conference on Computer Vision and Pattern Recognition*, pages 5898–5907, 2017. 3, 6
- [54] Zhi Zhang, Zhihai He, Guitao Cao, and Wenming Cao. Animal detection from highly cluttered natural scenes using spa-

tiotemporal object region proposals and patch verification.*IEEE Transactions on Multimedia*, 18(10):2079–2092, 2016.3

- [55] Han Zhao, Shanghang Zhang, Guanhang Wu, José MF Moura, Joao P Costeira, and Geoffrey J Gordon. Adversarial multiple source domain adaptation. In *Advances in Neural Information Processing Systems*, pages 8559–8570, 2018. 3
- [56] Xingyi Zhou, Dequan Wang, and Philipp Krähenbühl. Objects as points. arXiv preprint arXiv:1904.07850, 2019. 3
- [57] Xizhou Zhu, Jifeng Dai, Lu Yuan, and Yichen Wei. Towards high performance video object detection. In Proceedings of the IEEE Conference on Computer Vision and Pattern Recognition, pages 7210–7218, 2018. 3
- [58] Xizhou Zhu, Yujie Wang, Jifeng Dai, Lu Yuan, and Yichen Wei. Flow-guided feature aggregation for video object detection. In *Proceedings of the IEEE International Conference* on Computer Vision, pages 408–417, 2017. 3
- [59] Xizhou Zhu, Yuwen Xiong, Jifeng Dai, Lu Yuan, and Yichen Wei. Deep feature flow for video recognition. In *Proceedings of the IEEE Conference on Computer Vision and Pattern Recognition*, pages 2349–2358, 2017. 3

Supplementary Material

A. Implementation Details

We implemented our attention modules within the Tensorflow Object Detection API open-source Faster-RCNN architecture with Resnet 101 backbone [19]. Faster-RCNN optimization and model parameters are not changed between the single-frame baseline and our experiments, and we ensure robust single-frame baselines via hyperparameter sweeps. We train on Google TPUs (v3) [21] using MomentumSGD with weight decay 0.0004 and momentum 0.9. We construct each batch using 32 clips, drawing four frames for each clip spaced 1 frame apart and resizing to 640×640 . Batches are placed on 8 TPU cores, colocating frames from the same clip. We augment with random flipping, ensuring that the memory banks are flipped to match the current frames to preserve spatial consistency. All our experiments use a softmax temperature of T = .01 for the attention mechanism, which we found in early experiments to outperform .1 and 1.

B. Dataset Statistics and Per-Class Performance

Each of the real-world datasets (Snapshot Serengeti, Caltech Camera Traps, and CityCam) has a long-tailed distribution of classes, which can be seen in Figure 10. Dealing with imbalanced data is a known challenge across machine learning disciplines [4, 42], with rare classes (classes not well-represented during training) frequently proving difficult to recognize.

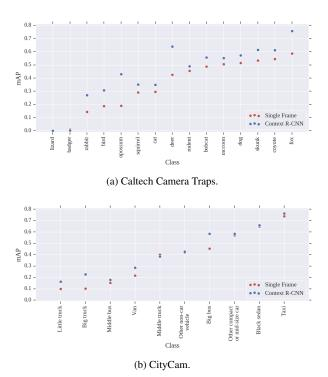
In Figure 5 in the main text, we demonstrate that the per-class performance universally improves for Snapshot Serengeti (SS). In Figure 8, we show the per-class performance for Caltech Camera Traps (CCT). and CityCam (CC). Performance on CCT improves for all classes from the single frame model. We see that for one class in CC, "Middle Truck", our method performs slightly worse; However, this class is relatively ambiguous, as the concept of "middle" size is not well-defined.

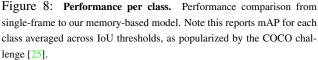
C. Spatiotemptoral Encodings

We normalize the spatial and temporal information for each object we include in the contextual memory bank. In order to do so, we choose to use a single float between 0 and 1 to represent each of: year, month, day, hour, minute, x center coordinate, y center coordinate, object width, and object height.

We normalize each element as follows:

• Year: We select a reasonable window of possible years covered by our data, 1990-2030. We normalize the year within that window, representing the year in question as $\frac{year-1990}{2030-1990}$.





- Month: We normalize the month of the year by 12 months, *i.e.* $\frac{month}{12}$.
- **Day**: We normalize the day of the month by 31 days for simplicity, regardless of how many days there are in the month in question, *i.e.* $\frac{day}{31}$.
- Hour: We normalize the hour of the day by 24 hours, *i.e.* $\frac{hour}{24}$.
- **Minute**: We normalize the minute of the hour by 60 minutes, *i.e.* $\frac{minute}{60}$.
- X Center Coordinate: We normalize the x coordinate pixel location by the width of the image in pixels, *i.e.* <u>x-center-location (pixels)</u> <u>image-width (pixels)</u>
- Y Center Coordinate: We normalize the y coordinate pixel location by the height of the image in pixels, *i.e.* <u>y-center-location (pixels)</u> <u>image_height (pixels)</u>
- Width of Object: We normalize the object width in pixels by the width of the image in pixels, *i.e.* <u>object.width (pixels)</u> <u>image.width (pixels)</u>
- **Height of Object**: We normalize the object height in pixels by the height of the image in pixels, *i.e.* <u>object_height (pixels)</u> <u>image_height (pixels)</u>

D. Camera Movement

Our system has no hard requirements about the camera being static, instead we leverage the fact that it is static



(a) Before.



(b) After.

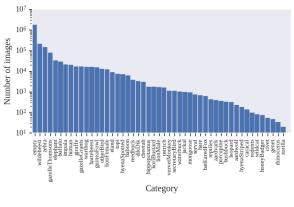
Figure 9: Our system is robust to a static camera being accidentally shifted. Before and after example of a camera that had been bumped by an animal. The images are from the same camera. The first image was taken August 8th 2010, the next August 9th 2010. We find that the system can still utilize contextual information across a camera shift.

implicitly through our memory bank to provide appropriate and relevant context. We find that our system is robust to static cameras that get moved, unlike traditional background modeling approaches. In Snapshot Serengeti in particular, the animals have a tendency to rub against the camera posts and cause camera shifts over time. Figure 9 shows a "before and after" example of a camera being bumped or moved.

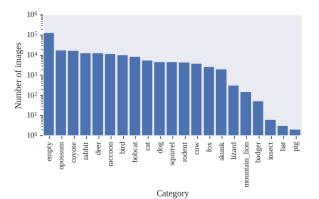
E. Attention Visualization

In Figure 4 in the main text, we visualize attention over time for two examples from Snapshot Serengeti. In Figure 11 we show examples from Caltech Camera Traps. Similarly to the visualizations of attention on SS, we see that attention is adaptive to the most relevant information, paying attention across time as needed. The model consistently learns to attend to objects of the same class.

In Figure 12, we visualize how Context R-CNN learns to learn and attend to unlabeled background classes, namely rocks and bushes. Remember that these exact camera locations were never seen during training, so the model has learned to use temporal context to determine when to ignore these salient background classes. It learns to cluster



(a) Snapshot Serengeti.



(b) Caltech Camera Traps.

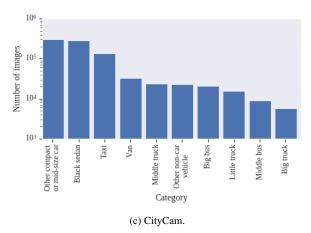


Figure 10: Imbalanced class distributions. Images per category for each of the three datasets. Note the y-axis is in log scale.

background objects of a certain type, for example bushes, across the frames at a given location. Note that these attended background objects are not always the same instance of the class, which makes sense as background classes may maintain visual similarity within a scene even if they aren't the exact same instance of that type. Species of plants or types of rock are often geographically clustered.

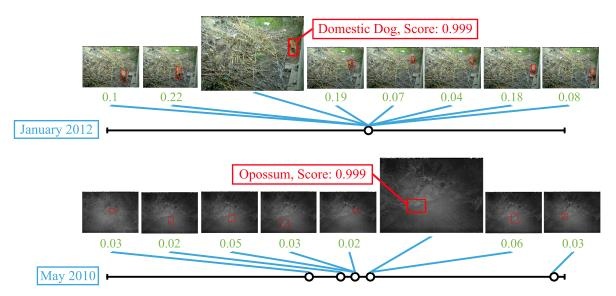


Figure 11: Visualizing attention. In each example, the keyframe is shown at a larger scale, with Context R-CNN's detection, class, and score shown in red. We consider a time horizon of one month, and show the images and boxes with highest attention weights (shown in green). The model pays attention to objects of the same class, and the distribution of attention across time can be seen in the timelines below each example.

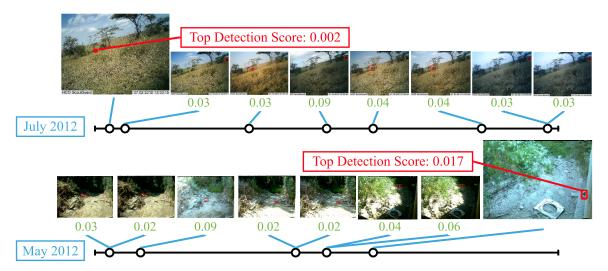


Figure 12: Visualizing attention on background classes. In each example, the keyframe is shown at a larger scale, with Context R-CNN's detection, class, and score shown in red. We consider a time horizon of one month, and show the images and boxes with highest attention weights (shown in green). The first example is from SS, it shows a detected bush (an unlabeled, background class), and shows that Context R-CNN attends to the same bush over time, as well as *different* bushes in the frame. In the second example, from CCT, we see a similar situation with the background class "rock."