Microscopic cluster study of the ¹⁰Be and ¹¹Be nuclei

Pierre Descouvement^{1,2} and Naoyuki Itagaki²

¹ Physique Nucléaire Théorique et Physique Mathématique, C.P. 229,
 Université Libre de Bruxelles (ULB), B 1050 Brussels, Belgium pdesc@ulb.ac.be
 ² Yukawa Institute for Theoretical Physics, Kyoto University, 606-8502 Kyoto, Japan (Dated: December 10, 2019)

We use a microscopic multicluster model to investigate the structure of 10 Be and of 11 Be. These nuclei are described by $\alpha + \alpha + n + n$ and $\alpha + \alpha + n + n + n$ configurations, respectively, within the Generator Coordinate Method (GCM). The 4- and 5-body models raise the problem of a large number of generator coordinates (6 for 10 Be and 9 for 11 Be), which requires specific treatment. We address this issue by using the Stochastic Variational Method (SVM), which is based on an optimal choice of the basis functions, generated randomly. The model provides good energy spectra for low-lying states of both nuclei. We also compute rms radii and densities, as well as electromagnetic transition probabilities. We analyze the structure of 10 Be and of 11 Be by considering energy curves, where one of the generator coordinates is fixed during the minimization procedure.

I. INTRODUCTION

Nuclear clustering is a well-established phenomenon. In particular, the α particle, due to its large binding energy, is a typical cluster in light nuclei. About 50 years ago, the seminal paper of Ikeda and his collaborators [1] showed that α -clustering is expected near the α threshold of 4N nuclei. This conjecture leads to the famous Ikeda diagram and was remarkably confirmed by theory and by experiment. It was even extended to $N \neq Z$ nuclei (see recent reviews in Refs. [2–5]. For example, α +¹⁴C cluster states are known in ¹⁸O for a long time [6].

Neutron-rich nuclei, in particular in the low-mass region of the nuclear chart, require specific attention. If α clustering is expected, the role of the external neutrons should be addressed by specific methods. A typical example is ⁶He, which requires three-body models to accurately describe the halo neutrons. Beryllium isotopes are particularly interesting: ⁸Be is the archetype of α -cluster nuclei. Although unstable, the ground state is well known to have a marked $\alpha + \alpha$ cluster structure. Going to heavier Be isotopes require multicluster approaches, where the $\alpha + \alpha$ structure persists, but where the additional neutrons play a role. Multicluster descriptions have been proposed in the past within the Generator Coordinate Method [7], the Antisymmetrized Molecular Dynamics [8, 9], the molecular model [10–15] or the Resonating Group Method [16, 17]. An experimental review of Z=2-4 neutron-rich isotopes can be found in Ref. [18].

In the present work, we aim to investigate the 10 Be and 11 Be isotopes within the $\alpha + \alpha + n + n$ and $\alpha + \alpha + n + n + n$ Generator Coordinate Method (GCM). A previous study on 9 Be [19] within this microscopic approach shows that the $\alpha + \alpha + n$ model is able to reproduce many 9 Be properties. The main issue in 10 Be and 11 Be is a large number of independent coordinates. In other words, accurate bases require large numbers of functions. This problem can be efficiently addressed by the Stochastic Variational Method (SVM), where a random choice of

the basis sets is performed, which permits optimizing the basis [20, 21]. A recent application of the SVM to 6 Li, considered as a six-body system, has been performed in Ref. [22].

The paper is organized as follows. In sect. II, we briefly present the microscopic model, and provide some detail about our use of the SVM. Sections III and IV are devoted to the ¹⁰Be and ¹¹Be nuclei, respectively. Concluding remarks and outlook are presented in sect. V.

II. THE MICROSCOPIC MULTICLUSTER MODEL

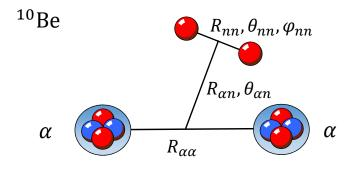
A. Wave functions

The 10 Be and 11 Be isotopes are described in a multicluster model, involving two α particles and two or three external neutrons (see Fig. 1). The Hamiltonian of the system is given by

$$H = \sum_{i=1}^{A} t_i - T_{c.m.} + \sum_{i < j=1}^{A} v_{ij}, \tag{1}$$

where t_i is the kinetic energy of nucleon i, and v_{ij} a nucleon-nucleon interaction (A=10 or 11). The c.m. motion is treated by removing the c.m. kinetic energy $T_{c.m.}$. We adopt the Minnesota interaction [23] as central force, complemented by a short-range spin-orbit term [19]. The Minnesota force contains one parameter, the admixture parameter u, whose standard value is u=1, but which can be slightly modified to reproduce important properties of the system. In our work, u is adjusted on the binding energies of 10 Be or 11 Be. The Coulomb force is treated exactly.

The wave functions are defined within the GCM [3, 24, 25]. In this microscopic multicluster model, the ^{10,11}Be isotopes are described by various parameters, referred to as the generator coordinates [3, 24], which are illustrated in Fig. 1. As a general statement, the number of generator coordinates increases with the number of



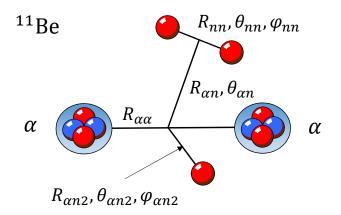


FIG. 1. $^{10}\mathrm{Be}$ and $^{11}\mathrm{Be}$ configurations with the definitions of the various generator coordinates.

clusters N_C . For ${}^9\mathrm{Be}$ [19], we have $N_C=3$. For ${}^{10}\mathrm{Be}$, this number increases to $N_C=6$. These parameters are: $R_{\alpha\alpha}$ is the distance between the α particles, $R_{\alpha n}$ is the distance between the neutron and $\alpha-\alpha$ center-of-mass, R_{nn} is the distance between the external neutrons; three angles $(\theta_{\alpha n}, \theta_{nn}, \varphi_{nn})$ complement the list. For the ${}^{11}\mathrm{Be}$ nucleus, the additional neutron introduces three new generator coordinates $(\theta_{\alpha n2}, \theta_{nn2}, \varphi_{nn2}$ - see Fig. 1).

For the sake of clarity, we denote as [R] the set of generator coordinates. In other words, $[R] = (R_{\alpha\alpha}, R_{\alpha n}, \theta_{\alpha n}, R_{nn}, \theta_{nn}, \varphi_{nn})$ for 10 Be and $[R] = (R_{\alpha\alpha}, R_{\alpha n}, \theta_{\alpha n}, R_{nn}, \theta_{nn}, \varphi_{nn}, \theta_{\alpha n2}, \theta_{nn2}, \varphi_{nn2})$ for 11 Be. Of course these large numbers of generator coordinates raise the problem of the basis selection. This is addressed by the Stochastic Variational Method (SVM) [20, 21] which will be briefly presented in the next subsection.

We first discuss the GCM matrix elements. Let us consider a multicluster wave function as

$$\Phi^{[k]}([R], \Omega) = \mathcal{A}\phi_{\alpha}(\boldsymbol{S}_{1})\phi_{\alpha}(\boldsymbol{S}_{2})\phi_{n}^{k_{1}}(\boldsymbol{S}_{3})\phi_{n}^{k_{2}}(\boldsymbol{S}_{4})$$
(for ¹⁰Be),
$$= \mathcal{A}\phi_{\alpha}(\boldsymbol{S}_{1})\phi_{\alpha}(\boldsymbol{S}_{2})\phi_{n}^{k_{1}}(\boldsymbol{S}_{3})\phi_{n}^{k_{2}}(\boldsymbol{S}_{4})\phi_{n}^{k_{3}}(\boldsymbol{S}_{5})$$
(for ¹¹Be),
(2)

where \mathbf{S}_i are the locations of the clusters, defined from the generator coordinates [R] and from the Euler angles Ω . In this definition, $\phi_{\alpha}(\mathbf{S})$ is an α cluster wave function defined as a $(0s)^4$ Slater determinant, and $\phi_n^k(\mathbf{S})$ is a neutron spinor with spin projection k. The A-body antisymmetrization is taken into account through the operator \mathcal{A} . In Eq. (2), [k] stands for the set of spin projections, i.e. $[k] = (k_1, k_2)$ for ¹⁰Be and $[k] = (k_1, k_2, k_3)$ for ¹¹Be. To simplify the calculations we assume $k_1 = -k_2 = 1/2$ which represents the dominant component.

In a second step, the basis function (2) is projected an angular momentum and on parity. A projected basis function is therefore given by

$$\Phi_K^{JM}([R]) = \frac{1}{8\pi^2} \int \mathcal{D}_{MK}^{J\star}(\Omega) \mathcal{R}(\Omega) \Phi^{[k]}([R], \Omega) d\Omega, (3)$$

where $\mathcal{D}_{MK}^{J}(\Omega)$ is a Wigner function, $\mathcal{R}(\Omega)$ the rotation operator, and K is the projection on the intrinsic axis. The parity projection is performed by superposing another function where the center locations are inverted; in a schematic notation, we have

$$\Phi_K^{JM\pi}([R]) = \frac{1}{2} (\Phi_K^{JM}([R]) + \pi \Phi_K^{JM}(-[R])).$$
 (4)

Finally, the total wave function of the system is given by superposition of many projected basis functions (4), as

$$\Psi^{JM\pi} = \sum_{nK} f_K^{J\pi}([R_n]) \Phi_K^{JM\pi}([R_n]), \tag{5}$$

where $f_K^{J\pi}([R_n])$ is the generator function, and is obtained from the diagonalization of the Hamiltonian and overlap kernels

$$H_{Kn,K'n'}^{J\pi} = \langle \Phi_K^{JM\pi}([R_n]) | H | \Phi_{k'}^{JM\pi}([R_{n'}]) \rangle, N_{Kn,K'n'}^{J\pi} = \langle \Phi_K^{JM\pi}([R_n]) | \Phi_{k'}^{JM\pi}([R_{n'}]) \rangle.$$
 (6)

These matrix elements, as well as those of other operators (rms radii, densities, electromagnetic operators) are obtained from three-dimensional integrals over the Euler angles. As a large number of matrix elements (6) is necessary, in particular when we optimize the basis with the SVM, a special attention must be paid to the efficiency and to the parallelization of the codes.

B. Brief description of the SVM

The main issue in the present model is to find an optimal set of basis functions, keeping the total number within reasonable limits. The ¹⁰Be and ¹¹Be nuclei are described by 6 and 9 generator coordinates, respectively. Obviously, using a standard mesh over each coordinate is not feasible. This problem can be efficiently addressed by using the SVM, widely used in problems dealing with large bases (see, for example, Ref. [22] for a recent application).

The SVM has been described in previous references [20, 21], and we only give here a brief overview. The SVM is based on a random selection of the basis set. A first set is determined by generating randomly N_S sets

and by choosing the minimum energy. The second basis set is obtained in the same way but is coupled to the first set. The process is then repeated until the energy remains nearly constant. Of course, the computer times rapidly increase when the size of the basis increases. In practice, we found that $N_S \approx 25-30$ gives a fair convergence. The calculations can be tested by repeating the process with another initial set of basis functions. Obtaining close results is a reliable indication that the energy is converged. This method allows to significantly reduce the computer times and memory requirements.

III. THE ¹⁰Be NUCLEUS

The energy convergence is illustrated in Fig. 2 for several $J\pi$ values. We use the Minnesota parameter u = 0.973 which reproduces the experimental binding energy with respect to the $\alpha + \alpha + n + n$ threshold (-8.64) MeV). Experimental states are shown on the right part of the figure. The calculation predicts a 2⁺ excitation energy in excellent agreement with the experiment, although a 2^+_2 state is found below the experimental energy. The convergence is reasonable with about 400 basis functions. We find 0_2^+ and 1^- states whose energies differ by 1-2 MeV from the experiment. The 0_2^+ state is known to have an α +⁶He cluster structure [26], and its theoretical energy might be slightly improved by constraining the random selection to such configurations. For the negative-parity states, a different u value would permit to reproduce more precisely the experimental energy.

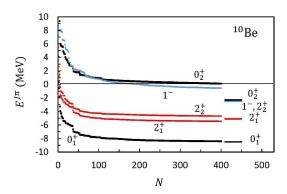


FIG. 2. Convergence of 10 Be energies with respect to the number of basis functions N. The energies are defined from the $\alpha+\alpha+n+n$ threshold. Experimental energies of low-lying states are shown on the right of the figure.

The ground-state proton and neutron densities of the 10 Be ground state are presented in Fig. 3. The transition density between an initial state i and a final state f is defined as

$$\rho_{pn}^{i,f}(\mathbf{r}) = \langle \Psi^{J_f M_f \pi_f} | \sum_{i=1}^{A} \left(\frac{1}{2} \pm t_{iz} \right) \delta(\mathbf{r} - \mathbf{r}_i) | \Psi^{J_i M_i \pi_i} \rangle, \tag{7}$$

where t_i is the isposin of nucleon i, and the signs "+"

and "-" correspond to the neutron and proton densities, respectively. These densities are expanded in multipoles [27] as

$$\rho_{pn}^{i,f}(\mathbf{r}) = \sum_{\lambda} \langle J_f M_f \lambda M_f - M_i | J_i M_i \rangle \rho_{pn,\lambda}^{J_j J_i}(r) Y_{\lambda M_f - M_i}^*(\Omega_r),$$
(8)

and are computed as explained in Ref. [19]. The monopole ($\lambda = 0$) densities of the ground state are normalized such that

$$\sqrt{4\pi} \int \rho_p(r) r^2 dr = Z$$

$$\sqrt{4\pi} \int \rho_n(r) r^2 dr = N,$$
(9)

where Z = 4 and N = 6 for the ¹⁰Be nucleus.

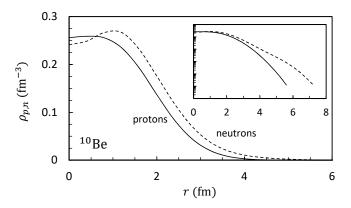


FIG. 3. Proton (solid lines) and neutron (dashed lines) monopole densities of the ¹⁰Be ground state. The inset shows the same densities plotted in a logarithmic scale.

As expected, the neutron density extends to larger distances, owing to the presence of the external neutrons. From these densities, we obtain the rms radii presented in Table I, and compared with the experimental data of Ref. [28]. The proton radius $\sqrt{\langle r^2 \rangle_p}$ is an excellent agreement with experiment, but the matter radius $\sqrt{\langle r^2 \rangle}$ is slightly larger. Notice that the experimental values are partly model dependent.

With the GCM wave functions, we can also compute the E2 transition probability. Our value is lower than experiment, which suggests that an effective charge is necessary. This is not surprising in neutron-rich nuclei, where polarization effects usually require an effective charge which simulates neutron effects.

TABLE I. ¹⁰Be properties.

	GCM	Exp.	Ref.
$\sqrt{\langle r^2 \rangle_p} \text{ (fm)}$	2.27	2.357 ± 0.018	[29]
$\sqrt{\langle r^2 \rangle_n}$ (fm)	2.67		
$\sqrt{\langle r^2 \rangle}$ (fm)	2.52	2.30 ± 0.02	[28]
$B(E2, 0^+ \to 2^+) (e^2.\text{fm}^4)$	28.3	52 ± 6	[30]

To have a deeper insight on the 10 Be structure, we have investigated energy curves, where one of the generator coordinate is fixed. The energy curves are presented in Fig. 4 for $R_{\alpha\alpha}$, $R_{\alpha n}$ and R_{nn} . Figure 4(a) shows that the minimum of the energy is obtained for $R_{\alpha\alpha} \approx 3$ fm, which is lower than in 9 Be (≈ 4 fm) but still significant. The α -cluster structure is stronger for $J=1^-$, in agreement with the $\alpha+^6$ He configuration suggested in Ref. [26]. For $R_{\alpha n}$, the minimum is found near $R_{\alpha n} \approx 2$ fm. For R_{nn} , however, the energy is minimum near $R_{nn} \approx 3$ fm. This result stresses the importance of a 4-body model for 10 Be. A simple dineutron approximation for the external neutrons would not provide accurate wave functions.

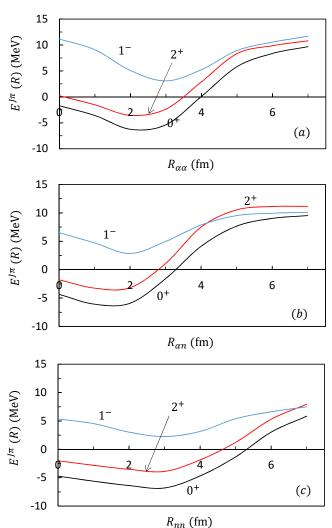


FIG. 4. Energy of the ¹⁰Be system (with respect to the $\alpha + \alpha + n + n$ threshold) as a function of $R_{\alpha\alpha}$ (a), $R_{\alpha n}$ (b) and R_{nn} (c).

IV. THE ¹¹Be NUCLEUS

The ¹¹Be nucleus has attracted much interest over the last decades, owing to the well-known parity inversion

[31] and to the low binding energy of the ground state. This property makes $^{11}\mathrm{Be}$ an ideal example of a one-neutron halo nucleus. Many microscopic studies have been devoted to $^{11}\mathrm{Be}$: the GCM [7, 32], the AMD [33] and, more recently the No Core Shell Model [34] where it is shown an explicit treatment of the $^{10}\mathrm{Be} + n$ cluster structure is necessary to reproduce the large B(E1) transition probability between the $1/2^+$ ground state and the $1/2^-$ first excited state. In most models, however, the parity inversion cannot be reproduced with a common interaction. A parity-dependent interaction must be adopted.

In the present work, we aim to investigate the ¹¹Be structure in the framework of a multicluster approach. An improvement with respect to Ref. [7] is the use of a more efficient method to select the optimal basis, and therefore to get more precise properties of ¹¹Be. As mentioned in the introduction, the GCM description of ¹¹Be involves 9 generator coordinates, and the use of the SVM turns out to be quite useful to keep the basis within reasonable sizes.

We first illustrate the energy convergence of various states in Fig. 5. The admixture parameter u has been adjusted to the experimental neutron separation energy. With u = 1.066 for positive parity and u = 0.893 for negative parity, we reproduce the energy of the $1/2^+$ and $1/2^-$ states (-0.50 MeV and -0.18 MeV, respectively, with respect to the ${}^{10}\text{Be} + n$ threshold). Reproducing the experimental binding energies is crucial for the asymptotic part of the wave functions. Figure 5 shows that a fair convergence can be achieved with about 600 - 700basis functions. A similar number of basis functions has been employed for the 6-nucleon description of ⁶Li [22]. The model not only provides the ground state and the first excited state, but a realistic description of low-lying resonances is also obtained. For these resonances, the energies are in reasonable agreement with the experiment.

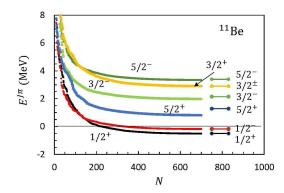


FIG. 5. Convergence of ¹¹Be energies with respect to the number of basis functions N. The energies are defined from the $\alpha + \alpha + n + n + n$ threshold. Experimental energies of low-lying states are shown on the right side of the figure.

Figure 6 presents the 11 Be proton and neutron densities for the $1/2^+$ and $1/2^-$ states. For both states, the proton density is rather peaked near the origin. In

contrast, the neutron densities extend to large distances. This is a well-known effect, due to the weak binding energy of the last neutron. The rms radii, obtained from the densities, are displayed in Table II. The proton and matter radii of the ground state are smaller than the experimental values, a result consistent with the previous study of Ref. [7]. Most likely, other configurations are necessary to improve the comparison with experiment. The B(E1) value is also underestimated by the GCM. This was already observed in previous multicluster calculations [7, 33], and in the NCSM [34]. The authors of Ref. [34] suggest that an explicit account of 10 Be + n configurations is necessary to reproduce the large experimental value.

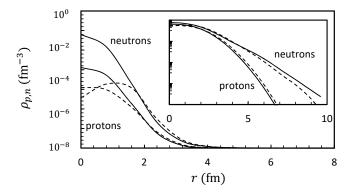


FIG. 6. Proton and neutron densities of the 10 Be ground state (solid lines) and of the $1/2^-$ state(dashed lines). The inset shows the same densities plotted in a logarithmic scale.

TABLE II. ¹¹Be properties.

	GCM	Exp.	Ref.
$\sqrt{\langle r^2 \rangle_p}$ (fm)	1.94	2.463 ± 0.015	[29]
$\sqrt{\langle r^2 \rangle_n}$ (fm)	2.56		
$\sqrt{\langle r^2 \rangle}$ (fm)	2.36	2.73 ± 0.05	[35]
$B(E1, 1/2^+ \to 1/2^-)$ (W.u.)	6.3×10^{-3}	0.360 ± 0.033	[36]

In Fig. 7, we analyse various energy curves of ¹¹Be. In each case, a generator coordinate is kept fixed, and the SVM is applied to the eight remaining generator coordinates. Although these curves cannot be strictly considered as potentials, they provide a valuable insight into the structure of ¹¹Be. The minimum for $R_{\alpha\alpha}$ is found near $R_{\alpha\alpha} \approx 2$ fm, i.e. a value smaller than in ¹⁰Be. This result confirms that the $\alpha + \alpha$ distance decreases when the number of external nucleon increases [7]. For $R_{\alpha n}$, the minimum is rather flat up to $R_{\alpha n} \approx 2$ fm. Large values are therefore unlikely. The R_{nn} dependence is quite interesting: it shows a weak variation of the total energy. Consequently, it is important to include several configurations covering a wide interval. This conclusion holds for all considered states. The dependence on $R_{\alpha n2}$, i.e. on the distance between the $\alpha + \alpha$ c.m. and the third neutron, presents a flat minimum around $R_{\alpha n} \approx 2$ fm.

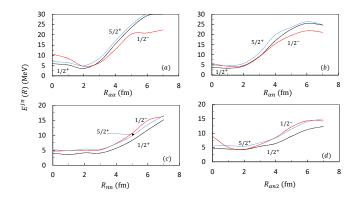


FIG. 7. Energy of the ¹¹Be system (with respect to the $\alpha + \alpha + n + n$ threshold) as a function of $R_{\alpha\alpha}$ (a), $R_{\alpha n}$ (b), $R_{\alpha n2}$ (c) and R_{nn} (d).

V. CONCLUSION

The main goal of this paper is to investigate the 10 Be and 11 Be nuclei within a microscopic multicluster model. The only adjustable parameter is the admixture parameter u, involved in the Minnesota interaction, and fitted on the binding energy of the ground states. A challenge with many-body approaches is to cope with a large number of generator coordinates or, in other words, with a large number of degrees of freedom. We have confirmed that the SVM provides an excellent framework to address this issue. Although computer times are still quite long, they remain within reasonable limits on modern computers.

The multicluster model is based on two α clusters, and 2 or 3 surrounding neutrons. It provides an excellent description of the low-energy spectrum of both nuclei. In particular, ¹¹Be is nicely reproduced, not only for bound states but also for resonances. The stability of the energies with the number of basis functions (see Fig. 5) shows that we also have a fair description of the continuum.

We have used the GCM wave functions to compute various properties. In particular, the 10 Be and 11 Be densities could be used to determine folding potentials. In 10 Be, the rms radii are in good agreement with the experiment. A small effective charge should be introduced to improve the agreement for the B(E2) value. The rms radii in 11 Be, however, are somewhat underestimated, and the B(E1) value is much smaller than the experiment. This is not surprising in a multicluster model [7, 33], and even in the NCSM [34]. As suggested in Ref. [34], couplings to 10 Be + n configurations should be introduced explicitly.

Finally, we have analysed the structure of $^{10}\mathrm{Be}$ and $^{11}\mathrm{Be}$ with the energy curves, where one of the generator coordinates is fixed. This approach provides a qualitative overview of the nucleus. The $\alpha+\alpha$ clustering decreases from $^{10}\mathrm{Be}$ to $^{11}\mathrm{Be}$. It should likely disappear for heavier Be isotopes, such as $^{14}\mathrm{Be}$.

ACKNOWLEDGEMENT

P. D. acknowledges the hospitality of the Yukawa Institute for Theoretical Physics, where most of this work was performed. This work was supported by the Fonds de

- la Recherche Scientifique FNRS under Grant Numbers 4.45.10.08 and J.0049.19. Computational resources have been provided by the Consortium des quipements de Calcul Intensif (CCI), funded by the Fonds de la Recherche Scientifique de Belgique (F.R.S.-FNRS) under Grant No. 2.5020.11 and by the Walloon Region. P. D. is Directeur de Recherches of F.R.S.-FNRS, Belgium.
- K. Ikeda, N. Takigawa, and H. Horiuchi, Prog. Theor. Phys. Suppl., E68, 464 (1968).
- [2] H. Horiuchi, K. Ikeda, and K. Katō, Prog. Theor. Phys. Suppl., 192, 1 (2012).
- [3] P. Descouvement and M. Dufour, Clusters in Nuclei, Vol.2, volume 848 of Lecture Notes in Physics, (Springer Berlin Heidelberg, 2012).
- [4] M. Kimura, T. Suhara, and Y. Kanada-En'yo, Eur. Phys. J., A52, 373 (2016).
- [5] Y. Kanada-En'yo and H. Horiuchi, Frontiers of Physics, 13, 132108 (2018).
- [6] P. Descouvement and D. Baye, Phys. Rev. C, 31, 2274 (1985).
- [7] P. Descouvemont, Nucl. Phys. A, **699**, 463 (2002).
- [8] Y. Kanada-En'yo and H. Horiuchi, Prog. Theor. Phys. Supp., 142, 205 (2001).
- [9] Y. Kanada-En'yo, Phys. Rev. C, 66, 011303 (2002).
- [10] N. Itagaki and S. Okabe, Phys. Rev. C, 61, 044306 (2000).
- [11] N. Itagaki, S. Okabe, and K. Ikeda, Phys. Rev. C, 62, 034301 (2000).
- [12] N. Itagaki, S. Hirose, T. Otsuka, S. Okabe, and K. Ikeda, Phys. Rev. C, 65, 044302 (2002).
- [13] M. Ito, Phys. Lett. B, 636, 293 (2006).
- [14] N. Itagaki, M. Ito, M. Milin, T. Hashimoto, H. Ishiyama, and H. Miyatake, Phys. Rev. C, 77, 067301 (2008).
- [15] M. Ito, N. Itagaki, H. Sakurai, and K. Ikeda, Phys. Rev. Lett., 100, 182502 (2008).
- [16] K. Arai, Phys. Rev. C, **69**, 014309 (2004).
- [17] Y. Ogawa, K. Arai, Y. Suzuki, and K. Varga, Nucl. Phys. A, 673, 122 (2000).
- [18] H. T. Fortune, Eur Phys. J., **A54**, 51 (2018).
- [19] P. Descouvement and N. Itagaki, Phys. Rev. C, 97, 014612 (2018).
- [20] V. I. Kukulin and V. M. Krasnopol'sky, J. Phys. G, 3, 795 (1977).
- [21] K. Varga and Y. Suzuki, Phys. Rev. C, **52**, 2885 (1995).

- [22] S. Satsuka and W. Horiuchi, Phys. Rev. C, 100, 024334 (2019).
- [23] D. R. Thompson, M. LeMere, and Y. C. Tang, Nucl. Phys. A, 286, 53 (1977).
- [24] H. Horiuchi, Prog. Theor. Phys. Suppl., 62, 90 (1977).
- [25] Y. C. Tang, in Topics in Nuclear Physics II, Lecture Notes in Physics, Springer, Berlin., 145, 572 (1981).
- [26] K. Fujimura, D. Baye, P. Descouvemont, Y. Suzuki, and K. Varga, Phys. Rev. C, 59, 817 (1999).
- [27] M. Kamimura, Nucl. Phys. A, **351**, 456 (1981).
- [28] I. Tanihata, H. Hamagaki, O. Hashimoto, Y. Shida, N. Yoshikawa, K. Sugimoto, O. Yamakawa, T. Kobayashi, and N. Takahashi, Phys. Rev. Lett., 55, 2676 (1985).
- [29] W. Nörtershäuser, D. Tiedemann, M. Žáková, Z. Andjelkovic, K. Blaum, M. L. Bissell, R. Cazan, G. W. F. Drake, Ch. Geppert, M. Kowalska, J. Krämer, A. Krieger, R. Neugart, R. Sánchez, F. Schmidt-Kaler, Z.-C. Yan, D. T. Yordanov, and C. Zimmermann, Phys. Rev. Lett., 102, 062503 (2009).
- [30] D. R. Tilley, J. H. Kelley, J. L. Godwin, D. J. Millener, J. E. Purcell, C. G. Sheu, and H. R. Weller, Nucl. Phys. A, 745, 155 (2004).
- [31] I. Talmi and I. Unna, Phys. Rev. Lett., 4, 469 (1960).
- [32] P. Descouvemont, Nucl. Phys. A, 615, 261 (1997).
- [33] Y. Kanada-Enyo, H. Horiuchi, and A. Dote, Nucl. Phys. A, 687, 146c (2001).
- [34] A. Calci, P. Navrátil, R. Roth, J. Dohet-Eraly, S. Quaglioni, and G. Hupin, Phys. Rev. Lett., 117, 242501 (2016).
- [35] I. Tanihata, T. Kobayashi, O. Yamakawa, S. Shimoura, K. Ekuni, K. Sugimoto, N. Takahashi, T. Shimoda, and H. Sato, Phys. Lett. B, 206, 592 (1988).
- [36] J. H. Kelley, E. Kwan, J. E. Purcell, C. G. Sheu, and H. R. Weller, Nucl. Phys. A, 880, 88 (2012).