Multi-Band Superconductivity and the Steep Band/Flat Band Scenario

Annette Bussmann-Holder 1,*, Hugo Keller 2, Arndt Simon 1 and Antonio Bianconi 3,4,5

- ¹ Max-Planck-Institute for Solid State Research, Heisenbergstr. 1, D-70569 Stuttgart, Germany; A.Simon@fkf.mpg.de
- ² Physik-Institute of the University of Zürich, University of Zürich, Winterthurerstr. 190, CH-8057 Zürich, Switzerland; keller@physik.uzh.ch
- ³ RICMASS, Rome International Center for Materials Science Superstripes, Via dei Sabelli 119A, I-00185 Rome, Italy; antonio.bianconi@ricmass.eu
- Institute of Crystallography, Consiglio Nazionale delle Ricerche, IC-CNR, I-00015 Monterotondo, Roma, Italy
- National Research Nuclear University MEPhI (Moscow Engineering Physics Institute), 115409 Moscow, Russia
- * Correspondence: A.Bussmann-Holder@fkf.mpg.de

Received: 30 October 2019; Accepted: 23 November 2019; Published: date

Abstract: The basic features of multi-band superconductivity and its implications are derived. In particular, it is shown that enhancements of the superconducting transition temperature take place due to interband interactions. In addition, isotope effects differ substantially from the typical BCS scheme as soon as polaronic coupling effects are present. Special cases of the model are polaronic coupling in one band as realized e.g., in cuprates, coexistence of a flat band and a steep band like in MgB₂, crossovers between extreme cases. The advantages of the multiband approach as compared to the single band BCS model are elucidated and its rather frequent realization in actual systems discussed.

Keywords: high temperature superconductivity; polaron formation; isotope effects; multi-band superconductivity

1. Introduction

Shortly after the upcoming of the BCS theory [1] two independent research teams in the US [2] and Russia [3] introduced important extensions of the theory by considering the possibility that not only one band may contribute to the electron pairing but that two or more bands might be involved. Thereby more realistic band structures can be accounted for than suggested by BCS. In addition, these extensions also allowed for multiple phonon contributions again in accordance with the experimental situation. In spite of these early modifications of the BCS theory it took rather long to find its realization, namely in Nb doped SrTiO₃ (STO) [4], where tunneling experiments confirmed the involvement of two electronic bands in superconductivity. In recent studies the interest in this system has erased again, mainly due to the fact that superconducting STO is an extremely low carrier density compound where metallic and superconducting properties appear to be very unlikely.

It took another decade to get back to the issue of multi-band superconductivity which was predominantly advocated by K.A. Müller when considering the pairing mechanism in high temperature superconducting cuprates (HTSC) [5]. His arguments in favor of multiband aspects being realized in HTSC were based on several experimental results which could only be meaningfully understood by postulating that a combination of an s- and a d-wave order coexist in HTSC. Especially, the obvious heterogeneity of this material class has been emphasized by him [6]. Experimentally especially the group around A. Bianconi demonstrated that in the superconducting state of HTSC metallic properties coexist with almost insulating ones in terms of stripes made of

alternated distorted and undistorted nanoscale lattice stripes in the CuO₂ atomic plane using a fast and local probe, Cu K-edge EXFAS [7] and Cu K-edge resonant elastic X-ray diffraction [8].

With the discovery of MgB₂ [9] the multi-band picture achieved a firm basis in the research of superconductivity and was further fostered by the discovery of many more multi-band superconductors. In addition, refined techniques enabled the clear identification of interband and multi-band signatures. While the existence of multi-band superconductors is commonly agreed on, various consequences of it are scarcely addressed. Especially isotope effects vary profoundly from single band theories, and the *T_c* enhancement due to interband interactions is rarely alluded.

A variety of limiting cases of the multi-band case exist which cover the weak interband coupling limit, the polaronic coupling [10], the coexistence of a steep and a flat band [11], the weak intraband coupling, etc. These are special cases with clear signatures that can be detected experimentally. In addition, Feshbach resonances are possible [12] and the coexistence of a Bose Einstein condensate with BCS type superconductivity [13].

In the following the two-band model is introduced. Polaron formation and its consequences for superconductivity are consecutively discussed. Isotope effects are further addressed and finally the extreme limiting case of the flat band/steep band scenario is considered.

2. The Two-Band Model

The Hamiltonian for the two-band model in its simplest form reads:

$$\begin{split} H &= H_0 + H_1 + H_2 + H_{12} \\ H_0 &= \sum_{k_1 \sigma} \xi_{k_1} c_{k_1 \sigma}^+ c_{k_1 \sigma} + \sum_{k_2 \sigma} \xi_{k_2} d_{k_2 \sigma}^+ d_{k_2 \sigma} \end{split}$$

where ξ_{k_i} is the band energy $\xi_k = \tilde{\varepsilon} - \varepsilon_k - \mu$, and $\tilde{\varepsilon}_i$ denotes the position of the c and d in bands i = 1, 2 and c^+ , c, d^+ , d are electron creation and annihilation operators in band 1, 2, with spin index σ . The interband and intraband interactions H_i and H_{12} are explicitly given by:

$$H_{1} = -\sum_{k_{1}k_{1}'q} V_{1}(k_{1}, k_{1}') c_{k_{1} + \frac{q}{2}\uparrow}^{+} c_{-k_{1} + \frac{q}{2}\downarrow}^{+} c_{-k_{1}' + \frac{q}{2}\downarrow}^{+} c_{k_{1}' + \frac{q}{2}\uparrow}^{+}$$

$$H_{2} = -\sum_{k_{2}k_{2}'q} V_{2}(k_{2}, k_{2}') d_{k_{2} + q/2\uparrow}^{+} d_{-k_{2} + q/2\downarrow}^{+} d_{-k_{2}' + q/2\downarrow}^{+} d_{k_{2}' + q/2\uparrow}$$

$$H_{12} = -\sum_{k_{1}k_{2}q} V_{12}(k_{1}, k_{2}) \{ c_{k_{1} + \frac{q}{2}\uparrow}^{+} c_{-k_{1} + \frac{q}{2}\downarrow}^{+} d_{-k_{2} + \frac{q}{2}\downarrow}^{+} d_{k_{2} + \frac{q}{2}\uparrow}^{+} + .c. \}$$

$$(1)$$

The pairing potentials $V_i(k_i,k_i')$ are represented in factorized form as $V_i(k_i,k_i') = V_i\phi_{k_i}\psi_{k_i'}$, where ϕ_{k_i},ψ_{k_i} are cubic harmonics for anisotropic pairing which yields for dimension d=2 and onsite pairing s-wave pairing: $\phi_{k_i}=1$, $\psi_{k_i}=1$, extended s-wave: $\phi_{k_i}=\cos k_x\,a+\cos k_y\,b=\gamma_{k_i}$, and d-wave: $\phi_{k_i}=\cos k_x\,a-\cos k_y\,b=\eta_{k_i}$ where a, b are the lattice constants along x and y directions, with $a\neq b$ to account for arbitrary lattice symmetry. The individual intraband pairing interactions in the two channels may stem from different sources, namely lattice mediated, magnetic fluctuation driven or some other exotic origin. It is, however, assumed here, that the c channel pairing is of electron-lattice origin, while especially for cuprates the d channel pairing could have a magnetic interaction. With this assumption a combination of s+d wave pairing can result which has an additional T_c enhancement effect as compared to the s+s wave pairing (see below). The important intraband potentials provide the pairwise exchange between the two bands and are dominantly of electron-lattice interaction character. By performing a BCS mean-field analysis of the above equations the gap equations can be derived and the superconducting transition temperature evaluated.

$$H_{red} = \sum_{k_{1}\sigma} \xi_{k_{1}} c_{k_{1}\sigma}^{\dagger} c_{k_{1}\sigma} + \sum_{k_{2}\sigma} \xi_{k_{2}} d_{k_{2}\sigma}^{\dagger} d_{k_{2}\sigma} + \bar{H}_{1} + \bar{H}_{2} + \bar{H}_{12}$$

$$\bar{H}_{i} = -\sum_{k_{i}^{\prime}} [\Delta_{k_{i}^{\prime}} c_{k_{i}^{\prime}}^{\dagger} c_{-k_{i}^{\prime}}^{\dagger} + \Delta_{k_{i}^{\prime}}^{*} c_{-k_{i}^{\prime}} c_{k_{i}^{\prime}}] + \sum_{k_{i}, k_{i}^{\prime}} V_{i}(k_{i}, k_{i}^{\prime}) < c_{k_{i}^{\dagger}}^{\dagger} c_{-k_{i}^{\dagger}}^{\dagger} > < c_{-k_{i}^{\prime}} c_{k_{i}^{\prime}}^{\dagger} > (i = 1, 2)$$

$$(2)$$

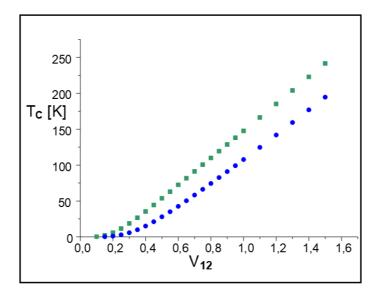


Figure 1. Superconducting transition temperature T_c as a function of the interband interaction V_{12} . The blue circles refer to s+s, the green squares to s+d pairing symmetry. Note, that the interband interaction ensures a single-valued T_c , without it two different values would result—both being much smaller than the one with V_{12} finite. This latter case is, however, physically meaningless.

$$\begin{split} \bar{H}_{12} &= -\sum_{k_1,k_2} [V_{12}(k_1,k_2) < c^+_{k_1\uparrow}c^+_{-k_1\downarrow} > d_{-k_2\downarrow}d_{k_2\uparrow} + V_{12}(k_1,k_2) < d_{-k_2\downarrow} > c^+_{k_1\uparrow}c^+_{-k_1\downarrow} + \\ & V^*_{12}(k_1,k_2)d^+_{k_2\uparrow}d^+_{-k_2\downarrow} < c_{-k_1\downarrow}c_{k_1\uparrow} > + V^*_{12}(k_1,k_2)c_{-k_1\downarrow}c_{k_1\uparrow} < d^+_{k_2\uparrow}d^+_{-k_2\downarrow} > - \\ & V_{12}(k_1,k_2) < c^+_{k_1\uparrow}c^+_{-k_1\downarrow} > < d_{-k_2\downarrow}d_{k_2\uparrow} > - V^*_{12}(k_1,k_2) < c_{-k_1\downarrow}c_{k_1\uparrow} > < d^+_{k_2\uparrow}d^+_{-k_2\downarrow} >] \end{split}$$

and for i=2 c is replaced by d. $\xi_{k_i}=\varepsilon_i+\varepsilon_{k_i}-\mu$. Here it is assumed that $< c^+_{k_1+q/2\uparrow}c^+_{-k_1+q/2\downarrow}>=< c^+_{k_1\uparrow}c^+_{-k_1\downarrow}>\delta_{q,0}$ and equivalently for the d operators. In addition the following definitions are introduced:

$$\Delta_{k_{i}^{'}}^{*} = \sum_{k_{i}} V_{i}(k_{i}, k_{i}^{'}) < c_{k_{i}\uparrow}^{+} c_{-k_{i}\downarrow}^{+} >$$

together with:

$$A_{k_1}^* = \sum_{k_2} V_{12}(k_1, k_2) < d_{k_2\uparrow}^+ d_{-k_2\downarrow}^+ >$$
, $B_{k_2}^* = \sum_{k_2} V_{12}(k_1, k_2) < c_{k_2\uparrow}^+ c_{-k_2\downarrow}^+ >$, and $V^*_{12} = V_{12}$

Applying standard techniques we obtain:

$$\langle c_{k_{1}\uparrow}^{+}c_{-k_{1}\downarrow}^{+} \rangle \frac{\Delta_{k_{1}}^{*}}{2E_{k_{1}}} tan \quad \frac{E_{k_{1}}}{2k_{B}T} = \bar{\Delta}_{k_{1}}^{*} \Phi_{k_{1}}$$

$$\langle d_{k_{2}\uparrow}^{+}d_{-k_{2}\downarrow}^{+} \rangle = \frac{\bar{\Delta}_{k_{2}}^{*}}{2E_{k_{2}}} tan \quad \frac{E_{k_{2}}}{2k_{B}T} = \bar{\Delta}_{k_{2}}^{*} \Phi_{k_{2}}$$

$$(3)$$

with $E_{k_1}^2 = \xi_{k_1}^2 + |\bar{\Delta}_{k_1}|^2$, $\bar{\Delta}_{k_1} = \Delta_{k_1} + A_{k_1}$ and $E_{k_2}^2 = \xi_{k_2}^2 + |\bar{\Delta}_{k_2}|^2$, $\bar{\Delta}_{k_2} = \Delta_{k_2} + B_{k_2}$, which results in the self-consistent set of coupled gap equations:

$$\bar{\Delta}_{k_{1}} = \sum_{k_{1}^{'}} V_{1}(k_{1}, k_{1}^{'}) \bar{\Delta}_{k_{1}^{'}} \Phi_{k_{1}^{'}} + \sum_{k_{2}^{'}} V_{1,2}(k_{1}, k_{2}) \bar{\Delta}_{k_{2}} \Phi_{k_{2}}$$

$$\bar{\Delta}_{k_{2}} = \sum_{k_{2}^{'}} V_{2}(k_{2}, k_{2}^{'}) \bar{\Delta}_{k_{2}^{'}} \Phi_{k_{2}^{'}} + \sum_{k_{1}^{'}} V_{1,2}(k_{1}, k_{2}) \bar{\Delta}_{k_{1}} \Phi_{k_{1}}$$

$$(4)$$

from which the temperature dependencies of the two gaps and the superconducting transition temperature T_c have to be determined. As defined above, Φ_{k_i} , i=1,2 refers to the pairing symmetry in the respective channel. For cuprates d-wave pairing relates to the planar Cu derived bands, whereas s-wave pairing refers to out-of-plane oxygen bands which are hybridized with the planar bands through interband interactions. The effect of the interband coupling on T_c is demonstrated in Figure 1 for the case of two isotropic s-wave gaps (blue filled circles) and the combination of s+d symmetry (green squares) where a substantial increase in T_c takes place as compared to the s+s case.

3. Polaron Effects

Within BCS theory the essential ingredient for the electron pairing mechanism is the electron-phonon interaction. This is typically much smaller than the Fermi energy and is active within a small shell at the top of it. An important observation which led to the discovery of high temperature superconductivity was made by K. A. Müller who primarily was interested in superconductivity in oxides [14]. These have mostly been excluded from the search for new superconducting materials due to their proximity to an insulator. Müller, however, noticed that the few superconducting oxides had a rather small Fermi energy while their T_c was high in comparison to conventional other materials. He could reconcile this finding only by assuming that the electron-lattice interactions must be unusually strong. Such a type of coupling leads to an electron-phonon bound state, namely a polaron. In order to achieve mobility, band like states must be formed. In the crossover region between extremely strong coupling and very weak coupling, the most interesting regime is observed, which is, however, difficult to access. The formation of such a type of quasiparticle has important consequences for the electronic as well as the lattice degrees of freedom. In order to elucidate this in more detail, the typical Hamiltonian for this scenario is given below within the two-band approach discussed above and in relation to HTSC [10]:

$$H = H_d + H_c + H_{cd} + H_L + H_{L-d} + H_{L-c}$$
 (5)

The first two terms refer to the pure electronic energies in the c and d channel, the third part corresponds to the interaction between both channels resembling a hybridization term. Further, the non-renormalized lattice part is considered and the two final terms are those where interactions between c and d electrons (holes) with the lattice are taken into account:

$$H_{d} = \sum_{i,\sigma} \varepsilon_{d} d_{i,\sigma}^{+} d_{i,\sigma} + \sum_{i,j,\sigma,\sigma'} t_{ij} \left(d_{i,\sigma}^{+} d_{j,\sigma'} + c.c. \right) + U \sum_{i} n_{d,i\uparrow} n_{d,i\downarrow}$$

$$H_{c} = \sum_{i,\sigma} \varepsilon_{c} c_{i,\sigma}^{+} c_{i,\sigma} + \sum_{i,j,\sigma,\sigma'} t_{ij} (c_{i,\sigma}^{+} c_{j,\sigma'} + c.c.)$$

$$H_{cd} = \sum_{i,j,\sigma,\sigma'} t_{cd} \left(c_{i,\sigma}^{+} d_{j,\sigma'} + c.c. \right)$$

$$H_{L} = \sum_{i} \frac{p_{i}^{2}}{2M_{i}} + \frac{1}{2} M \omega^{2} Q_{i}^{2}$$

$$H_{L-d} = \sum_{i,j,\sigma,\sigma'} [g n_{d,i} Q_{i} + \tilde{g} (c_{i,\sigma}^{+} d_{j,\sigma'} + d_{i,\sigma}^{+} c_{j,\sigma'}) Q_{j}]$$

$$H_{L-c} = \sum_{i,j,\sigma,\sigma'} [g n_{c,i} Q_{i} + \tilde{g} (c_{i,\sigma}^{+} d_{j,\sigma'} + d_{i,\sigma}^{+} c_{j,\sigma'}) Q_{j}]$$

$$(6)$$

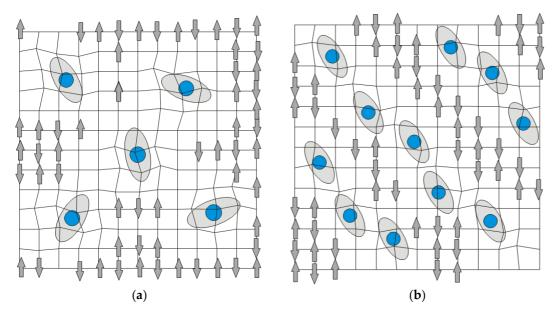


Figure 2. Disordered polaron gas (a), ordered polaron liquid (b) after [18].

Here ε is the site i dependent electronic energy, t the hopping integral, U the onsite Coulomb repulsion within the antiferromagnetic matrix. This term experiences important renormalizations caused by the electron lattice interaction, being strongly reduced and even be attractive especially within the hole rich distorted regions where metallic droplets are formed which appear as in-gap states in the vicinity of the Fermi surface [15]. Here, U is almost zero with the dominant energy scale being given by the electron-lattice coupling. For simplicity the lattice Hamiltonian is taken to be purely harmonic with p and Q being momentum and conjugate displacement coordinates at site i with frequency ω and i0 is the ionic mass. Note however, that higher order anharmonic terms are non-negligible for an appropriate treatment of the lattice dynamics. The coupling between the lattice and the electronic system consists of two terms, namely an onsite coupling proportional to g [16] and an intersite coupling i0 which provides the interaction between the i1 dominated regions. Basically the two considered regions should be characterized by different coupling constants, but for simplicity these are taken to be the same.

A decoupling of lattice and electronic degrees of freedom can be obtained by a standard Lang-Firsov transformation [17]:

$$\tilde{c}_{i} = c_{i} \exp\left[\sum_{q} g_{q} [b_{q}^{+} - b_{q}], \quad \tilde{c}_{i}^{+} = c_{i}^{+} \exp\left[-\sum_{q} g_{q} [b_{q}^{+} - b_{q}]\right]$$

$$\tilde{d}_{i} = d_{i} \exp\left[\sum_{q} g_{q} [b_{q}^{+} - b_{q}], \quad \tilde{d}_{i}^{+} = d_{i}^{+} \exp\left[-\sum_{q} g_{q} [b_{q}^{+} - b_{q}]\right]$$

$$\tilde{b}_{q} = b_{q} + \sum_{q} g_{q} d_{i}^{+} d_{i}, \quad \tilde{b}_{q}^{+} = b_{q}^{+} + \sum_{q} g_{q} d_{i}^{+} d_{i}$$

$$(7)$$

and a corresponding transformation for the c-channel. As a consequence of this transformation a rigid band shift appears in the site energies, i.e., $\varepsilon \to \tilde{\varepsilon} = \varepsilon - \Delta^*$, with $\Delta^* = \frac{1}{2N} \sum_q \frac{g_q^2}{\hbar \omega_q}$, the hopping integrals are exponentially reduced as $t \to \tilde{t} = t \exp[-g^2 \coth \frac{\hbar \omega}{2kT}]$. In addition, lattice mediated $n_c n_d$ density-density interactions between c and d bands are a consequence, which facilitate multiband superconductivity. The new quasiparticles are now dressed and carry a local distortion thereby reducing reduces their mobility. This means that the band states related to the doped holes

within the metallic droplets lose dispersion, whereas those related to the d holes, which are nearly localized in the undoped case, gain dispersion due to their interaction with the c states. A strange metal phase is the consequence.

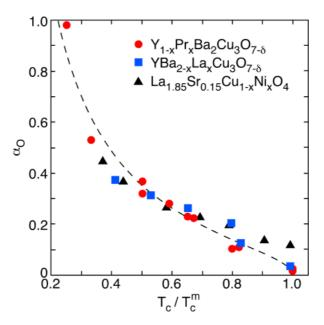


Figure 3. Oxygen isotope-effect exponent α_0 versus T_c/T_{c^m} for various families of cuprate HTS (T_{c^m} denotes the maximum T_c for a particular family). The dashed line is a guide to the eye and indicates how α_0 increases with reduced T_c/T_{c^m} after [18].

At high temperature the polarons are randomly distributed over the lattice, forming a liquid (Figure 2) [18]. A transition to an ordered state takes place with decreasing temperature and ordering into patterns (stripe segments) becomes energetically favorable in order to minimize the interaction energy attributed to strain fields.

It is, however, important to mention that the patterning remains dynamic in order to ensure the interplay between c and d dominated regions. Static stripes have been observed at around 1/8 doping in LaSrCuO4 where superconductivity is suppressed [19]. The transition from the polaron "liquid" to the polaron "glass" takes place at a characteristic temperature which we identify as the pseudogap temperature T^* which corresponds to a transition from a disordered phase to an ordered one. Here a coupling of the disordered polaron state (liquid) to the strain fields takes place, and the transition temperature becomes a function of the coupling g of the polarons through the strain fields, the number of polarons, i.e., the doping level δ , and the energy ε_p to remove a single polaron from its ordered arrangement, i.e., $k_B T^* = (\varepsilon_p - g/2)/\ln \delta$. An implicit equation for T^* can be deduced from the renormalization of the lattice degrees of freedom (Equation (7)) which results in renormalized local modes with frequency $\widetilde{\omega}_q^2 = \omega_0^2(q) - g^2 \sum_{\varepsilon(k)} \tanh \frac{\varepsilon(k)}{kT}$ which soften upon approaching T^* where $\omega_0^2(q)$ is the non-renormalized normal mode frequency. The corresponding temperature is then given by: $\frac{\omega_0^2}{g^2} = \int \frac{dk}{\varepsilon(k)} \tanh \frac{\varepsilon(k)}{kT^*}$. From both expressions for T^* an isotope effect can be derived which is sign reversed and large.

4. Isotope Effects

The verification of the BCS theory was definitely supported by the observation of an isotope effect on T_c . Since then one of the first experiments to identify the electron (hole) pairing mechanisms in newly discovered superconductors, was the measurement of an isotope effect. Even though many conventional superconductors show deviations from the BCS prediction of $-d \ln T_C/d \ln M = \alpha = 0.5$,

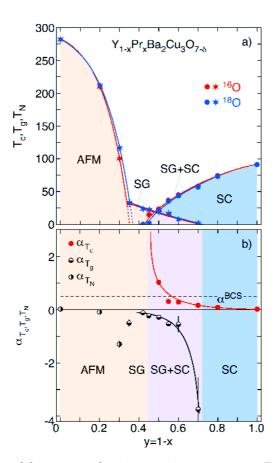


Figure 4. (a) Dependence of the superconducting transition temperature T_c , the spin glass transition temperature T_g , and the Néel Temperature T_N for $^{16}O/^{18}O$ substituted $Y_{1x}Pr_xBa_2Cu_3O_{7-\delta}$ on the Pr content y=1-x. The solid lines are guides to the eye. The areas denoted by AFM, SG, and SC represent the antiferromagnetic, the spin glass, and the superconducting regions, respectively. In the region SG + SC spin-glass magnetism and superconductivity coexist. (b) Dependence of the corresponding oxygen isotope exponent (OIE) exponents $\alpha(T_c)$, $\alpha(T_g)$, and $\alpha(T_N)$ as a function of y=1-x. The dashed line corresponds to the BCS value $\alpha(T_{c-BCS})=0.5$. The solid lines are guides to the eye. After [35].

where M is the ionic mass, it was mostly accepted that these are due to e.g., increased Coulomb interactions, density of states effects, etc. In HTSC an apparent discrepancy between the BCS value and the actually measured one was reported early on [20–22], and, in addition, a strong dependence of α on doping observed. Basically, α is almost zero at optimum doping and increases rapidly with decreasing doping to even exceed 1 in the underdoped regime [23]. Such a behavior is clearly not understandable within any simple phonon mediated pairing mechanism, is, however, a clear signature for a lattice involvement. Besides of cuprate HTSC, also pnictides and MgB2 show unconventional isotope effects and are shortly mentioned below.

4.1. Cuprates

Experiments on the isotope effect in cuprates have been performed early on, and have—in view of the absence of it at optimum doping—not been taken too seriously in identifying a pairing mechanism. Nevertheless, it was measured for diverse cuprates rather systematically as a function of doping in (Figure 3).

Besides of measuring the "global" oxygen isotope effect, it was also possible to determine it as a function of the local oxygen ion position, the so-called site selective oxygen isotope effect [24,25]. In

view of the fact that the apical oxygen ions were assumed to play an important role for the pairing mechanism, such measurements are a key to identifying their role. Interestingly, the largest isotope effect stems from the in-plane oxygen ions whereas the apical ions almost do not contribute to it. Besides of this unique property, another unexpected within BCS theory isotope effect on the magnetic field penetration depth has been detected [26]. Since the penetration depth is directly related to the superfluid carrier density and their inverse effective mass, this effect suggests that polaron formation is causing it [27]. A more consistent explanation has been offered in a variety of work where polaronic band narrowing has been shown to be responsible for almost all observed isotope effects [10,18].

Further isotope effects have subsequently been explored where a huge and inverse one on the the pseudogap temperature T^* [28–31] has been discovered. Opposite to expectations from classical lattice dynamics, T^* shifts to higher temperatures with the heavier isotope. Again, polaron formation can explain this finding, namely, in terms of local mode phonon softening caused by polaron renormalization effects [32–34].

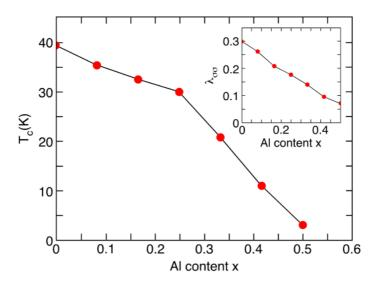


Figure 5. Superconducting transition temperature T_c as a function of Al doping x in Mg_{1-x}Al_xB₂. The full circles are experimental data [40], the line is the calculated x-dependence of T_c . The inset to the Figure shows the calculated x-dependent intraband coupling $\lambda_{\sigma\sigma}$ related to the σ -band.

Finally, the phase diagram of cuprates has been investigated for further isotope effects and the results are summarized in [35] in Figure 4 where all phases of the phase diagram are displayed. In the undoped antiferromagnetic phase the isotope effect on T_N increases from almost zero to large negative values and continues to remain negative upon entering the spin glass phase. In the coexistence regime of spin glass phase and superconductivity an isotope effect consists of two-components suggesting phase separation: spin glass freezing temperature T_{SG} shows an inverse isotope effect whereas a conventional is observed for T_c .

4.2. MgB2

Superconductivity in magnesium diboride [9] was early on identified to stem from two bands, namely a π and a σ -band [36–45]. Upon doping MgB₂ with Al or Sc superconductivity persists over a rather broad range. The phase diagram of Mg_{1-x}Al_xB₂ is shown in Figure 5. This system then admits to explore in detail the tuning of the chemical potential by strain and charge transfer near an electronic topological Lifshitz transition for the appearing of small tubular spots of the σ Fermi surface [36,42] which are revealed by the doping evolution of the superconducting energy gaps [38,42].

Two phonon modes play a significant role to the electron pairing in MgB2, namely the E_{2g} mode energy in the σ channel and an averaged phonon frequency ω_{ln} in the π channel [43]. The BCS isotope exponent $\alpha=0.5$ is only observed if both phonon frequencies depend simultaneously on

the same ionic mass. This is, however, not the case in Al doped MgB₂, and within a two-band model a reduced isotope exponent is expected as also observed experimentally [44].

A theoretical derivation of the isotope effect is based on the assumption that an average frequency ω_{ln} and the experimental E_{2g} phonon mode frequency are dominant. The latter mode hardens with Al doping and splits at low doping levels into a hard and a soft component [43]. In order to avoid additional complications in the theoretical modelling the splitting of this mode is ignored and an interpolation scheme between the soft and the hard mode regimes used.

Two cases are considered for the calculation of the isotope effect on T_c, namely the harmonic isotope shift of the E_{2g} phonon mode with $\omega_{E_{2g}} \approx M_B^{-0.5}$ and the reduced one where $\omega_{E_{2g}} \approx M_B^{-0.4}$. The results of the calculation are shown in Figure 6 together with the isotope effect on the E_{2g} phonon mode [44].

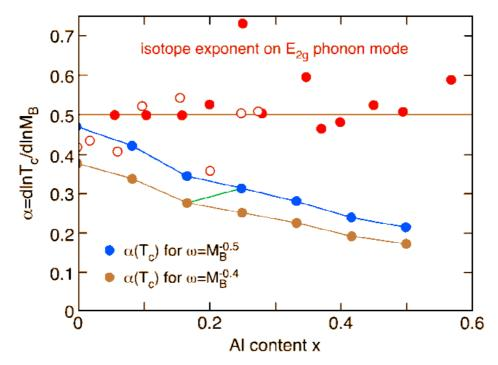


Figure 6. Isotope exponent α on T_c as a function of Al doping x in Mg_{1-x}Al_xB₂. The blue circles refer to α as obtained from a harmonic mass dependence of the E_{2g} mode frequency, the brown circles are the same, however assuming that the E_{2g} mode frequency is \approx M_B-0.4. Between x = 0.15 and 0.25 a crossover between both behaviors is expected as indicated by the green line. The full and open red circles are the experimentally obtained isotope effects on the E_{2g} mode frequency [40]. For details refer to Ref. [43].

Further searches for more exotic isotope effects in MgB₂, as, e.g., on the penetration depth [44-45], which would point to a polaronic pairing glue, were unsuccessful. This lead to the conclusion that MgB₂ is a rather conventional phonon mediated superconductor where the π -electron related band plays a minor role and the coupling to the E_{2g} phonon mode in the σ -band is the driving mechanism. In spite of this conclusion the role of the π -band cannot be neglected since is essential in enhancing T_c by involving the electrons for the pairwise exchange between the two bands and the crucial increase in T_c .

4.3. Fe Based Superconductors

In 2008 a new family of multiband and multi-gap high temperature superconductors called iron based superconductors [46]. Quite opposite to cuprates where oxygen isotope exchange can be performed rather directly, an isotope replacement in Fe based superconductors [47-51] is very demanding, since situ exchange of Fe or other constitutes such as As by their isotopes is

impossible. A way out of this dilemma is to perform statistics over many samples with the same preparation techniques and growth conditions [49].

Two groups have independently and almost simultaneously performed the Fe isotope exchange in nominally identical FeAs based compounds [50,51]. However, the outcome of these experiments was highly controversial since a conventional isotope exponent of $\alpha \approx 0.3$ was reported in [50] and a sign reversed one of $\alpha \approx -0.3$ [51]. Shortly afterwards the former group carried out another isotope experiment with similar results as the first but with α being slightly reduced [52]. In view of this rather unusual situation an independent third study was undertaken, by using statistics and a conventional isotope effect found in accordance with the first publication (Figure 7). This last experiment demonstrated in addition that the isotope exchange was accompanied by small structural modifications, which—in view of the sensitivity of T_c to tiny structural alterations—could substantially influence the isotope effect. Consequently, these structural changes have been investigated in deeper detail [53] with the result, that if these are properly taken into account the isotope effect reduces to the same value as observed in the first study, namely, $\alpha \approx 0.3$ (Figure 8).

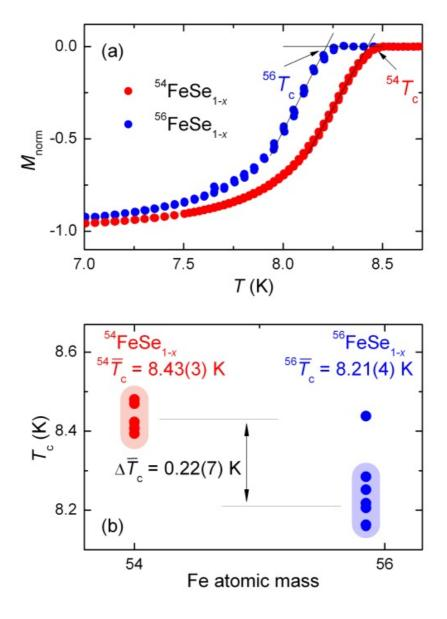


Figure 7. a) The superconducting transition temperature T_c as a function of the Fe atomic mass for a series of $^{54}\text{FeSe}_{1\text{-x}}$ and $^{56}\text{FeSe}_{1\text{-x}}$ samples studied in Ref. [49]. b) The T_c 's fall into two regions marked by the colored stripes, indicating an $^{54}\text{Fe}/^{56}\text{Fe}$ isotope shift of ΔT_c = 0.85(15) K. After Ref. [49].

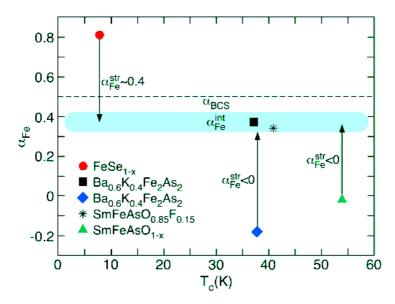


Figure 8. Fe isotope effect exponent α (Fe) as a function of T_c for the iron-based superconductors discussed in this work: FeSe_{1-x}, Ba_{0.6}K_{0.4}Fe₂As₂ and SmFeAsO_{0.85}F_{0.15}, Ba_{0.6}K_{0.4}Fe₂As₂], and SmFeAsO_{1-x} [53]. Arrows indicate the correction caused by structural effects. Note that α (Fe_{int}) ≈ 0.35–0.40 for all samples (α _{BCS} = 0.5 denotes the weak-coupling BCS value). After [54].

5. The Steep Band/Flat Band Model

A special case of the Hamiltonian Equation (1) is realized by the steep band/flat band scenario [11-16,55–61]. This corresponds to a band with itinerant Fermi liquid type character and a localized dispersion-less polaronic one [5–8,30,62–67] which admits to approximate the band energies like: $\varepsilon_1 = const = B$; $\varepsilon_2(k) = k^2/2m$. A large but finite density of states N_i (i = 1, 2) is attributed to both bands and defining $\sqrt{N_1/N_2} = C$, the T_c defining equation can be formulated like:

$$1 = \lambda_{11} \int_{0}^{\hbar\omega_{1}} \frac{1}{B} \tanh\left[\frac{B}{2kT_{c}}\right] d\varepsilon_{1} + \lambda_{12} \frac{1}{C} \int_{0}^{\hbar\omega_{1,2}} \frac{1}{\frac{k^{2}}{2m}} \tanh\left[\frac{k^{2}}{2kT_{c}}\right] dk$$

$$1 = \lambda_{22} \int_{0}^{\hbar\omega_{2}} \frac{1}{k^{2}/2m} \tanh\left[\frac{k^{2}/2m}{2kT_{c}}\right] dk + \lambda_{21} C \int_{0}^{\hbar\omega_{1,2}} \frac{1}{B} \tanh\left[\frac{B}{2kT_{c}}\right] d\varepsilon_{1}$$
(8)

with λ_{ii} and λ_{ij} being the product of the pairing potential and the density of states.

The integrals are replaced by the logarithmic BCS expression and with $\lambda_{12} = \lambda_{21}$ can be solved like:

$$1 = \lambda_{11} \int_{0}^{\hbar\omega_{1}} \frac{1}{B} \tanh\left[\frac{B}{2kT_{c}}\right] d\varepsilon_{1} + \lambda_{12} \frac{1}{C} \int_{0}^{\hbar\omega_{1,2}} \frac{1}{\varepsilon_{2}(k)} \tanh\left[\frac{\varepsilon_{2}(k)}{2kT_{c}}\right] d\varepsilon_{2}$$

$$1 = \lambda_{22} \int_{0}^{\hbar\omega_{2}} \frac{1}{\varepsilon_{2}(k)} \tanh\left[\frac{\varepsilon_{2}(k)}{2kT_{c}}\right] d\varepsilon_{2} + \lambda_{12} C \int_{0}^{\hbar\omega_{1,2}} \frac{1}{B} \tanh\left[\frac{B}{2kT_{c}}\right] d\varepsilon_{1}$$

$$(9)$$

$$1 = \frac{\lambda_{11}\hbar\omega_{1}}{B}\tanh\left[\frac{B}{2kT_{c}}\right] + \lambda_{12}\frac{1}{C}\ln\left[\frac{1.13\hbar\omega_{1,2}}{kT_{c}}\right]$$

$$1 = \lambda_{22}\ln\left[\frac{1.13\hbar\omega_{2}}{kT_{c}}\right] + \frac{\lambda_{12}C\hbar\omega_{1,2}}{B}\tanh\left[\frac{B}{2kT_{c}}\right]$$
(10)

The two approximate solutions are 1. x << 1: tanh(x) = x, 2. x >> 1: tanh(x) = 1.

$$1 = \lambda_{11} \frac{\hbar \omega_1}{2kT_c} + \lambda_{12} \frac{1}{C} ln \left[\frac{1.13\hbar \omega_{1,2}}{kT_c} \right] = \lambda_{12} C \frac{\hbar \omega_{1,2}}{2kT_c} + \lambda_{22} ln \left[\frac{1.13\hbar \omega_2}{kT_c} \right]$$
(11)

yielding an implicit relation for T_c.

$$1 = \frac{\lambda_{11}\hbar\omega_1}{B} + \lambda_{12}\frac{1}{C}ln\left[\frac{1.13\hbar\omega_{1,2}}{kT_c}\right] = \lambda_{12}C\frac{\hbar\omega_{1,2}}{B} + \lambda_{22}ln\left[\frac{1.13\hbar\omega_2}{kT_c}\right]$$
(12)

which can be solved explicitly:

$$kT_{c} = \left[1.13\hbar\omega_{2}exp\left(\frac{-\lambda_{22}}{\lambda_{12}\frac{1}{C} - \lambda_{22}}\right)\right] + 1.13\hbar\omega_{1,2}exp\left(\frac{-\lambda_{12}}{\lambda_{22} - \lambda_{12}C}\right)exp\left(\frac{\lambda_{12}\frac{1}{C}\hbar\omega_{12} - \lambda_{11}\hbar\omega_{1}}{B(\lambda_{22} - \lambda_{12}C)}\right)$$
(13)

Equation (13) is distinctly different from the one obtained by Suhl, Matthias and Walker (SMW) [51] where the phonon cutoff energies are identical for the different pairing channels, and the band dispersion remains undefined.

Two possibilities are considered in the following, namely, that the flat band is realized either in the strong coupling band or in the weak coupling band. For both cases the interband interaction plays the dominant role in enhancing T_c . However, also the band 1 related intraband coupling is decisive and the corresponding T_c as a function of λ_{11} displayed in Figure 9.

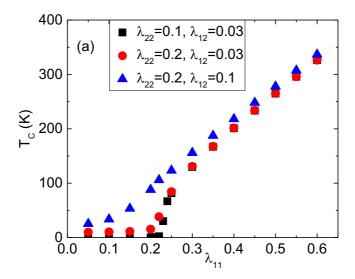


Figure 9. $T_{\rm C}$ as a function of the intraband coupling λ_{11} which is related to the strong coupling flat polaronic band. The black squares refer to the parameters $\lambda_{22}=0.1, \lambda_{12}=0.03$, red circles: $\lambda_{22}=0.2, \lambda_{12}=0.03$, blue triangles: $\lambda_{22}=0.2, \lambda_{12}=0.1$.

The amazing and generic dependence of T_c on λ_{11} is shown in Figure 9. T_c remains negligibly small up to values of $\lambda_{11}=0.2$ with the exception of the increased interband coupling $\lambda_{12}=0.1$ which induces also for small values of λ_{11} considerable increases in T_c . This in contrast to λ_{22} which—when doubled—does not affect much the T_c versus λ_{11} dependence. For all values $\lambda_{11}>0.2$ a rapid increase in T_c takes place to reach values of more than 300 K for $\lambda_{11}=0.6$. This observation emphasizes the importance of the polaronic band and demonstrates that a leading role in T_c enhancements relates to the intraband polaronic coupling. The development of T_c with λ_{11} is distinctly different from the case shown in Figure 1 where a soft parabolic enhancement of it with increasing interband coupling takes place.

6. Conclusions

In the above chapters we have shown that extensions of the BCS theory to more than one band have strong influences on T_c , the isotope effects, the magnitude of the gap to T_c ratio. In any case an

enormous enhancement of Tc can take place which is beyond any conventional strong or weak coupling case. This enhancement effect is suggested to occur also in the extremely low carrier density system STO where neither metallicity nor superconductivity should occur. However, upon treating this compound as a realization of the steep band/flat band scenario offers a way out of this dilemma. By including polaronic effects especially the isotope effect is affected which deviated strongly from the BCS value. Besides of varying from almost zero to exceeding large the BCS limit, additional isotope effects on the pseudogap temperature T^* , the penetration depth and the whole phase diagram of cuprates are a consequence. This is in contrast to Fe based superconductors where almost conventional phonon type interactions occur also if bond fluctuations in a double well have been observed [68,69] and in doped diborides phonon softening [39] thermal conductivity [70] and anomalous temperature dependent lattice effects [71] show the presence of a Kohn anomaly. These results show that cuprates, diborides [72–74] and iron based superconductors [75] are close to Lifshitz transitions for the appearance of a Fermi surface spot. The special case of the steep band/flat band scenario in the multiband superconductors admits for further increases in Tc and it has been proposed to be applicable to hydrogen based superconductors [76-79] where pressure tunes the system at electronic topological transitions [80,81], with the formation of a complex scenario made of a nanoscale phase separation where free particles and polarons coexist in a scale invariant texture [82].

Author Contributions: A.B.H. has done the calculations and editing; H.K., A.S., and A.B. have contributed to the editing. All authors equally contributed to this work.

Funding: This research was funded by superstripes-onlus and Max-Planck-Institute.

Conflicts of Interest: The authors declare no conflicts of interest.

References

- 1. Bardeen, J.; Cooper, L.N.; Schrieffer, J.R. Theory of Superconductivity. *Phys. Rev.* **1957**, *108*, 1175.
- 2. Suhl, H.; Matthias, B.T.; Walker, L. Bardeen-Cooper-Schrieffer theory of superconductivity in the case of overlapping bands. *Phys. Rev. Lett.* **1959**, *3*, 552.
- 3. Moskalenko, V. Superconductivity in metals with overlapping energy bands. *Fiz. Metal. Metallov.* **1959**, *8*, 503.
- 4. Binnig, G.; Baratoff, A.; Hoenig, H.E.; Bednorz, J.G. Two-band superconductivity in Nb-doped SrTiO3 *Phys. Rev. Lett.* **1980**, 45, 1352.
- 5. Müller, K.A. Possible coexistence of s-and d-wave condensates in copper oxide superconductors *Nature* **1995**, *377*, 133.
- 6. Müller, K.A. Essential Heterogeneities in Hole-Doped Cuprate Superconductors. In *Superconductivity in Complex Systems*, Müller K.A., Bussmann-Holder A. eds. Springer; Berlin, Heidelberg **2005**.
- Bianconi, A.; Saini, N.L.; Lanzara, A.; Missori, M.; Rossetti, T.; Oyanagi, H.; Yamaguchi, H.; Oka, K.; Ito, T.
 Determination of the Local Lattice Distortions in the CuO₂ Plane of La_{1.85} Sr_{0.15}CuO₄. Phys. Rev. Lett. 1996, 96, 3412.
- 8. Bianconi, A.; Lusignoli, M.; Saini, N.L.; Bordet, P.; Kvick, Å.; Radaelli, P.G. Stripe structure of the CuO₂ plane in Bi₂ Sr₂CaCu₂O_{8+y} by anomalous X-ray diffraction. *Phys. Rev. B* **1996**, *54*, 4310.
- 9. Nagamatsu, J.; Nakagawa, N.; Muranaka, T.; Zenitani, Y.; Akimitsu, J. Superconductivity at 39 K in magnesium diboride. *Nature* **2001**, *410*, 63–64.
- 10. Bussmann-Holder, A.; Keller, H. *Polarons in Advanced Materials*; Sasha, A., Ed.; Springer: New York, NY, USA, **2007**.
- 11. Simon, A. Superconductivity and chemistry Angew. Chem. Int. Ed. 1997, 36, 1788.
- 12. Guidini, A.; Flammia, L.; Milošević, M.; Perali, A. BCS-BEC crossover in quantum confined superconductors. *J. Supercond. Nov. Magn.* **2016**, 29, 711–715.
- 13. Bianconi, A. Feshbach shape resonance for high Tc pairing in superlattices of quantum stripes and quantum wells. *Iran. J. Phys. Research* **2006**, *6*, 139.
- 14. Bednorz, J.G., Müller, K.A. Perovskite-type oxides the new approach to high-Tc superconductivity. *Rev. Mod. Phys.* **1988**, *60*, 585.

- 15. Bianconi, A.; Missori, M. The instability of a 2D electron gas near the critical density for a Wigner polaron crystal giving the quantum state of cuprate superconductors. *Solid State Commun.* **1994**, *91*, 287–293.
- 16. Bianconi, A.; Valletta, A.; Perali, A.; Saini, N.L. High T_c superconductivity in a superlattice of quantum stripes. *Solid State Commun.* **1997**, *102*, 369–374.
- 17. Lang, I.G.; Firsov, Y.A. Kinetic theory of semiconductors with low mobility. Sov. Phys. JETP 1963, 16, 1302.
- 18. Keller, H., Bussmann-Holder, A., Müller, K.A. Jahn–Teller physics and high-Tc superconductivity. *Mater. Today* **2008**, *11*, 38–46.
- 19. Crawford, M.K.; Kunchur, M.N.; Farneth, W.E.; McCarron, E.M., III; Poon, S.J. Anomalous oxygen isotope effect in La_{2-x}Sr_xCuO₄. *Phys. Rev. B* **1990**, *41*, 282.
- 20. Ginsberg, D.M. *Physical Properties of High Temperature Superconductors IV*; World Scientifc: Singapore, 1994; p. 94.
- 21. Perali, A.; Innocenti, D.; Valletta, A.; Bianconi, A. Anomalous isotope effect near a 2.5 Lifshitz transition in a multi-band multi-condensate superconductor made of a superlattice of stripes. *Superconduct. Sci. Technol.* **2012**, *25*, 124002.
- 22. Batlogg, B.; Cava, R.J.; Jayaraman, A.; van Dover, R.B.; Kourouklis, G.A.; Sunshine, S.; Murphy, D.W.; Rupp, L.W.; Chen, H.S.; White, A.; et al. Isotope Effect in the High-T c Superconductors Ba₂YCu₃O₇ and Ba₂EuCu₃O₇. *Phys. Rev. Lett.* **1987**, *58*, 2333.
- 23. Keller, H. *Superconductivity in Complex Systems*, Müller, K.A., Bussmann-Holder, A., Eds.; Springer: Berlin/Heidelberg, Germany, 2005; p. 43.
- 24. Zech, D.; Keller, H.; Conder, K.; Kaldis, E.; Liarokapis, E.; Poulakis, N.; Müller, K.A. Site-selective oxygen isotope effect in optimally doped YBa₂Cu₃O_{6+x}. *Nature* **1994**, *371*, 681.
- 25. Thomsen, C.; Liu, R.; Bauer, M.; Wittlin, A.; Genzel, L.; Cardona, M.; Schönherr, E.; Bauhofer, W.; König, W. Systematic Raman and infrared studies of the superconductor YBa2Cu3O7-x as a function of oxygen concentration (0≦x≤1). *Solid State Commun.* 1988, 65, 55–58.
- 26. Khasanov, R.; Eshchenko, D.G.; Luetkens, H.; Morenzoni, E.; Prokscha, T.; Suter, A.; Garifianov, N.; Mali, M.; Roos, J.; Conder, K.; et al. Direct Observation of the Oxygen Isotope Effect on the In-Plane Magnetic Field Penetration Depth in Optimally Doped YBa₂Cu₃O_{7-δ}. *Phys. Rev. Lett.* **2004**, *92*, 057602.
- 27. Schneider, T.; Keller, H. Schneider and Keller reply. Phys. Rev. Lett. 1994, 72, 1133.
- 28. Lanzara, A.; Zhao, G.M.; Saini, N.L.; Bianconi, A.; Conder, K.; Keller, H.; Müller, K.A. Oxygen-isotope shift of the charge-stripe ordering temperature in La2-xSrxCuO4 from x-ray absorption spectroscopy. *J. Phys. Condens. Matter* **1999**, *11*, L541.
- 29. Temprano, D.R.; Mesot, J.; Janssen, S.; Conder, K.; Furrer, A.; Mutka, H.; Müller, K.A. Large isotope effect on the pseudogap in the high-temperature superconductor HoBa₂Cu₄O₈. *Phys. Rev. Lett.* **2000**, *84*, 1990.
- 30. Rubio Temprano, D.; Conder, K.; Furrer, A.; Mutka, H.; Trounov, V.; Müller, K.A. Oxygen and copper isotope effects on the pseudogap in the high-temperature superconductor La_{1.81}Ho_{0.04}Sr_{0.15}CuO₄ studied by neutron crystal-field spectroscopy. *Phys. Rev. B* **2002**, *66*, 184506.
- 31. Bendele, M.; von Rohr, F.; Guguchia, Z.; Pomjakushina, E.; Conder, K.; Bianconi, A.; Simon, A.; Bussmann-Holder, A.; Keller, H. Evidence for strong lattice effects as revealed from huge unconventional oxygen isotope effects on the pseudogap temperature in La_{2-x}Sr_xCuO₄. *Phys. Rev. B* **2017**, *95*, 014514.
- 32. Bussmann-Holder, A.; Keller, H.; Bishop, A.R.; Simon, A.; Müller, K.A. Polaron coherence as origin of the pseudogap phase in high temperature superconducting cuprates. *J. Supercond. Nov. Magn.* **2008**, *21*, 353.
- 33. Madan, I.; Kurosawa, T.; Toda, Y.; Oda, M.; Mertelj, T.; Mihailovic, D. Evidence for carrier localization in the pseudogap state of cuprate superconductors from coherent quench experiments. *Nat. Commun.* **2015**, *6*, 6958.
- 34. Weyeneth, S.; Müller, K.A. Oxygen isotope effect in cuprates results from polaron-induced superconductivity. *J. Supercond. Nov. Magn.* **2011**, 24, 1235.
- 35. Khasanov, R.; Shengelaya, A.; Di Castro, D.; Morenzoni, E.; Maisuradze, A.; Savić, I.M.; Conder, K.; Pomjakushina, E.; Bussmann-Holder, A.; Keller, H. Oxygen isotope effects on the superconducting transition and magnetic states within the phase diagram of Y_{1-x}Pr xBa₂Cu₃O_{7-δ}. *Phys. Rev. Lett.* **2008**, *101*, 077001.
- 36. Bianconi, A.; Di Castro, D.; Agrestini, S.; Campi, G.; Saini, N. L.; Saccone, A.; Negri, S.; Giovannini, M. A superconductor made by a metal heterostructure at the atomic limit tuned at the shape resonance': MgB₂. *J. Phys. Conden. Matter* **2001**, *13*, 7383

- 37. Agrestini, S.; Di Castro, D.; Sansone, M.; Saini, N.L.; Saccone, A.; De Negri, S.; Giovannini, M.; Colapietro, M.; Bianconi, A. High T_c superconductivity in a critical range of micro-strain and charge density in diborides. *J. Phys. Conden. Matter* **2001**, *13*, 11689
- 38. Choi, H.J.; Roundy, D.; Sun, H.; Cohen, M.L.; Louie, S.G. The origin of the anomalous superconducting properties of MgB2. *Nature* **2002**, *418*, 758.
- 39. Bussmann-Holder, A.; Bianconi, A. Raising the diboride superconductor transition temperature using quantum interference effects. *Phys. Rev. B* **2003**, *67*, 132509.
- 40. Simonelli, L.; Palmisano, V.; Fratini, M.; Filippi, M.; Parisiadis, P.; Lampakis, D.; Liarokapis, E.; Bianconi, A. Isotope effect on the E2g phonon and mesoscopic phase separation near the electronic topological transition in Mg_{1-x}Al_xB₂. *Phys. Rev. B* **2009**, *80*, 014520.
- 41. De la Peña-Seaman, O.; de Coss, R.; Heid, R.; Bohnen, Electron-phonon coupling and two-band superconductivity of Al-and C-doped MgB2. *Phys. Rev. B* **2010**, *82*, 224508.
- 42. Innocenti, D.; Poccia, N.; Ricci, A.; Valletta, A.; Caprara, S.; Perali, A.; Bianconi, A. Resonant and crossover phenomena in a multiband superconductor: Tuning the chemical potential near a band edge. *Phys. Rev. B* **2010**, *82*, 184528.
- 43. Bud'ko, S.L.; Lapertot, G.; Petrovic, C.; Cunningham, C.E.; Anderson, N.; Canfield, P.C. Boron isotope effect in superconducting MgB₂. *Phys. Rev. Lett.* **2001**, *86*, 1877.
- 44. Hinks, D.G.; Jorgensen, J.D. The isotope effect and phonons in MgB₂. Physica C 2003, 385, 98.
- 45. Di Castro, D.; Angst, M.; Eshchenko, D.G.; Khasanov, R.; Roos, J.; Savic, I.M.; Shengelaya, A.; Bud'ko, S.L.; Canfield, P.C.; Conder, K.; et al. Absence of a boron isotope effect in the magnetic penetration depth of MgB₂. *Phys. Rev. B* **2004**, *70*, 014519.
- 46. Kamihara, Y.; Watanabe, T.; Hirano, M.; Hosono, H. J. Iron-based layered superconductor La [O1-x F x] FeAs (x=0.05-0.12) with T c= 26 K. Am. Chem. Soc. 2008, 130, 3296.
- 47. Khasanov, R.; Bendele, M.; Conder, K.; Keller, H.; Pomjakushina, E.; Pomjakushin, V. Iron isotope effect on the superconducting transition temperature and the crystal structure of FeSe_{1-x}. *New J. Phys.* **2010**, *12*, 073024.
- 48. Liu, R.H.; Wu, T.; Wu, G.; Chen, H.; Wang, X.F.; Xie, Y.L.; Yin, J.J.; Yan, Y.J.; Li, Q.J.; Shi, B.C.; et al. A large iron isotope effect in SmFeAsO_{1-x}F_x and Ba_{1-x}K_xFe₂As₂. *Nature* **2009**, *459*, 64.
- 49. Shirage, P.M.; Kihou, K.; Miyazawa, K.; Lee, C.-H.; Kito, H.; Eisaki, H.; Yanagisawa, T.; Tanaka, Y.; Iyo, A. Inverse iron isotope effect on the transition temperature of the (Ba, K)Fe₂As₂ superconductor. *Phys. Rev. Lett.* **2009**, *103*, 257003.
- 50. Shirage, P.M.; Miyazawa, K.; Kihou, K.; Kito, H.; Yoshida, Y.; Tanaka, Y.; Eisaki, H.; Iyo, A. Absence of an appreciable iron isotope effect on the transition temperature of the optimally doped SmFeAsO_{1-y} superconductor. *Phys. Rev. Lett.* **2010**, *105*, 037004.
- 51. Khasanov, R.; Bendele, M.; Bussmann-Holder, A.; Keller, H. Intrinsic and structural isotope effects in iron-based superconductors. *Phys. Rev. B* **2010**, *82*, 212505.
- 52. Khasanov, R. *High T. Copper Oxide Superconductors and Related Novel Materials*; Bussmann-Holder, A., Keller, H., Bianconi, A., Eds.; Springer: Ney York, NY, USA, 2017, p. 15.
- 53. Deng, S.; Simon, A.; Köhler, J. Superconductivity and chemical bonding in mercury. *Angew. Chem. Int. Ed.* **1998**, *37*, 640.
- 54. Deng, S.; Simon, A.; Köhler, J. Flat band-steep band scenario and superconductivity The case of calcium. *J. Solid State Sci.* **2000**, *2*, 31.
- 55. Deng, S.; Simon, A.; Köhler, J. Chemical Bonding Variations and Electron–Phonon Interaction. *J. Am. Chem. Soc.* **2002**, *124*, 10712.
- 56. An, J.; Rosner, H.; Savrasov, S.Y.; Pickett, W.E. Extreme electron-phonon coupling in boron-based layered superconductors. *Phys. Rev. B* **2002**, *66*, 220502.
- 57. Deng, S.; Simon, A.; Köhler, J. The origin of a flat band. J. Solid State Chem. 2003, 176, 412.
- 58. Deng, S.; Simon, A.; Köhler, J. Pairing mechanisms viewed from physics and chemistry. In *Superconductivity in Complex Systems*; Springer: Berlin, Heidelberg, Germany, **2005**, pp. 103–141.
- 59. Deng, S.; Simon, A.; Köhler, J. A "flat/steep band" model for superconductivity. *Int. J. Mod. Phys. B* **2005**, 19, 29.
- 60. Bussmann-Holder, A.; Köhler, J.; Simon, A.; Whangbo, M.H.; Bianconi, A. The road map toward Room-Temperature superconductivity: Manipulating different pairing channels in systems composed of multiple electronic components *Condens. Matter* 2017, 2, 24.

- 61. Müller, K.A. The unique properties of superconductivity in cuprates. *J. Supercond. Nov. Magn.* **2014**, 27, 2163–2179.
- 62. Bianconi, A. On the Fermi liquid coupled with a generalized Wigner polaronic CDW giving high Tc superconductivity. *Solid State Commun.* **1994**, *91*, 1–5.
- 63. Bianconi, A.; Missori, M.; Oyanagi, H.; Yamaguchi, H.; Ha, D. H.; Nishiara, Y.; Della Longa, S. The measurement of the polaron size in the metallic phase of cuprate superconductors. *EPL* (*Europhysics Letters*) **1995**, *31*, 411.
- 64. Zhou, J.S.; Bersuker, G.I.; Goodenough, J.B. Non-adiabatic electron-lattice interactions in the copper-oxide superconductors. *J. Supercond.* **1995**, *8*, 541–544.
- 65. Oleś, A.M.; Wohlfeld, K.; Khaliullin, G. Orbital Symmetry and Orbital Excitations in High-Tc Superconductors. *Condens. Matter* **2019**, *4*, 46.
- 66. Kagan, M.Y.; Bianconi, A. Fermi-Bose mixtures and BCS-BEC crossover in high-Tc superconductors. *Condens. Matter* **2019**, *4*, 51.
- 67. Caprara, S. The ancient romans' route to charge density waves in cuprates. Condens. Matter 2019, 4, 60.
- 68. Ivanov, V.G.; Ivanov, A.A.; Menushenkov, A.P.; Joseph, B.; Bianconi, A. Fe–As Bond Fluctuations in a Double-Well Potential in LaFeAsO. *J. Supercond. Nov. Magn.* **2016**, *29*, 3035–3039.
- 69. Bianconi, A.; Menushenkov, A.P.; Ivanov, V.G.; Ivanov, A.A.; Joseph, B. Low-temperature anomalies of EXAFS at the K-edge of As in superconducting LaFe0. 89Co0.11AsO. *J. Phys. Conf. Ser.* **2017**, *941*, 012058.
- 70. Bauer, E.; Paul, C.; Berger, S.; Majumdar, S.; Michor, H.; Giovannini, M.; Saccone, A.; Bianconi, A. Thermal conductivity of superconducting MgB₂. *Phys. Condens. Matter* **2001**, *13*, L487.
- 71. Campi, G.; Cappelluti, E.; Proffen, T.; Qiu, X.; Bozin, E.S.; Billinge, S.J.L.; Bianconi, A. Study of temperature dependent atomic correlations in MgB2. *Eur. Phys. J. B Condens. Matter Complex Syst.* **2006**, *52*, 15–21.
- 72. Agrestini, S., Metallo, C., Filippi, M., Simonelli, L., Campi, G., Sanipoli, C., Liarokapis, E.; De Negri, S.; Saccone, A.; Latini, A.; Bianconi, A. Substitution of Sc for Mg in MgB₂: effects on transition temperature and Kohn anomaly. *Phys. Rev. B* **2004**, *70*, 134514.
- 73. Bianconi, A. Feshbach shape resonance in multiband superconductivity in heterostructures. *J. Supercond.* **2005**, *18*, 625–636.
- 74. Bianconi, A. Multiband superconductivity in high Tc cuprates and diborides. *J. Phys. Chem. Solids* **2006**, 67, 567–570.
- 75. Bianconi, A. Quantum materials: Shape resonances in superstripes. Nat. Phys. 2013, 9, 536–537
- 76. Bianconi, A.; Jarlborg, T. Lifshitz transitions and zero point lattice fluctuations in sulfur hydride showing near room temperature superconductivity. *Nov. Supercond. Mater.* **2015**, *1*, 37–49.
- 77. Bianconi, A.; Jarlborg, T. Superconductivity above the lowest Earth temperature in pressurized sulfur hydride. *EPL Europhys. Lett.* **2015**, *112*, 37001.
- 78. Jarlborg, T.; Bianconi, A. Breakdown of the Migdal approximation at Lifshitz transitions with giant zero-point motion in H3S superconductor. *Sci. Rep.* **2016**, *6*, 24816.
- 79. Méndez-Moreno, R.M. A Schematic Two Overlapping-Band Model for Superconducting Sulfur Hydrides: The Isotope Mass Exponent. *Adv. Condens. Matter Phys.* **2019**, 2019, 6795250,
- 80. Ashcroft, N.W. Symmetry and higher superconductivity in the lower elements in "Symmetry and Heterogeneity in High Temperature Superconductors", In NATO Science Series, Springer Netherlands II Mathematics, Physics and Chemistry; Springer Science & Business Media: Berlin/Heidelberg, Germany, 2006; p.3.
- 81. Bianconi, A. Feshbach shape resonances in multiband high Tc superconductors in "Symmetry and Heterogeneity in High Temperature Superconductors". Symmetry and Heterogeneity in High Temperature Superconductors (Vol. 214). NATO Science Series, Bianconi, A. Ed.; Springer Science & Business Media: Berlin /Heidelberg, Germany, 2006, p.21.
- 82. Campi, G.; Bianconi, A.; Poccia, N.; Bianconi, G.; Barba, L.; Arrighetti, G.; Innocenti, D.; Karpinski, J.; Zhigadlo, N.D.; Kazakov, S.M.; et al. Inhomogeneity of charge-density-wave order and quenched disorder in a high-Tc superconductor. *Nature* **2015**, *525*, 359–362.