Biometrics Recognition Using Deep Learning: A Survey

Shervin Minaee, Amirali Abdolrashidi, Hang Su, Mohammed Bennamoun, David Zhang

Abstract Deep learning-based models have been very successful in achieving state-of-the-art results in many of the computer vision, speech recognition, and natural language processing tasks in the last few years. These models seem a natural fit for handling the everincreasing scale of biometric recognition problems, from cellphone authentication to airport security systems. Deep learning-based models have increasingly been leveraged to improve the accuracy of different biometric recognition systems in recent years. In this work, we provide a comprehensive survey of more than 120 promising works on biometric recognition (including face, fingerprint, iris, palmprint, ear, voice, signature, and gait recognition), which deploy deep learning models, and show their strengths and potentials in different applications. For each biometric, we first introduce the available datasets that are widely used in the literature and their characteristics. We will then talk about several promising deep learning works developed for that biometric, and show their performance on popular public benchmarks. We will also discuss some of the main challenges while using these models for biometric recognition, and possible future directions to which research in this area is headed.

Shervin Minaee Snapchat, Machine Learning R&D

Amirali Abdolrashidi University of California, Riverside

Hang Su Facebook Research

Mohammed Bennamoun The University of Western Australia

David Zhang Chinese University of Hong Kong **Keywords** Biometric Recognition, Deep Learning, Face Recognition, Fingerprint Recognition, Iris Recognition, Palmprint Recognition.

1 Introduction

Biometric features¹ hold a unique place when it comes to recognition, authentication, and security applications [1], [2]. They cannot get lost, unlike tokenbased features such as keys and ID cards, and they cannot be forgotten, unlike knowledge-based features, such as passwords or answers to security questions [3]. In addition, they are almost impossible to perfectly imitate or duplicate. Even though there have been recent attempts to generate and forge various biometric features [4], [5], there have also been methods proposed to distinguish fake biometric features from authentic ones [6], [7], [8]. Changes over time for many biometric features are also extremely little. For these reasons, they have been utilized in many applications, including cellphone authentication, airport security, and forensic science. Biometric features can be *physiological*, which are features possessed by any person, such as fingerprints [9], palmprints [10], [11], facial features [12], ears [13], irises [14], [15], and retinas [16], or *behavioral*, which are apparent in a person's interaction with the environment, such as signatures [17], gaits [18], and keystroke [19]. Voice/Speech contains both behavioral features, such as accent, and physiological features, such as voice pitch [20].

Face and fingerprint are arguably the most commonly used physiological biometric feature. Fingerprint is the oldest, dating back to 1893 when it was used to convict a murder suspect in Argentina [21]. Face

 $^{^1\,}$ In this paper, we commonly refer to a biometric characteristic as biometric for short.

has many discriminative features which can be used for recognition tasks [22]. However, its susceptibility to change due to factors such as expression or aging, may present a challenge [23], [24]. Fingerprint consists of ridges and valleys, which form unique patterns. Minutiae are major local portions of the fingerprint which can be used to determine the uniqueness of the fingerprint, two of the most important ones of which being ridge endings and ridge bifurcations [25]. Palmprint is another alternative used for authentication purposes. In addition to minutiae features, palmprints also consist of geometry-based features, delta points, principal lines, and wrinkles [26]. Iris and retina are the two most popular biometrics that are present in the eye, and can be used for recognition through the texture of the iris or the pattern of blood vessels in the retina. One interesting point worth noting is that even the two eyes in the same person have different patterns [27]. Ears can also be used as a biometric through the shape of their lobes, and helix, and unlike most biometric features, do not need the person's direct interaction. The right and left ears are symmetrical in a person in most cases. However, their sizes are subject to change over time [28]. Among the behavioral features, signatures are arguably the most widely used today. The strokes in the signature can be examined for the pressure of the pen throughout the signature as well as the speed, which is a factor in the thickness of the stroke [29]. Gait refers to the manner of walking, which has been gaining more attention in the recent years. Due to the involvement of many joints and body parts in the process of walking, gait can also be used to uniquely identify a person from a distance [30]. Samples of various biometrics are shown in Figure 1.

Traditionally, the biometric recognition process involved several key steps. Figure 2 shows the blockdiagram of traditional biometric recognition systems. Firstly, the image data are acquired via (various) camera or optical sensors, and are then pre-processed so as to make the algorithm work on as much useful data as possible. Then, features are extracted from each image. Classical biometric recognition works were mostly based on hand-crafted features (designed by computer vision experts) to work with a certain type of data [37], [38], [39]. Many of the hand-crafted features were based on the distribution of edges (SIFT [40], HOG [41]), or where derived from transform domain, such as Gabor [42], Fourier [43], and wavelet [44]. Principal component analysis is also used in many works to reduce the dimensionality of the features [45], [46]. Once the features are extracted, they are fed into a classifier to perform recognition.

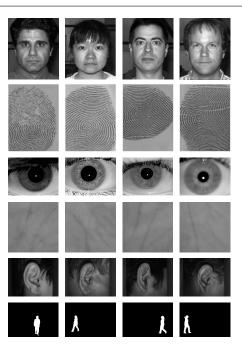


Fig. 1 Sample images for various biometrics. The images in the first to sixth rows denote samples from face, fingerprint, iris, palmprint, ear, and gait respectively [31–36].

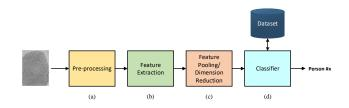


Fig. 2 The block-diagram of most of classical biometric recognition algorithms.

Many challenges arise in a traditional biometric recognition task. For example, the hand-crafted features that are suitable for one biometric, will not necessarily perform well on others. Therefore, it would take a great number of experiments to find and choose the most efficient set of hand-crafted features for a certain biometric. Also many of the classical models were based on multi-class SVM trained in an one-vs-one fashion, which will not scale well when the number of classes is large.

However, a paradigm shift started to occur in 2012, when a deep learning-based model, AlexNet [47], won the ImageNet competition by a large margin. Since then, deep learning models have been applied to a wide range of problems in computer vision and Natural Language Processing (NLP), and achieved promising results. Not surprisingly, biometric recognition methods were not an exception, and were taken over by deep learning models (with a few years delay). Deep learning based models provide an end-to-end learning framework, which can jointly learn the feature representation while performing classification/regression. This is achieved through a multi-layer neural networks, also known as Deep Neural Networks (DNNs), to learn multiple levels of representations that correspond to different levels of abstraction, which is better suited to uncover underlying patterns of the data (as shown in Figure 3). The idea of a multi-layer neural network dates back to the 1960s [48, 49]. However, their feasible implementation was a challenge in itself, as the training time would be too large (due to lack of powerful computers at that time). The progresses made in processor technology, and especially the development of General-Purpose GPUs (GPGPUs), as well as development of new techniques (such as Dropout) for training neural networks with a lower chance of over-fitting, enabled scientists to train very deep neural networks much faster [50]. The main idea of a neural network is to pass the (raw) data through a series of interconnected *neurons* or *nodes*, each of which emulates a linear or non-linear function based on its own weights and biases. These weights and biases would change during the training through backpropagation of the gradients from the output [51], usually resulted from the differences between the expected output and the actual current output, aimed to minimized a loss function or cost function (difference between the predicted and actual outputs according to some metric) [52]. We will talk about different deep architectures in more details in Section 2.

Using deep models for biometric recognition, one can learn a hierarchy of concepts as we go deeper in the network. Looking at face recognition for example, as shown in Figure 3, starting from the first few layers of the deep neural network, we can observe learned patterns similar to the Gabor feature (oriented edges with different scales). The next few layers can learn more complex texture features and part of the face. The following layers are able to catch more complex pattern, such as high-bridged nose and big eyes. Finally the last few layers can learn very abstract concepts and certain facial attribute (such as smile, roar, and even eye color faces).

In this paper, we present a comprehensive review of the recent advances in biometric recognition using deep learning frameworks. For each work, we provide an overview of the the key contributions, network architecture, and loss functions, developed to push state-ofthe-art performance in biometric recognition. We have gathered more than 150 papers, which appeared between 2014 and 2019, in leading computer vision, biometric recognition, and machine learning conferences and journals. For each biometric, we provide some of the most popular datasets used by the computer vision community, and the most promising state-of-theart deep learning works utilized in the area of biometric recognition. We then provide a quantitative analysis of well-known models for each biometric. Finally, we explore the challenges associated with deep learningbased methods in biometric recognition and research opportunities for the future.

The goal of this survey is to help new researchers in this field to navigate through the progress of deep learning-based biometric recognition models, particularly with the growing interest of multi-modal biometrics systems [54]. Compared to the existing literature, the main contributions of this paper are as follow:

- To the best of our knowledge, this is the only review paper which provides an overview of eight popular biometrics proposed before and in 2019, including face, fingerprint, iris, palmprint, ear, voice, signature, and gait.
- We cover the contemporary literature with respect to this area. We present a comprehensive review of more than 150 methods, which have appeared since 2014.
- We provide a comprehensive review and an insightful analysis of different aspects of biometric recognition using deep learning, including the training data, the choice of network architectures, training strategies, and their key contributions.
- We provide a comparative summary of the properties and performance of the reviewed methods for biometric recognition.
- We provide seven challenges and potential future direction for deep learning-based biometric recognition models.

The structure of the rest of this paper is as follows. In Section 2, we provide an overview of popular deep neural networks architectures, which serve as the backbone of many biometric recognition algorithms, including convolutional neural networks, recurrent neural networks, auto-encoders, and generative adversarial networks. Then in Section 3, we provide an introduction to each of the eight biometrics (Face, Fingerprint, Iris, Palmprint, Ear, Voice, Signature, and Gait), some of the popular datasets for each of them, as well as the promising deep learning based works developed for them. The quantitative results and experimental performance of these models for all biometrics are provided in Section 4. Finally in Section 5, we explore the challenges and future directions for deep learning-based biometric recognition.

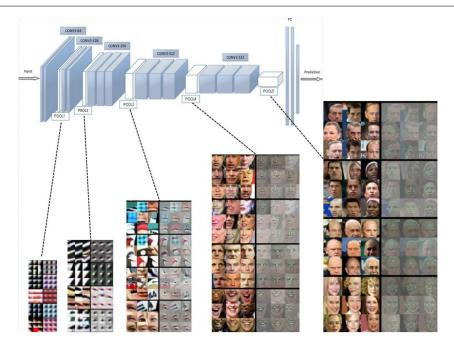


Fig. 3 Illustration of the hierarchical concepts learned by a deep learning models trained for face recognition. Courtesy of [53].

2 Deep Neural Network Overview

In this section, we provide an overview of some of the most promising deep learning architectures used by the computer vision community, including convolutional neural networks (CNN) [55], recurrent neural networks (RNN) and one of their specific version called long short term memory (LSTM) [56], auto-encoders, and generative adversarial networks (GANs) [57]. It is noteworthy that with the popularity of deep learning in recent years, there are several other deep neural architectures proposed (such as Transformers, Capsule Network, GRU, and spatial transformer networks), which we will not cover in this work.

2.1 Convolutional Neural Networks (CNN)

Convolutional Neural Networks (CNN) (inspired by the mammalian visual cortex) are one of the most successful and widely used architectures in deep learning community (specially for computer vision tasks). CNN was initially proposed by Fukushima in a seminal paper, called "Neocognitron" [58], based on the model of human visual system proposed by Nobel laureates Hubel and Wiesel. Later on Yann Lecun and colleagues developed an optimization framework (based on backpropagation) to efficiently learn the model weights for a CNN architecture [55]. The block-diagram of one of the first CNN models developed by Lecun et al. is shown in Figure 4.

CNNs mainly consist of three type of layers: convolutional layers, where a sliding kernel is applied to the image (as in image convolution operation) in order to extract features; nonlinear layers (usually applied in an element-wise fashion), which apply an activation function on the features in order to enable the modeling of non-linear functions by the network; and pooling layers, which takes a small neighborhood of the feature map and replaces it with some statistical information (mean, max, etc.) of the neighborhood. Nodes in the CNN layers are locally connected; that is, each unit in a layer receives input from a small neighborhood of the previous layer (known as the receptive field). The main advantage of CNN is the weight sharing mechanism through the use of the sliding kernel, which goes through the images, and aggregates the local information to extract the features. Since the kernel weights are shared across the entire image, CNNs have a significantly smaller number of parameters than a similar fully connected neural network. Also by stacking multiple convolution layers, the higher-level layers learn features from increasingly wider receptive fields.

CNNs have been applied to various computer vision tasks such as: semantic segmentation [59], medical image segmentation [60], object detection [61], superresolution [62], image enhancement [63], caption generation for image and videos [64], and many more. Some of the most well-known CNN architectures include AlexNet [47], ZFNet [65], VGGNet [66], ResNet [67], GoogLenet [68], MobileNet [69], and DenseNet [70].

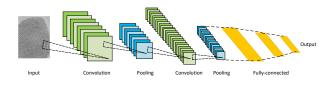


Fig. 4 Architecture of a Convolutional Neural Network (CNN), showing the main two operations of convolution and pooling. Courtesy of Yann LeCun.

2.2 Recurrent Neural Networks and LSTM

Recurrent Neural Networks (RNNs) [71] are widely used for processing sequential data like speech, text, video, and time-series (such as stock prices), where data at any given time/position depends on the previously encountered data. A high-level architecture of a simple RNN is shown in Figure 5. As we can see at each timestamp, the model gets the input from the current time X_i and the hidden state from the previous step h_{i-1} and outputs the hidden state (and possibly an output value). The hidden state from the very last time-stamp (or a weighted average of all hidden states) can then be used to perform a task.

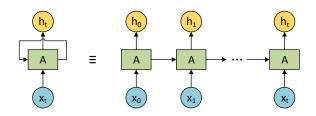


Fig. 5 Architecture of a Recurrent Neural Network (RNN).

RNNs usually suffer when dealing with long sequences as they cannot capture the long-term dependencies of many real application (although in theory there is nothing limiting them from doing so). However, there is a variation of RNNs, called LSTM, which is designed to better capture long-term dependencies.

Long Short Term Memory (LSTM): LSTM is a popular recurrent neural network architecture for modeling sequential data, which is designed to have a better ability to capture long term dependencies than the vanilla RNN model [56]. As mentioned above, the vanilla RNN often suffers from the gradient vanishing or exploding problems, and LSTM network tries to overcome this issue by introducing some internal gates. In the LSTM architecture, there are three gates (input gate, output gate, forget gate) and a memory cell. The cell remembers values over arbitrary time intervals and the other three gates regulate the flow of information into and out of the cell. Figure 6 illustrates the inner architecture of a single LSTM module.

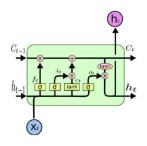


Fig. 6 The architecture of a standard LSTM module, courtesy of Andrej Karpathy [72].

The relationship between input, hidden states, and different gates is shown in Equation 1:

$$f_{t} = \sigma(\mathbf{W}^{(f)}x_{t} + \mathbf{U}^{(f)}h_{t-1} + b^{(f)})$$

$$i_{t} = \sigma(\mathbf{W}^{(i)}x_{t} + \mathbf{U}^{(i)}h_{t-1} + b^{(i)})$$

$$o_{t} = \sigma(\mathbf{W}^{(o)}x_{t} + \mathbf{U}^{(o)}h_{t-1} + b^{(o)})$$

$$c_{t} = f_{t} \odot c_{t-1}$$

$$+ i_{t} \odot \tanh(\mathbf{W}^{(c)}x_{t} + \mathbf{U}^{(c)}h_{t-1} + b^{(c)})$$

$$h_{t} = o_{t} \odot \tanh(c_{t})$$
(1)

where $x_t \in \mathbb{R}^d$ is the input at time-step t, and d denotes the feature dimension for each word, σ denotes the element-wise sigmoid function (to squash/map the values within [0, 1]), \odot denotes the element-wise product. c_t denotes the memory cell designed to lower the risk of vanishing/exploding gradient, and therefore enabling the learning of dependencies over larger periods of time, which is infeasible with traditional recurrent networks. The forget gate, f_t is to reset the memory cell. i_t and o_t denote the input and output gates, and essentially control the input and output of the memory cell.

2.3 Auto-Encoders

(**a**)

Auto-encoders are a family of neural network models used to learn efficient data encoding in an unsupervised manner. They achieve this by compressing the input data into a latent-space representation, and then reconstructing the output (which is usually the same as the input) from this representation. Auto-encoders are composed of two parts:

Encoder: This is the part of the network that compresses the input into a latent-space representation. It can be represented by an encoding function z = f(x).

Decoder: This part aims to reconstruct the input from the latent space representation. It can be represented by a decoding function y = g(z). The architecture of a simple auto-encoder model is demonstrated in Figure 7. Auto-encoders are usually trained

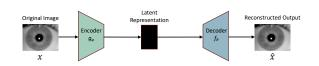


Fig. 7 Architecture of a standard Auto-Encoder Model.

by minimizing the reconstruction error, $L(x, \hat{x})$ (unsupervised, i.e. no need for labeled data), which measures the differences between our original input x, and the consequent reconstruction \hat{x} . Mean square error, and mean absolute deviation are popular choices for the reconstruction loss in many applications.

There are several variations of auto-encoders where were proposed in the past. One of the popular ones is the stacked denoising auto-encoder (SDAE) which stacks several auto-encoders and uses them for image denoising [73]. Another popular variation of autoencoders is "variational auto-encoder (VAE)" which imposes a prior distribution on the latent representation [74]. Variational auto-encoders are able to generate realistic samples from a data distribution. Another variation of auto-encoders is the adversarial auto-encoders, which introduces an adversarial loss on the latent representation to encourage them to be close to a prior distribution.

2.4 Generative Adversarial Networks (GAN)

Generative Adversarial Networks (GANs) are a newer family of deep learning models, which consists of two networks, one generator, and one discriminator [57]. On a high level, the generator's job is to generate samples from a distribution which are close enough to real samples with the objective to fool the discriminator, while the discriminator's job is to distinguish the generated samples (fakes) from the authentic ones. The general architecture of a vanilla GAN model is demonstrated in Figure 8.

The generator network in vanilla GAN learns a mapping from noise z (with a prior distribution, such as Gaussian) to a target distribution $y, G = z \rightarrow y$, which look similar to the real samples, while the discriminator network, D, tries to distinguish the samples generated by the generator models from the real ones. The loss function of GAN can be written as Equation 2:

$$\mathcal{L}_{GAN} = \mathbb{E}_{x \sim p_{data}(x)} [\log D(x)] + \mathbb{E}_{z \sim p_z(z)} [\log(1 - D(G(z)))]$$
(2)

in which we can think of GAN, as a minimax game between D and G, where D is trying to minimize its

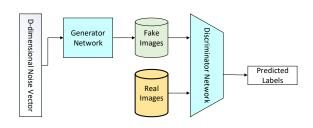


Fig. 8 The architecture of generative adversarial network.

classification error in detecting fake samples from the real ones (maximize the above loss function), and G is trying to maximize the discriminator network's error (minimize the above loss function). After training this model, the trained generator model would be:

$$G^* = \arg \min_G \max_D \mathcal{L}_{GAN} \tag{3}$$

In practice, the loss function in Equation 3 may not provide enough gradient for G to get trained well, specially at the beginning where D can easily detect fake samples from the real ones. One solution is to maximize $\mathbb{E}_{z \sim p_{\tau}(z)}[\log(D(G(z)))].$

Since the invention of GAN, there have been several works trying to improve/modify GAN in different aspects. For a detailed list of works relevant to GAN, please refer to [75].

2.5 Transfer Learning Approach

Now that we talked about some of the popular deep learning architectures, let us briefly talk about how these models are applied to new applications. Of course, these models can always be trained from scratch on new applications, assuming they are provided with sufficient labeled data. But depending on the depth of the model (i.e. how large if the number of parameters), it may not be very straightforward to make the model converge to a good local minimum. Also, for many applications, there may not be enough labeled data available to train a deep model from scratch. For these situations, transfer learning approach can be used to better handle labeled data limitations and the local-minimum problem.

In transfer learning, a model trained on one task is re-purposed on another related task, usually by some adaptation toward the new task. For example, one can imagine using an image classification model trained on ImageNet, to be used for a different task such as texture classification, or iris recognition. There are two main ways in which the pre-trained model is used for a different task. In one approach, the pre-trained model, e.g. a language model, is treated as a feature extractor, and a classifier is trained on top of it to perform classification (e.g. sentiment classification). Here the internal weights of the pre-trained model are not adapted to the new task. In the other approach, the whole network, or a subset of it, is fine-tuned on the new task. Therefore the pre-trained model weights are treated as the initial values for the new task, and are updated during the training stage.

Many of the deep learning-based models for biometric recognition are based on transfer learning (except for voice because of the difference in the nature of the data, and face because of the availability of large-scale datasets), which we are going to explain in the following section.

3 Deep Learning Based Works on Biometric Recognition

In this section we provide an overview of some of the most promising deep learning works for various biometric recognition works. Within each subsection, we also provide a summary of some of the most popular datasets for each biometric.

3.1 Face Recognition

Face is perhaps one of the most popular biometrics (and the most researched one during the last few years). It has a wide range of applications, from security cameras in airports and government offices, to daily usage for cellphone authentication (such as in FaceID in iPhones). Various hand-crafted features were used for recognition in the past, such as the LBP, Gabor Wavelet, SIFT, HoG, and also sparsity-based representations [76], [77], [78], [79], [80]. Both 2D and 3D versions of faces are used for recognition [81], but most people have focused on 2D face recognition so far. One of the main challenges for facial recognition is the face's susceptibility to change over time due to aging or external factors, such as scars, or medical conditions [24]. We will introduce some of the most widely used face recognition datasets in the next section, and then talk about the promising deep learning-based face recognition models.

3.1.1 Face Datasets

Due to the wide application of face recognition in the industry, a large number of datasets are proposed for that purpose. We will introduce some of the most popular ones here.

Yale and Yale Face Database B: Yale face dataset is perhaps one of the earliest face recognition datasets [82]. It Contains 165 grayscale images of 15 individuals. There are 11 images per subject, one per different facial expression or configuration (center-light, w/glasses, happy, left-light, w/no glasses, normal, right-light, sad, sleepy, surprised, and wink).

It is extended version, Yale Face Database B [32], contains 5760 single light source images of 10 subjects each seen under 576 viewing conditions (9 poses x 64 illumination conditions). For every subject in a particular pose, an image with ambient (background) illumination was also captured. Ten example images from Yale face B dataset are shown in Figure 9.




Fig. 9 Ten example images from Yale Face B Dataset.

CMU Multi-PIE: The CMU Multi-PIE face database contains more than 750,000 images of 337 people [83], [84]. Subjects were imaged under 15 view points and 19 illumination conditions while displaying a range of facial expressions.

Labeled Face in The Wild (LFW): Labeled Faces in the Wild is a database of face images designed for studying unconstrained face recognition. The database contains more than 13,000 images of faces collected from the web. Each face has been labeled with the name of the person pictured [85]. 1680 of the people pictured have two or more distinct photos in the database. The only constraint on these faces is that they were detected by the Viola-Jones face detector. For more details on this dataset, we refer the readers to the database web-page.

PolyU NIR Face Database: The Biometric Research Centre at The Hong Kong Polytechnic University developed a NIR face capture device and used it to construct a large-scale NIR face database [86]. By using the self-designed data acquisition device, they collected NIR face images from 335 subjects. In each recording, 100 images from each subject is captured, and in total about 34,000 images were collected in the PolyU-NIRFD database.

YouTube Faces: This data set contains 3,425 videos of 1,595 different people. All videos were downloaded from YouTube. An average of 2.15 videos are available for each subject. The goal of this dataset was to produce a large scale collection of videos along with labels indicating the identities of a person appearing in each video [87]. In addition, they published benchmark

tests, intended to measure the performance of video pair-matching techniques on these videos.

VGGFace2: VGGFace2 is a large-scale face recognition dataset [88]. Images are downloaded from Google Image Search and have a large variations in pose, age, illumination, ethnicity and profession. It contains 3.31 million images of 9131 subjects (identities), with an average of 362.6 images for each subject. Face distribution for different identities is varied, from 87 to 843.

CASIA-WebFace: CASIA WebFace Facial dataset of 453,453 images over 10,575 identities after face detection [89]. This is one of the largest publicly available face datasets.

MS-Celeb: Microsoft Celeb is a dataset of 10 million face images harvested from the Internet for the purpose of developing face recognition technologies, from nearly 100,000 individuals [90].

CelebA: CelebFaces Attributes Dataset (CelebA) is a large-scale face attributes dataset with more than 200K celebrity images [91]. CelebA has a large diversity, large quantities, and rich annotations, including more than 10,000 identities, more than 202,599 face images, 5 landmark locations, 40 binary attributes annotations per image. The dataset can be employed as the training and test sets for the following computer vision tasks: face attribute recognition, face detection, landmark (or facial part) localization, and face editing & synthesis.

IJB-C: The IJB-C dataset [92] contains about 3,500 identities with a total of 31,334 still facial images and 117,542 unconstrained video frames. The entire IJB-C testing protocols are designed to test detection, identification, verification and clustering of faces. In the 1:1 verification protocol, there are 19,557 positive matches and 15,638,932 negative matches.

MegaFace: MegaFace Challenge [93] is a publicly available benchmark, which is widely used to test the performance of facial recognition algorithms (for both identification and verification). The gallery set of MegaFace contains over 1 million images from 690K identities collected from Flickr [94]. The probe sets are two existing databases: FaceScrub and FGNet. The FaceScrub dataset contains 106,863 face images of 530 celebrities. The FGNet dataset is mainly used for testing age invariant face recognition, with 1002 face images from 82 persons.

Other Datasets: It is worth mentioning that there are several other datasets which we skipped the details due to being private or less popularity, such as Deep-Face (Facebook private dataset of 4.4M photos of 4k subjects), NTechLab (a private dataset of 18.4M photos of 200k subjects), FaceNet (Google private dataset of more than 500M photos of more than 10M subjects), WebFaces (a dataset of 80M photos crawled from

web) [93], and Disguised Faces in the Wild (DFW) [95] which contains over 11,000 images of 1,000 identities with variations across different types of disguise accessories.

3.1.2 Deep Learning Works on Face Recognition

There are countless number of works using deep learning for face recognition. In this survey, we provide an overview of some of the most promising works developed for face verification and/or identification.

In 2014, Taigman and colleagues proposed one of the earliest deep learning work for face recognition in a paper called DeepFace [96], and achieved the state-of-theart accuracy on the LFW benchmark [85], approaching human performance on the unconstrained condition for the first time ever (DeepFace: 97.35% vs. Human: 97.53%). DeepFace was trained on 4 million facial images. This work was a milestone on face recognition, and after that several researchers started using deep learning for face recognition.

In another promising work in the same year, Sun et al. proposed DeepID (Deep hidden IDentity features) [97], for face verification. DeepID features were taken from the last hidden layer of a deep convolutional network, which is trained to recognize about 10,000 face identities in the training set.

In a follow up work, Sun et al. extended DeepID for joint face identification and verification called DeepID2 [98]. By training the model for joint identification and verification, they showed that the face identification task increases the inter-personal variations by drawing DeepID2 features extracted from different identities apart, while the face verification task reduces the intra-personal variations by pulling DeepID2 features extracted from the same identity together. For identification, cross-entropy is used as the loss function (as defined in the Equation 4), while for verification they proposed to use the loss function of Equation 5 to reduce the intra-class distances on the features and increase the inter-class distances.

$$\mathbf{L}_{Ident}(f, t, \theta_{id}) = -\sum_{i} p_i \log \hat{p}_i \tag{4}$$

$$\mathbf{L}_{Verif}(f_i, f_j, y_{ij}, \theta_{vr}) = \begin{cases} \frac{1}{2} \|f_i - f_j\|_2^2, & \text{if } y_{ij} = 1 \\ \frac{1}{2} max(1 - \frac{1}{2} \|f_i - f_j\|_2^2, 0), & \text{otherwise} \end{cases}$$
(5)

As an extension of DeepID2, in DeepID3 [99] Sun et al proposed a new model which has higher dimensional hidden representation, and deploys VGGNet and GoogleNet as the main architectures. In 2015, FaceNet [100] trained a GoogLeNet model on a large private dataset. This work tried to learn a mapping from face images to a compact Euclidean space where distances directly corresponds to a measure of face similarity. It adopted a triplet loss function based on triplets of roughly aligned matching/non-matching face patches generated by a novel online triplet mining method and achieved good performance on LFW dataset (99.63%). Given features for a given sample $f(x_i^a)$, a positive sample $f(x_i^p)$ (matching x_i^a), and a negative sample $f(x_i^n)$, the triplet loss for a given margin α is defined as Equation 6:

$$\mathbf{L}_{triplet} = \sum \left[\|f(x_i^a) - f(x_i^p)\|_2^2 - \|f(x_i^a) - f(x_i^n)\|_2^2 + \alpha \right]_+$$
(6)

In the same year, Parkhi et al. proposed a model called VGGface [101] (trained on a large-scale dataset collected from the Internet). It trained the VGGNet on this dataset and fine-tuned the networks via a triplet loss function, Similar to FaceNet. VGGface obtained a very high accuracy rate of 98.95%.

In 2016, Liu and colleagues developed a "Large-Margin Softmax Loss" for CNNs [102], and showed its promise on multiple computer vision datasets, including LFW. They claimed that, cross-entropy does not explicitly encourage discriminative learning of features, and proposed a generalized large-margin softmax loss, which explicitly encourages intra-class compactness and inter-class separability between learned features.

In the same year, Wen et al. proposed a new supervision signal, called "center loss", for face recognition task [103]. The center loss simultaneously learns a center for deep features of each class and penalizes the distances between the deep features and their corresponding class centers. With the joint supervision of softmax loss and center loss, they trained a CNN to obtain the deep features with the two key learning objectives, inter-class dispension and intra-class compactness as much as possible.

In another work in 2016, Sun et al. proposed a face recognition model using a convolutional network with sparse neural connections [104]. This sparse ConvNet is learned in an iterative fashion, where each time one additional layer is sparsified and the entire model is re-trained given the initial weights learned in previous iterations (they found out training the sparse ConvNet from scratch usually fails to find good solutions for face recognition).

In 2017, in [105], Zhang and colleagues developed a range loss to reduce the overall intra-personal variations while increasing inter-personal differences simultaneously. In the same year, Ranjan and colleagues developed an "L2-constraint softmax loss function" and used it for face verification [106]. This loss function restricts the feature descriptors to lie on a hyper-sphere of a fixed radius. This work achieved state-of-the-art performance on LFW dataset with an accuracy of 99.78% at the time. In [107], Liu and colleagues developed a face recognition model based on the intuition that the cosine distance of face features in high-dimensional space should be close enough within one class and far away across categories. They proposed the congenerous cosine (COCO) algorithm to simultaneously optimize the cosine similarity among data.

In the same year, Liu et al. developed SphereFace [108], a deep hypersphere embedding for face recognition. They proposed an angular softmax (A-Softmax) loss function that enables CNNs to learn angular discriminative features. Geometrically, A-Softmax loss can be viewed as imposing discriminative constraints on a hypersphere manifold, which intrinsically matches the prior that faces also lie on a manifold. They showed promising face recognition accuracy on LFW, MegaFace, and Youtube Face databases.

In 2018, in [109] Wang et al. developed a simple and geometrically interpretable objective function, called additive margin Softmax (AM-Softmax), for deep face verification. This work is heavily inspired by two previous works, Large-margin Softmax [102], and Angular Softmax in [108].

CosFace [110] and ArcFace [111] are two other promising face recognition works developed in 2018. In [110], Wang et al. proposed a novel loss function, namely large margin cosine loss (LM-CL). More specifically, they reformulate the softmax loss as a cosine loss by L2 normalizing both features and weight vectors to remove radial variations, based on which a cosine margin term is introduced to further maximize the decision margin in the angular space. As a result, minimum intra-class variance and maximum inter-class variance are achieved by virtue of normalization and cosine decision margin maximization.

Ring-Loss [112] is another work focused on designing a new loss function, which applies soft normalization, where it gradually learns to constrain the norm to the scaled unit circle while preserving convexity leading to more robust features. The comparison of learned features by regular softmax and the Ring-loss function is shown in Figure 10.

AdaCos [113], P2SGrad [114], UniformFace [115], and AdaptiveFace [116] are among the most promising works proposed in 2019. In AdaCos [113], Zhang et al. proposed a novel cosine-based softmax loss, AdaCos, which is hyperparameter-free and leverages an adaptive scale parameter to automatically strengthen the train-

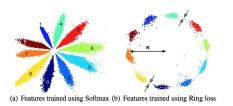


Fig. 10 Sample MNIST features trained using (a) Softmax and (b) Ring loss on top of Softmax. Courtesy of [112].

ing supervisions during the training process. In [114], Zhang et al. claimed that cosine based losses always include sensitive hyper-parameters which can make training process unstable, and it is very tricky to set suitable hyperparameters for a specific dataset. They addressed this challenge by directly designing the gradients for training in an adaptive manner. P2SGrad was able to achieves state-of-the-art performance on all three face recognition benchmarks, LFW, MegaFace, and IJB-C. There are several other works proposed for face recognition. For more detailed overview of deep learning-based face recognition, we refer the readers to [53].

There have also been several works on using generative models for face image generation. To show the results of one promising model, in Progressive-GAN [117], Karras et al developed a framework to grow both the generator and discriminator of GAN progressively, which can learn to generate high-resolution realistic images. Figure 11 shows 8 sample face images generated by this Progressive-GAN model trained on CELEB-A dataset. .



Fig. 11 8 sample images (of 1024 x 1024) generated by progressive GAN, using the CELEBA-HQ dataset. Courtesy of [117].

Figure 12 illustrates the timeline of popular face recognition models since 2012. The listed models after 2014 are all deep learning based models. DeepFace and DeepID mark the beginning of deep learning based face recognition. As we can see many of the models after 2017 have focused on developing new loss functions for more discriminative feature learning.

3.2 Fingerprint Recognition

Fingerprint is arguably the most commonly used physiological biometric feature. It consists of ridges and valleys, which form unique patterns. Minutiae are major local portions of the fingerprint which can be used to determine the uniqueness of the fingerprint [25]. Important features exist in a fingerprint include ridge endings, bifurcations, islands, bridges, crossovers, and dots. [118].

A fingerprint needs to be captured by a special device in its close proximity. This makes making a dataset of fingerprints more time-consuming than some other biometrics, such as faces and ears. Nevertheless, there are quite a few remarkable fingerprint datasets that are being used around the world. Fingerprint recognition has always been a very active area with wide applications in industry, such as smartphone authentication, border security, and forensic science. As one of the classical works, Lee et al [119] used Gabor filtering on partitioned fingerprint images to extract features, followed by a k-NN classifier for the recognition, achieving 97.2% recognition rate. In addition, using the magnitude of the filter output with eight orientations added a degree of shift-invariance to the recognition scheme. Tico et al [120] extracted wavelet features from the fingerprint to use in a k-NN classifier.

3.2.1 Fingerprint Datasets

There are several datasets developed for fingerprint recognition. Some of the most popular ones include:

FVC Fingerprint Database: Fingerprint Verification Competition (FVC) is widely used for fingerprint evaluation [121]. FVC 2002 consists of three fingerprint datasets (DB1, DB2, and DB3) collected using different sensors. Each of these datasets consists of two sets: (i) Set A with 100 subjects and 8 impressions per subject, (ii) Set B with 10 subjects and 8 impressions per subject. FVC 2004 adds another dataset (DB4) and contains more deliberate noise, e.g. skin distortions, skin moisture, and rotation.

PolyU High-resolution Fingerprint Database: This dataset contains two high resolution fingerprint image databases (denoted as DBI and DBII), provided by the Hong Kong Polytechnic University [33]. It contains 1480 images of 148 fingers.

CASIA Fingerprint Dataset: CASIA Fingerprint Image Database V5 contains 20,000 fingerprint images of 500 subjects [122]. Each volunteer contributed 40 fingerprint images of his eight fingers (left and right thumb, second, third, fourth finger), i.e., 5 images per finger. The volunteers were asked to rotate their fingers

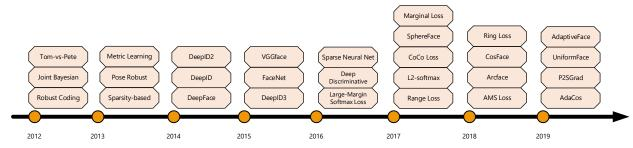


Fig. 12 A timeline of face recognition methods.

with various levels of pressure to generate significant intra-class variations.

NIST Fingerprint Dataset: NIST SD27 consists of 258 latent fingerprints and corresponding reference fingerprints [123].

3.2.2 Deep Learning Works on Fingerprint Recognition

There have been numerous works on using deep learning for fingerprint recognition. Here we provide a summary of some of the prominent works in this area.

In [124], Darlow et al. proposed a fingerprint minutiae extraction algorithm based on deep learning models, called MENet, and achieve promising results on fingerprint images from FVC datasets. In [125], Tang and colleagues proposed another deep learning-based model for fingerprint minutiae extraction, called FingerNet. This model jointly performs feature extraction, orientation estimation, segmentation, and uses them to estimate the minutiae maps. The block-diagram of this model is shown in Figure 13. .

In another work [126], Lin and Kumar proposed a multi-view deep representation (based on CNNs) for contact-less and partial 3D fingerprint recognition. The proposed model includes one fully convolutional network for fingerprint segmentation and three Siamese networks to learn multi-view 3D fingerprint feature representation. They show promising results on several 3D fingerprint databases. In [127], the authors develop a fingerprint texture learning using a deep learning framework. They evaluate their models on several benchmarks, and achieve verification accuracies of 100, 98.65, 100 and 98% on the four databases of PolyU2D, IITD, CASIA-BLU and CASIA-WHT, respectively. In [128], Minaee et al. proposed a deep transfer learning approach to perform fingerprint recognition with a very high accuracy. They fine-tuned a pre-trained ResNet model on a popular fingerprint dataset, and are able to achieve very high recognition rate.

In [129], Lin and Kumar proposed a multi-Siamese network to accurately match contactless to contactbased fingerprint images. In addition to the fingerprint images, hand-crafted fingerprint features, e.g., minutiae and core point, are also incorporated into the proposed architecture. This multi-Siamese CNN is trained using the fingerprint images and extracted features.

There are also some works using deep learning models for fingerprint segmentation. In [130], Stojanovic and colleagues proposed a fingerprint ROI segmentation algorithm based on convolutional neural networks. In another work [131], Zhu et al. proposed a new latent fingerprint segmentation method based on convolutional neural networks ("ConvNets"). The latent fingerprint segmentation problem is formulated as a classification system, in which a set of ConvNets are trained to classify each patch as either fingerprint or background. Then, a score map is calculated based on the classification results to evaluate the possibility of a pixel belonging to the fingerprint foreground. Finally, a segmentation mask is generated by thresholding the score map and used to delineate the latent fingerprint boundary.

There have also been some works for fake fingerprint detection. In [132], Kim et al. proposed a fingerprint liveliness detection based on statistical features learned from deep belief network (DBN). This method achieves good accuracy on various sensor datasets of the LivDet2013 test. In [133], Nogueira and colleagues proposed a model to detect fingerprint liveliness (where they are real or fake) using a convolutional neural network, which achieved an accuracy of 95.5% on fingerprint liveness detection competition 2015.

There have also been some works on using generative models for fingerprint image generation. In [134], Minaee et al proposed an algorithm for fingerprint image generation based on an extension of GAN, called "Connectivity Imposed GAN". This model adds total variation of the generated image to the GAN loss function, to promote the connectivity of generated fingerprint images. In [135], Tabassi et al. developed a framework to synthesize altered fingerprints whose characteristics are similar to true altered fingerprints, and used them to train a classifier to detect "Fingerprint alteration/obfuscation presentation attack" (i.e. intentional

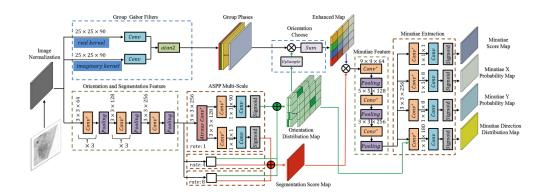


Fig. 13 The block-diagram of the proposed FingerNet model for minutiae extraction. Courtesy of [125].

tamper or damage to the real friction ridge patterns to avoid identification).

3.3 Iris Recognition

Iris images contain a rich set of features embedded in their texture and patterns which do not change over time, such as rings, corona, ciliary processes, freckles, and the striated trabecular meshwork of chromatophore and fibroblast cells, which is the most prevailing under visible light [136]. Iris recognition has gained a lot of attention in recent years in different security-related fields.

John Daugman developed one of the first modern iris recognition frameworks using 2D Gabor wavelet transform [35]. Iris recognition started to rise in popularity in the 1990s. In 1994, Wildes et al [137] introduced a device using iris recognition for personnel authentication. After that, many researchers started looking at iris recognition problem. Early works have used a variety of methods to extract hand-crafted features from the iris. Williams et al [138] converted all iris entries to an "IrisCode" and used Hamming's distance of an input iris image's IrisCode from those of the irises in the database as a metric for recognition. In [139], the authors proposed an iris recognition system based on "deep scattering convolutional features", which achieved a significantly high accuracy rate on IIT Delhi dataset. This work is not exactly using deep learning, but is using a deep scattering convolutional network, to extract hierarchical features from the image. The output images at different nodes of scattering network denote the transformed image along different orientation and scales. The transformed images of the first and second layers of scattering transform for a sample iris image are shown in Figures 14. These images are derived by applying bank of filters of 5 different scales and 6 orientations.

It is worth mentioning that many of the classical iris recognition models perform several pre-processing steps such as iris detection, normalization, and enhancement, as shown in Figure 15. They then extract features from the normalized or enhanced image. Many of the modern works on iris recognition skip normalization and enhancement, and yet, they are still able to achieve very high recognition accuracy. One reason is the ability of deep models to capture high-level semantic a features from original iris images, which are discriminative enough to perform well for iris recognition.

3.3.1 Iris Datasets

Various datasets have been proposed for iris recognition in the past. Some of the most popular ones include:

CASIA-Iris-1000 Database: CASIA-Iris-1000 contains 20,000 iris images from 1,000 subjects, which were collected using an IKEMB-100 camera. The main sources of intra-class variations in CASIA-Iris-1000 are eyeglasses and specular reflections [142].

UBIRIS Dataset: The UBIRIS database has two distinct versions, UBIRIS.v1 and UBIRIS.v2. The first version of this database is composed of 1877 images collected from 241 eyes in two distinct sessions. It simulates less constrained imaging conditions [143]. The second version of the UBIRIS database has over 11000 images (and continuously growing) and more realistic noise factors.

IIT Delhi Iris Dataset: IIT Delhi iris database contains 2240 iris images captured from 224 different people. The resolution of these images is 320x240 pixels [144]. Iris images in this dataset have variable color distribution, and different (iris) sizes.

ND Datasets: ND-CrossSensor-Iris-2013 consists of two iris databases, taken with two iris sensors: LG2200 and LG4000. The LG2200 dataset consists of 116,564




Fig. 14 The images from the first (on the left) and second (on the right) layers of the scattering transform.

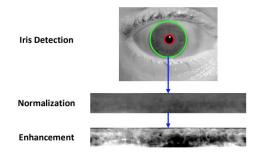


Fig. 15 Illustration of some of the key pre-processing steps for iris recognition, courtesy of [140].

iris images, and LG4000 consists of 29,986 iris images of 676 subjects [145].

MICHE Dataset: Mobile Iris Challenge Evaluation (MICHE) consists of iris images acquired under unconstrained conditions using smartphones. It consists of more than 3,732 images acquired from 92 subjects using three different smartphones [146].

3.3.2 Deep Learning Works on Iris Recognition

Compared to face recognition, deep learning models made their ways to iris recognition with a few years delay.

As one of the first works using deep learning for iris recognition, in [147] Minaee et al. showed that features extracted from a pre-trained CNN model trained on ImageNet are able to achieve a reasonably high accuracy rate for iris recognition. In this work, they used features derived from different layers of VGGNet [66], and trained a multi-class SVM on top of it, and showed that the trained model can achieve state-of-the-art accuracy on two iris recognition benchmarks, CASIA-1000 and IIT Delhi databases. They also showed that features extracted from the mid-layers of VGGNet achieve slightly higher accuracy from the the very last layers. In another work [148], Gangwar and Joshi proposed an iris recognition network based on convolutional neural network, which provides robust, discriminative, compact resulting in very high accuracy rate, and can work pretty well in cross-sensor recognition of iris images.

In [149], Baqar and colleagues proposed an iris recognition framework based on deep belief networks, as well as contour information of iris images. Contour based feature vector has been used to discriminate samples belonging to different classes i.e., difference of sclerairis and iris-pupil contours, and is named as "Unique Signature". Once the features extracted, deep belief network (DBN) with modified back-propagation algorithm based feed-forward neural network (RVLR-NN) has been used for classification.

In [140], Zhao and Kumar proposed an iris recognition model based on "Deeply Learned Spatially Corresponding Features". The proposed framework is based on a fully convolutional network (FCN), which outputs spatially corresponding iris feature descriptors. They also introduce a specially designed "Extended Triplet Loss (ETL)" function to incorporate the bit-shifting and non-iris masking. The triplet network is illustrated in Figure 16. They also developed a sub-network to provide appropriate information for identifying meaningful iris regions, which serves as essential input for the newly developed ETL. They were able to outperform several classic and state-of-the-art iris recognition approaches on a few iris databases.

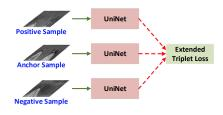


Fig. 16 The block-diagram of triplet network used for iris recognition, courtesy of [140].

In another work [150], Alaslani et al. developed an iris recognition system, based on deep features extracted from AlexNet, followed by a multi-class classification, and achieved high accuracy rates on CASIA-Iris-V1, CASIA-Iris-1000 and, CASIA-Iris-V3 Interval databases. In [151], Menon shows the applications of convolutional features from a fine-tuned pre-trained model for both identification and verification problems. In [152], Hofbauer and colleagues proposed a CNN based algorithm for segmentation of iris images, which can results in higher accuracies than previous models. In another work [153], Ahmad and Fuller developed an iris recognition model based on triplet network, call ThirdEye. Their work directly uses the segmented, un-normalized iris images, and is shown to achieve equal error rates of 1.32%, 9.20%, and 0.59% on the ND-0405, UbirisV2, and IITD datasets respectively. In a more recent work [154], Minaee and colleagues proposed an algorithm for iris recognition based using a deep transfer learning approach. They trained a CNN model (by fine-tuning a pre-trained ResNet model) on an iris dataset, and achieved very accurate recognition on the test set.

With the rise of deep generative models, there have been works that apply them to iris recognition. In [155], Minaee et al proposed an algorithm for iris image generation based on convolutional GAN, which can generate realistic iris images. These images can be used for augmenting the training set, resulting in better feature representation and higher accuracy. Four sample iris images generated by this work (over different training epochs) are shown in Figure 17.




Fig. 17 The generated iris images for 4 input latent vectors, over 140 epochs (on every 10 epochs), using the trained model on IIT Delhi Iris database. Courtesy of [155].

In [156], Lee and colleagues proposed a data augmentation technique based on GAN to augment the training data for iris recognition, resulting in a higher accuracy rate. They claim that historical data augmentation techniques such as geometric transformations and brightness adjustment result in samples with very high correlation with the original ones, but using augmentation based on a conditional generative adversarial network can result in higher test accuracy.

3.4 Palmprint Recognition

Palmprint is another biometric which is gaining more attention recently. In addition to minutiae features, palmprints also consist of geometry-based features, delta points, principal lines, and wrinkles [11,157]. Each part of a palmprint has different features, including texture, ridges, lines and creases. An advantage of palmprints is that the creases in palmprint virtually do not change over time and are easy to extract [158]. However, sampling palmprints requires special devices, making their collection not as easy as other biometrics such as fingerprint, iris and face. Classical works on palmprint recognition have explored a wide range of hand-carfted features such as as PCA and ICA [159], Fourier transform [160], wavelet transform [161], line feature matching [162], and deep scaterring features [163].

3.4.1 Palmprint Datasets

Several datasets have been proposed for palmprint recognition dataset. Some of the most widely used datasets include:

PolyU Multispectral Palmprint Dataset: The images from PolyU dataset were collected from 250 volunteers, including 195 males and 55 females. In total, the database contains 6,000 images from 500 different palms for one illumination [34]. Samples are collected in two separate sessions. In each session, the subject was asked to provide 6 images for each palm. Therefore, 24 images of each illumination from 2 palms were collected from each subject.

CASIA Palmprint Database: CASIA Palmprint Image Database contains of 5,502 palmprint images captured from 312 subjects. For each subject, they collect palmprint images from both left and right palms [164]. All palmprint images are 8-bit gray-level JPEG files by their self-developed palmprint recognition device.

IIT Delhi Touchless Palmprint Database: The IIT Delhi palmprint image database consists of the hand images collected from the students and staff at IIT Delhi, New Delhi, India [165]. This database has been acquired using a simple and touchless imaging setup. The currently available database is from 235 users. Seven images from each subject, from each of the left and right hand, are acquired in varying hand pose variations. Each image has a size of 800x600 pixels.

3.4.2 Deep Learning Works on Palmprint Recognition

In [166], Xin et al. proposed one of the early works on palmprint recognition using a deep learning framework. The authors built a deep belief net by top-todown unsupervised training, and tuned the model parameters toward a robust accuracy on the validation set. Their experimental analysis showed a performance gain over classical models that are based on LBP, and PCA, and other other hand-crafted features.

In another work, Samai et al. proposed a deep learningbased model for 2D and 3D palmprint recognition [167]. They proposed an efficient biometric identification system combining 2D and 3D palmprint by fusing them at matching score level. To exploit the 3D palmprint data, they converted them to grayscale images by using the Mean Curvature (MC) and the Gauss Curvature (GC). They then extracted features from images using Discrete Cosine Transform Net (DCT Net).

Zhong et al. proposed a palmprint recognition algorithm using Siamese network [168]. Two VGG-16 networks (with shared parameters) were employed to extract features for two input palmprint images, and another network is used on top of them to directly obtain the similarity of two input palmprints according to their convolutional features. This method achieved an Equal Error Rate (EER) of 0.2819% on on PolyU dataset. In [169], Izadpanahkakhk et al. proposed a transfer learning approach towards palmprint verification, which jointly extracts regions of interests and features from the images. They use a pre-trained convolutional network, along with SVM to make prediction. They achieved an IoU score of 93% and EER of 0.0125 on Hong Kong Polytechnic University Palmprint (HKPU) database.

In [170], Shao and Zhong proposed a few-shot palmprint recognition model using a graph neural network. In this work, the palmprint features extracted by a convolutional neural network are processed into nodes in the GNN. The edges in the GNN are used to represent similarities between image nodes. In a more recent work [171], Shao and colleagues proposed a deep palmprint recognition approach by combining hash coding and knowledge distillation. Deep hashing network are used to convert palmprint images to binary codes to save storage space and speed up the matching process. The architecture of the proposed deep hashing network is shown in Figure 18. They also proposed a database

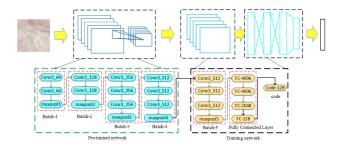


Fig. 18 The block-diagram of the proposed deep hashing network, courtesy of [171].

for unconstrained palmprint recognition, which consists of more than 30,000 images collected by 5 different mobile phones, and achieved promising results on that dataset. In [172], Shao et al. proposed a cross-domain palmprint recognition based on transfer convolutional autoencoder. Convolutional autoencoders were firstly used to extract low-dimensional features. A discriminator was then introduced to reduce the gap of two domains. The auto-encoders and discriminator were alternately trained, and finally the features with the same distribution were extracted.

In [173], Zhao and colleagues proposed a joint deep convolutional feature representation for hyperspectral palmprint recognition. A CNN stack is constructed to extract its features from the entire spectral bands and generate a joint convolutional feature. They evaluated their model on a hyperspectral palmprint dataset consisting of 53 spectral bands with 110,770 images. They achieved an EER of 0.01%. In [174], Xie et al. proposed a gender classification framework using convolutional neural network on plamprint images. They finetuned the pre-trained VGGNet on a palmprint dataset and showed that the proposed structure could achieve a good performance for gender classification.

3.5 Ear Recognition

Ear recognition is a more recent problem that scientists are exploring, and the volume of biometric recognition works involving ears is expected to increase in the coming years. One of the more prominent aspects of ear recognition is the fact that the subject can be photographed from either side of their head and the ears are almost identical (suitable when subject is not cooperating, or hiding his/her face). Also, since there is no need for the subject's proximity, images may be taken from the ear more easily. However, ears of the subject may still be occluded by factors such as hair, hat, and jewelry, making it difficult to detect and use the ear image [175]. There are multiple classical methods to perform ear recognition: geometric methods, which try to extract the shape of the ear; holistic methods, which extract the features from the ear image as a whole; local methods, which specifically use a portion of the image; and hybrid methods, which use a combination of the others [176], [177].

3.5.1 Ear Datasets

The datasets below are some of the popular 2D ear recognition datasets, which are used by researchers.

IIT Ear Database: The IIT Delhi ear image database contains 471 images, acquired from the 121 different subjects and each subject has at least three ear images [36]. All the subjects in the database are in the age group 14-58 years. The resolution of these images is 272x204 pixels and all these images are available in jpeg format.

AWE Ear Dataset: This database contains 1,000 images of 100 persons. Images were collected from the web using a semi-automatic procedure, and contain the following annotations: gender, ethnicity, accessories, occlusions, head pitch, head roll, head yaw, head side, and central tragus point [178].

Multi-PIE Ear Dataset: This dataset was created in 2017 [179] based on the Multi-PIE face dataset [84]. There are 17,000 ear images extracted from the profile and near-profile images of 205 subjects present in the face dataset. The ears in the images are in different illuminations, angles, and conditions, making it a decent dataset for a more generalized ear recognition approach.

USTB Ear Database: This dataset contains ear images of 60 volunteers captured in 2002 [180]. Every volunteer is photographed three different images. They are normal frontal image, frontal image with trivial angle rotation and image under different lighting condition.

UERC Ear Dataset: The ear images in this dataset [181] are collected from the Internet in unconstrained conditions, i.e., from the wild. There is a total of 11,804 images from 3,706 subjects, of which 2,304 images from 166 subjects are for training, and the rest are for testing.

AMI Ear Dataset: This dataset [182] contains 700 images of size 492 x 702 from 100 subjects in the age range of 19 to 65 years old. The images are all in the same lighting condition and distance, and from both sides of the subject's head. The images, however, differ in focal lengths, and the direction the subject is looking (up, down, left, right).

CP Ear Dataset: One of the older datasets in this area, the Carreira-Perpinan dataset [183] contains 102 left ear images taken from 17 subjects in the same conditions.

WPUT Ear Dataset: The West Pomeranian University of Technology (WPUT) dataset [184] contains 2,071 images from 501 subjects (247 male and 254 female subjects), from different age groups and ethnicities. The images are taken in different lighting conditions, from various distances and two angles, and include ears with and without accessories, including earrings, glasses, scarves, and hearing aids.

3.5.2 Deep Learning Works on Ear Recognition

Ear recognition is not as popular as face, iris, and fingerprint recognition yet. Therefore, datasets used for this procedure are still limited in size. Based on this, Zhang et al [185] proposed few-shot learning methods, where the network use the limited training and quickly learn to recognize the images. Dodge et al [186], who proposed using transfer learning with deep networks for unconstrained ear recognition Emersic and colleagues [181], also proposed a deep learning-based averaging system to mitigate the overfitting caused by the small size of the datasets. In [187], the authors proposed the first publicly available CNN-based ear recognition method. They explored different strategies, such as different architectures, selective learning on pre-trained data and aggressive data augmentation to find the best configurations for their work.

In [188], the authors showed how ear accessories can disrupt the recognition process and even be used for spoofing, especially in a CNN-based method, e.g., VGG-16, against a traditional method, e.g., local binary patterns (LBP), and proposed methods to remove such accessories and improve the performance, such as "inprinting" and area coloring. Sinha et al [189] proposed a framework which localizes the outer ear image using HOG and SVMs, and then uses CNNs to perform ear recognition. It aims to resolve the issues usually associated with feature extraction appearance-based techniques, namely the conditions in which the image was taken, such as illumination, angle, contrast, and scale, which are also present in other biometric recognition systems, e.g. for face. Omara et al [190] proposed extracting hierarchical deep features from ear images, fusing the features using discriminant correlation analysis (DCA) Haghighat et al [191] to reduce their dimensions, and due to the lack of ear images per person, creating pairwise samples and using pairwise SVM [192] to perform the matching (since regular SVM would not perform well due to the small size of the datasets). Hanslev et al [193] used a fusion of CNNs and handcrafted features for ear recognition which outperformed other state-of-the-art CNN-based works, reaching to the conclusion that handcrafted features can complement deep learning methods.

3.6 Voice Recognition

Voice Recognition (also known as speaker recognition) is the task of determining a person's ID using the characteristics of one's voice. In a way, speaker recognition includes both behavioral and physiological features, such as accent and pitch respectively. Using automatic ways to perform speaker recognition dates back to 1960s when Bell Laboratories were approached by law enforcement agencies about the possibility of identifying callers who had made verbal bomb threats over the telephone [194]. Over the years, researchers have developed many models that can perform this task effectively, especially with the help of deep learning. In addition to security applications, it is also being used in virtual personal assistants, such as Google Assistant, so they can recognize and distinguish the phone owner's voice from the others [195].

Speaker recognition can be classified into speaker identification and speaker verification. speaker identification is the process of determining a person's ID from a set of registered voice using a given utterance [196], whereas speaker verification is the process of accepting or rejecting a proposed identity claimed for a speaker [197]. Since these two tasks usually share the same evaluation process under commonly-used metrics, the terms are sometimes used interchangeably in referenced papers. Speaker recognition is also closely related to speaker diarization, where an input audio stream is partitioned into homogeneous segments according to the speaker identity [198].

3.6.1 Voice Datasets

Some of the popular datasets on voice/speaker recognition are:

NIST SRE: Starting in 1996, the National Institute of Standards and Technology (NIST) has organized a series of evaluations for speaker recognition research [199]. The **Speaker Recognition Evaluation** (SRE) datasets compiled by NIST have thus become the most widely used datasets for evaluation of speaker recognition systems. These datasets are collected in an evolving fashion, and each evaluation plan has a slightly different focus. These evaluation datasets differ in audio lengths [200], recording devices (telephone, handsets, and video) [201], data origination (in North America or outside) [202], and match/mismatch scenarios. In recent years, SRE 2016 and SRE 2018 are the most popular datasets in this area.

SITW: The **Speakers in the Wild (SITW)** dataset was acquired across unconstrained conditions [203]. Unlike the SRE datasets, this data was not collected under controlled conditions and thus contains real noise and reverberation. The database consists of recordings of 299 speakers, with an average of eight different sessions per person.

VoxCeleb: The VoxCeleb dataset [204] and Vox-Celeb2 dataset [205] are public datasets compiled from interview videos uploaded to YouTube to emphasize the lack of large scale unconstrained data for speaker recognition. These data are collected using a fully automated pipeline. A two-stream synchronization CNN is used to estimate the correlation between the audio track and the mouth motion of the video, and then CNN-based facial recognition techniques are used to identify speakers for speech annotation. VoxCeleb1 contains over 100,000 utterances for 1,251 celebrities, and VoxCeleb2 contains over a million utterances for 6,112 identities.

Apart from datasets designed purely for speaker recognition tasks, many datasets collected for automatic speech recognition can also be used for training or evaluation of speaker recognition systems. For example, the **Switchboard dataset** [206] and the **Fisher Corpus** [207], which were originally collected for speech recognition tasks, are also used for model training in NIST Speaker Recognition Evaluations. On the other hand, researchers may utilize existing speech recognition datasets to prepare their own speaker recognition evaluation dataset to prove the effectiveness of their research. For example, **Librispeech dataset** [208] and the **TIMIT dataset** [209] are pre-processed by the author in [210] to serve as evaluation set for speaker recognition task.

3.6.2 Deep Learning Works on Voice Recognition

Before the era of deep learning, most state-of-theart speaker recognition systems are built with the ivectors approach [211], which uses factor analysis to define a low-dimensional space that models both speaker and channel variabilities. In recent years, it has become more and more popular to explore deep learning approaches for speaker recognition. One of the first approach among these efforts is to incorporate DNN-based acoustic models into the i-vector framework [212]. This method uses an DNN acoustic model trained for Automatic Speech Recognition (ASR) to gather speaker statistics for i-vector model training. It has been shown that this improvement leads to a 30% relative reduction in equal error rate.

Around the same time, d-vector was proposed in [213] to tackle text-dependent speaker recognition using neural network. In this approach, a DNN is trained to classify speakers at the frame-level. During enrollment and testing, the trained DNN is used to extract speaker specific features from the last hidden layer. "d-vectors" are then computed by averaging these features and used as speaker embeddings for recognition. This method shows 14% and 25% relative improvement over an i-vector system under clean and noisy conditions, respectively.

In [214], a time-delay neural network is trained to extract segment level "x-vectors" for text-independent speech recognition. This network takes in features of speech segments and passes them through a few nonlinear layers followed by a pooling layer to classify speakers at segment-level. X-vectors are then extracted from the pooling layer for enrollment and testing. It is shown that an x-vector system can achieve a better speaker recognition performance compared to the traditional ivector approach, with the help of data augmentation.

End-to-end approaches based on neural networks are also explored in various papers. In [215] and [216], neural networks are designed to take in pairs of speech segments, and are trained to classify match/mismatch targets. A specially designed triplet loss function is proposed in [217] to substitute a binary classification loss function. Generalized end-to-end (GE2E) loss, which is similar to triplet loss, is proposed in [218] for textdependent speaker recognition on an in-house dataset.

In [219], a complementary optimizing goal called intra-class loss is proposed to improve deep speaker embeddings learned with triplet loss. It is shown in the paper that models trained using intra-class loss can yield a significant relative reduction of 30% in equal error rate (EER) compared to the original triplet loss. The effectiveness is evaluated on both VoxCeleb and VoxForge datasets.

In [210], the authors proposed a method for learning speaker embeddings from raw waveform by maximizing the mutual information. This approach uses an encoderdiscriminator architecture similar to that of Generative Adversarial Networks (GANs) to optimize mutual information implicitly. The authors show that this approach effectively learns useful speaker representations, leading to a superior performance on the VoxCeleb corpus when compared with i-vector baseline and CNN-based triples loss systems.

In [220], the authors combine a deep convolutional feature extractor, self-attentive pooling and large-margin loss functions into their end-to-end deep speaker recognizers. The individual and ensemble models from this approach achieved state-of-the-art performance on Vox-Celeb with a relative improvement of 70% and 82%, respectively, over the best reported results. The authors also proposed to use a neural network to subsitute PLDA classifier, which enables them to get the state-of-the-art results on NIST-SRE 2016 dataset.

3.7 Signature Recognition

Signature is considered a behavioral biometric. It is widely used in traditional and digital formats to verify the user's identity for the purposes of security, transactions, agreements, etc. Therefore, being able to distinguish an authentic signature from a forged one is of utmost importance. Signature forgery can be performed as either a random forgery, where no attempt is made to make an authentic signature (e.g., merely writing the name [221]), or a skilled forgery, where the signature is made to look like the original and is performed with the genuine signature in mind [222]. In order to distinguish an authentic signature from a forged one, one may either store merely signature samples to compare against (offline verification), or also the features of the written signature such as the thickness of a stroke and the speed of the pen during the signing [223]. For verification, there are writer-dependent (WD) and writer-independent (WI) methods. In WD methods, a classifier is trained for each signature owner, whereas, in WI methods, one is trained for all owners [224].

3.7.1 Signature Datasets

Some of the popular signature verification datasets include:

ICDAR 2009 SVC: ICDAR 2009 Signature Verification Competition contains simultaneously acquired online and offline signature samples [225]. The online dataset is called "NFI-online" and was processed and segmented by Louis Vuurpijl. The offline dataset is called "NFI-offline" and was scanned by Vivian Blankers from the NFI. The collection contains: authentic signatures from 100 writers, and forged signatures from 33 writers. The NLDCC-online signature collection contains in total 1953 online and 1953 offline signature files.

SVC 2004: Signature Verification Competition 2004 consists of two datasets for two verification tasks: one for pen-based input devices like PDAs and another one for digitizing tablets [226]. Each dataset consists of 100 sets of signatures with each set containing 20 genuine signatures and 20 skilled forgeries.

Offline GPDS-960 Corpus: This offline signature dataset [227] includes signatures from 960 subjects. There are 24 authentic signatures for each person, and 30 forgeries performed by other people not in the original 960 (1920 forgers in total). Some works have used a subset of this public dataset, usually the images for the first 160 or 300 subjects, dubbing them GPDS-160 and GPDS-300 respectively.

3.7.2 Deep Learning Works on Signature Recognition

Before the rise of deep learning to its current popularity, there were a few works seeking to use it. For example, Ribeiro et al [228] proposed a deep learningbased method to both identify a signature's owner and distinguish an authentic signature from a fake, making use of the Restricted Boltzmann Machine (RBM) [229]. With more powerful computer and massively parallel architectures making deep learning mainstream, the number of deep learning-based works increased dramatically, including those involving signature recognition. Rantzsch et al [230] proposed an embedding-based WI offline signature verification, in which the input signatures are embedded in a high-dimensional space using a specific training pattern, and the Euclidean distance between the input and the embedded signatures will determine the outcome. Soleimani et al [222] proposed Deep Multitask Metric Learning (DMML), a deep neural network used for offline signature verification, mixing WD methods, WI methods, and transfer learning. Zhang et al [231] proposed a hybrid WD-WI classifier in conjuction with a DC-GAN network in order to learn to extract the signature features in an unsupervised manner. With signature being a behavioral biometric, it is imperative to learn the best features to distinguish an authentic signature from a forged one. Hafemann et al [232] proposed a WI CNN-based system to learn features of forgeries from multiple datasets, which greatly reduced the error equal rate compared to that of the state-of-the-art. Wang et al [233] proposed signature identification using a special GAN network (SIGAN) in which the loss value from the discriminator network is utilized as the threshold for the identification process. Tolosana et al [234] proposed an online writer-independent signature verification method using Siamese recurrent neural networks (RNNs), including long short term memory (LSTM) and gated recurrent units (GRUs).

3.8 Gait Recognition

Gait recognition is a popular pattern recognition problem and attracts a lot of researchers from different communities such as computer vision, machine learning, biomedical, forensic studying and robotics. This problem has also great potential in industries such as visual surveillance, since gait can be observed from a distance without the need for the subject's cooperation. Similar to other behavioral biometrics, it is difficult, however possible, to try to imitate someone else's gait [235]. It is also possible for the gait to change due to factors such as the carried load, injuries, clothing, walking speed, viewing angle, and weather conditions, [236], [237]. It is also a challenge to recognize a person among a group of walking people [238]. Gait recognition can be model-based, in which the structure of the subject's body is extracted (meaning more compute demand), or appearance-based, in which features are extracted from the person's movement in the images [237], [235].

3.8.1 Gait Datasets

Some of the widely used gait recognition datasets include:

CASIA Gait Database: This CASIA Gait Recognition Dataset contains 4 subsets: Dataset A (standard dataset) [31], Dataset B (multi-view gait dataset), Dataset C (infrared gait dataset), and Dataset D (gait and its corresponding footprint dataset) [239]. Here we give details of CASIA B dataset, which is very popular. Dataset B is a large multi-view gait database, which is created in 2005. There are 124 subjects, and the gait data was captured from 11 views. Three variations, namely view angle, clothing and carrying condition changes, are separately considered. Besides the video files, they also provide human silhouettes extracted from video files. The reader is referred to [240] for more detailed information about Dataset B.

Osaka Treadmill Dataset: This dataset has been collected in March 2007 at the Institute of Scientific and Industrial Research (ISIR), Osaka University (OU) [241]. The dataset consists of 4,007 persons walking on a treadmill surrounded by the 25 cameras at 60 fps, 640 by 480 pixels. The datasets are basically distributed in a form of silhouette sequences registered and size-normalized to 88x128 pixels size. They have four subsets of this dataset, dataset A: Speed variation, dataset B: Clothes variation, dataset C: view variations, and dataset D: Gait fluctuation. The dataset B is composed of gait silhouette sequences of 68 subjects from the side view with clothes variations of up to 32 combinations. Detailed descriptions about all these datasets can be found in this technical note [242].

Osaka University Large Population (OULP) Dataset: This dataset [243] includes images from 4,016 subjects from different ages (up to 94 years old) taken from two surrounding cameras and 4 observation angles. The images are normalized to 88x128 pixels.

3.8.2 Deep Learning Works on Gait Recognition

Research on gait recognition based on deep learning has only taken off in the past few years. In one of the older works, Wolf et al [237] proposed a gait recognition system using 3D convolutional neural networks which learns the gait from multiple viewing angles. This model consists of multiple layers of 3D convolutions, max pooling and ReLUs, followed by fully-connected layers.

Zhang et al [235] proposed a Siamese neural network for gait recognition, in which the sequences of images are converted into gait energy images (GEI) [244]. Next, they are fed to the twin CNN networks and their contrastive losses are also calculated. This allows the system to minimize the loss for similar inputs and maximize it for different ones. The network for this work is shown in Figure 19. Battistone et al [245] proposed gait recognition through a time-based graph LSTM net-

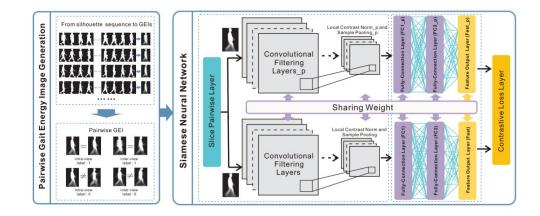


Fig. 19 Siamese network for gait recognition, courtesy of [235].

work, which uses alternating recursive LSTM layers and dense layers to extract skeletons from the person's images and learn their joint features. Zou et al [246] proposed a hybrid CNN-RNN network which uses the data from smartphone sensors for gait recognition, particularly from the accelerometer and the gyroscope, and the subjects are not restricted in their walking in any way.

4 Performance of Different Models on Different Datasets

In this section, we are going to present the performance of different biometric recognition models developed over the past few years. We are going to present the results of each biometric recognition model separately, by providing the performance of several promising works on one or two widely used dataset of that biometric. Before getting into the quantitative analysis, we are going to first briefly introduce some of the popular metrics that are used for evaluating biometric recognition models.

4.1 Popular Metrics For Evaluating Biometrics Recognition Systems

Various metrics are designed to evaluate the performance a biometric recognition systems. Here we provide an overview of some of the popular metrics for evaluation verification and identification algorithms.

Biometric verification is relevant to the problem of re-identification, where we want to see if a given data matches a registered sample. In many cases the performance is measured in terms of verification accuracy, specially when a test dataset is provided. Equal error rate (EER) is another popular metric, which is the rate of error decided by a threshold that yields equal false negative rate and false positive rate. Receiver operating characteristic (ROC) is also another classical metric used for verification performance. ROC essentially measures the true positive rate (TPR), which is the fraction of genuine comparisons that correctly exceeds the threshold, and the false positive rate (FPR), which is the fraction of impostor comparisons that incorrectly exceeds the threshold, at different thresholds. ACC (classification accuracy) is another metric used by LFW, which is simply the percentage of correct classifications. Many works also use TPR for a certain FPR. For example IJB-A focuses TPR@FAR=10⁻³, while Megaface uses TPR@FPR= 10^{-6} .

Closed-set identification can be measured in terms of closed-set identification accuracy, as well as rank-N detection and identification rate. Rank-N measures the percentage of probe searches return the samples from probe's gallery within the top N rank-ordered results (e.g. IJB-A/B/C focuses on the rank-1 and rank-5 recognition rates). The cumulative match characteristic (CMC) is another popular metric, which measures the percentage of probes identified within a given rank. Confusion matrix is also a popular metric for smaller datasets.

Open-set identification deals with the cases where the recognition system should reject unknown/unseen subjects (probes which are not present in gallery) at the test time. At present, there are very few databases covering the task of open-set biometric recognition. Openset identification accuracy is a popular metrics for this task. Some benchmarks also suggested to use the decision error trade-off (DET) curve to characterize the FNIR (false-negative identification rate) as a function of FPIR (false-positive identification rate).

Performance of Models for Face Recognition: For face recognition, various metrics are used for verification and identification. For face verification, EER is one of the most popular metrics. For identification, various metrics are used such as close-set identification accuracy, open-set identification accuracy. For open-set performance, many works used detection and identification accuracy at a certain false-alarm rate (mostly 1%).

Due to the popularity of face recognition, there are a large number of algorithms and datasets available. Here, we are going to provide the performance of some of the most promising deep learning-based face recognition models, and their comparison with some of the promising classical face recognition models on three popular datasets.

As mentioned earlier, LFW is one of the most widely used for face recognition. The performance of some of the most prominent deep learning-based face verification models on this dataset is provided in Table 1. We have also included the results of two very well-known classical face verification works. As we can see, models based on deep learning algorithms achieve superior performance over classical techniques with a large margin. In fact, many deep learning approaches have surpassed human performance and are already close to 100% (For verification task, not identification).

As mentioned earlier, closed-set identification is another popular face recognition task. Table 2, provides the summary of the performance of some of the recent state-of-the-art deep learning-based works on the MegaFace challenge 1 (for both identification and verification tasks). MegaFace challenge evaluates rank1 recognition rate as a function of an increasing number of gallery distractors (going from 10 to 1 million) for identification accuracy. For verification, they report TPR at FAR= 10^{-6} . Some of these reported accuracies are taken from [116], where they implemented the Softmax, A-Softmax, CosFace, ArcFace and the AdaptiveFace models with the same 50-layer CNN, for fair comparison. As we can see the deep learning-based models in recent years achieve very high Rank-1 identification accuracy even in the case where 1 million distractors are included in the gallery.

Deep learning-based models have achieved great performance on other facial analysis tasks too, such as facial landmark detection, facial expression recognition, face tracking, age prediction from face, face aging, part of face tracking, and many more. As this paper is mostly focused on biometric recognition, we skip the details of models developed for those works here.

Performance of Models for Fingerprint Recognition: It is common for fingerprint recognition models to report their results using either the accuracy or equal error rate (EER). Table 3 provides the accuracy of some of the recent fingerprint recognition works on PolyU, FVC, and CASIA databases. As we can see, deep learning-based models achieve very high accuracy rate on these benchmarks.

Performance of Models for Iris Recognition: Many of the recent iris recognition works have reported their accuracy rates on different iris databases, making it hard to compare all of them on a single benchmark. The performance of deep learning-based iris recognition algorithms, and their comparison with some of the promising classical iris recognition models are provided in Table 4. As we can see models based on deep learning algorithms achieve superior performance over classical techniques. Some of these numbers are taken from [251] and [252].

Performance of Models for Palmprint Recognition: It is common for palmprint recognition papers to compare their work against others using the accuracy rate or equal error rate (EER). Table 5 displays the accuracy of some of the palmprint recognition works. As we can see, deep learning-based models achieve very high accuracy rate on PolyU palmprint dataset.

Performance of Models for Ear Recognition: The results of some of the recent ear recognition models are provided in Table 6. Besides recognition accuracy, some of the works have also reported their rank-5 accuracy, i.e. if one of the first 5 outputs of the algorithm is correct, the algorithm has succeeded. Different deep learning-based models for ear recognition report their accuracy on different benchmarks. Therefore, we list some of the promising works, along with the respective datasets that they are evaluated on, in Table 6.

Performance of Models for Voice Recognition: The most widely used metric for evaluation of speaker recognition systems is Equal Error Rate (EER). Apart from EER, other metrics are also used for system evaluation. For example, detection error trade-off curve (DET curve) is used in SRE performance evaluations to compare different systems. A DET curve is created by plotting the false negative rate versus false positive rate, with logarithmic scale on the x- and y-axes. (EER corresponds to the point on a DET curve where false negative rate and false positive rate are equal.) Minimum detection cost is another metric that is frequently used in speaker recognition tasks [261]. This cost is defined as a weighted average of two normalized error rates. Not all of these metrics are reported in every research papers, but EER is the most important metric to compare different systems.

Table 7 records the performance of some of the best deep leaning based spearker recognition systems on Vox-Celeb1 dataset. As is shown in the table, the progress made by researchers over the last two years are prominent. All these systems shown in Table 7 are single sys-

Method	Architecture	Used Dataset	Accuracy on LFW
Joint Bayesian [247]	Classical	-	92.4
Tom-vs-Pete [248]	Classical	-	93.3
DeepFace [96]	AlexNet	Facebook (4.4M,4K)	97.35
DeepID2 [98]	AlexNet	CelebFaces+(0.2M, 10K)	99.15
VGGface [101]	VGGNet-16	VGGface $(2.6M, 2.6K)$	98.95
DeepID3 [99]	VGGNet-10	CelebFaces+ (0.2M,10K)	99.53
FaceNet [100]	GoogleNet-24	Google $(500M, 10M)$	99.63
Range Loss [105]	VGGNet-16	MS-Celeb-1M, CASIA-WebFace	99.52
L2-softmax [106]	ResNet-101	MS-Celeb-1M (3.7M,58K)	99.87
Marginal Loss [249]	ResNet-27	MS-Celeb-1M (4M,80K)	99.48
SphereFace [108]	ResNet-64	CASIA-WebFace (0.49M,10K)	99.42
AMS loss [109]	ResNet-20	CASIA-WebFace $(0.49M, 10K)$	99.12
Cos Face [110]	ResNet-64	CASIA-WebFace (0.49M,10K)	99.33
Ring loss [112]	ResNet-64	CelebFaces+ (0.2M,10K)	99.50
Arcface [111]	ResNet-100	MS-Celeb-1M (3.8M,85K)	99.45
AdaCos [113]	ResNet-50	WebFace	99.71
P2SGrad [114]	ResNet-50	CASIAWebFace	99.82

Table 1 Accuracy of different face recognition models for face verification on LFW dataset.

Table 2 Face identification and verification evaluation on MegaFace Challenge 1.

Method	Protocol	Rank1 Identification Accuracy	(TPR@10 ⁻⁶ FPR) Verification Accuracy
Beijing FaceAll Norm 1600, from [116]	Large	64.8	67.11
Softmax [116]	Large	71.36	73.04
Google - FaceNet v8 [100]	Large	70.49	86.47
YouTu Lab, from [116]	Large	83.29	91.34
DeepSense V2, from [116]	Large	81.29	95.99
Cos Face (Single-patch) [110]	Large	82.72	96.65
Cos Face (3-patch ensemble) [110]	Large	84.26	97.96
SphereFace [108]	Large	92.241	93.423
Arcface [111]	Large	94.637	94.850
AdaptiveFace [116]	Large	95.023	95.608

 ${\bf Table \ 3} \ {\rm Accuracy \ of \ several \ fingerprint \ recognition \ algorithms.}$

Method	Dataset	Performance
FingerNet [128]	PolyU	Acc=95.70%
Multi-Siamese [129]	PolyU	EER=8.39%
MENet [124]	FVC 2002	EER=0.78%
MENet [124]	FVC 2004	EER = 5.45%
Deep CNN $[250]$	Composed	Acc=98.21%

tems, which means the performance can be boosted further with system combination or ensembles.

For SRE datasets, due to the large number of its series and complexity of different evaluation conditions, it is hard to compile all results into one table. Also different papers may present results on different sets or conditions, making it hard to compare the performance across different approaches.

The deep learning-based approaches discussed above have also been applied to other related areas, e.g. speech diarization, replay attack detection and language identification. Since this paper focuses on biometric recognition, we skip the details for these tasks. **Performance of Models for Signature Recognition:** Most signature recognition works use EER as the performance metric, but sometimes, they also report accuracy. Table 8 summarizes the EER of several signature verification methods on GPDS dataset, where there are 12 authentic signature samples used for each person (except in [222] where it is 10 samples). In addition, Table 9 provides the reported accuracy of a few other works on other datasets.

Performance of Models for Gait Recognition: Likely due to the different configurations of the existing gait datasets, it is difficult to compare the deep learning-based gait recognition works. The results are reported in the form of accuracies and EER across different gallery view angles and cross-view settings. For Gait recognition, it is common to compare rank-5 statistics as well as the normal rank-1 ones. We have gathered some of the averaged accuracy results reported in [270] in Table 10. Note that results using CASIA-B are col-

Method	Dataset	Model/Feature	Performance
Elastic Graph Matching [253]	IITD	-	Acc = 98%
SIFT Based Model [254]	CASIA, MMU, UBIRIS	SIFT features	Acc= 99.05% EER= 3.5%
Deep CNN [151]	IITD	-	Acc=99.8%
Deep CNN [151]	UBIRIS v2	-	Acc=95.36%
Deep Scattering [139]	IITD	ScatNet3+Texture features	Acc = 99.2%
Deep Features [147]	IITD	VGG-16	Acc = 99.4%
SCNN [255]	CASIA-v4, FRGC FOCS	Semantics-assisted convolutional networks	$\begin{array}{c} \text{R1-ACC} = 98.4\\ \text{(CASIA-v4)} \end{array}$

Table 4 The performance of iris recognition models on some of the most popular datasets.

Table 5Accuracy of various palmprint recognition systems.

Method	Dataset	Accuracy
RSM [256] (Classical)	PolyU	99.97%
JDCFR [173]	Hyper-	99.62%
	spectral	99.0270
DMRL [257]	PolyU	99.65%
MobileNetV2 [258]	PolyU	99.95%
Deform-invariant [259]	PolyU	99.98%
Deep Scattering [163]	PolyU	100%
MobileNetV2+SVM [258]	PolyU	100%

Table 6 Accuracy of select ear recognition algorithms.

Method	Dataset	Accuracy
Zhang et al [185]	UERC	$62.48 \pm 0.09\%$
Eyiokur et al [179]	UERC	63.62%
Zhang et al [185]	AMI	$99.94 \pm 0.05\%$
Omara et al [190]	IITD I	99.5%
Omara et al [190]	USTB II	99%
Sinha et al [189]	USTB III	97.9%
Tian et al [260]	USTB III	98.27%
Emersic et al [187]	Composed	62%

lected in various scene and viewing conditions, while, using OU-ISIR, they are for cross-view conditions.

5 Challenges and Opportunities

Biometric recognition systems have undergone great progress with the help of deep learning-based models, in the past few years, but there are still several challenges ahead which may be tackled in the few years and decades.

5.1 More Challenging Datasets

Although some of the current biometric recognition datasets (such as MegaFace, MS-Celeb-1M) contain a very large number of candidates, they are still far from representing all the real-world scenarios. Although state-of-the-art algorithms can achieve accuracy rates of over 99.9% on LFW and Megaface databases, fundamental challenges such as matching faces/biometrics across ages, different poses, partial-data, different sensor types still remain challenging. Also the number of subjects/people in real-world scenarios should be in the order of tens of millions. Therefore biometrics dataset which contain a much larger number of classes (10M-100M), as well as a lot more intra-class variations, would be another big step towards supporting all real-world conditions.

5.2 Interpretable Deep Models

It is true that deep learning-based models achieved an astonishing performance on many of the challenging benchmarks, but there are still several open questions about these models. For example, what exactly are deep learning models learning? Why are these models easily fooled by adversarial examples (while human can detect many of those examples easily)? What is a minimal neural architecture which can achieve a certain recognition accuracy on a given dataset?

5.3 Few Shot Learning, and Self-Supervised Learning

Many of the successful models developed for biometric recognition are trained on large datasets with enough samples for each class. One of the interesting future trend will be to develop recognition models which can learn a powerful models from very few shots (zero/one shot in extreme case). This would enable training discriminative models without the need to provide several samples for each person/identity. Self-supervised learning [279] is also another recent popular topic in deep learning, which has not been explored enough for biometrics recognition. One way to use it would be to learn discriminative biometric feature from local patches of an image, and then aggregating those features and used for classification.

5.4 Biometric Fusion

Single biometric recognition by itself is far from sufficient to solve all biometric/forensic tasks. For example distinguishing identical twins may not be possible from face only, or matching an identity from face with dis-

Table 7	Accuracy of	different sp	beaker r	ecognition	systems (on Vo	xCeleb1	dataset

Model	Loss	Training set	EER
i-vector + PLDA [262]	_	VoxCeleb1	5.39
SincNet+LIM (raw audio) [210]	-	VoxCeleb1	5.80
x-vector* [262]	Softmax	VoxCeleb1	6.00
ResNet-34 [263]	A-Softmax + GNLL	VoxCeleb1	4.46
x-vector [264]	Softmax	VoxCeleb1	3.85
ResNet-20 [265]	AM-Softmax	VoxCeleb1	4.30
ResNet-50 [205]	Softmax + Contrastive	VoxCeleb2	3.95
Thin ResNet-34 [266]	Softmax	VoxCeleb2	<u>3.22</u>
ResNet-28 [220]	AAM	VoxCeleb1	0.95

Table 8Reported EER of selected signature recognitionmodels on GPDS dataset (using 10-12 genuine samples).

Method	Dataset	EER
Hafemann et al [267]	GPDS-160	10.70%
Yilmaz et al [268]	GPDS-160	6.97%
Souza et al [269]	GPDS-160	2.86%
Hafemann et al [232]	GPDS-160	2.63%
Soleimani et al [222]	GPDS-300	20.94%
Hafemann et al [267]	GPDS-300	12.83%
Souza et al [269]	GPDS-300	3.34%
Hafemann et al [232]	GPDS-300	3.15%

Table 9Accuracy reported by some signature recognitionmodels.

Method	Dataset	Accuracy
Embedding [230]	ICDAR (Japanese)	93.39%
Embedding [230]	ICDAR (Dutch)	81.76%
SIGAN [233]	Composed	91.2%

guise, or after surgery may not be that easy. Fusing the information from multiple biometrics can provide a more reliable solution/system in many of these cases (for example using voice+face or voice+gait can potentially solve the identical twin detection) [280, 281]. A good neural architecture which can jointly encode and aggregate different biometrics would be an interesting problem (information fusion can happen at the data level, feature level, score level, or decision level). Image set classification could also be useful in this direction [282]. There have been some works on biometric fusion, but most of them are far from the real-world scale of biometric recognition, and are mostly in their infancy. For some of the challenges of multi-modal machine learning, we refer the reader to [54].

5.5 Realtime Models for Various Applications

In many applications, accuracy is the most important factor; however, there are many applications in which it is also crucial to have a near real-time biometric recognition model. This could be very useful for on-device solutions, such as the one for cellphone and tablet authentication. Some of the current deep models for biometrics recognition are far from this speed requirement, and developing near real-time models yet accurate models would be very valuable.

5.6 Memory Efficient Models

Many of the deep learning-based models require a significant amount of memory even during inference. So far, most of the effort has focused on improving the accuracy of these models, but in order to fit these models in devices, the networks must be simplified. This can be done either by using a simpler model, using model compression techniques, or training a complex model and then using knowledge distillation techniques to compress that into a smaller network mimicking the initial complex model. Having a memory-efficient model opens up the door for these models to be used even on consumer devices.

5.7 Security and Privacy Issues

Security is of great importance in biometric recognition systems. Presentation attack, template attack, and adversarial attack threaten the security of deep biometric recognition systems, and challenge the current antispoofing methods. Although some attempts have been done for adversarial example detection, there is still a long way to robust/reliable anti-spoofing capabilities.

With the leakage of biological/biometrics data nowadays, privacy concerns are rising. Some information about the user identity/age/gender can be decoded from the neural feature representation of their images. Research on visual cryptography, to protect users' privacy on stored biometrics templates are essential for addressing public concern on privacy.

6 Conclusions

In this work, we provided a summary of the recent deep learning-based models (till 2019) for biometric recognition. As opposed to the other surveys, it provides an overview of most used biometrics. Deep neural models have shown promising improvement over classical models for various biometrics. Some biometrics have

Table 10Accuracy of select gait recognition models.

	Dit		NT /
Method	Dataset	Accuracy	Notes
Kusakunniran et al [271] (Classical)	CASIA-B	79.66%	Different scenes
Kusakunniran et al [272] (Classical)	CASIA-B	68.50%	Different views
Muramatsu et al [273] (Classical)	OU-ISIR	70.51%	-
Muramatsu et al [274] (Classical)	OU-ISIR	72.80%	-
Yan et al [275]	CASIA-B	95%	Different scenes
Yan et al [275]	CASIA-B	30.55%	Different views
Alotaibi et al [236]	CASIA-B	86.70%	Different scenes
Alotaibi et al [236]	CASIA-B	85.51%	Different views
Wu et al [276]	CASIA-B	84.67%	Different views
Li et al [277]	OU-ISIR	95.04%	-
Zhang et al [235]	OU-ISIR	95%	-
Wu et al [276]	OU-ISIR	94.80%	-
Shiraga et al [278]	OU-ISIR	90.45%	-

attracted a lot more attention (such as face) due to the wider industrial applications, and availability of largescale datasets, but other biometrics seem to be following the same trend. Although deep learning research in biometrics has achieved promising results, there is still a great room for improvement in different directions, such as creating larger and more challenging datasets, addressing model interpretation, fusing multiple biometrics, and addressing security and privacy issues.

Acknowledgements We would like to thank Prof. Rama Chellappa, and Dr. Nalini Ratha for reviewing this work, and providing very helpful comments and suggestions.

References

- Anil Jain, Lin Hong, and Sharath Pankanti. Biometric identification. Communications of the ACM, 43(2):90– 98, 2000.
- David Zhang. Automated biometrics: Technologies and systems, volume 7. Springer Science & Business Media, 2000.
- 3. David Zhang, Guangming Lu, and Lei Zhang. Advanced biometrics. Springer, 2018.
- 4. Javier Galbally, Raffaele Cappelli, Alessandra Lumini, Davide Maltoni, and Julian Fierrez. Fake fingertip generation from a minutiae template. In *International Conference on Pattern Recognition*. IEEE, 2008.
- Sefik Eskimez, Ross K Maddox, Chenliang Xu, and Zhiyao Duan. Generating talking face landmarks from speech. In *Conference on Latent Variable Analysis and Signal Separation*. Springer, 2018.
- 6. https://deepfakedetectionchallenge.ai/.
- Huaxiao Mo, Bolin Chen, and Weiqi Luo. Fake faces identification via convolutional neural network. In Information Hiding and Multimedia Security. ACM, 2018.
- 8. Yuezun Li and Siwei Lyu. Exposing deepfake videos by detecting face warping artifacts. *arXiv preprint arXiv:1811.00656*, 2, 2018.
- Anil K Jain, Arun Ross, Salil Prabhakar, et al. An introduction to biometric recognition. *IEEE Transactions on circuits and systems for video technology*, 14(1), 2004.
- Guangming Lu, David Zhang, and Kuanquan Wang. Palmprint recognition using eigenpalms features. Pattern Recognition Letters, 24(9-10):1463–1467, 2003.

- Dapeng Zhang and Wei Shu. Two novel characteristics in palmprint verification: datum point invariance and line feature matching. *Pattern recognition*, 32(4):691– 702, 1999.
- Wenyi Zhao, Rama Chellappa, P Jonathon Phillips, and Azriel Rosenfeld. Face recognition: A literature survey. ACM computing surveys (CSUR), 35(4):399–458, 2003.
- Zhichun Mu, Li Yuan, Zhengguang Xu, Dechun Xi, and Shuai Qi. Shape and structural feature based ear recognition. In *Chinese Conference on Biometric Recognition*, pages 663–670. Springer, 2004.
- John Daugman. How iris recognition works. In *The* essential guide to image processing, pages 715–739. Elsevier, 2009.
- 15. Kevin W Bowyer and Mark J Burge. Handbook of iris recognition. Springer, 2016.
- Halvor Borgen, Patrick Bours, and Stephen D Wolthusen. Visible-spectrum biometric retina recognition. In Conference on Intelligent Information Hiding and Multimedia Signal Processing. IEEE, 2008.
- Mohamed Elhoseny, Amir Nabil, Aboul Hassanien, and Diego Oliva. Hybrid rough neural network model for signature recognition. In Advances in Soft Computing and Machine Learning in Image Processing, pages 295– 318. Springer, 2018.
- Jin Wang, Mary She, Saeid Nahavandi, and Abbas Kouzani. A review of vision-based gait recognition methods for human identification. In 2010 international conference on digital image computing: techniques and applications, pages 320–327. IEEE, 2010.
- Fabian Monrose and Aviel D Rubin. Keystroke dynamics as a biometric for authentication. *Future Generation* computer systems, 16(4):351–359, 2000.
- Joseph P Campbell. Speaker recognition: A tutorial. Proceedings of the IEEE, 85(9):1437–1462, 1997.
- Mark Hawthorne. Fingerprints: analysis and understanding. CRC Press, 2017.
- Anil K Jain and Stan Z Li. Handbook of face recognition. Springer, 2011.
- Yulan Guo, Yinjie Lei, Li Liu, Yan Wang, Mohammed Bennamoun, and Ferdous Sohel. Ei3d: Expressioninvariant 3d face recognition based on feature and shape matching. *Pattern Recognition Letters*, 83, 2016.
- Unsang Park, Yiying Tong, and Anil K Jain. Ageinvariant face recognition. *IEEE transactions on pattern analysis and machine intelligence*, 32(5), 2010.
- Anil Jain, Lin Hong, and Ruud Bolle. On-line fingerprint verification. *IEEE transactions on pattern analy*sis and machine intelligence, 19(4):302–314, 1997.

- David Zhang, Zhenhua Guo, and Yazhuo Gong. Multispectral Biometrics: Systems and Applications. Springer, 2015.
- Maria De Marsico, Alfredo Petrosino, and Stefano Ricciardi. Iris recognition through machine learning techniques: A survey. *Pattern Recognition Letters*, 82:106– 115, 2016.
- Žiga Emeršič, Vitomir Štruc, and Peter Peer. Ear recognition: More than a survey. *Neurocomputing*, 255:26–39, 2017.
- 29. Javier Galbally, Moises Diaz-Cabrera, Miguel A Ferrer, Marta Gomez-Barrero, Aythami Morales, and Julian Fierrez. On-line signature recognition through the combination of real dynamic data and synthetically generated static data. *Pattern Recognition*, 48(9), 2015.
- 30. Liang Wang, Huazhong Ning, Tieniu Tan, and Weiming Hu. Fusion of static and dynamic body biometrics for gait recognition. *IEEE Transactions on circuits and* systems for video technology, 14(2):149–158, 2004.
- Liang Wang, Tieniu Tan, Huazhong Ning, and Weiming Hu. Silhouette analysis-based gait recognition for human identification. *IEEE transactions on pattern anal*ysis and machine intelligence, 25(12):1505–1518, 2003.
- 32. Extended yale face database b (b+). http://vision.ucsd.edu/content/ extended-yale-face-database-b-b.
- Polyu fingerprint dataset. http://www4.comp.polyu. edu.hk/~biometrics/HRF/HRF_old.htm.
- 34. Polyu palmprint dataset. https://www4.comp.polyu. edu.hk/~biometrics/MultispectralPalmprint/MSP. htm.
- Ajay Kumar and Arun Passi. Comparison and combination of iris matchers for reliable personal authentication. *Pattern recognition*, 43(3):1016–1026, 2010.
- Ajay Kumar and Chenye Wu. Automated human identification using ear imaging. *Pattern Recognition*, 45(3):956–968, 2012.
- Timo Ahonen, Abdenour Hadid, and Matti Pietikäinen. Face recognition with local binary patterns. In *European* conference on computer vision, pages 469–481. Springer, 2004.
- Andrea F Abate, Michele Nappi, Daniel Riccio, and Gabriele Sabatino. 2d and 3d face recognition: A survey. Pattern recognition letters, 28(14):1885–1906, 2007.
- David Zhang, Fengxi Song, Yong Xu, and Zhizhen Liang. Advanced pattern recognition technologies with applications to biometrics. IGI Global Hershey, PA, 2009.
- David G Lowe. Distinctive image features from scaleinvariant keypoints. *International journal of computer* vision, 60(2):91–110, 2004.
- 41. Navneet Dalal and Bill Triggs. Histograms of oriented gradients for human detection. 2005.
- Wai Kin Kong, David Zhang, and Wenxin Li. Palmprint feature extraction using 2-d gabor filters. *Pattern* recognition, 36(10):2339–2347, 2003.
- Jian Huang Lai, Pong C Yuen, and Guo Can Feng. Face recognition using holistic fourier invariant features. *Pattern Recognition*, 34(1):95–109, 2001.
- 44. Andrew Teoh Beng Jin, David Ngo Chek Ling, and Ong Thian Song. An efficient fingerprint verification system using integrated wavelet and fourier-mellin invariant transform. *Image and Vision Computing*, 22(6):503-513, 2004.
- Hervé Abdi and Lynne J Williams. Principal component analysis. Wiley interdisciplinary reviews: computational statistics, 2(4):433–459, 2010.

- 46. Jian Yang, David Zhang, Alejandro F Frangi, and Jingyu Yang. Two-dimensional pca: a new approach to appearance-based face representation and recognition. *IEEE transactions on pattern analysis and machine intelligence*, 26(1):131–137, 2004.
- 47. Alex Krizhevsky, Ilya Sutskever, and Geoffrey E Hinton. Imagenet classification with deep convolutional neural networks. In Advances in neural information processing systems, pages 1097–1105, 2012.
- Aleksei Grigorevich Ivakhnenko and Valentin Grigorevich Lapa. Cybernetic predicting devices. Technical report, Purdue Univ, School of Electrical Engineering, 1966.
- Jürgen Schmidhuber. Deep learning in neural networks: An overview. Neural networks, 61:85–117, 2015.
- Yann LeCun, Yoshua Bengio, and Geoffrey Hinton. Deep learning. *nature*, 521(7553):436, 2015.
- 51. David E Rumelhart, Geoffrey E Hinton, Ronald J Williams, et al. Learning representations by backpropagating errors. *Cognitive modeling*, 5(3):1, 1988.
- Léon Bottou. Stochastic gradient learning in neural networks. Proceedings of Neuro-Nimes, 91(8):12, 1991.
- 53. Mei Wang and Weihong Deng. Deep face recognition: A survey. arXiv preprint arXiv:1804.06655, 2018.
- 54. Tadas Baltrusaitis, Chaitanya Ahuja, and Louis-Philippe Morency. Multimodal machine learning: A survey and taxonomy. *IEEE Transactions on Pattern Analysis and Machine Intelligence*, 41(2), 2018.
- 55. Yann LeCun, Léon Bottou, Yoshua Bengio, Patrick Haffner, et al. Gradient-based learning applied to document recognition. *Proceedings of the IEEE*, 86(11):2278–2324, 1998.
- Sepp Hochreiter and Jürgen Schmidhuber. Long shortterm memory. Neural computation, 9(8):1735–1780, 1997.
- 57. Ian Goodfellow, Jean Pouget-Abadie, Mehdi Mirza, Bing Xu, David Warde-Farley, Sherjil Ozair, Aaron Courville, and Yoshua Bengio. Generative adversarial nets. In Advances in neural information processing systems, pages 2672–2680, 2014.
- Kunihiko Fukushima. Neocognitron: A self-organizing neural network model for a mechanism of pattern recognition unaffected by shift in position. *Biological cybernetics*, 36(4):193–202, 1980.
- 59. Jonathan Long, Evan Shelhamer, and Trevor Darrell. Fully convolutional networks for semantic segmentation. In Proceedings of the IEEE conference on computer vision and pattern recognition, pages 3431–3440, 2015.
- 60. Olaf Ronneberger, Philipp Fischer, and Thomas Brox. U-net: Convolutional networks for biomedical image segmentation. In International Conference on Medical image computing and computer-assisted intervention, pages 234-241. Springer, 2015.
- 61. Shaoqing Ren, Kaiming He, Ross Girshick, and Jian Sun. Faster r-cnn: Towards real-time object detection with region proposal networks. In Advances in neural information processing systems, pages 91–99, 2015.
- 62. Chao Dong, Chen Change Loy, Kaiming He, and Xiaoou Tang. Learning a deep convolutional network for image super-resolution. In *European conference on computer* vision, pages 184–199. Springer, 2014.
- 63. Kin Gwn Lore, Adedotun Akintayo, and Soumik Sarkar. Llnet: A deep autoencoder approach to natural low-light image enhancement. *Pattern Recognition*, 61:650–662, 2017.

- 64. Quanzeng You, Hailin Jin, Zhaowen Wang, Chen Fang, and Jiebo Luo. Image captioning with semantic attention. In *IEEE conference on computer vision and pattern recognition*, pages 4651–4659, 2016.
- 65. Matthew D Zeiler and Rob Fergus. Visualizing and understanding convolutional networks. In *European conference on computer vision*. Springer, 2014.
- Karen Simonyan and Andrew Zisserman. Very deep convolutional networks for large-scale image recognition. arXiv preprint arXiv:1409.1556, 2014.
- 67. Kaiming He, Xiangyu Zhang, Shaoqing Ren, and Jian Sun. Deep residual learning for image recognition. In Proceedings of the IEEE conference on computer vision and pattern recognition, pages 770–778, 2016.
- 68. Christian Szegedy, Wei Liu, Yangqing Jia, Pierre Sermanet, Scott Reed, Dragomir Anguelov, Dumitru Erhan, Vincent Vanhoucke, and Andrew Rabinovich. Going deeper with convolutions. In *IEEE conference on computer vision and pattern recognition*, 2015.
- 69. Andrew G Howard, Menglong Zhu, Bo Chen, Dmitry Kalenichenko, Weijun Wang, Tobias Weyand, Marco Andreetto, and Hartwig Adam. Mobilenets: Efficient convolutional neural networks for mobile vision applications. arXiv preprint arXiv:1704.04861, 2017.
- 70. Gao Huang, Zhuang Liu, Laurens Van Der Maaten, and Kilian Q Weinberger. Densely connected convolutional networks. In *IEEE conference on computer vision and pattern recognition*, pages 4700–4708, 2017.
- David E Rumelhart, Geoffrey E Hinton, Ronald J Williams, et al. Learning representations by backpropagating errors. *Cognitive modeling*, 5(3):1, 1988.
- 72. http://colah.github.io/posts/ 2015-08-Understanding-LSTMs/.
- 73. Pascal Vincent, Hugo Larochelle, Isabelle Lajoie, Yoshua Bengio, and Pierre Manzagol. Stacked denoising autoencoders: Learning useful representations in a deep network with a local denoising criterion. Journal of machine learning research, 11(Dec):3371–3408, 2010.
- Diederik P Kingma and Max Welling. Auto-encoding variational bayes. arXiv preprint arXiv:1312.6114, 2013.
- 75. https://github.com/hindupuravinash/the-gan-zoo.
- 76. Weihong Deng, Jiani Hu, and Jun Guo. In defense of sparsity based face recognition. In *Proceedings of the IEEE conference on computer vision and pattern recognition*, pages 399–406, 2013.
- 77. Qiong Cao, Yiming Ying, and Peng Li. Similarity metric learning for face recognition. In *Proceedings of the IEEE International Conference on Computer Vision*, pages 2408–2415, 2013.
- John Wright, Allen Y Yang, Arvind Ganesh, S Shankar Sastry, and Yi Ma. Robust face recognition via sparse representation. *IEEE transactions on pattern analysis* and machine intelligence, 31(2):210–227, 2008.
- 79. Meng Yang, Lei Zhang, Jian Yang, and David Zhang. Regularized robust coding for face recognition. *IEEE transactions on image processing*, 22(5), 2012.
- Dong Yi, Zhen Lei, and Stan Z Li. Towards pose robust face recognition. In *Proceedings of the IEEE Con*ference on Computer Vision and Pattern Recognition, pages 3539–3545, 2013.
- 81. Ajmal Mian, Mohammed Bennamoun, and Robyn Owens. An efficient multimodal 2d-3d hybrid approach to automatic face recognition. *IEEE transactions on pattern analysis and machine intelligence*, 29(11), 2007.
- Yale face database. http://vision.ucsd.edu/content/ yale-face-database.

- 83. The cmu multi-pie face database. http: //www.cs.cmu.edu/afs/cs/project/PIE/MultiPie/ Multi-Pie/Home.html.
- Ralph Gross, Iain Matthews, Jeffrey Cohn, Takeo Kanade, and Simon Baker. Multi-pie. *Image and Vision Computing*, 28(5):807–813, 2010.
- Labeled faces in the wild. http://vis-www.cs.umass. edu/lfw/.
- Polyu nir face database. http://www4.comp.polyu.edu. hk/~biometrics/polyudb_face.htm.
- Youtube faces db. http://www.cs.tau.ac.il/~wolf/ ytfaces/.
- Vggface2. http://www.robots.ox.ac.uk/~vgg/data/ vgg_face2/.
- Dong Yi, Zhen Lei, Shengcai Liao, and Stan Z Li. Learning face representation from scratch. arXiv preprint arXiv:1411.7923, 2014.
- 90. Yandong Guo, Lei Zhang, Yuxiao Hu, Xiaodong He, and Jianfeng Gao. Ms-celeb-1m: A dataset and benchmark for large-scale face recognition. In *European Conference* on Computer Vision, pages 87–102. Springer, 2016.
- Ziwei Liu, Ping Luo, Xiaogang Wang, and Xiaoou Tang. Deep learning face attributes in the wild. In Proceedings of the IEEE international conference on computer vision, pages 3730–3738, 2015.
- 92. Brianna Maze, Jocelyn Adams, James A Duncan, Nathan Kalka, Tim Miller, Charles Otto, Anil K Jain, W Tyler Niggel, Janet Anderson, Jordan Cheney, et al. Iarpa janus benchmark-c: Face dataset and protocol. In 2018 International Conference on Biometrics (ICB), pages 158–165. IEEE, 2018.
- 93. Ira Kemelmacher-Shlizerman, Steven Seitz, D Miller, and Evan Brossard. The megaface benchmark: 1 million faces for recognition at scale. In *IEEE Conference* on Computer Vision and Pattern Recognition, 2016.
- 94. Bart Thomee, David A Shamma, Gerald Friedland, Benjamin Elizalde, Karl Ni, Douglas Poland, Damian Borth, and Li-Jia Li. Yfcc100m: The new data in multimedia research. arXiv preprint arXiv:1503.01817, 2015.
- 95. Vineet Kushwaha, Maneet Singh, Richa Singh, Mayank Vatsa, Nalini Ratha, and Rama Chellappa. Disguised faces in the wild. In Proceedings of the IEEE Conference on Computer Vision and Pattern Recognition Workshops, pages 1–9, 2018.
- 96. Yaniv Taigman, Ming Yang, Marc'Aurelio Ranzato, and Lior Wolf. Deepface: Closing the gap to human-level performance in face verification. In Proceedings of the IEEE conference on computer vision and pattern recognition, pages 1701–1708, 2014.
- 97. Yi Sun, Xiaogang Wang, and Xiaoou Tang. Deep learning face representation from predicting 10,000 classes. In Proceedings of the IEEE conference on computer vision and pattern recognition, pages 1891–1898, 2014.
- 98. Yi Sun, Yuheng Chen, Xiaogang Wang, and Xiaoou Tang. Deep learning face representation by joint identification-verification. In Advances in neural information processing systems, pages 1988–1996, 2014.
- 99. Yi Sun, Ding Liang, Xiaogang Wang, and Xiaoou Tang. Deepid3: Face recognition with very deep neural networks. arXiv preprint arXiv:1502.00873, 2015.
- 100. Florian Schroff, Dmitry Kalenichenko, and James Philbin. Facenet: A unified embedding for face recognition and clustering. In *IEEE conference on computer* vision and pattern recognition, pages 815–823, 2015.
- 101. Omkar M Parkhi, Andrea Vedaldi, Andrew Zisserman, et al. Deep face recognition. In *bmvc*, volume 1, 2015.

- 102. Weiyang Liu, Yandong Wen, Zhiding Yu, and Meng Yang. Large-margin softmax loss for convolutional neural networks. In *ICML*, volume 2, page 7, 2016.
- 103. Yandong Wen, Kaipeng Zhang, Zhifeng Li, and Yu Qiao. A discriminative feature learning approach for deep face recognition. In European conference on computer vision, pages 499–515. Springer, 2016.
- 104. Yi Sun, Xiaogang Wang, and Xiaoou Tang. Sparsifying neural network connections for face recognition. In Proceedings of the IEEE Conference on Computer Vision and Pattern Recognition, pages 4856–4864, 2016.
- 105. Xiao Zhang, Zhiyuan Fang, Yandong Wen, Zhifeng Li, and Yu Qiao. Range loss for deep face recognition with long-tailed training data. In *IEEE International Conference on Computer Vision*, pages 5409–5418, 2017.
- 106. Rajeev Ranjan, Carlos D Castillo, and Rama Chellappa. L2-constrained softmax loss for discriminative face verification. arXiv preprint arXiv:1703.09507, 2017.
- 107. Yu Liu, Hongyang Li, and Xiaogang Wang. Rethinking feature discrimination and polymerization for largescale recognition. *preprint*, arXiv:1710.00870, 2017.
- 108. Weiyang Liu, Yandong Wen, Zhiding Yu, Ming Li, Bhiksha Raj, and Le Song. Sphereface: Deep hypersphere embedding for face recognition. In Proceedings of the IEEE conference on computer vision and pattern recognition, pages 212–220, 2017.
- 109. Feng Wang, Jian Cheng, Weiyang Liu, and Haijun Liu. Additive margin softmax for face verification. *IEEE Signal Processing Letters*, 25(7):926–930, 2018.
- 110. Hao Wang, Yitong Wang, Zheng Zhou, Xing Ji, Dihong Gong, Jingchao Zhou, Zhifeng Li, and Wei Liu. Cosface: Large margin cosine loss for deep face recognition. In Proceedings of the IEEE Conference on Computer Vision and Pattern Recognition, pages 5265–5274, 2018.
- 111. Jiankang Deng, Jia Guo, Niannan Xue, and Stefanos Zafeiriou. Arcface: Additive angular margin loss for deep face recognition. In *IEEE Conference on Computer Vision and Pattern Recognition*, 2019.
- 112. Yutong Zheng, Dipan K Pal, and Marios Savvides. Ring loss: Convex feature normalization for face recognition. In Proceedings of the IEEE conference on computer vision and pattern recognition, pages 5089–5097, 2018.
- 113. Xiao Zhang, Rui Zhao, Yu Qiao, Xiaogang Wang, and Hongsheng Li. Adacos: Adaptively scaling cosine logits for effectively learning deep face representations. In Proceedings of the IEEE Conference on Computer Vision and Pattern Recognition, pages 10823–10832, 2019.
- 114. Xiao Zhang, Rui Zhao, Junjie Yan, Mengya Gao, Yu Qiao, Xiaogang Wang, and Hongsheng Li. P2sgrad: Refined gradients for optimizing deep face models. In Proceedings of the IEEE Conference on Computer Vision and Pattern Recognition, pages 9906–9914, 2019.
- 115. Yueqi Duan, Jiwen Lu, and Jie Zhou. Uniformface: Learning deep equidistributed representation for face recognition. In *IEEE Conference on Computer Vision* and Pattern Recognition, pages 3415–3424, 2019.
- 116. Hao Liu, Xiangyu Zhu, Zhen Lei, and Stan Z Li. Adaptiveface: Adaptive margin and sampling for face recognition. In *IEEE Conference on Computer Vision and Pattern Recognition*, pages 11947–11956, 2019.
- 117. Tero Karras, Timo Aila, Samuli Laine, and Jaakko Lehtinen. Progressive growing of gans for improved quality, stability, and variation. *arXiv preprint arXiv:1710.10196*, 2017.
- 118. Andrew K Hrechak and James A McHugh. Automated fingerprint recognition using structural matching. *Pattern Recognition*, 23(8):893–904, 1990.

- Chih-Jen Lee and Sheng-De Wang. Fingerprint feature extraction using gabor filters. *Electronics Letters*, 35(4):288–290, 1999.
- Marius Tico, Pauli Kuosmanen, and Jukka Saarinen. Wavelet domain features for fingerprint recognition. *Electronics Letters*, 37(1):21–22, 2001.
- 121. Fvc fingerprint dataset. http://bias.csr.unibo.it/ fvc2002/.
- 122. Casia fingerprint dataset. http://biometrics. idealtest.org/dbDetailForUser.do?id=7.
- 123. Michael D Garris and R Michael McCabe. Fingerprint minutiae from latent and matching tenprint images. In *Tenprint Images", National Institute of Standards and Technology.* Citeseer, 2000.
- 124. Luke Nicholas Darlow and Benjamin Rosman. Fingerprint minutiae extraction using deep learning. In 2017 IEEE International Joint Conference on Biometrics (IJCB), pages 22–30. IEEE, 2017.
- 125. Yao Tang, Fei Gao, Jufu Feng, and Yuhang Liu. Fingernet: An unified deep network for fingerprint minutiae extraction. In 2017 IEEE International Joint Conference on Biometrics (IJCB), pages 108–116. IEEE, 2017.
- 126. Chenhao Lin and Ajay Kumar. Contactless and partial 3d fingerprint recognition using multi-view deep representation. *Pattern Recognition*, 83:314–327, 2018.
- 127. Raid Omar, Tingting Han, Saadoon AM Al-Sumaidaee, and Taolue Chen. Deep finger texture learning for verifying people. *IET Biometrics*, 8(1):40–48, 2018.
- 128. Shervin Minaee, Elham Azimi, and Amirali Abdolrashidi. Fingernet: Pushing the limits of fingerprint recognition using convolutional neural network. arXiv preprint arXiv:1907.12956, 2019.
- 129. Chenhao Lin and Ajay Kumar. Multi-siamese networks to accurately match contactless to contact-based fingerprint images. In *International Joint Conference on Biometrics (IJCB)*, pages 277–285. IEEE, 2017.
- 130. Branka Stojanović, Oge Marques, Aleksandar Nešković, and Snežana Puzović. Fingerprint roi segmentation based on deep learning. In 2016 24th Telecommunications Forum (TELFOR), pages 1–4. IEEE, 2016.
- 131. Yanming Zhu, Xuefei Yin, Xiuping Jia, and Jiankun Hu. Latent fingerprint segmentation based on convolutional neural networks. In Workshop on Information Forensics and Security (WIFS), pages 1–6. IEEE, 2017.
- 132. Soowoong Kim, Bogun Park, Bong Seop Song, and Seungjoon Yang. Deep belief network based statistical feature learning for fingerprint liveness detection. *Pattern Recognition Letters*, 77:58–65, 2016.
- 133. Rodrigo Frassetto Nogueira, Roberto de Alencar Lotufo, and Rubens Campos Machado. Fingerprint liveness detection using convolutional neural networks. *IEEE* transactions on information forensics and security, 11(6):1206–1213, 2016.
- 134. Shervin Minaee and Amirali Abdolrashidi. Finger-gan: Generating realistic fingerprint images using connectivity imposed gan. *preprint*, arXiv:1812.10482, 2018.
- 135. Elham Tabassi, Tarang Chugh, Debayan Deb, and Anil K Jain. Altered fingerprints: Detection and localization. In 2018 IEEE 9th International Conference on Biometrics Theory, Applications and Systems (BTAS), pages 1–9. IEEE, 2018.
- 136. John G Daugman. High confidence visual recognition of persons by a test of statistical independence. *IEEE* transactions on pattern analysis and machine intelligence, 15(11):1148–1161, 1993.
- 137. Richard Wildes, Jane Asmuth, Gilbert Green, Stephen Hsu, Raymond Kolczynski, James Matey, and Sterling

McBride. A system for automated iris recognition. In Workshop on Applications of Computer Vision, pages 121–128. IEEE, 1994.

- Gerald O Williams. Iris recognition technology. In 1996 30th Annual International Carnahan Conference on Security Technology, pages 46–59. IEEE, 1996.
- 139. Shervin Minaee, AmirAli Abdolrashidi, and Yao Wang. Iris recognition using scattering transform and textural features. In signal processing and signal processing education workshop, pages 37–42. IEEE, 2015.
- 140. Zijing Zhao and Ajay Kumar. Towards more accurate iris recognition using deeply learned spatially corresponding features. In *IEEE International Conference on Computer Vision*, pages 3809–3818, 2017.
- 141. http://biometrics.idealtest.org/.
- 142. Casia iris dataset. http://biometrics.idealtest.org/ findTotalDbByMode.do?mode=Iris.
- 143. Ubiris iris dataset. http://iris.di.ubi.pt/.
- 144. Iit iris dataset. https://www4.comp.polyu.edu.hk/ ~csajaykr/IITD/Database_Iris.htm.
- 145. Lg iris. https://cvrl.nd.edu/projects/data/.
- 146. Maria De Marsico, Michele Nappi, Daniel Riccio, and Harry Wechsler. Mobile iris challenge evaluation (miche)-i, biometric iris dataset and protocols. *Pattern Recognition Letters*, 57:17–23, 2015.
- 147. Shervin Minaee, Amirali Abdolrashidiy, and Yao Wang. An experimental study of deep convolutional features for iris recognition. In *signal processing in medicine and biology symposium*, pages 1–6. IEEE, 2016.
- 148. Abhishek Gangwar and Akanksha Joshi. Deepirisnet: Deep iris representation with applications in iris recognition and cross-sensor iris recognition. In 2016 IEEE International Conference on Image Processing (ICIP), pages 2301–2305. IEEE, 2016.
- 149. Mohtashim Baqar, Azfar Ghani, Azeem Aftab, Saira Arbab, and Sajid Yasin. Deep belief networks for iris recognition based on contour detection. In 2016 International Conference on Open Source Systems & Technologies (ICOSST), pages 72–77. IEEE, 2016.
- Maram Alaslani and Lamiaa Elrefaei. Convolutional neural network-based feature extraction for iris recognition. Int. J. Comp. Sci. Info. Tech., 10:65–78, 2018.
- 151. Hrishikesh Menon and Anirban Mukherjee. Iris biometrics using deep convolutional networks. In 2018 IEEE International Instrumentation and Measurement Technology Conference (I2MTC), pages 1–5. IEEE, 2018.
- 152. Heinz Hofbauer, Ehsaneddin Jalilian, and Andreas Uhl. Exploiting superior cnn-based iris segmentation for better recognition accuracy. *Pattern Recognition Letters*, 120:17–23, 2019.
- 153. Sohaib Ahmad and Benjamin Fuller. Thirdeye: Triplet based iris recognition without normalization. arXiv preprint arXiv:1907.06147, 2019.
- 154. Shervin Minaee and Amirali Abdolrashidi. Deepiris: Iris recognition using a deep learning approach. arXiv preprint arXiv:1907.09380, 2019.
- 155. Shervin Minaee and Amirali Abdolrashidi. Iris-gan: Learning to generate realistic iris images using convolutional gan. arXiv preprint arXiv:1812.04822, 2018.
- 156. Min Beom Lee, Yu Hwan Kim, and Kang Ryoung Park. Conditional generative adversarial network-based data augmentation for enhancement of iris recognition accuracy. *IEEE Access*, 7:122134–122152, 2019.
- 157. David Zhang, Wangmeng Zuo, and Feng Yue. A comparative study of palmprint recognition algorithms. *ACM computing surveys (CSUR)*, 44(1):2, 2012.

- 158. Jun Chen, Changshui Zhang, and Gang Rong. Palmprint recognition using crease. In Proceedings 2001 International Conference on Image Processing (Cat. No. 01CH37205), volume 3, pages 234–237. IEEE, 2001.
- 159. Tee Connie, Andrew Teoh, Michael Goh, and David Ngo. Palmprint recognition with pca and ica. In Proc. Image and Vision Computing, New Zealand, 2003.
- 160. Wenxin Li, David Zhang, and Zhuoqun Xu. Palmprint identification by fourier transform. International Journal of Pattern Recognition and Artificial Intelligence, 16(04):417–432, 2002.
- 161. Xiang-Qian Wu, Kuan-Quan Wang, and David Zhang. Wavelet based palm print recognition. In Proceedings. International Conference on Machine Learning and Cybernetics, volume 3, pages 1253–1257. IEEE, 2002.
- 162. Wei Shu and David Zhang. Palmprint verification: an implementation of biometric technology. In Fourteenth International Conference on Pattern Recognition, volume 1, pages 219–221. IEEE, 1998.
- 163. Shervin Minaee and Yao Wang. Palmprint recognition using deep scattering network. In *International Sympo*sium on Circuits and Systems (ISCAS). IEEE, 2017.
- 164. Casia palmprint dataset. http://www.cbsr.ia.ac.cn/ english/Palmprint%20Databases.asp.
- 165. Iit palmprint dataset. https://www4.comp.polyu.edu. hk/~csajaykr/IITD/Database_Palm.htm.
- Zhao Dandan Pan Xin, Pan Xin, Luo Xiaoling, and Gao Xiaojing. Palmprint recognition based on deep learning. 2015.
- 167. Djamel Samai, Khaled Bensid, Abdallah Meraoumia, Abdelmalik Taleb-Ahmed, and Mouldi Bedda. 2d and 3d palmprint recognition using deep learning method. In *Hinternational Conference on Pattern Analysis and Intelligent Systems*, pages 1–6. IEEE, 2018.
- Dexing Zhong, Yuan Yang, and Xuefeng Du. Palmprint recognition using siamese network. In *Chinese Confer*ence on Biometric Recognition, pages 48–55. Springer, 2018.
- 169. Mahdieh Izadpanahkakhk, Seyyed Razavi, Mehran Gorjikolaie, Seyyed Zahiri, and Aurelio Uncini. Deep region of interest and feature extraction models for palmprint verification using convolutional neural networks transfer learning. Applied Sciences, 8(7), 2018.
- 170. Huikai Shao and Dexing Zhong. Few-shot palmprint recognition via graph neural networks. *Electronics Let*ters, 55(16):890–892, 2019.
- 171. Huikai Shao, Dexing Zhong, and Xuefeng Du. Efficient deep palmprint recognition via distilled hashing coding. In *IEEE Conference on Computer Vision and Pattern Recognition Workshops*, 2019.
- 172. Huikai Shao, Dexing Zhong, and Xuefeng Du. Crossdomain palmprint recognition based on transfer convolutional autoencoder. In *International Conference on Image Processing*, pages 1153–1157. IEEE, 2019.
- 173. Shuping Zhao, Bob Zhang, and CL Philip Chen. Joint deep convolutional feature representation for hyperspectral palmprint recognition. *Information Sciences*, 489:167–181, 2019.
- 174. Zhihuai Xie, Zhenhua Guo, and Chengshan Qian. Palmprint gender classification by convolutional neural network. *IET Computer Vision*, 12(4):476–483, 2018.
- 175. Celia Cintas, Claudio Delrieux, Pablo Navarro, Mirsha Quinto-Sanchez, Bruno Pazos, and Rolando Gonzalez-Jose. Automatic ear detection and segmentation over partially occluded profile face images. *Journal of Computer Science & Technology*, 19, 2019.

- 176. Žiga Emeršič, Dejan Štepec, Vitomir Štruc, and Peter Peer. Training convolutional neural networks with limited training data for ear recognition in the wild. *arXiv* preprint arXiv:1711.09952, 2017.
- 177. Imran Naseem, Roberto Togneri, and Mohammed Bennamoun. Sparse representation for ear biometrics. In *International Symposium on Visual Computing*, pages 336–345. Springer, 2008.
- 178. Awe ear dataset. http://awe.fri.uni-lj.si/home.
- 179. Fevziye Irem Eyiokur, Dogucan Yaman, and Hazim Kemal Ekenel. Domain adaptation for ear recognition using deep convolutional neural networks. *iet Biometrics*, 7(3):199–206, 2017.
- 180. Ustb ear dataset. http://www1.ustb.edu.cn/resb/en/ visit/visit.htm.
- 181. Ziga Emersic, Dejan Stepec, Vitomir Struc, Peter Peer, Anjith George, Adii Ahmad, Elshibani Omar, Terranee E Boult, Reza Safdaii, Yuxiang Zhou, et al. The unconstrained ear recognition challenge. In 2017 IEEE International Joint Conference on Biometrics (IJCB), pages 715–724. IEEE, 2017.
- 182. E Gonzalez-Sanchez. Biometria de la oreja. PhD thesis, Ph. D. thesis, Universidad de Las Palmas de Gran Canaria, Spain, 2008.
- 183. Carreira Perpinan. Compression neural networks for feature extraction: Application to human recognition from ear images. Master's thesis, Faculty of Informatics, Technical University of Madrid, Spain, 1995.
- 184. Dariusz Frejlichowski and Natalia Tyszkiewicz. The west pomeranian university of technology ear database– a tool for testing biometric algorithms. In *International Conference Image Analysis and Recognition*, pages 227– 234. Springer, 2010.
- 185. Jie Zhang, Wen Yu, Xudong Yang, and Fang Deng. Few-shot learning for ear recognition. In Proceedings of the 2019 International Conference on Image, Video and Signal Processing, pages 50–54. ACM, 2019.
- 186. Samuel Dodge, Jinane Mounsef, and Lina Karam. Unconstrained ear recognition using deep neural networks. *IET Biometrics*, 7(3):207–214, 2018.
- 187. Ziga Emersic, Dejan Stepec, Vitomir Struc, and Peter Peer. Training convolutional neural networks with limited training data for ear recognition in the wild. In *International Conference on Automatic Face & Gesture Recognition*, pages 987–994. IEEE, 2017.
- 188. Žiga Emeršič, Nil Oleart Playà, Vitomir Štruc, and Peter Peer. Towards accessories-aware ear recognition. In 2018 IEEE International Work Conference on Bioinspired Intelligence (IWOBI), pages 1–8. IEEE, 2018.
- 189. Harsh Sinha, Raunak Manekar, Yash Sinha, and Pawan K Ajmera. Convolutional neural networkbased human identification using outer ear images. In Soft Computing for Problem Solving, pages 707–719. Springer, 2019.
- 190. Ibrahim Omara, Xiaohe Wu, Hongzhi Zhang, Yong Du, and Wangmeng Zuo. Learning pairwise svm on hierarchical deep features for ear recognition. *IET Biometrics*, 7(6):557–566, 2018.
- 191. Mohammad Haghighat, Mohamed Abdel-Mottaleb, and Wadee Alhalabi. Discriminant correlation analysis: Real-time feature level fusion for multimodal biometric recognition. *IEEE Transactions on Information Foren*sics and Security, 11(9):1984–1996, 2016.
- 192. Carl Brunner, Andreas Fischer, Klaus Luig, and Thorsten Thies. Pairwise support vector machines and their application to large scale problems. *Journal of Machine Learning Research*, 13(Aug):2279–2292, 2012.

- 193. Earnest E Hansley, Maurício Pamplona Segundo, and Sudeep Sarkar. Employing fusion of learned and handcrafted features for unconstrained ear recognition. *IET Biometrics*, 7(3):215–223, 2018.
- Clark D Shaver and John M Acken. A brief review of speaker recognition technology. 2016.
- 195. David B Yoffie, Liang Wu, Jodie Sweitzer, Denzil Eden, and Karan Ahuja. Voice war: Hey google vs. alexa vs. siri. 2018.
- 196. Imran Naseem, Roberto Togneri, and Mohammed Bennamoun. Sparse representation for speaker identification. In 2010 20th International Conference on Pattern Recognition, pages 4460–4463. IEEE, 2010.
- S. Furui. Speaker recognition. Scholarpedia, 3(4):3715, 2008. revision #64889.
- 198. Daniel Garcia-Romero, David Snyder, Gregory Sell, Daniel Povey, and Alan McCree. Speaker diarization using deep neural network embeddings. In *International Conference on Acoustics, Speech and Signal Processing*, pages 4930–4934. IEEE, 2017.
- 199. Alvin F Martin and Mark A Przybocki. The nist speaker recognition evaluations: 1996-2001. In 2001: A Speaker Odyssey-The Speaker Recognition Workshop, 2001.
- $200. \ \ {\rm The} \ 2010$ nist speaker recognition evaluation. 2010.
- $201. \ \ {\rm The} \ 2018$ nist speaker recognition evaluation. 2018.
- 202. The 2016 nist speaker recognition evaluation. 2016.
- 203. Mitchell McLaren, Luciana Ferrer, Diego Castan, and Aaron Lawson. The speakers in the wild (sitw) speaker recognition database. In *Interspeech*, pages 818–822, 2016.
- 204. Arsha Nagrani, Joon Son Chung, and Andrew Zisserman. Voxceleb: a large-scale speaker identification dataset. arXiv preprint arXiv:1706.08612, 2017.
- 205. Joon Son Chung, Arsha Nagrani, and Andrew Zisserman. Voxceleb2: Deep speaker recognition. arXiv preprint arXiv:1806.05622, 2018.
- 206. J Godfrey and E Holliman. Switchboard-1 release 2: Linguistic data consortium. SWITCHBOARD: A User's Manual, 1997.
- 207. Christopher Cieri, David Miller, and Kevin Walker. The fisher corpus: a resource for the next generations of speech-to-text. In *LREC*, volume 4, pages 69–71, 2004.
- 208. Vassil Panayotov, Guoguo Chen, Daniel Povey, and Sanjeev Khudanpur. Librispeech: an asr corpus based on public domain audio books. In 2015 IEEE International Conference on Acoustics, Speech and Signal Processing (ICASSP), pages 5206–5210. IEEE, 2015.
- Victor Zue, Stephanie Seneff, and James Glass. Speech database development at mit: Timit and beyond. Speech communication, 9(4):351–356, 1990.
- Mirco Ravanelli and Yoshua Bengio. Learning speaker representations with mutual information. arXiv preprint arXiv:1812.00271, 2018.
- 211. Najim Dehak, Patrick J Kenny, Réda Dehak, Pierre Dumouchel, and Pierre Ouellet. Front-end factor analysis for speaker verification. *IEEE Transactions on Audio*, *Speech, and Language Processing*, 19(4):788–798, 2010.
- 212. Yun Lei, Nicolas Scheffer, Luciana Ferrer, and Mitchell McLaren. A novel scheme for speaker recognition using a phonetically-aware deep neural network. In *International Conference on Acoustics, Speech and Signal Processing*, pages 1695–1699. IEEE, 2014.
- 213. Ehsan Variani, Xin Lei, Erik McDermott, Ignacio Lopez Moreno, and Javier Gonzalez-Dominguez. Deep neural networks for small footprint text-dependent speaker verification. In International Conference on Acoustics, Speech and Signal Processing (ICASSP). IEEE, 2014.

- 214. David Snyder, Daniel Garcia-Romero, Gregory Sell, Daniel Povey, and Sanjeev Khudanpur. X-vectors: Robust dnn embeddings for speaker recognition. In International Conference on Acoustics, Speech and Signal Processing. IEEE, 2018.
- 215. Georg Heigold, Ignacio Moreno, Samy Bengio, and Noam Shazeer. End-to-end text-dependent speaker verification. In International Conference on Acoustics, Speech and Signal Processing (ICASSP). IEEE, 2016.
- 216. Shi-Xiong Zhang, Zhuo Chen, Yong Zhao, Jinyu Li, and Yifan Gong. End-to-end attention based text-dependent speaker verification. In Spoken Language Technology Workshop (SLT), pages 171–178. IEEE, 2016.
- 217. Chunlei Zhang and Kazuhito Koishida. End-to-end text-independent speaker verification with triplet loss on short utterances. In *Interspeech*, 2017.
- 218. Li Wan, Quan Wang, Alan Papir, and Ignacio Lopez Moreno. Generalized end-to-end loss for speaker verification. In International Conference on Acoustics, Speech and Signal Processing. IEEE, 2018.
- Nam Le and Jean-Marc Odobez. Robust and discriminative speaker embedding via intra-class distance variance regularization. In *Interspeech*, pages 2257–2261, 2018.
- 220. Gautam Bhattacharya, Jahangir Alam, and Patrick Kenny. Deep speaker recognition: Modular or monolithic? Proc. Interspeech 2019, pages 1143–1147, 2019.
- 221. KR Radhika, MK Venkatesha, and GN Sekhar. An approach for on-line signature authentication using zernike moments. *Pattern Recognition Letters*, 32(5), 2011.
- 222. Amir Soleimani, Babak N Araabi, and Kazim Fouladi. Deep multitask metric learning for offline signature verification. *Pattern Recognition Letters*, 80:84–90, 2016.
- 223. Donato Impedovo and Giuseppe Pirlo. Automatic signature verification: The state of the art. *IEEE Transactions on Systems, Man, and Cybernetics, Part C (Applications and Reviews)*, 38(5):609–635, 2008.
- 224. Sargur Srihari, Aihua Xu, and Meenakshi Kalera. Learning strategies and classification methods for offline signature verification. In Workshop on Frontiers in Handwriting Recognition, pages 161–166. IEEE, 2004.
- 225. Icdar svc 2009. http://tc11.cvc.uab.es/datasets/ SigComp2009_1.
- 226. Dit-Yan Yeung, Hong Chang, Yimin Xiong, Susan George, Ramanujan Kashi, Takashi Matsumoto, and Gerhard Rigoll. Svc2004: First international signature verification competition. In *International conference on biometric authentication*, pages 16–22. Springer, 2004.
- 227. Francisco Vargas, M Ferrer, Carlos Travieso, and J Alonso. Off-line handwritten signature gpds-960 corpus. In International Conference on Document Analysis and Recognition, volume 2, pages 764–768. IEEE, 2007.
- 228. Bernardete Ribeiro, Ivo Gonçalves, Sérgio Santos, and Alexander Kovacec. Deep learning networks for off-line handwritten signature recognition. In *Iberoamerican Congress on Pattern Recognition*. Springer, 2011.
- 229. David H Ackley, Geoffrey E Hinton, and Terrence J Sejnowski. A learning algorithm for boltzmann machines. *Cognitive science*, 9(1):147–169, 1985.
- 230. Hannes Rantzsch, Haojin Yang, and Christoph Meinel. Signature embedding: Writer independent offline signature verification with deep metric learning. In *International symposium on visual computing*, 2016.
- 231. Zehua Zhang, Xiangqian Liu, and Yan Cui. Multi-phase offline signature verification system using deep convolutional generative adversarial networks. In 2016 9th international Symposium on Computational Intelligence and Design, volume 2, pages 103–107. IEEE, 2016.

- 232. Luiz G Hafemann, Robert Sabourin, and Luiz S Oliveira. Learning features for offline handwritten signature verification using deep convolutional neural networks. *Pattern Recognition*, 70:163–176, 2017.
- 233. Siyue Wang and Shijie Jia. Signature handwriting identification based on generative adversarial networks. In *Journal of Physics: Conference Series*, number 4, 2019.
- 234. Ruben Tolosana, Ruben Vera-Rodriguez, Julian Fierrez, and Javier Ortega-Garcia. Exploring recurrent neural networks for on-line handwritten signature biometrics. *IEEE Access*, 6:5128–5138, 2018.
- 235. Cheng Zhang, Wu Liu, Huadong Ma, and Huiyuan Fu. Siamese neural network based gait recognition for human identification. In *International Conference on Acoustics, Speech and Signal Processing.* IEEE, 2016.
- 236. Munif Alotaibi and Ausif Mahmood. Improved gait recognition based on specialized deep convolutional neural network. *Computer Vision and Image Understanding*, 164:103–110, 2017.
- 237. Thomas Wolf, Mohammadreza Babaee, and Gerhard Rigoll. Multi-view gait recognition using 3d convolutional neural networks. In *International Conference on Image Processing*, pages 4165–4169. IEEE, 2016.
- 238. Xin Chen, Jian Weng, Wei Lu, and Jiaming Xu. Multigait recognition based on attribute discovery. *IEEE* transactions on pattern analysis and machine intelligence, 40(7):1697–1710, 2017.
- 239. Casia gait database. http://www.cbsr.ia.ac.cn/ users/szheng/?page_id=71.
- 240. Shuai Zheng, Junge Zhang, Kaiqi Huang, Ran He, and Tieniu Tan. Robust view transformation model for gait recognition. In *International Conference on Image Processing.* IEEE, 2011.
- 241. Osaka gait database. http://www.am.sanken.osaka-u. ac.jp/BiometricDB/GaitTM.html.
- 242. Y. Makihara, H. Mannami, A. Tsuji, M.A. Hossain, K. Sugiura, A. Mori, and Y. Yagi. The ou-isir gait database comprising the treadmill dataset. *IPSJ Trans.* on Computer Vision and Applications, 4:53–62, 2012.
- 243. Haruyuki Iwama, Mayu Okumura, Yasushi Makihara, and Yasushi Yagi. The ou-isir gait database comprising the large population dataset and performance evaluation of gait recognition. *IEEE Transactions on Information Forensics and Security*, 7(5):1511–1521, 2012.
- 244. Ju Han and Bir Bhanu. Individual recognition using gait energy image. *IEEE transactions on pattern analysis* and machine intelligence, 28(2):316–322, 2005.
- 245. Francesco Battistone and Alfredo Petrosino. Tglstm: A time based graph deep learning approach to gait recognition. Pattern Recognition Letters, 126:132–138, 2019.
- 246. Qin Zou, Yanling Wang, Yi Zhao, Qian Wang, Chao Shen, and Qingquan Li. Deep learning based gait recognition using smartphones in the wild. arXiv preprint arXiv:1811.00338, 2018.
- 247. Dong Chen, Xudong Cao, Liwei Wang, Fang Wen, and Jian Sun. Bayesian face revisited: A joint formulation. In *European conference on computer vision*, pages 566– 579. Springer, 2012.
- 248. Thomas Berg and Peter N Belhumeur. Tom-vs-pete classifiers and identity-preserving alignment for face verification. In *BMVC*, volume 2, page 7. Citeseer, 2012.
- 249. Jiankang Deng, Yuxiang Zhou, and Stefanos Zafeiriou. Marginal loss for deep face recognition. In Proceedings of the IEEE Conference on Computer Vision and Pattern Recognition Workshops, pages 60–68, 2017.
- 250. Bhavesh Pandya, Georgina Cosma, Ali A Alani, Aboozar Taherkhani, Vinayak Bharadi, and

TM McGinnity. Fingerprint classification using a deep convolutional neural network. In 2018 4th International Conference on Information Management (ICIM), pages 86–91. IEEE, 2018.

- J Jenkin Winston and D Jude Hemanth. A comprehensive review on iris image-based biometric system. Soft Computing, 23(19):9361–9384, 2019.
- 252. Punam Kumari and KR Seeja. Periocular biometrics: A survey. Journal of King Saud University-Computer and Information Sciences, 2019.
- 253. RM Farouk. Iris recognition based on elastic graph matching and gabor wavelets. Computer Vision and Image Understanding, 115(8):1239–1244, 2011.
- 254. Yuniol Alvarez-Betancourt and Miguel Garcia-Silvente. A keypoints-based feature extraction method for iris recognition under variable image quality conditions. *Knowledge-Based Systems*, 92:169–182, 2016.
- 255. Zijing Zhao and Ajay Kumar. Accurate periocular recognition under less constrained environment using semantics-assisted convolutional neural network. *IEEE Transactions on Information Forensics and Security*, 12(5):1017–1030, 2016.
- 256. Imad Rida, Romain Herault, Gian Luca Marcialis, and Gilles Gasso. Palmprint recognition with an efficient data driven ensemble classifier. *Pattern Recognition Letters*, 126:21–30, 2019.
- 257. Xiangyu Xu, Nuoya Xu, Huijie Li, and Qi Zhu. Multispectral palmprint recognition with deep multi-view representation learning. In *International Conference* on Machine Learning and Intelligent Communications, pages 748–758. Springer, 2019.
- 258. Aurelia Michele, Vincent Colin, and Diaz D Santika. Mobilenet convolutional neural networks and support vector machines for palmprint recognition. *Proceedia Computer Science*, 157:110–117, 2019.
- 259. Amin Jalali, Rommohan Mallipeddi, and Minho Lee. Deformation invariant and contactless palmprint recognition using convolutional neural network. In Proceedings of the 3rd International Conference on Human-Agent Interaction, pages 209–212. ACM, 2015.
- 260. Liang Tian and Zhichun Mu. Ear recognition based on deep convolutional network. In International Congress on Image and Signal Processing, BioMedical Engineering and Informatics, pages 437–441. IEEE, 2016.
- David A Van Leeuwen and Niko Brümmer. An introduction to application-independent evaluation of speaker recognition systems. In *Speaker classification I*, pages 330–353. Springer, 2007.
- 262. Suwon Shon, Hao Tang, and James Glass. Frame-level speaker embeddings for text-independent speaker recognition and analysis of end-to-end model. In *Spoken Lan*guage Technology Workshop (SLT). IEEE, 2018.
- 263. Weicheng Cai, Jinkun Chen, and Ming Li. Exploring the encoding layer and loss function in end-toend speaker and language recognition system. arXiv preprint arXiv:1804.05160, 2018.
- 264. Koji Okabe, Takafumi Koshinaka, and Koichi Shinoda. Attentive statistics pooling for deep speaker embedding. arXiv preprint arXiv:1803.10963, 2018.
- 265. Mahdi Hajibabaei and Dengxin Dai. Unified hypersphere embedding for speaker recognition. arXiv preprint arXiv:1807.08312, 2018.
- 266. Weidi Xie, Arsha Nagrani, Joon Son Chung, and Andrew Zisserman. Utterance-level aggregation for speaker recognition in the wild. In ICASSP 2019-2019 IEEE International Conference on Acoustics, Speech and Signal Processing (ICASSP), pages 5791–5795. IEEE, 2019.

- 267. Luiz G Hafemann, Robert Sabourin, and Luiz S Oliveira. Writer-independent feature learning for offline signature verification using deep convolutional neural networks. In *International Joint Conference on Neural Networks*, pages 2576–2583. IEEE, 2016.
- Mustafa Berkay Yılmaz and Berrin Yanıkoğlu. Score level fusion of classifiers in off-line signature verification. *Information Fusion*, 32:109–119, 2016.
- 269. Victor LF Souza, Adriano LI Oliveira, and Robert Sabourin. A writer-independent approach for offline signature verification using deep convolutional neural networks features. In *Brazilian Conference on Intelligent Systems (BRACIS)*, pages 212–217. IEEE, 2018.
- 270. Kalaivani Sundararajan and Damon L Woodard. Deep learning for biometrics: a survey. ACM Computing Surveys (CSUR), 51(3):65, 2018.
- 271. Worapan Kusakunniran. Recognizing gaits on spatiotemporal feature domain. *IEEE Transactions on Infor*mation Forensics and Security, 9(9):1416–1423, 2014.
- 272. Worapan Kusakunniran, Qiang Wu, Jian Zhang, Hongdong Li, and Liang Wang. Recognizing gaits across views through correlated motion co-clustering. *IEEE Transactions on Image Processing*, 23(2):696–709, 2013.
- 273. Daigo Muramatsu, Yasushi Makihara, and Yasushi Yagi. View transformation model incorporating quality measures for cross-view gait recognition. *IEEE transactions on cybernetics*, 46(7):1602–1615, 2015.
- 274. Daigo Muramatsu, Yasushi Makihara, and Yasushi Yagi. Cross-view gait recognition by fusion of multiple transformation consistency measures. *IET Biometrics*, 4(2):62–73, 2015.
- 275. Chao Yan, Bailing Zhang, and Frans Coenen. Multiattributes gait identification by convolutional neural networks. In *International Congress on Image and Signal Processing (CISP)*, pages 642–647. IEEE, 2015.
- 276. Zifeng Wu, Yongzhen Huang, Liang Wang, Xiaogang Wang, and Tieniu Tan. A comprehensive study on cross-view gait based human identification with deep cnns. *IEEE transactions on pattern analysis and machine intelligence*, 39(2):209–226, 2016.
- 277. Chao Li, Xin Min, Shouqian Sun, Wenqian Lin, and Zhichuan Tang. Deepgait: a learning deep convolutional representation for view-invariant gait recognition using joint bayesian. *Applied Sciences*, 7(3):210, 2017.
- 278. Kohei Shiraga, Yasushi Makihara, Daigo Muramatsu, Tomio Echigo, and Yasushi Yagi. Geinet: View-invariant gait recognition using a convolutional neural network. In 2016 international conference on biometrics (ICB), pages 1–8. IEEE, 2016.
- 279. Longlong Jing and Yingli Tian. Self-supervised visual feature learning with deep neural networks: A survey. arXiv preprint arXiv:1902.06162, 2019.
- 280. Arun Ross and Anil K Jain. Multimodal biometrics: an overview. In 2004 12th European Signal Processing Conference, pages 1221–1224. IEEE, 2004.
- Arun Ross and Anil Jain. Information fusion in biometrics. Pattern recognition letters, 24(13):2115–2125, 2003.
- 282. Munawar Hayat, Mohammed Bennamoun, and Senjian An. Deep reconstruction models for image set classification. *IEEE transactions on pattern analysis and machine intelligence*, 37(4):713–727, 2014.