Richer priors for infinitely wide multi-layer perceptrons

Russell Tsuchida

School of Information Technology and Electrical Engineering The University of Queensland Brisbane, QLD 4072, Australia

Fred Roosta

FRED.ROOSTA@UQ.EDU.AU

S.TSUCHIDA@UQ.EDU.AU

School of Mathematics and Physics The University of Queensland Brisbane, QLD 4072, Australia

Marcus Gallagher

School of Information Technology and Electrical Engineering The University of Queensland Brisbane, QLD 4072, Australia MARCUSG@UQ.EDU.AU

Abstract

It is well-known that the distribution over functions induced through a zero-mean iid prior distribution over the parameters of a multi-layer perceptron (MLP) converges to a Gaussian process (GP), under mild conditions. We extend this result firstly to independent priors with general zero or non-zero means, and secondly to a family of partially exchangeable priors which generalise iid priors. We discuss how the second prior arises naturally when considering an equivalence class of functions in an MLP and through training processes such as stochastic gradient descent.

The model resulting from partially exchangeable priors is a GP, with an additional level of inference in the sense that the prior and posterior predictive distributions require marginalisation over hyperparameters. We derive the kernels of the limiting GP in deep MLPs, and show empirically that these kernels avoid certain pathologies present in previously studied priors. We empirically evaluate our claims of convergence by measuring the maximum mean discrepancy between finite width models and limiting models. We compare the performance of our new limiting model to some previously discussed models on synthetic regression problems. We observe increasing ill-conditioning of the marginal likelihood and hyper-posterior as the depth of the model increases, drawing parallels with finite width networks which require notoriously involved optimisation tricks¹.

Keywords: Neural Networks, Gaussian Processes, Bayesian Inference

1. Introduction

1.1 Notation

We begin by defining our main notation for the paper. Upper-case letters denote random variables. Random vectors and random matrices are boldface and boldface-with-overlines respectively. The first subscript extracts the row (element) of a matrix (vector). The second subscript extracts the column of a matrix. Parenthesised superscripts indicate the layer to which an object belongs. The number of neurons in layer l is denoted $n^{(l)}$, with $n^{(0)}$

^{1.} Code available at https://github.com/RussellTsuchida/RicherPriorsForMLPs.git

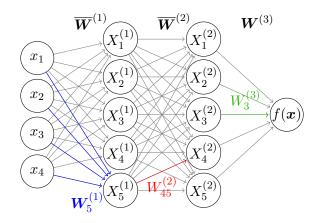


Figure 1: Example MLP showing notation.

referring to the input dimensionality. The activation function is denoted $\psi : \mathbb{R} \to \mathbb{R}$, with $\psi : \mathbb{R}^d \to \mathbb{R}^d$ representing ψ applied element-wise. Random activation signals in layer l for inputs \boldsymbol{x} are denoted $\boldsymbol{X}^{(l)}(\boldsymbol{x})$. Where unambiguous, we use the shorthand $\boldsymbol{X}^{(l)}$ and $\boldsymbol{X}^{(l)}$ to denote $\boldsymbol{X}^{(l)}(\boldsymbol{x})$ and $\boldsymbol{X}^{(l)}(\boldsymbol{x}')$. Subscripts on expectations \mathbb{E}_Q indicate that the expectation is to be taken over the distribution of the random element Q. The absence of subscripts on expectations indicates that the expectation is over the joint distribution of all random variables.

We will use several special functions throughout. $\Theta : \mathbb{R} \to \{0, 1/2, 1\}$, sgn : $\mathbb{R} \to \{-1, 1\}$ and erf : $\mathbb{R} \to [-1, 1]$ denote the Heaviside step, sign and error functions respectively. ϕ and Φ denote the PDFs and CDFs of the standard Gaussian random variable, and ϕ_2 and Φ_2 the bivariate counterparts.

1.2 Background

1.2.1 MLPs with 11d weights as GP priors

A classical result connecting GPs with MLPs is given by Neal (1995), which we briefly review here. Consider a 1-hidden layer MLP with one output², random input-to-hidden weights³ $\overline{W}^{(1)}$ containing iid entries, and random hidden-to-output weights $W^{(2)}$ with mean 0 and variance $\frac{1}{n^{(1)}}$. Furthermore, take $\overline{W}^{(1)}$ to be independent of $W^{(2)}$. The MLP defines the random function $f(\boldsymbol{x}) = W^{(2)} \cdot \psi(\overline{W}^{(1)}\boldsymbol{x})$. The distribution over the weights induces a distribution over functions f. The mean $\mathbb{E}[f(\boldsymbol{x})]$ is zero for all \boldsymbol{x} , since elements of $W^{(2)}$ have zero mean and are independent of $\overline{W}^{(1)}$. The covariance function is given by

$$k(\boldsymbol{x}, \boldsymbol{x'}) := \mathbb{E}[f(\boldsymbol{x})f(\boldsymbol{x'})] - \mathbb{E}[f(\boldsymbol{x})]\mathbb{E}[f(\boldsymbol{x'})]$$
$$= \mathbb{E}\Big[\psi(\boldsymbol{W}_1^{(1)} \cdot \boldsymbol{x})\psi(\boldsymbol{W}_1^{(1)} \cdot \boldsymbol{x'})\Big].$$
(1)

^{2.} This description may be extended to $n^{(2)}$ outputs, either by assuming independence between outputs, or through some more involved method (Rasmussen and Williams, 2006, p. 190).

^{3.} To simplify the exposition of existing work, we ignore biases. Biases are handled in §2.1.

$\psi(z)$	Name	Weight distribution	Source
$\phi(z)$	Error function	0-mean Gaussian	Williams (1997)
_5	Gaussian	0-mean Gaussian	Williams (1997)
$\operatorname{sgn}(z)$	Sign function	0-mean uniform	Le Roux and Bengio (2007)
$\Theta(z)z^n$	Step, $n = 0$	0-mean Gaussian	Sheppard (1899) ; O'Donnell (2014)
	ReLU, $n = 1$		Bibi et al. (2018)
	General n		Cho and Saul (2009)
$\Theta(z)z + a\Theta(-$	-z)z LReLU	0-mean Gaussian	Tsuchida et al. (2018)
$\sin(az)$ or \cos	s(az) Trigonometric	Gaussian	Pearce et al. (2019)

Table 1: Some known single-layer kernels of networks with given weight distributions and activation functions. The derivations of some of these kernels have motivations unrelated to our current focus.

As the output is a sum of independent random variables, the joint distribution of f over any finite collection of $\{x_i\}_{i=1}^N$ approaches a multivariate Gaussian as $n^{(1)} \to \infty$ due to the central limit theorem (CLT), assuming suitably well-behaved weight distributions and ψ . While the application of the CLT is not formally handled with respect to conditions on the weight distributions and activation functions in the original work (Neal, 1995), it has been applied more rigourously in recent work (Matthews et al., 2018; Yang, 2019b,a).

Following the usual presentation of GPs (Rasmussen and Williams, 2006), for any finite collection of N points $\overline{\mathbf{X}}^{(0)} \in \mathbb{R}^{N \times n^{(0)}}$,

$$\lim_{n^{(1)}\to\infty} \boldsymbol{f}(\overline{\boldsymbol{X}}^{(0)}) \sim \mathcal{N}(\boldsymbol{0}, K(\overline{\boldsymbol{X}}^{(0)}, \overline{\boldsymbol{X}}^{(0)})),$$
(2)

where $K(\overline{X}^{(0)}, \overline{X}^{(0)})$ denotes the matrix obtained by applying k to every tuple in $\overline{X}^{(0)}$. We are often interested in making predictions over new data \overline{X}_* given observations of training targets modelled by $\boldsymbol{y} = \lim_{n^{(1)}\to\infty} \boldsymbol{f}(\overline{X}^{(0)}) + \boldsymbol{Z}$, where \boldsymbol{Z} is isotropic Gaussian noise⁴ independent of \boldsymbol{f} with variance $s^2 \geq 0$. To do this, we use the posterior predictive distribution, obtained through conditioning. Letting $\boldsymbol{f}_* = \lim_{n^{(1)}\to\infty} \boldsymbol{f}(\overline{X}_*)$, the posterior predictive distribution is

$$\begin{aligned} \boldsymbol{f}_* | \overline{\boldsymbol{X}}_*, \overline{\boldsymbol{X}}^{(0)}, \boldsymbol{y} &\sim \mathcal{N} \left(\overline{\boldsymbol{f}}_*, \operatorname{cov}(\overline{\boldsymbol{f}}_*) \right), & \text{where} \\ \overline{\boldsymbol{f}}_* &= K(\overline{\boldsymbol{X}}_*, \overline{\boldsymbol{X}}^{(0)}) [K(\overline{\boldsymbol{X}}^{(0)}, \overline{\boldsymbol{X}}^{(0)}) + s^2 I]^{-1} \boldsymbol{y}, & \text{and} \\ \operatorname{cov}(\overline{\boldsymbol{f}}_*) &= K(\overline{\boldsymbol{X}}_*, \overline{\boldsymbol{X}}_*) - K(\overline{\boldsymbol{X}}_*, \overline{\boldsymbol{X}}^{(0)}) [K(\overline{\boldsymbol{X}}^{(0)}, \overline{\boldsymbol{X}}^{(0)}) + s^2 I]^{-1} K(\overline{\boldsymbol{X}}^{(0)}, \overline{\boldsymbol{X}}_*). \end{aligned}$$
(3)

The prior (2) and posterior predictive (3) are defined completely by the kernel (1), which in turn depends on the choice of activation function ψ and distribution over hidden weights. Closed form expressions for the kernel for some different choices of activation functions and weight distributions are known as described in Table 1.

^{4.} Non-trivial noise structures are also possible (Rasmussen and Williams, 2006, p. 191).

^{5.} This activation function is applied in Radial Basis Function networks, differing from our current setup in that the layer does not perform a matrix multiplication followed by a non-linearity. We include it here for completeness, although the setup is not directly comparable.

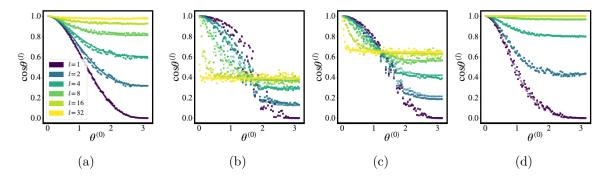


Figure 2: Theoretical and empirical normalised kernels of l layer MLPs with ReLU activations, 2 inputs, 3000 hidden units in each layer and independent Gaussian weights according to (9). Inputs are generated through mutual random rotations of $(1,0)^{\top}$ and $(\cos\theta^{(0)}, \sin\theta^{(0)})^{\top}$. Theoretical predictions are shown by the curve in (a), and \times in (b), (c), (d). Empirical samples are shown by •. Parameterisation according to (9): (a) $(\mu_{ij}^{(l)}, \sigma_{ij}^{(l)}) = (0, \sqrt{2})$, (b) $(\mu_{ij}^{(l)}, \sigma_{ij}^{(l)}) = (-2, \sqrt{2})$, (c) $(\mu_{ij}^{(l)}, \sigma_{ij}^{(l)}) = (-1, \sqrt{2})$, (d) $(\mu_{ij}^{(l)}, \sigma_{ij}^{(l)}) = (1, \sqrt{2})$. Note: In all but (a), the theoretical kernels are not functions of only $\theta^{(0)}$, but of \boldsymbol{x} and \boldsymbol{x}' . Plotting samples in this manner merely provides a useful visualisation, and in particular shows good agreement between asymptotic theory (\times) and finite width samples (•).

Recent extensions of the above discussion to deep models are discussed in concurrent work of Lee et al. (2018) and Matthews et al. (2018). Roughly, when the priors are iid with zero mean, the model still converges to a GP with a kernel in the final layer that may be defined recursively as a function of the kernel in the previous layer. This kernel may be evaluated exactly or numerically for specific choices of the activation function. Other network architectures have also been previously studied, namely convolutional architectures (Garriga-Alonso et al., 2018; Novak et al., 2019) and general compositions of recurrent, graph convolution, pooling, skip connection, attention and normalisation layers (Yang, 2019a,b).

The focus of our work is not to study the effect of the architecture on the kernel, but rather to study the effect of the parameter distributions on the kernel and more generally, the model.

1.2.2 A FIXED POINT IN DEEP MODELS WITH 0-MEAN IID WEIGHT PRIORS AND LRELU ACTIVATIONS

Taking an MLP with Leakly Rectified Linear Unit (LReLU) activations $\phi(z) = \max(az, z), a \in (-1, 1)$ and an independent Gaussian prior having mean 0 and variance $(\sigma^{(l)})^2/n^{(l-1)}$ for

each layer, the covariance in layer L can be found iteratively (Tsuchida et al., 2018):

$$k(\mathbf{x}, \mathbf{x'}) = c^2 \|\mathbf{x}\| \|\mathbf{x'}\| \cos \theta^{(L)},$$

$$\cos \theta^{(l)} = \frac{(1-a)^2}{\pi (1+a^2)} \left(\sin \theta^{(l-1)} + (\pi - \theta^{(l-1)}) \cos \theta^{(l-1)}\right) + \frac{2a}{1+a^2} \cos \theta^{(l-1)}, \quad 1 \le l \le L,$$

$$\cos \theta^{(0)} = \frac{\mathbf{x} \cdot \mathbf{x'}}{\|\mathbf{x}\| \|\mathbf{x'}\|},$$

(4)

where⁶ $c^2 = \frac{(1+a^2)^L}{n^{(0)}2^L} \prod_{l=1}^L (\sigma^{(l)})^2$. This kernel generalises the arc-cosine kernel of degree 1 (Cho and Saul, 2009) where a = 0. In both infinitely wide GPs (Daniely et al., 2016), and finitely wide MLPs (He et al., 2015), when a = 0 it is typical to set $(\sigma^{(l)})^2 = 2$ to ensure that c^2 is constant in L. More generally when $a \neq 0$, setting $(\sigma^{(l)})^2 = 2/(1+a^2)$ keeps c^2 constant in L (Tsuchida et al., 2018). Our analysis relates to the general LReLU $a \in (-1, 1)$, but for simplicity we restrict our illustrations and experiments to a = 0 throughout this paper.

The normalised kernel resulting from (4), shown in Figure 2(a) and depending only on $\theta^{(0)}$, reveals a potentially undesirable phenomenon arising from the use of 0-mean iid priors on the weights on an MLP. As the signal propagates through the layers, the covariance function approaches $c^2 ||\mathbf{x}|| ||\mathbf{x}'||$, gradually losing dependence on $\theta^{(0)}$. This means that function draws will look like constant multiples of $||\mathbf{x}||$ as L becomes large.

In Figure 3(a), we show a sample function draw from the limiting GP of an MLP over a 2 dimensional input, which looks like a constant multiple of $\|\mathbf{x}\|$. In Figure 3(f), we show 5 sample function draws from the limiting GP of an MLP over a 10 dimensional input. Since the covariance function becomes degenerate (corresponding to a *constant* covariance matrix) as the depth becomes large, the function draws are almost constant on the unit circle.

Another way to understand this phenomenon is as follows. We may bound the probability that two points of a single sample of a GP prior differ by more than an amount relative to the scale of the problem given by the hyperparameter c in (4). When the inputs have unit norms, the variance of $f(\mathbf{x}_1) - f(\mathbf{x}_2)$ is $2\sigma^2(1 - \cos\theta^{(L)})$. Chebyshev's inequality then gives

$$\mathbb{P}\left(\left|f(\boldsymbol{x}_1) - f(\boldsymbol{x}_2)\right| \ge \sqrt{2}\sigma k\sqrt{1 - \cos\theta^{(L)}}\right) \le \frac{1}{k^2}$$

for any real k > 0. As observed in Figure 2 (a), $\cos \theta^{(L)}$ approaches the fixed point of 1 as L increases. This has been proven by different authors in different contexts, notations and levels of generality (Poole et al., 2016; Tsuchida et al., 2018).

The observation that the covariance function associated with 0-mean iid weight priors exhibits this behaviour motivates research into an increased understanding of the effects of prior parameterisations on infinitely wide MLPs.

1.2.3 Convergence occurs under restrictive assumptions

The mathematical correspondance between MLPs and GPs may seem at odds with recently observed empirical performance. While GPs are mathematically elegant and principled,

^{6.} Note the reparameterisation of hyperparameters; the product of variances in each layer collapses into a single hyperparameter.

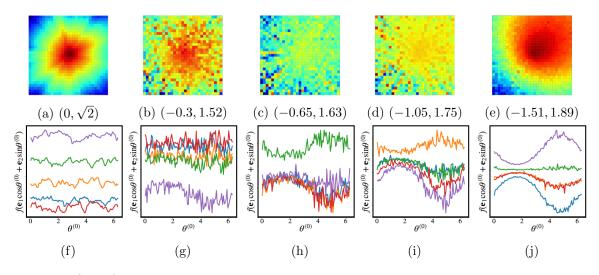


Figure 3: (a - e) 1 sample draw from the limiting GP of an MLP with random weights and 2 inputs, 64 hidden layers and one output. The subcaption shows the values of $(\mu_{ij}^{(l)}, \sigma_{ij}^{(l)})$ according to (9). (f - j) 5 sample draws from the limiting GP of the same MLP but with 10 inputs. In order to visualise the function, we choose two random orthogonal directions \mathbf{e}_1 and \mathbf{e}_2 , and then traverse the unit hypersphere on the circle defined by these two directions. The directions are generated through a QR decomposition of a matrix with iid standard Gaussian elements.

MLPs outperform them on many tasks. Furthermore, depth is commonly touted theoretically (Poole et al., 2016; Mhaskar et al., 2017) and empirically (Krizhevsky et al., 2012; Simonyan and Zisserman, 2014; Szegedy et al., 2015; He et al., 2016) as a means of increasing the expressivity and performance of neural networks. If deep MLPs perform so well, why do deep infinitely wide MLPs suffer from increasingly "simple" kernels?

These observations can be explained through the hugely restrictive prior that is used to guarantee convergence. There are two very obvious mathematical conveniences used in this prior: the scaling of the weights and the iid assumption. Relaxing these conveniences, a more interesting question is perhaps

"When do MLPs not converge to GPs, but still converge to something conceptually if not computationally tractable?"

Related questions have been posed by multiple authors (Neal, 1995; MacKay, 2003; Matthews et al., 2018; Chizat et al., 2019). We make two theoretical contributions in this direction.

1.3 Contributions

Firstly, we show that networks with non-zero mean iid weights can also converge to GPs. We analytically derive the kernels of deep models with non-zero mean iid weights. Theoretical and empirical normalised kernels of these networks are shown in Figure 2(b), (c), and (d). As observed in Figure 2(b), certain non-zero means can alleviate the pathological behaviour

in Figure 2(a). Sample function draws from the limiting GP of an MLP with non-zero means are shown in Figure 3. This first contribution is a pre-requisite for our more general second contribution.

Secondly, we relax the iid prior to a partially exchangeable prior which allows for dependence inside layers but not between layers. In this case, the network converges to a GP with an additional layer of inference; instead of taking a single set of kernel hyperparameters, the limiting model requires integration over a hyper-prior.

We provide empirical verification of our theoretical results and apply our limiting models to some benchmark problems. We compare the performance of models with zero-mean parameter priors, non-zero mean parameter priors, and marginalised hyper-priors.

2. Non-zero mean priors

We firstly evaluate the kernel (1) of a one hidden layer network with independent Gaussian parameters. Then we show convergence of deep networks with independent parameters to a GP, with a kernel defined iteratively.

2.1 Single-layer kernels

Suppose each row of the random weight matrix has the same distribution $(\boldsymbol{W}_{j_1}^{(1)} \stackrel{d}{=} \boldsymbol{W}_{j_2}^{(1)}$ $\forall j_1, j_2)$ and each bias has the same distribution. Without ambiguity, we temporarily supress the layer superscripts and node subscripts for readability (for example, $\boldsymbol{W}_j^{(1)}$ is the same as \boldsymbol{W}).

Let $\mathbf{Z}_W \sim \mathcal{N}(\mathbf{0}, I)$, $Z_b \sim \mathcal{N}(0, 1)$ and $\mathbf{Z} = (\mathbf{Z}_w^{\top}, Z_b)^{\top}$. Let $\mathbf{W} = \Sigma^{(1/2)} \mathbf{Z} + \boldsymbol{\mu}$, where $\Sigma^{(1/2)}$ is a diagonal matrix with non-negative entries σ_i . Let \mathbf{x}_1 and \mathbf{x}_2 be network inputs, and let $\hat{\mathbf{x}}_i = (\mathbf{x}_i^{\top}, 1)^{\top}$. This augmentation is performed to handle biases. Let $X = \psi(\mathbf{W} \cdot \hat{\mathbf{x}}_1)$ and $X' = \psi(\mathbf{W} \cdot \hat{\mathbf{x}}_2)$. Before tackling LReLU activations, we first evaluate the kernel for linear and absolute value activations.

2.1.1 LINEAR ACTIVATIONS

Let $\theta = \cos^{-1} \frac{\hat{\boldsymbol{x}}_1^\top \Sigma \hat{\boldsymbol{x}}_2}{\|\Sigma^{(1/2)} \hat{\boldsymbol{x}}_1\| \|\Sigma^{(1/2)} \hat{\boldsymbol{x}}_2\|}$ be the angle between $\hat{\boldsymbol{x}}_1$ and $\hat{\boldsymbol{x}}_2$ in space stretched by $\Sigma^{(1/2)}$. Taking ψ to be the identity, the kernel $\mathbb{E}[XX']$ is given by

$$\mathbb{E}\left[(\boldsymbol{Z} \cdot \boldsymbol{\Sigma}^{(1/2)} \hat{\mathbf{x}}_1) (\boldsymbol{Z} \cdot \boldsymbol{\Sigma}^{(1/2)} \hat{\mathbf{x}}_2) \right] + (\boldsymbol{\mu} \cdot \hat{\mathbf{x}}_1) (\boldsymbol{\mu} \cdot \hat{\mathbf{x}}_2) \\
= \|\boldsymbol{\Sigma}^{(1/2)} \hat{\mathbf{x}}_1\| \|\boldsymbol{\Sigma}^{(1/2)} \hat{\mathbf{x}}_2\| \mathbb{E}\left[Z_1 (Z_1 \cos \theta + Z_2 \sin \theta) \right] + (\boldsymbol{\mu} \cdot \hat{\mathbf{x}}_1) (\boldsymbol{\mu} \cdot \hat{\mathbf{x}}_2) \\
= \|\boldsymbol{\Sigma}^{(1/2)} \hat{\mathbf{x}}_1\| \|\boldsymbol{\Sigma}^{(1/2)} \hat{\mathbf{x}}_2\| \cos \theta + (\boldsymbol{\mu} \cdot \hat{\mathbf{x}}_1) (\boldsymbol{\mu} \cdot \hat{\mathbf{x}}_2).$$
(5)

In order to go from the first line to the second line, we use rotational-invariance of the standard Gaussian distribution. There exists an orthogonal matrix R such that $\Sigma^{(1/2)} \hat{\mathbf{x}}_1 = \|\Sigma^{(1/2)} \hat{\mathbf{x}}_1\| R(1,0,...0)^\top$ and $\Sigma^{(1/2)} \hat{\mathbf{x}}_2 = \|\Sigma^{(1/2)} \hat{\mathbf{x}}_1\| R(\cos\theta, \sin\theta, 0, ...0)^\top$. After using this representation, we replace $\mathbf{Z} \stackrel{d}{=} R\mathbf{Z}$ inside the expectation. Finally, the dot product is invariant to rotations by R. We will use this "rotation trick" again in this section.

2.1.2 Absolute value activations

The joint distribution of $(|\boldsymbol{W} \cdot \hat{\boldsymbol{x}}_1|, |\boldsymbol{W} \cdot \hat{\boldsymbol{x}}_2|)$ is described by a folded Gaussian distribution, for which much analysis exists (Kan and Robotti, 2017). In particular, the cross-moments can be stated in terms of Gaussian PDFs, CDFs and the error function.

Let $\Phi(\cdot)$ denote the CDF of a univariate Gaussian distribution having zero mean and unit variance. Let $\Phi_2(\cdot, \cdot; \rho)$ denote the CDF of a bivarate Gaussian distribution having zero mean components, unit variances, and covariances ρ . Let ϕ and ϕ_2 denote analogous PDFs. Then (Kan and Robotti, 2017)

$$\mathbb{E}|\boldsymbol{W}\cdot\hat{\boldsymbol{x}}_{1}||\boldsymbol{W}\cdot\hat{\boldsymbol{x}}_{2}| = \left(\tilde{\sigma}_{1}\tilde{\sigma}_{2}\tilde{\mu}_{1}\tilde{\mu}_{2} + \tilde{\sigma}_{1}\tilde{\sigma}_{2}\cos\theta\right)\left(4\Phi_{2}(\tilde{\mu}_{1},\tilde{\mu}_{2};\cos\theta) - 2\Phi(\tilde{\mu}_{1}) - 2\Phi(\tilde{\mu}_{2}) + 1\right) \\ + 2\tilde{\mu}_{1}\tilde{\sigma}_{1}\tilde{\sigma}_{2}\phi(\tilde{\mu}_{2})\operatorname{erf}\left(\frac{\tilde{\mu}_{1} - \cos\theta\tilde{\mu}_{2}}{\sqrt{2}\sin\theta}\right) \\ + 2\tilde{\mu}_{2}\tilde{\sigma}_{1}\tilde{\sigma}_{2}\phi(\tilde{\mu}_{1})\operatorname{erf}\left(\frac{\tilde{\mu}_{2} - \cos\theta\tilde{\mu}_{1}}{\sqrt{2}\sin\theta}\right) \\ + 4\tilde{\sigma}_{1}\tilde{\sigma}_{2}\sin^{2}\theta\phi_{2}(\tilde{\mu}_{1},\tilde{\mu}_{2};\cos\theta), \tag{6}$$

where $\tilde{\sigma}_i^2 = \|\Sigma^{(1/2)} \mathbf{x}_i\|^2$ and $\tilde{\mu}_i = \boldsymbol{\mu} \cdot \hat{\mathbf{x}}_i / \tilde{\sigma}_i$. It is now also convenient to state that

$$\mathbb{E}|\boldsymbol{W}\cdot\hat{\boldsymbol{x}}_i| = \tilde{\sigma}_i\tilde{\mu}_i \operatorname{erf}\left(\frac{\tilde{\mu}_i}{\sqrt{2}}\right) + 2\tilde{\sigma}_i\phi(\tilde{\mu}_i),\tag{7}$$

which will be used in the evaluation of integrals to follow.

2.1.3 LRELU ACTIVATIONS

Let $\psi(z) = \max(az, z) = \frac{1}{2}((1+a)z + (1-a)|z|)$. The LReLU activation enjoys the absolute homogeneity property, that for all $s \in \mathbb{R}$,

$$\psi(|s|z) = |s|\psi(z),\tag{8}$$

which will be referred to throughout this paper. We would like to evaluate the kernel

$$\frac{1}{4}\mathbb{E}\left[(1+a)^2(\boldsymbol{W}\cdot\hat{\boldsymbol{x}}_1)(\boldsymbol{W}\cdot\hat{\boldsymbol{x}}_2) + (1-a^2)(\boldsymbol{W}\cdot\hat{\boldsymbol{x}}_1)|\boldsymbol{W}\cdot\hat{\boldsymbol{x}}_2| + (1-a^2)(\boldsymbol{W}\cdot\hat{\boldsymbol{x}}_2)|\boldsymbol{W}\cdot\hat{\boldsymbol{x}}_1| + (1-a)^2|\boldsymbol{W}\cdot\hat{\boldsymbol{x}}_1||\boldsymbol{W}\cdot\hat{\boldsymbol{x}}_2|\right].$$

The first and last terms are multiples of kernels (5) and (6) with linear and absolute value activations. The remaining terms are now considered. By symmetry, we need only evaluate one of them since the other just involves a permutation of the subscripts. Using the "rotation trick", $\mathbb{E}[(\boldsymbol{W} \cdot \hat{\boldsymbol{x}}_1) | \boldsymbol{W} \cdot \hat{\boldsymbol{x}}_2 |]$ is

$$\mathbb{E}\left[\left(Z_{1}\cos\theta + Z_{2}\sin\theta + \tilde{\mu}_{1}\right)\Big|Z_{1} + \tilde{\mu}_{2}\Big|\right]\tilde{\sigma}_{1}\tilde{\sigma}_{2}$$
$$= \left(\cos\theta\mathbb{E}\left[|Z_{1} + \tilde{\mu}_{2}|(Z_{1} + \tilde{\mu}_{2})\right] - \cos\theta\tilde{\mu}_{2}\mathbb{E}\big|Z_{1} + \tilde{\mu}_{2}\big| + \tilde{\mu}_{1}\mathbb{E}\big|Z_{1} + \tilde{\mu}_{2}\big|\right)\tilde{\sigma}_{1}\tilde{\sigma}_{2}.$$

The second two terms are readily evaluated using the mean of the folded Gaussian distribution (7). For the first term, let sgn denote the function assigning -1 to negative values, 0 to 0, and 1 to positive values. Let Θ denote the Heaviside step function. Θ and sgn are related through $\operatorname{sgn}(z) = 2(\Theta(z) - 0.5)$. The expectation in the first term may be written as

$$\mathbb{E} [|Z_1 + \tilde{\mu}_2|(Z_1 + \tilde{\mu}_2)] = \mathbb{E} [\operatorname{sgn}(Z_1 + \tilde{\mu}_2)(Z_1 + \tilde{\mu}_2)^2] = 2\mathbb{E} [\Theta(Z_1 + \tilde{\mu}_2)(Z_1 + \tilde{\mu}_2)^2] - \mathbb{E} [(Z_1 + \tilde{\mu}_2)^2]$$

The second term is simply $1 + \tilde{\mu}_2^2$. Let $Q = Z_1 + \tilde{\mu}_2$. The expectation in the first term is given by

$$\mathbb{E}\left[\Theta(Q)Q^2\right] = \mathbb{E}\left[Q^2 \mid Q > 0\right]\mathbb{P}(Q > 0)$$
$$= \mathbb{E}\left[Q^2 \mid Q > 0\right]\left(1 - \Phi\left(\frac{-\tilde{\mu}_2}{1}\right)\right)$$
$$= (1 + \tilde{\mu}_2^2)\left(1 - \Phi\left(-\tilde{\mu}_2\right)\right) + \tilde{\mu}_2\phi\left(-\tilde{\mu}_2\right).$$

We may now assemble the expressions to arrive at the kernel for the LReLU activation. We do not assemble the kernel here (due to it not being very insightful), but do provide a software implementation⁷ in the Python library GPy (2012). Evaluation of the kernel involves the bivariate Gaussian CDF, which is currently not efficiently vectorised in Python. Therefore, we use the FORTRAN routines of Genz (2004) packaged into a Python module using f2py (Peterson, 2009).

2.2 Deep networks converge to GPs

Analytical justification for convergence to a GP follows the same arguments as in the work of previous authors (Lee et al., 2018; Matthews et al., 2018), with two small modifications. Firstly, in our setup each column of the weight matrix is allowed to have a different mean and the diagonal covariance matrix has distinct entries. Secondly, in addition to requiring the variance of the weights to scale like $\frac{1}{n^{(l-1)}}$, we also require the means of the weights to scale like $\frac{1}{n^{(l-1)}}$. Formally,

$$W_{ji}^{(l)} = \frac{1}{\sqrt{n^{(l-1)}}} \Big(\sigma_i^{(l)} Z_{ji}^{(l)} + \frac{\mu_i^{(l)}}{\sqrt{n^{(l-1)}}} \Big), \tag{9}$$

where each $Z_{ji}^{(l)}$ is a standard Gaussian, independent from one another. In order to simplify notation and conceptualisation, we will ignore biases for the remainder of the paper (i.e. we set all biases to 0). In future work, biases may be handled in the same manner as in §2.1, by appropriately augmenting the weight and input vectors.

We take the width of each layer to infinity, starting with the first layer and then continuing in order with subsequent layers. Under this scheme, it is reasonable to expect that the

^{7.} https://github.com/RussellTsuchida/RicherPriorsForMLPs.git

contributions of the deterministic mean components in the pre-activations converge by a law of large numbers (LLN), and the random components converge by a central limit theorem (CLT). Mirroring Lee et al. (2018), we make the following non-rigourous assumption.

Assumption 1 Throughout this paper, we assume sufficiently well-behaved inputs \mathbf{x} and transformations such that a CLT and LLN applies to networks with independent (but not identically distributed) parameters. Specifically,

$$\frac{1}{n^{(l-1)}} \sum_{i=1}^{n^{(l-1)}} \mu_i^{(l)} X_i^{(l-1)} - \frac{1}{n^{(l-1)}} \sum_{i=1}^{n^{(l-1)}} \mu_i^{(l)} \mathbb{E}[X_i^{(l-1)}] \xrightarrow{a.s.} 0$$

for every l, and the joint distribution of

$$\left(\sum_{i=1}^{n^{(l-1)}} W_{ji}^{(l)} X_i^{(l-1)}(\mathbf{x}_1), \dots, \sum_{i=1}^{n^{(l-1)}} W_{ji}^{(l)} X_i^{(l-1)}(\mathbf{x}_k)\right)_{j=1}^{n^{(l)}}$$

converges to a multivariate Gaussian for every finite collection of k points $(\mathbf{x}_1, ..., \mathbf{x}_k)$ and layer $2 \leq l \leq L$.

While we do not claim mathematical rigour in applying this assumption, we do believe this is a mild assumption since LLNs and CLTs apply to such scaled and centered independent (but not necessarily identically distributed) random variables whose moments are wellbehaved. The CLT assumption is handled rigourously by Matthews et al. (2018) in the case of independent *and* identically distributed parameters. We provide empirical results in agreement with this assumption in section § 5.2.

2.2.1 Joint distribution of $\mathbf{X}^{(l)}$

We now show by mathematical induction that the activation signals in the hidden layers are asymptotically jointly independent as the number of the neurons in the previous layer approaches infinity.

Inductive basis: It is clear that $X^{(1)}$ contains jointly independent elements, since the network input is deterministic and the first layer weights contain independent rows. Inductive Hypothesis: Suppose the activations $X^{(l-1)}$ in layer l-1 are jointly independent. Inductive step: The asymptotic distribution of pre-activations $\overline{W}^{(l)}X^{(l-1)}$ is jointly Gaussian by Assumption 1. Furthermore, each element is asymptotically uncorrelated, since

$$\begin{split} & \mathbb{E}\Big[\lim(\boldsymbol{W}_{1}^{(l)}\cdot\mathbf{X}^{(l-1)})(\boldsymbol{W}_{2}^{(l)}\cdot\mathbf{X}^{(l-1)})\Big] \\ &= \mathbb{E}\Big[\lim\Big(\frac{\sum_{i}\mu_{i}^{(l)}X_{i}^{(l-1)}}{n^{(l-1)}}\Big)\Big(\frac{\sum_{j}\mu_{j}^{(l)}X_{j}^{(l-1)}1}{n^{(l-1)}}\Big)\Big] \\ &= \lim\Big(\frac{\sum_{i}\mu_{i}^{(l)}\mathbb{E}[X_{i}^{(l-1)}]}{n^{(l-1)}}\Big)\Big(\frac{\sum_{j}\mu_{j}^{(l)}\mathbb{E}[X_{j}^{(l-1)}]}{n^{(l-1)}}\Big) \\ &= \mathbb{E}\Big[\lim(\boldsymbol{W}_{1}^{(l)}\cdot\mathbf{X}^{(l-1)})\Big]\mathbb{E}\Big[\lim(\boldsymbol{W}_{2}^{(l)}\cdot\mathbf{X}^{(l-1)})\Big] \end{split}$$

and therefore independent. Therefore, $\mathbf{X}^{(l)} = \boldsymbol{\psi}(\overline{\mathbf{W}}^{(l)}\mathbf{X}^{(l-1)})$ contains asymptotically jointly independent elements.

2.2.2 Limiting conditional joint distribution of output

By Assumption 1, the conditional distribution of the output at any finite collection of inputs is Gaussian, and therefore the distribution of the functions at any finite number of points is governed by a GP.

2.3 Kernels of deep networks

The kernel in layer l is given by

$$\mathbb{E}\Big[\lim_{n^{(l-1)}\to\infty}\psi(\boldsymbol{W}_{1}^{(l)}\cdot\boldsymbol{X}^{(l-1)})\psi(\boldsymbol{W}_{1}^{(l)}\cdot\boldsymbol{X}^{\prime(l-1)})\Big]$$
$$=\mathbb{E}\Big[\psi\Big(V_{1}+\mu_{av}^{(l)}\mathbb{E}\big[X_{1}^{(l-1)}\big]\Big)\psi\Big(V_{2}+\mu_{av}^{(l)}\mathbb{E}\big[X_{1}^{\prime(l-1)}\big]\Big)\Big],\tag{10}$$

where $\mu_{av}^{(l)} = \lim_{n^{(l-1)} \to \infty} \frac{1}{n^{(l-1)}} \sum_{i=1}^{n^{(l-1)}} \mu_i^{(l)}$ and $(V_1, V_2)^{\top} = \mathbf{V}$ is a bivarate Gaussian. The covariance between V_1 and V_2 is

$$(\sigma_{av}^{(l)})^2 \mathbb{E}\Big[\lim_{n^{(l-2)} \to \infty} \psi(\boldsymbol{W}_1^{(l-1)} \cdot \boldsymbol{X}^{(l-2)}) \psi(\boldsymbol{W}_1^{(l-1)} \cdot \boldsymbol{X}'^{(l-2)})\Big],$$

where $(\sigma_{av}^{(l)})^2 = \lim_{n^{(l-1)} \to \infty} \frac{1}{n^{(l-1)}} \sum_{i=1}^{n^{(l-1)}} (\sigma_i^{(l)})^2$. This covariance is a multiple of the kernel in layer l-1. The variance of V_1 is the same as the covariance except X is replaced with X'. Similarly, the variance of V_2 is obtained by performing the reverse replacement. This completely characterises the distribution of V. Thus the kernel in layer l is an expectation involving a zero-mean bivariate Gaussian, with a covariance matrix described by the kernel in the previous layer.

Given $\mu_{av}^{(l)}$ and $\sigma_{av}^{(l)}$, one may obtain an iterative expression for the kernel in layer l (10), as in previous works. Unlike previous works, the iterative function depends not only on the kernel in layer l-1, but also on the first order terms $\mathbb{E}[X_1^{(l-1)}]$ and $\mathbb{E}[X_1'^{(l-1)}]$. Slightly extending the notation of Lee et al. (2018), there is a deterministic function F_{ψ} depending on the non-linearity ψ and weight variances and means in layer l such that

$$k_{\mathbf{x},\mathbf{x}'}^{(l)} = F_{\psi} \Big(k_{\mathbf{x},\mathbf{x}'}^{(l-1)}, k_{\mathbf{x},\mathbf{x}}^{(l-1)}, k_{\mathbf{x}',\mathbf{x}'}^{(l-1)}, m_{\mathbf{x}}^{(l-1)}, m_{\mathbf{x}'}^{(l-1)} \Big),$$
(11)

where $m_{\mathbf{x}}^{(l-1)} = \mathbb{E}[X_1^{(l-1)}]$ is the "mean" in layer l-1. We derived $F_{\psi}^{(l)}$ exactly in the case where ψ is the LReLU activation in § 2.1.

3. Exchangeable priors

In this section, we construct our generalised prior as a natural prior arising from the permutation symmetry in MLPs. Firstly, we review the notion of exchangeability.

3.1 Exchangeability

Recall that a sequence of random variables \boldsymbol{Q} is exchangeable if $(Q_i)_i \stackrel{d}{=} (Q_{\pi(i)})_i$ for all finite permutations π . That is, the joint distribution of Q is invariant to finitely many permutations in the indices. A generalisation of this definition to matrices \overline{Q} called rowcolumn exchangeability (RCE) is that $(Q_{ji})_{ji} \stackrel{d}{=} (Q_{\pi_1(j)\pi_2(i)})_{ji}$ for all finite permutations π_1 and π_2 .

Exchangeability generalises independence of identically distributed random variables, and the connection of these two symmetries is most elegantly described by de Finetti's theorem. De Finetti's theorem characterises the joint distribution finite subsequences of infinite exchangeable sequences as conditionally iid. De Finetti's theorem may be stated in different forms, either representing the distribution or the random variable directly. We will make use of de Finetti's theorem for RCE matrices, which says that the matrix elements are conditionally independent (but not identically distributed). Further generalisations to n-dimensional arrays are also available (Kallenberg, 2006).

Theorem 2 (Aldous, 1981) An infinite array $\overline{Q} = (Q_{ji})_{ji}$ is RCE if and only if there exists a measurable function F such that $(Q_{ji})_{ji} \stackrel{d}{=} (F(A, B_j, C_i, D_{ji}))_{ji}$, where A, B, C, and \overline{D} are mutually iid uniform on [0, 1].

We may trivially write the theorem in terms of random variables that are mutually iid uniform on $[-\sqrt{3}, \sqrt{3}]$ (having 0 mean and unit variance). For the remainder of the paper, we will assume that A, B, C, and \overline{D} are mutually iid uniform on $[-\sqrt{3}, \sqrt{3}]$

3.2 Motivating the prior

We replace the iid weight prior distribution with a partly factorised prior of the form

$$p(\overline{\boldsymbol{W}}^{(1)},...,\overline{\boldsymbol{W}}^{(L)}) = p(\overline{\boldsymbol{W}}^{(1)})p(\overline{\boldsymbol{W}}^{(L)})\prod_{l=2}^{L-1}p(\overline{\boldsymbol{W}}^{(l)}), \qquad (12)$$

allowing dependence of weights within layers in layers 2 to L - 1. We use independent Gaussian priors $\mathcal{N}(\mathbf{0}, \Sigma^{(1)}/n^{(0)})$ and $\mathcal{N}(\mathbf{0}, \Sigma^{(L)}/n^{(L-1)})$ for layers 1 and L. For the marginals $p(\overline{\mathbf{W}}^{(l)}), 2 \leq l \leq L - 1$, we use appropriate centred and scaled RCE priors. The use of such a prior can be justified from two separate viewpoints.

1. The distribution over functions is invariant to permutations of the rows and columns of the weights of the MLP. Notationally, for all permutation matrices $P^{(l)}$

$$\overline{\boldsymbol{W}}^{(L)}...\psi\big(\overline{\boldsymbol{W}}^{(2)}\psi(\overline{\boldsymbol{W}}^{(1)}\mathbf{x})\big) = \overline{\boldsymbol{W}}^{(L)}\big(P^{(L-1)}\big)^T...\psi\big(P^{(2)}\overline{\boldsymbol{W}}^{(2)}\big(P^{(1)}\big)^T\psi(P^{(1)}\overline{\boldsymbol{W}}^{(1)}\mathbf{x})\big).$$

We therefore constrain constant distributions inside weight equivalence classes without imposing any constraint on the function distribution:

$$p(\overline{\boldsymbol{W}}^{(1)},...,\overline{\boldsymbol{W}}^{(L)}) = p\Big(P^{(1)}\overline{\boldsymbol{W}}^{(1)}, P^{(2)}\overline{\boldsymbol{W}}^{(2)}(P^{(1)})^{T}, P^{(3)}\overline{\boldsymbol{W}}^{(3)}(P^{(2)})^{T},...,\overline{\boldsymbol{W}}^{(L)}(P^{(L-1)})^{T}\Big).$$

Under the independence assumption (12), this implies that for $2 \leq l \leq L-1$ each $\overline{\boldsymbol{W}}^{(l)}$ is RCE, since marginalising gives $p(\overline{\boldsymbol{W}}^{(l)}) = p(P^{(l)}\overline{\boldsymbol{W}}^{(l)}(P^{(l-1)})^T)$.

2. Recent work has shown that the hidden layer weight matrices of MLPs trained with a family of optimisers (including SGD and Adam) enjoy the RCE symmetry (Tsuchida et al., 2019). Using this fact, Tsuchida et al. (2019) study (1) for trained networks, finding closed form expressions as the input dimensionality goes to infinity for specific cases. To sample from such a prior is to sample from the distribution of solutions found by an optimiser after random initialisation, which intuitively corresponds to an informative prior.

3.3 Centring and scaling

We consider an MLP with an infinite number of neurons in every hidden layer, $n^{(0)}$ inputs and 1 output. In the hidden layers, we set the weights that are not in the upper-left $n^{(l)} \times n^{(l-1)}$ submatrix to zero. We consider a conditional distribution of functions represented by the MLP in the ordered sequence of limits $n^{(L-1)} \to \infty, ..., n^{(1)} \to \infty$ (from right to left). The internal layers have activations ψ and the final layer has a linear activation.

Motivated by Theorem 2, we employ the centred and scaled scheme

$$\left(W_{ji}^{(l)}\right)_{ji} \stackrel{d}{=} \frac{1}{\sqrt{n^{(l-1)}}} \left(F_{ji}^{(l)} - \mathbb{E}_{D_{ji}^{(l)}}\left[F_{ji}^{(l)}\right] \left(1 - \frac{1}{\sqrt{n^{(l-1)}}}\right)\right)_{ji}$$
(13)

with the short-hand $F_{ji}^{(l)} = F^{(l)}(A^{(l)}, B_j^{(l)}, C_i^{(l)}, D_{ji}^{(l)})$. Note that the conditional expectation of $W_{ji}^{(l)}$ given $A^{(l)}$, $B^{(l)}$ and $C^{(l)}$ is $\mathbb{E}_{D_{ji}}[F_{ji}^{(l)}]/n^{(l-1)}$, analogous to the iid case (9). The scaling allows for applications of the CLT, and the centring allows for applications of the LLN.

We will denote $\mu_{ji}^{(l)} = \mathbb{E}_{D_{ji}} [F_{ji}^{(l)}], \mu_j^{(l)}$ the vector whose *i*th entry is $\mu_{ji}^{(l)}$, and the diagonal matrix $\Sigma_j^{(l)} = \mathbb{E}_{D_{ji}} [(F_j^{(l)} - \mu_j^{(l)}) (F_j^{(l)} - \mu_j^{(l)})^T]$ with *i*th diagonal entry $(\sigma_{ji}^{(l)})^2$. We will also use the centred and scaled random variable $Z_{ji}^{(l)} = (F_{ji}^{(l)} - \mu_{ji}^{(l)}) \sigma_{ji}^{(l)}$. This leads to the more compact representation

$$\left(W_{ji}^{(l)}\right)_{ji} \stackrel{d}{=} \frac{1}{\sqrt{n^{(l-1)}}} \left(\sigma_{ji}^{(l)} Z_{ji}^{(l)} + \frac{\mu_{ji}^{(l)}}{\sqrt{n^{(l-1)}}}\right)_{ji},\tag{14}$$

which is notationally similar to the iid prior (9). The representation (14) implies that all weights are conditionally independent (but not identically distributed) given the collection of abstract random elements

$$\boldsymbol{U} := (A^{(2)}, \boldsymbol{B}^{(2)}, \boldsymbol{C}^{(2)}, ..., A^{(L-1)}, \boldsymbol{B}^{(L-1)}, \boldsymbol{C}^{(L-1)}).$$

It is convenient to now also define

$$\boldsymbol{U}^{\mathsf{c}} = \left(\overline{\boldsymbol{W}}^{(1)}, \overline{\boldsymbol{D}}^{(2)}, ..., \overline{\boldsymbol{D}}^{(L-1)}, \boldsymbol{W}^{(L)} \right),$$

i.e. U^{c} is the collection of random variables that are not part of U.

After conditioning on U, the only difference between the present and the independent case (9) is that the means and variances vary not only in the columns *i*, but also in the rows *j*. This does not pose a problem in terms of showing convergence to a GP, but does make it difficult to evaluate the kernel of the network analytically. In order to handle this issue, we will later restrict our attention to a large subset of all possible $F^{(l)}$'s.

3.4 Convergence of conditional distribution to a GP

We firstly consider the conditional distribution of functions given U in the infinite width limit.

3.4.1 Limiting conditional joint distribution of $\mathbf{X}^{(l)}$

Inductive basis: It is clear that $X^{(1)}$ are conditionally jointly independent given U (since in the first layer we retained an independent Gaussian prior). Inductive Hypothesis: Suppose the activations $X^{(l-1)}$ in layer l-1 are conditionally jointly independent given U. Inductive step: The asymptotic conditional distribution of pre-activations $\overline{W}^{(l)}X^{(l-1)}$ given U is jointly Gaussian by Assumption 1. Additionally, each element is conditionally asymptotically uncorrelated, since

$$\mathbb{E}_{U^{c}} \left[\lim(\boldsymbol{W}_{1}^{(l)} \cdot \mathbf{X}^{(l-1)}) (\boldsymbol{W}_{2}^{(l)} \cdot \mathbf{X}^{(l-1)}) \right]$$

$$= \mathbb{E}_{U^{c}} \left[\lim\left(\frac{\sum_{i} \mu_{1i}^{(l)} X_{i}^{(l-1)}}{n^{(l-1)}}\right) \left(\frac{\sum_{j} \mu_{2j}^{(l)} X_{j}^{(l-1)}}{n^{(l-1)}}\right) \right]$$

$$= \mathbb{E}_{U^{c}} \left[\lim\frac{\sum_{i} \mu_{1i}^{(l)} X_{i}^{(l-1)}}{n^{(l-1)}} \right] \mathbb{E}_{U^{c}} \left[\lim\frac{\sum_{j} \mu_{2j}^{(l)} X_{j}^{(l-1)}}{n^{(l-1)}} \right]$$

$$= \mathbb{E}_{U^{c}} \left[\lim(\boldsymbol{W}_{1}^{(l)} \cdot \mathbf{X}^{(l-1)}) \right] \mathbb{E}_{U^{c}} \left[\lim(\boldsymbol{W}_{2}^{(l)} \cdot \mathbf{X}^{(l-1)}) \right]$$

and therefore independent. In order to go from the second to the third line, we used the fact that the integrands are conditionally deterministic given U, so the expectation factors. Therefore, $X^{(l)} = \psi(\overline{W}^{(l)}X^{(l-1)})$ is conditionally jointly independent given U.

3.4.2 Limiting conditional joint distribution of output

By Assumption 1, the conditional distribution of the output at any finite collection of inputs is Gaussian, and therefore the distribution in function space is governed by a GP.

3.5 Kernels of deep networks

The kernel in layer l is given by

$$\begin{split} &\lim_{n^{(l)}\to\infty}\frac{1}{n^{(l)}}\sum_{j=1}^{n^{(l)}}\mathbb{E}_{\boldsymbol{U}^{\mathsf{c}}}\Big[\lim_{n^{(l-1)}\to\infty}\psi(\boldsymbol{W}_{j}^{(l)}\cdot\boldsymbol{X}^{(l-1)})\psi(\boldsymbol{W}_{j}^{(l)}\cdot\boldsymbol{X}'^{(l-1)})\Big] \\ &=\mathbb{E}_{B_{1}^{(l)},\boldsymbol{U}^{\mathsf{c}}}\Big[\lim_{n^{(l-1)}\to\infty}\psi(\boldsymbol{W}_{1}^{(l)}\cdot\boldsymbol{X}^{(l-1)})\psi(\boldsymbol{W}_{1}^{(l)}\cdot\boldsymbol{X}'^{(l-1)})\Big]. \end{split}$$

The deterministic component of $\boldsymbol{W}_1^{(l)} \cdot \boldsymbol{X}^{(l-1)}$ due to the mean is almost surely

$$\lim_{n^{(l-1)} \to \infty} \frac{1}{n^{(l-1)}} \sum_{i=1}^{n^{(l-1)}} \mu_{1i}^{(l)} X_i^{(l-1)}$$

$$= \mathbb{E}_{C_1^{(l)}, B_1^{(l-1)}, U^c} [\mu_{11}^{(l)} X_1^{(l-1)}]$$

$$= \mathbb{E}_{C_1^{(l)}} [\mu_{11}^{(l)}] \mathbb{E}_{B_1^{(l-1)}, U^c} [X_1^{(l-1)}]$$
(15)

by Assumption 1. The random component $\mathbf{V} = (V_1, V_2)^{\top}$ is a 0-mean bivarate Gaussian. The conditional covariance between V_1 and V_2 is

$$\lim_{n^{(l-1)}\to\infty} \frac{1}{n^{(l-1)}} \sum_{i=1}^{n^{(l-1)}} (\sigma_{1i}^{(l)})^2 \mathbb{E}_{U^c} \Big[\lim_{n^{(l-2)}\to\infty} \psi(\boldsymbol{W}_i^{(l-1)} \cdot \boldsymbol{X}^{(l-2)}) \psi(\boldsymbol{W}_i^{(l-1)} \cdot \boldsymbol{X}^{\prime(l-2)}) \Big] \\
= \mathbb{E}_{C_1^{(l)}} \Big[(\sigma_{11}^{(l)})^2 \Big] \mathbb{E}_{B_1^{(l-1)}, \boldsymbol{U^c}} \Big[\lim_{n^{(l-2)}\to\infty} \psi(\boldsymbol{W}_1^{(l-1)} \cdot \boldsymbol{X}^{\prime(l-2)}) \psi(\boldsymbol{W}_1^{(l-1)} \cdot \boldsymbol{X}^{\prime(l-2)}) \Big], \quad (16)$$

which is the kernel in layer l-1 with an additional factor. The variance of V_1 is the same as the covariance except X is replaced with X'. Similarly, the variance of V_2 is obtained by performing the reverse replacement. This completely characterises the distribution of V.

Unfortunately, evaluating the kernel in the same manner as § 2.1 is made difficult by the fact that we are now required to marginalise out $B_1^{(l-1)}$ in the second and first order terms (15) and (16). We could approximate the integration using Monte Carlo methods, but for this present study we instead prefer to make a simplifying assumption. In order to make this integration tractable, we further restrict our attention to a subclass of F's for which dependence on B may be factored out in the following sense.

Assumption 3 For all l, there exist some $G^{(l)} : \mathbb{R} \to \mathbb{R}$ and $H^{(l)} : \mathbb{R}^3 \to \mathbb{R}$ such that

$$F^{(l)}(A, B, C, D) = G^{(l)}(B) H^{(l)}(A, C, D).$$

By absolute homogeneity (8), this allows one to obtain an iterative expression for the kernel in layer l since the conditional covariance between V_1 and V_2 , (16) is

$$= \mathbb{E}_{C_1^{(l)}} \left[(\sigma_{11}^{(l)})^2 \right] \mathbb{E}_{B_1^{(l-1)}, U^c} \left[\lim_{n^{(l-2)} \to \infty} \psi(W_1^{(l-1)} \cdot X^{(l-2)}) \psi(W_1^{(l-1)} \cdot X'^{(l-2)}) \right]$$

= $\mathbb{E}_{C_1^{(l)}} \left[(\sigma_{11}^{(l)})^2 \right] \mathbb{E}_{B_1^{(l-1)}} \left[\left(G^{(l-1)}(B_1) \right)^2 \right] \mathbb{E}_{U^c} \left[\lim_{n^{(l-2)} \to \infty} \psi(T_1^{(l-1)} \cdot X^{(l-2)}) \psi(T_1^{(l-1)} \cdot X'^{(l-2)}) \right],$

where $T_{\cdot,\cdot}^{(\cdot)} = W_{\cdot,\cdot}^{(\cdot)}/G^{(\cdot)}(B_{\cdot})$ are the weights with H taking the role of F. A similar calculation holds for the first order terms (15), resulting in a factor of $\mathbb{E}_{B_1^{(l-1)}}\left[\left|G^{(l-1)}(B_1)\right|\right]$.

As in the independent parameter case (11), in the notation of Lee et al. (2018), there is a deterministic function F_{ψ} depending on the non-linearity ψ such that

$$k_{\mathbf{x},\mathbf{x}'}^{(l)} = F_{\psi} \Big(k_{\mathbf{x},\mathbf{x}'}^{(l-1)}, k_{\mathbf{x},\mathbf{x}}^{(l-1)}, k_{\mathbf{x}',\mathbf{x}'}^{(l-1)}, m_{\mathbf{x}}^{(l-1)}, m_{\mathbf{x}'}^{(l-1)} \Big),$$
(17)

where $m_{\mathbf{x}}^{(l-1)} = \mathbb{E}_{U^c}[X_1^{(l-1)}]$ is the "mean" in layer l-1. Furthermore, we have derived F_{ψ} exactly in the case where ψ is the LReLU activation, as in § 2.1.

4. The limiting model

The only elements inside U that appear in the kernel in the last layer $K_{U}^{(L-1)}$ are the $A^{(l)}$. The dependence on the $A^{(l)}$ is only through the abstract objects $\boldsymbol{\sigma} = (\sigma^{(l)})_{l=2}^{L-1}$ and $\boldsymbol{\mu} = (\mu^{(l)})_{l=2}^{L-1}$, which may be interpreted as hyperparameters of the kernel. Conditional on \boldsymbol{U} , the posterior predictive distribution is

$$\mathbf{f}_{*}|\boldsymbol{U}, X_{*}, X, \boldsymbol{y} \sim \mathcal{N}\left(\operatorname{mean}(X_{*}), \operatorname{cov}(X_{*}, X_{*})\right), \text{ where}$$
(18)
$$\operatorname{mean}(X_{*}) = K_{\boldsymbol{U}}^{(L-1)}(X_{*}, X) \left(K_{\boldsymbol{U}}^{(L-1)}(X, X) + s^{2}I\right)^{-1} \mathbf{y}, \text{ and}$$
$$\operatorname{cov}(X_{*}, X_{*}) = K_{\boldsymbol{U}}^{(L-1)}(X_{*}, X_{*}) - K_{\boldsymbol{U}}^{(L-1)}(X_{*}, X) \left(K_{\boldsymbol{U}}^{(L-1)}(X, X) + s^{2}I\right)^{-1} K_{\boldsymbol{U}}^{(L-1)}(X, X_{*}).$$

We can make predictions by sampling from or using the mean of

$$p(\mathbf{f}_*|X_*, X, \mathbf{y})$$

$$= \int p(\mathbf{f}_*|\boldsymbol{U}, X_*, X, \mathbf{y}) p(\boldsymbol{U}|X_*, X, \mathbf{y}) d\boldsymbol{U}$$

$$= \int p(\mathbf{f}_*|\boldsymbol{\mu}, \boldsymbol{\sigma}, X_*, X, \mathbf{y}) p(\boldsymbol{\mu}, \boldsymbol{\sigma}|X_*, X, \mathbf{y}) d\boldsymbol{\mu} d\boldsymbol{\sigma}.$$
(19)

This corresponds to a "fully" Bayesian treatment of GPs, where we marginalise out the posterior distribution over hyperparameters. We ignore the third level of inference where one posits a prior over models, as unlike the hyperprior, this did not arise naturally in our construction.

An interesting special case of (19) is when the dependence on all the $A^{(l)}$ is removed from the representation of Theorem 2 in (14). This corresponds to what is called a dissociated RCE (dRCE) array (Aldous, 1981). To get a sense for what it means for an RCE array to be dRCE, it follows from the representation Theorem 2 that in an infinite dRCE array, any two groups of elements with disjoint row and column index sets are independent. When the weight matrices are dRCE, it is immediate that μ and σ are deterministic. Thus,

Remark 4 When $(F_{ji}^{(l)})_{ji}$ in (14) is dRCE for each l, the hyper-posterior reduces to a point mass and the limiting model corresponds to a GP with point hyperparameters.

Note that the dissociated property is a sufficient but not necessary condition for the limiting model to have point hyperparameters. For example, F3 in Table 2 is not dRCE but does result in a limiting GP with a fixed hyperparameter.

4.1 Hyperparameter intuition

4.1.1 Reparameterisation

Using the absolute homogeneity (8) of the LReLU, a reparameterisation allows for more easily interpretable hyperparameters. We may factor out the standard deviations of the weights in each layer. Letting $\overline{W}^{(l)} = \frac{1}{\sqrt{n^{(l-1)}}} \left(\sigma^{(l)} \overline{Z}^{(l)} + \frac{\mu^{(l)}}{\sqrt{n^{(l-1)}}} \right)$ where $\overline{Z}^{(l)}$ has variance 1 and mean 0, the mapping performed by a single layer can be written as

$$\frac{1}{\sqrt{n^{(l-1)}}}\sigma^{(l)}\psi\Big(\big(\overline{\boldsymbol{Z}}^{(l)}+\frac{\mu^{(l)}}{\sigma^{(l)}\sqrt{n^{(l-1)}}}\big)\cdot\boldsymbol{X}^{(l-1)}\Big).$$

We define the signal to noise ratio

$$d^{(l)} := \mu^{(l)} / \sigma^{(l)}. \tag{20}$$

Under the reparametersiation (20), it is clear that $d^{(l)}$ controls the shape of the sample functions in the GP, and $\sigma^{(l)}$ controls the scale.

4.1.2 MARGINAL LIKELIHOOD SURFACE IN DEEP NETWORKS

In a deep network, if σ^2 is very different to $2/(1+a^2)$, the signal will either vanish or explode as it passes through the network, resulting in very small or large outputs. Therefore, a reasonable value of σ^2 along $\mu = 0$ is 2 when the LReLU negative gradient parameter is a = 0 and $2/(1 + a^2)$ for general a, as in (4). As μ becomes more negative, the signal before the activation function is applied in intermediate layers is more negative, resulting in a post-activation signal with small magnitude. Therefore, we expect a more negative μ to be associated with a larger σ^2 to amplify the post-activation signal.

As a general rule of thumb for increasingly deep networks, we expect a maximum along $\mu = 0$ at $\sigma^2 \approx 2$, and a general trend of μ becoming more negative as σ^2 increases.

5. Experiments

We are interested in using our model as a conceptual tool to better understand inductive biases in MLPs rather than achieve state of the art performance in machine learning tasks. With this in mind, we conduct experiments with the aim of investigating three broad empirical questions:

- 1. Does the prior of finite width networks closely imitate the limiting GP model?
- 2. In the point hyperparameter case, do the additional hyperparameters of the kernel afforded by the use of weights with non-zero means give any benefit above zero means?
- 3. Does marginalisation of hyperparameters enjoy any advantages over using a point hyperparameter model?

For all experiments, we used the same $\mu^{(l)} = \mu$ and $\sigma^{(l)} = \sigma$ in each layer.

5.1 Datasets

The experimental results for Questions 2 and 3 concern three datasets.

- 1. Sine, a one dimensional regression problem $y = \sin(x) + \epsilon$, where $\epsilon \sim \mathcal{N}(0, 0.1)$. We take 10 training examples on a uniform grid over $[-\sqrt{3}, \sqrt{3}]$ and 100 test examples sampled uniformly over the same interval.
- 2. Smooth XOR, a two dimensional regression problem $y = -x_1x_2 \exp(2 x_1^2 x_2^2) + \epsilon$, where $\epsilon \sim \mathcal{N}(0, 0.1)$. We take every permutation of $(\pm 1, \pm 1)$ as the training set containing 4 examples, and 100 uniformly sampled points on [-2, 2] as the testing set.

F(A,B,C,D)	MLP weights	GP hyperparameters (μ, σ)
$F1 = \sqrt{2}D$	Centred, scaled iid uniform	$(0,\sqrt{2})$
$F2 = 2\sqrt{2}D - 0.5$	iid uniform	$(-0.5,\sqrt{8})$
$F3 = \sqrt{2}D - 1.5AC$	RCE	$ (0,\sqrt{2}) $
$F4 = \sqrt{2}D(A + \sqrt{3}) -$	RCE	$\left(-0.1A^2 - 0.4, 2 A + \sqrt{3} \right)$
$0.1A^2C^2 - 0.4$, , , , , , , , , , , , , , , , , , ,

Table 2: Description of different weight sampling schemes.

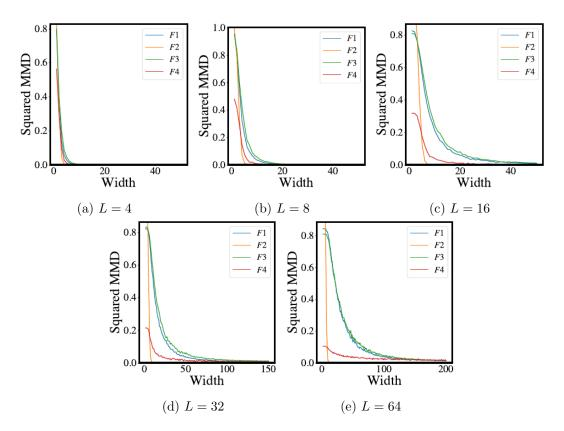


Figure 4: Unbiased estimate of the squared MMD between f_{MLP} and f_{GP} for different random weight schemes and network depths.

3. Snelson (Snelson and Ghahramani, 2006), a one dimensional synthetic regression problem in which we take the original training set of 200 one dimensional regression pairs, and split the data into 10 equally spaced training pairs and use the remaining 190 points for testing.

For each dataset, we performed GP regression with a Gaussian likelihood with fixed noise variance 0.1.

5.2 Question 1

We define a random MLP $f_{MLP} : \mathbb{R}^{10} \to \mathbb{R}$ of finite hidden layer width and a potentially random (with random kernel hyperparameters) GP with samples $f_{GP} : \mathbb{R}^{10} \to \mathbb{R}$. We measure the empirical Maximum Mean Discrepency (MMD) as a function of hidden layer width between f_{MLP} and f_{GP} over 4 randomly chosen points in input space $\overline{S} \sim \mathcal{N}(\mathbf{0}, I_{40})$. We sample the function values at these points 2000 times for calculation of an unbiased estimate of the MMD. We use the kernel $\kappa_{ij} = \exp\left(-\|f_{MLP}(\mathbf{S}_i) - f_{GP}(\mathbf{S}_j)\|^2\right)$ for the MMD, without regard for the most suitable choice of hyperparameters.

For simplicity, we use the same $F_{ji}^{(l)} \equiv F$ in every layer. To better cover the space of hyperparameters, we try different values of L and four different forms F of differing levels of "complexity", as described in Table 2. The plots are shown in Figure 4. In each of the plots, the MMD decreases to 0 as the width increases. As in Matthews et al. (2018), we observe that the deeper models converge more slowly.

In addition, the choice of F clearly changes the speed of convergence. F1 and F3 both result in "vanilla" GP's with previously derived kernels (Cho and Saul, 2009). The scaling is chosen such that the norm of the signal stays constant throughout the layers, as is approximately achieved using He initialisation in finitely wide neural networks (He et al., 2015). It is worth remarking that F_3 has dependent parameters, even though it still results in the same limiting model.

The negative mean in F2 would result in the norm of the signals *decreasing* if we were to use the same $\sqrt{2}$ scaling in D, since the signals inside the network are rectified. We therefore scale the variance up to avoid a vanishing signal in deeper layers. For variety, in F4 we made the means and variances depend on A.

5.3 Question 2

To answer Question 2, we demonstrate firstly that the model evidence (marginal likelihood) obtains its maximum at a value $\mu \neq 0$, and secondly that the test error obtained by the best model with $\mu \neq 0$ can be lower than the test error obtained by the best model with $\mu = 0$.

To this effect, in Figures 5 and 6 we plot the log marginal likelihood and marginal likelihood in the (μ, σ^2) plane (where $\mu^{(l)} = \mu$, $\sigma^{(l)} = \sigma$ is the same in each layer) for networks of different depths. We also plot the test mean squared error (MSE) to the mean of the posterior predictive distribution as a function of depth for models with optimal hyperparameters with respect to the marginal likelihood (MLE) for models with $\mu = 0$ and $\mu \neq 0$ in Figure 9.

The maximum likelihood occurs at $\mu \neq 0$, for every depth and problem, and for some depths and problems, a lower test error is obtained by models with $\mu \neq 0$.

5.4 Question 3

At the risk of overfitting and discarding uncertainties, the pragmatic Bayesian may be tempted to replace the marginalised model in (19) with the GP evaluated at the MLE or MAP. Such approaches are argued to be sensible approximations when the hyper-posterior is well-concentrated. Together with the likelihood, the hyper-posterior indeed becomes highly

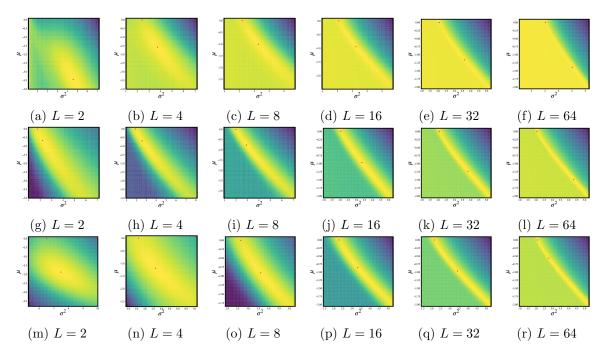


Figure 5: Log marginal likelihood. The red points indicate location of maxima, and the magenta points indicate the location of the maxima constrained along $\mu = 0$ (up to a discrete grid of 200×200). (a - f) Sine. (g - f) Smooth XOR. (m - r) Snelson.

concentrated as the model depth increases, as shown in Figure 7. It is therefore of interest to compare the performance of MLE, MAP and marginalised models.

We use Metropolis-Hastings (MH) to approximately sample from the hyper-posterior, and for the MAP estimate we take the sample obtained through MH with the largest density under the hyper-posterior. To give a sense of the hyper-posterior, we also provide plots of the hyper-posterior and samples obtained with MH in Figures 7 and 8. For the prior, we use a Gaussian distribution for μ and an inverse-gamma distribution for σ^2 with μ independent of σ^2 . Full details of the MH settings and prior parameters are given in Appendix A.

5.5 Qualitative observations

5.5.1 Kernel expressivity with respect to hyperparameters

It is interesting to note that the orange (MAP, $\mu = 0$) and blue (MLE, $\mu = 0$) curves in Figure 9 are very closely aligned. This is due to the simplicity of the way the single hyperaparameter σ^2 interacts with the kernel. As in (4), σ^2 only scales the kernel. In the case of noiseless GP regression (i.e. s = 0 in (3)) with $\mu = 0$, the mean of the posterior predictive is not affected by σ^2 .

More generally when s is small, we do not expect the mean to change much with σ^2 by a simple perturbation analysis. Let c be as defined in (4), involving the products of the weight variances in each layer. Let \overline{f}_{*,c_1} and \overline{f}_{*,c_2} be the means of the posterior predictive distributions with $c = c_1$ and $c = c_2$. Let $K_{X,X} = K(\overline{X}^{(0)}, \overline{X}^{(0)})/c^2$ and $K_{*,X} =$

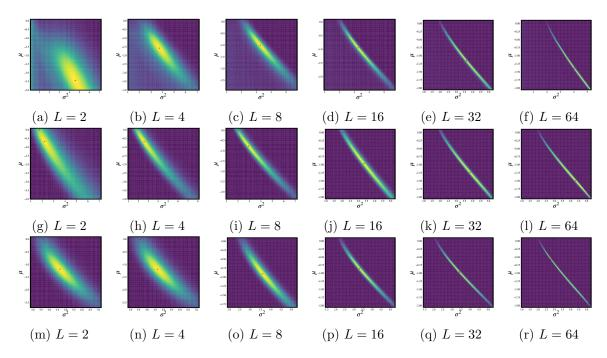


Figure 6: Marginal likelihood. The red points indicate location of maxima, and the magenta points indicate the location of the maxima constrained along $\mu = 0$ (up to a discrete grid of 200×200). (a - f) Sine. (g - f) Smooth XOR. (m - r) Snelson.

 $K(\overline{X}_*, \overline{X}^{(0)})/c^2$ (neither of which depend on s, c or σ). Then for all vector and induced matrix p-norms $\|\cdot\|$ and p-condition numbers $\kappa(\cdot)$,

$$\begin{split} \|\overline{f}_{*,c_{1}} - \overline{f}_{*,c_{2}}\| &= \left\| K_{*,X} \Big([K_{X,X} + \frac{s^{2}}{c_{1}^{2}}I]^{-1}\boldsymbol{y} - [K_{X,X} + \frac{s^{2}}{c_{2}^{2}}I]^{-1}\boldsymbol{y} \Big) \right\| \\ &\leq \left\| K_{*,X} \right\| \left\| \Big([K_{X,X} + \frac{s^{2}}{c_{1}^{2}}I]^{-1}\boldsymbol{y} - K_{X,X}^{-1}\boldsymbol{y} + K_{X,X}^{-1}\boldsymbol{y} - [K_{X,X} + \frac{s^{2}}{c_{2}^{2}}I]^{-1}\boldsymbol{y} \Big) \right\| \\ &\leq 2 \left\| K_{*,X} \right\| \left\| K_{X,X}^{-1}\boldsymbol{y} \right\| \max_{c \in \{c_{1},c_{2}\}} \left\{ \frac{\kappa(K_{X,X})}{1 - \kappa(K_{X,X})\frac{s^{2}\|I\|}{c^{2}\|K_{X,X}\|}} \frac{s^{2}\|I\|}{c^{2}\|K_{X,X}\|} \right\} \\ &= 2 \left\| K_{*,X} \right\| \left\| K_{X,X}^{-1}\boldsymbol{y} \right\| \max_{c \in \{c_{1},c_{2}\}} \left\{ \frac{\|K_{X,X}^{-1}\|}{1 - \|K_{X,X}^{-1}\|\frac{s^{2}}{c^{2}}}\frac{s^{2}}{c^{2}} \right\} \\ &\leq 2s^{2} \left\| K_{*,X} \right\| \left\| \boldsymbol{y} \right\| \max_{c \in \{c_{1},c_{2}\}} \left\{ \frac{\lambda^{2}}{c^{2} - s^{2}\lambda} \right\}, \end{split}$$

where λ is the smallest eigenvalue of $K_{X,X}$, provided that $\frac{s^2}{c^2} ||K_{X,X}^{-1}|| < 1$. Even if s is not too small compared to c, for random $\overline{\mathbf{X}}^{(0)}$, we expect λ to decrease in the number of rows by a non-rigourous application of results from random matrix theory.

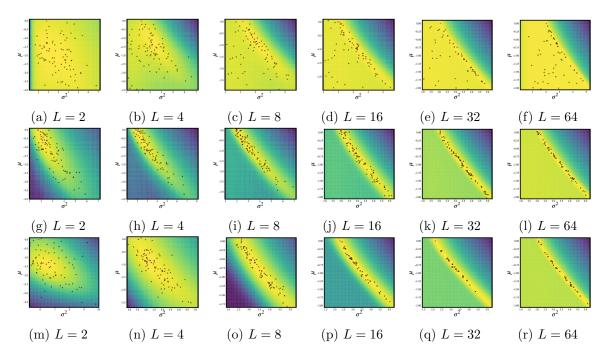


Figure 7: Log hyper-posterior. The red points indicate location of maxima, and the magenta points indicate the location of the maxima constrained along $\mu = 0$ (up to a discrete grid of 200×200). The black points indicate samples obtained through MH. (a - f) Sine. (g - f) Smooth XOR. (m - r) Snelson.

5.5.2 Textbook overfitting

A somewhat suprising observation is that the MSE curves in Figure 9 are consistent with overfitting. Using depth as a proxy for model complexity, models with $\mu \neq 0$ achieve a lower test error up until a certain level depth, at which point they start to overfit to the training data. This is noteworthy because all of the MLE and MAP models are simply GPs with 2 hyperparameters. If we are to understand depth as a measure of complexity in this context, complexity only increases through the compositions of kernel functions. Furthermore, in Smooth XOR and Snelson, overfitting appears to be mitigated through the regularisation effect of constraining $\mu = 0$. In Sine, which is a very simple regression problem and therefore amenable to severe regularisation, models with $\mu = 0$ outperform or are competitive with models with $\mu \neq 0$ for all depths.

5.5.3 Ill-conditioning

The marginal likelihoods in Figure 5 appear to become increasingly concentrated along a diagonal as L increases. This suggests that deeper models are more difficult to optimise than shallow models, a fact that is shared with finite-width models trained using gradient-based optimisers.

The ill-conditioning made it difficult for our simple MH sampler to propose sensible jumps in deep models. This likely contributed to the performance curve of the marginalised

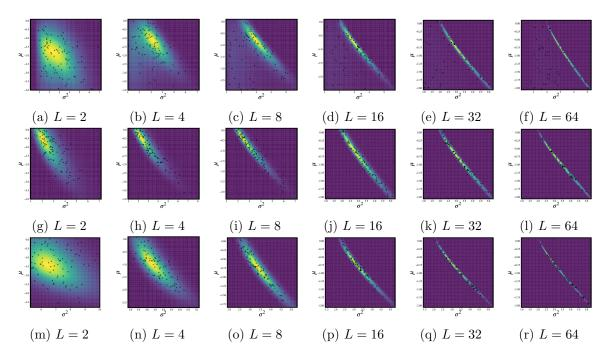


Figure 8: Hyper-posterior. The red points indicate location of maxima, and the magenta points indicate the location of the maxima constrained along $\mu = 0$ (up to a discrete grid of 200 × 200). The nlack point indicates samples obtained through MH. (a - f) Sine. (g - f) Smooth XOR. (m - r) Snelson.

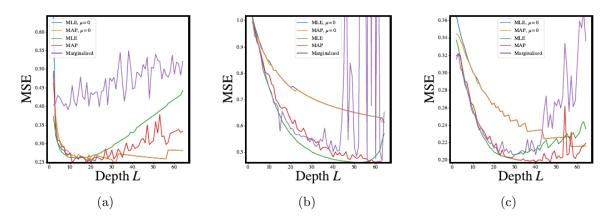


Figure 9: Performance measures as a function of depth. (a, d) Sine. (b, e) Smooth XOR. (c, f) Snelson.

model in Figure 9 increasing with depth. Future work involving hyperparameter marginalisation should look into a more advanced integration method.

6. Conclusion

6.1 Summary of contributions

While it has long been known that random MLPs with iid parameters converge to GPs, it has previously been assumed that the means of the parameters are zero. By generalising the parameter prior to allow for non-zero means, we are able to add extra flexibility to the limiting model. We evaluated the limiting kernel of deep networks with such priors.

We obtain a level II inference scheme by replacing the iid prior with a more general RCE prior. The RCE prior arises naturally due to the permutation symmetry in the MLP, and also has connections to networks trained using gradient-based optimisers.

When the means and variances are constrained to be equal in every layer, our results allow for the visualisation of the marginal likelihood and hyper-posterior in a 2D plane. In our experiments, the additional mean parameter allowed for a more expressive kernel, but was also susceptible to overfitting. We also observed that the marginal likelihood becomes more ill-conditioned as the depth of the network increases.

6.2 Discussion and future work

While zero-mean limiting kernels have a fixed point in depth after accounting for scaling, Figures 2(b, c) suggest that this fixed point may be avoided or non-trivial in models with non-zero means. We would like to explore this idea analytically in future.

It is easy to make models with unconstrained means overfit as shown in Figure 9, regardless of whether they are obtained through maximum-likelihood or are Bayesian and contain a degree of regularisation. However, when the means are constrained to be zero, it appears more difficult to overfit. Perhaps this insight can be used to better understand the mysterious generalisation properties of finite width networks trained using gradient-based optimisers.

Our RCE prior allows for dependencies of parameters inside layers, but we still assumed independence between layers (12). It remains open as to how one might introduce dependencies between layers while maintaining a degree of analytical tractability. It may be useful to apply the notion of partial exchangeability to other layer types. For example, it would be natural to study convolutional networks with exchangeable filters in each layer.

We evaluated the kernel when $\mu \neq 0$ and the activation functions are LReLU. Kernels for other activation functions such as the softplus (Nair and Hinton, 2010), ELU (Clevert et al., 2016) or Swish (Ramachandran et al., 2017) may be evaluated in the future. A comparison of the resultant kernels may help in understanding the biases of finite-width networks.

Acknowledgements

Russell Tsuchida and Fred Roosta gratefully acknowledge the generous support given by the Australian Research Council Centre of Excellence for Mathematical & Statistical Frontiers (ACEMS). Fred Roosta was partially supported by the Australian Research Council through a Discovery Early Career Researcher Award (DE180100923). This material is based on research partially sponsored by DARPA and the Air Force Research Laboratory under agreement number FA8750-17-2-0122.

Appendix A. Metropolis-Hastings settings and hyperprior

Hyper-prior

We used the hyper-prior

 $\mu \sim \mathcal{N}(-1,2), \qquad \sigma^2 \sim \text{Inv-Gamma}(2.5,6),$

with independence between μ and σ^2 .

Metropolis-Hastings settings

We use a no-frills implementation of MH with a fixed bivariate Gaussian proposal distribution. The mean of the proposal distribution is given by the current point. The covariance matrix of the proposal distribution contains diagonal elements $\Sigma_{11} = 2.38$, $\Sigma_{22} = 4.76$ and off-diagonal element $\Sigma_{12} = -0.9\sqrt{\Sigma_{11}\Sigma_{12}}$, roughly following the diagonal shape of the target distribution. Here Σ_{11} refers to the variance of μ and Σ_{22} refers the the variance of σ^2 . We initialised the MH sampler at the MAP over a 200 × 200 grid as shown in Figure 7, and ran the sampler for a burn-in period of 20 samples. We kept every 20th sample, and collected a total of 100 samples.

References

- D.J. Aldous. Representations for partially exchangeable arrays of random variables. *Journal of Multivariate Analysis*, 11(4):581–598, 1981.
- Adel Bibi, Modar Alfadly, and Bernard Ghanem. Analytic expressions for probabilistic moments of pl-dnn with gaussian input. In *Proceedings of the IEEE Conference on Computer Vision and Pattern Recognition*, pages 9099–9107, 2018.
- Lenaic Chizat, Edouard Oyallon, and Francis Bach. On lazy training in differentiable programming. Technical report, 2019.
- Youngmin Cho and Lawrence K. Saul. Kernel methods for deep learning. In Advances in Neural Information Processing Systems, pages 342–350. 2009.
- Djork-Arné Clevert, Thomas Unterthiner, and Sepp Hochreiter. Fast and accurate deep network learning by exponential linear units (elus). The International Conference on Learning Representations, 2016.
- Amit Daniely, Roy Frostig, and Yoram Singer. Toward deeper understanding of neural networks: The power of initialization and a dual view on expressivity. In Advances in Neural Information Processing Systems, pages 2253–2261. 2016.
- Adrià Garriga-Alonso, Carl Edward Rasmussen, and Laurence Aitchison. Deep convolutional networks as shallow gaussian processes. arXiv preprint arXiv:1808.05587, 2018.
- Alan Genz. Numerical computation of rectangular bivariate and trivariate normal and t probabilities. *Statistics and Computing*, 14(3):251–260, 2004.

- GPy. GPy: A Gaussian process framework in Python. http://github.com/SheffieldML/ GPy, 2012.
- Kaiming He, Xiangyu Zhang, Shaoqing Ren, and Jian Sun. Delving deep into rectifiers: Surpassing human-level performance on imagenet classification. In Proceedings of the IEEE international conference on computer vision, pages 1026–1034, 2015.
- Kaiming He, Xiangyu Zhang, Shaoqing Ren, and Jian Sun. Deep residual learning for image recognition. In Proceedings of the IEEE conference on computer vision and pattern recognition, pages 770–778, 2016.
- Olav Kallenberg. *Probabilistic symmetries and invariance principles*, page 325. Springer Science & Business Media, 2006.
- Raymond Kan and Cesare Robotti. On moments of folded and truncated multivariate normal distributions. *Journal of Computational and Graphical Statistics*, 26(4):930–934, 2017.
- Alex Krizhevsky, Ilya Sutskever, and Geoffrey E Hinton. Imagenet classification with deep convolutional neural networks. In Advances in Neural Information Processing Systems, pages 1097–1105. 2012.
- Nicolas Le Roux and Yoshua Bengio. Continuous neural networks. In Artificial Intelligence and Statistics, pages 404–411, 2007.
- Jaehoon Lee, Yasaman Bahri, Roman Novak, Samuel S Schoenholz, Jeffrey Pennington, and Jascha Sohl-Dickstein. Deep neural networks as Gaussian processes. The International Conference on Learning Representations, 2018.
- David J.C. MacKay. Information theory, inference and learning algorithms, page 547. Cambridge university press, 2003.
- Alexander G de G Matthews, Mark Rowland, Jiri Hron, Richard E Turner, and Zoubin Ghahramani. Gaussian process behaviour in wide deep neural networks. *The International Conference on Learning Representations*, 2018.
- Hrushikesh Mhaskar, Qianli Liao, and Tomaso Poggio. When and why are deep networks better than shallow ones? In Association for the Advancement of Artificial Intelligence Conference on Artificial Intelligence, 2017.
- Vinod Nair and Geoffrey E Hinton. Rectified linear units improve restricted boltzmann machines. In Proceedings of the 27th International Conference on Machine Learning, pages 807–814, 2010.
- Radford M Neal. Bayesian learning for neural networks. PhD thesis, University of Toronto, 1995.
- Roman Novak, Lechao Xiao, Jaehoon Lee, Yasaman Bahri, Greg Yang, Jiri Hron, Daniel A Abolafia, Jeffrey Pennington, and Jascha Sohl-Dickstein. Bayesian deep convolutional networks with many channels are gaussian processes. *The International Conference on Learning Representations*, 2019.

- Ryan O'Donnell. Analysis of boolean functions, page 330. Cambridge University Press, 2014.
- Tim Pearce, Mohamed Zaki, Alexandra Brintrup, and Andy Neely. Expressive priors in bayesian neural networks: Kernel combinations and periodic functions. *Uncertainty in Artificial Intelligence*, 2019.
- Pearu Peterson. F2py: a tool for connecting fortran and python programs. International Journal of Computational Science and Engineering, 4(4):296–305, 2009.
- Ben Poole, Subhaneil Lahiri, Maithra Raghu, Jascha Sohl-Dickstein, and Surya Ganguli. Exponential expressivity in deep neural networks through transient chaos. In Advances in Neural Information Processing Systems 29, pages 3360–3368. 2016.
- Prajit Ramachandran, Barret Zoph, and Quoc V Le. Swish: a self-gated activation function. arXiv preprint arXiv:1710.05941, 7, 2017.
- CE. Rasmussen and CKI. Williams. *Gaussian Processes for Machine Learning*. Adaptive Computation and Machine Learning. MIT Press, Cambridge, MA, USA, January 2006.
- William Fleetwood Sheppard. On the application of the theory of error to cases of normal distribution and normal correlation. *Philosophical Transactions of the Royal Society of* London. Series A, Containing Papers of a Mathematical or Physical Character, (192): 140, 1899.
- Karen Simonyan and Andrew Zisserman. Very deep convolutional networks for large-scale image recognition. *The International Conference on Learning Representations*, 2014.
- Edward Snelson and Zoubin Ghahramani. Sparse Gaussian processes using pseudo-inputs. In Advances in neural information processing systems, pages 1257–1264, 2006.
- Christian Szegedy, Wei Liu, Yangqing Jia, Pierre Sermanet, Scott Reed, Dragomir Anguelov, Dumitru Erhan, Vincent Vanhoucke, and Andrew Rabinovich. Going deeper with convolutions. In *Proceedings of the IEEE conference on computer vision and pattern* recognition, pages 1–9, 2015.
- Russell Tsuchida, Farbod Roosta-Khorasani, and Marcus Gallagher. Invariance of weight distributions in rectified MLPs. In *International Conference on Machine Learning*, pages 5002–5011, 2018.
- Russell Tsuchida, Farbod Roosta-Khorasani, and Marcus Gallagher. Exchangeability and kernel invariance in trained MLPs. International Joint Conference on Artificial Intelligence, 2019.
- Christopher KI Williams. Computing with infinite networks. In Advances in neural information processing systems, pages 295–301, 1997.
- Greg Yang. Wide feedforward or recurrent neural networks of any architecture are gaussian processes. In Advances in Neural Information Processing Systems, pages 9947–9960. 2019a.

Greg Yang. Scaling limits of wide neural networks with weight sharing: Gaussian process behavior, gradient independence, and neural tangent kernel derivation. arXiv preprint arXiv:1902.04760, 2019b.