Rigging the Lottery: Making All Tickets Winners

Utku Evci*Trevor Gale*Jacob MenickPablo Samuel CastroErich ElsenGoogleGoogleDeepMindGoogleDeepMind

{evcu, tgale, jmenick, psc, eriche}@google.com

Abstract

Sparse neural networks have been shown to be more parameter and compute efficient compared to dense networks and in some cases are used to decrease wall clock inference times. There is a large body of work on training dense networks to yield sparse networks for inference (Molchanov et al., 2017; Zhu & Gupta, 2018; Narang et al., 2017; Li et al., 2016; Guo et al., 2016). This limits the size of the largest trainable sparse model to that of the largest trainable dense model. In this paper we introduce a method to train sparse neural networks with a fixed parameter count and a fixed computational cost throughout training, without sacrificing accuracy relative to existing dense-to-sparse training methods. Our method updates the topology of the network during training by using parameter magnitudes and infrequent gradient calculations. We show that this approach requires fewer floating-point operations (FLOPs) to achieve a given level of accuracy compared to prior techniques. Importantly,by adjusting the topology it can start from any initialization – not just "lucky" ones. We demonstrate state-of-the-art sparse training results with ResNet-50, MobileNet v1 and MobileNet v2 on the ImageNet-2012 dataset, WideResNets on the CIFAR-10 dataset and RNNs on the WikiText-103 dataset. Finally, we provide some insights into why allowing the topology to change during the optimization can overcome local minima encountered when the topology remains static.

1 Introduction

The parameter and floating point operation (FLOP) efficiency of sparse neural networks is now well demonstrated on a variety of problems (Han et al., 2015; Srinivas et al., 2017). Multiple works have shown inference time speedups are possible using sparsity for both Recurrent Neural Networks (RNNs) (Kalchbrenner et al., 2018) and Convolutional Neural Networks (ConvNets) (Park et al., 2016; Elsen et al., 2019). Currently, the most accurate sparse models are obtained with techniques that require, at a minimum, the cost of training a dense model in terms of memory and FLOPs (Zhu & Gupta, 2018; Guo et al., 2016), and sometimes significantly more (Molchanov et al., 2017). This paradigm has two main limitations:

- 1. The maximum size of sparse models is limited to the largest dense model that can be trained. Even if sparse models are more parameter efficient, we can't use pruning to train models that are larger and more accurate than the largest possible dense models.
- 2. It is inefficient. Large amounts of computation must be performed for parameters that are zero valued or that will be zero during inference.

^{*}Work done as part of the Google AI Residency

Additionally, it remains unknown if the performance of the current best pruning algorithms are an upper bound on the quality of sparse models. Gale et al. (2019) found that three different dense-to-sparse training algorithms all achieve about the same sparsity / accuracy trade-off. However, this is far from conclusive proof that no better performance is possible. In this work we show the surprising result that dynamic sparse training, which includes the method we introduce below, *can find more accurate models* than the current best approaches to pruning initially dense networks. Importantly, our method does not change the FLOPs required to execute the model during training, allowing one to decide on a specific inference cost prior to training.

The Lottery Ticket Hypothesis (Frankle & Carbin, 2019) hypothesized that if we can find a sparse neural network with iterative pruning, then we can train that sparse network from scratch, to the same level of accuracy, by *starting* from the original initial conditions. In this paper we introduce a new method for training sparse models without the need of a "lucky" initialization; for this reason, we call our method "The Rigged Lottery" or $RigL^*$. We show that this method is:

- *Memory efficient*: It requires memory only proportional to the size of the sparse model. It never requires storing quantities that are the size of the dense model. This is in contrast to Dettmers & Zettlemoyer (2019) which requires storing the momentum for *all* parameters, even those that are zero valued.
- *Computationally efficient*: The amount of computation required to train the model is proportional to the number of nonzero parameters in the model.
- *Accurate*: The performance achieved by the method matches and sometimes *exceeds* the performance of pruning based approaches.

Our method works by infrequently using instantaneous gradient information to inform a re-wiring of the network. We show that this allows the optimization to escape local minima where it would otherwise become trapped if the sparsity pattern were to remain static. Crucially, as long as the full gradient information is needed less than every 1/(1-sparsity) iterations, then the overall work remains proportional to the model sparsity.

Finally, in appendix B we compare *RigL* with state-of-the-art structured Bayesian pruning methods. We show that sparse training requires far fewer resources when initially training or "compressing" a network and that the final architecture found by *RigL* is smaller and requires fewer FLOPs for inference. This remains true even when only considering the cost of training the smaller dense network found by the structured pruning methods.

2 Related Work

Research on finding sparse neural networks dates back decades, at least to Thimm & Fiesler (1995) who concluded that pruning weights based on magnitude was a simple and powerful technique. Ström (1997) later introduced the idea of retraining the previously pruned network to increase accuracy. Han et al. (2016b) went further and introduced multiple rounds of magnitude pruning and retraining. This is, however, relatively inefficient, requiring ten rounds of retraining when removing 20% of the connections to reach a final sparsity of 90%. To overcome this problem, Narang et al. (2017) introduced gradual pruning, where connections are slowly removed over the course of a single round of training. Zhu & Gupta (2018) refined the technique to minimize the amount of hyper-parameter selection required.

A diversity of approaches not based on magnitude based pruning have also been proposed. LeCun et al. (1990) and Hassibi & Stork (1993) are some early examples, but impractical for modern neural networks as they use information from the Hessian to prune a trained network. More recent work includes L_0 Regularization (Christos Louizos, 2018), Variational Dropout (Molchanov et al., 2017), Dynamic Network Surgery (Guo et al., 2016) and Sensitivity Driven Regularization (Tartaglione et al., 2018). Gale et al. (2019) examined magnitude pruning, L_0 Regularization and Variational Dropout and concluded that they all achieve about the same accuracy versus sparsity trade-off on ResNet-50 and Transformer architectures.

Training techniques that allow for sparsity throughout the entire training process were, to our knowledge, first introduced in Deep Rewiring (DeepR) (Bellec et al., 2018). In DeepR, the standard Stochastic Gradient Descent (SGD) optimizer is augmented with a random walk in parameter space. Additionally, connections have a pre-defined

^{*}Pronounced "wriggle".

Method	Drop	Grow	Selectable FLOPs	Space & FLOPs \propto
SNIP	$min(\theta * \nabla_{\theta}L(\theta))$	none	yes	sparse
DeepR	stochastic	random	yes	sparse
SET	min(heta)	random	yes	sparse
DSR	min(heta)	random	no	sparse
SNFS	min(heta)	momentum	no	dense
RigL (ours)	min(heta)	gradient	yes	sparse

Table 1: Comparison of different sparse training techniques. *Drop* and *Grow* columns correspond to the strategies used during the mask update. *Selectable FLOPs* is possible if the cost of training and/or inference is fixed at the beginning of training.

sign assigned at random; when the optimizer would normally flip the sign, the weight is set to 0 instead and new weights are activated at random.

Sparse Evolutionary Training (SET) (Mocanu et al., 2018) proposed a simpler scheme where weights are pruned according to the standard magnitude criterion used in pruning and are added back at random. The method is simple and achieves reasonable performance in practice. Dynamic Sparse Reparameterization (DSR) (Mostafa & Wang, 2019) introduced the idea of allowing the parameter budget to shift between different layers of the model, allowing for non-uniform sparsity. This allows the model to distribute parameters where they are most effective. Unfortunately, the models under consideration are mostly convolutional networks, so the result of this parameter reallocation (which is to decrease the sparsity of early layers and increase the sparsity of later layers) has the overall effect of increasing the FLOP count because the spatial size is largest at the beginning. Sparse Networks from Scratch (SNFS) (Dettmers & Zettlemoyer, 2019) introduces the idea of using the momentum of each parameter as the criterion to be used for growing weights and demonstrates it leads to an improvement in test accuracy. Like DSR, they allow the sparsity of each layer to change and focus on a constant parameter, not FLOP, budget. Importantly, the method requires computing gradients and updating the momentum for every parameter in the model, even those that are zero, at every iteration. This can result in a significant amount of overall computation. Additionally, depending on the model and training setup, the required storage for the full momentum tensor could be prohibitive. Single-Shot Network Pruning (SNIP) (Lee et al., 2019) attempts to find an initial mask with one-shot pruning and uses the saliency score of parameters to decide which parameters to keep. After pruning training proceeds with this static sparse network. Properties of the different sparse training techniques are summarized in Table 1.

There has also been a line of work investigating the Lottery Ticket Hypothesis (Frankle & Carbin, 2019). Frankle et al. (2019) showed that the formulation must be weakened to apply to larger networks such as ResNet-50 (He et al., 2015). In large networks, instead of the original initialization, the values after thousands of optimization steps must be used for initialization. Zhou et al. (2019) showed that lottery tickets obtain non-random accuracies even before the training has started. Though the possibility of training sparse neural networks with a fixed sparsity mask using lottery tickets is intriguing, it remains unclear whether it is possible to generate such initializations – for both masks and parameters – *de novo*.

3 Rigging The Lottery

Our method, *RigL*, is illustrated in Figure 1. At regularly spaced intervals our method removes a fraction of connections based on weight magnitudes and activates new ones using instantaneous gradient information. After updating the connectivity, training continues with the updated network until the next update. The main parts of our algorithm, *Sparsity Distribution*, *Update Schedule*, *Drop Criterion*, *Grow Criterion*, and the various options we considered for each, are explained below. The improved performance of *RigL* is due to two reasons: the use of a new method for activating connections that is efficient and more effective than choosing at random, and the use of a natural extension to an existing method for distributing parameters statically among convolutional layers.

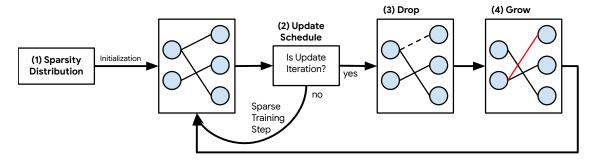


Figure 1: Dynamic sparse training changes connectivity during training to aid optimization.

- (0) Notation. Given a dataset with individual inputs x_i and targets y_i , one can train a neural network to minimize the loss function $\sum_i L(f_{\theta}(x_i), y_i)$, where $f_{\theta}(x)$ is the neural network with parameters θ of length N. The vector θ can be decomposed into parameters θ^l , of length N^l , for each layer l. A sparse network keeps only a fraction $D \in (0, 1)$ of all connections, resulting in a **sparsity** of S = 1 D. More precisely, denoting the sparsity of individual layers with S^l , the total parameter count of the sparse neural network satisfies $\sum_l (1 S^l) N^l = (1 S) * N$.
- (1) **Sparsity Distribution.** There are many ways of distributing the non-zero weights across the layers while satisfying the equality above. We avoid re-allocating parameters between layers during the training process as it makes it difficult to target a specific final FLOP budget, which is important for many inference applications. We consider the following three strategies:
 - 1. Uniform: The sparsity s^l of each individual layer is the same as the total sparsity S.
 - 2. $\textit{Erdős-Rényi:}\ As\ introduced\ in\ Mocanu\ et\ al.\ (2018),\ s^l\ scales\ with\ 1-\frac{n^{l-1}+n^l}{n^{l-1}*n^l},\ where\ n^l\ denotes\ number\ of\ neurons\ at\ layer\ l.$ This enables the number of connections in a sparse layer to scale with the sum of the number of output and input channels.
 - 3. Erdős-Rényi-Kernel (ERK): This method modifies the original Erdős-Rényi formulation by including the kernel dimensions in the scaling factors. In other words, the number of parameters of the sparse convolutional layers are scaled proportional to $1 \frac{n^{l-1} + n^l + w^l + h^l}{n^{l-1} * n^l * w^l * h^l}$, where w^l and h^l are the width and the height of the l'th convolutional kernel. Sparsity of the fully connected layers scale as in the original Erdős-Rényi formulation. Similar to Erdős-Rényi, ERK allocates higher sparsities to the layers with more parameters while allocating lower sparsities to the smaller ones.

In all methods, the bias and batch-norm parameters are kept dense.

(2) Update Schedule. The update schedule is defined by the following parameters: (1) the number of iterations between sparse connectivity updates (ΔT), (2) the iteration at which to stop updating the sparse connectivity (T_{end}), (3) the initial fraction of connections updated (α) and (4) a function f_{decay} , invoked every ΔT iterations until T_{end} , possibly decaying the fraction of updated connections over time. For the latter we choose to use *cosine* annealing, as we find it slightly outperforms the other methods considered.

$$f_{decay}(t) = \frac{\alpha}{2} \left(1 + \cos\left(\frac{t\pi}{T_{end}}\right) \right)$$

Results for the other annealing schedules we considered, such as *constant* and *inverse power*, are presented in Appendix G.

- (3) **Drop criterion.** Every ΔT steps we drop the connections given by $TopK(-|\theta^l|, f_{decay}(t)(1-s^l)N^l)$, where TopK(v, k) gives the indices and values of the top-k elements of vector v.
- (4) Grow criterion. The novelty of our method lies in how we grow new connections. We grow the connections with highest magnitude gradients, $TopK_{w\notin\theta_{active}^l}(|grad(\theta^l)|, f_{decay}(t)(1-s^l)N^l)$, where θ_{active}^l is the set of active connections after the drop step. Newly activated connections are initialized to zero and therefore don't affect the

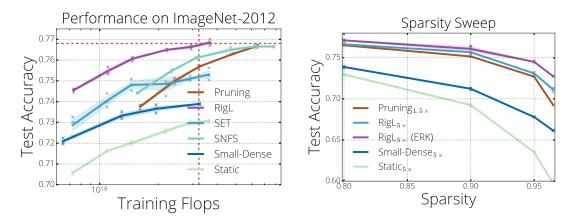


Figure 2: (**left**) Performance of various dynamic sparse training methods on the ImageNet-2012 classification task. We use the ResNet-50 architecture. Sparse networks are 80% sparse with a uniform layer-wise sparsity distribution. Points at each curve correspond to the individual training runs with training multipliers from 1 to 5 (except pruning which is scaled between 0.5 and 2). We repeat training 3 times at every multiplier and report the mean accuracies. The number of FLOPs required to train a standard dense Resnet-50 along with its performance is indicated with a dashed red line. (**right**) Performance of *RigL* at different sparsity levels with extended training.

output of the network. However they are expected to receive gradients with high magnitudes in the next iteration and therefore reduce the loss fastest. This procedure can be applied to each layer in sequence and the dense gradients can be discarded immediately after selecting the top connections. If a layer is too large to materialize the full gradient with respect to the weights, then we can further reduce the memory requirements by performing an iterative calculation:

- 1. Initialize the set $TK = \{\}$.
- 2. Materialize a subset of size M of the full gradient, which we denote $G_{i:i+M}$.
- 3. Update TK to contain the Top-K elements of $G_{i:i+M}$ concatenated with TK.
- 4. Repeat steps 1 through 3 until all of the gradients have been materialized. The final set TK contains the connections we wish to grow.

As long as $\Delta T > \frac{1}{1-s}$ the total work in calculating dense gradients is amortized and still proportional to 1-S. This is in contrast to the method of Dettmers & Zettlemoyer (2019), which requires calculating and storing the full gradients at each optimization step.

4 Empirical Evaluation

Our experiments include image classification using CNNs on the ImageNet-2012 (Russakovsky et al., 2015) and CIFAR-10 (Krizhevsky et al.) datasets and character based language modelling using RNNs with the WikiText-103 dataset (Merity et al., 2016). We use the TensorFlow Model Pruning library (Zhu & Gupta, 2018) for our pruning baselines. A Tensorflow (Abadi et al., 2015) implementation of our method along with three other baselines (SET, SNFS, SNIP) can be found here. When increasing the training steps by a factor M, the anchor epochs of the learning rate schedule and the end iteration of the mask update schedule are also scaled by the same factor; we indicate this scaling with a subscript (e.g. $RigL_{M\times}$).

4.1 ImageNet-2012 Dataset

In all experiments in this section, we use SGD with momentum as our optimizer. We set the momentum coefficient of the optimizer to 0.9, L_2 regularization coefficient to 0.0001, and label smoothing (Szegedy et al., 2016) to 0.1.

The learning rate schedule starts with a linear warm up reaching its maximum value of 1.6 at epoch 5 which is then dropped by a factor of 10 at epochs 30, 70 and 90. We train our networks with a batch size of 4096 for 32000 steps which roughly corresponds to 100 epochs of training. Our training pipeline uses standard data augmentation, which includes random flips and crops. For all the networks in this section, when using uniform layer-wise sparsity, we keep the very first layer dense.

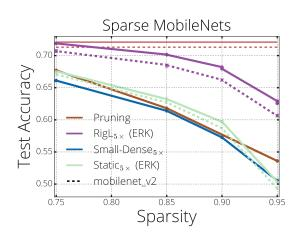
4.1.1 ResNet-50

Figure 2-left summarizes the performance of various methods on training an 80% sparse ResNet-50. We also train small dense networks with equivalent parameter count. All sparse networks use a uniform layer-wise sparsity distribution unless otherwise specified and a cosine update schedule ($\alpha=0.3, \Delta T=100$). Overall, we observe that the performance of all methods improves with training time; thus, for each method we run extended training with up to $5\times$ the training steps of the original.

Method	Top-1Accuracy	FLOPs (Train)	FLOPs (Test)	Top-1 Accuracy	FLOPs (Train)	FLOPs (Test)
Dense	76.8±0.09	1x (3.2e18)	1x (8.2e9)			
		S=0.8			S=0.9	
Static	70.6±0.06	0.23x	0.23x	65.8±0.04	0.10x	0.10x
SNIP	72.0 ± 0.10	0.23x	0.23x	67.2±0.12	0.10x	0.10x
Small-Dense	72.1±0.12	0.20x	0.20x	68.9 ± 0.10	0.12x	0.12x
SET	72.9 ± 0.39	0.23x	0.23x	69.6±0.23	0.10x	0.10x
RigL	74.6 ± 0.06	0.23x	0.23x	72.0±0.05	0.10x	0.10x
$\text{Small-Dense}_{5\times}$	73.9 ± 0.07	1.01x	0.20x	71.3±0.10	0.60x	0.12x
$RigL_{5\times}$	76.6±0.06	1.14x	0.23x	75.7±0.06	0.52x	0.10x
Static (ERK)	72.1±0.04	0.42x	0.42x	67.7±0.12	0.24x	0.24x
DSR*	73.3	0.40x	0.40x	71.6	0.30x	0.30x
RigL (ERK)	75.1 ± 0.05	0.42x	0.42x	73.0±0.04	0.25x	0.24x
$RigL_{5\times}$ (ERK)	77.1±0.06	2.09x	0.42x	76.4±0.05	1.23x	0.24x
SNFS*	74.2	n/a	n/a	72.3	n/a	n/a
SNFS (ERK)	75.2 ± 0.11	0.61x	0.42x	72.9 ± 0.06	0.50x	0.24x
Pruning* (Zhu)	73.2	1.00x	0.23x	70.3	1.00x	0.10x
Pruning* (Gale)	75.6	1.00x	0.23x	73.9	1.00x	0.10x
Pruning _{1.5×} (Gale)	76.5	1.50x	0.23x	75.2	1.50x	0.10x

Table 2: Performance and cost of sparse training methods on training 80% and 90% sparse ResNet-50s. FLOPs needed for training and test are normalized with the FLOPs of a dense model (see Appendix H for details on how FLOPs are calculated). Methods with a subscript indicate a rescaled training time, and '*' indicates results reported elsewhere. (ERK) corresponds to the sparse networks with Erdős-Renyi-Kernel sparsity distribution. RigL $_{5\times}$ (ERK) achieves 77.1% Top-1 Accuracy using only 20% of the parameters of a dense model and 42% of its FLOPs.

As noted by Gale et al. (2019), Evci et al. (2019), Frankle et al. (2019), and Mostafa & Wang (2019), training a network with fixed sparsity from scratch (*Static*) leads to inferior performance. Training a small dense network with the same number of parameters gets better results than *Static*, but fails to match the performance of dynamic sparse models. Similarly *SET* improves the performance over *Small-Dense*, however saturates around 75% accuracy indicating the limits of growing new connections randomly. Methods that use gradient information to grow new connections (*RigL* and *SNFS*) obtain higher accuracies, but *RigL* achieves the highest accuracy and does so while consistently requiring fewer FLOPs than the other methods.



Sparsity	Method	Top-1	FLOPs
0.75	Small-Dense _{5×}	66.0±0.11	0.23x
	Pruning (Zhu)	67.7	0.27x
0.73	$RigL_{5 imes}$	71.5±0.06	0.27x
	$RigL_{5\times}$ (ERK)	71.9 \pm 0.01	0.52x
0.90	Small-Dense _{5×}	57.7±0.34	0.09x
	Pruning (Zhu)	61.8	0.12x
0.90	$RigL_{5 imes}$	67.0±0.17	0.12x
	$RigL_{5\times}$ (ERK)	68.1±0.11	0.27x
	Dense	72.1±0.17	1x (1.1e9)
0.75	Big-Sparse _{5×}	76.4±0.05	0.98x
0.73	Big-Sparse _{$5\times$} (ERK)	K) 77.0±0.08	1.91x

Figure 3: (**left**) *RigL* significantly improves the performance of Sparse MobileNets on ImageNet-2012 dataset and exceeds the *pruning* results reported by Zhu & Gupta (2018). Performance of the dense MobileNets are indicated with red lines. (**right**) Performance of sparse MobileNet-v1 architectures presented with their inference FLOPs. Networks with *ERK* distribution get better performance with the same number of parameters but take more FLOPs to run. Training wider sparse models with *RigL* (*Big-Sparse*) yields a significant performance improvement over the dense model.

Given that different applications or scenarios might require a limit on the number of FLOPs for inference, we investigate the performance of our method at various sparsity levels. As mentioned previously, one strength of our method is that its resource requirements are constant throughout training and we can choose the level of sparsity that fits our training and/or inference constraints. In Figure 2-right we show the performance of our method at different sparsities and compare them with the pruning results of Gale et al. (2019), which uses 1.5x training steps, relative to the original 32k iterations. To make a fair comparison with regards to FLOPs, we scale the learning schedule of all other methods by 5x. Note that even after extending the training, it takes less FLOPs to train sparse networks using *RigL* (except for the 80% sparse *RigL*-ERK) compared to the pruning method.

RigL, our method with constant sparsity distribution, **exceeds** the performance of magnitude based iterative pruning in all sparsity levels while requiring less FLOPs to train. Sparse networks that use *Erdős-Renyi-Kernel (ERK)* sparsity distribution obtains even greater performance. For example ResNet-50 with 96.5% sparsity achieves a remarkable 72.75% Top-1 Accuracy, around 3.5% higher than the extended magnitude pruning results reported by Gale et al. (2019). As observed earlier, smaller dense models (with the same number of parameters) or sparse models with a static connectivity can not perform at a comparable level.

A more fine grained comparison of sparse training methods is presented in Table 2. Methods using uniform sparsity distribution and whose FLOP/memory footprint scales directly with (1-S) are placed in the first sub-group of the table. The second sub-group includes DSR and networks with ERK sparsity distribution which require a higher number of FLOPs for inference with same parameter count. The final sub-group includes methods that require the space and the work proportional to training a dense model.

4.1.2 MobileNet

MobileNet is a compact architecture that performs remarkably well in resource constrained settings. Due to its compact nature with separable convolutions it is known to be difficult to sparsify (Zhu & Gupta, 2018). In this section we apply our method to MobileNet-v1 (Howard et al., 2017) and MobileNet-v2 (Sandler et al., 2018). Due to its low parameter count we keep the first layer dense, and use ERK and Uniform sparsity distributions to sparsify the remaining layers.

The performance of sparse MobileNets trained with *RigL* as well as the baselines are shown in Figure 3. We do extended training (5x of the original number of steps) for all runs in this section. Although MobileNets are more sensi-

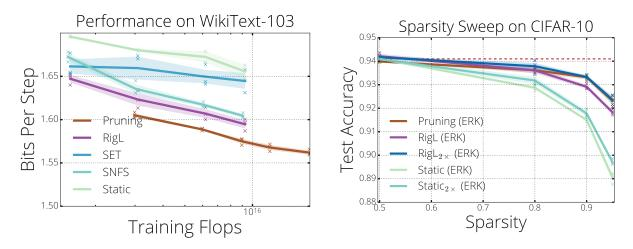


Figure 4: (**left**) Final validation loss of various sparse training methods on character level language modelling task. Cross entropy loss is converted to bits (from nats). (**right**) Test accuracies of sparse WideResNet-22-2's on CIFAR-10 task.

tive to sparsity compared to the ResNet-50 architecture, *RigL* successfully trains sparse MobileNets at high sparsities and exceeds the performance of previously reported pruning results.

To demonstrate the advantages of sparse models, next, we train wider MobileNets while keeping the FLOPs and total number of parameters the same as the dense baseline using sparsity. A sparse MobileNet-v1 with width multiplier 1.98 and constant 75% sparsity has the same FLOPs and parameter count as the dense baseline. Training this network with *RigL* yields an impressive **4.3% absolute improvement** in Top-1 Accuracy.

4.2 Character Level Language Modelling

Most prior work has only examined sparse training on vision networks (the exception is the earliest work - Deep Rewiring (Bellec et al., 2018) which trained an LSTM (Hochreiter & Schmidhuber, 1997) on the TIMIT (Garofolo et al., 1993) dataset). To fully understand these techniques it is important to examine different architectures on different datasets. Kalchbrenner et al. (2018) found sparse GRUs (Cho et al., 2014) to be very effective at modeling speech, however the dataset they used is not available. We choose a proxy task with similar characteristics (dataset size and vocabulary size are approximately the same) - character level language modeling on the publicly available WikiText-103 (Merity et al., 2016) dataset.

Our network consists of a shared embedding with dimensionality 128, a vocabulary size of 256, a GRU with a state size of 512, a readout from the GRU state consisting of two linear layers with 256 units and 128 units respectively. We train the next step prediction task with the standard cross entropy loss, the Adam optimizer, a learning rate of 7e-4, an L2 regularization coefficient of 5e-4, a sequence length of 512, a batch size of 32 and gradient absolute value clipping of values larger (in magnitude) than 10. We set the sparsity to 75% for all models and run 200,000 iterations. When inducing sparsity with magnitude pruning (Zhu & Gupta, 2018), we perform pruning between iterations 50,000 and 150,000 with a frequency of 1,000. We initialize sparse networks with a uniform sparsity distribution and use a cosine update schedule with $\alpha=0.1$ and $\Delta T=100$. Unlike the previous experiments we keep updating the mask until the end of the training; we observed this performed slightly better than stopping at iteration 150,000.

In Figure 4-left we report the validation bits per step of various solutions at the end of the training. For each method we perform extended runs to see how they scale with increasing training time. As observed before, SET performs worse than the other dynamic training methods and its performance improves only slightly with increased training time. On the other hand the performance of *RigL* and SNFS improves constantly with more training steps. Even though *RigL* exceeds the performance of the other sparse training approaches it fails to match the performance of pruning in this setting.

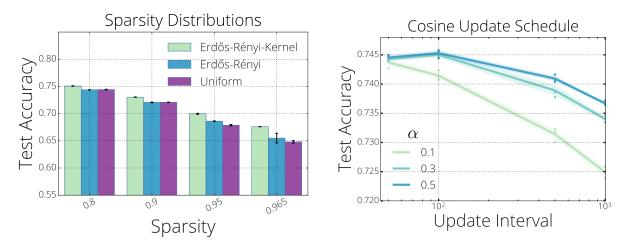


Figure 5: (**left**) Performance of *RigL* at different sparsities using different sparsity masks (**right**) Ablation study on cosine schedule. Other methods are in the appendix.

4.3 WideResNet-22-2 on CIFAR-10

We also evaluate the performance of *RigL* on the CIFAR-10 image classification benchmark. We train a Wide Residual Network (Zagoruyko & Komodakis, 2016) with 22 layers using a width multiplier of 2 for 250 epochs (97656 steps). The learning rate starts at 0.1 which is scaled down by a factor of 5 every 30,000 iterations. We use an L2 regularization coefficient of 5e-4, a batch size of 128 and a momentum coefficient of 0.9. We keep the hyper-parameters specific to *RigL* same as the ImageNet experiments, except the final iteration for mask updates; which is adjusted to 75000. Results with different mask update intervals can be found in Appendix I.

The final accuracy of *RigL* for various sparsity levels is presented in Figure 4-right. The dense baseline obtains 94.1% test accuracy; surprisingly, some of the 50% sparse networks generalize better than the dense baseline demonstrating the regularization aspect of sparsity. With increased sparsity, we see a performance gap between the *Static* and *Pruning* solutions. Training static networks longer seems to have limited effect on the final performance. On the other hand, *RigL* matches the performance of pruning with only a fraction of the resources needed for training.

4.4 Analyzing the performance of *RigL*

In this section we study the effect of *sparsity distributions*, *update schedules*, and *dynamic connections* on the performance of our method. The results for SET and SNFS are similar and are discussed in Appendices C and F.

Effect of Mask Initialization: Figure 5-left shows how the sparsity distribution affects the final test accuracy of sparse ResNet-50s trained with *RigL*. Erdős-Rényi-Kernel (ERK) performs consistently better than the other two distributions. ERK automatically allocates more parameters to the layers with few parameters by decreasing their sparsities[†]. This reallocation seems to be crucial for preserving the capacity of the network at high sparsity levels where ERK outperforms other distributions by a greater margin. Though it performs better, the ERK distribution requires approximately twice as many FLOPs compared to a uniform distribution. This highlights an interesting trade-off between accuracy and computational efficiency even though both models have the same number of parameters.

Effect of Update Schedule and Frequency: In Figure 5-right, we evaluate the performance of our method on update intervals $\Delta T \in [50, 100, 500, 1000]$ and initial drop fractions $\alpha \in [0.1, 0.3, 0.5]$. The best accuracies are obtained when the mask is updated every 100 iterations with an initial drop fraction of 0.3 or 0.5. Notably, even with frequent update intervals (e.g. every 1000 iterations), RigL performs above 73.5%.

Effect of Dynamic connections: Frankle et al. (2019) and Mostafa & Wang (2019) observed that static sparse training converges to a solution with a higher loss than dynamic sparse training. In Figure 6-left we examine the loss landscape lying between a solution found via static sparse training and a solution found via pruning to understand

[†]see Appendix J for exact layer-wise sparsities given by ERK for 80% and 90% sparse ResNet-50's.

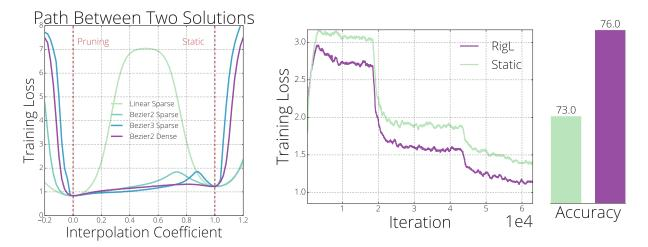


Figure 6: (**left**) Training loss evaluated at various points on interpolation curves between a magnitude pruning model (0.0) and a model trained with static sparsity (1.0). (**right**) Training loss of *RigL* and *Static* methods starting from the static sparse solution, and their final accuracies.

whether the former lies in a basin isolated from the latter. Performing a linear interpolation between the two reveals the expected result – a high-loss barrier – demonstrating that the loss landscape is not trivially connected. However, this is only one of infinitely many paths between the two points; optimization can be used to find parametric curves that connect solutions (Garipov et al., 2018; Draxler et al., 2018) subject to constraints, such as minimizing the loss along the curve. For example Garipov et al. (2018) showed different dense solutions lie in the same basin by finding 2^{nd} order Bézier curves with low energy between the two solutions. Following their method, we attempt to find quadratic and cubic Bézier curves between the two sparse solutions. Surprisingly, even with a cubic curve, we fail to find a path without a high-loss barrier. These results suggest that static sparse training can get stuck at local minima that are isolated from improved solutions. On the other hand, when we optimize the quadratic Bézier curve across the full **dense** space we find a near-monotonic path to the improved solution, suggesting that allowing new connections to grow lends dynamic sparse training greater flexibility in navigating the loss landscape.

In Figure 6-right we train *RigL* starting from the sub-optimal solution found by static sparse training, demonstrating that it is able to escape the local minimum, whereas re-training with static sparse training cannot. *RigL* first removes connections with the smallest magnitudes since removing these connections have been shown to have a minimal effect on the loss (Han et al., 2015; Evci, 2018). Next, it activates connections with the high gradients, since these connections are expected to decrease the loss fastest. We hypothesize in Appendix A that *RigL* escapes bad critical points by replacing saddle directions with high gradient dimensions.

5 Discussion & Conclusion

In this work we introduced 'Rigged Lottery' or *RigL*, an algorithm for training sparse neural networks efficiently. For a given computational budget *RigL* achieves higher accuracies than existing dense-to-sparse and sparse-to-sparse training algorithms. *RigL* is useful in three different scenarios: (1) To improve the accuracy of sparse models intended for deployment; (2) To improve the accuracy of large sparse models which can only be trained for a limited number of iterations; (3) Combined with sparse primitives to enable training of extremely large sparse models which otherwise would not be possible.

The third scenario is unexplored due to the lack of hardware and software support for sparsity. Nonetheless, work continues to improve the performance of sparse networks on current hardware (Hong et al., 2019; Merrill & Garland, 2016), and new types of hardware accelerators will have better support for parameter sparsity (Wang et al., 2018; Mike Ashby, 2019; Liu et al., 2018; Han et al., 2016a; Chen et al., 2019). *RigL* provides the tools to take advantage of, and motivation for, such advances.

References

- Martín Abadi, Ashish Agarwal, Paul Barham, Eugene Brevdo, Zhifeng Chen, Craig Citro, Greg S. Corrado, Andy Davis, Jeffrey Dean, Matthieu Devin, Sanjay Ghemawat, Ian Goodfellow, Andrew Harp, Geoffrey Irving, Michael Isard, Yangqing Jia, Rafal Jozefowicz, Lukasz Kaiser, Manjunath Kudlur, Josh Levenberg, Dan Mané, Rajat Monga, Sherry Moore, Derek Murray, Chris Olah, Mike Schuster, Jonathon Shlens, Benoit Steiner, Ilya Sutskever, Kunal Talwar, Paul Tucker, Vincent Vanhoucke, Vijay Vasudevan, Fernanda Viégas, Oriol Vinyals, Pete Warden, Martin Wattenberg, Martin Wicke, Yuan Yu, and Xiaoqiang Zheng. TensorFlow: Large-scale machine learning on heterogeneous systems, 2015. URL http://tensorflow.org/. 5
- Guillaume Bellec, David Kappel, Wolfgang Maass, and Robert A. Legenstein. Deep rewiring: Training very sparse deep networks. In *International Conference on Learning Representations*, 2018. 2, 8
- Y. Chen, T. Yang, J. Emer, and V. Sze. Eyeriss v2: A flexible accelerator for emerging deep neural networks on mobile devices. *IEEE Journal on Emerging and Selected Topics in Circuits and Systems*, 9(2):292–308, June 2019. doi: 10.1109/JETCAS.2019.2910232. 10
- Kyunghyun Cho, B van Merrienboer, Caglar Gulcehre, F Bougares, H Schwenk, and Yoshua Bengio. Learning phrase representations using rnn encoder-decoder for statistical machine translation. In *Conference on Empirical Methods in Natural Language Processing (EMNLP 2014)*, 2014. 8
- Diederik P. Kingma Christos Louizos, Max Welling. Learning sparse neural networks through l_0 regularization. In *International Conference on Learning Representations*, 2018. 2, 15
- Bin Dai, Chen Zhu, Baining Guo, and David Wipf. Compressing neural networks using the variational information bottleneck. In *International Conference on Machine Learning*, 2018. 15
- Tim Dettmers and Luke Zettlemoyer. Sparse networks from scratch: Faster training without losing performance. *ArXiv*, 2019. URL http://arxiv.org/abs/1907.04840. 2, 3, 5, 18
- Felix Draxler, Kambis Veschgini, Manfred Salmhofer, and Fred A Hamprecht. Essentially No Barriers in Neural Network Energy Landscape. In *International Conference on Machine Learning*, 2018. 10
- Erich Elsen, Marat Dukhan, Trevor Gale, and Karen Simonyan. Fast sparse convnets, 2019. 1
- Utku Evci. Detecting dead weights and units in neural networks. *CoRR*, 2018. URL http://arxiv.org/abs/1806.06068. 10, 14
- Utku Evci, Fabian Pedregosa, Aidan N. Gomez, and Erich Elsen. The difficulty of training sparse neural networks. *ArXiv*, 2019. URL http://arxiv.org/abs/1906.10732. 6
- Jonathan Frankle and Michael Carbin. The lottery ticket hypothesis: Finding sparse, trainable neural networks. In 7th International Conference on Learning Representations, ICLR 2019, New Orleans, LA, USA, May 6-9, 2019, 2019. URL https://openreview.net/forum?id=rJl-b3RcF7. 2, 3
- Jonathan Frankle, Gintare Karolina Dziugaite, Daniel M. Roy, and Michael Carbin. The lottery ticket hypothesis at scale. *ArXiv*, 2019. URL http://arxiv.org/abs/1903.01611. 3, 6, 9
- Trevor Gale, Erich Elsen, and Sara Hooker. The state of sparsity in deep neural networks. *CoRR*, abs/1902.09574, 2019. URL http://arxiv.org/abs/1902.09574. 2, 6, 7
- Timur Garipov, Pavel Izmailov, Dmitrii Podoprikhin, Dmitry P Vetrov, and Andrew Gordon Wilson. Loss surfaces, mode connectivity, and fast ensembling of dnns. In *Advances in Neural Information Processing Systems*, 2018. 10
- J. S. Garofolo, L. F. Lamel, W. M. Fisher, J. G. Fiscus, D. S. Pallett, and N. L. Dahlgren. Darpa timit acoustic phonetic continuous speech corpus cdrom, 1993. 8

- Yiwen Guo, Anbang Yao, and Yurong Chen. Dynamic network surgery for efficient DNNs. *CoRR*, abs/1608.04493, 2016. URL http://arxiv.org/abs/1608.04493. 1, 2
- Song Han, Jeff Pool, John Tran, and William Dally. Learning both weights and connections for efficient neural network. In *Advances in neural information processing systems*, 2015. 1, 10, 14
- Song Han, Xingyu Liu, Huizi Mao, Jing Pu, Ardavan Pedram, Mark A. Horowitz, and William J. Dally. EIE: Efficient Inference Engine on compressed deep neural network. In *Proceedings of the 43rd International Symposium on Computer Architecture*, 2016a. 10
- Song Han, Huizi Mao, and William J. Dally. Deep compression: Compressing deep neural network with pruning, trained quantization and huffman coding. In 4th International Conference on Learning Representations, ICLR 2016, San Juan, Puerto Rico, May 2-4, 2016, Conference Track Proceedings, 2016b. URL http://arxiv.org/abs/1510.00149. 2
- B. Hassibi and D. Stork. Second order derivatives for network pruning: Optimal Brain Surgeon. 1993. 2
- Kaiming He, Xiangyu Zhang, Shaoqing Ren, and Jian Sun. Delving deep into rectifiers: Surpassing human-level performance on imagenet classification. In *Proceedings of the 2015 IEEE International Conference on Computer Vision (ICCV)*, 2015. 3
- Sepp Hochreiter and Jürgen Schmidhuber. Long short-term memory. *Neural Comput.*, 9(8):1735–1780, November 1997. ISSN 0899-7667. doi: 10.1162/neco.1997.9.8.1735. URL http://dx.doi.org/10.1162/neco.1997.9.8.1735. 8
- Changwan Hong, Aravind Sukumaran-Rajam, Israt Nisa, Kunal Singh, and P. Sadayappan. Adaptive sparse tiling for sparse matrix multiplication. In *Proceedings of the 24th Symposium on Principles and Practice of Parallel Programming*, PPoPP '19, pp. 300–314, New York, NY, USA, 2019. ACM. ISBN 978-1-4503-6225-2. doi: 10. 1145/3293883.3295712. URL http://doi.acm.org/10.1145/3293883.3295712. 10
- Andrew G. Howard, Menglong Zhu, Bo Chen, Dmitry Kalenichenko, Weijun Wang, Tobias Weyand, Marco Andreetto, and Hartwig Adam. Mobilenets: Efficient convolutional neural networks for mobile vision applications. *CoRR*, abs/1704.04861, 2017. URL http://arxiv.org/abs/1704.04861.7
- Nal Kalchbrenner, Erich Elsen, Karen Simonyan, Seb Noury, Norman Casagrande, Edward Lockhart, Florian Stimberg, Aaron Oord, Sander Dieleman, and Koray Kavukcuoglu. Efficient neural audio synthesis. In *International Conference on Machine Learning (ICML)*, 2018. 1, 8
- Alex Krizhevsky, Vinod Nair, and Geoffrey Hinton. Cifar-10 (canadian institute for advanced research). URL http://www.cs.toronto.edu/~kriz/cifar.html. 5
- Yann LeCun, John S. Denker, and Sara A. Solla. Optimal Brain Damage. In *Advances in Neural Information Processing Systems*, 1990. 2
- Namhoon Lee, Thalaiyasingam Ajanthan, and Philip H. S. Torr. SNIP: Single-shot Network Pruning based on Connection Sensitivity. In *International Conference on Learning Representations (ICLR)*, 2019, 2019. 3
- Hao Li, Asim Kadav, Igor Durdanovic, Hanan Samet, and Hans Peter Graf. Pruning filters for efficient convnets. In *International Conference on Learning Representations*, 2016. 1
- Chen Liu, Guillaume Bellec, Bernhard Vogginger, David Kappel, Johannes Partzsch, Felix Neumaerker, Sebastian Höppner, Wolfgang Maass, Stephen B. Furber, Robert A. Legenstein, and Christian Mayr. Memory-efficient deep learning on a spinnaker 2 prototype. In *Front. Neurosci.*, 2018. 10
- Zhuang Liu, Mingjie Sun, Tinghui Zhou, Gao Huang, and Trevor Darrell. Rethinking the value of network pruning. In *International Conference on Learning Representations*, 2019. 14, 15

- Stephen Merity, Caiming Xiong, James Bradbury, and Richard Socher. Pointer sentinel mixture models. *ArXiv*, 2016. URL http://arxiv.org/abs/1609.07843. 5, 8
- Duane Merrill and Michael Garland. Merge-based sparse matrix-vector multiplication (spmv) using the csr storage format. In *Proceedings of the 21st ACM SIGPLAN Symposium on Principles and Practice of Parallel Programming*, PPoPP '16, pp. 43:1–43:2, New York, NY, USA, 2016. ACM. ISBN 978-1-4503-4092-2. doi: 10.1145/2851141. 2851190. URL http://doi.acm.org/10.1145/2851141.2851190. 10
- Peter Baldwin Martijn Bastiaan Oliver Bunting Aiken Cairncross Christopher Chalmers Liz Corrigan Sam Davis Nathan van Doorn Jon Fowler Graham Hazel Basile Henry David Page Jonny Shipton Shaun Steenkamp Mike Ashby, Christiaan Baaij. Exploiting unstructured sparsity on next-generation datacenter hardware. 2019. URL https://myrtle.ai/wp-content/uploads/2019/06/IEEEformatMyrtle.ai_.21.06. 19 b.pdf. 10
- Decebal Constantin Mocanu, Elena Mocanu, Peter Stone, Phuong H Nguyen, Madeleine Gibescu, and Antonio Liotta. Scalable training of artificial neural networks with adaptive sparse connectivity inspired by network science. *Nature Communications*, 2018. 3, 4
- Dmitry Molchanov, Arsenii Ashukha, and Dmitry P. Vetrov. Variational Dropout Sparsifies Deep Neural Networks. In *Proceedings of the 34th International Conference on Machine Learning, ICML 2017, Sydney, NSW, Australia, 6-11 August 2017*, pp. 2498–2507, 2017. 1, 2
- Pavlo Molchanov, Stephen Tyree, Tero Karras, Timo Aila, and Jan Kautz. Pruning Convolutional Neural Networks for Resource Efficient Transfer Learning. *CoRR*, abs/1611.06440, 2016. 14
- Hesham Mostafa and Xin Wang. Parameter efficient training of deep convolutional neural networks by dynamic sparse reparameterization. In *Proceedings of the 36th International Conference on Machine Learning, ICML 2019, 9-15 June 2019, Long Beach, California, USA*, pp. 4646–4655, 2019. URL http://proceedings.mlr.press/v97/mostafa19a.html. 3, 6, 9
- Sharan Narang, Greg Diamos, Shubho Sengupta, and Erich Elsen. Exploring sparsity in recurrent neural networks. In 5th International Conference on Learning Representations, ICLR 2017, Toulon, France, April 24-26, 2017, Conference Track Proceedings, 2017. URL https://openreview.net/forum?id=BylSPv9qx. 1, 2, 14
- Kirill Neklyudov, Dmitry Molchanov, Arsenii Ashukha, and Dmitry Vetrov. Structured bayesian pruning via lognormal multiplicative noise. In *International Conference on Neural Information Processing Systems*, 2017. 15
- Jongsoo Park, Sheng R. Li, Wei Wen, Hai Li, Yiran Chen, and Pradeep Dubey. Holistic SparseCNN: Forging the trident of accuracy, speed, and size. *CoRR*, abs/1608.01409, 2016. URL http://arxiv.org/abs/1608.01409. 1
- Olga Russakovsky, Jia Deng, Hao Su, Jonathan Krause, Sanjeev Satheesh, Sean Ma, Zhiheng Huang, Andrej Karpathy, Aditya Khosla, Michael Bernstein, Alexander C. Berg, and Li Fei-Fei. Imagenet large scale visual recognition challenge. *International Journal of Computer Vision (IJCV)*, 2015. 5
- M. Sandler, A. Howard, M. Zhu, A. Zhmoginov, and L. Chen. Mobilenetv2: Inverted residuals and linear bottlenecks. In 2018 IEEE/CVF Conference on Computer Vision and Pattern Recognition, pp. 4510–4520, June 2018. doi: 10.1109/CVPR.2018.00474.
- S. Srinivas, A. Subramanya, and R. V. Babu. Training sparse neural networks. In 2017 IEEE Conference on Computer Vision and Pattern Recognition Workshops (CVPRW), pp. 455–462, July 2017. doi: 10.1109/CVPRW.2017.61. 1
- Nikko Ström. Sparse Connection and Pruning in Large Dynamic Artificial Neural Networks. In *EUROSPEECH*, 1997. 2, 14
- Christian Szegedy, Vincent Vanhoucke, Sergey Ioffe, Jonathon Shlens, and Zbigniew Wojna. Rethinking the inception architecture for computer vision. In *Proceedings of IEEE Conference on Computer Vision and Pattern Recognition*,, 2016. URL http://arxiv.org/abs/1512.00567. 5

Enzo Tartaglione, Skjalg Lepsøy, Attilio Fiandrotti, and Gianluca Francini. Learning sparse neural networks via sensitivity-driven regularization. In *Proceedings of the 32nd International Conference on Neural Information Processing Systems*, NIPS'18, pp. 3882–3892, USA, 2018. Curran Associates Inc. URL http://dl.acm.org/citation.cfm?id=3327144.3327303. 2

Georg Thimm and Emile Fiesler. Evaluating pruning methods. In *International Symposium on Artificial Neural Networks*, pp. 2, 1995. 2, 14

Peiqi Wang, Yu Ji, Chi Hong, Yongqiang Lyu, Dongsheng Wang, and Yuan Xie. Snrram: An efficient sparse neural network computation architecture based on resistive random-access memory. In *Proceedings of the 55th Annual Design Automation Conference*, DAC '18, pp. 106:1–106:6, New York, NY, USA, 2018. ACM. ISBN 978-1-4503-5700-5. doi: 10.1145/3195970.3196116. URL http://doi.acm.org/10.1145/3195970.3196116. 10

Sergey Zagoruyko and Nikos Komodakis. Wide residual networks. In BMVC, 2016. 9

Hattie Zhou, Janice Lan, Rosanne Liu, and Jason Yosinski. Deconstructing Lottery Tickets: Zeros, Signs, and the Supermask. *ArXiv*, 2019. 3

Michael Zhu and Suyog Gupta. To Prune, or Not to Prune: Exploring the Efficacy of Pruning for Model Compression. In *International Conference on Learning Representations Workshop*, 2018. 1, 2, 5, 7, 8, 18

A Effect of Mask Updates on the Energy Landscape

To update the connectivity of our sparse network, we first need to drop a fraction d of the existing connections for each layer independently to create a budget for growing new connections. Like many prior works (Thimm & Fiesler, 1995; Ström, 1997; Narang et al., 2017; Han et al., 2015), we drop parameters with the smallest magnitude. The effectiveness of this simple criteria can be explained through the first order Taylor approximation of the loss L around the current set of parameters θ .

$$\Delta L = L(\theta + \Delta \theta) - L(\theta) = \nabla_{\theta} L(\theta) \Delta \theta + R(||\Delta \theta||_2^2)$$

The main goal of dropping connections is to remove parameters with minimal impact on the output of the neural network and therefore on its loss. Since removing the connection θ_i corresponds to setting it to zero, it incurs a change of $\Delta\theta = -\theta_i$ in that direction and a change of $\Delta L_i = -\nabla_{\theta_i} L(\theta)\theta_i + R(\theta_i^2)$ in the loss, where the first term is usually defined as the *saliency* of a connection. Saliency has been used as a criterion to remove connections (Molchanov et al., 2016), however it has been shown to produce inferior results compared to magnitude based removal, especially when used to remove multiple connections at once (Evci, 2018). In contrast, picking the lowest magnitude connections ensures a small remainder term in addition to a low saliency, limiting the damage we make when we drop connections. Additionally, we note that connections with small magnitude can only remain small if the gradient is also small, meaning that the saliency is likely small when the parameter itself is small.

After the removal of insignificant connections, we enable new connections that have the highest expected gradients. Since we initialize these new connections to zero, they are guaranteed to have high gradients in the proceeding iteration and therefore to reduce the loss quickly. Combining this observation with the previous one (*RigL* is likely to remove low gradient directions) and the results in Section 4.4 we suggest that *RigL* improves the energy landscape of the optimization by replacing flat dimensions with the ones with high gradient. This helps the optimization procedure escape saddle points.

B Comparison with Bayesian Structured Pruning Algorithms

Structured pruning algorithms aim to remove entire neurons (or channels) instead of individual connections either at the end of, or throughout training. The final pruned network is a smaller dense network. Liu et al. (2019) demonstrated

Method	Final	Sparsity	Training Cost	Inference Cost	Size	Error
	Architecture		(GFLOPs)	(KFLOPs)	(bytes)	
SBP	245-160-55	0.000	13521.6 (2554.8)	97.1	195100	1.6
L0	266-88-33	0.000	13521.6 (1356.4)	53.3	107092	1.6
VIB	97-71-33	0.000	13521.6 (523)	19.1	38696	1.6
RigL	408-100-69	0.870	482.0	12.6	31914	1.44 (1.48)
RigL+	375-62-51	0.886	206.3	6.2	16113	1.57 (1.69)

Table 3: Performance of various structured pruning algorithms on compressing three layer MLP on MNIST task. Cost of training the final architectures found by SBP, L0 and VIB are reported in parenthesis. *RigL* finds more compact networks compared to structured pruning approaches.

that these smaller networks could themselves be successfully be trained from scratch. This recasts structured pruning approaches as a limited kind of architecture search, where the search space is the size of each hidden layer.

In this section we compare *RigL* with three different structured pruning algorithms: SBP (Neklyudov et al., 2017), L0 (Christos Louizos, 2018), and VIB (Dai et al., 2018). We show that starting from a random sparse network, *RigL* finds compact networks with fewer parameters, that require fewer FLOPs for inference *and* require fewer resources for training. This serves as a general demonstration of the effectiveness of unstructured sparsity.

For our setting we pick the standard LeNet 300-100 network with ReLU non-linearities trained on MNIST. In Table 3 we compare methods based on how many FLOPs they require for training and also how efficient the final architecture is. Unfortunately, none of the papers have released the code for reproducing the MLP results, so we therefore use the reported accuracies and calculate lower bounds for the FLOPs used during training. For each method we assume that one training step takes as much as the dense 300-100 architecture and omit any additional operations each method introduces. We also consider training the pruned networks from scratch and report the training FLOPs required in parenthesis. In this setting, training FLOPs are significantly lower since the starting networks are have been significantly reduced in size. We assume that following (Liu et al., 2019) the final networks can be trained from scratch, but we cannot verify this for these MLP networks since it would require knowledge of which pixels were dropped from the input.

To compare, we train a sparse network starting from the original MLP architecture (**RigL**). At initialization, we randomly remove 99% and 89% of the connections in the first and second layer of the MLP. At the end of the training many of the neurons in the first 2 layers have no in-coming or out-going connections. We remove such neurons and use the resulting architecture to calculate the inference FLOPs and the size. We assume the sparse connectivity is stored as a bit-mask (We assume parameters are represented as floats, i.e. 4 bytes). In this setting, *RigL* finds smaller, more FLOP efficient networks with far less work than the Bayesian approaches.

Next, we train a sparse network starting from the architecture found by the first run (**RigL+**) (408-100-69) but with a new random initialization (both masks and the parameters). We reduce the sparsity of the first 2 layers to 96% and 86% respectively as the network is already much smaller. Repeating *RigL* training results in an even more compact architecture half the size and requiring only a third the FLOPs of the best architecture found by Dai et al. (2018).

Examination of the open-sourced code for the methods considered here made us aware that all of them keep track of the test error during training and report the best error ever observed during training as the final error. We generally would not encourage such overfitting to the test/validation set, however to make the comparisons with these results fair we report both the lowest error observed during training and the error at the end of training (reported in parenthesis). All hyper-parameter tuning was done using only the final test error.

In Figure 7 we visualize how RigL chooses to connect to the input and how this evolves from the beginning to the end of training. The heatmap shows the number of outgoing connections from each input pixels at the beginning (RigL Initial) and at the end (RigL (Final)) of the training. The left two images are for the initial network and the right two images are for **RigL+** training. *RigL* automatically discards uninformative pixels and allocates the connections towards the center highlighting the potential of *RigL* on model compression and feature selection.

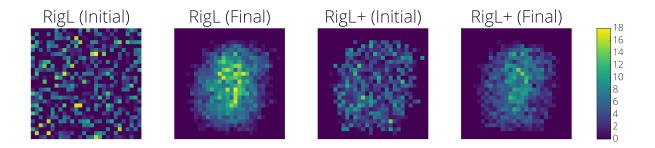


Figure 7: Number of connections that originate from the pixels of MNIST images at the beginning and end of the training. RigL+ starts from a smaller architecture (408-100-69) that has already removed some of the input pixels near the edges. Starting from an initially random distribution, *RigL* converges on the most relevant dimensions. See main text for further details.

C Effect of Sparsity Distribution on Other Methods

In Figure 8-left we show the effect of sparsity distribution choice on 4 different sparse training methods. ERK distribution performs better than other distributions for each training method.

D Effect of Momentum Coefficient for SNFS

In Figure 8 right we show the effect of the momentum coefficient on the performance of SNFS. Our results shows that using a coefficient of 0.99 brings the best performance. On the other hand using the most recent gradient only (coefficient of 0) performs as good as using a coefficient of 0.9. This result might be due to the large batch size we are using (4096), but it still motivates using *RigL* and instantaneous gradient information only when needed, instead of accumulating them.

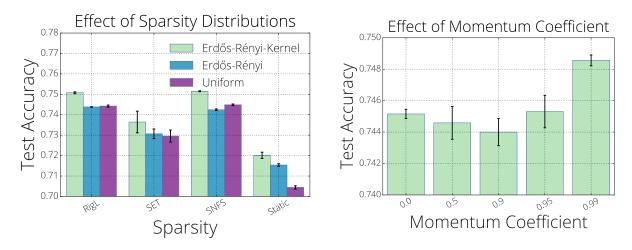


Figure 8: (**left**) Effect of sparsity distribution choice on sparse training methods at different sparsity levels. We average over 3 runs and report the standard deviations for each. (**right**) Effect of momentum value on the performance of SNFS algorithm. Momentum does not become helpful until it reaches extremely large values.

Initialization	Training Method	Test Accuracy	Training FLOPs
Lottery	Static	70.82 ± 0.07	0.46x
Lottery	RigL	$73.93 {\pm} 0.09$	0.46x
Random	RigL	$74.55{\pm}0.06$	0.23x
Random	$\text{RigL}_{2\times}$	76.06 ± 0.09	0.46x

Table 4: Effect of lottery ticket initialization on the final performance. There are no special tickets and the dynamic connectivity provided by *RigL* is critical for good performance.

E (Non)-Existence of Lottery Tickets

We perform the following experiment to see whether *Lottery Tickets* exist in our setting. We take the sparse network found by RigL and restart training using original initialization, both with RigL and with fixed topology as in the original Lottery Ticket Hypothesis. Results in table 4 demonstrate that training with a fixed topology is significantly worse than training with RigL and that RigL does not benefit from starting again with the final topology and the original initialization - training for twice as long instead of rewiring is more effective. In short, there are no special tickets, with RigL all tickets seems to win.

F Effect of Update Schedules on Other Dynamic Sparse Methods

In Figure 9 we repeat the hyper-parameter sweep done for RigL in Figure 5-right, using SET and SNFS. Cosine schedule with $\Delta T = 50$ and $\alpha = 0.1$ seems to work best across all methods. An interesting observation is that higher drop fractions (α) seem to work better with longer intervals ΔT . For example, SET with $\Delta T = 1000$ seems to work best with $\alpha = 0.5$.

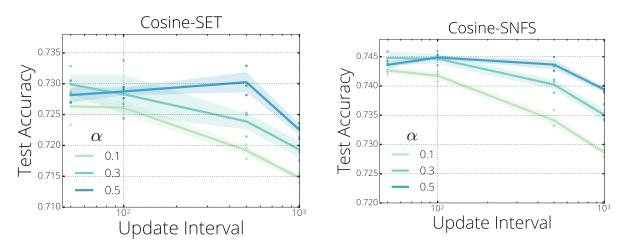


Figure 9: Cosine update schedule hyper-parameter sweep done using dynamic sparse training methods SET (**left**) and SNFS (**right**).

G Alternative Update Schedules

In Figure 10, we share the performance of two alternative annealing functions:

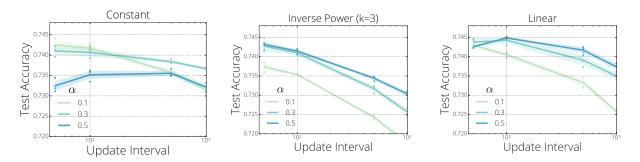


Figure 10: Using other update schedules with RigL: (left) Constant (middle) Exponential (k=3) and (right) Linear

- 1. Constant: $f_{decay}(t) = \alpha$.
- 2. Inverse Power: The fraction of weights updated decreases similarly to the schedule used in Zhu & Gupta (2018) for iterative pruning: $f_{decay}(t) = \alpha (1 \frac{t}{T_{end}})^k$. In our experiments we tried k = 1 which is the linear decay and their default k = 3.

Constant seems to perform well with low initial drop fractions like $\alpha = 0.1$, but it starts to perform worse with increasing α . Inverse Power for k=3 and k=1 (Linear) seems to perform similarly for low α values. However the performance drops noticeably for k=3 when we increase the update interval. As reported by Dettmers & Zettlemoyer (2019) linear (k=1) seems to provide similar results as the cosine schedule.

H Calculating FLOPs of models and methods

In order to calculate FLOPs needed for a single forward pass of a sparse model, we count the total number of multiplications and additions layer by layer for a given layer sparsity s^l . The total FLOPs is then obtained by summing up all of these multiply and adds.

Different sparsity distributions require different number of FLOPs to compute a single prediction. For example *Erdős-Renyi-Kernel* distributions usually cause earlier layers to be less sparse than the later layers (see Appendix J). The inputs of earlier layers have greater spatial dimensions, so a convolutional kernel that works on such inputs will require more FLOPs to compute the output features compared to later layers. Thus, having earlier layers which are less sparse results in a higher total number of FLOPs required by a model.

Training a neural network consists of 2 main steps:

- 1. *forward pass:* Calculating the loss of the current set of parameters on a given batch of data. During this process layer activations are calculated in sequence using the previous activations and the parameters of the layer. Activation of layers are stored in memory for the backward pass.
- 2. backward pass: Using the loss value as the initial error signal, we back-propagate the error signal while calculating the gradient of parameters. During the backward pass each layer calculates 2 quantities: the gradient of the activations of the previous layer and the gradient of its parameters. Therefore in our calculations we count backward passes as two times the computational expense of the forward pass. We omit the FLOPs needed for batch normalization and cross entropy.

Dynamic sparse training methods require some extra FLOPs to update the connectivity of the neural network. We omit FLOPs needed for dropping the lowest magnitude connections in our calculations. For a given dense architecture with FLOPs f_D and a sparse version with FLOPs f_S , the total FLOPs required to calculate the gradient on a single sample is computed as follows:

• Static Sparse and Dense. Scales with $3 * f_D$ and $3 * f_D$ FLOPs, respectively.

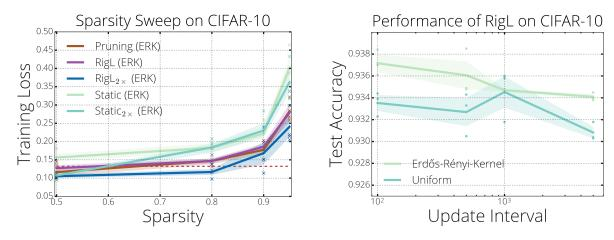


Figure 11: Final training loss of sparse models (**left**) and performance of *RigL* at different mask update intervals (**right**).

- Snip. We omit the initial dense gradient calculation since it is negligible, which means Snip scales in the same way as Static methods: $3 * f_S$ FLOPs.
- SET. We omit the extra FLOPs needed for growing random connections, since this operation can be done on chip efficiently. Therefore, the total FLOPs for SET scales with $3 * f_S$.
- SNFS. Forward pass and back-propagating the error signal needs $2 * f_S$ FLOPs. However, the dense gradient needs to be calculated at every iteration. Thus, the total number of FLOPs scales with $2 * f_S + f_D$.
- RigL. Iterations with no connection updates need $3*f_S$ FLOPs. However, at every ΔT iteration we need to calculate the dense gradients. This results in the average FLOPs for RigL given by $\frac{(3*f_S*\Delta T + 2*f_S + f_D)}{(\Delta T + 1)}$.

I Additional Plots and Experiments for CIFAR-10

In Figure 11-left, we plot the final training loss of experiments presented in Section 4.3 to investigate the generalization properties of the algorithms considered. Poor performance of *Static* reflects itself in training loss clearly across all sparsity levels. *RigL* achieves similar final loss as the pruning, despite having around half percent less accuracy. Training longer with *RigL* decreases the final loss further and the test accuracies start matching pruning (see Figure 4-right) performance. These results show that *RigL* improves the optimization as promised, however generalizes slightly worse than pruning.

In Figure 11-right, we sweep mask update interval ΔT and plot the final test accuracies. We fix initial drop fraction α to 0.3 and evaluate two different sparsity distributions: *Uniform* and *ERK*. Both curves follow a similar pattern as in Imagenet-2012 sweeps (see Figure 9) and best results are obtained when $\Delta T = 100$.

J Sparsity of Individual Layers for Sparse ResNet-50

Sparsity of ResNet-50 layers given by the Erdős-Rényi-Kernel sparsity distribution plotted in Figure 12.

K Bugs Discovered During Experiments

Our initial implementations contained some subtle bugs, which while not affecting the general conclusion that *RigL* is more effective than other techniques, did result in lower accuracy for all sparse training techniques. We detail these issues here with the hope that others may learn from our mistakes.

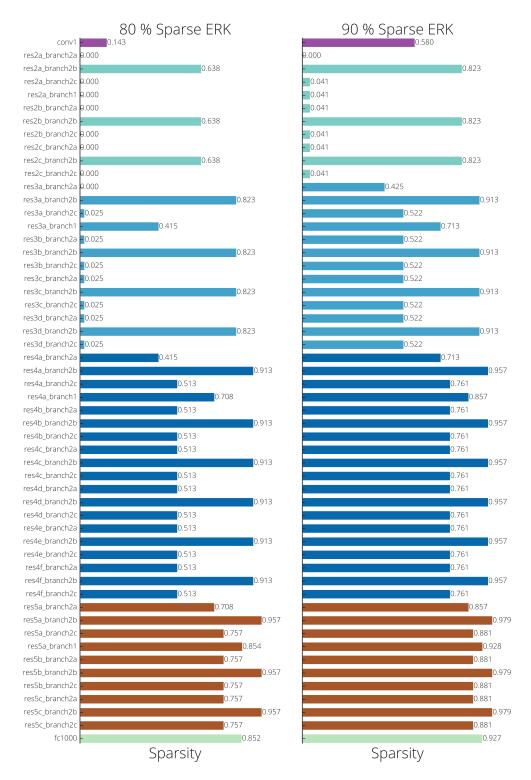


Figure 12: Sparsities of individual layers of the ResNet-50.

1. **Random operations on multiple replicas.** We use data parallelism to split a mini-batch among multiple replicas. Each replica independently calculates the gradients using a different sub-mini-batch of data. The gradients are aggregated using an ALL-REDUCE operation before the optimizer update. Our implementation of SET, SNFS and *RigL* depended on each replica independently choosing to drop and grow the same connections. However, due to the nature of random operations in Tensorflow, this did not happen. Instead, different replicas diverged after the first drop/grow step. This was most pronounced in SET where each replica chose at random and much less so for SNFS and *RigL* where randomness is only needed to break ties. If left unchecked this might be expected to be catastrophic, but due to the behavior of Estimators and/or TF-replicator, the values on the first replica are broadcast to the others periodically (every approximately 1000 steps in our case).

We fixed this bug by using stateless random operations. As a result the performance of SET improved slightly (0.1-0.3 % higher on Table 2).

- 2. **Synchronization between replicas.** *RigL* and SNFS depend on calculating dense gradients with respect to the masked parameters. However, as explained above, in the multiple replica setting these gradients need to be aggregated. Normally this aggregation is automatically done by the optimizer, but in our case, this does not happen (only the gradients with respect to the *unmasked* parameters are aggregated automatically). This bug affected SNFS and *RigL*, but not SET since SET does not rely on the gradients to grow connections. Again, the synchronization of the parameters from the first replica every approximately 1000 steps masked this bug.
 - We fixed this bug by explicitly calling ALL-REDUCE on the gradients with respect to the masked parameters. With this fix, the performance of RigL and SNFS improved significantly, particularly for default training lengths (around 0.5-1% improvement).
- 3. **SNIP Experiments.** Our first implementation of SNIP used the gradient magnitudes to decide which connections to keep causing its performance to be worse than static. Upon our discussions with the authors of SNIP, we realized that the correct metric is the saliency (gradient times parameter magnitude). With this correction SNIP performance improved dramatically to better than random (Static) even at Resnet-50/ImageNet scale. It is surprising that picking connections with the highest gradient magnitudes can be so detrimental to training (it resulted in much worse than random performance).