HAO WANG, BIN WANG, and JIANYONG DUAN, North China University of Technology, China JIAJUN ZHANG, National Laboratory of Pattern Recognition, Institute of Automation, Chinese Academy of Sciences, University of Chinese Academy of Sciences, China

Spelling error detection serves as a crucial preprocessing in many natural language processing applications. Due to the characteristics of Chinese Language, Chinese spelling error detection is more challenging than error detection in English. Existing methods are mainly under a pipeline framework, which artificially divides error detection process into steps. Thus, these methods bring error propagation and cannot always work well due to the complexity of the language environment. Besides existing methods only adopt character or word information, and ignore the positive effect of fusing character, word and pinyin¹ information together. We propose an FL-LSTM-CRF model, which is an extension of the LSTM-CRF with word lattices and character-pinyin-fusion inputs. Our model takes advantage of the end-to-end framework to detect errors as a whole process, and dynamically integrates character, word and pinyin information. Experiments on the SIGHAN data show that our FL-LSTM-CRF outperforms existing methods with similar external resources consistently, and confirm the feasibility of adopting the end-to-end framework and the availability of integrating of character, word and pinyin information.

CCS Concepts: • Computer systems organization \rightarrow Embedded systems; *Redundancy*; Robotics; • Networks \rightarrow Network reliability.

Additional Key Words and Phrases: datasets, neural networks, gaze detection, text tagging

ACM Reference Format:

1 INTRODUCTION

Spelling error detection is a common task in every written language, which aims to detect human errors [22], and is a vital prerequisite step for many natural language processing applications, such as search engine [5, 19], automatic essay scoring system [1, 17] and so on.

Chinese spelling check is very different from English due to several distinct characteristics of Chinese language.

1. There are more than 100,000 Chinese characters, and about 3,500 are frequently used in daily life. Many Chinese characters have similar shapes and/or similar pronunciations.

¹pinyin is a system of writing Chinese in Latin characters which was introduced in China in the late 1950s. The term in Chinese means literally 'spell-sound'

Authors' addresses: Hao Wang, wanghaomails@gmail.com; Bin Wang; JianYong Duan, North China University of Technology, ShiJingShan district JinYuanZhuang No.5, BeiJing, China; JiaJun Zhang, National Laboratory of Pattern Recognition, Institute of Automation, Chinese Academy of Sciences, University of Chinese Academy of Sciences, 7-th Floor, Intelligence Building, No. 95, Zhongguancun East Road, Haidian District, Beijing, Beijing, China.

Permission to make digital or hard copies of all or part of this work for personal or classroom use is granted without fee provided that copies are not made or distributed for profit or commercial advantage and that copies bear this notice and the full citation on the first page. Copyrights for components of this work owned by others than ACM must be honored. Abstracting with credit is permitted. To copy otherwise, or republish, to post on servers or to redistribute to lists, requires prior specific permission and/or a fee. Request permissions from permissions@acm.org.

^{© 2019} Association for Computing Machinery.

XXXX-XXXX/2019/11-ART \$15.00

https://doi.org/10.1145/nnnnnnnnnnnn

2. There are no delimiters between words. Word is not a natural concept for Chinese Language, and we have to use a word segmentation tool to obtain words.

3. In English, every single word is directly typed by the keyboard. The most frequent errors refer to misspelled words which cannot be found in any dictionary [11, 26], called "non-word errors". However, Chinese characters cannot be typed directly, thus we have to use the input method, which just attempts to map a sequence of Latin letters to the character stored in a dictionary of the computer. All Chinese characters can be found in a dictionary and Chinese errors are "realword errors".

Because of the above characteristics of language, Chinese spelling check becomes a more challenging task. Based on the observation that words with spelling errors can often be divided into single-character words using word segmentation tools. For example, "交洁" (交 is a spelling error) will be divided into two single-character words "交" and "洁". Existing methods often detect errors under the pipeline framework. They first divide the input sentence using word segmentation tools, and then treat all single-character words as error candidates. Replace each of these candidates with its corresponding words in a confusion set ². Finally, a language model is used to score these sentences before and after the replacement. If the score of the sentence after the replacement is higher, the character before the replacement is identified as the error word, and the word from the confusion set is the correction.




Fig. 1. Detecting spelling errors in pipeline

Figure 1 shows the process of existing models to detect spelling errors of the sentence "晚上 交洁的月光(the bright moonlight at night)". Firstly, a word segmentation tool performs on the input sentence to obtain the segmented sentence "晚上/交/洁/的/月光", in which "交", "洁", "的" are single-character words. Taking "交" as an example, query the confusion set to obtain its corresponding confusion items "皎,叫,焦,...", replace "交" with each of confusion items and send the sentences before and after the replacement to a language model for scoring. Searching the sentence with the highest score from all sentences after and before the replacement, we locate the spelling error and correction. For example, if the sentence "晚上皎洁的月光" with the replaced

 $^{^{2}}$ A confusion set refers to a set that contains a character and its corresponding confusing characters. Characters and their corresponding characters often have similar shape or pronunciation. Take "交" as an example. The confusing characters are 皎,叫,焦 and etc.

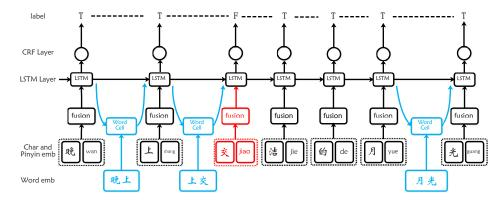


Fig. 2. The framework of FL-LSTM-CRF model. The blue part represents word lattice. The fusion cell represents the input gates of character and pinyin information. The red part represents the misspelled character.

item "皎" obtains the highest score, the original "交" is judged as a spelling error and "皎" is the correction.

Existing methods mainly have the following shortcomings. First, existing methods are based on a pipeline architecture, and artificially divide the error detection process into two parts: querying error candidates and locating the errors. This two-stage detection mode is easy to cause error propagation, and it cannot always work well due to the complexity of the language environment. Second, existing methods mainly adopt the character or word information separately, and ignore pinyin information.

To solve the above issues, We propose an FL-LSTM-CRF model for error detection, which is an extension of the LSTM-CRF with word lattices and character-pinyin-fusion inputs. As shown in Figure 2, for each input character sequence, we calculate the fusion input by dynamic mixing of character and pinyin information, and find all subsequences that are matched words in the word vocabulary. Finally, the fusion input will be feed to the model as an new input, and these subsequences (called word lattices) will link different LSTM cells as information shortcuts. Our main contributions are as follows:

1. We propose a model under the end-to-end framework to detect spelling errors, which treats the error detection as a whole process, and automatically extracts useful information avoiding artificial intervention.

2. We introduce a novel way to dynamically integrate character, word and pinyin information, which overcomes the shortcomings of only using the single information and improves the flexibility of extracting information.

3. Experiments on SIGHAN data show our FL-LSTM-CRF model outperforms all existing models with similar external resources. The end-to-end framework is an excellent choice for error detection. Integrating character, word and pinyin information dynamically will effectively improve the performance.

2 RELATED WORK

Currently, most Chinese spelling error detection can be roughly divided into three categories according to the information in use.

In the first category, character information is used. [2] proposed a method which replaced each character in a sentence by characters from a confusion set, and calculated the best scored sentence within the original sentence and all replaced sentences by a bi-gram language model. The spelling

errors were detected by comparing the best scored sentence with the original one. [7] detected each character spelling error in a sentence using a maximum entropy model trained on a large corpus. In [25], they generated a dictionary containing similar pronunciation and form for every Chinese character, and then proposed a system based on this dictionary to detect spelling errors.

In the second category, word information is used. [16] used a word segmentation based language model and a statistical machine translation model to search for errors, and then verifying the errors by reranking the correction candidates. In their model, the translation probability indicated how likely a typo was translated into its correct word. [3] implemented a new forward and backward word segmentation tool without automatically merging algorithm to search for errors. Confusion sets and various language models (n-gram, topic modeling and document topic modeling) were used to verify errors. [4] segmented sentences to generate the sequences of two or more singleton words. These two or more singleton words were treated as errors, and verified by a Chinese dictionary and web-based ngrams. [10] developed two segmentation systems with different dictionaries to search for errors. A simple maximizing tri-gram frequency model based on Google 1T tri-gram was designed to verify errors and select the correct answers. In [24], they proposed a high-confidence pattern matcher to search for errors after segmentation. These errors were verified and corrected by the rest component of the system.

In the third category, character and word information is used. In [8], three methods were proposed to detect character-level errors, word-level errors, and context-level errors, respectively.

Our work is inspired by [12, 27]. They utilized lattice models to recognize Chinese name entity and segment Chinese sentences. Our work is an extension of the above work in the field of Chinese error detection, which introduces a dynamic fusion mechanism to accommodate characteristics of Chinese language.

3 MODELS

We treat Chinese spelling error detection as a sequence tagging problem and take the state-ofthe-art LSTM-CRF without CNN layer as a baseline model [18]. Formally, given an input sentence s with m Chinese characters $s = (c_1, ..., c_t, ..., c_m)$, our model is to assign each character with a label l_t , where $l_t \in \{T, F\}$. The labels T and F represent the true character and error character, respectively [21]. Figure 2 shows the framework of our spelling error detection model on an input "晚上交洁的月光(the bright moonlight at night)", where the black part represents the baseline LSTM-CRF model, the blue part and the green part represent the word lattice and the pinyin lattice, respectively. The spelling error "交" of the input is marked in red and labeled with F.

3.1 Embedding Layer and Fusion Inputs

3.1.1 *Embedding Layer.* As shown in Figure 2, our model includes three embeddings, namely character embedding, pinyin embedding for characters and word embedding. For each character c_e , the corresponding character representation and pinyin representation are calculated as follows:

$$\begin{aligned} \mathbf{x}_{e}^{c} &= \mathbf{e}^{c} \left(c_{e} \right) \\ \mathbf{x}_{e}^{p} &= \mathbf{e}^{p} \left(c_{e} \right) \end{aligned} \tag{1}$$

where e^{c} and e^{p} denote the character and pinyin embedding lookup table, respectively.

For each character subsequence $(c_b...c_e)$ recorded as $c_{b:e}$. The corresponding word lattice representation is calculated as follows,

$$\boldsymbol{x}_{b,e}^{w} = \boldsymbol{e}^{w}(c_{b:e}) \tag{2}$$

where $x_{b,e}^{w}$ denotes the word representation. e^{w} denotes the word embedding lookup-table. b denotes the start index of the character subsequence in a whole sequence, e the end index.

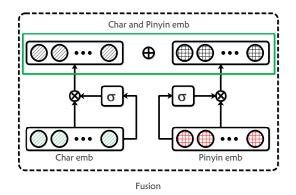


Fig. 3. The structure of fusion cell

3.1.2 Fusion Inputs. Character and pinyin describe the sentence from text and pronunciation aspects, respectively. In order to fuse both information, we propose the sample-specific gate, as shown in Figure 3, to assign different weights to character and pinyin dynamically. The weight parameters are calculated as follows:

$$g_e^c = \sigma(W_g^{cT} \mathbf{x}_e^c + b_g^c)$$

$$g_e^p = \sigma(W_q^{pT} \mathbf{x}_e^p + b_q^p)$$
(3)

where g_e^c and g_e^p are gates of character and pinyin, respectively. W_g^c , W_g^p , b_g^c and b_g^p are model parameters. σ denotes the sigmoid function. Then, we compute element-wise multiplication of character and pinyin representations with their corresponding gates:

$$\begin{aligned} \mathbf{x}_{e}^{c} &= W_{g}^{c} \odot \mathbf{x}_{e}^{c} \\ \mathbf{x}_{e}^{p} &= W_{q}^{p} \odot \mathbf{x}_{e}^{p} \end{aligned} \tag{4}$$

Finally, we concatenate the \mathbf{x}_{e}^{c} and \mathbf{x}_{e}^{p} as final a fusion character representation.

$$\boldsymbol{x}_e = [\boldsymbol{x}_e^c, \boldsymbol{x}_e^p] \tag{5}$$

3.2 Lattice LSTM Layer

3.2.1 Baseline LSTM layer. LSTM is an advanced recurrent neural network (RNN) with extra memory cells which are used to keep the long-term information and alleviate the gradient vanishing/exploding problem [9]. The basic LSTM functions are as follows:

$$\begin{bmatrix} \mathbf{o}_{e} \\ \mathbf{f}_{e} \\ \mathbf{\tilde{c}}_{e} \end{bmatrix} = \begin{bmatrix} \sigma \\ \sigma \\ \tanh \end{bmatrix} \left(\mathbf{W}^{T} \begin{bmatrix} \mathbf{x}_{e} \\ \mathbf{h}_{e-1} \end{bmatrix} + \mathbf{b} \right)$$

$$\mathbf{i}_{e} = \mathbf{1} - \mathbf{f}_{e}$$

$$\mathbf{c}_{e} = \mathbf{f}_{e} \odot \mathbf{c}_{e-1} + \mathbf{i}_{e} \odot \mathbf{\tilde{c}}_{e}$$

$$\mathbf{h}_{e} = \mathbf{o}_{e} \odot \tanh(\mathbf{c}_{e})$$
(6)

where h_e is the hidden vector of character c_e . c_e is the memory cell of character c_e . i_e , f_e and o_e denote a set of the input, forget and output gates, respectively. Different from traditional LSTM,

we set the input gate $i_e = 1 - f_e$, according to [6]. W and b are model parameters. σ denotes the sigmoid function and *tanh* denotes the hyperbolic tangent function.

From LSTM to Lattice LSTM. The lattice LSTM layer is an extension of the basic LSTM layer 3.2.2 by adding "shortcut paths" which we name word lattices (blue parts in Figure 4). The inputs of the lattice LSTM are a character sequence and all subsequences which are matched words in the word vocabulary \mathbb{D}^{w} . \mathbb{D}^{w} are created following the paper [27] and illustrated in detail in the experiments section.

The word lattice which is a variant LSTM cell without output gate takes $x_{b,e}^{w}$ and h_b as inputs. $x_{b,e}^{w}$ is the word representation of character subsequence $(c_b, ..., c_e)$ (Equation (2)). h_b is the hidden vector of the first character of this subsequence. The word lattice is calculated as follows:

$$\begin{bmatrix} \mathbf{i}_{b,e}^{w} \\ f_{b,e}^{w} \\ \tilde{\mathbf{c}}_{b,e}^{w} \end{bmatrix} = \begin{bmatrix} \sigma \\ \sigma \\ \tanh \end{bmatrix} \begin{pmatrix} \mathbf{W}^{wT} \begin{bmatrix} \mathbf{x}_{b,e}^{w} \\ \mathbf{h}_{b} \end{bmatrix} + \mathbf{b}^{w} \end{pmatrix}$$

$$\mathbf{c}_{b,e}^{w} = f_{b,e}^{w} \odot \mathbf{c}_{b} + \mathbf{i}_{b,e}^{w} \odot \tilde{\mathbf{c}}_{b,e}^{w}$$
(7)

where $c_{b,e}^{w}$ is the memory cell of word lattice starting from index b of character sequence to index e. W^{ψ} and b^{ψ} are the model parameters. There is no output gate.

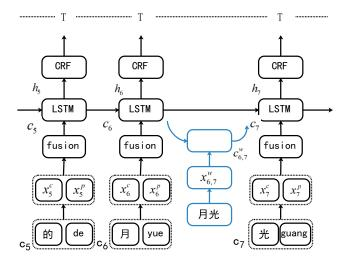


Fig. 4. Word Lattice

The memory cell $c_{b,e}^{w}$ links to the end character c_{e} as one of inputs to calculate the h_{e} of character c_e . Character c_e may have multiple memory cell links. As shown in Figure 4, c_{67}^{*} the memory cell of the word lattice "月光" links to "光" the seventh character of the input sequence. We define all the word lattices which link to character c_e as a set $\mathbb{C}_e^w = \{c_{b,e} | b \in \{b' | (c_{b'}, ..., c_e) \in \mathbb{D}^w\}\}$. We assign a unique input gate for each word lattice to control its information contribution as follows:

$$\mathbf{i}_{b,e}^{\mathsf{w}} = \sigma(\mathbf{W}_{g}^{\mathsf{w}T} \begin{bmatrix} \mathbf{x}_{e} \\ \mathbf{c}_{b,e}^{\mathsf{w}} \end{bmatrix} + \mathbf{b}_{g}^{\mathsf{w}})$$
(8)

where $i_{b,e}^{w}$ is the input gate of $c_{b,e}^{w}$. W_{g}^{w} and b_{g}^{w} are parameters for input gate of word lattice. Until now, we have all input gates related to character c_{e} , namely one i_{e} and several $i_{b',e}^{w}$. We normalize all these input gates to 1, and obtain one α_e for i_e and a set of $\alpha_{b',e}^w$ for $i_{b',e}^w$. (Here, b'

can be any index before e, and satisfies $(c_{b',e}) \in \mathbb{D}^w$). Taking b' = b for example:

$$\alpha_{e} = \frac{\exp(i_{e})}{\exp(i_{e}) + \sum_{b}^{c} \exp(i_{b',e}^{w})}$$

$$\alpha_{b,e}^{w} = \frac{\exp(i_{b,e}^{w})}{\exp(i_{e}) + \sum_{c}^{c} \exp(i_{b',e}^{w})}$$
(9)

The final lattice LSTM representation h_e of character c_e is calculated as follows:

$$\begin{bmatrix} \mathbf{o}_{e} \\ \mathbf{f}_{e} \\ \tilde{\mathbf{c}}_{e} \end{bmatrix} = \begin{bmatrix} \sigma \\ \sigma \\ \tanh \end{bmatrix} \left(\mathbf{W}^{T} \begin{bmatrix} \mathbf{x}_{e} \\ \mathbf{h}_{e-1} \end{bmatrix} + \mathbf{b} \right)$$

$$\mathbf{i}_{e} = \mathbf{1} - \mathbf{f}_{e}$$

$$\mathbf{c}_{e} = \alpha_{e} \odot \tilde{\mathbf{c}}_{e} + \sum_{\mathbf{c}_{b'...e} \in \mathbb{D}^{W}} \alpha_{b',e}^{W} \odot \mathbf{c}_{b',e}^{W}$$

$$\mathbf{h}_{e} = \mathbf{o}_{e} \odot \tanh(\mathbf{c}_{e})$$
(10)

where W^T and b are the model parameters which are the same with the standard LSTM. Compared with Equation (6), Equation (10) has a more complex memory calculation step which integrates both the standard character LSTM memory \tilde{c}_e and all the memory cells of word lattices in \mathbb{C}_e^w .

3.2.3 Bidirectional Lattice LSTM. Above, we define one-directional FL-LSTM. For the bidirectional FL-LSTM, the input sequence $(x_1, x_2, ..., x_m)$ are feed to a bidirectional model formalized as Equation (10) to obtain left-to-right $\overrightarrow{h}_1, \overrightarrow{h}_2, ..., \overrightarrow{h}_m$ and right-to-left $\overleftarrow{h}_1, \overleftarrow{h}_2, ..., \overleftarrow{h}_m$, respectively. In order to represent complete information, the hidden vector representation of each character in the sequence is concatenation of both sides of hidden vectors.

$$\boldsymbol{h}_{e} = [\overrightarrow{\boldsymbol{h}}_{e}; \overleftarrow{\boldsymbol{h}}_{e}] \tag{11}$$

A standard CRF layer is applied to the hidden vector sequence $h_1, h_2, ..., h_m$ for label tagging.

3.3 CRF Layer

This paper uses a standard CRF layer [14] on top of the hidden state sequence $h_1, h_2, ..., h_m$. The probability of every predict label sequence $y = l_1, l_2, ..., l_m$ is

$$p(y|s) = \frac{\exp(\sum_{i=1}^{m} (W^{y_i} h_i + T(y_{i-1}, y_i)))}{\sum_{y' \in Y(s)} \exp(\sum_{i=1}^{m} (W^{y'_i} h_i + T(y'_{i-1}, y'_i)))}$$
(12)

where Y(s) is the set of all possible label sequences on sentence s, and y' is an arbitrary label sequence. W^{y_i} denotes a model parameter specific to l_i , and $T(y_{i-1}, y_i)$ represents the transition score from label y_{i-1} to y_i .

3.4 Decoding and Training

Given a set of manually labeled training data $\{(s_i, y_i)\}$, sentence level log-likelihood loss is used to train the model:

$$L(W,T) = \sum_{i} \log p(y_i|s_i; W,T)$$
(13)

To decode the highest scored label sequence over the input sentence, we adopt the Viterbi algorithm [20]. Decoding is to search for the label sequence y^* with the highest conditional probability:

$$y^* = \arg \max_{y \in Y(s)} p(y|s; W, T)$$
(14)

4 EXPERIMENTS

We carry out a wide range of experiments on different datasets to investigate the effectiveness of our model. What's more, we make an effort to compare the baseline and our model under different settings. We use the standard precision (P), recall (R) and F1-score as evaluation metrics.

4.1 Experiment settings

		Error #	Char #	Sent #
2013	train 13	324	17,611	350
	test 13	966	75,328	1,000
2014	train 14	5,224	330,656	6,527
	test 14	510	54,176	1,063
2015	train 15	3,101	95,114	3,174
	test 15	531	34811	1,100

Table 1. Statistics of SIGHAN bakeoff datasets. Error # denotes the number of spelling errors, Char # represents the number of Chinese characters and Sent # refers to the number of sentences.

4.1.1 Datasets. SIGHAN Bake-off datasets (2013-2015) are used as experimental data. 2013 is collected from the essays written by native Chinese speakers [22]. 2014 and 2015 are collected from essays written by learners of Chinese as a Foreign Language (CFL) [11, 26]. Statistics of the datasets are shown in Table 1. These SIGHAN datasets are written in traditional Chinese, in order to match with the word lattice vocabulary extracted from a simplified Chinese embedding [27], we convert these datasets from traditional Chinese to simplified Chinese using an online converter ³.

We split the SIGHAN data based on the sentence ending symbols. The segmented sentences in train2013-2015 and test2013-test2014 are merged as the train set, and test2015 is left as a test set. Finally, we obtain a train set with about 13k sentences and a test set with about 1k sentences.

4.1.2 Vocabulary and Embedding. In this paper, three vocabularies are used, namely character vocabulary, word vocabulary and pinyin vocabulary. Character vocabulary is created when the training data is loaded. Pinyin vocabulary is obtained by converting characters in character vocabulary to pinyin. Word vocabulary is derived from a pretrained word embedding mentioned in [27], which contains 704.4k words among which the single word, the double words and multi-words are 5.7k, 291.5k and 278.1k, respectively.

The weight of the corresponding embeddings of these three vocabularies are assigned by random initialization.

parameter	value	parameter	value
char_emb_size	50	word_emb_size	50
pinyin_emb_size	50	dropout	0.5
LSTM layer	1	LSTM hidden	200
learning rate	0.015	lr decay	0.05

Table 2. Hyper-parameters values.

³ https://tool.lu/zhconvert/

[,] Vol. 1, No. 1, Article . Publication date: November 2019.

4.1.3 Hyperparameters. Table 2 shows the values of hyperparameters of our models, which is fixed during experiments without grid-search for each dataset [27]. Adam optimization algorithm [13] is adopted as the optimizer, with an initial rate of 0.015 and a decay rate of 0.05. The size of the above three embeddings is all set to 50. The hidden size of LSTM is set to 200. Dropout is applied to these three embeddings with a rate of 0.5. One layer bi-direction LSTM is adopted.

4.2 Result

	Pre.	Rec.	F1
LSTM-CRF	0.513	0.170	0.255
SCAU	0.411	0.236	0.287
KUAS	0.538	0.241	0.332
NTOU	0.543	0.299	0.352
NCTU&NTUT	0.789	0.294	0.426
L-LSTM-CRF	0.652	0.364	0.467
FL-LSTM-CRF	0.577	0.427	0.491

Table 3. Comparing test result on various models

We experimented on the SIGHAN dataset and compared our models with four latest models mentioned in SIGHAN2015 bake-off competition.

As shown in Table 3, our best model, FL-LSTM-CRF, obtains the maximum F1-score of 0.491, and outperforms all other models. However, our baseline model LSTM-CRF performs worst, and obtains the minimum F1-score of 0.255. Our L-LSTM-CRF obtains the second maximum F1-score of 0.467.

The above result confirms the availability of an end-to-end framework for spelling error detection. Only adding word information by lattice, models based on end-to-end framework consistently outperform the pipeline models. Word lattices are very effective for error detection, which would improve F1-score very obviously. Pinyin is excellent supplement information, and integrating pinyin information can further improve model performance.

4.3 Analysis

	homophone	near-homo	Others
LSTM-CRF	0.279	0.174	0.279
L-LSTM-CRF	0.529	0.439	0.176
FL-LSTM-CRF	0.571	0.484	0.196

Table 4. F1 against various error types

4.3.1 F1 against various error types. According to [15], Chinese errors are roughly divided into two types: phonological errors and visual errors. The phonological errors can be future divided into homophone errors and near-homophone errors. The homophone errors are characters which have some pinyin but different tones, for example, 交(jiao, tone 1) and 叫(jiao, tone 4). Near-homophone errors are characters which have the similar pinyin, for example, 是(shi) and 思(si). Visual errors refer to errors having similar shapes, such as "太(tai)" and "大(da)".

As shown in Table 4, experiments on different error types show after adding pinyin and word information, the model achieves significant improvement in homophone and near-homophone errors, which proves that word and pinyin information is availability for error detection [23]. However, adding pinyin has no obvious effect for other type of errors, because phonological errors are caused by the use of the pinyin input method. It has a close relationship with pinyin, so adding pinyin information can significantly improve the performance. However, other errors, such as visual errors, are caused by OCR recognition and have little relation with pinyin.

	Example 1		Example 2		
aarraat	漂/亮/的/女/孩/子		在/那/里/野/餐/也/不/错		
correct	piao/liang/de/nv/hai/zi		zai/na/li/ye/can/ye/bu/cuo		
source	beautiful girl		It's also good to have a picnic there		
input	漂/亮/的/ <mark>努</mark> /孩/子		在/ <mark>哪/里/野/餐/也/不/错</mark>		
input	piao/liang/de/ <mark>nu</mark> /hai/zi		zai/ <mark>na</mark> /li/ye/can/ye/bu/cuo		
source	beautiful /hard /child		in / where / picnic / also / nice		
Predict Result					
	漂/亮/的/努/孩/子		在/哪/里/野/餐/也/不/错		
LSTM-CRF	piao/liang/de/nu/hai/zi	×	zai/na/li/ye/can/ye/bu/cuo	×	
	beautiful/hard/child		in/where/picnic/also/nice		
	漂/亮 /的/努/ 孩/子		在/ <mark>哪/里 / 野/餐</mark> /也/ 不/错		
L-LSTM-CRF	piao/liang /de /nu/ hai/zi	\checkmark	zai/ <mark>na/li</mark> /ye/can/ye/bu/cuo	×	
	beautiful /hard/ child		in/ <mark>where</mark> /picnic/also/nice		
FL-LSTM-CRF	漂/亮 /的/努/ 孩/子		在/ <mark>哪/里 / 野/餐</mark> /也/ 不/错		
	piao/liang /de /nu/ hai/zi	\checkmark	zai/ <mark>na/li / ye/can</mark> /ye/ bu/cuo	\checkmark	
	beautiful /hard/ child		in/ <mark>where</mark> /picnic/also/nice		

Table 5. Case study. Red color represents real misspelling characters. Green represents misspelling characters predicted by models. Yellow color represents the matched word lattices

4.3.2 *Case Study.* Table 5 shows two examples of error detection using various models:

In example 1, we detect errors from the sentence "漂亮的努孩子(beautiful girl)" with a spelling error "努(nu)" using various models. LSTM-CRF model fails to detect it, while L-LSTM-CRF and FL-LSTM-CRF both detect it successfully, which proves the advantages of word lattices. The reason is that matched word lattices (marked with yellow), such as "漂亮(piao liang)" and "孩子(hai zi)" give extra information to models, and improve the probability of error detection by pointing out the correct words.

In example 2, we detect errors from sentence "在哪里野餐也不错(It's also good to have a picnic there)" with a spelling error "哪(na)". LSTM-CRF and L-LSTM-CRF both fail to detect the misspelled character "哪(na)", while FL-LSTM-CRF catches this error. The misspelling character "哪(na)" and its corresponding right character "那(na)" share the same pinyin "na", so it is a homophone error. For the L-LSTM-CRF model, the match word lattice "哪里(na li)" provides a cue that "哪(na)" may be a correct character, which leads to failure of error detecting. However, the FL-LSTM-CRF detect this error correctly, although the matched word lattices also provide the misleading cue about "哪(na)". Character-pinyin-fusion inputs help FL-LSTM-CRF to catch this error successfully, and pinyin information provides an extra cue that "哪(na)" in this context may be a misspelling of "那(na)".

5 CONCLUSION

In this paper, we propose a novel spelling error detection model, called FL-LSTM-CRF, which is under the end-to-end framework without dividing the error detection process into steps. What is more, this model has the ability to integrate character, word and pinyin information together. Experiments on SIGHAN dataset prove the applicability of the end-to-end framework, as well as the positive effect of fusion character, word and pinyin information for error detection. FL-LSTM-CRF consistently outperform other models with similar external resources.

In the future, we will study further on how to adopt more information to improve the performance of error detection and how to generalize our model to more languages.

REFERENCES

- [1] Jill Burstein and Martin Chodorow. 1999. Automated Essay Scoring For Nonnative English Speakers.
- [2] Chao-Huang Chang. 1995. A new approach for automatic Chinese spelling correction. In Proceedings of Natural Language Processing Pacific Rim Symposium, Vol. 95. Citeseer, 278–283.
- [3] Kuan-Yu Chen, Hung-Shin Lee, Chung-Han Lee, Hsin-Min Wang, and Hsin-Hsi Chen. 2013. A study of language modeling for Chinese spelling check. In Proceedings of the Seventh SIGHAN Workshop on Chinese Language Processing. 79–83.
- [4] Hsun-wen Chiu, Jian-cheng Wu, and Jason S Chang. 2013. Chinese spelling checker based on statistical machine translation. In Proceedings of the Seventh SIGHAN Workshop on Chinese Language Processing. 49–53.
- [5] Jianfeng Gao, Xiaolong Li, Daniel Micol, Chris Quirk, and Xu Sun. 2010. A Large Scale Ranker-Based System for Search Query Spelling Correction. In COLING.
- [6] Klaus Greff, Rupesh K. Srivastava, Jan Koutník, Bas R. Steunebrink, and Jürgen Schmidhuber. 2017. LSTM: A search space odyssey. *IEEE transactions on neural networks and learning systems* 28, 10 (2017), 2222–2232.
- [7] Dongxu Han and Baobao Chang. 2013. A maximum entropy approach to Chinese spelling check. In Proceedings of the Seventh SIGHAN Workshop on Chinese Language Processing. 74–78.
- [8] Yu He and Guohong Fu. 2013. Description of HLJU Chinese Spelling Checker for SIGHAN Bakeoff 2013. In SIGHAN@IJCNLP.
- [9] Sepp Hochreiter and Jürgen Schmidhuber. 1997. Long short-term memory. Neural computation 9, 8 (1997), 1735–1780.
- [10] Yu-Ming Hsieh, Ming-Hong Bai, and Keh-Jiann Chen. 2013. Introduction to CKIP Chinese spelling check system for SIGHAN Bakeoff 2013 evaluation. In Proceedings of the Seventh SIGHAN Workshop on Chinese Language Processing. 59–63.
- [11] Yu-Ming Hsieh, Ming-Hong Bai, Shu-Ling Huang, and Keh-Jiann Chen. 2015. Correcting Chinese spelling errors with word lattice decoding. ACM Transactions on Asian and Low-Resource Language Information Processing (TALLIP) 14, 4 (2015), 18.
- [12] Yue Zhang Jie Yang and Shuailong Liang. 2019. Subword Encoding in Lattice LSTM for Chinese Word Segmentation. In NAACL.
- [13] Diederik P Kingma and Jimmy Ba. 2014. Adam: A method for stochastic optimization. arXiv preprint arXiv:1412.6980 (2014).
- [14] John D. Lafferty, Andrew McCallum, and Fernando Pereira. 2001. Conditional Random Fields: Probabilistic Models for Segmenting and Labeling Sequence Data. In *ICML*.
- [15] C.-L. Liu, M.-H. Lai, K.-W. Tien, Y.-H. Chuang, S.-H. Wu, and C.-Y. Lee. 2011. Visually and Phonologically Similar Characters in Incorrect Chinese Words: Analyses, Identification, and Applications. ACM Trans. Asian Lang. Inf. Process. 10 (2011), 10:1–10:39.
- [16] Xiaodong Liu, Kevin Cheng, Yanyan Luo, Kevin Duh, and Yuji Matsumoto. 2013. A hybrid Chinese spelling correction using language model and statistical machine translation with reranking. In Proceedings of the Seventh SIGHAN Workshop on Chinese Language Processing. 54–58.
- [17] Deryle W. Lonsdale and Diane Strong-Krause. 2003. Automated Rating Of ESL Essays. In HLT-NAACL 2003.
- [18] Xuezhe Ma and Eduard Hovy. 2016. End-to-end Sequence Labeling via Bi-directional LSTM-CNNs-CRF. In Proceedings of the 54th Annual Meeting of the Association for Computational Linguistics (Volume 1: Long Papers). Association for Computational Linguistics, Berlin, Germany, 1064–1074. https://doi.org/10.18653/v1/P16-1101
- [19] Bruno Martins and Mário J. Silva. 2004. Spelling Correction for Search Engine Queries. In EsTAL.
- [20] Andrew J. Viterbi. 1967. Error bounds for convolutional codes and an asymptotically optimum decoding algorithm. IEEE Trans. Information Theory 13 (1967), 260–269.
- [21] Dingmin Wang, Yan Song, Jing Li, Jialong Han, and Haisong Zhang. 2018. A Hybrid Approach to Automatic Corpus Generation for Chinese Spelling Check. In Proceedings of the 2018 Conference on Empirical

Methods in Natural Language Processing, Brussels, Belgium, October 31 - November 4, 2018, Ellen Riloff, David Chiang, Julia Hockenmaier, and Jun'ichi Tsujii (Eds.). Association for Computational Linguistics, 2517–2527. https://aclanthology.info/papers/D18-1273/d18-1273

- [22] Shih-Hung Wu, Chao-Lin Liu, and Lung-Hao Lee. 2013. Chinese Spelling Check Evaluation at SIGHAN Bake-off 2013. In SIGHAN@IJCNLP.
- [23] Shaohua Yang, Hai Zhao, Xiaolin Wang, and Bao-Liang Lu. 2012. Spell Checking for Chinese. In LREC.
- [24] Ting-Hao Yang, Yu-Lun Hsieh, Yu-Hsuan Chen, Michael Tsang, Cheng-Wei Shih, and Wen-Lian Hsu. 2013. Sinica-IASL Chinese spelling check system at SIGHAN-7. In Proceedings of the Seventh SIGHAN Workshop on Chinese Language Processing, 93–96.
- [25] Jui-Feng Yeh, Sheng-Feng Li, Mei-Rong Wu, Wen-Yi Chen, and Mao-Chuan Su. 2013. Chinese word spelling correction based on n-gram ranked inverted index list. In *Proceedings of the Seventh SIGHAN Workshop on Chinese Language Processing*, 43–48.
- [26] Junjie Yu and Zhenghua Li. 2014. Chinese Spelling Error Detection and Correction Based on Language Model, Pronunciation, and Shape. In CIPS-SIGHAN.
- [27] Yue Zhang and Jie Yang. 2018. Chinese NER Using Lattice LSTM. In ACL.