τ -SS3: a text classifier with dynamic n-grams for early risk detection over text streams

Sergio G. Burdisso^{a,b,*}, Marcelo Errecalde^a, Manuel Montes-y-Gómez^c

^a Universidad Nacional de San Luis (UNSL), Ejército de Los Andes 950, San Luis, San Lius, C.P. 5700, Argentina

^bConsejo Nacional de Investigaciones Científicas y Técnicas (CONICET), Argentina

^cInstituto Nacional de Astrofísica, Óptica y Electrónica (INAOE), Luis Enrique Erro No. 1, Sta. Ma. Tonantzintla, Puebla, C.P. 72840, Mexico

Abstract

Abstract
A recently introduced classifier, called SS3, has shown to be well suited to deal with early risk detection (ERD) problems on text streams. It obtained state-of-the-art performance on early depression and anorexia detection on Reddit in the CEFF's eRisk open tasks. SS3 was created to deal with ERD problems naturally since: it supports incremental training and classification over text streams, and it can visually explain its rationale. However, SS3 processes the input using a bag-of-word model lacking the ability to recognize important word sequences. This aspect could negatively affect the dassification performance and also reduces the descriptiveness of visual explanations. In the standard document classification field, it is very common to use word negrams to try to overcome some of these limitations. Unfortunately, when working with text streams, using n-grams is not trivial since the system must learn and recognize useful patterns over text streams dynamically. We evaluated our model in the eRisk 2017 and 2018 tasks on early depression and anorexia detection. Experimental results suggest that τ -SS3 is able to improve both current results and the richness of visual explanations.
Keynords: Early Text Classification. Dynamic Word N-Grams. Incremental Classification. SS3. Explainability. Trie. Digital Tree. **11. Introduction**The analysis of sequential data is a very active research area that addresses problems where data is processed nataris, sequence length is not known in advance (e.g. asceil model), which, the problem is to classification of sequencial data is the one referred to as "early classification" in which, the problem is to classify the data stream as early septile recognition, and time-series processing. A scenario in which, the problem is to classify the data stream as early septile with the problem is to classify the data stream as early in which, the problem is to classify the data stream as early sophile without having a significant loss in terms of as

user's content) or, for example, if savings of some sort (e.g. computational savings) can be obtained by early classifying the input. However, the most important (and interesting) cases are when the delay in that decision could also have negative or risky implications. This scenario, known as "early risk detection" (ERD) has gained increasing interest in recent years with potential applications in rumor

supports incremental training and classification over text streams and it has the ability to visually explain its rationale. It obtained state-of-the-art performance on early depression, anorexia and self-harm detection on the CLEF eRisk open tasks[2, 3]. However, at its core, SS3 processes each sentence from the input stream using a bag-of-word model. This leads to SS3 lacking the ability to capture important word sequences which could negatively affect the classification performance. Additionally, since single words are less informative than word sequences, this bagof-word model reduces the descriptiveness of SS3's visual explanations.

^{*}Corresponding author:

Email addresses: sburdisso@unsl.edu.ar (Sergio G. Burdisso), merreca@unsl.edu.ar (Marcelo Errecalde), mmontesg@inaoep.mx (Manuel Montes-y-Gómez)

The weaknesses of bag-of-words representations are well-known in the standard document classification field, in which word n-grams are usually used to overcome them. Unfortunately, when dealing with text streams, using word n-grams is not a trivial task since the system has to dynamically identify, create and learn which n-grams are important "on the fly". In this paper, we introduce a variation of SS3, called τ -SS3, which expands its original definition to allow recognizing important word sequences. In Section 2 the original SS3 definition is briefly introduced. Section 3 formally introduces τ -SS3, in which the needed equations and algorithms are described. In Section 4 we evaluate our model on the CLEF's eRisk 2017 and 2018 tasks on early depression and anorexia detection. Finally, Section 5 summarizes the main conclusions derived from this work.

2. The SS3 text classifier

As it is described in more detail by Burdisso et al. [2], during training and for each given category, SS3 builds a dictionary to store word frequencies using all training documents of the category. This simple training method allows SS3 to support online learning since when new training documents are added, SS3 simply needs to update the dictionaries using only the content of these new documents, making the training incremental. Then, using the word frequencies stored in the dictionaries, SS3 computes a value for each word using a function, gv(w, c), to value words in relation to categories. gv takes a word w and a category c and outputs a number in the interval [0,1] representing the degree of confidence with which w is believed to exclusively belong to c, for instance, suppose categories $C = \{food, music, health, sports\}$, we could have:

gv(`sushi', food) = 0.85;	gv(`the', food) = 0;
gv(`sushi', music) = 0.09;	gv(`the', music) = 0;
gv(`sushi', health) = 0.50;	gv(`the', health) = 0;
gv(`sushi', sports) = 0.02;	gv(`the', sports) = 0;

Additionally, a vectorial version of gv is defined as:

$$\overrightarrow{gv}(w) = (gv(w, c_0), gv(w, c_1), \dots, gv(w, c_k))$$

where $c_i \in C$ (the set of all the categories). That is, \overline{gv} is only applied to a word and it outputs a vector in which each component is the word's gv for each category c_i . For instance, following the above example, we have:

$$\vec{gv}(`sushi') = (0.85, 0.09, 0.5, 0.02);$$

 $\vec{gv}(`the') = (0, 0, 0, 0);$

The vector $\vec{gv}(w)$ is called the "confidence vector of w". Note that each category is assigned to a fixed position in \vec{gv} . For instance, in the example above (0.85, 0.09, 0.5, 0.02) is the confidence vector of the word "sushi" and the first position corresponds to food, the second to music, and so on. The computation of gv involves three functions, lv, sg and sn, as follows:

$$gv(w,c) = lv_{\sigma}(w,c) \cdot sg_{\lambda}(w,c) \cdot sn_{\rho}(w,c)$$
(1)

- $lv_{\sigma}(w,c)$ values a word based on the local frequency of w in c. As part of this process, the word distribution curve is smoothed by a factor controlled by the hyperparameter σ .
- sg_λ(w, c) captures the significance of w in c. It is a sigmoid function that returns a value close to 1 when lv(w, c) is significantly greater than lv(w, c_i), for most of the other categories c_i; and a value close to 0 when lv(w, c_i) values are close to each other, for all c_i. The λ hyperparameter controls how far lv(w, c) must deviate from the median to be considered significant.
- $sn_{\rho}(w,c)$ decreases the global value in relation to the number of categories w is significant to. That is, the more categories c_i to which $sg_{\lambda}(w,c_i) \approx 1$, the smaller the $sn_{\rho}(w,c)$ value. The ρ hyperparameter controls how severe this sanction is.

To keep this paper shorter and simpler we will only introduce here the equation for lv since the computation of both, sg and sn, is based only on this function. Nonetheless, for those readers interested in knowing how the sg and snfunctions are actually computed, we highly recommend reading the SS3 original paper [2]. Thus, lv is defined as:

$$lv_{\sigma}(w,c) = \left(\frac{P(w|c)}{P(w_{max}|c)}\right)^{\sigma}$$
(2)

Which, after estimating the probability, P, by analytical *Maximum Likelihood Estimation*(MLE), leads to the actual definition:

$$lv_{\sigma}(w,c) = \left(\frac{tf_{w,c}}{max\{tf_c\}}\right)^{\sigma}$$
(3)

Where $tf_{w,c}$ denotes the frequency of w in c, $max\{tf_c\}$ the maximum frequency seen in c, and $\sigma \in (0, 1]$ is one of the SS3's hyperparameter.

It is worth mentioning that SS3 will learn to automatically ignore stop words since, by definition, $gv(w,c) \approx 0$ for all of them. Therefore, there is no need to manually remove stop words. Moreover, stop words removal could cause negative effects since in Equation 3 we are implicitly evaluating words in terms of stop words.¹ However, there is nothing in the model preventing us from using any other type of preprocessing, such as stemming, lemmatization, etc.

¹That is, words are normalized over the frequency of the most probable one, which will always be a stop word. Note that the fact that stop words have a similar distribution across all the categories enables us to compute the gv value of a word by comparing its lv value across different categories.

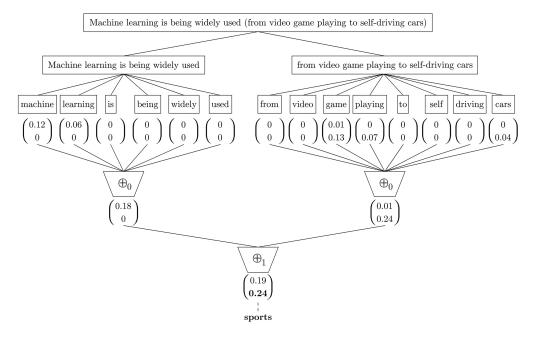


Figure 1: Classification example for categories *technology* and *sports*. In this example, SS3 misclassified the document's topic as *sports* since it failed to capture important sequences for *technology* like *"machine learning"* or *"video game"*. This was due to each sentence being processed as a bag of words.

Finally, during classification, SS3 performs a 2-phase process to classify the input, as it is illustrated in Figure 1. In the first phase, the input is split into multiple blocks (e.g. paragraphs), then each block is in turn repeatedly divided into smaller units (e.g. sentences, words). Thus, the previously "flat" document is transformed into a hierarchy of blocks. In the second phase, the \overline{gv} function is applied to each word to obtain the "level 0" confidence vectors, which then are reduced to "level 1" confidence vectors by means of a level 0 summary operator, \oplus_0 .² This reduction process is recursively propagated up to higher-level blocks, using higher-level summary operators, \oplus_i , until a single confidence vector, \overline{d} , is generated for the whole input. Finally, the actual classification is performed based on the values of this single *confidence vector*, \overline{d} , using some policy —for example, selecting the category with the highest confidence value.

Note that the classification process is incremental as long as the summary operator for the highest level can be computed incrementally. For instance, suppose that later, a new sentence is appended to the example shown in Figure 1. Since \oplus_1 is the vector addition, instead of processing the whole document again, we could update the already computed vector, (0.63, 0.07), by simply adding the new sentence confidence vector to it. In addition, the confidence vectors in the block hierarchy allow SS3 to visually explain the classification if different blocks are painted in relation to their values; this aspect is vital when classification could affect people's lives, humans should be able to inspect the

reasons behind the classification. However, note that SS3 processes individual sentences using a bag-of-word model since the \oplus_0 operators reduce the *confidence vectors* of individual words into a single vector. Therefore, SS3 does not take into account any relationship that could exist between individual words, for instance, between "machine" and "learning" or "video" and "game". That is, the model cannot capture important word sequences that could improve classification performance, as could have been possible in our example with "machine learning" or "self-driving cars". In standard document classification scenarios, this type of relationship could be captured by using variable-length n-grams. Unfortunately, when working with text streams, using n-grams is not trivial, since the model has to dynamically identify and learn which n-grams are important "on the fly". In the next section, we will introduce an extension of SS3, called τ -SS3, which is able to achieve it.

3. The τ -SS3 text classifier

Regarding the model's formal definition, the only change we need to introduce is a generalized version of the lv function given in Equation 2. This is trivial because it only involves allowing lv to value not only words but also sequences of them. That is, in symbols, if $t_k = w_1 \rightarrow w_2 \ldots \rightarrow w_k$ is a sequence of k words, then lv is now defined as:

$$lv_{\sigma}(t_k,c) = \left(\frac{P(w_1w_2\dots w_k|c)}{P(m_1m_2\dots m_k|c)}\right)^{\sigma}$$
(4)

where $m_1 m_2 \dots m_k$ is the sequence of k words with the highest probability of occurring given that the category is c.

² Any function $f: 2^{\mathbb{R}^n} \mapsto \mathbb{R}^n$ could be used as a *summary operator*, in this example, vector addition was used.

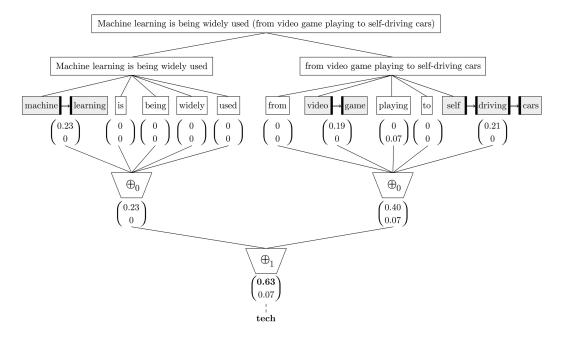


Figure 2: τ -SS3 classification example. Since SS3 now has the ability to capture important word sequences, it is able to correctly classify the document's topic as *tech*.

Then, as with Equation 3, the actual definition of lv becomes:

$$lv_{\sigma}(t_k, c) = \left(\frac{tf_{t_k, c}}{max \ tf_{k, c}}\right)^{\sigma} \tag{5}$$

Where $tf_{t_k,c}$ denotes the frequency of sequence t_k in c and $max\{tf_{k,c}\}$ the maximum frequency seen in c for sequences of length k.

Thus, given any word sequence t_k , now we could use the original Equation 1 to compute its $gv(t_k, c)$. For instance, suppose τ -SS3 has learned that the following word sequences have the gv value given below:

$$gv(machine \rightarrow learning, tech) = 0.23;$$

 $gv(video \rightarrow game, tech) = 0.19;$
 $gv(self \rightarrow driving \rightarrow cars, tech) = 0.21;$

Then, the previously misclassified example could now be correctly classified, as shown in Figure 2. In the following subsections, we will see how this formal extension is, in fact, implemented in practice.

3.1. Training

The original SS3 learning algorithm only needs a dictionary of term-frequency pairs for each category. Each dictionary is updated as new documents are processed i.e., unseen terms are added and frequencies of already seen terms are updated. Note that these frequencies are the only elements we need to store since to compute lv(w, c) we only need to know w's frequency in $c, tf_{w,c}$ (see Equation 3).

Likewise, τ -SS3 learning algorithm only needs to store frequencies of all word sequences seen while processing training documents. More precisely, given a fixed positive integer n, it must store information about all word k-grams seen during training, with $1 \le k \le n$ —i.e., single words, bigrams, trigrams, etc. To achieve this, the new learning algorithm uses a *prefix tree* (also called *trie*)[7, 5] to store all the frequencies, as shown in Algorithm 1. Note that instead of having k different dictionaries, one for each k-grams (e.g. one for words, one for bigrams, etc.) we have decided to use a single prefix tree since all n-grams will share common prefix with the shorter ones. Additionally, note that instead of processing the input document k times, again one for each k-grams, we have decided to use multiple cursors to be able to simultaneously store all sequences allowing the input to be processed as a stream. Finally, note that lines 8 and 9 of Algorithm 1 ensure that we are only taking into account n-grams that make sense, i.e., those composed only of words. All these previous observations, as well as the algorithm intuition, are illustrated with an example in Figure 3. This example assumes that the training has just begun for the first time and that the short sentence, "Mobile APIs, for mobile developers", is the first document to be processed. Note that this tree will continue to grow, later, as more documents are processed.

Thus, each category has a *prefix tree* storing information linked to word sequences in which there is a tree's node for each learned k-gram. Note that in Algorithm 1, there will never be more than MAX_LVL cursors and that the height of the trees will never grow higher than MAX_LVL since nodes at level 1 store 1-grams, at level 2 store 2-gram, and so on.

Finally, it is worth mentioning that this learning algorithm allows us to keep the original one's virtues. Namely, the training is still incremental (i.e., it supports online learning) since there is no need neither to store all docu-

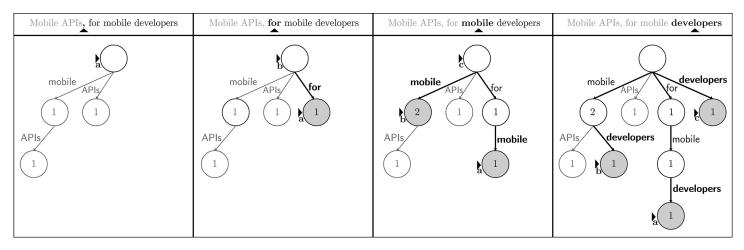


Figure 3: Training example. Gray color and bold indicate an update. (a) the first two words have been consumed and the tree has 3 nodes, one for each word and one for the bigram "mobile APIs", then a comma (,) is found in the input and Algorithm 1's line 9 and 10 have removed all the cursors and placed a new one, a, pointing to the root; (b) the word "for" is consumed, a new node for this word is created using the node pointed by cursor a (lines 14), a is updated to point to this new node (line 15 and 20), the next term is read and a new cursor b is created (line 11) in the root; (c) "mobile" is consumed, using cursor b the node for this word updated its frequency to 2 (line 16), a new node is created for the bigram "for mobile" using cursor a, and a new cursor c is created in the root node (line 11); (d) finally, the word "developers" is consumed and similarly, new nodes are created for word "developers", bigram "mobile developers" and trigram "for mobile developers".

Algorithm 1 Learning Algorithm. Note that *text* is a sequence of lexical units (terms) which includes not only words but also punctuation marks. *MAX_LVL* stores the maximum allowed sequence length.

1: procedure LEARN-NEW-DOCUMENT(<i>text</i> , <i>category</i>)
2: input: <i>text</i> , a sequence of lexical units
3: <i>category</i> , the category the document belongs to
4: local variables: <i>cursors</i> , a set of prefix tree nodes
5:
6: $cursors \leftarrow an empty set$
7: for each term in text do
8: if <i>term</i> is not a word then
9: $cursors \leftarrow \text{an empty set}$
10: else
11: add <i>category</i> .PREFIX-TREE.ROOT to <i>cursors</i>
12: for each node in cursors do
13: if <i>node</i> has not a child for <i>term</i> then
14: $node.CHILD-NODE.NEW(term)$
15: $child_node \leftarrow node.CHILD-NODE[term]$
16: $child_node.FREQ \leftarrow child_node.FREQ + 1$
17: if $child_node.LEVEL \ge MAX_LVL$ then
18: remove <i>node</i> from <i>cursors</i>
19: else
20: replace <i>node</i> with <i>child_node</i> in <i>cursors</i>
21: end procedure

ments nor to re-train from scratch every time new training documents are available, instead, it is only necessary to update the already created trees.

3.2. Classification

The original classification algorithm will remain mostly unchanged³, we only need to change the process by which sentences are split into single words, by allowing them to be split into variable-length n-grams. Also, these n-grams must be "the best possible ones", i.e., having the maximum gv value. To achieve this goal, we will use the prefix tree of each category as a *deterministic finite automaton* (DFA) to recognize the most relevant sequences. Virtually, every node will we considered as a final state if its gv is greater or equal to a small constant ϵ . Thus, every DFA will advance its input cursor until no valid transition could be applied, then the state (node) with the highest gv value will be selected. This process is illustrated in more detail in Figure 4.

Finally, the formal algorithm is given in Algorithm 2.⁴ [2] so that, when called with $n \leq 1$, it will call our new function, CLASSIFY-SENTENCE. Note that instead of splitting the sentences into words simply by using a delimiter, now we are calling a PARSE function on line 6. PARSE intelligently splits the sentence into a list of variable length n-grams. This is done by calling the BEST-N-GRAM function on line 20 which carries out the process illustrated in Figure 4 to return the best n-gram for a given category.

4. Experimental results

4.1. Tasks and datasets

Experiments were conducted on three of the CLEF's eRisk open tasks, namely eRisk 2017 and 2018 early depression detection [11, 12] and eRisk 2018 early anorexia detection [12]. These tasks focused on sequentially processing the content posted by users on Reddit. Thus, the

³See Algorithm 1 from the original work [2].

⁴Note that for this algorithm to be included as part of the SS3's overall classification algorithm, we only need to modify the definition of CLASSIFY-AT-LEVEL(text, n) defined in Algorithm 1 of the original paper

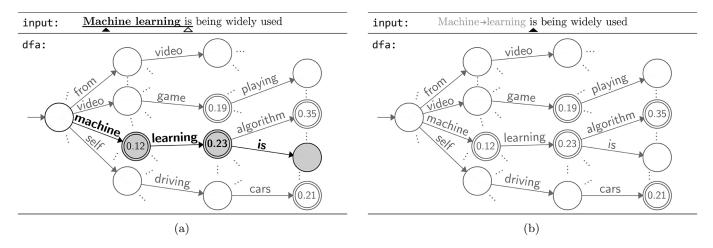


Figure 4: Example of recognizing the best n-gram for the first sentence block of Figure 2, "Machine learning is being widely used". For simplicity in this example, we only show the *technology*'s DFA. There are conceptually 2 cursors, the black one (\triangle) represents the input cursor and the white one (\triangle) the "lookahead" cursor to feed the automatons. (a) The lookahead cursor has advanced feeding the DFA with 3 words ("machine", "learning", and "is") until no more state transitions were available. There were two possible final states, one for "machine" and another for "machine \rightarrow learning", the latter is selected since it has the highest gv (0.23); (b) Finally, after the bigram "machine \rightarrow learning" was recognized (see the first two word blocks painted in gray in Figure 2), the input cursor advanced 2 positions and is ready to start the process again using "is" as the first word to feed the automatons.

datasets that were used in these tasks are collections of writings (submissions) posted by a subset of Reddit users (referred to as "subjects"). In order to compare the results among different participants, as usual, each dataset is split into a training set and a test set. Participating research teams were given the training set to train and tune their models offline and were allowed to submit up to five models each. To carry out the test phase, eRisk organizers divided each user's writing history into 10 chunks.⁵ Classifiers were given each user's history, one chunk at a time, and after receiving each chunk, they could either classify the user as depressed/anorexic or wait for the next chunk.

Furthermore, models had to make the correct decision as early as possible since their performance was measured taking into account not only the effectiveness but also the delay of their decisions. Namely, the evaluation metric that was used is called *Early Risk Detection Error* (ERDE). The ERDE measure was firstly introduced by Losada et al. [11], it was designed to take into account not only the correctness of decisions but also the delay taken to emit them. The delay is measured by counting the number (k)of different textual items seen before making the binary decision (d), which could be positive (p) or negative (n). Formally, the ERDE measure is defined as follows:

$$ERDE_o(d,k) = \begin{cases} c_{fp} & if \ d = p \ AND \ truth = n \\ c_{fn} & if \ d = n \ AND \ truth = p \\ lc_o(k) \cdot c_{tp} \ if \ d = p \ AND \ truth = p \\ 0 & if \ d = n \ AND \ truth = n \end{cases}$$

Where the sigmoid *latency cost function*, $lc_o(k)$ is defined by:

$$lc_o(k) = 1 - \frac{1}{1 + e^{k-o}}$$

Note that the ERDE measure is parameterized by the o parameter, which acts as the "deadline" for decision making, i.e., if a correct positive decision is made in time k > o, it is taken by $ERDE_o$ as if it were incorrect (false positive). In our case, the performance of all participating models was measured using $ERDE_5$ and $ERDE_{50}$.

4.2. Implementation details

The new model implementation was coded in *Python* using only built-in functions and data structures (such as *dict, map* and *reduce* functions, etc.). The implementation was added to the official SS3's PyPI package, PySS3[1], and its source code is available at https://github.com/sergioburdisso/pyss3. During experimentation, in order to avoid wasting memory by letting the digital trees grow unnecessarily large, every million words a "pruning" procedure was executed in which all the nodes with a frequency less or equal than 10 were removed. We also fixed the maximum n-gram length to 3 (i.e., we set $MAX_LVL = 3$).⁶

Finally, since we wanted to perform a direct (and fair) comparison against the original SS3 model, we decided to use the same hyperparameter values that were used in the SS3 original paper [2]. Therefore, we set $\lambda = \rho = 1$ and $\sigma = 0.455$, which were originally selected by applying a grid search to minimize the $ERDE_{50}$ metric over the training data using 4-fold cross-validation. Furthermore, as in the original work, vector addition was used as the summary operator, \oplus_j , for all the levels. Likewise, the same policy

 $^{^5\}mathrm{Thus},$ each chunk contained 10% of the complete user's history.

 $^{^6 \}rm We$ tried using different values, from 2 to 10, but the best performance was obtained with $MAX_LVL=3.$

Algorithm 2 Sentence classification algorithm. MAP applies the gv function to every n-gram in ngrams and returns a list of resultant vectors. REDUCE reduces $ngrams_cvs$ to a single vector by applying the \oplus_0 operator cumulatively.

vec	tor by applying the \oplus_0 operator cumulatively.				
1:	function CLASSIFY-SENTENCE(<i>sentence</i>) returns a confidence vector				
2:	input: <i>sentence</i> , a sequence of lexical units				
3:	local variables: ngrams, a sequence of n-grams				
4:	ngrams_cvs, confidence vectors				
5:					
6:	$ngrams \leftarrow PARSE(sentence)$				
7:	$ngrams_cvs \leftarrow MAP(gv, ngrams)$				
8:	$\textbf{return} \text{ Reduce}(\oplus_0, ngrams_cvs)$				
9:	end function				
10:	function PARSE(sentence) returns a sequence of n-grams				
11:	input: <i>sentence</i> , a sequence of lexical units				
12:	global variables: <i>categories</i> , the learned categories				
13:	local variables: ngram, a sequence of words				
14:	<i>output</i> , a sequence of n-grams				
15:	bests, a list of n-grams				
16:					
17:	$cur \leftarrow$ the first term in <i>sentence</i>				
18:	while <i>cur</i> is not empty do				
19:	for each cat in $categories$ do				
20:	$bests[cat] \leftarrow \text{Best-N-Gram}(cat, cur)$				
21:	$ngram \leftarrow$ the n-gram with the highest gv in $bests$				
22:	add ngram to output				
23:	move cur forward ngram.LENGTH positions				
24:	return <i>output</i>				
25:	end function				
26:	function Best-N-GRAM $(cat, term)$ returns a n-gram				
27:	input: <i>cat</i> , a category				
28:	term, a cursor pointing to a term in the sentence				
29:	local variables: <i>state</i> , a node of <i>cat</i> .PREFIX-TREE				
30:	ngram, a sequence of words				
31:	$best_ngram$, a sequence of words				
32:					
33:	$state \leftarrow cat.$ Prefix-Tree.Root				
34:	add term to ngram				
35:	$best_ngram \leftarrow ngram$				

35: $best_ngram \leftarrow ngram$ 36:while state has a child for term do37: $state \leftarrow state.CHILD-NODE[term]$ 38: $term \leftarrow next word in the sentence$ 39:add term to ngram40:if $gv(ngram, cat) > gv(best_ngram, cat)$ then41: $best_ngram \leftarrow ngram$ 42:return $best_ngram$ 43:end function

for early classification was also applied, i.e., users were classified as positive as soon as the positive accumulated *confidence value* exceeded the negative one. Regarding preprocessing, as in the original work, no method was used except for simple accents removal, lowercase conversion, and tokenization.⁷ This experimental setting ensured that,

other than the addition of the variable-length word n-grams, no other factors were influencing the obtained results.

4.3. Results

As it is described in more detail in the overview of each task[11, 12] and the CLEF Working Notes,⁸ a total of 180 models were submitted to these three eRisk tasks, ranging from simple to more advanced deep learning models. For instance, some research groups used simple classifiers such as Multinomial Naive Bayes, Logistic Regression, or Support Vector Machine (SVM) while others made use of more advanced methods such as different types of Recurrent Neural Networks with embeddings, graph-based models, or even ensemble of multiple classifiers.

Results for each one of the three tasks are shown in Table 1, Table 2, and Table 3, respectively. As can be seen, although not significantly, τ -SS3 improves SS3's performance in all three tasks. Furthermore, τ -SS3 obtained the best $ERDE_{50}$ values in both depression detection tasks. However, it obtained the second-best value in the anorexia detection task; the best value was obtained by the FHDO-BCSGD[14] model, which consists of a Convolutional Neural Network (CNN) with *fastText* word embeddings. Regarding $ERDE_5$, τ -SS3 also outperformed all the other models in both the anorexia detection and the 2018 depression detection tasks. However, the best value in the 2018 depression detection task was obtained by the UNSLA[8] model, which consists of an SVM classifier using a novel (time-aware) document representation, called FTVT. It is worth mentioning that, although not included in the tables, the new model also improved the original SS3's performance in terms of the standard (timeless) measures, precision, recall, and F_1 . For instance, in the eRisk 2017 "Early Depression Detection" task, τ -SS3's recall, precision and F_1 were 0.55, 0.43 and 0.77 respectively, against SS3's 0.52, 0.44 and 0.63. Additionally, although these values were not the best among all participants, they were quite above the average (0.39, 0.36, and 0.51), which is not bad considering that our hyperparameter values were selected to optimize the $ERDE_{50}$ measure.

Results suggest that learned n-grams could contribute to improving the performance of the original model since, although not significantly, τ -SS3 outperformed SS3 in all three tasks. Furthermore, and perhaps more importantly, learned n-grams also contribute to improving visual explanations given by SS3, as illustrated in Figure 5.⁹

 $^{^{7}}$ We also tried performing stemming and lemmatization using the

Natural Language Toolkit (NLTK), but contrary to what we initially expected, the early classification performance was reduced.

⁸Section "Early risk prediction on the Internet" of the CLEF Working Notes for 2017 (http://ceur-ws.org/Vol-1866/) and 2018 (http://ceur-ws.org/Vol-2125/).

⁹We have built a live demo to try out τ -SS3 online, available at http://tworld.io/ss3, in which an interactive visual explanation, similar to the one shown in this figure, is given along with the classification result.

Table 1: Results on the eRisk 2017 "Early Depression Detection" task ordered by ERDE₅₀ (the lower, the better). A total of 30 models were submitted by 8 research teams. Here we are only showing the model with best $ERDE_5$ and the model with the best $ERDE_{50}$ of each participating team.

τ-SS3★ 12.6% 7.70% SS3★ 12.6% 8.12% UNSLA 13.66% 9.68% FHDO-BCSGA 12.82% 9.69%	
UNSLA 13.66% 9.68%	
FHDO-BCSGA 12.82% 9.69%	
UArizonaD 14.73% 10.23%	
FHDO-BCSGB 12.70% 10.39%	
UArizonaB 13.07% 11.63%	
UQAMD 13.23% 11.98%	
GPLC 14.06% 12.14%	
CHEPEA 14.75% 12.26%	
LyRE 13.74% 13.74%	

I have been seeing a therapist which I think is helping a little. Fact is, I was feeling really depressed and wanting to kill myself. I spent basically all of Feb in the hospital[...]

(a) Sentence-level explanation given by SS3

I have been seeing a therapist which I think is helping a little. Fact is, I was feeling really depressed and wanting to kill myself. I spent basically all of Feb in the hospital[...]

(b) Original word-level explanation, given by SS3

I have been seeing a therapist which I think is helping a little. Fact is, I was feeling really depressed and wanting to kill myself. I spent basically all of Feb in the hospital[...]

(c) New word-level explanation, given by τ -SS3

Figure 5: This figure shows a fragment of the visual explanation given by SS3 in Figure 9 of the original article [2]. It shows the subject 9579's writing 60 of the 2017 depression detection task. Blocks are painted proportionally to the true *confidence values* obtained for the "depressed" category after experimentation. This visual explanation is shown at two different levels: (a) sentences and (b) words. For comparison purposes, in (c), we now show the new visual explanation given by τ -SS3. Note that more useful information is now shown, namely the trigram "I was feeling" and the bigram "kill myself", improving the richness of visual explanations.

5. Conclusions and future work

In this article, we introduced τ -SS3, an extension of the SS3 classification model that allows it to learn and recognize variable-length word n-grams "on the fly." This extension gives τ -SS3 the ability to recognize useful patterns over text streams. The new model uses a *prefix tree* to store variable-length n-grams seen during training. The same data structure is then used as a DFA to recognize important word sequences as the input is read. Experimental results showed that, although not significantly, τ -SS3 outperformed SS3 in terms of standard performance metrics as well as the ERDE metrics. These results suggest that learned n-grams seem to positively contribute to

Table 2: Results on the eRisk 2018 "Early Depression Detection" task
ordered by $ERDE_{50}$ (the lower, the better). A total of 44 models
were submitted by 11 research teams. Here we are only showing the
model with best $ERDE_5$ and the model with the best $ERDE_{50}$ of
each participating team.

Model	$ERDE_5$	$ERDE_{50} \blacktriangle$
$ au$ -SS3 \star	9.48%	6.17%
$SS3 \star$	9.54%	6.35%
FHDO-BCSGB	9.50%	6.44%
FHDO-BCSGA	9.21%	6.68%
LIIRB	10.03%	7.09%
PEIMEXC	10.07%	7.35%
UNSLA	8.78%	7.39%
LIIRA	9.46%	7.56%
UQAMA	10.04%	7.85%
LIRMMD	11.32%	8.08%
UDCA	10.93%	8.27%
UPFA	10.01%	8.28%
RKMVERID	9.97%	8.63%
UDCC	9.47%	8.65%
RKMVERIC	9.81%	9.08%
LIRMMA	10.66%	9.16%
TBSA	10.81%	9.22%
TUA1C	10.86%	9.51%
TUA1A	10.19%	9.70%

the model's performance as well as to the expressiveness of visual explanations. Future research should focus on evaluating and analyzing the space and computational complexity of the algorithms and data structures. Furthermore, it could be interesting to analyze the impact of pruning procedures on both performance and computational resource savings.

References

- Burdisso, S.G., Errecalde, M., Montes-y Gómez, M.: PySS3: A python package implementing a novel text classifier with visualization tools for explainable AI. arXiv preprint arXiv:1912.09322 (2019)
- [2] Burdisso, S.G., Errecalde, M., y Gómez, M.M.: A text classification framework for simple and effective early depression detection over social media streams. Expert Systems with Applications 133, 182 – 197 (2019)
- [3] Burdisso, S.G., Errecalde, M., y Gómez, M.M.: UNSL at eRisk 2019: a unified approach for anorexia, self-harm and depression detection in social media. Working Notes of CLEF 2019 2380 (2019)
- [4] Chen, W., Zhang, Y., Yeo, C.K., Lau, C.T., Lee, B.S.: Unsupervised rumor detection based on users behaviors using neural networks. Pattern Recognition Letters 105, 226–233 (2018)
- [5] Crochemore, M., Lecroq, T.: Trie. Encyclopedia of Database Systems pp. 3179–3182 (2009)
- [6] Escalante, H.J., Villatoro-Tello, E., Garza, S.E., López-Monroy, A.P., Montes-y Gómez, M., Villaseñor-Pineda, L.: Early detection of deception and aggressiveness using profile-based representations. Expert Systems with Applications 89, 99–111 (2017)
- [7] Fredkin, E.: Trie memory. Communications of the ACM 3(9), 490–499 (1960)
- [8] Funez, D.G., Ucelay, M.J.G., Villegas, M.P., Burdisso, S.G., Cagnina, L.C., Montes-y Gómez, M., Errecalde, M.L.: Unsls

Table 3: Results on the eRisk 2018 "Early Anorexia Detection" task ordered by ERDE_{50} (the lower, the better). A total of 34 models were submitted by 9 research teams. Here we are only showing the model with best $ERDE_5$ and the model with the best $ERDE_{50}$ of each participating team.

Model	$ERDE_5$	$ERDE_{50} \blacktriangle$
FHDO-BCSGD	12.15%	5.96%
$ au$ -SS3 \star	11.31%	6.26%
FHDO-BCSGE	11.98%	6.61%
$SS3 \star$	11.56%	6.69%
FHDO-BCSGB	11.75%	6.84%
PEIMEXB	12.41%	7.79%
UNSLB	11.40%	7.82%
RKMVERIA	12.17%	8.63%
LIIRB	13.05%	10.33%
LIIRA	12.78%	10.47%
TBSA	13.65%	11.14%
UPFA	13.18%	11.34%
UPFD	12.93%	12.30%
TUA1C	13.53%	12.57%
LIRMMB	14.45%	12.62%
LIRMMA	13.65%	13.04%

participation at erisk 2018 lab. Working Notes of CLEF 2018 ${\bf 2125}~(2018)$

- [9] Iskandar, B.S.: Terrorism detection based on sentiment analysis using machine learning. Journal of Engineering and Applied Sciences 12(3), 691–698 (2017)
- [10] Losada, D.E., Crestani, F.: A test collection for research on depression and language use. In: Int. Conference of the Cross-Language Evaluation Forum for European Languages. pp. 28–39. Springer (2016)
- [11] Losada, D.E., Crestani, F., Parapar, J.: eRISK 2017: CLEF lab on early risk prediction on the internet: Experimental foundations. In: International Conference of the Cross-Language Evaluation Forum for European Languages. pp. 346–360. Springer (2017)
- [12] Losada, D.E., Crestani, F., Parapar, J.: Overview of erisk: early risk prediction on the internet. In: Int. Conference of the Cross-Language Evaluation Forum for European Languages. pp. 343–361. Springer (2018)
- [13] Ma, J., Gao, W., Mitra, P., Kwon, S., Jansen, B.J., Wong, K.F., Cha, M.: Detecting rumors from microblogs with recurrent neural networks. In: IJCAI. pp. 3818–3824 (2016)
- [14] Trotzek, M., Koitka, S., Friedrich, C.M.: Word embeddings and linguistic metadata at the CLEF 2018 tasks for early detection of depression and anorexia. Working Notes of CLEF 2018 2125 (2018)