Explicit Explore-Exploit Algorithms in Continuous State Spaces

Mikael Henaff

Microsoft Research mihenaff@microsoft.com

Abstract

We present a new model-based algorithm for reinforcement learning (RL) which consists of explicit exploration and exploitation phases, and is applicable in large or infinite state spaces. The algorithm maintains a set of dynamics models consistent with current experience and explores by finding policies which induce high disagreement between their state predictions. It then exploits using the refined set of models or experience gathered during exploration. We show that under realizability and optimal planning assumptions, our algorithm provably finds a near-optimal policy with a number of samples that is polynomial in a structural complexity measure which we show to be low in several natural settings. We then give a practical approximation using neural networks and demonstrate its performance and sample efficiency in practice.

1 Introduction

What is a good algorithm for systematically exploring an environment for the purpose of reinforcement learning? A good answer could make the application of deep RL to complex problems [31, 30, 28, 20] much more sample efficient. In tabular Markov Decision Processes (MDPs) with a small number of discrete states, model-based algorithms which perform exploration in a provably sample-efficient manner have existed for over a decade [24, 5, 47]. The first of these, known as the Explicit Explore-Exploit (E^3) algorithm [24], progressively builds a model of the environment's dynamics. At each step, the agent uses this model to plan, either to *explore* and reach an unknown state, or to *exploit* and maximize its reward within the states it knows well. By actively seeking out unknown states, the algorithm provably learns a near-optimal policy using a number of samples which is at most polynomial in the number of states. Many problems of interest, however, have a set of states which is infinite or extremely large (for example, all images represented with finite precision), and in these settings, tabular algorithms are no longer applicable.

In this work, we propose a new E^3 -style algorithm which operates in large or continuous state spaces. The algorithm maintains a set of dynamics models which are consistent with the agent's current experience, and explores the environment by executing policies designed to induce high disagreement between their predictions. We show that under realizability and optimal planning assumptions, our algorithm provably finds a near-optimal policy using a number of samples from the environment which is independent of the number of states, and is instead polynomial in the rank of the *model misfit matrix*, a structural complexity measure which we show to be low in natural settings such as small tabular MDPs, large MDPs with factored transition dynamics [23] and (potentially infinite) low rank MDPs. We then present a practical version of the algorithm using neural networks, and demonstrate its performance and sample efficiency empirically on several problems with large or continuous state spaces.

Algorithm 1 $(\mathcal{M}, \Pi, n, \epsilon, \phi)$

```
1: Inputs Initial model set \mathcal{M}, policy class \Pi, number of trajectories n, tolerance \epsilon, model error \phi.
 2: \mathcal{M}_1 \leftarrow \mathcal{M}
 3: Initialize replay buffer \mathcal{R} \leftarrow \emptyset.
 4: for t = 1, 2, ... do
           \pi_{\text{explore}}^t = \operatorname{argmax}_{\pi \in \Pi} \left[ v_{\text{explore}}(\pi, \mathcal{M}_t) \right]
           if v_{\text{explore}}(\pi_{\text{explore}}^t, \mathcal{M}_t) > \frac{\epsilon}{|\mathcal{A}|} then
 6:
                Collect dataset of n trajectories following \pi^t_{\text{explore}}, add to replay buffer \mathcal R
 7:
 8:
                 \mathcal{M}_{t+1} \leftarrow \mathtt{UpdateModelSet}(\mathcal{M}_t, \mathcal{R}, \phi)
 9:
                Choose any \tilde{M} \in \mathcal{M}_t
\pi_{\text{exploit}} = \operatorname{argmax}_{\pi \in \Pi} \left[ v_{\text{exploit}}(\pi, \tilde{M}) \right]
10:
11:
12:
                 Halt and return \pi_{\text{exploit}}
13:
            end if
14: end for
```

2 Algorithm

We consider an episodic, finite-horizon MDP setting defined by a tuple (S, A, M^*, R^*, H) . Here S is a set of states (which could be large or infinite), A is a discrete set of actions, M^* is the true (unknown) transition model mapping state-action pairs to distributions over next states, R^* is the true function mapping states to rewards in [0,1], and H is the horizon length. For simplicity we assume rewards are part of the state and the agent has access to R^* , so the task of predicting future rewards is included in that of predicting future states. A state $s \in S$ at time step h will be denoted by s_h .

The general form of our algorithm is given by Algorithm 1. At each epoch t, the algorithm maintains a set of dynamics models \mathcal{M}_t which are consistent with the experience accumulated so far, and searches for an exploration policy which will induce high disagreement between their predictions. If such a policy is found, it is executed and the set of models is updated to reflect the new experience. Otherwise, the algorithm switches to its exploit phase and searches for a policy which will maximize its predicted future rewards.

Let $P_M^{\pi,h}(\cdot)$ denote the distribution over states at time step h induced by sampling actions from policy π and transitions from model M, and let $\mathcal{D}(\pi,M,M',h)=\delta(P_M^{\pi,h}(\cdot),P_{M'}^{\pi,h}(\cdot))$, where δ denotes a distance measure between probability distributions such as KL divergence or total variation. The quantity which the exploration policy seeks to maximize at epoch t is given by:

$$v_{\text{explore}}(\pi, \mathcal{M}_t) = \max_{M, M' \in \mathcal{M}_t} \sum_{h=1}^{H} \mathcal{D}(\pi, M, M', h)$$

Maximizing this quantity can be viewed as solving a fictitious *exploration MDP*, whose state space is the concatenation of $|\mathcal{M}_t|$ state vectors in the original MDP, whose transition matrix consists of a block-diagonal matrix whose blocks are the transition matrices of the models in \mathcal{M}_t , and whose reward function is the distance measured using δ between the pairs of components of the state vector corresponding to different models. Importantly, searching for an exploration policy can be done internally by the agent and does not require any environment interaction, which will be key to the algorithm's sample efficiency.

Once the agent can no longer find a policy which induces sufficient disagreement between its candidate models in \mathcal{M}_t , it chooses a model and computes an exploitation policy using the model's predicted reward:

$$v_{\text{exploit}}(\pi, M) = \sum_{h=1}^{H} \sum_{s_h} P_M^{\pi, h}(s_h) R^{\star}(s_h)$$

3 Sample Complexity Analysis

3.1 Algorithm Instantiation

We first give an instantiation of Algorithm 1, called DREEM (DisagReement-led Elimination of Environment Models), for which we will prove sample complexity results. All proofs can be found in Appendix A. The algorithm starts with a large set of candidate models \mathcal{M} , which is assumed to contain the true model, and iteratively eliminates models which are not consistent with the experience gathered through the exploration policy. We will show that the number of samples needed to find a near-optimal policy is independent of the number of states, and is instead polynomial in $|\mathcal{A}|, H, \log |\mathcal{M}|, \log |\Pi|$, and the rank of the *model misfit matrix*, a quantity which we define below and which is low in natural settings. DREEM is identical to Algorithm 1, with the UpdateModelSet subroutine instantiated as follows:

Algorithm 2 UpdateModelSet($\mathcal{M}_t, \mathcal{R}, \phi$)

- 1: For each $M \in \mathcal{M}_t, h \leq H$, compute $\widetilde{\mathcal{W}}(\pi_{\mathrm{explore}}^t, M, h)$ using data from \mathcal{R} collected using the last exploration policy π_{explore}^t
- 2: $\mathcal{M}_{t+1} \leftarrow \{M \in \mathcal{M}_t : \widetilde{\mathcal{W}}(\pi_{\text{explore}}^t, M, h) \leq \phi \text{ for all } h \leq H\}$
- 3: Return \mathcal{M}_{t+1}

The quantity $W(\pi, M, h)$ can be thought of as the error of model M in parts of the state space visited by π at time step h, and is formally defined below.

Definition 1. The misfit of model M discovered by policy π at time step h is given by:

$$\mathcal{W}(\pi, M, h) = \mathbb{E}_{s_{h-1} \sim P_{M^{\star}}^{\pi, h-1}, a_{h-1} \sim U(\mathcal{A})} \left[\|P_{M}(\cdot | s_{h-1}, a_{h-1}) - P_{M^{\star}}(\cdot | s_{h-1}, a_{h-1}) \|_{TV} \right]$$

The empirical misfit estimated using a dataset collected by following π is denoted $\widetilde{\mathcal{W}}(\pi, M, h)$.

See Appendix A.1 for details on computing $\widetilde{\mathcal{W}}$. We will make use of the following two assumptions:

Assumption 1. \mathcal{M} contains the true model M^* and Π contains optimal policies for all models in \mathcal{M} .

Assumption 2. The policy optimizations in Algorithm 1 are performed exactly.

The first is a standard realizability assumption. The second assumes access to an optimal planner and has been used in several previous works [24, 23, 22, 5]. This does not mean that the planning problem is trivial, but is meant to separate the difficulty of planning from that of exploration.

We note that DREEM will not be computationally feasible for many problems since the sets \mathcal{M}_t will often be large, and the algorithm requires iterating over them during both the elimination and planning steps. However, it distills the key ideas of Algorithm 1 and demonstrates its sample efficiency when optimizations can be performed exactly. We will later give a practical instantiation of Algorithm 1 and demonstrate its sample efficiency empirically.

3.2 Structural Complexity Measure

Since we are considering settings where S is large or infinite, it is not meaningful to give sample complexity results in terms of the number of states, as is often done for tabular algorithms. We instead use a structural complexity measure which is independent of the number of states, and depends on the maximum rank over a set of error matrices, which we define next. 1

Definition 2. (Model Misfit Matrices) Let \mathcal{M} be a model class and Π a policy class. Define the set of matrices $A_1,...,A_H \in \mathbb{R}^{|\Pi| \times |\mathcal{M}|}$ by $A_h(\pi,M) = \mathcal{W}(\pi,M,h)$ for all $\pi \in \Pi$ and $M \in \mathcal{M}$.

Using the ranks of error matrices as complexity measures of RL environments was proposed in [21, 49]. Although the model misfit matrices A_h may themselves be very large, we show next that their ranks are in fact small in several natural settings.

 $^{^1}$ We use a generalized notion of rank with a condition on the row norms of the factorization: for an $m \times n$ matrix B, denote $rank(B,\beta)$ to be the smallest integer k such that $B=UV^{\top}$ with $U\in\mathbb{R}^{m\times k}, V\in\mathbb{R}^{n\times k}$ and for every pair of rows u_i,v_j we have $\|u_i\|_2\cdot\|v_j\|_2\leq \beta$. β appears in Lemma 3 and Theorem 1.

Proposition 1. Assume |S| is finite and let A_h be the matrix defined above. Then $rank(A_h) \leq |S|$.

Proposition 2. Let Γ denote the true transition matrix of size $|\mathcal{S}| \times |\mathcal{S} \times \mathcal{A}|$, with $\Gamma(s', (s, a)) = P_{M^*}(s'|s, a)$. Assume that there exist two matrices Γ_1, Γ_2 of sizes $|\mathcal{S}| \times K$ and $K \times |\mathcal{S} \times \mathcal{A}|$ such that $\Gamma = \Gamma_1 \Gamma_2$. Then $rank(A_h) \leq K$.

The next proposition, which is a straightforward adaptation of a result from [49] ², shows that the ranks of the model misfit matrices are also low in factored MDPs [23].

Proposition 3. Consider a factored MDP setting where the state space is given by $S = O^d$ where $d \in \mathbb{N}$ and O is a small finite set, and the transition matrix has a factored structure with L parameters. Then $rank(A_h) \leq L$.

3.3 Sample Complexity

Now that we have defined our structural complexity measure, we prove sample complexity results for DREEM. We will use a slightly different definition of $\mathcal{D}(\pi, M, M')$ than the one in Section 2, in that the last action is sampled uniformly:

Definition 3. (Predicted Model Disagreement Induced by Policy)

$$\mathcal{D}(\pi, M, M', h) = \sum_{s_{h-1}} \sum_{a_{h-1}} \sum_{s_h} \left| P_M(s_h | s_{h-1}, a_{h-1}) P_M^{\pi, h-1}(s_{h-1}) U(a_h) - P_{M'}(s_h | s_{h-1}, a_{h-1}) P_{M'}^{\pi, h-1}(s_{h-1}) U(a_h) \right|$$

We begin by proving a lemma which, intuitively, states that if a policy induces disagreement between two models of the environment, then it will also induce disagreement between at least one of these models and the true model. This means that by searching for and then executing a policy which induces disagreement between at least two models, the agent will collect experience from the environment which will enable it to invalidate at least one of them.

Lemma 1. Let \mathcal{M} be a set of models and Π a set of policies. If there exist $M, M' \in \mathcal{M}, \pi \in \Pi$ and $h \leq H$ such that $\mathcal{D}(\pi, M, M', h) > \alpha$, then there exists $h' \leq h$ such that $\mathcal{W}(\pi, M, h') > \frac{\alpha}{4|\mathcal{A}| \cdot H}$ or $\mathcal{W}(\pi, M', h') > \frac{\alpha}{4|\mathcal{A}| \cdot H}$ (or both).

Next, we give a lemma which states that at any time step, the agent has either found an exploration policy which will lead it to collect experience which allows it to reduce its set of candidate models, or has found an exploitation policy which is close to optimal. Here v_{π} is the value of π in the true MDP.

Lemma 2. (Explore or Exploit) Suppose the true model M^* is never eliminated. At iteration t, one of the following two conditions must hold: either there exists $M \in \mathcal{M}_t, h_t \leq H$ such that $\mathcal{W}(\pi_{\mathrm{explore}}^t, M, h_t) > \frac{\epsilon}{4H^2|\mathcal{A}|^2}$, or the algorithm returns π_{exploit} such that $v_{\pi_{\mathrm{exploit}}} > v_{\pi^*} - \epsilon$.

The above two lemmas state that at any time step, the agent either reduces its set of candidate models or finds an exploitation policy which is close to optimal. However, since the initial set of candidate models may be very large, we need to ensure that many models are discarded at each exploration step. Our next lemma bounds the number of iterations of the algorithm by showing that the set of candidate models is reduced by a constant factor at every step.

Lemma 3. (Iteration Complexity) Let $d = \max_{1 \leq h \leq H} rank(A_h)$ and $\phi = \frac{\epsilon}{24H^2|\mathcal{A}|^2\sqrt{d}}$. Suppose that $|\widetilde{\mathcal{W}}(\pi_{\mathrm{explore}}^t, M, h) - \mathcal{W}(\pi_{\mathrm{explore}}^t, M, h)| \leq \phi$ holds for all $t, h \leq H$ and $M \in \mathcal{M}$. Then the number of rounds of Algorithm 1 with the UpdateModelSet routine given by Algorithm 2 is at most $Hd\log(\frac{\beta}{2\phi})/\log(5/3)$.

The proof operates by representing each matrix A_h in factored form, which induces an embedding of each model in \mathcal{M}_t in a d-dimensional space. Minimum volume ellipsoids are then constructed around these embeddings. A geometric argument shows that the volume of these ellipsoids shrinks

²Appendix E.2, Proposition 2

by a constant factor from one iteration of the algorithm to the next, leading to a number of updates linear in d. Combining the previous lemmas with a concentration argument, we get our main result: **Theorem 1.** Assuming that $M^* \in \mathcal{M}$, for any $\epsilon, \delta \in (0,1]$ set $\phi = \frac{\epsilon}{24H^2|\mathcal{A}|^2\sqrt{d}}$ and denote $T = Hd\log(\frac{\beta}{2\phi})/\log(5/3)$. Run Algorithm 1 with inputs (\mathcal{M}, n, ϕ) where $n = \Theta(H^4|\mathcal{A}|^4d\log(T|\mathcal{M}||\Pi|/\delta)/\epsilon^2)$, and the UpdateModelSet routine is given by Algorithm 2. Then with probability at least $1 - \delta$, Algorithm 1 outputs a policy π_{exploit} such that $v_{\pi_{\text{exploit}}} \geq v_{\pi^*} - \epsilon$. The number of trajectories collected is at most $\tilde{O}\left(\frac{H^5d^2|\mathcal{A}|^4}{\epsilon^2}\log\left(\frac{T|\mathcal{M}||\Pi|}{\delta}\right)\right)$.

Note that the above result requires knowledge of d to set the ϕ and n parameters. If this quantity is unknown, it can be estimated using a doubling trick which does not affect the algorithm's asymptotic sample complexity. Details can be found in Appendix A.3.

4 Neural-E³: A Practical Instantiation

The above analysis shows that Algorithm 1 is sample efficient given an idealized instantiation, which may not be computationally practical for large model classes. Here we give a computationally efficient instantiation called Neural-E³, which requires implementing the UpdateModelSet routine and the planning routines.

4.1 Model Updates

We represent \mathcal{M}_t as an ensemble of action-conditional dynamics models $\{M_1,...,M_E\}$, parameterized by neural networks, which are trained to model the next-state distribution $P_{M^\star}(s_{h+1}|s_h,a)$ using the data from the replay buffer \mathcal{R} . The models are trained to minimize the following loss:

$$\mathcal{L}(M,\mathcal{R}) = \mathbb{E}_{(s_{h+1},a_h,s_h) \sim \mathcal{R}}[-\log P_M(s_{h+1}|s_h,a_h)]$$

The models in \mathcal{M}_1 are initialized with random weights and the subroutine UpdateModelSet in Algorithm 1 takes as input \mathcal{M}_t , performs N_{update} gradient updates to each of the models using different minibatches sampled from \mathcal{R} , and returns the updated set of models \mathcal{M}_{t+1} . The dynamics models can be deterministic or stochastic (for example, Mixture Density Networks [4] or Variational Autoencoders [26]).

4.2 Planning

The exploration and exploitation phases require computing a policy to optimize $v_{\rm explore}$ or $v_{\rm exploit}$ and executing it in the environment. If the environment is deterministic, policies can be represented as action sequences, in which case we use a generalized version of breadth-first search applicable in continuous state spaces. This uses a priority queue, where expanded states are assigned a priority based on their minimum distance to other states in the currently expanded search tree. Details can be found in Appendix B.2.1. For stochastic environments, we used implicit policies obtained using Monte-Carlo Tree Search (MCTS) [10], where each node in the tree consists of empirical distributions predicted by the different models conditioned on the action sequence leading to the node. The agent only executes the first action of the sequence returned by the planning procedure, and replans at every step to account for the stochasticity of the environment. See Appendix B.2.2 for details.

4.3 Exploitation with Off-Policy RL

For some problems with sparse rewards, it may be computationally impractical to use planning during the exploitation phase, even with a perfect model. Note that much of the exploration phase, which uses model disagreement as a fictitious reward, can be seen as an MDP with dense rewards, while the rewards in the true MDP may be sparse. In these settings, we use an alternative approach where a parameterized value function such as a DQN [31] is trained using the experience collected in the replay buffer during exploration. This can be done offline without collecting additional samples from the environment. We also found this useful for problems with antishaped rewards, where the MCTS procedure can be biased away from the optimal actions if they temporarily lead to lower reward than suboptimal ones.

4.4 Relationship between Idealized and Practical Algorithms

For both the idealized and practical algorithms, \mathcal{M}_t represents a set of models with low error on the current replay buffer. In the idealized algorithm, models with high error are eliminated explicitly in Algorithm 2, while in the practical algorithm, models with high error are avoided by the optimization procedure. The main difference between the two algorithms is that the idealized version maintains all models in the model class which have low error (which includes the true model), whereas the practical version only maintains a subset due to time and memory constraints. A potential failure mode of the practical algorithm would be if all the models wrongly agree in their predictions in some unexplored part of the state-action space which leads to high reward. However, in practice we found that using different initializations and minibatches was sufficient to obtain a diverse set of models, and that using even a relatively small ensemble (4 to 8 models) led to successful exploration.

5 Related Work

Theoretical guarantees for a number of model-based RL algorithms exist in the tabular setting [24, 5, 47, 45] and in the continuous setting when the dynamics are assumed to be linear [51, 1, 11]. The Metric- E^3 algorithm [22] operates in general state spaces, but its sample complexity depends on the covering number which may be exponential in dimension. The algorithm of [29] addresses general model classes and optimizes lower bounds on the value function, and provably converges to a *locally* optimal policy with a number of samples polynomial in the dimension of the state space. It also admits an approximate instantiation which was shown to work well in continuous control tasks. The work of [49] provides an algorithm which provably recovers a *globally* near-optimal policy with polynomial sample complexity using a structural complexity measure which we adapt for our analysis, but does not investigate practical approximations. The algorithm we analyze is fundamentally different from both of these approaches, as it uses disagreement over predicted states rather than optimism to drive exploration.

Our practical approximation is closely related to the MAX algorithm [44], which also uses disagreement between different models in an ensemble to drive exploration. Our version differs in a few ways i) we use maximal disagreement rather than variance to measure uncertainty, as this reflects our theoretical analysis ii) we define the exploration MDP differently, by propagating the state predictions of the different models rather than sampling at each step iii) we explicitly address the exploitation step, whereas they focused primarily on exploration. The work of [40] also used disagreement between single-step predictions to train an exploration policy.

Several works have empirically demonstrated the sample efficiency of model-based RL in continuous settings [2, 12, 46, 34, 8], including with high-dimensional images [17, 19, 16]. These have primarily focused on settings with dense rewards where simple exploration was sufficient, or where rich observational data was available.

Other approaches to exploration include augmenting rewards with exploration bonuses, such as inverse counts in the tabular setting [48, 27], pseudo-counts derived from density models over the state space [3, 38], prediction errors of either a dynamics model [39] or a randomly initialized network [7], or randomizing value functions [36, 37]. These have primarily focused on model-free methods, which have been known to have high sample complexity despite yielding good final performance.

6 Experiments

We now give empirical results for the Neural-E³ algorithm described in Section 4. See Appendix C for experimental details and https://github.com/mbhenaff/neural-e3 for source code.

6.1 Stochastic Combination Lock

We begin with a set of experiments on the stochastic combination lock environment described in [14] and shown in Figure 1(a). These environments consist of H levels with 3 states per level and 4 actions. Two of the states lead to high reward and the third is a dead state from which it is impossible to recover. The effect of actions are flipped with probability 0.1, and the one-hot state encodings are appended with random Bernoulli noise to increase the number of possible observations. We

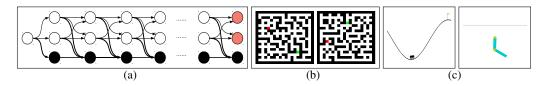


Figure 1: Environments tested. a) **Stochastic combination lock:** The agent must reach the red states to collect high reward while avoiding the dead states (black) from which it cannot recover. b) **Mazes:** The agent (green) must navigate through the maze to reach the goal (red). Different mazes are generated each episode, which requires generalizing across mazes (colors are changed here for readability) c) **Continuous Control:** Classic control tasks requiring non-trivial exploration.

experimented with two task variants: a first where the rewards are zero everywhere except for the red states, and a second where small, antishaped rewards encourage the agent to transition to the dead states (see Appendix C.1 for details). This tests an algorithm's robustness to poor local optima.

We compare against three other methods: a double DQN [18] with prioritized experience replay [41] using the OpenAI Baselines implementation [13], a Proximal Policy Optimization (PPO) agent [42], and a PPO agent with a Random Network Distillation (RND) exploration bonus [7]. For Neural-E³, we used stochastic dynamics models outputting the parameters of a multivariate Bernoulli distribution, and the MCTS procedure described in Appendix B.2.2 during the exploration phase. We used the DQN-based method described in Section 4.3 for the exploit phase.

Figure 2(a) shows performance across 5 random seeds for the first variant of the task. For all horizons, Neural-E³ achieves the optimal reward across most seeds. The DQN also performs well, although it often requires more samples than Neural-E³. For longer horizons, PPO never collects rewards, while PPO+RND eventually succeeds given a large number of episodes (see Appendix C.1).

Figure 2(b) shows results for the task variant with antishaped rewards. For longer horizons, Neural- E^3 is the only method to achieve the globally optimal reward, whereas none of the other methods get past the poor local optimum induced by the misleading rewards. Note that Neural- E^3 actually obtains *less* reward than the other methods during its exploration phase, but this pays off during exploitation since it enables the agent to eventually discover states with much higher reward.

6.2 Maze Environment

We next evaluated our approach on a maze environment, which is a modified version of the Collect domain [35], shown in Figure 1(b). States consist of RGB images where the three channels represent the walls, the agent and the goal respectively. The agent receives a reward of 2.0 for reaching the goal, -0.5 for hitting a wall and -0.2 otherwise. Mazes are generated randomly for each episode, thus the number of states is extremely large and the agent must learn to generalize across mazes. Our dynamics models are action-conditional convolutional networks taking as input an image and action and predicting the next image and reward. We used the deterministic search procedure described in Section B.2.1 for planning.

We compared to two other approaches. The first was a double DQN with prioritized experience replay as before. The second was a model-based agent identical to ours, except that it uses a uniform exploration policy during the explore phase. This is similar to the PETS algorithm [8] applied to discrete action spaces, as it optimizes rewards over an ensemble of dynamics models. We call this UE², for Uniform Explore Exploit.

Performance measured by reward across 3 random seeds is shown in Figure 2(c) for different maze sizes. The DQN agent is able to solve the smallest 5×5 mazes after a large number of episodes, but is not able to learn meaningful behavior for larger mazes. The UE² and Neural-E³ agents both perform similarly for the 5×5 mazes, but the relative performance of Neural-E³ improves as the size of the maze becomes larger. Note also that the Neural-E³ agent collects more reward during its exploration phase, even though it is not explicitly optimizing for reward but rather for model disagreement. Figure 5 in Appendix C.2 shows the model predictions for an action sequence executed by the Neural-E³ agent during the exploration phase. The predictions of the different models agree until the reward is reached, which is a rare event.

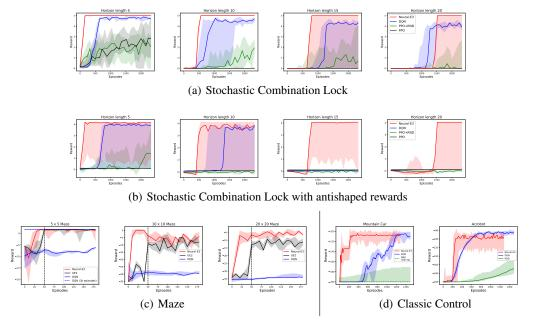


Figure 2: Comparison of methods across different domains. Solid lines represent median performance across seeds, shaded region represents range between best and worst seeds.

6.3 Continuous Control

We then evaluated our approach on two continuous control domains, shown in Figure 1(c). Mountain-Car [32] is an environment with simple non-linear dynamics and continuous state space $(S \subseteq \mathbb{R}^2)$ where the agent must drive an underpowered car up a steep hill, which requires building momentum by first driving up the opposite end of the hill. The agent only receives reward at the top of the hill, hence this requires non-trivial exploration. Acrobot [50] requires swinging a simple under-actuated robot above a given height, also with a continuous state space $(S \subseteq \mathbb{R}^6)$. Both tasks have discrete action spaces with $|\mathcal{A}| = 3$.

We found that even planning with a perfect model was computationally impractical due to the sparsity of rewards, hence we used the method described in section 4.3, where we trained a DQN offline using the data collected during exploration. Results for Neural-E³, DQN and RND agents across 5 random seeds are shown in Figure 2(d). For Mountain Car, the DQN is able to solve the task but requires around 1200 episodes to do so. Neural-E³ is able to quickly explore, and solves the task to a similar degree of success in under 300 episodes. The RND agent only starts to collect reward after 10K episodes. For the Acrobot task, Neural-E³ also explores quickly, although its increase in sample efficiency is less pronounced compared to the DQN. The RND agent is also able to make quicker progress on this task, which suggests that the exploration problem may not be as difficult.

7 Conclusion

This work extends the classic E^3 algorithm to operate in large or infinite state spaces. On the theoretical side, we present a model-elimination based version of the algorithm which provably requires only a polynomial number of samples to learn a near-optimal policy with high probability. Empirically, we show that this algorithm can be approximated using neural networks and still provide good sample efficiency in practice. An interesting direction for future work would be combining the exploration and exploitation phases in a unified process, which has been done in the tabular setting [5]. Another direction would be to explicitly encourage disagreement between different models in the ensemble for unseen inputs, in order to better approximate the maximal disagreement between models in a version space which we use in our idealized algorithm. Such ideas have been proposed in active learning [9] and contextual bandits [15], and could potentially be adapted to multi-step RL.

Acknowledgments

I would like to thank Akshay Krishnamurthy, John Langford, Alekh Agarwal and Miro Dudik for helpful discussions and feedback.

References

- [1] Y. Abbasi-Yadkori and C. Szepesvári. Regret bounds for the adaptive control of linear quadratic systems. In S. M. Kakade and U. von Luxburg, editors, *Proceedings of the 24th Annual Conference on Learning Theory*, volume 19 of *Proceedings of Machine Learning Research*, pages 1–26, Budapest, Hungary, 09–11 Jun 2011. PMLR.
- [2] C. G. Atkeson and J. C. Santamaria. A comparison of direct and model-based reinforcement learning. In *IN INTERNATIONAL CONFERENCE ON ROBOTICS AND AUTOMATION*, pages 3557–3564. IEEE Press, 1997.
- [3] M. G. Bellemare, S. Srinivasan, G. Ostrovski, T. Schaul, D. Saxton, and R. Munos. Unifying count-based exploration and intrinsic motivation. *CoRR*, abs/1606.01868, 2016.
- [4] C. M. Bishop. Mixture density networks. Technical report, 1994.
- [5] R. I. Brafman and M. Tennenholtz. R-max a general polynomial time algorithm for near-optimal reinforcement learning. *J. Mach. Learn. Res.*, 3:213–231, Mar. 2003.
- [6] G. Brockman, V. Cheung, L. Pettersson, J. Schneider, J. Schulman, J. Tang, and W. Zaremba. Openai gym, 2016.
- [7] Y. Burda, H. Edwards, A. Storkey, and O. Klimov. Exploration by random network distillation. In *International Conference on Learning Representations*, 2019.
- [8] K. Chua, R. Calandra, R. McAllister, and S. Levine. Deep reinforcement learning in a handful of trials using probabilistic dynamics models. In *NeurIPS*, 2018.
- [9] D. Cohn, L. Atlas, and R. Ladner. Improving generalization with active learning. *Machine Learning*, 15(2):201–221, May 1994.
- [10] R. Coulom. Efficient selectivity and backup operators in monte-carlo tree search. volume 4630, 05 2006.
- [11] S. Dean, H. Mania, N. Matni, B. Recht, and S. Tu. On the sample complexity of the linear quadratic regulator. *CoRR*, abs/1710.01688, 2017.
- [12] M. P. Deisenroth and C. E. Rasmussen. Pilco: A model-based and data-efficient approach to policy search. In *In Proceedings of the International Conference on Machine Learning*, 2011.
- [13] P. Dhariwal, C. Hesse, O. Klimov, A. Nichol, M. Plappert, A. Radford, J. Schulman, S. Sidor, Y. Wu, and P. Zhokhov. Openai baselines. https://github.com/openai/baselines, 2017.
- [14] S. Du, A. Krishnamurthy, N. Jiang, A. Agarwal, M. Dudik, and J. Langford. Provably efficient RL with rich observations via latent state decoding. In *Proceedings of the 36th International Conference on Machine Learning*, 2019.
- [15] D. J. Foster, A. Agarwal, M. Dudík, H. Luo, and R. E. Schapire. Practical contextual bandits with regression oracles. In *ICML*, volume 80 of *Proceedings of Machine Learning Research*, pages 1534–1543. PMLR, 2018.
- [16] D. Ha and J. Schmidhuber. Recurrent world models facilitate policy evolution. In S. Bengio, H. Wallach, H. Larochelle, K. Grauman, N. Cesa-Bianchi, and R. Garnett, editors, *Advances in Neural Information Processing Systems 31*, pages 2450–2462. Curran Associates, Inc., 2018.
- [17] D. Hafner, T. P. Lillicrap, I. Fischer, R. Villegas, D. Ha, H. Lee, and J. Davidson. Learning latent dynamics for planning from pixels. *CoRR*, abs/1811.04551, 2018.
- [18] H. v. Hasselt, A. Guez, and D. Silver. Deep reinforcement learning with double q-learning. In *Proceedings of the Thirtieth AAAI Conference on Artificial Intelligence*, AAAI'16, pages 2094–2100. AAAI Press, 2016.
- [19] M. Henaff, A. Canziani, and Y. LeCun. Model-predictive policy learning with uncertainty regularization for driving in dense traffic. In *International Conference on Learning Representations*, 2019.

- [20] M. Hessel, J. Modayil, H. P. van Hasselt, T. Schaul, G. Ostrovski, W. Dabney, D. Horgan, B. Piot, M. G. Azar, and D. Silver. Rainbow: Combining improvements in deep reinforcement learning. In AAAI, 2018.
- [21] N. Jiang, A. Krishnamurthy, A. Agarwal, J. Langford, and R. E. Schapire. Contextual decision processes with low Bellman rank are PAC-learnable. In D. Precup and Y. W. Teh, editors, *Pro*ceedings of the 34th International Conference on Machine Learning, volume 70 of Proceedings of Machine Learning Research, pages 1704–1713, International Convention Centre, Sydney, Australia, 06–11 Aug 2017. PMLR.
- [22] S. M. Kakade, M. Kearns, and J. Langford. Exploration in metric state spaces. In ICML, 2003.
- [23] M. Kearns and D. Koller. Efficient reinforcement learning in factored mdps. In *Proceedings of the 16th International Joint Conference on Artificial Intelligence Volume 2*, IJCAI'99, pages 740–747, San Francisco, CA, USA, 1999. Morgan Kaufmann Publishers Inc.
- [24] M. Kearns and S. Singh. Near-optimal reinforcement learning in polynomial time. *Mach. Learn.*, 49(2-3):209–232, Nov. 2002.
- [25] D. P. Kingma and J. Ba. Adam: A method for stochastic optimization, 2014. cite arxiv:1412.6980Comment: Published as a conference paper at the 3rd International Conference for Learning Representations, San Diego, 2015.
- [26] D. P. Kingma and M. Welling. Auto-encoding variational bayes, 2013. cite arxiv:1312.6114.
- [27] J. Z. Kolter and A. Y. Ng. Near-bayesian exploration in polynomial time. In *Proceedings of the 26th Annual International Conference on Machine Learning*, ICML '09, pages 513–520, New York, NY, USA, 2009. ACM.
- [28] T. P. Lillicrap, J. J. Hunt, A. Pritzel, N. Heess, T. Erez, Y. Tassa, D. Silver, and D. Wierstra. Continuous control with deep reinforcement learning. *CoRR*, abs/1509.02971, 2016.
- [29] Y. Luo, H. Xu, Y. Li, Y. Tian, T. Darrell, and T. Ma. Algorithmic framework for model-based deep reinforcement learning with theoretical guarantees. In *International Conference on Learning Representations*, 2019.
- [30] V. Mnih, A. P. Badia, M. Mirza, A. Graves, T. Lillicrap, T. Harley, D. Silver, and K. Kavukcuoglu. Asynchronous methods for deep reinforcement learning. In M. F. Balcan and K. Q. Weinberger, editors, *Proceedings of The 33rd International Conference on Machine Learning*, volume 48 of *Proceedings of Machine Learning Research*, pages 1928–1937, New York, New York, USA, 20–22 Jun 2016. PMLR.
- [31] V. Mnih, K. Kavukcuoglu, D. Silver, A. A. Rusu, J. Veness, M. G. Bellemare, A. Graves, M. Riedmiller, A. K. Fidjeland, G. Ostrovski, S. Petersen, C. Beattie, A. Sadik, I. Antonoglou, H. King, D. Kumaran, D. Wierstra, S. Legg, and D. Hassabis. Human-level control through deep reinforcement learning. *Nature*, 518(7540):529–533, Feb. 2015.
- [32] A. W. Moore. Efficient memory-based learning for robot control. Technical report, 1990.
- [33] A. Mueller. Integral probability metrics and their generating classes of functions. 1997.
- [34] A. Nagabandi, G. Kahn, R. S. Fearing, and S. Levine. Neural network dynamics for model-based deep reinforcement learning with model-free fine-tuning. pages 7559–7566, 05 2018.
- [35] J. Oh, S. Singh, and H. Lee. Value prediction network. In I. Guyon, U. V. Luxburg, S. Bengio, H. Wallach, R. Fergus, S. Vishwanathan, and R. Garnett, editors, *Advances in Neural Information Processing Systems 30*, pages 6118–6128. Curran Associates, Inc., 2017.
- [36] I. Osband, C. Blundell, A. Pritzel, and B. Van Roy. Deep exploration via bootstrapped dqn. In D. D. Lee, M. Sugiyama, U. V. Luxburg, I. Guyon, and R. Garnett, editors, *Advances in Neural Information Processing Systems* 29, pages 4026–4034. Curran Associates, Inc., 2016.
- [37] I. Osband, D. Russo, Z. Wen, and B. V. Roy. Deep exploration via randomized value functions. *CoRR*, abs/1703.07608, 2017.
- [38] G. Ostrovski, M. G. Bellemare, A. van den Oord, and R. Munos. Count-based exploration with neural density models. In *Proceedings of the 34th International Conference on Machine Learning Volume 70*, ICML'17, pages 2721–2730. JMLR.org, 2017.
- [39] D. Pathak, P. Agrawal, A. A. Efros, and T. Darrell. Curiosity-driven exploration by self-supervised prediction. 2017 IEEE Conference on Computer Vision and Pattern Recognition Workshops (CVPRW), pages 488–489, 2017.

- [40] D. Pathak, D. Gandhi, and A. Gupta. Self-supervised exploration via disagreement. In ICML, 2019
- [41] T. Schaul, J. Quan, I. Antonoglou, and D. Silver. Prioritized experience replay. CoRR, abs/1511.05952, 2016.
- [42] J. Schulman, F. Wolski, P. Dhariwal, A. Radford, and O. Klimov. Proximal policy optimization algorithms. *CoRR*, abs/1707.06347, 2017.
- [43] Z. Shangtong. Modularized implementation of deep rl algorithms in pytorch. https://github.com/ShangtongZhang/DeepRL, 2018.
- [44] P. Shyam, W. Jaskowski, and F. Gomez. Model-based active exploration. CoRR, abs/1810.12162, 2018.
- [45] J. Sorg, S. Singh, and R. L. Lewis. Variance-based rewards for approximate bayesian reinforcement learning. In *Proceedings of the Twenty-Sixth Conference on Uncertainty in Artificial Intelligence*, UAI'10, pages 564–571, Arlington, Virginia, United States, 2010. AUAI Press.
- [46] A. Srinivas, A. Jabri, P. Abbeel, S. Levine, and C. Finn. Universal planning networks: Learning generalizable representations for visuomotor control. In *Proceedings of the 35th International Conference on Machine Learning, ICML 2018, Stockholmsmässan, Stockholm, Sweden, July 10-15, 2018*, pages 4739–4748, 2018.
- [47] A. L. Strehl and M. L. Littman. A theoretical analysis of model-based interval estimation. In Proceedings of the 22Nd International Conference on Machine Learning, ICML '05, pages 856–863, New York, NY, USA, 2005. ACM.
- [48] A. L. Strehl and M. L. Littman. An analysis of model-based interval estimation for markov decision processes. *J. Comput. Syst. Sci.*, 74(8):1309–1331, Dec. 2008.
- [49] W. Sun, N. Jiang, A. Krishnamurthy, A. Agarwal, and J. Langford. Model-based reinforcement learning in contextual decision processes. *CoRR*, abs/1811.08540, 2018.
- [50] R. S. Sutton. Generalization in reinforcement learning: Successful examples using sparse coarse coding. In Advances in Neural Information Processing Systems 8, pages 1038–1044. MIT Press, 1996.
- [51] R. S. Sutton, C. Szepesvári, A. Geramifard, and M. Bowling. Dyna-style planning with linear function approximation and prioritized sweeping. In *Proceedings of the Twenty-Fourth Con*ference on *Uncertainty in Artificial Intelligence*, UAI'08, pages 528–536, Arlington, Virginia, United States, 2008. AUAI Press.

A Proofs

A.1 Computing Empirical Misfit

Estimating the misfit $\mathcal{W}(\pi,M,h)$ directly may not be possible when dealing with large state spaces, since a given roll-in state-action pair (s_{h-1},a_{h-1}) may only be observed once and we do not have access to the true model to compute the distribution $P_{M^\star}(\cdot|s_{h-1},a_{h-1})$. However, we can use an alternate approach based on Integral Probability Metrics (IPMs) [33] similar to that described in Appendix B of [49]. Let $\mathcal{F}=\{f:\mathcal{S}\times\mathcal{A}\times\mathcal{S}\to\mathbb{R}:\|f\|_{\infty}\leq 1\}$. Using this class of test functions, the total variation distance can be written as:

The next lemma shows that $\mathcal{W}(\pi,M,h)$ can be expressed using the IPM definition with the max operator placed outside both expectation operators. This will then allow us to estimate the misfit using a smaller (finite) set of test functions and apply concentration arguments to bound the difference between the true and estimated values.

Technical Lemma 1.

$$\mathcal{W}(\pi, M, h) =$$

$$\max_{f \in \mathcal{F}} \mathbb{E}_{s_{h-1} \sim P_{M^{\star}}^{\pi,h-1}, a_{h-1} \sim U(\mathcal{A})} \Big[\mathbb{E}_{s_{h} \sim P_{M}(\cdot | s_{h-1}, a_{h-1})} [f(s_{h-1}, a_{h-1}, s_{h})] - \mathbb{E}_{s_{h} \sim P_{M^{\star}}(\cdot | s_{h-1}, a_{h-1})} [f(s_{h-1}, a_{h-1}, s_{h})] \Big] \Big] \Big[\mathbb{E}_{s_{h} \sim P_{M^{\star}}(\cdot | s_{h-1}, a_{h-1})} \Big] \Big[\mathbb{E}_{s_{h} \sim P_{M^{\star}}(\cdot | s_{h-1}, a_{h-1})} \Big[\mathbb{E}_{s_{h} \sim P_{M^{\star}}(\cdot | s_{h-1}, a_{h-1})} \Big] \Big[\mathbb{E}_{s_{h} \sim P_{M^{\star}}(\cdot | s_{h-1}, a_{h-1})} \Big[\mathbb{E}_{s_{h} \sim P_{M^{\star}}(\cdot | s_{h-1}, a_{h-1})} \Big] \Big[\mathbb{E}_{s_{h} \sim P_{M^{\star}}(\cdot | s_{h-1}, a_{h-1})} \Big[\mathbb{E}_{$$

 $\begin{array}{l} \textit{Proof.} \ \ \text{Define} \ f_{s,a,M}^{\max} = \operatorname{argmax}_{f \in \mathcal{F}} g(M,f,s,a) \ \text{and} \ f_M^{\max} : \mathcal{S} \times \mathcal{A} \times \mathcal{S} \rightarrow \mathbb{R} \ \text{by} \ f_M^{\max}(s,a,s') = f_{s,a,M}^{\max}(s,a,s'). \ \text{Note that} \ \|f_M^{\max}\|_{\infty} \leq 1 \ \text{so} \ f_M^{\max} \in \mathcal{F}. \end{array}$

We can then write:

$$\begin{split} \mathcal{W}(\pi, M, h) &= \mathbb{E}_{s_{h-1} \sim P_{M}^{\pi,h-1}, a_{h-1} \sim U(\mathcal{A})} \big[\max_{f \in \mathcal{F}} g(M, f, s_{h-1}, a_{h-1}) \big] \\ &= \mathbb{E}_{s_{h-1} \sim P_{M}^{\pi,h-1}, a_{h-1} \sim U(\mathcal{A})} \big[g(M, f_{s_{h-1}, a_{h-1}, M}^{\max}, s_{h-1}, a_{h-1}) \big] \\ &= \mathbb{E}_{s_{h-1} \sim P_{M}^{\pi,h-1}, a_{h-1} \sim U(\mathcal{A})} \big[g(M, f_{M}^{\max}, s_{h-1}, a_{h-1}) \big] \\ &\leq \max_{f \in \mathcal{F}} \mathbb{E}_{s_{h-1} \sim P_{M}^{\pi,h-1}, a_{h-1} \sim U(\mathcal{A})} \big[g(M, f, s_{h-1}, a_{h-1}) \big] \end{split}$$

Now let f^* be the function which maximizes the last quantity. We then have:

$$\max_{f \in \mathcal{F}} \mathbb{E}_{s_{h-1} \sim P_{M^{\star}}^{\pi,h-1}, a_{h-1} \sim U(\mathcal{A})} [g(M, f, s_{h-1}, a_{h-1})]$$

$$= \mathbb{E}_{s_{h-1} \sim P_{M^{\star}}^{\pi,h-1}, a_{h-1} \sim U(\mathcal{A})} [g(M, f^{\star}, s_{h-1}, a_{h-1})]$$

$$\leq \mathbb{E}_{s_{h-1} \sim P_{M^{\star}}^{\pi,h-1}, a_{h-1} \sim U(\mathcal{A})} [\max_{f \in \mathcal{F}} g(M, f, s_{h-1}, a_{h-1})]$$

$$= \mathcal{W}(\pi, M, h)$$

Combining the two inequalities gives the result.

We next define a new set of functions $\widetilde{\mathcal{F}}$ as follows. Let

$$f_{\pi,M,h} = \operatorname{argmax}_{f \in \mathcal{F}} \mathbb{E}_{s_{h-1} \sim P_{M,\star}^{\pi,h-1}, a_{h-1} \sim U(\mathcal{A})} \left[g(M, f, s_{h-1}, a_{h-1}) \right]$$

and $\widetilde{\mathcal{F}} = \{\pm f_{\pi,M,h} : \pi \in \Pi, M \in \mathcal{M}, h \in [H]\}$. We then have:

$$\begin{split} \mathcal{W}(\pi, M, h) &= \max_{f \in \mathcal{F}} \mathbb{E}_{s_{h-1} \sim P_{M^\star}^{\pi, h-1}, a_{h-1} \sim U(\mathcal{A})} \Big[g(M, f, s_{h-1}, a_{h-1}) \Big] \\ &= \max_{f \in \widetilde{\mathcal{F}}} \mathbb{E}_{s_{h-1} \sim P_{M^\star}^{\pi, h-1}, a_{h-1} \sim U(\mathcal{A})} \Big[g(M, f, s_{h-1}, a_{h-1}) \Big] \end{split}$$

The misfit can thus be computed using a smaller (finite) set of test functions $\widetilde{\mathcal{F}}$, with size $|\widetilde{\mathcal{F}}| \leq |\Pi| \cdot |\mathcal{M}| \cdot H$.

Given a dataset $\mathcal{R}_{\pi} = \{(s_{h-1}^{(i)}, a_{h-1}^{(i)}, s_h^{(i)}\}_{n=1}^n$ generated by following policy π , we estimate the empirical misfit for a model M at time step h using $\widetilde{\mathcal{F}}$ as follows:

$$\widetilde{\mathcal{W}}(\pi, M, h) = \max_{f \in \widetilde{\mathcal{F}}} \frac{1}{n} \sum_{i=1}^{n} \left[\mathbb{E}_{s_h \sim P_M(\cdot | s_{h-1}, a_{h-1})} [f(s_{h-1}, a_{h-1}, s_h)] - f(s_{h-1}^{(i)}, a_{h-1}^{(i)}, s_h^{(i)})] \right]$$

Technical Lemma 2. (Deviation Bound for $\widetilde{\mathcal{W}}(\pi, M, h)$). Fix h and $\pi \in \Pi$. Sample a dataset $\left\{ (s_{h-1}^{(i)}, a_{h-1}^{(i)}, s_h^{(i)}) \right\}_{i=1}^n$ of size n with:

$$s_{h-1}^{(i)} \sim P_{M^\star}^{\pi,h-1}, a_{h-1}^{(i)} \sim U(\mathcal{A}), s_h^{(i)} \sim P_{M^\star}(\cdot|s_{h-1}^{(i)}, a_{h-1}^{(i)})$$

Then with probability at least $1 - \delta$, we have for all $M \in \mathcal{M}$:

$$\left|\widetilde{\mathcal{W}}(\pi, M, h) - \mathcal{W}(\pi, M, h)\right| \leq \frac{4\log(2|\mathcal{M}||\Pi|H/\delta)}{3n} + 4\sqrt{\frac{2\log(2|\mathcal{M}||\Pi|H/\delta)}{n}}$$

Proof. Fix $M \in \mathcal{M}$ and $f \in \widetilde{\mathcal{F}}$. Define the random variable $z_i(M, f)$ as

$$z_i(M,f) = \mathbb{E}_{s_h \sim P_M(\cdot \mid s_{h-1}^{(i)}, a_{h-1}^{(i)})} f(s_{h-1}^{(i)}, a_{h-1}^{(i)}, s_h) - f(s_{h-1}^{(i)}, a_{h-1}^{(i)}, s_h^{(i)})$$

The expectation is given by:

$$\mathbb{E}[z_i(M,f)] = \mathbb{E}_{s_{h-1} \sim P_{M^\star}^{\pi,h}, a_{h-1} \sim U} \Big[\mathbb{E}_{s_h \sim P_M(\cdot | s_{h-1}, a_{h-1})} [f(s_{h-1}, a_{h-1}, s_h)] - \mathbb{E}_{s_h \sim P_{M^\star}(\cdot | s_{h-1}, a_{h-1})} [f(s_{h-1}, a_{h-1}, s_h)] \Big] + \mathbb{E}[z_i(M,f)] = \mathbb{E}_{s_h \sim P_{M^\star}(\cdot | s_{h-1}, a_{h-1})} [f(s_{h-1}, a_{h-1}, s_h)] \Big] + \mathbb{E}[z_i(M,f)] = \mathbb{E}[z_h \sim P_{M^\star}(\cdot | s_{h-1}, a_{h-1})] \Big[\mathbb{E}[s_h \sim P_{M^\star}(\cdot | s_{h-1}, a_{h-1})] \Big] + \mathbb{E}[s_h \sim P_{M^\star}(\cdot | s_{h-1}, a_{h-1})] \Big[\mathbb{E}[s_h \sim P_{M^\star}(\cdot | s_{h-1}, a_{h-1})] \Big] \Big] + \mathbb{E}[s_h \sim P_{M^\star}(\cdot | s_{h-1}, a_{h-1})] \Big[\mathbb{E}[s_h \sim P_{M^\star}(\cdot | s_{h-1}, a_{h-1})] \Big] \Big[\mathbb{E}[s_h \sim P_{M^\star}(\cdot | s_{h-1}, a_{h-1})] \Big[\mathbb{E}[s_h \sim P_{M^\star}(\cdot | s_{h-1}, a_{h-1})] \Big] \Big] \Big[\mathbb{E}[s_h \sim P_{M^\star}(\cdot | s_{h-1}, a_{h-1})] \Big[\mathbb{E}[s_h \sim P_{M^\star}(\cdot | s_{h-1}, a_{h-1})] \Big] \Big[\mathbb{E}[s_h \sim P_{M^\star}(\cdot | s_{h-1}, a_{h-1})] \Big[\mathbb{E}[s_h \sim P_{M^\star}(\cdot | s_{h-1}, a_{h-1})] \Big] \Big] \Big[\mathbb{E}[s_h \sim P_{M^\star}(\cdot | s_{h-1}, a_{h-1})] \Big[\mathbb{E}[s_h \sim P_{M^\star}(\cdot | s_{h-1}, a_{h-1})] \Big] \Big[\mathbb{E}[s_h \sim P_{M^\star}(\cdot | s_{h-1}, a_{h-1})] \Big[\mathbb{E}[s_h \sim P_{M^\star}(\cdot | s_{h-1}, a_{h-1})] \Big] \Big[\mathbb{E}[s_h \sim P_{M^\star}(\cdot | s_{h-1}, a_{h-1})] \Big[\mathbb{E}[s_h \sim P_{M^\star}(\cdot | s_{h-1}, a_{h-1})] \Big[\mathbb{E}[s_h \sim P_{M^\star}(\cdot | s_{h-1}, a_{h-1})] \Big] \Big[\mathbb{E}[s_h \sim P_{M^\star}(\cdot | s_{h-1}, a_{h-1})] \Big[\mathbb{E}[s_h \sim P_{M^\star}(\cdot | s_{h-1$$

Note that $|z_i(M, f)| \le 2$ and $\operatorname{Var}(z_i(M, f)) \le 2$. Therefore we can apply Bernstein's inequality which states that for any ϵ :

$$P\Big[\Big|\sum_{i=1}^{n}(z_{i}(M,f) - \mathbb{E}[z_{i}(M,f))\Big| > \epsilon\Big] \le 2\exp\Big(-\frac{\epsilon^{2}/2}{\sum_{i=1}^{n}\mathbb{E}[(z_{i}(M,f) - \mathbb{E}[z_{i}(M,f)])^{2}] + 2\epsilon/3}\Big)$$
$$\le 2\exp\Big(-\frac{\epsilon^{2}/2}{2n + 2\epsilon/3}\Big) \triangleq \delta$$

Solving for ϵ in terms of δ , we get: $\frac{\epsilon^2/2}{2n+2\epsilon/3} = \log(2/\delta) \implies \epsilon^2 - 4n\log(2/\delta) - \frac{2}{3}\epsilon\log(2/\delta) = 0$. Applying the quadratic formula then gives us:

$$\epsilon = \frac{1}{3}\log(2/\delta) + \frac{1}{2}\sqrt{(\frac{2}{3}\log(2/\delta))^2 + 16n\log(2/\delta)}$$

$$\leq \frac{1}{3}\log(2/\delta) + \frac{1}{2}\sqrt{(\frac{2}{3}\log(2/\delta))^2} + \sqrt{16n\log(2/\delta)}$$

$$= \frac{2}{3}\log(2/\delta) + 4\sqrt{n\log(2/\delta)}$$

Therefore with probability at least $1 - \delta$ we have:

$$\left| \sum_{i=1}^{n} (z_i(M, f) - \mathbb{E}[z_i(M, f))) \right| < \epsilon \le \frac{2}{3} \log(2/\delta) + 4\sqrt{n \log(2/\delta)}$$

And therefore:

$$\left| \left[\frac{1}{n} \sum_{i=1}^{n} (z_i(M, f)) \right] - \mathbb{E}[z_i(M, f)] \right| \le \frac{2 \log(2/\delta)}{3n} + 4 \frac{\sqrt{n \log(2/\delta)}}{n} = \frac{2 \log(2/\delta)}{3n} + 4 \sqrt{\frac{\log(2/\delta)}{n}}$$

Via a union bound over \mathcal{M} and $\widetilde{\mathcal{F}}$, we have that for all pairs $M \in \mathcal{F}$ and $f \in \widetilde{\mathcal{F}}$, with probability at least $1 - \delta$:

$$\left| \left[\frac{1}{n} \sum_{i=1}^{n} (z_i(M, f)) - \mathbb{E}[z_i(M, f)] \right| \le \frac{2 \log(2|\mathcal{M}||\widetilde{\mathcal{F}}|/\delta)}{3n} + 4\sqrt{\frac{\log(2|\mathcal{M}||\widetilde{\mathcal{F}}|/\delta)}{n}}$$

$$\le \frac{2 \log(2|\mathcal{M}|^2|\Pi|H/\delta)}{3n} + 4\sqrt{\frac{\log(2|\mathcal{M}|^2|\Pi|H/\delta)}{n}}$$

$$\le \frac{4 \log(2|\mathcal{M}||\Pi|H/\delta)}{3n} + 4\sqrt{\frac{2 \log(2|\mathcal{M}||\Pi|H/\delta)}{n}}$$

Note that $\mathcal{W}(\pi, M, h) = \max_{f \in \widetilde{\mathcal{F}}} \mathbb{E}[z_i(M, f)]$ and $\widetilde{\mathcal{W}}(\pi, M, h) = \max_{f \in \widetilde{\mathcal{F}}} \frac{1}{n} \sum_{i=1}^n z_i(M, f)$. For a fixed M, we have shown uniform convergence over $\widetilde{\mathcal{F}}$ which implies that the empirical and population maxima must be similarly close, which yields the result.

A.2 Main Results

Proposition 1. Assume |S| is finite and let A_h be the matrix defined above. Then $rank(A_h) \leq |S|$.

Proof. This proposition is a special case of Proposition 2 so the proof carries over. It can also be shown with a direct argument as follows. Define the matrix $U_h \in \mathbb{R}^{|\Pi| \times |\mathcal{S}|}$ by $U_h(\pi,s) = P_{M^*}^{\pi,h-1}(s)$ and the matrix $V_h \in \mathbb{R}^{|\mathcal{M}| \times |\mathcal{S}|}$ by $V_h(M,s) = \mathbb{E}_{a \sim U(\mathcal{A})}[\|P_M(\cdot|s,a) - P_{M^*}(\cdot|s,a)\|_{TV}]$.

14

Then we can write:

$$A_{h}(\pi, M) = \mathcal{W}(\pi, M, h) = \mathbb{E}_{s \sim P_{M^{\star}}^{\pi, h-1}, a \sim U(\mathcal{A})} [||P_{M}(\cdot|s, a) - P_{M^{\star}}(\cdot|s, a)||_{TV}]$$

$$= \sum_{s} P_{M^{\star}}^{\pi, h-1}(s) \mathbb{E}_{a \sim U(\mathcal{A})} [||P_{M}(\cdot|s, a) - P_{M^{\star}}(\cdot|s, a)||_{TV}]$$

$$= \sum_{s} U_{h}(\pi, s) V_{h}(M, s)$$

Therefore we have $A_h = U_h V_h^{\top}$ and so $rank(A_h) \leq |\mathcal{S}|$.

Proposition 2. Let Γ denote the true transition matrix of size $|\mathcal{S}| \times |\mathcal{S} \times \mathcal{A}|$, with $\Gamma(s', (s, a)) = P_{M^{\star}}(s'|s, a)$. Assume that there exist two matrices Γ_1, Γ_2 with sizes $|\mathcal{S}| \times K$ and $K \times |\mathcal{S} \times \mathcal{A}|$ such that $\Gamma = \Gamma_1 \Gamma_2$. Then $rank(A_h) \leq K$.

Proof. We first define the vectors $z^{\pi,h}$ of size K as follows:

$$z_k^{\pi,h} = \sum_{s_{h-1}} \sum_{a_{h-1}} P_{M^*}^{\pi,h-1}(s_{h-1}) \pi(a_{h-1}|s_{h-1}) \Gamma_2(k,(s_{h-1},a_{h-1}))$$

This allows us to rewrite:

$$\begin{split} P_{M^{\star}}^{\pi,h}(s_h) &= \sum_{s_{h-1}} \sum_{a_{h-1}} P_{M^{\star}}^{\pi,h-1}(s_{h-1}) \pi(a_{h-1}|s_{h-1}) P_{M^{\star}}(s_h|s_{h-1},a_{h-1}) \\ &= \sum_{s_{h-1}} \sum_{a_{h-1}} \sum_{k=1}^K P_{M^{\star}}^{\pi,h-1}(s_{h-1}) \pi(a_{h-1}|s_{h-1}) \Gamma_2(k,(s_{h-1},a_{h-1})) \Gamma_1(s_h,k) \\ &= \sum_{k=1}^K z_k^{\pi,h} \Gamma_1(s_h,k) \end{split}$$

We can now rewrite the witnessed model misfit as follows:

$$\begin{split} \mathcal{W}(\pi, M, h) &= \mathbb{E}_{s_{h-1} \sim P_{M^{\star}}^{\pi, h-1}, a_{h-1} \sim U(\mathcal{A})} \big[\| P_{M}(\cdot | s_{h-1}, a_{h-1}) - P_{M^{\star}}(\cdot | s_{h-1}, a_{h-1}) \|_{TV} \big] \\ &= \sum_{s_{h-1}} \sum_{a_{h-1}} P_{M^{\star}}^{\pi, h-1}(s_{h-1}) \frac{1}{|\mathcal{A}|} \big[\| P_{M}(\cdot | s_{h-1}, a_{h-1}) - P_{M^{\star}}(\cdot | s_{h-1}, a_{h-1}) \|_{TV} \big] \\ &= \sum_{s_{h-1}} \sum_{a_{h-1}} \sum_{k=1}^{K} z_{k}^{\pi, h-1} \Gamma_{1}(s_{h-1}, k) \frac{1}{|\mathcal{A}|} \big[\| P_{M}(\cdot | s_{h-1}, a_{h-1}) - P_{M^{\star}}(\cdot | s_{h-1}, a_{h-1}) \|_{TV} \big] \\ &= \sum_{k=1}^{K} z_{k}^{\pi, h-1} \sum_{s_{h-1}} \sum_{a_{h-1}} \Gamma_{1}(s_{h-1}, k) \frac{1}{|\mathcal{A}|} \big[\| P_{M}(\cdot | s_{h-1}, a_{h-1}) - P_{M^{\star}}(\cdot | s_{h-1}, a_{h-1}) \|_{TV} \big] \end{split}$$

Define the matrices U_h and V_h of size $|\Pi| \times K$ and $|\mathcal{M}| \times K$ by:

$$\begin{split} U_h(\pi,k) &= z_k^{\pi,h-1} \\ V_h(M,k) &= \sum_{s_{k-1}} \sum_{a_{k-1}} \Gamma_1(s_{h-1},k) \frac{1}{|\mathcal{A}|} \big[\|P_M(\cdot|s_{h-1},a_{h-1}) - P_{M^\star}(\cdot|s_{h-1},a_{h-1})\|_{TV} \big] \end{split}$$

We then have $A_h = U_h V_h^{\top}$, which proves the desired result.

Lemma 1. Let \mathcal{M} be a set of models and Π a set of policies. If there exist $M, M' \in \mathcal{M}, \pi \in \Pi$ and $h \leq H$ such that $\mathcal{D}(\pi, M, M', h) > \alpha$, then there exists $h' \leq h$ such that $\mathcal{W}(\pi, M, h') > \frac{\alpha}{4|\mathcal{A}| \cdot H}$ or $\mathcal{W}(\pi, M', h') > \frac{\alpha}{4|\mathcal{A}| \cdot H}$ (or both).

Proof. If there exists $h' \leq h-1$ such that either $\mathcal{W}(\pi,M,h') > \frac{\alpha}{4|\mathcal{A}|\cdot H}$ or $\mathcal{W}(\pi,M',h') > \frac{\alpha}{4|\mathcal{A}|\cdot H}$ then we are done. Therefore assume that $\mathcal{W}(\pi,M,h'), \mathcal{W}(\pi,M',h') \leq \frac{\alpha}{4|\mathcal{A}|\cdot H}$ for all $h' \in [H-1]$. To keep notation light, for the following we will use the following abbreviations:

$$P_M^h := P_M(s_h|s_{h-1}, a_{h-1})$$
$$P_M^{\pi, h-1} := P_M^{\pi, h-1}(s_{h-1})$$

We now write:

$$\begin{split} &\mathcal{D}(\pi, M, M', h) \\ &= \frac{1}{|\mathcal{A}|} \sum_{s_{h-1}} \sum_{a_{h-1}} \sum_{s_h} |P_M^h P_M^{\pi,h-1} - P_{M'}^h P_{M'}^{\pi,h-1}| \\ &= \frac{1}{|\mathcal{A}|} \sum_{s_{h-1}} \sum_{a_{h-1}} \sum_{s_{h}} |P_M^h P_M^{\pi,h-1} - P_M^h P_{M'}^{\pi,h-1} - P_M^h P_{M^*}^{\pi,h-1} + P_M^h P_{M^*}^{\pi,h-1} + P_M^h P_{M^*}^{\pi,h-1} - P_M^h P_{M^*}^{\pi,h-1} - P_M^h P_{M^*}^{\pi,h-1}| \\ &= \frac{1}{|\mathcal{A}|} \sum_{s_{h-1}} \sum_{a_{h-1}} \sum_{s_{h}} |P_M^h (P_M^{\pi,h-1} - P_{M^*}^{\pi,h-1}) + P_{M'}^h (P_{M^*}^{\pi,h-1} - P_{M'}^{\pi,h-1}) + (P_M^h - P_{M'}^h) P_{M^*}^{\pi,h-1}| \\ &= \frac{1}{|\mathcal{A}|} \sum_{s_{h-1}} \sum_{a_{h-1}} \sum_{s_{h}} P_M^h |P_M^{\pi,h-1} - P_{M^*}^{\pi,h-1}| + P_{M'}^h |P_{M^*}^{\pi,h-1} - P_{M'}^{\pi,h-1}| + |P_M^h - P_{M'}^h |P_{M^*}^{\pi,h-1}| \\ &\leq \frac{1}{|\mathcal{A}|} \sum_{s_{h-1}} \sum_{a_{h-1}} \sum_{s_{h}} P_M^h |P_M^{\pi,h-1} - P_{M^*}^{\pi,h-1}| + P_{M'}^h |P_{M^*}^{\pi,h-1} - P_{M'}^{\pi,h-1}| + |P_M^h - P_{M^*}^h |P_{M^*}^{\pi,h-1} + |P_{M'}^h - P_{M^*}^{h,h}| P_{M^*}^{\pi,h-1}| \\ &= \frac{1}{|\mathcal{A}|} \sum_{s_{h-1}} \sum_{a_{h-1}} \sum_{s_{h}} P_M^h |P_M^{\pi,h-1} - P_{M^*}^{\pi,h-1}| + \frac{1}{|\mathcal{A}|} \sum_{s_{h-1}} \sum_{a_{h-1}} \sum_{s_{h}} P_M^h |P_M^{\pi,h-1} - P_{M^*}^{\pi,h-1}| + \frac{1}{|\mathcal{A}|} \sum_{s_{h-1}} \sum_{a_{h-1}} \sum_{s_{h}} |P_M^h - P_M^h |P_M^{\pi,h-1} - P_{M^*}^{\pi,h-1}| + P_M^h |P_M^{\pi,h-1} - P_M^{\pi,h-1}| \\ &= \frac{1}{|\mathcal{A}|} \sum_{s_{h-1}} \sum_{s_{h-1}} \sum_{s_{h}} \sum_{s_{h}} P_M^h |P_M^{\pi,h-1} - P_{M^*}^{\pi,h-1}| + \frac{1}{|\mathcal{A}|} \sum_{s_{h-1}} \sum_{s_{h-1}} \sum_{s_{h-1}} \sum_{s_{h}} |P_M^h - P_M^h |P_M^{\pi,h-1}| + P_M^h |P_M^{\pi,h-1} - P_M^{\pi,h-1}| + P_M^h |P_M^{\pi,h-1} - P_M^{\pi,h-$$

We now bound the first term in this sum:

$$\begin{split} &\frac{1}{|\mathcal{A}|} \sum_{s_{h-1}} \sum_{a_{h-1}} \sum_{s_{h}} P_{M}^{h} \left| P_{M}^{\pi,h-1} - P_{M^{\star}}^{\pi,h-1} \right| \\ &= \sum_{s_{h-1}} \left| P_{M}^{\pi,h-1} - P_{M^{\star}}^{\pi,h-1} \right| \\ &= \sum_{s_{h-1}} \left| \sum_{s_{h-2}} \sum_{a_{h-2}} \pi(a_{h-2}|s_{h-2}) (P_{M}^{h-1} P_{M}^{\pi,h-2} - P_{M^{\star}}^{h-1} P_{M^{\star}}^{\pi,h-2}) \right| \\ &= \sum_{s_{h-1}} \sum_{s_{h-2}} \sum_{a_{h-2}} \pi(a_{h-2}|s_{h-2}) \left| P_{M}^{h-1} P_{M}^{\pi,h-2} - P_{M^{\star}}^{h-1} P_{M^{\star}}^{\pi,h-2} - P_{M^{\star}}^{h-1} P_{M^{\star}}^{\pi,h-2} + P_{M}^{h-1} P_{M^{\star}}^{\pi,h-2} \right| \\ &= \sum_{s_{h-1}} \sum_{s_{h-2}} \sum_{a_{h-2}} \pi(a_{h-2}|s_{h-2}) \left| P_{M}^{h-1} (P_{M}^{\pi,h-2} - P_{M^{\star}}^{\pi,h-2}) + (P_{M}^{h-1} - P_{M^{\star}}^{h-1}) P_{M^{\star}}^{\pi,h-2} \right| \\ &\leq \sum_{s_{h-1}} \sum_{s_{h-2}} \sum_{a_{h-2}} \pi(a_{h-2}|s_{h-2}) \left| P_{M}^{h-1} (P_{M}^{\pi,h-2} - P_{M^{\star}}^{\pi,h-2}) \right| + \sum_{s_{h-1}} \sum_{s_{h-2}} \sum_{a_{h-2}} \pi(a_{h-2}|s_{h-2}) \left| (P_{M}^{h-1} - P_{M^{\star}}^{h-1}) P_{M^{\star}}^{\pi,h-2} \right| \\ &\leq \sum_{s_{h-2}} \sum_{s_{h-2}} \sum_{a_{h-2}} \pi(a_{h-2}|s_{h-2}) \left| P_{M}^{h-1} (P_{M}^{\pi,h-2} - P_{M^{\star}}^{\pi,h-2}) \right| + \sum_{s_{h-1}} \sum_{s_{h-2}} \sum_{a_{h-2}} \left| (P_{M}^{h-1} - P_{M^{\star}}^{h-1}) P_{M^{\star}}^{\pi,h-2} \right| \\ &= \sum_{s_{h-2}} \left[\sum_{s_{h-1}} \left[\sum_{a_{h-2}} \pi(a_{h-2}|s_{h-2}) \right] P_{M}^{h-1} \right] \left| P_{M}^{\pi,h-2} - P_{M^{\star}}^{\pi,h-2} \right| + |\mathcal{A}| \cdot \mathcal{W}(\pi, M, h-1) \\ &= \sum_{s_{h-2}} \left| P_{M}^{\pi,h-2} - P_{M^{\star}}^{\pi,h-2} \right| + |\mathcal{A}| \cdot \mathcal{W}(\pi, M, h-1) \\ &\leq \sum_{s_{h-2}} \left| P_{M}^{\pi,h-2} - P_{M^{\star}}^{\pi,h-2} \right| + |\mathcal{A}| \cdot \frac{\alpha}{4|\mathcal{A}| \cdot H} \\ &= \sum_{s_{h-2}} \left| P_{M}^{\pi,h-2} - P_{M^{\star}}^{\pi,h-2} \right| + \frac{\alpha}{4H} \end{aligned}$$

By induction on h, we have

$$\frac{1}{|\mathcal{A}|} \sum_{s_{h-1}} \sum_{a_{h-1}} \sum_{s_h} P_M^h |P_M^{\pi,h-1} - P_{M^\star}^{\pi,h-1}| = \sum_{s_{h-1}} \left| P_M^{\pi,h-1} - P_{M^\star}^{\pi,h-1} \right| \leq h \cdot \frac{\alpha}{4H} \leq \frac{\alpha}{4}$$

An analogous argument shows that

$$\frac{1}{|\mathcal{A}|} \sum_{s_{h-1}} \sum_{a_{h-1}} \sum_{s_h} |P^h_{M'}(P^{\pi,h-1}_{M'} - P^{\pi,h-1}_{M^\star})| \leq \frac{\alpha}{4}$$

Putting these together we have:

$$\alpha \leq \mathcal{D}(\pi, M, M', h) \leq \frac{1}{|\mathcal{A}|} \sum_{s_{h-1}} \sum_{a_{h-1}} \sum_{s_h} P_M^h |P_M^{\pi, h-1} - P_{M^*}^{\pi, h-1}|$$

$$+ \frac{1}{|\mathcal{A}|} \sum_{s_{h-1}} \sum_{a_{h-1}} \sum_{s_h} P_{M'}^h |P_{M^*}^{\pi, h-1} - P_{M'}^{\pi, h-1}| \mathcal{W}(\pi, M, h) + \mathcal{W}(\pi, M', h)$$

$$\leq \frac{\alpha}{4} + \frac{\alpha}{4} + \mathcal{W}(\pi, M, h) + \mathcal{W}(\pi, M', h)$$

$$= \frac{\alpha}{2} + \mathcal{W}(\pi, M, h) + \mathcal{W}(\pi, M', h)$$

Therefore $\mathcal{W}(\pi,M,h) + \mathcal{W}(\pi,M',h) \geq \alpha/2$ and since $\mathcal{W}(\pi,M,h), \mathcal{W}(\pi,M',h) \geq 0$ we have either $\mathcal{W}(\pi,M,h) \geq \frac{\alpha}{4} \geq \frac{\alpha}{4|\mathcal{A}|H}$ or $\mathcal{W}(\pi,M',h) \geq \frac{\alpha}{4} \geq \frac{\alpha}{4|\mathcal{A}|H}$, as desired. \square

Lemma 2. (Explore or Exploit) Suppose the true model M^* is never eliminated. At iteration t, one of the following two conditions must hold: either there exists $M \in \mathcal{M}_t, h_t \leq H$ such that $\mathcal{W}(\pi_{\mathrm{explore}}^t, M, h_t) > \frac{\epsilon}{4H^2|\mathcal{A}|^2}$, or the algorithm returns π_{exploit} such that $v_{\mathrm{maxploit}} > v_{\pi^*} - \epsilon$.

Proof. First consider the case where $v_{\mathrm{explore}}(\pi_{\mathrm{explore}}^t, \mathcal{M}_t) > \frac{\epsilon}{|\mathcal{A}|}$. Then by definition of v_{explore} there exists some M, M' and $h \in [H]$ such that $\mathcal{D}(\pi_{\mathrm{explore}}^t, M, M', h) > \frac{\epsilon}{H|\mathcal{A}|}$. By Lemma 1 we also have $\mathcal{W}(\pi_{\mathrm{explore}}^t, M, h_t) > \frac{\epsilon}{4H^2|\mathcal{A}|^2}$ or $\mathcal{W}(\pi_{\mathrm{explore}}^t, M', h_t) > \frac{\epsilon}{4H^2|\mathcal{A}|^2}$ for some $h_t \leq h$.

Now consider the case where $v_{\mathrm{explore}}(\pi_{\mathrm{explore}}^t, \mathcal{M}_t) \leq \frac{\epsilon}{|\mathcal{A}|}$. Since π_{exploit} is the optimal policy for \tilde{M} , we have $v_{\tilde{M}}^{\pi_{\mathrm{exploit}}} \geq v_{\tilde{M}}^{\pi^{\star}}$.

We will now bound $|v_{\tilde{M}}^{\pi^{\star}} - v_{M^{\star}}^{\pi^{\star}}|$:

$$|v_{\tilde{M}}^{\pi^{\star}} - v_{M^{\star}}^{\pi^{\star}}| = \left| \sum_{h=1}^{H} \sum_{s_h} P_{\tilde{M}}^{\pi^{\star},h}(s_h) R^{\star}(s_h) - \sum_{h=1}^{H} \sum_{s_h} P_{M^{\star}}^{\pi^{\star},h}(s_h) R^{\star}(s_h) \right|$$

$$= \left| \sum_{h=1}^{H} \sum_{s_h} (P_{\tilde{M}}^{\pi^{\star},h}(s_h) - P_{M^{\star}}^{\pi^{\star},h}(s_h)) R^{\star}(s_h) \right|$$

$$\leq \sum_{h=1}^{H} \sum_{s_h} |P_{\tilde{M}}^{\pi^{\star},h}(s_h) - P_{M^{\star}}^{\pi^{\star},h}(s_h)|$$

where we have used the fact that the per-timestep rewards are bounded by 1. Expanding further we get:

$$|v_{\tilde{M}}^{\pi^{\star}} - v_{M^{\star}}^{\pi^{\star}}| \leq \sum_{h=1}^{H} \sum_{s_{h}} |P_{\tilde{M}}^{\pi^{\star},h} - P_{M^{\star}}^{\pi^{\star},h}(s_{h})|$$

$$= \sum_{h=1}^{H} \sum_{s_{h}} \left| \sum_{s_{h-1}} \sum_{a_{h-1}} P_{\tilde{M}}^{\pi^{\star},h-1} \pi^{\star}(a_{h-1}|s_{h-1}) P_{\tilde{M}}^{h} - P_{M^{\star}}^{\pi^{\star},h-1} \pi^{\star}(a_{h-1}|s_{h-1}) P_{M^{\star}}^{h} \right|$$

$$\leq \sum_{h=1}^{H} \sum_{s_{h}} \sum_{s_{h-1}} \sum_{a_{h-1}} \left| P_{\tilde{M}}^{\pi^{\star},h-1} \pi^{\star}(a_{h-1}|s_{h-1}) P_{\tilde{M}}^{h} - P_{M^{\star}}^{\pi^{\star},h-1} \pi^{\star}(a_{h-1}|s_{h-1}) P_{M^{\star}}^{h} \right|$$

$$\leq \sum_{h=1}^{H} \sum_{s_{h}} \sum_{s_{h-1}} \left| P_{\tilde{M}}^{\pi^{\star},h-1} P_{\tilde{M}}^{h} - P_{M^{\star}}^{\pi^{\star},h-1} P_{M^{\star}}^{h} \right| \cdot |\mathcal{A}|$$

$$\leq \sum_{h=1}^{H} \mathcal{D}(\pi^{\star}, \tilde{M}, M^{\star}, h) |\mathcal{A}|$$

Note that $\sum_{h=1}^{H} \mathcal{D}(\pi^{\star}, \tilde{M}, M^{\star}, h) \leq v_{\text{explore}}(\pi^{\star}, \mathcal{M}_{t}) \leq v_{\text{explore}}(\pi^{t}_{\text{explore}}, \mathcal{M}_{t}) \leq \frac{\epsilon}{|\mathcal{A}|}$ since π^{t}_{explore} is the optimal policy for the exploration MDP. Therefore we have

$$|v_{\tilde{M}}^{\pi^{\star}} - v_{M^{\star}}^{\pi^{\star}}| \leq \frac{\epsilon}{|\mathcal{A}|} \cdot |\mathcal{A}| = \epsilon$$

Combining this with the fact that $v_{\tilde{M}}^{\pi_{\text{exploit}}} \geq v_{\tilde{M}}^{\pi^{\star}}$, we get $v_{M^{\star}}^{\pi_{\text{exploit}}} \geq v_{M^{\star}}^{\pi_{\text{exploit}}} - \epsilon$.

The proof for the following lemma can be found in [49] (Lemma 8).

Technical Lemma 3. Suppose that $|\widetilde{\mathcal{W}}(\pi_{\mathrm{explore}}^t, M, h_t) - \mathcal{W}(\pi_{\mathrm{explore}}^t, M, h_t)| \leq \phi$ holds for all t, h_t and $M \in \mathcal{M}$. Then:

- 1. $M^* \in \mathcal{M}_t$ for all t.
- 2. Denote $\widetilde{\mathcal{M}}_{t+1} = \{ M \in \widetilde{\mathcal{M}}_t : A_{h_t}(\pi^t_{\mathrm{explore}}, M) \leq 2\phi \}$ with $\widetilde{\mathcal{M}}_1 = \mathcal{M}$. We have $\mathcal{M}_t \subseteq \widetilde{\mathcal{M}}_t$ for all t.

Lemma 3. (Iteration Complexity) Let $d = \max_{1 \leq h \leq H} rank(A_h)$ and $\phi = \frac{\epsilon}{24H^2|A|^2\sqrt{d}}$. Suppose that $|\widetilde{\mathcal{W}}(\pi^t_{\mathrm{explore}}, M, h) - \mathcal{W}(\pi^t_{\mathrm{explore}}, M, h)| \leq \phi$ holds for all $t, h \leq H$ and $M \in \mathcal{M}$. Then the number of rounds of Algorithm 1 with the UpdateModelSet routine given by Algorithm 2 is at most $Hd\log(\frac{\beta}{2\phi})/\log(5/3)$.

Proof. From Lemma 2, if the algorithm does not terminate then we have $\pi_{\text{explore}}^t, h_t, M' \in \mathcal{M}_t$ such that:

$$\mathcal{W}(\pi_{\text{explore}}^t, M', h_t) > \frac{\epsilon}{4H^2|\mathcal{A}|^2} = 6\sqrt{d}\phi$$

which can be rewritten as:

$$A_{h_t}(\pi_{\text{explore}}^t, M') = U_{h_t}(\pi_{\text{explore}}^t)^{\top} V_{h_t}(M') > 6\sqrt{d\phi}.$$

For any h and t, denote O_t^h as the origin-centered minimum volume enclosing ellipsoid (MVEE) of $\{V_h(M): M \in \widetilde{\mathcal{M}}_t\}$. Also denote $O_{t,+}^{h_t}$ as the origin-centered MVEE of $\{v \in O_t^{h_t}: U_{h_t}(\pi_{\mathrm{explore}}^t))^\top v \leq 2\phi\}$. Note that by definition of $\widetilde{\mathcal{M}}_{t+1}$, for all $M \in \widetilde{\mathcal{M}}_{t+1}$ we have $A_{h_t}(\pi_{\mathrm{explore}}^t, M) = U_{h_t}(\pi_{\mathrm{explore}}^t)^\top V_{h_t}(M) \leq 2\phi$ and since $O_{t+1}^{h_t} \subseteq O_t^{h_t}$ we have $O_{t+1}^{h_t} \subseteq O_{t,+}^{h_t}$ and hence $\mathrm{vol}(O_t^{h_t}) \leq \mathrm{vol}(O_{t,+}^{h_t})$. See Figure 3 for an illustration.

We can then apply Lemma 11 in [21], (setting $B:=O_t^h, p:=U_{h_t}(\pi_{\mathrm{explore}}^t), v:=V_{h_t}(M'), \kappa:=6\sqrt{d}\phi$), and get:

$$\frac{\text{vol}(O_{t+1}^{h_t})}{\text{vol}(O_t^{h_t})} \le \frac{\text{vol}(O_{t,+}^{h_t})}{\text{vol}(O_t^{h_t})} \le 3/5$$

This shows that if the algorithm does not terminate, then we shrink the volume of $O_t^{h_t}$ by a constant factor. To show that the number of iterations is small, we must now show that the initial volume is not too large and the final volume is not too small. Denote $\Phi := \sup_{\pi \in \Pi} \|U_{h_t}(\pi)\|_2$ and $\Psi := \sup_{M \in \mathcal{M}} \|V_{h_t}(M)\|_2$. For O_1^h , we have that $\operatorname{vol}(O_1^h) \leq c_d \Psi^d$ where c_d is the volume of the unit Euclidean ball in d dimensions. For any t, we have

$$O_t^h \supseteq \{q \in \mathbb{R}^d : \max_{p:||p||_2 \le \Phi} q^\top p \le 2\phi\} = \{q \in \mathbb{R}^d : ||q||_2 \le 2\phi/\Phi\}$$

Hence, at termination we must have that $\operatorname{vol}(O_T^h) \geq c_d(2\phi/\Phi)^d$. Using the volume of O_1^h and the lower bound of the volume of O_T^h and the fact that every round we shrink the volume of $O_t^{h_t}$ by a constant factor, we must have that for any $h \in [H]$ the number of rounds for which $h_t = h$ is

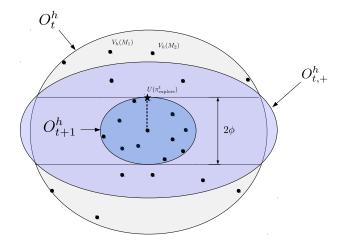


Figure 3: Illustration of geometric argument for d=2. Black dots represent embeddings of the models in \mathcal{M} , the star represents the embedding of the exploration policy π^t_{explore} .

at most $d \log(\frac{\Phi\Psi}{2\phi})/\log(5/3)$. Using the definition $\beta \geq \Phi\Psi$, this gives an iteration complexity of $Hd \log(\frac{\beta}{2\phi})/\log(5/3)$.

Theorem 1. Assuming that $M^* \in \mathcal{M}$, for any $\epsilon, \delta \in (0,1]$ set $\phi = \frac{\epsilon}{24H^2|\mathcal{A}|^2\sqrt{d}}$ and denote $T = Hd\log(\frac{\beta}{2\phi})/\log(5/3)$. Run Algorithm 1 with inputs (\mathcal{M}, n, ϕ) where $n = \Theta(H^4|\mathcal{A}|^4d\log(T|\mathcal{M}|/\delta)/\epsilon^2)$, and the UpdateModelSet routine given by Algorithm 2. Then with probability at least $1 - \delta$, Algorithm 1 outputs a policy π_{exploit} such that $v_{\pi_{\text{exploit}}} \geq v^* - \epsilon$. The number of trajectories collected is at most $\tilde{O}\left(\frac{H^5d^2|\mathcal{A}|^4}{\epsilon^2}\log\left(\frac{T|\mathcal{M}||\Pi|}{\delta}\right)\right)$.

Proof. We condition on the event that $|\widetilde{\mathcal{W}}(\pi_{\mathrm{explore}}^t, M, h) - \mathcal{W}(\pi_{\mathrm{explore}}^t, M, h)| \leq \phi$ for all t and $h \in [H], M \in \mathcal{M}$. Under this condition, by Lemma 3 we know that the algorithm must terminate in at most $Hd\log(\frac{\beta}{2\phi})/\log(5/3)$ iterations. Once the algorithm terminates, we know that we must have an ϵ -optimal policy by Lemma 2. Now we show that this condition holds with probability at least $1-\delta$. Applying Technical Lemma 2 and performing a union bound over all $h \in \{1, ..., H\}$ and $t \in \{1, ..., T\}$, we have that with probability at least $1-\delta$:

$$\begin{split} \left| \widetilde{\mathcal{W}}(\pi_{\text{explore}}^t, M, h) - \mathcal{W}(\pi_{\text{explore}}^t, M, h) \right| &\leq \frac{4 \log(4TH|\mathcal{M}||\Pi|/\delta)}{3n} + 4 \sqrt{\frac{\log(4TH|\mathcal{M}||\Pi|/\delta)}{n}} \\ &\leq 8 \sqrt{\frac{\log(4TH|\mathcal{M}||\Pi|/\delta)}{n}} \end{split}$$

for all T iterations of the algorithm and $n>4\log(4TH|\mathcal{M}||\Pi/\delta)/3$. Requiring this upper bound to be less than $\phi=\frac{\epsilon}{24H^2|\mathcal{A}|^2\sqrt{d}}$ and solving for n, we get:

$$8\sqrt{\frac{\log(4TH|\mathcal{M}||\Pi|/\delta)}{n}} \le \frac{\epsilon}{24H^2|\mathcal{A}|^2\sqrt{d}}$$
$$64\frac{\log(4TH|\mathcal{M}||\Pi|/\delta)}{n} \le \frac{\epsilon^2}{576H^4|\mathcal{A}|^4d}$$
$$\frac{36864H^4|\mathcal{A}|^4d\log(4TH|\mathcal{M}||\Pi|/\delta)}{\epsilon^2} \le n$$

Since we are sampling this number of trajectories at each iteration of the algorithm, the total number of trajectories is therefore $n \cdot T = \tilde{\mathcal{O}}(\frac{H^5 d^2 |\mathcal{A}|^4}{\epsilon^2} \log(\frac{T|\mathcal{M}||\Pi|}{\delta}))$.

A.3 Extension to Unknown d

```
Algorithm 3 (\mathcal{M}, \Pi, \epsilon, \delta)

1: for i = 1, 2, ... do

2: Set d_i \leftarrow 2^i

3: Set \delta_i \leftarrow \frac{\delta}{i(i+1)}

4: Set \phi_i \leftarrow \frac{\epsilon}{24H^2|\mathcal{A}|^2\sqrt{d_i}}

5: Set n_i = \frac{36864H^4|\mathcal{A}|^4d_i\log(4TH|\mathcal{M}||\Pi|/\delta_i)}{\epsilon^2}

6: Run DREEM(\mathcal{M}, \Pi, n_i, \epsilon, \phi_i) until it returns a policy \pi or t > Hd_i\log(\frac{\beta}{2\phi_i})/\log(5/3)

7: if a policy \pi was returned then

8: Return \pi

9: end if

10: end for
```

Algorithm 3 shows how a near-optimal policy can be computed without requiring knowledge of the d parameter. It operates by running DREEM as a subroutine using guesses for d which follow a doubling schedule with adjusted values of the δ parameter.

First note that since we assign $\frac{\delta}{i(i+1)}$ failure probability to each round of Algorithm 3, the total probability that any of the subroutines returns a suboptimal policy is $\sum_{i=1}^{\infty} \frac{\delta}{i(i+1)} = \delta \sum_{i=1}^{\infty} (\frac{1}{i} - \frac{1}{i+1}) = \delta$. Also note that M^* is never eliminated. Therefore with probability $1 - \delta$, if the algorithm does return a policy, it is near optimal. It remains to show that Algorithm 3 terminates. We know that the subroutine terminates with a near-optimal policy when we reach the first iteration i such that $d \leq d_i = 2^i$. Then we must have $d_{i-1} < d \leq d_i \implies 2d_{i-1} < 2d \leq 2d_i \implies d_i \leq 2d \implies 2^i \leq 2d \implies i \leq \log_2 d + 1$, so the algorithm terminates after $\log_2 d + 1$ iterations. The sample complexity of each subroutine call is monotonically increasing, and the sample complexity of the last call is $\tilde{\mathcal{O}}(\frac{H^5d_i|\mathcal{A}|^4}{\epsilon^2}\log(\frac{T|\mathcal{M}|}{\delta_i})) = \tilde{\mathcal{O}}(\frac{H^52d|\mathcal{A}|^4}{\epsilon^2}\log(\frac{T|\mathcal{M}|}{\delta_i})) = \tilde{\mathcal{O}}(\frac{H^5d_i|\mathcal{A}|^4}{\epsilon^2}\log(\frac{T|\mathcal{M}|}{\delta_i}))$, where we have suppressed constant factors and factors which are logarithmic in d at the last step. Combining this with the fact that there are at most $\log_2 d + 1$ iterations, we see that the sample complexity of Algorithm 3 is the same as Algorithm 1 up to factors which are logarithmic in d.

B Practical Algorithm Details

B.1 Model Updates

For the environments with deterministic dyanamics (Maze and Continuous Control), we found it helpful to train the models to make multi-step rather than single-step predictions. For a trajectory $\tau=(s_i,a_i,s_{i+1},a_{i+1},...s_{i+K+1})\in\mathcal{R}$ and model M with parameters θ , the loss is given by:

$$\mathcal{L}(\theta,\tau) = \sum_{j=1}^K \|s_{i+j+1} - M_{\theta}(\tilde{s}_{i+j},a_{i+j})\|_2^2 \text{ such that } \tilde{s}_{i+j} = \begin{cases} s_i & \text{if } j=0\\ M_{\theta}(\tilde{s}_{i+j-1},a_{i+j-1}) & \text{else} \end{cases}$$

Beyond the first step, the model takes as input its prediction from the previous step, and gradients are backpropagated through the model unrolled over K time steps. This helps the models make more robust predictions over longer timescales, since errors which are magnified over time get penalized and the models are trained on noisy inputs. We also used a simple form of prioritized experience replay [41], where we sample trajectories from the last epoch with higher probability (p = 0.5) and from all remaining epochs uniformly. This helps the models quickly learn from recent experience. For the stochastic environment (combination lock), we found that single-step predictions worked well.

B.2 Planning

B.2.1 Deterministic Dynamics

Algorithm 4 shows the procedure for searching in a continuous state space when the dynamics are deterministic (note the start state can still be stochastic). If the state space is discrete, exponential time complexity can be avoided by marking states as visited and only expanding unvisited states, an idea which is used in breadth-first or depth-first search. Here we generalize this idea for continuous spaces using a priority queue, where expanded states are assigned a priority based on their minimum distance to other states in the currently expanded search tree. If two action sequences lead to nearby states, only one of these states is likely to be expanded given a fixed computational budget as the other will be given low priority due to its proximity to the first. The algorithm returns variable length action sequences, and may be called multiple times within an episode.

Algorithm 4 DeterministicPlanner $(s, \mathcal{M}, N_{\max}, \text{mode})$

```
1: Input Set \mathcal{M} = \{f_{\theta_1}, ..., f_{\theta_E}\} of dynamics models, current state s, max graph size N_{\max}.

2: Define root node: for i=1,...,E set v.s_i=s
 3: Set v.\hat{s} \leftarrow s
 4: Set v.priority \leftarrow \infty, v.\pi \leftarrow []
5: Initialize graph \mathcal{V} \leftarrow \{v\}
6: while |\mathcal{V}| < N_{\max} do
            Pick vertex to expand: v \leftarrow \operatorname{argmax}_{v \in \mathcal{V}} \left[ v.priority \right]
 8:
             Set v.priority \leftarrow -\infty
 9:
             for a \in \mathcal{A} do
10:
                  if mode = explore then
                       Utility is maximum disagreement: u \leftarrow \max_{f_{\theta_i}, f_{\theta_j} \in \mathcal{M}} \|f_{\theta_i}(v.s_i, a) - f_{\theta_j}(v.s_j, a)\|_2^2
11:
12:
                  else if mode = exploit then
                       Utility is average predicted reward: u \leftarrow \frac{1}{E} \sum_{i=1}^{E} R^{\star}(f_{\theta_i}(v.s_i, a))
13:
14:
                  Define new node v' with v'.\pi \leftarrow append(v.\pi, a)
15:
                 For i=1,...,E, set v'.s_i \leftarrow f_{\theta_i}(v.s_i,a)

Set v'.\hat{s} \leftarrow \frac{1}{E} \sum_{i=1}^{E} v'.s_i

Set v'.priority \leftarrow \min_{v \in \mathcal{V}} \|v'.\hat{s} - v.\hat{s}\|_2

Set v'.utility \leftarrow v.utility + u

\mathcal{V} \leftarrow \mathcal{V} \cup \{v'\}
16:
17:
18:
19:
20:
21:
             end for
22: end while
23: v^* \leftarrow \operatorname{argmax}_{v \in \mathcal{V}} v.utility/|v.\pi|
24: Return v^*.\pi
```

B.2.2 Stochastic Dynamics

When planning in a stochastic environment, we use Monte-Carlo Tree Search where a given node ν in the tree at depth h corresponding to a fixed action sequence π_A (of length h) consists of empirical estimates of $P_{M_1}^{\pi_A,h},...,P_{M_E}^{\pi_A,h}$ for each model in the ensemble. Concretely, ν is represented as a tensor of size $|E| \times K \times m$ where |E| is the number of models in the ensemble, K is the number of samples drawn from each model M to estimate its predicted distribution $P_M^{\pi_A,h}$, and m is the dimension of the state vector. The root node is initialized with the current state s, i.e. $S_{e,k}^{\rm root} = s$ for all $1 \le e \le E, 1 \le k \le K$. Given an action $a \in \mathcal{A}$ applied at a node ν , the next node is computed as follows: $\nu_{e,k}' \sim M_e(\nu_{e,k},a)$.

The rewards at each node, which are then used to choose which action to execute in the real environment, depend on whether the algorithm is in explore or exploit mode. In explore mode, the reward is given by $R_{\rm explore}(\nu) = \max_{1 \leq e,e' \leq E} \|\hat{P}_{M_e}(\cdot) - \hat{P}_{M_{e'}}(\cdot)\|_{TV}$, where $\hat{P}_{M_e}(\cdot)$ is the empirical distribution computed using the K samples $\nu_{e,:}$ drawn from model M_e . In exploit mode, the reward is given by $R_{\rm exploit}(\nu) = \frac{1}{E \cdot K} \sum_{e=1}^{E} \sum_{k=1}^{K} R^{\star}(\nu_{e,k})$, i.e. the mean reward across all samples and all models in the ensemble. After a fixed number of playouts, the MCTS procedure returns a sequence of actions which maximizes the expected exploration or exploitation reward. We execute the first action in this sequence, and then replan at every step. See our code release for full details.

C Experiment Details

For Neural-E³, we found that specifying a number of exploration epochs was simpler than tuning the ϵ parameter in Algorithm 1, which determines when to switch to the exploit phase and which is task-dependent. This is listed in the table of hyperparameters.

C.1 Stochastic Combination Lock

The environment consists of H levels with 3 underlying states per level (denoted $s_{1,h}, s_{2,h}, s_{3,h}$) and 4 possible actions. The states $s_{3,:}$ are dead states from which it is impossible to recover: all actions from $s_{3,h}$ lead to $s_{3,h+1}$ with probability 1. 2 actions lead from each of the states $s_{1,h}$ and $s_{2,h}$ to the dead state $s_{3,h+1}$, and the other two actions lead to one of $s_{1,h+1}$ and $s_{2,h+1}$. Which action leads to which state is randomly determined when the environment is initialized and kept fixed thereafter. This means that simply repeating a single action is unlikely to lead to the reward. With probability $\alpha=0.1$, the effect of the actions leading to the good states at the next level is flipped. Therefore, executing a preplanned action sequence without accounting for intermediate observations is likely to lead to the dead states.

Standard Reward Variant: The reward is zero everywhere except at the last two states, where a reward of 5 is given for one of the actions.

Antishaped Reward Variant: As above, a reward of 5 is given at the last two states for one of the actions. Furthermore, a reward of 0.1 is given for transitioning to any of the dead states (for example, from $s_{1,h}$ to $s_{3,h+1}$), and a negative reward of -1/H is given for transitioning to any state which is not a dead state (for example, from $s_{1,h}$ to $s_{1,h+1}$). This means that until the agent has explored the last states which give high reward, the locally optimal policy appears to be to transition to the dead states as quickly as possible.

Table 1: DQN Hyperparameters

Values Considered	Final Value
0.01, 0.001, 0.0001	0.01
64	64
true	true
0.99	0.99
$\{0.1, 0.01, 0.001\}$	0.001 for standard rewards 0.01 for antishaped rewards
	0.01, 0.001, 0.0001 64 true 0.99

Figure 4 shows results for both variants of the task for larger numbers of episodes. A somewhat surprising result was that for the standard variant of the task, the DQN is still able to achieve good performance for longer horizons, using much fewer samples than PPO+RND. We found that the DQN performed best when the exploration fraction is set to be very low (0.001 as shown in Table 1),

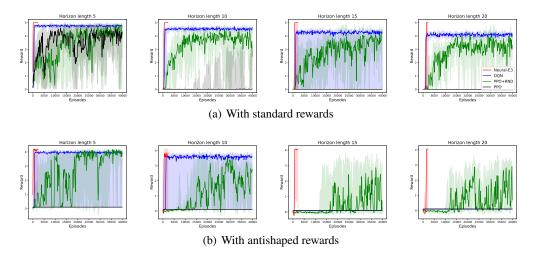


Figure 4: Results on the Stochastic Combination Lock task given more episodes. PPO+RND is able to eventually achieve reasonable performance given enough episodes.

meaning that the DQN agent quickly begins to act greedily. This suggests that acting greedily leads the agent to explore the environment better than uniform exploration. Uniform exploration leads to a vanishingly small chance of reaching the reward ($\approx 10^{-6}$ for H=20). One explanation could be that the network happens to be initialized in a manner that gives optimistic estimates for the Q-values. We found that the DQN performance was highly dependent on implementation details, for example, the implementation in [43] gave very poor results, as did removing the prioritized experience replay.

Table 2: PPO+RND Hyperparameters

	71 1	
Hyperparameter	Values Considered	Final Value
Learning Rate	0.01, 0.001, 0.0001	0.001
Hidden Layer Size	64	64
γ_I	0.99	0.99
γ_E	0.999	0.999
λ	0.95	0.95
Intrinsic Reward coefficient	1.0	1.0
Extrinsic Reward coefficient	2,100	100

Table 3: E^3 Hyperparameters

Hyperparameter	Values Considered	Final Value
Learning Rate	0.01, 0.001	0.01
Hidden Layer Size	50,100	50
Ensemble Size	5, 10	5
Minibatch Size	100	100
Number of Exploration Epochs	25H, 50H, 75H	Horizon-dependent:
-		H = 5:25H, H = 10:50H
		H = 15:50H, H = 20:75H
Exploration Episodes per Epoch	1	1
Model Updates per Epoch	100	100
MCTS playouts	200	200
MCTS samples (K)	100	100
MCTS samples (K)	100	100

For Neural-E³, we found that training a DQN offline using the data collected in the replay buffer (as described in Section 4.3) performed better than using MCTS to maximize the reward, especially on the task variant with antishaped rewards. This is likely because MCTS biases the search tree towards action sequences which accumulate the best reward so far, and so the misleading rewards can lead the

search procedure away from action sequences which produce the globally optimal reward. All the Neural- E^3 results reported use the DQN exploitation method.

C.2 Maze Domain

We used the source code for the maze environment provided by the authors https://github.com/junhyukoh/value-prediction-network, and set the number of goals to 1 and the time limit to 100. All results are reported using 3 random seeds.

The forward dynamics model architecture is a 3-layer convolutional network (1 convolutional layer followed by 2 deconvolutional layers, all with 16 feature maps). Actions are embedded to a 16-dimensional vector replicated across all spatial locations and added to the feature maps. A separate reward head consists of 2 strided convolution layers followed by a fully-connected layer producing a scalar.

Table 4: DQN Hyperparameters

	- • • •	
Hyperparameter	Values Considered	Final Value
Learning Rate	$10^{-3}, 10^{-4}, 10^{-5}$	10^{-4}
Feature Maps	8,32	8
Convolutional Layers	1, 2, 3	1
Hidden Layer Size	64,256	64
Prioritized Replay	true	true
Parameter Noise	false	false
Discount Factor	0.99	0.99

Table 5: E^3 Hyperparameters

Hyperparameter	Values Considered	Final Value
Learning Rate	$10^{-3}, 10^{-4}$	10^{-3}
Number of Feature Maps	16	16
Hidden Layer Size	64	64
Ensemble Size	4,8	4
Minibatch Size	64	64
Number of exploration Epochs	5, 10	5
Exploration Episodes per Epoch	10	10
Model Updates per Epoch	10000	10000
Unrolling steps (K)	10, 20	10
Maximum Graph Size during Planning (N_{max})	500, 1000, 2000, 5000	2000

C.3 Continuous Control Domains

We used the environments provided by OpenAI Gym [6], available at: https://gym.openai.com/envs/#classic_control. In initial experiments we experimented with adding parameter noise to the DQN, but found that this did not help.

Table 6: DQN Hyperparameters

Hyperparameter	Values Considered	Final Value
Learning Rate	$10^{-2}, 10^{-3}, 10^{-4}$	10^{-3}
Hidden Layer Size	64,256	64
Prioritized Replay	true, false	true
Parameter Noise	true, false	false
Discount Factor	0.99	0.99

The forward model architecture is a 3-layer MLP with LeakyReLU non-linearities. The action is embedded to a vector of size 64 and multiplied component-wise with the first layer of hidden units. All models are trained using Adam [25].




Figure 5: Predictions by the different dynamics models in the ensemble for the Maze task, 29 steps into the future (best viewed in color). The green dot is the agent and the blue dot is the goal. The models all agree in their predictions up to steps 27 and 28, but disagree for step 29 where the agent collects the reward.

Table 7: PPO+RND Hyperparameters

Hyperparameter	Values Considered	Final Value	
Learning Rate	$10^{-3}, 10^{-4}, 10^{-5}$	10^{-4}	
Hidden Layer Size	64	64	
γ_I	0.99	0.99	
γ_E	0.999	0.999	
λ	0.95	0.95	
Intrinsic Reward coefficient	1.0	1.0	
Extrinsic Reward coefficient	2	2	

Table 8: E^3 Hyperparameters

Hyperparameter	Values Considered	Final Value
Learning Rate	$10^{-3}, 10^{-4}$	10^{-4}
Hidden Layer Size	64	64
Ensemble Size	8	8
Minibatch Size	64	64
Number of exploration Epochs	10	10
Exploration Episodes per Epoch	$\{10, 20\}$	10
Model Updates per Epoch	2000	2000
Unrolling steps (K)	20	20
Maximum Graph Size during Planning (N_{max})	2000	2000
DQN Learning Rate	$10^{-2}, 3 \cdot 10^{-3}, 1 \cdot 10^{-3}, 3 \cdot 10^{-4}, 1 \cdot 10^{-4}$	$3 \cdot 10^{-4}$
DQN Updates for Exploit Phase	$\{500000, 750000, 1000000\}$	750000
DQN Target Network Update Frequency	5000	5000

For the exploit phase, we initially train a DQN for 750000 updates on the data collected from the replay buffer. It is then continued to be trained, and if performance begins decreasing, the model is reverted to its best performing set of weights and training is stopped.