Generalized Mean Estimation in Monte-Carlo Tree Search*

Tuan Dam¹, Pascal Klink¹, Carlo D'Eramo¹, Jan Peters^{1,2} and Joni Pajarinen^{1,3}

¹Department of Computer Science, Technische Universität Darmstadt, Germany

²Robot Learning Group, Max Planck Institute for Intelligent Systems, Tübingen, Germany

³Computing Sciences, Tampere University, Finland

{dam, klink, deramo, peters}@ias.tu-darmstadt.de, joni.pajarinen@tuni.fi

Abstract

We consider Monte-Carlo Tree Search (MCTS) applied to Markov Decision Processes (MDPs) and Partially Observable MDPs (POMDPs), and the well-known Upper Confidence bound for Trees (UCT) algorithm. In UCT, a tree with nodes (states) and edges (actions) is incrementally built by the expansion of nodes, and the values of nodes are updated through a backup strategy based on the average value of child nodes. However, it has been shown that with enough samples the maximum operator yields more accurate node value estimates than averaging. Instead of settling for one of these value estimates, we go a step further proposing a novel backup strategy which uses the power mean operator, which computes a value between the average and maximum value. We call our new approach Power-UCT, and argue how the use of the power mean operator helps to speed up the learning in MCTS. We theoretically analyze our method providing guarantees of convergence to the optimum. Finally, we empirically demonstrate the effectiveness of our method in well-known MDP and POMDP benchmarks, showing significant improvement in performance and convergence speed w.r.t. state of the art algorithms.

1 Introduction

Monte-Carlo Tree Search (MCTS) [Coulom, 2006] is an effective strategy for combining Monte-Carlo search with an incremental tree structure. MCTS is becoming increasingly popular in the community, especially after the outstanding results recently achieved in the game of Go [Silver *et al.*, 2016]. In the last years, the MCTS research has mainly focused on effective ways of expanding the tree, performing rollouts, and backing up the average reward computed from rollouts to the parent nodes. We consider the Upper Confidence bound applied to Trees (UCT) algorithm [Kocsis *et al.*, 2006], which combines tree search with the well-known UCB1 sampling policy [Auer *et al.*, 2002], as an effective way of dealing

with the action selection to expand the tree. In UCT, the estimate of the value of each node is computed performing multiple rollouts starting from the node, and updating the node's value as the average of the collected rewards; then, the node's value is backed up to the parent nodes that are updated with the average of the value of the children nodes. Since the action selection policy tends to favor the best actions in the long run, UCT has theoretical convergence guarantees to the optimal value. However, it has been shown that using the average reward for backup leads to an underestimation of the optimal value, slowing down the learning; on the other hand, using the maximum reward leads to an overestimation causing the same learning problems, especially in stochastic settings [Coulom, 2006]. This problem is also evinced in the well-known Q-Learning algorithm [Watkins, 1989], where the maximum operator leads to overestimation of the optimal value [Smith and Winkler, 2006]. Some variants of Q-Learning based on (weighted) mean operators have been successfully proposed to address this issue [Hasselt, 2010; D'Eramo et al., 2016].

In this paper, we introduce a novel backup operator based on a power mean [Bullen, 2013] that, through the tuning of a single coefficient, computes a value between the average reward and the maximum one. This allows to balance between the negatively biased estimate of the average reward, and the positively biased estimate of the maximum reward; in practice, this translates in balancing between a safe but slow update, and a greedy but misleading one. In the following, we propose a variant of UCT based on the power mean operator, which we call Power-UCT. We theoretically prove the convergence of Power-UCT, based on the consideration that the algorithm converges for all values between the range computed by the power mean. We empirically evaluate Power-UCT w.r.t. UCT and the recent MENTS algorithm [Xiao et al., 2019] in classic MDP and POMDP benchmarks. Remarkably, we show how Power-UCT outperforms the baselines both in terms of quality and speed of learning. Thus, our *contribution* is twofold:

- 1. We propose a new backup operator for UCT based on a power mean, and prove the convergence to the optimal values;
- 2. We empirically evaluate the effectiveness of our approach comparing it with UCT in well-known MDPs and

^{*}Copyright International Joint Conferences on Artificial Intelligence (IJCAI). All rights reserved.

POMDPs, showing significantly better performance.

The rest of this paper is organized as follows. First we describe related work. Next, we discuss background knowledge of MCTS, UCB and UCT. Then, we describe the power mean operator and introduce our Power-UCT algorithm. We derive theoretical results and prove convergence to the optimum for Power-UCT. Finally, we present empirical results in both MDP and POMDP problems, showing that Power-UCT outperforms baselines in MCTS.

2 Related Work

Several works focus on adapting how UCB1 [Auer *et al.*, 2002] is applied to MCTS. For this purpose UCB1-tuned [Auer *et al.*, 2002] modifies the upper confidence bound of UCB1 to account for variance in order to improve exploration. Tesauro *et al.* [2012] propose a Bayesian version of UCT, which obtains better estimates of node values and uncertainties given limited experience. However, the Bayesian version of UCT is more computation-intensive. While most work on bandits in MCTS focuses on discrete actions, work on continuous action MCTS also exists [Mansley *et al.*, 2011]. Since our MCTS algorithm is based on the UCT algorithm, which is an extension of UCB1, our method could be applied to all of these MCTS algorithms.

Many heuristic approaches based on specific domain knowledge have been proposed, such as adding a bonus term to value estimates based on domain knowledge [Gelly and Wang, 2006; Teytaud and Teytaud, 2010; Childs *et al.*, 2008; Kozelek, 2009; Chaslot *et al.*, 2008] or prior knowledge collected during policy search [Gelly and Silver, 2007; Helmbold and Parker-Wood, 2009; Lorentz, 2010; Tom, 2010; Hoock *et al.*, 2010]. We point out that we provide a novel node value backup approach that could be applied in combination with all of these methods.

To improve upon UCT algorithm in MCTS, Khandelwal *et al.* [2016] formalizes and analyzes different on-policy and off-policy complex backup approaches for MCTS planning based on techniques in the Reinforcement Learning literature. Khandelwal *et al.* [2016] propose four complex backup strategies: MCTS(λ), MaxMCTS(λ), MCTS γ , MaxMCTS γ . Khandelwal *et al.* [2016] report that MaxMCTS(λ) and MaxMCTS γ perform better than UCT for certain setup of parameter. Vodopivec *et al.* [2017] proposed an approach called SARSA-UCT, which performs the dynamic programming backups using SARSA [Rummery, 1995]. Both Khandelwal *et al.* [2016] and Vodopivec *et al.* [2017] directly borrow value backup ideas from Reinforcement Learning in order to estimate the value at each tree node. However, they do not provide any proof of convergence.

Instead, our method provides a completely novel way of backing up values in each MCTS node using a power mean operator, for which we prove the convergence to the optimal policy in the limit. The recently introduced MENTS algorithm [Xiao *et al.*, 2019], uses softmax backup operator at each node in combination with E2W policy, and shows better convergence rate w.r.t. UCT. Given its similarity to our approach, we empirically compare to it in the experimental section.

3 Background

In this section, we first discuss an overview of Monte Carlo Tree Search method. Next, we discuss UCB algorithm and subsequently an extension of UCB to UCT algorithm. Finally, we discuss the definition of Power Mean operator and its properties.

3.1 Monte-Carlo Tree Search

MCTS combines tree search with Monte-Carlo sampling in order to build a tree, where states and actions are respectively modeled as nodes and edges, to compute optimal decisions. MCTS requires a generative black box simulator for generating a new state based on the current state and chosen action. The MCTS algorithm consists of a loop of four steps:

- Selection: start from the root node, interleave action selection and sampling the next state (tree node) until a leaf node is reached
- Expansion: expand the tree by adding a new edge (action) to the leaf node and sample a next state (new leaf node)
- Simulation: rollout from the reached state to the end of the episode using random actions or a heuristic
- Backup: update the nodes backwards along the trajectory starting from the end of the episode until the root node according to the rewards collected

In the next subsection, we discuss UCB algorithm and its extension to UCT.

3.2 Upper Confidence Bound for Trees

In this work, we consider the MCTS algorithm UCT (Upper Confidence bounds for Trees) [Kocsis *et al.*, 2006], an extension of the well-known UCB1 [Auer *et al.*, 2002] multi-armed bandit algorithm. UCB1 chooses the arm (action *a*) using

$$a = \underset{i \in \{1...K\}}{\operatorname{arg\,max}} \overline{X}_{i,T_i(n-1)} + C \sqrt{\frac{\log n}{T_i(n-1)}}.$$
 (1)

where $T_i(n) = \sum_{t=1}^n \mathbf{1}\{t = i\}$ is the number of times arm i is played up to time n. $\overline{X}_{i,T_i(n-1)}$ denotes the average reward of arm i up to time n-1 and $C = \sqrt{2}$ is an exploration constant. In UCT, each node is a separate bandit, where the arms correspond to the actions, and the payoff is the reward of the episodes starting from them. In the backup phase, value is backed up recursively from the leaf node to the root as

$$\overline{X}_n = \sum_{i=1}^K \left(\frac{T_i(n)}{n}\right) \overline{X}_{i,T_i(n)}.$$
(2)

Kocsis *et al.* [2006] proved that UCT converges in the limit to the optimal policy.

3.3 Power Mean

In this paper, we introduce a novel way of estimating the expected value of a bandit arm $(\overline{X}_{i,T_i(n-1)} \text{ in } (1))$ in MCTS. For this purpose, we will use the *power mean* [Mitrinovic and Vasic, 1970], an operator belonging to the family of functions

for aggregating sets of numbers, that includes as special cases the Pythagorean means (arithmetic, geometric, and harmonic means):

Definition 1. For a sequence of positive numbers $X = (X_1, ..., X_n)$ and positive weights $w = (w_1, ..., w_n)$, the power mean of order p (p is an extended real number) is defined as

$$M_{n}^{[p]}(X,w) = \left(\frac{\sum_{i=1}^{n} w_{i} X_{i}^{p}}{\sum_{i=1}^{n} w_{i}}\right)^{\frac{1}{p}}.$$
 (3)

With p = 1 we obtain the weighted arithmetic mean. With $p \rightarrow 0$ we have the geometric mean, and with p = -1 we have the harmonic mean [Mitrinovic and Vasic, 1970] Furthermore, we get [Mitrinovic and Vasic, 1970]

$$\mathbf{M}_{n}^{[-\infty]}(X,w) = \lim_{p \to -\infty} \mathbf{M}_{n}^{[p]}(X,w) = \mathbf{Min}(X_{1},...,X_{n}),$$
(4)

$$\mathbf{M}_{n}^{[+\infty]}(X,w) = \lim_{p \to +\infty} \mathbf{M}_{n}^{[p]}(X,w) = \mathbf{Max}(X_{1},...,X_{n}),$$
(5)

The weighted arithmetic mean lies between $Min(X_1, ..., X_n)$ and $Max(X_1, ..., X_n)$. Moreover, the following lemma shows that $M_n^{[p]}(X, w)$ is an increasing function.

Lemma 1. $M_n^{[p]}(X, w)$ is an increasing function meaning that

$$M_n^{[1]}(X,w) \le M_n^{[q]}(X,w) \le M_n^{[p]}(X,w), \forall p \ge q \ge 1$$
 (6)
Proof. For the proof, see [Mitrinovic and Vasic, 1970].

The following lemma shows that Power Mean can be upper bound by Average Mean plus with a constant.

Lemma 2. Let $0 < l \le X_i \le U, C = \frac{U}{l}, \forall i \in (1, ..., n)$ and p > q. We define:

$$Q(X, w, p, q) = \frac{M_n^{[p]}(X, w)}{M_n^{[q]}(X, w)}$$
(7)

$$D(X, w, p, q) = M_n^{[p]}(X, w) - M_n^{[q]}(X, w).$$
(8)

Then we have:

$$Q(X, w, p, q) \le L_{p,q} D(X, w, p, q) \le H_{p,q}$$
$$L_{p,q} = \left(\frac{q(C^p - C^q)}{(p-q)(C^q - 1)}\right)^{\frac{1}{p}} \left(\frac{p(C^q - C^p)}{(q-p)(C^p - 1)}\right)^{-\frac{1}{q}}$$
$$H_{p,q} = \left(\frac{q(U^p + (1-q))^{\frac{p}{2}}}{(q-p)(C^p - 1)}\right)^{\frac{1}{q}}$$

 $H_{p,q} = (\theta U^p + (1 - \theta)l^p)^{\frac{p}{p}} - (\theta U^q + (1 - \theta)l^q)^{1/q},$ where θ is defined in the following way. Let

$$h(x) = x^{\frac{1}{p}} - (ax+b)^{1/q}$$

where:

$$a = \frac{U^q - l^q}{U^p - l^p}; b = \frac{U^p l^q - U^q l^p}{U^p - l^p}$$
(9)

$$x' = \arg\max\{h(x), x \in (l^p, U^p)\}$$
 (10)

then:

$$\theta = \frac{x' - l^p}{U^p - l^p}.$$

Proof. Refer to Mitrinovic and Vasic [1970].

4 Power Mean Backup

As previously described, it is well known that performing backups using the average of the rewards results in an underestimate of the true value of the node, while using the maximum results in an overestimate of it [Coulom, 2006]. Usually, the average backup is used when the number of simulations is low, for a conservative update of the nodes due to the lack of samples; on the other hand, the maximum operator is favoured when the number of simulations is high. We address this problem proposing a novel backup operator for UCT based on the power mean (Equation 3):

$$\overline{X}_n(p) = \left(\sum_{i=1}^K \left(\frac{T_i(n)}{n}\right) \overline{X}_{i,T_i(n)}^p\right)^{\frac{1}{p}}.$$
 (11)

This way, we bridge the gap between the average and maximum estimators with the purpose of getting the advantages of both. We call our approach Power-UCT and describe it in more detail in the following.

4.1 Power-UCT

The introduction of our novel backup operator in UCT does not require major changes to the algorithm. Indeed, the Power-UCT pseudocode shown in Algorithm 1 is almost identical to the UCT one, with the only differences in lines 36 and 49. MCTS has two type of nodes: V_Nodes corresponding to the state-value, and Q_Nodes corresponding to state-action values. An action is taken from the V_Node of the current state leading to the respective Q_Node, then it leads to the V_Node of the reached state. We skip the description of all the procedures since they are well-known components of MCTS, and we focus only on the ones involved in the use of the power mean backup operator. In SIMULATE_V, Power-UCT updates the value of each V_Node using the power mean of its children Q_Nodes, that are computed in SIMULATE_Q. Note that our algorithm could be applied to several bandit based enhancements of UCT, but for simplicity we only focus on UCT.

5 Theoretical Analysis

In this section, we show that Power-UCT can smoothly adapt to all theorems of UCT [Kocsis et al., 2006]. The following results can be seen as a generalization of the results for UCT, as we consider a generalized mean instead of a standard mean as the backup operator. Our main results are Theorem 6 and Theorem 7, which respectively prove the convergence of failure probability at the root node, and derive the bias of power mean estimated payoff. In order to prove them, we start with Theorem 1 to show the concentration of power mean with respect to i.i.d random variables X. Subsequently, Theorem 2 shows the upper bound of the expected number of times when a suboptimal arm is played. Theorem 3 bounds the expected error of the power mean estimation. Theorem 4 shows the lower bound of the number of times any arm is played. Theorem 5 shows the concentration of power mean backup around its mean value at each node in the tree¹.

¹Refer to [Dam *et al.*, 2019] for proofs of lemmas and theorems.

Algorithm 1 Power-UCT

1: Input

2: *s*: state

3: a: action

- 4: *p*: Power Mean constant
- 5: C: Exploration constant
- 6: N(s): number of simulations of V_Node of state s
- 7: n(s, a): number of simulations of Q_Node of state s and action a
- 8: V(s): Value of V_Node at state s. Default is 0
- 9: Q(s, a): Value of Q_Node at state s, action a. Default is
- 10: $\tau(s, a)$: transition function

 $a \sim \pi_{\text{rollout}}(.)$ $(s',r) \sim \tau(s,a)$

end procedure

- 11: γ : discount factor
- 12:

30:

31:

32:

33:

34:

35: 36:

37:

38: 39: 40:

41:

42:

43:

44:

45:

46:

47:

48:

49:

50:

51:

13:

procedure SELECT_ACTION(s) 14:

```
return \arg \max_a Q(s, a) + C \sqrt{\frac{\log N(s)}{n(s, a)}}
15:
16: end procedure
17:
18: procedure SEARCH(s)
19:
         repeat
20:
             SIMULATE_V(s, 0)
21:
         until TIMEOUT()
22:
         return \arg \max_a Q(s, a)
    end procedure
23:
24:
25:
    procedure ROLLOUT(s, depth)
        if \gamma^{\text{depth}} < \epsilon then
26:
             return 0
27:
28:
         end if
29:
```

return $r + \gamma \text{ROLLOUT} (s', depth + 1)$

procedure SIMULATE_V(s, depth)

 $a \leftarrow \text{SELECT}_\text{ACTION}(s)$

SIMULATE_Q (s, a, depth)

 $V(s) \leftarrow \left(\sum_{a} \frac{n(s,a)}{N(s)} Q(s,a)^p\right)^{\frac{1}{p}}$ end procedure

procedure SIMULATE_Q(s, a, depth)

if V(s') not expanded then

ROLLOUT(s', depth)

 $\begin{array}{l} n(s,a) \leftarrow n(s,a) + 1 \\ Q(s,a) \leftarrow \frac{(\sum r_{s,a}) + \gamma \cdot \sum_{s'} N(s') \cdot V(s')}{n(s,a)} \end{array}$

SIMULATE_V(s', depth + 1)

 $N(s) \leftarrow N(s) + 1$

 $(s',r) \sim \tau(s,a)$

else

end if

52: end procedure

end if

if $s' \notin Terminal$ then

$$\mu_i = \lim_{n \to \infty} \mu_{in}.$$

Let $\delta_{in} = \mu_i - \mu_{in}$ which also means that
$$\lim_{n \to \infty} \delta_{in} = 0.$$

means that

From now on, let * be the upper index for all quantities related to the optimal arm. By assumption, the rewards lie between 0 and 1. Let's start with an assumption:

Theorem 1. If $X_1, X_2, ..., X_n$ are independent with $Pr(a \leq a)$

 $X_i \leq b$ = 1 and common mean μ , $w_1, w_2, ..., w_n$ are posi-

 $\leq 2 \exp(H_{p,1}) \exp(-2\epsilon^2 W^2 / \sum_{i=1}^n w_i^2 (b-a)^2))$

Theorem 1 is derived using the upper bound of the power

mean operator, which corresponds to the average mean in-

cremented by a constant [Mitrinovic and Vasic, 1970] and Chernoff's inequality. Note that this result can be consid-

ered a generalization of the well-known Hoeffding inequal-

ity to power mean. Next, given i.i.d. random variables X_{it}

(t=1,2,...) as the payoff sequence at any internal leaf node of

the tree, we assume the expectation of the payoff exists and

let $\mu_{in} = \mathbb{E}[\overline{X_{in}}]$. We assume the power mean reward drifts

as a function of time and converges only in the limit, which

 $\mathbf{Pr}\left(\left|\left(\frac{\sum_{i=1}^{n} w_i X_i^p}{\sum_{i=1}^{n} w_i}\right)^{\frac{1}{p}} - \mu\right| > \epsilon\right)$

tive and $W = \sum_{i=1}^{n} w_i$ then for any $\epsilon > 0, p \ge 1$

Assumption 1. Fix $1 \le i \le K$. Let $\{F_{it}\}_t$ be a filtra-tion such that $\{X_{it}\}_t$ is $\{F_{it}\}$ -adapted and $X_{i,t}$ is condi-tionally independent of $F_{i,t+1}, F_{i,t+2}, \dots$ given $F_{i,t-1}$. Then $0 \leq X_{it} \leq 1$ and the limit of $\mu_{in} = \mathbb{E}[\overline{X_{in}}(p)]$ exists. Further, we assume that there exists a constant C > 0and an integer N_c such that for $n > N_c$, for any $\delta > 0$, $\Delta_n(\delta) = C\sqrt{n\log(1/\delta)}$, the following bounds hold:

$$\mathbf{Pr}(\overline{X}_{in}(p) \ge \mathbb{E}[\overline{X}_{in}(p)] + \triangle_n(\delta)/n) \le \delta, \quad (12)$$

$$\mathbf{Pr}(\overline{X}_{in}(p) \le \mathbb{E}[\overline{X}_{in}(p)] - \triangle_n(\delta)/n) \le \delta.$$
(13)

Under Assumption 1, a suitable choice for the bias sequence $c_{t,s}$ is given by

$$c_{t,s} = 2C\sqrt{\frac{\log t}{s}}.$$
(14)

where C is an exploration constant.

Next, we derive Theorems 2, 3, and 4 following the derivations in [Kocsis et al., 2006]. First, from Assumption 1, we derive an upper bound on the error for the expected number of times suboptimal arms are played.

Theorem 2. Consider UCB1 (using power mean estimator) applied to a non-stationary problem where the pay-off sequence satisfies Assumption 1 and where the bias sequence, $c_{t,s}$ defined in (14). Fix $\epsilon \geq 0$. Let $T_k(n)$ denote the number of plays of arm k. Then if k is the index of a suboptimal arm then each sub-optimal arm k is played in expectation at most

$$\mathbb{E}[T_k(n)] \le \frac{16C^2 \ln n}{(1-\epsilon)^2 \Delta_k^2} + A(\epsilon) + N_c + \frac{\pi^2}{3} + 1.$$
 (15)

Next, we derive our version of Theorem 3 in [Kocsis *et al.*, 2006], which computes the upper bound of the difference between the value backup of an arm with μ^* up to time *n*.

Theorem 3. Under the assumptions of Theorem 2,

$$\left| \mathbb{E}\left[\overline{X}_{n}(p)\right] - \mu^{*} \right| \leq \left|\delta_{n}^{*}\right| + \mathcal{O}\left(\frac{K(C^{2}\log n + N_{0})}{n}\right)^{\frac{1}{p}}.$$

A lower bound for the times choosing any arm follows:

Theorem 4. (*Lower Bound*) Under the assumptions of Theorem 2, there exists some positive constant ρ such that for all arms k and n, $T_k(n) \ge \lceil \rho \log(n) \rceil$.

For deriving the concentration of estimated payoff around its mean, we modify Lemma 14 in [Kocsis *et al.*, 2006] for power mean: in the proof, we first replace the partial sums term with a partial mean term and modify the following equations accordingly. The partial mean term can then be easily replaced by a partial power mean term and we get

Lemma 7. Let Z_i , a_i be as in Lemma 13 in [Kocsis et al., 2006]. Let F_i denotes a filtration over some probability space. Y_i be an F_i -adapted real valued martingale-difference sequence. Let X_i be an i.i.d. sequence with mean μ . We assume that both X_i and Y_i lie in the [0,1] interval. Consider the partial sums

$$S_n = \left(\frac{\sum_{i=1}^n (1-Z_i)X_i^p + Z_i Y_i^p}{n}\right)^{\frac{1}{p}}.$$
 (16)

Fix an arbitrary $\delta > 0$, and fix $p \ge 1$, and $M = \exp(H_{p,1})$ where $H_{p,1}$ is defined as in Lemma 2. Let $\Delta_n = 9\sqrt{2n\log(2M/\delta)}$, and $\Delta = (9/4)^{p-1}\Delta_n$ let

$$R_n = \mathbb{E}\left[\left(\frac{\sum_{i=1}^n X_i^p}{n}\right)^{\frac{1}{p}}\right] - \mathbb{E}[S_n].$$
(17)

Then for n such that $a_n \leq (1/9) \triangle_n$ and $|R_n| \leq (4/9)(\triangle/n)^{\frac{1}{p}}$

$$\mathbf{Pr}(S_n \ge \mathbb{E}[S_n] + (\Delta/n)^{\frac{1}{p}}) \le \delta \tag{18}$$

$$\mathbf{Pr}(S_n \le \mathbb{E}[S_n] - (\Delta/n)^{\frac{1}{p}}) \le \delta$$
(19)

Based on the results from Lemma 7, we derive the concentration of estimated payoff around its mean.

Theorem 5. Fix an arbitrary $\delta > 0$ and fix $p \ge 1$, $M = \exp(H_{p,1})$ where $H_{p,1}$ is defined as in Lemma 2 and let $\Delta_n = (\frac{9}{4})^{p-1}(9\sqrt{2n\log(2M/\delta)})$. Let n_0 be such that

$$\sqrt{n_0} \le \mathcal{O}(K(C^2 \log n_0 + N_0(1/2))).$$
 (20)

Then for any $n \ge n_0$, under the assumptions of Theorem 2, the following bounds hold true:

$$\mathbf{Pr}(\overline{X}_n(p) \ge \mathbb{E}[\overline{X}_n(p)] + (\triangle_n/n)^{\frac{1}{p}}) \le \delta$$
(21)

$$\mathbf{Pr}(\overline{X}_n(p) \le \mathbb{E}[\overline{X}_n(p)] - (\triangle_n/n)^{\frac{1}{p}}) \le \delta$$
(22)

Using The Hoeffding-Azuma inequality for Stopped Martingales Inequality (Lemma 10 in Kocsis *et al.* [2006]), under Assumption 1 and the result from Theorem 4 we get

Theorem 6. (Convergence of Failure Probability) Under the assumptions of Theorem 2, it holds that

$$\lim_{t \to \infty} \mathbf{Pr}(I_t \neq i^*) = 0.$$
(23)

And finally, the following is our main result showing the expected payoff of our Power-UCT.

Theorem 7. Consider algorithm Power-UCT running on a game tree of depth D, branching factor K with stochastic payoff at the leaves. Assume that the payoffs lie in the interval [0,1]. Then the bias of the estimated expected payoff, $\overline{X_n}$, is $\mathcal{O}(KD(\log(n)/n)^{\frac{1}{p}} + K^D(1/n)^{\frac{1}{p}})$. Further, the failure probability at the root convergences to zero as the number of samples grows to infinity.

Proof. (Sketch) As for UCT [Kocsis *et al.*, 2006], the proof is done by induction on D. When D = 1, Power-UCT corresponds to UCB1 with power mean backup, and our assumptions on the payoffs hold, thanks to Theorem 1, the proof of convergence follows the results as Theorem 3 and Theorem 6.

Now we assume that the result holds up to depth D-1and consider the tree of depth D. Running Power-UCT on root node is equivalent to UCB1 on non-stationary bandit settings, but with power mean backup. Theorem 3 shows that the expected average payoff converges. The conditions on the exponential concentration of the payoffs (Assumption 1) are satisfied follows from Theorem 5. The error bound of running Power-UCT for the whole tree is the sum of payoff at root node with payoff starting from any node *i* after the first action chosen from root node until the end. This payoff by induction at depth D-1 in addition to the bound from Theorem 3 when the the drift-conditions are satisfied, and with straightforward algebra, we can compute the payoff at the depth D, in combination with Theorem 6. Since by our induction hypothesis this holds for all nodes at a distance of one node from the root, the proof is finished by observing that Theorem 3 and Theorem 5 do indeed ensure that the drift conditions are satisfied. This completes our proof of the convergence of Power-UCT. Interestingly, the proof guarantees the convergence for any finite value of p.

6 Experiments

In this section, we aim to answer the following questions empirically: Does the Power Mean offer higher performance in MDP and POMDP MCTS tasks than the regular Mean? How does the value of *p* influence the overall performance? How does Power-UCT, our MCTS algorithm based on the Power Mean, compare to state-of-the-art methods in treesearch? We choose the recent MENTS algorithm [Xiao *et al.*, 2019], that introduces a maximum entropy policy optimization framework for MCTS, and shows better convergence rate w.r.t. UCT.

For MENTS we find the best combination of the two hyperparameters by grid search. In MDP tasks, we find the UCT

Algorithm	4096	16384	65536	262144
UCT	0.08 ± 0.02	0.23 ± 0.04	0.54 ± 0.05	0.69 ± 0.04
p=2.2	0.12 ± 0.03	0.32 ± 0.04	0.62 ± 0.04	0.81 ± 0.03
p=max	0.10 ± 0.03	0.36 ± 0.04	0.55 ± 0.04	0.69 ± 0.04
MENTS	$\boldsymbol{0.28\pm0.04}$	0.46 ± 0.04	0.62 ± 0.04	0.74 ± 0.04

Table 1: Mean and two times standard deviation of the success rate, over 500 evaluation runs, of UCT, Power-UCT and MENTS in *FrozenLake* from OpenAI Gym. The top row of each table shows the number of simulations used for tree-search at each time step.

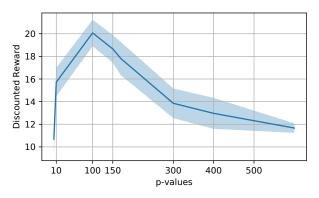


Figure 1: Evaluating Power-UCT w.r.t. different *p*-values: The mean discounted total reward at 65536 simulations (shaded area denotes standard error) over 100 evaluation runs.

exploration constant using grid search. For Power-UCT, we find the p-value by increasing it until performance starts to decrease.

6.1 FrozenLake

For MDPs, we consider the well-known *FrozenLake* problem as implemented in OpenAI Gym [Brockman *et al.*, 2016]. In this problem, the agent needs to reach a goal position in an 8x8 ice grid-world while avoiding falling into the water by stepping onto unstable spots. The challenge of this task arises from the high-level of stochasticity, which makes the agent only move towards the intended direction one-third of the time, and into one of the two tangential directions the rest of it. Reaching the goal position yields a reward of 1, while all other outcomes (reaching the time limit or falling into the water) yield a reward of zero. As can be seen in Table 1, Power-UCT improves the performance compared to UCT. Power-UCT outperforms MENTS when the number of simulations increases.

6.2 Copy Environment

Now, we aim to answer the question of how Power-UCT scales to domains with a large number of actions (high branching factor). We use the OpenAI gym Copy environment where the agent needs to copy the characters on an input band to an output band. The agent can move and read the input band at every time-step and decide to write a character from an alphabet to the output band. Hence, the number of actions scales with the size of the alphabet.

Contrary to the previous experiments, there is only one initial run of tree-search and afterwards, no re-planning between two actions occurs. Hence, all actions are selected according

Algorithm	512	2048	8192	32768
UCT	2.6 ± 0.98	$9. \pm 1.17$	34.66 ± 1.68	$40.\pm0.$
p = 3	3.24 ± 1.17	12.35 ± 1.14	$40.\pm0.$	$40. \pm 0.$
$p = \max$	2.56 ± 1.48	9.55 ± 3.06	37.52 ± 5.11	39.77 ± 0.84
MENTS	3.26 ± 1.32	11.96 ± 2.94	39.37 ± 1.15	39.35 ± 0.95

(a) 144 Actions					
Algorithm	512	2048	8192	32768	
UCT	1.98 ± 0.63	6.43 ± 1.36	24.5 ± 1.56	$40. \pm 0.$	
p = 3	2.55 ± 0.99	9.11 ± 1.41	36.02 ± 1.72	$40. \pm 0.$	
$p = \max$	2.03 ± 1.37	6.99 ± 2.51	27.89 ± 4.12	39.93 ± 0.51	
MENTS	2.44 ± 1.34	8.86 ± 2.65	34.63 ± 5.6	39.42 ± 0.99	

(b) 200 Actions

Table 2: Mean and two times standard deviation of discounted total reward, over 100 evaluation runs, of UCT, Power-UCT and MENTS in the copy environment with 144 actions (top) and 200 actions (bottom). Top row: number of simulations at each time step.

to the value estimates from the initial search. The results in Tables 2a and 2b show that Power-UCT allows to solve the task much quicker than regular UCT. Furthermore, we observe that MENTS and Power-UCT for $p = \infty$ exhibit larger variance compared to Power-UCT with a finite value of p and are not able to reliably solve the task, as they do not reach the maximum reward of 40 with 0 standard deviation.

6.3 Rocksample and PocMan

In POMDP problems, we compare Power-UCT against the POMCP algorithm [Silver and Veness, 2010] which is a standard UCT algorithm for POMDPs. Since the state is not fully observable in POMDPs, POMCP assigns a unique actionobservation history, which is a sufficient statistic for optimal decision making in POMDPs, instead of the state, to each tree node. Similarly to fully observable UCT, POMCP chooses actions using the UCB1 bandit. Therefore, we modify POMCP to use the power mean identically to how we modified fully observable UCT and get a POMDP version of Power-UCT. We also modify POMCP similarly for the MENTS approach. Next, we discuss the evaluation of the POMDP based Power-UCT, MENTS, and POMCP, in the rocksample and pocman environments [Silver and Veness, 2010]. In both problems, we scale the rewards into [0,1] for MCTS planning and show the plot with real reward scale.

Rocksample. The *rocksample* (n,k) (Smith and Simmons [2004]) simulates a Mars explorer robot in an n x n grid containing k rocks. The task is to determine which rocks are valuable using a long range sensor, take samples of valuable rocks and to finally leave the map to the east. There are k+5 actions where the agent can move in four directions (North, South, East, West), sample a rock, or sense one of the k rocks. Rocksample requires strong exploration to find informative actions which do not yield immediate reward but may yield high long term reward. We use three variants with a different number of actions: rocksample (11,11), rocksample (15,15), rocksample (15,35) and set the exploration constant as in [Silver and Veness, 2010] to the difference of the maximum and minimum immediate reward. In Fig. 2, Power-UCT outperforms POMCP for almost all values of p. For sensitivity analysis, Fig. 1 shows the performance of Power-UCT in rocksample (11x11) for different *p*-values at 65536 simulations. Fig. 1

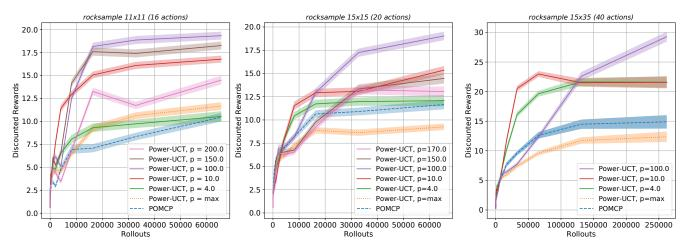


Figure 2: Performance of Power-UCT compared to UCT in *rocksample*. The mean of total discounted reward over 1000 evaluation runs is shown by thick lines while the shaded area shows standard error.

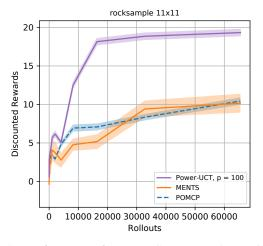


Figure 3: Performance of Power-UCT compared to UCT and MENTS in *rocksample* 11x11. The mean of discounted total reward over 1000 evaluation runs is shown by thick lines while the shaded area shows standard error.

suggests that at least in *rocksample* finding a good *p*-value is straightforward. Fig. 3 shows that Power-UCT significantly outperforms MENTS in *rocksample* (11,11). A possible explanation for the strong difference in performance between MENTS and Power-UCT is that MENTS may not explore sufficiently in this task. However, this would require more in depth analysis of MENTS.

Pocman. We further evaluate our algorithm in the *pocman* problem [Silver and Veness, 2010]. In *pocman*, an agent called PocMan must travel in a maze of size (17x19) by only observing the local neighborhood in the maze. PocMan tries to eat as many food pellets as possible. Four ghosts try to kill PocMan. After moving initially randomly the ghosts start to follow directions with a high number of food pellets more likely. If PocMan eats a power pill, he is able to eat ghosts for 15 time steps. PocMan receives a reward of -1 at each step he travels, +10 for eating each food pellet, +25 for eating a ghost and -100 for dying. The *pocman*

	1024	4096	16384	65536
POMCP	30.89 ± 1.4	33.47 ± 1.4	33.44 ± 1.39	32.36 ± 1.6
p = max	14.82 ± 1.52	14.91 ± 1.52	14.34 ± 1.52	14.98 ± 1.76
p = 10	29.14 ± 1.61	35.26 ± 1.56	44.14 ± 1.60	53.30 ± 1.46
p = 30	28.78 ± 1.44	33.92 ± 1.56	42.45 ± 1.54	49.66 ± 1.70
MENTS	54.08 ± 3.20	55.37 ± 3.0	53.90 ± 2.86	51.03 ± 3.36

Table 3: Discounted total reward in *pocman* for the comparison methods. Mean \pm standard error are computed from 1000 simulations except in MENTS where we ran 100 simulations.

problem has 4 actions, 1024 observations, and approximately 10^{56} states. Table 3 shows that Power-UCT and MENTS outperform POMCP.

7 Conclusion

We proposed to use power mean as a novel backup operator in MCTS, and derived a variant of UCT based on this operator, which we call Power-UCT. We theoretically prove the convergence of Power-UCT to the optimal value, given that the value computed by the power mean lies between the average and the maximum. The empirical evaluation on stochastic MDPs and POMDPs, shows the advantages of Power-UCT w.r.t. other baselines.

Possible future work includes the proposal of a theoretically justified or heuristic approach to adapt the greediness of power mean. Moreover, we are interested in analysing the bias and variance of the power mean estimator, or analyse the regret bound of Power-UCT in MCTS. Furthermore, we plan to test our methodology in more challenging Reinforcement Learning problems through the use of parametric function approximators, e.g. neural networks.

Acknowledgements

This project has received funding from SKILLS4ROBOTS, project reference #640554, and, by the German Research Foundation project PA 3179/1-1 (ROBOLEAP), and from the European Union's Horizon 2020 research and innovation programme under grant agreement No. #713010 (GOAL-Robots).

References

- [Auer *et al.*, 2002] Peter Auer, Nicolo Cesa-Bianchi, and Paul Fischer. Finite-time analysis of the multiarmed bandit problem. *Machine learning*, 47(2-3):235–256, 2002.
- [Brockman *et al.*, 2016] Greg Brockman, Vicki Cheung, Ludwig Pettersson, Jonas Schneider, John Schulman, Jie Tang, and Wojciech Zaremba. Openai gym. *arXiv preprint arXiv:1606.01540*, 2016.
- [Bullen, 2013] Peter S Bullen. *Handbook of means and their inequalities*. Springer Science & Business Media, 2013.
- [Chaslot et al., 2008] Guillaume Chaslot, Mark Winands, Jaap Van Den Herik, Jos Uiterwijk, and Bruno Bouzy. Progressive strategies for monte-carlo tree search. New Mathematics and Natural Computation, 4(03):343–357, 2008.
- [Childs et al., 2008] Benjamin E Childs, James H Brodeur, and Levente Kocsis. Transpositions and move groups in monte carlo tree search. In 2008 IEEE Symposium On Computational Intelligence and Games. IEEE, 2008.
- [Coulom, 2006] Rémi Coulom. Efficient selectivity and backup operators in monte-carlo tree search. In *International conference on computers and games*. Springer, 2006.
- [Dam *et al.*, 2019] Tuan Dam, Pascal Klink, Carlo D'Eramo, Jan Peters, and Joni Pajarinen. Generalized mean estimation in monte-carlo tree search, 2019.
- [D'Eramo *et al.*, 2016] Carlo D'Eramo, Marcello Restelli, and Alessandro Nuara. Estimating maximum expected value through gaussian approximation. In *International Conference on Machine Learning*, 2016.
- [Gelly and Silver, 2007] Sylvain Gelly and David Silver. Combining online and offline knowledge in uct. In *Proceedings of the 24th international conference on Machine learning*, pages 273–280. ACM, 2007.
- [Gelly and Wang, 2006] Sylvain Gelly and Yizao Wang. Exploration exploitation in go: Uct for monte-carlo go. In NIPS: Neural Information Processing Systems Conference On-line trading of Exploration and Exploitation Workshop, 2006.
- [Hasselt, 2010] Hado V Hasselt. Double q-learning. In Advances in Neural Information Processing Systems, 2010.
- [Helmbold and Parker-Wood, 2009] David P Helmbold and Aleatha Parker-Wood. All-moves-as-first heuristics in monte-carlo go. In *IC-AI*, pages 605–610, 2009.
- [Hoock *et al.*, 2010] Jean-Baptiste Hoock, Chang-Shing Lee, Arpad Rimmel, Fabien Teytaud, Mei-Hui Wang, and Oliver Teytaud. Intelligent agents for the game of go. *IEEE Computational Intelligence Magazine*, 2010.
- [Khandelwal *et al.*, 2016] Piyush Khandelwal, Elad Liebman, Scott Niekum, and Peter Stone. On the analysis of complex backup strategies in monte carlo tree search. In *International Conference on Machine Learning*, 2016.
- [Kocsis *et al.*, 2006] Levente Kocsis, Csaba Szepesvári, and Jan Willemson. Improved monte-carlo search. 2006.

- [Kozelek, 2009] Tomáš Kozelek. Methods of mcts and the game arimaa. 2009.
- [Lorentz, 2010] Richard J Lorentz. Improving monte–carlo tree search in havannah. In *International Conference on Computers and Games*, pages 105–115. Springer, 2010.
- [Mansley et al., 2011] Chris Mansley, Ari Weinstein, and Michael Littman. Sample-based planning for continuous action markov decision processes generalized fmean. In Twenty-First International Conference on Automated Planning and Scheduling, 2011.
- [Mitrinovic and Vasic, 1970] Dragoslav S Mitrinovic and Petar M Vasic. *Analytic inequalities*. Springer, 1970.
- [Rummery, 1995] Gavin Adrian Rummery. *Problem solving with reinforcement learning*. PhD thesis, University of Cambridge Ph. D. dissertation, 1995.
- [Silver and Veness, 2010] David Silver and Joel Veness. Monte-carlo planning in large pomdps. In *Advances in neural information processing systems*, 2010.
- [Silver *et al.*, 2016] David Silver, Aja Huang, Chris J Maddison, Arthur Guez, Laurent Sifre, George Van Den Driessche, Julian Schrittwieser, Ioannis Antonoglou, Veda Panneershelvam, Marc Lanctot, et al. Mastering the game of go with deep neural networks and tree search. *nature*, 529(7587):484, 2016.
- [Smith and Simmons, 2004] Trey Smith and Reid Simmons. Heuristic search value iteration for pomdps. In *Proceedings of the 20th conference on Uncertainty in artificial intelligence*, pages 520–527. AUAI Press, 2004.
- [Smith and Winkler, 2006] James E Smith and Robert L Winkler. The optimizer's curse: Skepticism and postdecision surprise in decision analysis. *Management Science*, 52(3), 2006.
- [Tesauro *et al.*, 2012] Gerald Tesauro, VT Rajan, and Richard Segal. Bayesian inference in monte-carlo tree search. *arXiv preprint arXiv:1203.3519*, 2012.
- [Teytaud and Teytaud, 2010] Fabien Teytaud and Olivier Teytaud. On the huge benefit of decisive moves in monte-carlo tree search algorithms. In *Proceedings of the* 2010 IEEE Conference on Computational Intelligence and Games. IEEE, 2010.
- [Tom, 2010] David Tom. Investigating uct and rave: Steps towards a more robust method. 2010.
- [Vodopivec *et al.*, 2017] Tom Vodopivec, Spyridon Samothrakis, and Branko Ster. On monte carlo tree search and reinforcement learning. *Journal of Artificial Intelligence Research*, 60:881–936, 2017.
- [Wasserman, 2004] Larry Wasserman. All of statistics: a concise course in statistical inference. 2004, 2004.
- [Watkins, 1989] C. Watkins. *Learning from Delayed Rewards*. PhD thesis, King's College, Cambridge, England, 1989.
- [Xiao et al., 2019] Chenjun Xiao, Ruitong Huang, Jincheng Mei, Dale Schuurmans, and Martin Müller. Maximum entropy monte-carlo planning. In Advances in Neural Information Processing Systems, pages 9516–9524, 2019.

A Appendix

We derive here the proof of convergence for Power-UCT. The proof is based on the proof of the UCT [Kocsis *et al.*, 2006] method but differs in several key places. In this section, we show that Power-UCT can smoothly adapt to all theorems of UCT [Kocsis *et al.*, 2006]. The following results can be seen as a generalization of the results for UCT, as we consider a generalized mean instead of a standard mean as the backup operator. Our main results are Theorem 6 and Theorem 7, which respectively prove the convergence of failure probability at the root node, and derive the bias of power mean estimated payoff. In order to prove them, we start with Theorem 1 to show the concentration of power mean with respect to i.i.d random variable X. Subsequently, Theorem 2 shows the upper bound of the expected number of times when a suboptimal arm is played. Theorem 3 bounds the expected error of the power mean estimation. Theorem 4 shows the lower bound of the number of times any arm is played. Theorem 5 shows the concentration of power mean backup around its mean value at each node in the tree. We start with well-known lemmas and respective proofs: The following lemma shows that Power Mean can be upper bound by Average Mean plus with a constant

Lemma 2. Let $0 < l \le X_i \le U, C = \frac{U}{l}, \forall i \in (1, ..., n)$ and p > q. We define:

$$\begin{aligned} \mathcal{Q}(X, w, p, q) &= \frac{M_n^{[p]}(X, w)}{M_n^{[q]}(X, w)} \\ D(X, w, p, q) &= M_n^{[p]}(X, w) - M_n^{[q]}(X, w). \end{aligned}$$

Then we have:

$$Q(X, w, p, q) \leq L_{p,q}$$

$$D(X, w, p, q) \leq H_{p,q}$$

$$L_{p,q} = \left(\frac{q(C^p - C^q)}{(p-q)(C^q - 1)}\right)^{\frac{1}{p}} \left(\frac{p(C^q - C^p)}{(q-p)(C^p - 1)}\right)^{-\frac{1}{q}}$$

$$H_{p,q} = (\theta U^p + (1-\theta)l^p)^{\frac{1}{p}} - (\theta U^q + (1-\theta)l^q)^{1/q},$$

where θ is defined in the following way. Let

$$h(x) = x^{\frac{1}{p}} - (ax+b)^{1/q}$$

where:

$$a = \frac{U^q - l^q}{U^p - l^p}$$
$$b = \frac{U^p l^q - U^q l^p}{U^p - l^p}$$
$$x' = \arg \max\{h(x), x \in (l^p, U^p)\}$$

then:

$$\theta = \frac{x' - l^p}{U^p - l^p}.$$

Proof. Refer to Mitrinovic and Vasic [1970].

Lemma 3. Let X be an independent random variable with common mean μ and $a \leq X \leq b$. Then for any t

$$\mathbb{E}[\exp(tX)] \le \exp\left(t\mu + t^2 \frac{(b-a)^2}{8}\right)$$
(24)

Proof. Refer to Wasserman [2004] page 67.

Lemma 4. Chernoff's inequality t > 0,

$$\mathbf{Pr}(X > \epsilon) \le \exp(-t\epsilon) \mathbb{E}[\exp(tX)] \tag{25}$$

Proof. This is a well-known result.

The next result show the generalization of Hoeffding Inequality for Power Mean estimation

Theorem 1. If $X_1, X_2, ..., X_n$ are independent with $\mathbf{Pr}(a < X_i \le b) = 1$ and common mean μ , $w_1, w_2, ..., w_n$ are positive and $W = \sum_{i=1}^n w_i$ then for any $\epsilon > 0$, $p \ge 1$

$$\begin{aligned} &\mathbf{Pr}\left(\left|\left(\frac{\sum_{i=1}^{n} w_i X_i^p}{\sum_{i=1}^{n} w_i}\right)^{\frac{1}{p}} - \mu\right| > \epsilon\right) \\ &\leq 2\exp\left(H_{p,1}\right)\exp\left(-\frac{2\epsilon^2 W^2}{(b-a)^2 \sum_{i=1}^{n} w_i^2}\right) \end{aligned}$$

Proof. We have

$$\begin{aligned} & \operatorname{Pr}\left(\left(\frac{\sum_{i=1}^{n} w_{i}X_{i}^{p}}{W}\right)^{\frac{1}{p}} - \mu > \epsilon\right) \\ & \leq \exp(-t\epsilon) \mathbb{E}\left[\exp\left(\left(t\frac{\sum_{i=1}^{n} w_{i}X_{i}^{p}}{W}\right)^{\frac{1}{p}} - t\mu\right)\right] (\text{ see Lemma 4}) \\ & \leq \exp(-t\epsilon) \mathbb{E}\left[\exp\left(\left(t\frac{\sum_{i=1}^{n} w_{i}X_{i}}{W}\right) - t\mu + \operatorname{H}_{p,1}\right)\right] (\text{ see Lemma 2}) \\ & = \exp(\operatorname{H}_{p,1}) \exp(-t\epsilon) \mathbb{E}\left[\exp\left(t\frac{\sum_{i=1}^{n} w_{i}(X_{i} - \mu)}{W}\right)\right] \\ & = \exp(\operatorname{H}_{p,1}) \exp(-t\epsilon) \prod_{i=1}^{n} \mathbb{E}\left[\exp\left(t\frac{w_{i}}{W}(X_{i} - \mu)\right)\right] \\ & \leq \exp(\operatorname{H}_{p,1}) \exp(-t\epsilon) \prod_{i=1}^{n} \exp\left(\left(t\frac{w_{i}}{W}\right)^{2} \frac{(b-a)^{2}}{8}\right) (\text{ see Lemma 3}) \\ & = \exp(\operatorname{H}_{p,1}) \exp\left(t^{2} \frac{(b-a)^{2} \sum_{i=1}^{n} w_{i}^{2}}{W^{2}8} - t\epsilon\right) \end{aligned}$$

and setting $t = \frac{4\epsilon W^2}{(b-a)^2 \sum_{i=1}^n w_i^2}$ yields

$$\mathbf{Pr}\left(\left(\frac{\sum_{i=1}^{n} w_i X_i^p}{\sum_{i=1}^{n} w_i}\right)^{\frac{1}{p}} - \mu > \epsilon\right) \le \exp(\mathbf{H}_{p,1}) \exp\left(-\frac{2\epsilon^2 W^2}{(b-a)^2 \sum_{i=1}^{n} w_i^2}\right)$$

Similarly, for $p \ge 1$, Power Mean is always greater than Mean. Hence, the inequality holds for $\exp(H_{1,1})$ which is 1

$$\mathbf{Pr}\left(\left(\frac{\sum_{i=1}^{n} w_i X_i^p}{\sum_{i=1}^{n} w_i}\right)^{\frac{1}{p}} - \mu < -\epsilon\right) \le \exp\left(-\frac{2\epsilon^2 W^2}{(b-a)^2 \sum_{i=1}^{n} w_i^2}\right)$$

which completes the proof.

For the following proofs, we will define a special case of this inequality. Setting a = 0, b = 1, $w_i = 1$ ($\forall i = 1, 2...n$) yields

$$\Pr\left(\left(\frac{\sum_{i=1}^{n} X_{i}^{p}}{n}\right)^{\frac{1}{p}} - \mu > \epsilon\right) \le \exp(H_{p,1}) \exp\left(-2n\epsilon^{2}\right)$$
$$\Pr\left(\left(\frac{\sum_{i=1}^{n} X_{i}^{p}}{n}\right)^{\frac{1}{p}} - \mu < -\epsilon\right) \le \exp\left(-2n\epsilon^{2}\right)$$

With $riangle_n = 9\sqrt{2n\log(\frac{2M}{\delta})}$, $(M > 0 \text{ and } \delta > 0 \text{ are constant})$ we get

$$\mathbf{Pr}\left(\left(\frac{\sum_{i=1}^{n} X_{i}^{p}}{n}\right)^{\frac{1}{p}} - \mu > \frac{\Delta_{n}}{9n}\right) \le \exp(H_{p,1}) \exp\left(-2n\left(\frac{\Delta_{n}}{9n}\right)^{2}\right).$$

Therefore,

$$\mathbf{Pr}\left(\left(\frac{\sum_{i=1}^{n} X_{i}^{p}}{n}\right)^{\frac{1}{p}} - \mu > \frac{\Delta_{n}}{9n}\right) \le \exp(H_{p,1}) \exp\left(-4\log\left(\frac{2M}{\delta}\right)\right) = \exp(H_{p,1}) \left(\frac{\delta}{2M}\right)^{4}.$$
(26)

Due to the definition of \triangle_n , we only need to consider the case $\frac{\delta}{2M} \ll 1$, since for the case $\frac{\delta}{2M} > 1$ it follows that $\frac{2M}{\delta} \ll 1$ and hence the *log*-term in \triangle_n would become negative. With this additional information, we can further bound above probability

$$\mathbf{Pr}\left(\left(\frac{\sum_{i=1}^{n} X_{i}^{p}}{n}\right)^{\frac{1}{p}} - \mu > \frac{\Delta_{n}}{9n}\right) \le \exp(H_{p,1}) \left(\frac{\delta}{2M}\right)^{4} \le \exp(H_{p,1}) \frac{\delta}{2M}.$$
(27)

If $M = \exp(H_{p,1})$ where $H_{p,1}$ is defined in Lemma 2, we have

$$\mathbf{Pr}\left(\left(\frac{\sum_{i=1}^{n} X_{i}^{p}}{n}\right)^{\frac{1}{p}} - \mu > \frac{\Delta_{n}}{9n}\right) \le \frac{\delta}{2}.$$
(28)

Let's start with an assumption:

Assumption 1. Fix $1 \le i \le K$. Let $\{F_{it}\}_t$ be a filtration such that $\{X_{it}\}_t$ is $\{F_{it}\}$ -adapted and $X_{i,t}$ is conditionally independent of $F_{i,t+1}, F_{i,t+2}, ...$ given $F_{i,t-1}$. Then $0 \le X_{it} \le 1$ and the limit of $\mu_{in} = \mathbb{E}[\overline{X_{in}}(p)]$ exists, Further, we assume that there exists a constant C > 0 and an integer N_c such that for $n > N_c$, for any $\delta > 0$, $\Delta_n(\delta) = C\sqrt{n\log(1/\delta)}$, the following bounds hold:

$$\mathbf{Pr}(\overline{X}_{in}(p) \ge \mathbb{E}[\overline{X}_{in}(p)] + \triangle_n(\delta)/n) \le \delta,$$
(29)

$$\mathbf{Pr}(\overline{X}_{in}(p) \le \mathbb{E}[\overline{X}_{in}(p)] - \triangle_n(\delta)/n) \le \delta.$$
(30)

Under Assumption 1, For any internal node arm k, at time step t, let define $\mu_{kt} = \mathbb{E}[\overline{X}_{kt}(p)]$, a suitable choice for bias sequence is that $c_{t,s} = 2C\sqrt{\frac{\log t}{s}}$ (C is an exploration constant) used in UCB1 (using power mean estimator), we get

$$\mathbf{Pr}\left(\left(\frac{\sum_{i=1}^{s} X_{ki}^{p}}{s}\right)^{\frac{1}{p}} - \mu_{kt} > 2C\sqrt{\frac{\log t}{s}}\right) \le t^{-4}$$
(31)

$$\mathbf{Pr}\left(\left(\frac{\sum_{i=1}^{s} X_{ki}^{p}}{s}\right)^{\frac{1}{p}} - \mu_{kt} < -2C\sqrt{\frac{\log t}{s}}\right) \le t^{-4}.$$
(32)

From Assumption 1, we derive the upper bound for the expectation of the number of plays a sub-optimal arm:

Theorem 2. Consider UCB1 (using power mean estimator) applied to a non-stationary problem where the pay-off sequence satisfies Assumption 1 and where the bias sequence, $c_{t,s} = 2C\sqrt{\log t/s}$ (C is an exploration constant). Fix $\epsilon \ge 0$. Let $T_k(n)$ denote the number of plays of arm k. Then if k is the index of a suboptimal arm then Each sub-optimal arm k is played in expectation at most

$$\mathbb{E}[T_k(n)] \le \frac{16C^2 \ln n}{(1-\epsilon)^2 \Delta_k^2} + A(\epsilon) + N_c + \frac{\pi^2}{3} + 1.$$
(33)

Proof. When a sub-optimal arm k is pulled at time t we get

$$\left(\frac{\sum_{i=1}^{T_k(t-1)} X_{k,i}^p}{T_k(t-1)}\right)^{\frac{1}{p}} + 2C\sqrt{\frac{\ln t}{T_k(t-1)}} \ge \left(\frac{\sum_{i=1}^{T_{k^*}(t-1)} X_{k^*,i}^p}{T_{k^*}(t-1)}\right)^{\frac{1}{p}} + 2C\sqrt{\frac{\ln t}{T_{k^*}(t-1)}}$$
(34)

Now, consider the following two inequalities:

• The empirical mean of the optimal arm is not within its confidence interval:

$$\left(\frac{\sum_{i=1}^{T_{k^*}(t-1)} X_{k^*,i}^p}{T_{k^*}(t-1)}\right)^{\frac{1}{p}} + 2C\sqrt{\frac{\ln t}{T_{k^*}(t-1)}} \le \mu_t^*$$
(35)

• The empirical mean of the arm k is not within its confidence interval:

$$\left(\frac{\sum_{i=1}^{T_k(t-1)} X_{k,i}^p}{T_k(t-1)}\right)^{\frac{1}{p}} \ge \mu_{kt} + 2C\sqrt{\frac{\ln t}{T_k(t-1)}}$$
(36)

If both previous inequalities (35), (36) do not hold, and if a sub-optimal arm k is pulled, then we deduce that

$$\mu_{kt} + 2C\sqrt{\frac{\ln t}{T_k(t-1)}} \ge \left(\frac{\sum_{i=1}^{T_k(t-1)} X_{k,i}^p}{T_k(t-1)}\right)^{\frac{1}{p}} \text{ see (36)}$$
(37)

and

$$\left(\frac{\sum_{i=1}^{T_k(t-1)} X_{k,i}^p}{T_k(t-1)}\right)^{\frac{1}{p}} \ge \left(\frac{\sum_{i=1}^{T_{k^*}(t-1)} X_{k^*,i}^p}{T_{k^*}(t-1)}\right)^{\frac{1}{p}} + 2C\sqrt{\frac{\ln t}{T_{k^*}(t-1)}} - 2C\sqrt{\frac{\ln t}{T_k(t-1)}} \operatorname{see}\left(34\right)$$
(38)

and

$$\left(\frac{\sum_{i=1}^{T_{k^*}(t-1)} X_{k^*,i}^p}{T_{k^*}(t-1)}\right)^{\frac{1}{p}} + 2C\sqrt{\frac{\ln t}{T_{k^*}(t-1)}} \ge \mu_t^* \text{ see (35)}.$$
(39)

So that

$$\mu_{kt} + 4C\sqrt{\frac{\ln t}{T_k(t-1)}} \ge \mu_t^*.$$
(40)

 $\mu_{kt} = \mu_k + \delta_{kt}, \mu_t^* = \mu^* + \delta_t^*$ and we have an assumption that $\lim_{t\to\infty} \mu_{kt} = \mu_k$ for any $k \in [1, 2, ...K]$ yields $\lim_{t\to\infty} \delta_{kt} = 0$ Therefore, for any $\epsilon > 0$, we can find an index $A(\epsilon)$ such that for any $t > A(\epsilon)$: $\delta_{kt} \le \epsilon \triangle_k$ with $\triangle_k = \mu^* - \mu_k$. Which means that

$$4C\sqrt{\frac{\ln t}{T_k(t-1)}} \ge \Delta_k - \delta_{kt} + \delta_t^* \ge (1-\epsilon)\Delta_k \tag{41}$$

which implies $T_k(t-1) \leq \frac{16C^2 \ln t}{(1-\epsilon)^2 \Delta_k^2}$. This says that whenever $T_k(t-1) \geq \frac{16C^2 \ln t}{(1-\epsilon)^2 \Delta_k^2} + A(\epsilon) + N_c$, either arm k is not pulled at time t or one of the two following events (35), (36) holds. Thus if we define $u = \frac{16C^2 \ln t}{(1-\epsilon)^2 \Delta_k^2} + A(\epsilon) + N_c$, we have:

$$T_k(n) \le u + \sum_{t=u+1}^n \mathbf{1}\{I_t = k; T_k(t) \ge u\}$$

$$\le u + \sum_{t=u+1}^n \mathbf{1}\{(35), \text{ or } (36) \text{ holds }\}$$

We have from (31),(32):

$$\mathbf{Pr}\left(\left(\frac{\sum_{i=1}^{T_{k^*}(t-1)} X_{k^*,i}^p}{T_{k^*}(t-1)}\right)^{\frac{1}{p}} + 2C\sqrt{\frac{\ln t}{T_{k^*}(t-1)}} \le \mu_t^*\right) \le \sum_{s=1}^t \frac{1}{t^4} = \frac{1}{t^3}$$
(42)

and:

$$\mathbf{Pr}\left(\left(\frac{\sum_{i=1}^{T_k(t-1)} X_{k,i}^p}{T_k(t-1)}\right)^{\frac{1}{p}} \ge \mu_{kt} + 2C\sqrt{\frac{\ln t}{T_k(t-1)}}\right) \le \sum_{s=1}^t \frac{1}{t^4} = \frac{1}{t^3}$$
(43)

so that from (42), we have

$$\begin{split} \mathbb{E}[T_k(n)] &\leq \frac{16C^2 \ln t}{(1-\epsilon)^2 \triangle_k^2} + A(\epsilon) + N_c + \sum_{t=u+1}^n \frac{2}{t^{8C^2 - 1}} = \frac{16C^2 \ln t}{(1-\epsilon)^2 \triangle_k^2} + A(\epsilon) + N_c + \sum_{t=u+1}^n \frac{2}{t^3} \\ &\leq \frac{16C^2 \ln t}{(1-\epsilon)^2 \triangle_k^2} + A(\epsilon) + N_c + \frac{\pi^2}{3} \end{split}$$

Based on this result we derive an upper bound for the expectation of power mean in the next theorem as follows.

Theorem 3. Under the assumptions of Theorem 2,

$$\left|\mathbb{E}\left[\overline{X}_{n}(p)\right]-\mu^{*}\right|\leq\left|\delta_{n}^{*}\right|+\mathcal{O}\left(\frac{K(C^{2}\log n+N_{0})}{n}\right)^{\frac{1}{p}}.$$

Proof. In UCT, the value of each node is used for backup as $\overline{X}_n = \sum_{i=1}^K \left(\frac{T_i(n)}{n}\right) \overline{X}_{i,T_i(n)}$, and the authors show that

$$\begin{aligned} \left| \mathbb{E} \left[\overline{X}_n \right] - \mu^* \right| &\leq \left| \mathbb{E} \left[\overline{X}_n \right] - \mu^*_n \right| + \left| \mu^*_n - \mu^* \right| \\ &= \left| \delta^*_n \right| + \left| \mathbb{E} \left[\overline{X}_n \right] - \mu^*_n \right| \\ &\leq \left| \delta^*_n \right| + \mathcal{O} \left(\frac{K(C^2 \log n + N_0)}{n} \right) \end{aligned}$$

$$(44)$$

We derive the same results replacing the average with the power mean. First, we have

$$\mathbb{E}\left[\overline{X}_{n}(p)\right] - \mu_{n}^{*} = \mathbb{E}\left[\left(\sum_{i=1}^{K} \frac{T_{i}(n)}{n} \overline{X}_{i,T_{i}(n)}^{p}\right)^{\frac{1}{p}}\right] - \mu_{n}^{*}.$$
(45)

In the proof, we will make use of the following inequalities:

$$0 \le X_i \le 1,\tag{46}$$

$$x^{\frac{1}{p}} \le y^{\frac{1}{p}} \text{ when } 0 \le x \le y, \tag{47}$$

$$(x+y)^m \le x^m + y^m (0 \le m \le 1), \tag{48}$$

$$\mathbb{E}[f(X)] \le f(\mathbb{E}[X]) \ (f(X) \text{ is concave}). \tag{49}$$

(50)

With i^* being the index of the optimal arm, we can derive an upper bound on the difference between the value backup and the true average reward:

$$\begin{split} & \mathbb{E}\left[\left(\sum_{i=1}^{K} \frac{T_{i}(n)}{n} \overline{X}_{i,T_{i}(n)}^{p}\right)^{\frac{1}{p}}\right] - \mu_{n}^{*} \\ & \leq \mathbb{E}\left[\left(\left(\sum_{i=1; i \neq i^{*}}^{K} \frac{T_{i}(n)}{n}\right) + \overline{X}_{i^{*},T_{i^{*}(n)}}^{p}\right)^{\frac{1}{p}}\right] - \mu_{n}^{*}(\text{see } (46)) \\ & \leq \mathbb{E}\left[\left(\sum_{i=1; i \neq i^{*}}^{K} \frac{T_{i}(n)}{n}\right)^{\frac{1}{p}} + \overline{X}_{i^{*},T_{i^{*}(n)}}\right] - \mu_{n}^{*}(\text{see } (48)) \\ & = \mathbb{E}\left[\left(\sum_{i=1; i \neq i^{*}}^{K} \frac{T_{i}(n)}{n}\right)^{\frac{1}{p}}\right] + \mathbb{E}\left[\overline{X}_{i^{*},T_{i^{*}(n)}}\right] - \mu_{n}^{*} \\ & = \mathbb{E}\left[\left(\sum_{i=1; i \neq i^{*}}^{K} \frac{T_{i}(n)}{n}\right)^{\frac{1}{p}}\right] \\ & \leq \left(\sum_{i=1; i \neq i^{*}}^{K} \mathbb{E}\left[\frac{T_{i}(n)}{n}\right]\right)^{\frac{1}{p}} (\text{see } (49)) \\ & \leq \left((K-1)\mathcal{O}\left(\frac{K(C^{2}\log n + N_{0})}{n}\right)\right)^{\frac{1}{p}} (\text{Theorem 2 & (47)) \end{split}$$

According to Lemma 1, it holds that

$$E\left[\overline{X}_n(p)\right] \ge E\left[\overline{X}_n\right]$$

for $p \ge 1$. Because of this, we can reuse the lower bound given by (44):

$$-\mathcal{O}\left(\frac{K(C^2\log n+N_0)}{n}\right) \le E\left[\overline{X}_n\right] - \mu_n^*,$$

so that:

$$-\mathcal{O}\left(\frac{K(C^2\log n+N_0)}{n}\right) \leq \mathbb{E}\left[\overline{X}_n\right] - \mu_n^*$$

$$\leq \mathbb{E}\left[\overline{X}_n(p)\right] - \mu_n^*.$$
(51)

Combining (50) and (51) concludes our prove:

$$\left| \mathbb{E}\left[\overline{X}_n(p)\right] - \mu^* \right| \le |\delta_n^*| + O\left(\frac{K(C^2 \log n + N_0)}{n}\right)^{\frac{1}{p}}.$$

The following theorem shows lower bound of choosing all the arms:

Theorem 4. (*Lower Bound*) Under the assumptions of Theorem 2, there exists some positive constant ρ such that for all arms k and n, $T_k(n) \ge \lceil \rho \log(n) \rceil$

Proof. There should exist a constant S that

$$\left(\frac{\sum_{i=1}^{T_k(t-1)} X_{k,i}^p}{T_k(t-1)}\right)^{\frac{1}{p}} + 2C\sqrt{\frac{\ln t}{T_k(t-1)}} \le S$$

for all arm k so

$$\mu_k + \delta_{kt} + 2C\sqrt{\frac{\log t}{T_k(t-1)}} \le S$$

because

$$\lim_{t \to \infty} \delta_{kt} = 0$$

so there exists a positive constant ρ that $T_k(t-1) \ge \lceil \rho \log(t) \rceil$

The next result shows the estimated optimal payoff concentration around its mean (Theorem 5). In order to prove that, we now reproduce here Lemma 5, 6 [Kocsis *et al.*, 2006] that we use for our proof:

Lemma 5. Hoeffding-Azuma inequality for Stopped Martingales (Lemma 10 in [Kocsis et al., 2006]). Assume that S_t is a centered martingale such that the corresponding martingale difference process is uniformly bounded by C. Then, for any fixed $\epsilon \geq 0$, integers $0 \leq a \leq b$, the following inequalities hold:

$$\mathbf{Pr}(S_N \ge \epsilon N) \le (b - a + 1) \exp\left(\frac{-2a^2\epsilon^2}{C^2}\right) + \mathbf{Pr}(N \notin [a, b]),$$
(52)

$$\mathbf{Pr}(S_N \le \epsilon N) \le (b - a + 1) \exp\left(\frac{-2a^2\epsilon^2}{C^2}\right) + \mathbf{Pr}(N \notin [a, b]),$$
(53)

Lemma 6. (Lemma 13 in [Kocsis et al., 2006]) Let (Z_i) , i=1,...,n be a sequence of random variables such that Z_i is conditionally independent of $Z_{i+1},...,Z_n$ given $Z_1,...,Z_{i-1}$. Let define $N_n = \sum_{i=1}^n Z_i$, and let a_n is an upper bound on $\mathbb{E}[N_n]$. Then for all $\Delta \ge 0$, if n is such that $a_n \le \Delta/2$ then

$$\mathbf{Pr}(N_n \ge \triangle) \le \exp(-\triangle^2/(8n)). \tag{54}$$

The next lemma is our core result for propagating confidence bounds upward in the tree, and it is used for the prove of Theorem 5 about the concentration of power mean estimator.

Lemma 7. let Z_i , a_i be as in Lemma 6. Let F_i denotes a filtration over some probability space. Y_i be an F_i -adapted real valued martingale-difference sequence. Let X_i be an i.i.d. sequence with mean μ . We assume that both X_i and Y_i lie in the [0,1] interval. Consider the partial sums

$$S_n = \left(\frac{\sum_{i=1}^n (1 - Z_i) X_i^p + Z_i Y_i^p}{n}\right)^{\frac{1}{p}}.$$
(55)

Fix an arbitrary $\delta > 0$, and fix $p \ge 1$, and $M = \exp(H_{p,1})$ where $H_{p,1}$ is defined as in Lemma 2. Let $\triangle_n = 9\sqrt{2n\log(2M/\delta)}$, and $\triangle = (9/4)^{p-1} \triangle_n$ let

$$R_n = \mathbb{E}\left[\left(\frac{\sum_{i=1}^n X_i^p}{n}\right)^{\frac{1}{p}}\right] - \mathbb{E}[S_n].$$
(56)

Then for *n* such that $a_n \leq (1/9) \triangle_n$ and $|R_n| \leq (4/9) (\triangle/n)^{\frac{1}{p}}$

$$\mathbf{Pr}(S_n \ge \mathbb{E}[S_n] + (\Delta/n)^{\frac{1}{p}}) \le \delta$$
(57)

$$\Pr(S_n \le \mathbb{E}[S_n] - (\triangle/n)^{\frac{1}{p}}) \le \delta$$
(58)

Proof. We have a very fundamental probability inequality: Consider two events: A, B. If $A \in B$, then $\mathbf{Pr}(A) \leq \mathbf{Pr}(B)$. Therefore, if we have three random variables X, Y, Z and if we are sure that

$$Y \ge Z$$
, then $\mathbf{Pr}(X \ge Y) \le \mathbf{Pr}(X \ge Z)$ (59)

We have

$$\left(\frac{\sum_{i=1}^{n} (1-Z_i) X_i^p + Z_i Y_i^p}{n}\right)^{\frac{1}{p}} = \left(\frac{\sum_{i=1}^{n} X_i^p}{n} + \frac{Z_i (Y_i^p - X_i^p)}{n}\right)^{\frac{1}{p}} \le \left(\frac{\sum_{i=1}^{n} X_i^p}{n} + \frac{2\sum_{i=1}^{n} Z_i}{n}\right)^{\frac{1}{p}} (X_i, Y_i \in [0, 1]) \le \left(\frac{\sum_{i=1}^{n} X_i^p}{n}\right)^{\frac{1}{p}} + \left(\frac{2\sum_{i=1}^{n} Z_i}{n}\right)^{\frac{1}{p}} (\operatorname{see}(47))$$
(60)

Therefore,

$$T = \mathbf{Pr}\left(S_n \ge \mathbb{E}[S_n] + (\triangle/n)^{\frac{1}{p}}\right)$$
(61)

$$= \mathbf{Pr}\left(\left(\frac{\sum_{i=1}^{n}(1-Z_{i})X_{i}^{p}+Z_{i}Y_{i}^{p}}{n}\right)^{\frac{1}{p}} \ge \mathbb{E}\left[\frac{\sum_{i=1}^{n}X_{i}^{p}}{n}\right)^{\frac{1}{p}}\right] - R_{n} + (\Delta/n)^{\frac{1}{p}}\right) (\text{see}(56))$$
(62)

$$\leq \mathbf{Pr}\left(\left(\frac{\sum_{i=1}^{n}X_{i}^{p}}{n}\right)^{\frac{1}{p}} + \left(\frac{2\sum_{i=1}^{n}Z_{i}}{n}\right)^{\frac{1}{p}} \geq \mathbb{E}\left[\left(\frac{\sum_{i=1}^{n}X_{i}^{p}}{n}\right)^{\frac{1}{p}}\right] - R_{n} + (\triangle/n)^{\frac{1}{p}}\right) (\text{see } (59), (60)))$$

mentary inequality $I(A + B \geq \triangle/n) \leq I(A \geq \alpha \triangle/n) + I(B \geq (1 - \alpha) \triangle/n)$ that holds for any $A, B \geq 0$

Using the elementary inequality $I(A + B \ge \triangle/n) \le I(A \ge \alpha \triangle/n) + I(B \ge (1 - \alpha) \triangle/n)$ that holds for any $A, B \ge 0; 0 \le \alpha \le 1$, we get

$$T \leq \mathbf{Pr}\left(\left(\frac{\sum_{i=1}^{n} X_{i}^{p}}{n}\right)^{\frac{1}{p}} \geq E\left[\left(\frac{\sum_{i=1}^{n} X_{i}^{p}}{n}\right)^{\frac{1}{p}}\right] + 1/9(\triangle/n)^{\frac{1}{p}}\right) + \mathbf{Pr}\left(\left(\frac{2\sum_{i=1}^{n} Z_{i}}{n}\right)^{\frac{1}{p}} \geq 8/9(\triangle/n)^{\frac{1}{p}} - R_{n}\right)$$

$$\leq \mathbf{Pr}\left(\left(\frac{\sum_{i=1}^{n} X_{i}^{p}}{n}\right)^{\frac{1}{p}} \geq E\left[\left(\frac{\sum_{i=1}^{n} X_{i}}{n}\right)\right] + 1/9(\triangle/n)^{\frac{1}{p}}\right) + \mathbf{Pr}\left(\left(\frac{2\sum_{i=1}^{n} Z_{i}}{n}\right)^{\frac{1}{p}} \geq 8/9(\triangle/n)^{\frac{1}{p}} - R_{n}\right)$$

$$\leq \mathbf{Pr}\left(\left(\frac{\sum_{i=1}^{n} X_{i}^{p}}{n}\right)^{\frac{1}{p}} \geq \mu + 1/9(\triangle/n)^{\frac{1}{p}}\right) + \mathbf{Pr}\left(\left(\frac{2\sum_{i=1}^{n} Z_{i}}{n}\right)^{\frac{1}{p}} \geq 4/9(\triangle/n)^{\frac{1}{p}}\right) (\text{see } R_{n} \leq (4/9)(\triangle/n)^{\frac{1}{p}})$$

$$= \mathbf{Pr}\left(\left(\frac{\sum_{i=1}^{n} X_{i}^{p}}{n}\right)^{\frac{1}{p}} \geq \mu + \frac{1}{9}\frac{9}{4}(\frac{4}{9}\triangle_{n}/n)^{\frac{1}{p}}\right) + \mathbf{Pr}\left(\left(\frac{2\sum_{i=1}^{n} Z_{i}}{n}\right)^{\frac{1}{p}} \geq \left(\frac{(4/9)^{p}\triangle}{n}\right)^{\frac{1}{p}}\right) (\text{ definition of } \Delta)$$

$$\leq \mathbf{Pr}\left(\left(\frac{\sum_{i=1}^{n} X_{i}^{p}}{n}\right)^{\frac{1}{p}} \geq \mu + \Delta_{n}/9n\right) + \mathbf{Pr}\left(\left(\frac{\sum_{i=1}^{n} Z_{i}}{n}\right) \geq 2\Delta_{n}/9n\right) (\text{see } (47) \text{ and } f(x) = a^{x} \text{ is decrease when } a < 1)$$

The first term is bounded by $\delta/2$ according to (28) and the second term is bounded by $\delta/2M$ according to Lemma 6 (the condition of Lemma 6 is satisfied because $a_n \leq (1/9) \triangle_n$). This finishes the proof of the first part (57). The second part (58) can be proved in an analogous manner.

Theorem 5. Fix an arbitrary $\delta \leq 0$ and fix $p \geq 1$, $M = \exp(H_{p,1})$ where $H_{p,1}$ is defined as in Lemma 2 and let $\Delta_n = (\frac{9}{4})^{p-1}(9\sqrt{2n\log(2M/\delta)})$. Let n_0 be such that

$$\sqrt{n_0} \le \mathcal{O}(K(C^2 \log n_0 + N_0(1/2))).$$
(63)

Then for any $n \ge n_0$, under the assumptions of Theorem 2, the following bounds hold true:

$$\mathbf{Pr}(X_n(p) \ge \mathbb{E}[X_n(p)] + (\Delta_n/n)^{\frac{1}{p}}) \le \delta$$
(64)

$$\mathbf{Pr}(\overline{X}_n(p) \le \mathbb{E}[\overline{X}_n(p)] - (\triangle_n/n)^{\frac{1}{p}}) \le \delta$$
(65)

Proof. Let X_t is the payoff sequence of the best arm. Y_t is the payoff at time t. Both X_t, Y_t lies in [0,1] interval, and $\overline{X}_n(p) = \left(\frac{\sum_{i=1}^n (1-Z_i)X_i^p + Z_iY_i^p}{n}\right)^{\frac{1}{p}}$ Apply Lemma 6 and remember that $X^{\frac{1}{p}} - Y^{\frac{1}{p}} \le (X - Y)^{\frac{1}{p}}$ we have:

$$\begin{split} R_n &= \mathbb{E}\left[\left(\frac{\sum_{i=1}^n X_i^p}{n}\right)^{\frac{1}{p}}\right] - \mathbb{E}\left[\left(\frac{\sum_{i=1}^n (1-Z_i)X_i^p + Z_iY_i^p}{n}\right)^{\frac{1}{p}}\right].\\ &= \mathbb{E}\left[\left(\frac{\sum_{i=1}^n X_i^p}{n}\right)^{\frac{1}{p}} - \left(\frac{\sum_{i=1}^n (1-Z_i)X_i^p + Z_iY_i^p}{n}\right)^{\frac{1}{p}}\right].\\ &\leq \mathbb{E}\left[\left(\frac{\sum_{i=1}^n X_i^p - \sum_{i=1}^n (1-Z_i)X_i^p - Z_iY_i^p}{n}\right)^{\frac{1}{p}}\right].\\ &= \mathbb{E}\left[\left(\frac{\sum_{i=1}^n Z_i(X_i^p - Y_i^p)}{n}\right)^{\frac{1}{p}}\right].\\ &\leq \mathbb{E}\left[\left(\sum_{i=1}^K \frac{T_i(n)}{n}\right)^{\frac{1}{p}}\right].\\ &\leq \left(\frac{\sum_{i=1}^K \mathbb{E}[T_i(n)]}{n}\right)^{\frac{1}{p}}. \text{ see Jensen inequality}\\ &= \left((K-1)O\left(\frac{K(C^2\log n + N_0(1/2))}{n}\right)\right)^{\frac{1}{p}}. \end{split}$$

So that let n_0 be an index such that if $n \ge n_0$ then $a_n \le \Delta_n/9$ and $R_n \le 4/9(\Delta_n/n)^{\frac{1}{p}}$. Such an index exists since $\Delta_n = \mathcal{O}(\sqrt{n})$ and $a_n, R_n = \mathcal{O}((\log n/n)^{\frac{1}{p}})$. Hence, for $n \ge n_0$, the conditions of lemma 6 are satisfied and the desired tail-inequalities hold for $\overline{X_n(p)}$.

In the next theorem, we show that Power-UCT can ensure the convergence of choosing the best arm at the root node. **Theorem 6.** (*Convergence of Failure Probability*) Under the assumptions of Theorem 2, it holds that

$$\lim_{t \to \infty} \mathbf{Pr}(I_t \neq i^*) = 0 \tag{66}$$

Proof. We show that Power-UCT can smoothly adapt to UCT's prove. Let *i* be the index of a suboptimal arm and let $p_{it} = \mathbf{Pr}(\overline{X}_{i,T_i(t)}(p) \ge \overline{X}_{T^*(t)}^*(p))$ from above. Clearly, $\mathbf{Pr}(I_t \neq i^*) \le \sum_{i \neq i^*} p_{it}$. Hence, it suffices to show that $p_{it} \le \epsilon/K$ holds for all suboptimal arms for t sufficiently large.

Clearly, if $\overline{X}_{i,T_i(t)}(p) \leq \mu_i + \triangle_i/2$ and $\overline{X}_{T^*(t)}^*(p) \geq \mu^* - \triangle_i/2$ then $\overline{X}_{i,T_i(t)}(p) < \overline{X}_{T^*(t)}^*(p)$. Hence,

$$p_t \leq \mathbf{Pr}(\overline{X}_{i,T_i(t)}(p) \leq \mu_i + \Delta_i/2) + \mathbf{Pr}(\overline{X}^*_{T^*(t)}(p) \geq \mu^* - \Delta_i/2)$$

The first probability can be expected to be converging much slower since $T_i(t)$ converges slowly. Hence, we bound it first. In fact,

$$\mathbf{Pr}(\overline{X}_{i,T_i(t)}(p) \le \mu_i + \Delta_i/2) \le \mathbf{Pr}(\overline{X}_{i,T_i(t)}(p) \le \overline{\mu}_{i,T_i(t)} - |\delta_{i,T_i(t)}| + \Delta_i/2).$$

Without the loss of generality, we may assume that $|\delta_{i,T_i(t)}| \leq \Delta_i/4$. Therefore

$$\mathbf{Pr}(\overline{X}_{i,T_i(t)}(p) \le \mu_i + \Delta_i/2) \le \mathbf{Pr}(\overline{X}_{i,T_i(t)}(p) \le \overline{\mu}_{i,T_i(t)} + \Delta_i/4).$$

Now let a be an index such that if $t \ge a$ then $(t+1)\mathbf{Pr}(\overline{X}_{i,T_i(t)}(p) \le \overline{\mu}_{i,T_i(t)} + \Delta_i/4) \le \epsilon/(2K)$. Such an index exist by our assumptions on the concentration properties of the average payoffs. Then, for $t \ge a$

$$\mathbf{Pr}(\overline{X}_{i,T_i(t)}(p) \le \overline{\mu}_{i,T_i(t)} + \Delta_i/4) \le \mathbf{Pr}(\overline{X}_{i,T_i(t)}(p) \le \overline{\mu}_{i,T_i(t)} + \Delta_i/4, T_i(t) \ge a) + \mathbf{Pr}(T_i(t) \le a)$$

Since the lower-bound on $T_i(t)$ grows to infinity as $t \to \infty$, the second term becomes zero when t is sufficiently large. The first term is bounded using the method of Lemma 5. By choosing b = 2a, we get

$$\mathbf{Pr}(\overline{X}_{i,T_i(t)}(p) \le \overline{\mu}_{i,T_i(t)} + \triangle_i/4, T_i(t) \ge a) \le (a+1)\mathbf{Pr}(\overline{X}_{i,a}(p) \le \overline{\mu}_{i,a} + \triangle_i/4, T_i(t) \ge a) + \mathbf{Pr}(T_i(t) \ge 2b) \le \epsilon/(2K)$$

where we have assumed that t is large enough so that $P(T_i(t) \ge 2b) = 0$.

Bounding $\Pr(\overline{X}_{T^*(t)}^*(p) \ge \mu^* - \Delta_i/2)$ by $\epsilon/(2K)$ can be done in an analogous manner. Collecting the bound yields that $p_{it} \le \epsilon/K$ for t sufficiently large which complete the prove.

Now is our result to show the bias of expected payoff $\overline{X_n}(p)$

Theorem 7. Consider algorithm Power-UCT running on a game tree of depth D, branching factor K with stochastic payoff at the leaves. Assume that the payoffs lie in the interval [0,1]. Then the bias of the estimated expected payoff, \overline{X}_n , is $\mathcal{O}(KD(\log(n)/n)^{\frac{1}{p}} + K^D(1/n)^{\frac{1}{p}})$. Further, the failure probability at the root convergences to zero as the number of samples grows to infinity.

Proof. The proof is done by induction on D. When D = 1, Power-UCT becomes UCB1 problem but using Power Mean backup instead of average mean and the convergence is guaranteed directly from Theorem 1, Theorem 3 and Theorem 6.

Now we assume that the result holds up to depth D-1 and consider the tree of Depth D. Running Power-UCT on root node is equivalence as UCB1 on non-stationary bandit settings. The error bound of running Power-UCT for the whole tree is the sum of payoff at root node with payoff starting from any node *i* after the first action chosen from root node until the end. This payoff by induction at depth (D-1) is

$$\mathcal{O}(K(D-1)(\log(n)/n)^{\frac{1}{p}} + K^{D-1}(1/n)^{\frac{1}{p}})$$

According to the Theorem 3, the payoff at the root node is

$$|\delta_n^*| + \mathcal{O}\left(\frac{K(\log n + N_0)}{n}\right)^{\frac{1}{p}}.$$

The payoff of the whole tree with depth D:

$$\begin{split} |\delta_n^*| &+ \mathcal{O}\left(\frac{K(\log n + N_0)}{n}\right)^{\frac{1}{p}} \\ &= \mathcal{O}(K(D-1)(\log(n)/n)^{\frac{1}{p}} + K^{D-1}(1/n)^{\frac{1}{p}}) \\ &+ \mathcal{O}\left(\frac{K(\log n + N_0)}{n}\right)^{\frac{1}{p}} \\ &\leq \mathcal{O}(K(D-1)(\log(n)/n)^{\frac{1}{p}} + K^{D-1}(1/n)^{\frac{1}{p}}) \\ &+ \mathcal{O}\left(K\left(\frac{\log n}{n}\right)^{\frac{1}{p}} + KN_0\left(\frac{1}{n}\right)^{\frac{1}{p}}\right) \\ &= \mathcal{O}(KD(\log(n)/n)^{\frac{1}{p}} + K^D(1/n)^{\frac{1}{p}}) \end{split}$$

with $N_0 = O((K-1)K^{D-1})$, which completes our proof of the convergence of Power-UCT. Since by our induction hypothesis this holds for all nodes at a distance of one node from the root, the proof is finished by observing that Theorem 3 and Theorem 5 do indeed ensure that the drift conditions are satisfied. Interestingly, the proof guarantees the convergence for any finite value of p.