FROM VEERING TRIANGULATIONS TO LINK SPACES AND BACK AGAIN

STEVEN FRANKEL, SAUL SCHLEIMER, AND HENRY SEGERMAN

ABSTRACT. This paper is the third in a sequence establishing a dictionary between the combinatorics of veering triangulations equipped with appropriate filling slopes, and the dynamics of pseudo-Anosov flows (without perfect fits) on closed three-manifolds.

Our motivation comes from the work of Agol and Guéritaud. Agol introduced veering triangulations of mapping tori as a tool for understanding the surgery parents of pseudo-Anosov mapping tori. Guéritaud gave a new construction of veering triangulations of mapping tori using the orbit spaces of their suspension flows. Generalizing this, Agol and Guéritaud announced a method that, given a closed manifold with a pseudo-Anosov flow (without perfect fits), produces a veering triangulation equipped with filling slopes.

In this paper we build, from a veering triangulation, a canonical circular order on the cusps of the universal cover. Using this we build the veering circle and the link space. These are the first entries in the promised dictionary. The latter corresponds to the orbit space of a flow; the former corresponds to Fenley's boundary at infinity of the orbit space.

In the other direction, and using our previous work, we prove that the veering triangulation is recovered (up to canonical isomorphism) from the dynamics of the fundamental group acting on the link space. This is the first step in proving that our dictionary gives a bijection between the two theories.

1. INTRODUCTION

This is the third in a series of papers [53, 54] providing a dictionary between veering triangulations, equipped with appropriate filling slopes, and (topological) pseudo-Anosov flows (without perfect fits) on closed three-manifolds. This fulfils part of Smale's program for dynamical systems, outlined in his 1967 Bulletin article [55]; one first finds the appropriate notion of stability for flows (pseudo-Anosov without perfect fits), and then combinatorially classifies such systems (veering triangulations with filling slopes). Christy gives an exposition [11, page 759] of Smale's program, and proves (following Williams [65]) that smooth

Date: September 13, 2022.

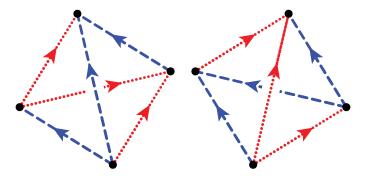


FIGURE 1.1. The veering structure on the canonical triangulation for the figure-eight knot complement.

transitive pseudo-Anosov flows determine and are determined by a dynamic branched surface. Christy further promises [11, page 760] an algorithm to determine topological equivalence between such flows. This work never appeared; such an algorithm (for pseudo-Anosov flows without perfect fits) is one consequence of our dictionary.

1.2. The dictionary. We outline our overall programme.

Link spaces. In this third paper, given a veering triangulation \mathcal{V} of a cusped three-manifold M, we build the link space $\mathsf{L}(\mathcal{V})$. The link space is a copy of \mathbb{R}^2 equipped with two foliations and an action of $\pi_1(M)$.

To do this, we first associate to the universal cover $\tilde{\mathcal{V}}$ a canonical circular order on its cusps. From this we construct the *veering circle* and a pair of invariant laminations. Following the exposition of Casson and Bleiler [10, Section 6], we collapse these laminations to produce the link space $L(\mathcal{V})$. This done, we prove that the link space is a *loom space* [54], and thus has an associated veering triangulation $\mathsf{V} \circ \mathsf{L}(\tilde{\mathcal{V}})$. This is canonically isomorphic to $\tilde{\mathcal{V}}$. We give a detailed outline of this paper in Section 1.7.

Dynamic pairs. In our fourth paper [50] we isotope the *upper and lower branched surfaces* B^{ν} and B_{ν} (see Section 6.1) to form a *dynamic pair* in the sense of Mosher [42, Section 2.4]. These branched surfaces may coincide in many sectors: to tease them apart we first construct a semi-local notion of "horizontal" using a canonical decomposition of $|\mathcal{V}|$ into *shearing regions*. We then perform an intricate sequence of isotopies.

In the appendix we find the *maximal rectangles* in the glued-together horizontal cross-sections; we show that these correspond to the original veering tetrahedra. We also show that these rectangles "overlap" along face rectangles.

Flow box decompositions. Following Mosher [42, Theorem 3.4.1], a dynamic pair gives an *ideal flow box decomposition* of the ambient cusped three-manifold. Filling along appropriate slopes one obtains a topological pseudo-Anosov flow on the closed manifold. Thus, in our fifth paper [51], we start with a veering triangulation (equipped with appropriate filling slopes), and applying our fourth paper, we produce a transitive pseudo-Anosov flow. We prove that this flow has no *perfect fits* [14, Definition 2.2].

Remark 1.3. Agol and Tsang [3, Theorem 5.1] have recently given another construction of a pseudo-Anosov flow (without perfect fits) from a veering triangulation (equipped with filling slopes). Their construction begins with the *flow graph* [36, Section 4.3]. They then remove *infinitesimal cycles* [3, Section 3]. Each remaining edge gives a flow box. The resulting flow box decomposition gives a pseudo-Anosov flow without perfect fits on the filled manifold. \diamond

We then prove the following. Suppose that \mathcal{A} and \mathcal{B} are (ideal) flow box decompositions of a three-manifold. Then there is an equivariant homeomorphism between their *leaf spaces* $\mathsf{L}(\mathcal{A})$ and $\mathsf{L}(\mathcal{B})$ if and only if \mathcal{A} and \mathcal{B} are *flow equivalent*: that is, connected by a sequence of isotopies, *slide-isotopies*, splittings, and merges. The forward direction is more difficult: we first match up the transverse foliations in \mathcal{A} and \mathcal{B} . We then engulf the vertical faces of \mathcal{A} within those of \mathcal{B} by splitting \mathcal{B} and appealing to (local) finiteness. Dealing with the horizontal faces is by far the hardest step. This requires a delicate induction on the topological complexity of their intersection.

Drilling the singular flow lines of a (material) flow box decomposition \mathcal{A} gives an ideal flow box decomposition \mathcal{A}° . We show that if $L(\mathcal{A})$ has no perfect fits then $L(\mathcal{A}^{\circ})$ has the *finite shadow covering property*. In general, given an ideal flow box decomposition with this property, we show that its leaf space is a loom space.

The correspondence. In the remainder of our fifth paper we establish the correspondence between veering triangulations and (flow equivalence classes of) ideal flow box decompositions. That is, we show that the compositions $(V \circ L) \circ B$ and $B \circ (V \circ L)$ are naturally isomorphic to the identities on the corresponding categories. In particular, \mathcal{V} is combinatorially isomorphic to $V \circ L \circ B(\mathcal{V})$; also, \mathcal{A} is flow-equivalent to $B \circ V \circ L(\mathcal{A})$. This establishes the desired correspondence between, on the one hand, veering triangulations equipped with appropriate filling slopes, and on the other hand, flow box decompositions (without perfect fits) of closed three-manifolds (up to a finitely generated equivalence relation).

Remark 1.4. The flow box decomposition given by Agol and Tsang [3, Theorem 5.1] appears to have fewer boxes than our $B(\mathcal{V})$. On the other hand, it is not currently known if their construction gives an inverse to the Agol–Guéritaud construction.

1.5. Cannon–Thurston maps. As a further application of the work of this paper, we will prove with Jason Manning [39] that there is a Cannon–Thurston map from the veering circle to the boundary of hyperbolic space. Very roughly, our proof proceeds as follows.

- (A) We compactify the link space $L(\mathcal{V})$ by the veering circle $S^1(\mathcal{V})$ to obtain the veering disk $D^2(\mathcal{V})$.
- (B) We analyse Hausdorff limits in $D^2(\mathcal{V})$. This requires the *astroid* lemma [54, Lemma 4.10].
- (C) We prove that the fundamental group $\pi_1(M)$ acts as a convergence group on the veering sphere $S^2(\mathcal{V})$: a certain equivariant quotient of $S^1(\mathcal{V})$.
- (D) All cusps project to bounded parabolic points of $S^2(\mathcal{V})$. This requires Lemma A.8.
- (E) All other points of $S^2(\mathcal{V})$ are conical limit points. This requires suitably controlled neighbourhood bases, as given by Lemmas A.11 and A.14.
- (F) We finally appeal to a result of Yaman [67, Theorem 0.1] characterising the Bowditch boundary of a relatively hyperbolic group pair. In particular, $S^2(\mathcal{V})$ is equivariantly homeomorphic to the boundary of hyperbolic space.

As a consequence, we find examples of Cannon–Thurston maps for cusped manifolds that do not come, even up to commensurability, from surface groups. In the closed case such examples can be deduced from the work of Fenley [14, Theorems B and D]. It is not known if our (cusped) examples *slither over the circle* in the sense of Thurston [58].

1.6. Veering triangulations. Inspired by [13], Agol introduced veering triangulations in order to better understand the surgery parents of the mapping tori of pseudo-Anosov maps with bounded normalised dilatation [1]. His innovation, following ideas of Hamenstädt [26], was to produce a canonical train track splitting sequence for the monodromy. In particular, he showed that the veering triangulation of the drilled mapping torus (together with the corresponding point of the fibred face of the Thurston norm ball) is a complete conjugacy invariant for the monodromy. More generally, veering triangulations have wide applications in geometric topology [5, 23, 40, 56, 33, 34, 35, 36, 46, 47, 45, 4], as well as in dynamics [15, 37, 3, 61, 62], and their properties have been a subject of study by numerous authors [28, 17, 31, 27, 49, 66, 18].

Agol asks his readers [1, Section 7, third question] to ponder the possibility and meaning of non-layered examples. The first such was found via computer search by Hodgson, Rubinstein, Tillmann and the third author [28]. In other work [21], we give the census of all transverse veering triangulations with up to 16 tetrahedra; there are 87,047 of these. The evidence strongly suggests that non-layered veering triangulations dominate.

The first hint that Agol's question has a general answer comes from the work of Guéritaud [23, Theorem 1.1]. He gives an alternate construction of the veering triangulation, starting from a singular euclidean structure on the fibre of the given mapping torus. Agol and Guéritaud extend this: given a manifold equipped with a pseudo-Anosov flows without perfect fits, there is an associated veering triangulation on its surgery parent [2]. Given this, it is natural to ask if there is a map in the other direction. This was the inspiration for our dictionary, given in Section 1.2.

1.7. **Outline.** The flowchart shown in Figure 1.8 illustrates the interrelations between the main objects as well as their constructions.

In Section 2 we review the definitions of *circular orders*, *transverse taut ideal* triangulations, and *layered* triangulations. We then define what it means for a circular order to be *compatible* with a given transverse taut structure. In Example 3.2 we show that layered triangulations are *rigid*: that is, they admit a unique compatible circular order. In a striking contrast, in Section 3.8 we give a non-layered taut ideal triangulation which is far from rigid – by Theorem 3.9 it admits uncountably many compatible circular orders. On the other hand, layered or not, veering triangulations are rigid.

Theorem 5.3. Suppose that M is an oriented three-manifold equipped with a transverse veering triangulation \mathcal{V} . Then there is a unique compatible circular order $\mathcal{O}_{\mathcal{V}}$ on the cusps of \widetilde{M} . Furthermore, $\mathcal{O}_{\mathcal{V}}$ is dense and $\pi_1(M)$ -invariant.

To prove this, in Section 4 we quickly review the terminology of *train* tracks. We then introduce the new tools required to obtain Theorem 5.3. The most important of these is the idea of a *continental exhaustion*, introduced in Definition 4.25. This is a combinatorial version of a

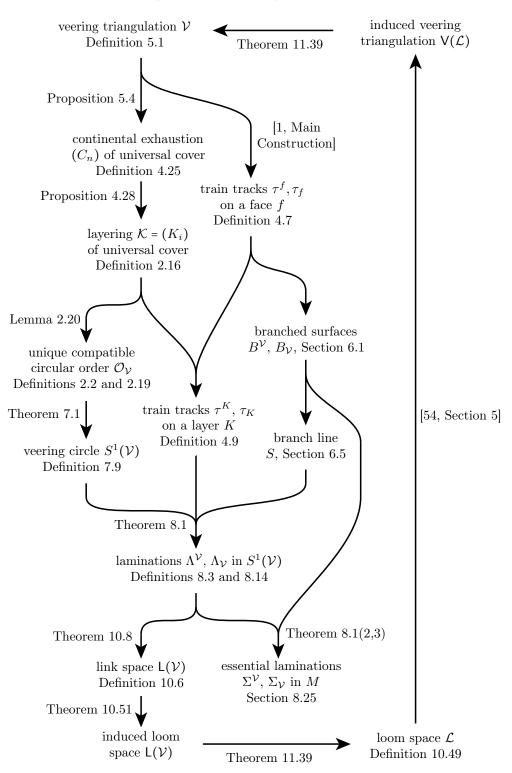


FIGURE 1.8. The main objects and constructions in this paper.

6

developing map into \mathbb{H}^2 . The heart of the proof of Theorem 5.3 is given by Proposition 5.4; in a delicate induction we promote a transverse veering triangulation to a continental exhaustion.

In Section 6 we construct various branched surfaces. Using these and the techniques developed for the proof of Theorem 5.3, we promote the circular order $\mathcal{O}_{\mathcal{V}}$ on the cusps $\Delta_{\mathcal{V}}$ of \widetilde{M} to the veering circle $S^1(\mathcal{V})$.

Theorem 7.1. Suppose that M is an oriented three-manifold equipped with a transverse veering triangulation \mathcal{V} . Then the order completion of $(\Delta_{\mathcal{V}}, \mathcal{O}_{\mathcal{V}})$ is a circle $S^1(\mathcal{V})$ with the following properties.

- (1) The action of $\pi_1(M)$ on $\Delta_{\mathcal{V}}$ extends to give a continuous, faithful, orientation-preserving action on $S^1(\mathcal{V})$.
- (2) If \mathcal{V} is finite then all orbits are dense.

The veering circle $S^1(\mathcal{V})$ depends only on \mathcal{V} , and not on any other choices. This is in striking contrast with Thurston's *universal circle* for a given closed manifold equipped with a taut foliation; many choices are required for his construction [9, Remark 6.27]. Our situation is instead similar to Fenley's *ideal circle boundary* for a closed threemanifold equipped with a pseudo-Anosov flow without perfect fits [14, Theorem A]. There the circle is unique. We stress however that our results require only a finite amount of combinatorial data, while [9, 14] both require substantial topological or dynamical inputs.

Remark 1.9. Since our manifold M comes equipped with a taut ideal triangulation, it necessarily has cusps. Thus the fundamental group $\pi_1(M)$ surjects \mathbb{Z} . We deduce that $\pi_1(M)$ has *left orders* and so has *left circular orders*. See [7, Definitions 2.26 and 2.40]. We note that Theorem 7.1 gives a new left circular order on $\pi_1(M)$, by inserting gaps at the cusps and, in these gaps, adding left orders on the peripheral groups.

We next build the *upper* and *lower laminations*.

Theorem 8.1. Suppose that M is a three-manifold equipped with a transverse veering triangulation \mathcal{V} . Then there is a lamination $\Lambda^{\mathcal{V}}$ in $S^1(\mathcal{V})$ with the following properties.

- (1) The lamination $\Lambda^{\mathcal{V}}$ is $\pi_1(M)$ -invariant.
- (2) The lamination $\Lambda^{\mathcal{V}}$ suspends to give a $\pi_1(M)$ -invariant lamination $\widetilde{\Sigma}^{\mathcal{V}}$ in \widetilde{M} ; this descends to M to give a lamination $\Sigma^{\mathcal{V}}$ which
 - (a) is carried by the upper branched surface $B^{\mathcal{V}}$,
 - (b) has only plane, annulus, and Möbius band leaves, and
 - (c) is essential.

8 STEVEN FRANKEL, SAUL SCHLEIMER, AND HENRY SEGERMAN

(3) Suppose that Σ is a lamination fully carried by $B^{\mathcal{V}}$. Then, after collapsing parallel leaves, Σ is tie-isotopic to $\Sigma^{\mathcal{V}}$.

There is also a lamination $\Lambda_{\mathcal{V}}$ with the corresponding properties with respect to $B_{\mathcal{V}}$.

Theorem 8.1(3) is surprising; in Corollary 8.37 we use this to show that any two non-empty laminations carried by the stable branched surface associated to a pseudo-Anosov homeomorphism are tie-isotopic (after collapsing parallel leaves). This answers a question of Danny Calegari [8].

Using the upper and lower laminations, we build the *link space* with its upper and lower foliations. After reviewing the axioms of loom spaces [54], we prove the following.

Theorem 10.51. Suppose that M is a three-manifold equipped with a (locally) veering triangulation \mathcal{V} .

- (1) The link space $L(\mathcal{V})$, equipped with the foliations $F^{\mathcal{L}}$ and $F_{\mathcal{L}}$ is a loom space.
- (2) Every loom-tetrahedron rectangle is a tetrahedron rectangle, and conversely.
- (3) The action of $\pi_1(M)$ is faithful and by loom automorphisms.

The proof of Theorem 10.51 is quite involved. To build the link space, we must collapse a pair of transverse laminations in a circle to obtain a pair of foliations in a plane. There are various expositions of similar collapsing procedures in the literature; see [10, Chapter 6] and [30, Section 11.9]. However, we do not have any of the usual hypotheses: we do not have a surface group action, we do not have (projectively) invariant measures, and we do not have compactness (of the original three-manifold).

In Theorem 11.39, we prove that our construction, of a link space from a veering triangulation, and Guéritaud's construction, of a veering triangulation from a loom space, are essentially inverses. We do this by interpreting points and leaves of the link space as combinatorial objects in the veering triangulation. Here is one application of Theorem 11.39.

Corollary 11.48. Suppose that M is a connected three-manifold. Suppose that \mathcal{V} is a (locally) veering triangulation on M. Suppose that $\Gamma = \mathsf{V} \circ \mathsf{L}(\pi_1(M))$ is the induced subgroup of $\operatorname{Aut}(\mathsf{V} \circ \mathsf{L}(\widetilde{\mathcal{V}}))$. Then $\mathsf{V} \circ \mathsf{L}(\widetilde{\mathcal{V}})/\Gamma$ is canonically isomorphic to \mathcal{V} .

The material in Appendix A is required for our forthcoming work with Manning described in Section 1.5. Appendix B generalises [53] from carried loops to carried arcs. Appendix C is an index of commonly used notation.

Acknowledgements. We thank Ian Agol for many interesting discussions about veering triangulations, and for posing the question that led to this work. These conversations happened at the Institute for Advanced Study during the *Geometric Structures on three-manifolds program*, supported by the National Science Foundation under Grant Number DMS-1128155.

We thank Lee Mosher and Sérgio Fenley for teaching us about pseudo-Anosov flows; this directly motivated our work on the link space.

We thank Yair Minsky for helping us understand the connection between the veering hypothesis and Fenley's notion of *perfect fits*. We thank Marc Culler for suggesting the name *continents*. These conversations happened at the Mathematical Sciences Research Institute during the Fall 2016 semester program *Geometric Group Theory*, supported by the National Science Foundation under Grant Number DMS-1440140.

We thank Danny Calegari for his excellent talks at the 2016 workshop *Contact structures, laminations and foliations*, at the Mathematical Institute of the LMU in Munich; these directly and indirectly inspired our investigations into the upper and lower laminations.

We thank Sam Taylor for pointing out the relation between the link space and the Guirardel core.

We thank Jason Manning for many patient discussions about the action of $\pi_1(M)$ on the veering circle.

We thank the Institute for Computational and Experimental Research in Mathematics in Providence, RI, for their hospitality during the Fall 2019 semester program *Illustrating Mathematics*; we made significant progress on the paper during that time. The ICERM program was supported by the National Science Foundation under Grant Number DMS-1439786 and the Alfred P. Sloan Foundation award G-2019-11406. Frankel was supported in part by National Science Foundation grants DMS-1611768 and DMS-2045323. Segerman was supported in part by Australian Research Council grant DP1095760 and National Science Foundation grants DMS-1308767, DMS-1708239, and DMS-2203993.

2. CIRCULAR ORDERS AND TAUT IDEAL TRIANGULATIONS

2.1. Circular orders. References for this material include [59, Section 2], [7, Section 2.6], and [16, Chapter 3].

Definition 2.2. Suppose that Δ is a set. A function $\mathcal{O}: \Delta^3 \to \{-1, 0, 1\}$ is a *circular order on* Δ if for all $a, b, c, d \in \Delta$ we have the following.

- $\mathcal{O}(a, b, c) \neq 0$ if and only if all of a, b, and c are distinct.
- $\mathcal{O}(a,b,c) = \mathcal{O}(c,a,b) = -\mathcal{O}(b,a,c).$
- If $\mathcal{O}(a, b, d) = \mathcal{O}(b, c, d) = 1$ then $\mathcal{O}(a, c, d) = 1$.

Example 2.3. The canonical example is the unit circle S^1 equipped with the anticlockwise circular order.

Definition 2.4. We say that a circular order \mathcal{O} on Δ is *dense* if, for all $a, b, c \in \Delta$, if $\mathcal{O}(a, b, c) = 1$, then there is a point $d \in \Delta$ so that $\mathcal{O}(b, d, c) = 1$.

Definition 2.5. Suppose that Γ is a group acting on Δ . A circular order \mathcal{O} on Δ is Γ -invariant if for all $a, b, c \in \Delta$ and for all $\gamma \in \Gamma$ we have $\mathcal{O}(\gamma a, \gamma b, \gamma c) = \mathcal{O}(a, b, c)$.

Example 2.6. A second example comes from taking F to be a compact, connected, oriented surface with non-empty boundary and with $\chi(F) < 0$. Let \widetilde{F} be the universal cover of F. Let Δ_F be the set of boundary components of \widetilde{F} ; these are the *cusps* of \widetilde{F} . Note that the orientation on F gives a dense $\pi_1(F)$ -invariant circular order on Δ_F . See Figure 2.7.




FIGURE 2.7. Equipping F with an ideal triangulation and lifting to \tilde{F} yields the Farey tessellation. The cusps of \tilde{F} correspond to the rational numbers \mathbb{QP}^1 . Figure by Roice Nelson.

For our next example we go up another dimension. Suppose that M is a compact, connected, oriented three-manifold, with non-empty boundary, and where all boundary components are tori. Let \widetilde{M} be the universal cover of M. Let Δ_M be the set of boundary components of \widetilde{M} ; we call these the *cusps* of \widetilde{M} . Note that these are naturally in

bijection with the peripherial subgroups of $\pi_1(M)$. We want to find a dense $\pi_1(M)$ -invariant circular order on Δ_M .

Example 2.8. Suppose that F is a compact, connected, oriented surface with negative Euler characteristic and with non-empty boundary. Suppose that $f: F \to F$ is an orientation-preserving homeomorphism. Define the surface bundle $M = M_f$ with monodromy f to be the threemanifold obtained by forming $F \times [0,1]$ and then identifying the point (x,1) with (f(x),0), for all $x \in F$. The surfaces $F_t = F \times \{t\}$ are the fibres of the bundle M. The intervals $\{x\} \times [0,1]$ glue together to give an oriented flow Φ transverse to the fibres. We choose the orientation on M so that the orientation of F_0 , followed by the orientation of Φ , makes a right-handed frame. One simple example is $M_{\mathrm{Id}} \cong F \times S^1$; more interesting ones are given in Example 3.2.

We now identify F with the fibre F_0 . This induces a homeomorphism between $\widetilde{F} \times \mathbb{R}$ and \widetilde{M} and thus a bijection between Δ_F and Δ_M . The orientation of \widetilde{F} gives us a dense circular order \mathcal{O}_F on Δ_F and thus on Δ_M . Finally, note that \mathcal{O}_F is $\pi_1(M)$ -invariant. \diamond

Remark 2.9. The circular order \mathcal{O}_F of Example 2.8 possesses a certain kind of rigidity. Suppose that F' is a properly embedded, connected, oriented surface in $M = M_f$. Suppose that F' is transverse to the flow Φ , meets every flow-line of Φ , and the orientations of F' and Φ , in that order, form a right-handed frame in M. Then F' is a fibre of a surface bundle structure on M. We deduce that F' gives a circular order $\mathcal{O}_{F'}$ on the cusps of \widetilde{M} . Since \widetilde{F} and $\widetilde{F'}$ are both transverse to the flow, they are both homeomorphic to the leaf-space. We deduce that $\mathcal{O}_F = \mathcal{O}_{F'}$.

2.10. Taut ideal triangulations. To discuss more general examples, we will replace bundle structures by ideal triangulations equipped in various ways. From now on, we will always assume that M is a tame, connected three-manifold, possibly with boundary, with finitely generated fundamental group.

A triangulation \mathcal{T} is a collection $\{t_i\}$ of model tetrahedra (copies of $\{x \in \mathbb{R}^4 \mid x_i \geq 0, \sum x_i = 1\}$) glued via face pairings $\{\phi_j\}$ (linear maps between faces). The faces, edges, and vertices of a model tetrahedron will be called model cells. Suppose that \mathcal{T} is a triangulation and that $|\mathcal{T}|$ is its realisation space (the disjoint union of the t_i modulo the maps ϕ_j). We will assume that the interior of every model cell of \mathcal{T} embeds in $|\mathcal{T}|$. Following [57, Section 4.2], we say \mathcal{T} is an *ideal triangulation* of M if $|\mathcal{T}|$, minus its zero-skeleton, is homeomorphic to the interior of M. We use $\tilde{\mathcal{T}}$ to denote the induced ideal triangulation of the universal

cover, \overline{M} . The *cusps* of \mathcal{T} , denoted simply as $\Delta_{\mathcal{T}}$, is the set of ideal vertices of $\widetilde{\mathcal{T}}$. When M is (the interior of a) compact three-manifold with Klein bottle and torus boundary components, there is an induced bijection between $\Delta_{\mathcal{T}}$ and Δ_M (the peripheral subgroups of $\pi_1(M)$).

A taut angle structure [28, Definition 1.1] on an ideal triangulation \mathcal{T} is an assignment of dihedral angles as follows.

- Every model edge of every model tetrahedron has dihedral angle zero or π .
- For every edge, the angle sum of its models is 2π .
- For each model vertex, the angle sum of the three adjacent model edges is π .

A model tetrahedron t with such dihedral angles is called a *taut* tetrahedron. The four model edges with angle zero give the *equator* of t. See Figure 2.11A.

A transverse taut angle structure on \mathcal{T} [28, Definition 1.2] has, in addition to the dihedral angles, a co-orientation on the faces of \mathcal{T} . These are arranged so that, for any pair of model faces f, f' of any model tetrahedron t with common model edge e, we have the following.

• The dihedral angle of e inside of t is zero if and only if exactly one of the co-orientations on f, f' points into t.

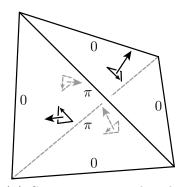
We extend the co-orientation to the edges of \mathcal{T} so that, along an edge e, it points into the tetrahedron t above e. We call e the *lower* edge for t. Reversing orientations, we obtain the *upper* edge for t. We define the *upper* and *lower* faces for t similarly. The co-orientation on the faces of a model taut tetrahedron are shown in Figure 2.11A. Note that our terminology (following [28]) is a slight variant of the original definition [32, page 370].

In the following, a transverse taut angle structure on \mathcal{T} will be called simply a *transverse taut structure*.

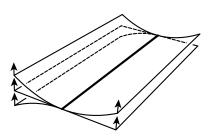
2.12. Horizontal branched surface. References for this material include [42, Section 1.2] and [7, Section 6.3]. Suppose that B is a branched surface. The one-skeleton $B^{(1)}$ is here called the *branch locus*.

Remark 2.13. This terminology is fairly common in the literature; for example, see [42, page 26] and [32, page 371] and [38, page 157]. It is called the singular locus in [7, Definition 6.16] and is also closely related to the sutures of sutured manifolds [19, Definition 2.6]. \diamond

The branch locus decomposes as a union of *branch components*: these are connected one-manifolds immersed into M meeting (and possibly self-intersecting) only at the vertices of the zero-skeleton $B^{(0)}$. The components of $B - B^{(1)}$ are called the *sectors* of B.



(A) Co-orientations and angles in a transverse taut tetrahedron.



(B) Co-orientations around an edge.

FIGURE 2.11

Suppose now that M is a three-manifold equipped with a transverse taut ideal triangulation \mathcal{T} . We now isotope the two-skeleton of \mathcal{T} near each edge, as shown in Figure 2.11B, to obtain $B(\mathcal{T})$: a co-oriented branched surface without vertices [32, page 371]. The branched surface $B(\mathcal{T})$ is *taut* [32, page 374]; this gives taut ideal triangulations their name. Note that the sectors of $B(\mathcal{T})$ are exactly the original triangular faces of \mathcal{T} .

Let \widetilde{B} be the preimage of $B(\mathcal{T})$ in the universal cover \widetilde{M} . Note that \widetilde{B} is again a co-oriented branched surface. We now have a basic result.

Theorem 2.14. Suppose that M is a three-manifold equipped with a taut ideal triangulation \mathcal{T} . Suppose that t is a model tetrahedron of $\widetilde{\mathcal{T}}$. Then t embeds in \widetilde{M} ; furthermore, the model vertices of t lie in four distinct cusp of $\Delta_{\mathcal{T}}$.

Proof. Let \widetilde{B} be the preimage, in \widetilde{M} , of $B(\mathcal{T})$. Let f' and g' be the lower model faces of t. Let f and g be the upper model faces of t. Note that $f \cup g$ is a connected surface carried by \widetilde{B} , as is $f' \cup g'$. From [53, Corollary 1.1] we deduce that each of $f \cup g$ and $f' \cup g'$ is a disk embedded in \widetilde{M} . From Corollary B.8 we deduce that each of $f \cup g$ and $f' \cup g'$ meets four distinct cusps of $\Delta_{\mathcal{T}}$. (In [53] we assumed that M is compact, but that hypothesis is never used.) It follows that no pair of model faces (or model edges) of t are identified in \widetilde{M} .

2.15. Layered triangulations. Suppose that B is a general branched surface. Recall that a *tie-neighbourhood* N(B) of B is a regular neighbourhood of B equipped with a foliation by intervals, called *ties.* See [42,

Figure 1.2]. A surface F, properly embedded in M, is *carried* by B if it is property isotopic into N(B) and is there transverse to the ties. A carried surface F is *fully carried* if, after the isotopy, it intersects all ties. Properties of B are generally inherited by its carried surfaces: decomposition into sectors, co-orientations, and so on.

Definition 2.16. Suppose that M is a three-manifold equipped with a transverse taut ideal triangulation \mathcal{T} . A *layering* $\mathcal{K} = (K_i)$ of \mathcal{T} is a collection of pairwise disjoint surfaces, all carried by $B(\mathcal{T})$. The surfaces K_i inherit a transverse orientation from $B(\mathcal{T})$. Furthermore they have the following property.

• For each j there is a unique tetrahedron t_j so that $t_j - N(B(\mathcal{T}))$ lies in the component of $M - (K_j \sqcup K_{j+1})$ immediately above K_j and immediately below K_{j+1} .

If \mathcal{T} has a finite number, n, of tetrahedra (and has no boundary faces) then the indices are recorded modulo n. Otherwise the indices lie in \mathbb{Z} . We call the surfaces K_i the *layers* of \mathcal{K} .

Lemma 2.17. Suppose that M is a three-manifold equipped with a transverse taut ideal triangulation \mathcal{T} . If \mathcal{T} is layered then so is $\widetilde{\mathcal{T}}$.

Proof. If M is simply connected there is nothing to prove. Suppose that $\mathcal{F} = (F_i)$ is the given layering of \mathcal{T} and t_i is the unique tetrahedron between F_i and F_{i+1} . Fixing i, we define an *elevation* of F_i to be an induced map from \widetilde{F}_i to \widetilde{M} . Applying [53, Corollary 1.1], every elevation of F_i to \widetilde{M} is combinatorially a copy of the Farey tessellation (as shown in Figure 2.7). The elevations of the F_i do not give a layering of $\widetilde{\mathcal{T}}$; adjacent elevations of F_i and F_{i+1} cobound infinitely many tetrahedra (all of which are lifts of t_i).

We must rearrange the order of attachment.

Fix G, an elevation of F_0 . Choose a linear order $(t^i)_{i\in\mathbb{N}}$ on the tetrahedra of $\widetilde{\mathcal{T}}$ lying above G. We now build a layering onto G. By induction suppose that we have attached all of the tetrahedra $(t^i)_{i=0}^{n-1}$, plus perhaps finitely more, to G. Now consider the tetrahedron t^n . If it is already attached, there is nothing to prove. If it is not we proceed as follows. Consider all possible paths γ in \widetilde{M} so that

- γ starts on G and ends in t^n ,
- γ is transverse to the two-skeleton, and
- γ crosses each face f in the direction of its co-orientation.

Note that each such γ crosses the elevations of the layers F_i the same number of times; we call this number, $h(t^n)$, the *height* of t^n . Thus each γ meets at most $h(t^n)$ tetrahedra. Also, since a tetrahedron has

only two lower faces, there are at most $2^{h(t^n)}$ such paths. So, we attach all of the finitely many tetrahedra met by any of these paths, in height order. The last one attached is t^n , completing the inductive step.

Doing the same below G completes the proof.

2.18. Compatibility. Suppose that M is an oriented three-manifold equipped with a transverse taut ideal triangulation \mathcal{T} . Recall that $\Delta_{\mathcal{T}}$ is the set of cusps of $\widetilde{\mathcal{T}}$. Suppose that f is a face of $\widetilde{\mathcal{T}}$. Let $\Delta_f \subset \Delta_{\mathcal{T}}$ be the cusps that f meets: by Theorem 2.14 there are exactly three of these. The co-orientation of f and the induced orientation of \widetilde{M} picks out a unique circular order \mathcal{O}_f on Δ_f (say, anticlockwise as viewed from above).

Definition 2.19. Suppose that \mathcal{O} is a circular order on $\Delta \subset \Delta_{\mathcal{T}}$. We say that \mathcal{O} is *compatible* with \mathcal{T} if it has the following property. For any face $f \in \widetilde{\mathcal{T}}$ if $\Delta_f \subset \Delta$ then $\mathcal{O}|\Delta_f = \mathcal{O}_f$.

Lemma 2.20. Suppose that M is an oriented three-manifold equipped with a transverse taut ideal triangulation \mathcal{T} . If $\tilde{\mathcal{T}}$ is layered then there is a unique compatible circular order \mathcal{O} on $\Delta_{\mathcal{T}}$. Furthermore, \mathcal{O} is dense and $\pi_1(M)$ -invariant.

Proof. We are given a layering $(F_i)_{i\in\mathbb{Z}}$ of \widetilde{M} . Applying [53, Corollary 1.1], each F_i is a copy of the Farey tessellation. Each gives the next via a single flip across a tetrahedron. So F_i and F_{i+1} meet the same subset of cusps of $\Delta_{\mathcal{T}}$. But every cusp meets some F_j . Thus every F_i meets all cusps of $\Delta_{\mathcal{T}}$.

By Corollary B.8, the layer F_i meets every cusp at most once. Since F_i is disk, it gives a circular order \mathcal{O}_i on $\Delta_{\mathcal{T}}$. Picking an oriented edge of F_i determines an order isomorphism between $(\Delta_{\mathcal{T}}, \mathcal{O}_i)$ and \mathbb{QP}^1 , the rational points of S^1 . Thus the circular order \mathcal{O}_i is dense. Since F_i differs from F_j by a finite number of flips, we deduce that $\mathcal{O}_i = \mathcal{O}_j$. Also, every face of $\widetilde{\mathcal{T}}$ lies in some F_i . So, setting $\mathcal{O} = \mathcal{O}_0$, we deduce that \mathcal{O} is compatible with \mathcal{T} .

Suppose that \mathcal{O}' is another compatible circular order on $\Delta_{\mathcal{T}}$. Then \mathcal{O}' and \mathcal{O} agree on all faces of F_0 ; we deduce that $\mathcal{O}' = \mathcal{O}$. Thus \mathcal{O} is the unique circular order on $\Delta_{\mathcal{T}}$ compatible with \mathcal{T} .

Finally, fix any $\gamma \in \pi_1(M)$ and define \mathcal{O}_{γ} via

$$\mathcal{O}_{\gamma}(a,b,c) = \mathcal{O}(\gamma a,\gamma b,\gamma c).$$

The action of γ on $\Delta_{\mathcal{T}}$ is bijective, so \mathcal{O}_{γ} is a circular order on $\Delta_{\mathcal{T}}$. Now, if f is a face of $\widetilde{\mathcal{T}}$ with vertices x, y, and z then $\mathcal{O}_{\gamma}(x, y, z) = \mathcal{O}(\gamma x, \gamma y, \gamma z)$. Note that $\gamma x, \gamma y$, and γz are the vertices of the face γf . Also, γ sends the co-orientation of f to that of γf ; also γ preserves the

orientation of M. It follows that \mathcal{O}_{γ} is compatible with \mathcal{T} . Thus, by uniqueness, we have $\mathcal{O}_{\gamma} = \mathcal{O}$.

3. Examples

Here we give examples of circular orders coming from transverse taut structures.

3.1. Layered surface bundles. We follow the notation of Example 2.8.

Example 3.2. Suppose $M = M_f$ is an oriented surface bundle with fibre F and monodromy f. Let \mathcal{T} be a layered ideal triangulation of M. The best-known example is shown in Figure 3.3; it is the canonical triangulation of the figure-eight knot complement. In general, since \mathcal{T} is layered, Lemma 2.17 implies that $\tilde{\mathcal{T}}$ is layered. Thus, by Lemma 2.20 the cusps of $\Delta_{\mathcal{T}}$ admit a unique circular order \mathcal{O}_F which is compatible with \mathcal{T} . Furthermore, it is $\pi_1(M)$ -invariant. Since the layering of $\tilde{\mathcal{T}}$ has \tilde{F} as one of its layers, the circular order \mathcal{O}_F is the same as the one constructed in Example 2.8.

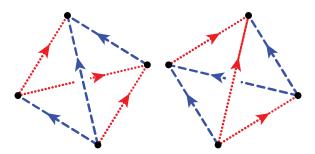


FIGURE 3.3. The veering structure on the canonical triangulation for the figure-eight knot complement. This manifold is m004 in the SnapPy census [12]. This veering structure is cPcbbbiht_12 in the veering census [21]. See Section 5 for the definition of veering; in this section we only use the transverse taut structure. The π -edges of the transverse taut structure are the diagonals of the squares. The model edges on the sides of the squares all have dihedral angle zero.

3.4. Geometric structures. Before we give our next family of examples, there is a bit of necessary background. Useful references include [57, Chapter 4] and [60, Section 2]. Take $\mathcal{P} = \mathbb{C} - \{0, 1\}$. Suppose that M is a compact, connected, oriented three-manifold with boundary being a single torus. Suppose that $\mathcal{T} = (t_i)_{i=0}^{n-1}$ is an ideal triangulation of M. We say that \mathcal{T} admits a geometric structure if there is a tuple of shapes $\rho_{\infty} = (z_i) \in \mathcal{P}^n$ as follows.

- The tuple ρ_{∞} solves Thurston's gluing and holonomy equations (called the completeness equations in [60, page 800]).
- Each $z_i \in \rho_{\infty}$ has positive imaginary part.

It follows that ρ_{∞} gives the interior of M a complete, finite volume, hyperbolic metric. The tuples of \mathcal{P}^n that solve the gluing equations (ignoring the holonomy and positivity) make up the *shape variety* $\mathcal{S}(\mathcal{T})$. Let \mathcal{S}_{∞} be the irreducible component of $\mathcal{S}(\mathcal{T})$ which contains ρ_{∞} . Our assumptions on M and the existence of ρ_{∞} imply that \mathcal{S}_{∞} is a complex curve [44, page 314].

Fix a triangle f of $\tilde{\mathcal{T}}$ and a circular order on ideal vertices of f. This choice allows us to define, for every $\rho \in \mathcal{S}_{\infty}$, a developing map

$$\operatorname{dev}_{\rho} \colon \widetilde{M} \to \mathbb{H}^{\sharp}$$

We extend $\operatorname{dev}_{\rho}$ to give a function from $\Delta_{\mathcal{T}}$, the set of cusps, to $\mathbb{CP}^1 = \partial_{\infty} \mathbb{H}^3$. Our choices ensure that the vertices of f are sent to 0, 1, and ∞ , respectively.

Definition 3.5. If u and v are distinct cusps then we say that u and v collide at $\rho \in \mathcal{S}_{\infty}$ if $\operatorname{dev}_{\rho}(u) = \operatorname{dev}_{\rho}(v)$.

Lemma 3.6. Distinct cusps u and v collide only finitely many times.

Proof. For any cusp $w \in \Delta_{\mathcal{T}}$ we define a function $\operatorname{dev}(w): \mathcal{S}_{\infty} \to \mathbb{CP}^1$ by taking $\rho \mapsto \operatorname{dev}_{\rho}(w)$. Note that the coordinate functions, restricted to \mathcal{S}_{∞} , are meromorphic. Also, $\operatorname{dev}(w)$ can be written as a rational function in terms of the coordinates. Thus $\operatorname{dev}(w)$ is also meromorphic.

Since u and v are distinct, the functions dev(u) and dev(v) disagree at ρ_{∞} . Thus their difference is not identically zero.

3.8. Exotic taut structures. We are now ready for our next example. Let M be the figure-eight knot complement. Let \mathcal{T} be the canonical triangulation of M, shown in Figure 3.3, there equipped with a taut structure. The triangulation \mathcal{T} admits two more taut structures, each of which is again transverse. These *exotic* structures are generated by *leading-trailing deformations* of the veering triangulation [17, Proposition 6.8]. We have the following.

Theorem 3.9. Each of the exotic taut structures on \mathcal{T} admits uncountably many compatible circular orders.

This result, and the techniques needed for its proof, are not used later in the paper. Thus the proof can be skipped upon a first reading. However, see Question 3.13.

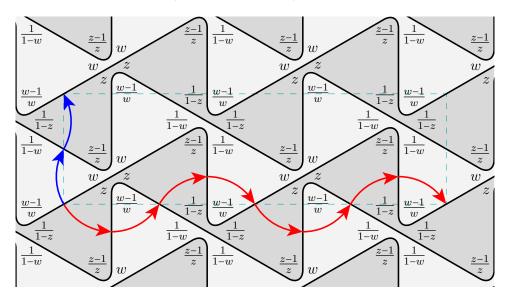


FIGURE 3.7. The triangulation of the universal cover of the cusp torus of the figure-eight knot complement, as induced by the canonical triangulation (shown in Figure 3.3). The tetrahedron shapes are all regular ($z = w = e^{\pi i/3}$). The dashed rectangle is a fundamental domain for the tiling, with the meridian m drawn vertically and the longitude l drawn horizontally. For more general shapes z and w we obtain the complex dihedral angles shown, following the usual conventions [57, page 47].

Proof of Theorem 3.9. The triangulation \mathcal{T} induces a triangulation of the boundary torus ∂M . Taking preimages gives a triangulation of the universal cover of the cusp torus; this is shown in Figure 3.7 along with other details. This is a view of $\widetilde{\mathcal{T}}$ as seen from a fixed cusp c_{∞} . The cusps connected to c_{∞} by an edge of $\widetilde{\mathcal{T}}$ form a combinatorial copy of the lattice $\mathbb{Z} \oplus \mathbb{Z} e^{\pi i/3}$. Let $c_{0,0}$ be any fixed cusp in this lattice. Let mand l be the usual meridian and longitude of the figure-eight knot. We define a sublattice by taking $c_{p,q} = m^p l^q(c_{0,0})$.

As shown in Figure 3.7, we label the corners of the cusp triangles with the corresponding complex dihedral angles of the ideal tetrahedra. We can now derive Thurston's gluing equations for this triangulation. The equations for the two ideal edges are identical: namely

$$z(z-1)w(w-1) = 1.$$

As discussed above, the solutions $\rho = (z, w) \in \mathcal{P}^2$ form the shape variety $\mathcal{S}(\mathcal{T})$. Again consulting Figure 3.7, we compute the holonomies for m and l and obtain

$$H(m) = 1/(w(1-z))$$
 and $H(l) = z^2(1-z)^2$.

Recall that Thurston's hyperbolic Dehn surgery equation [57, page 57], with real surgery coordinates μ and λ , is

$$\mu \log H(m) + \lambda \log H(l) = 2\pi i.$$

Here analytic continuation must be used to obtain the correct branch of the logarithm. Suppose we have found shapes z and w with positive imaginary part solving the gluing equations, as well as μ and λ solving the surgery equation. Then the tetrahedra with those shapes fit together to give an incomplete hyperbolic structure on M.

We now concentrate on the case where $-4 < \mu < 4$ and $\lambda = 1$. This is the top edge of the hourglass shown in Figure 3.10. These "surgeries" are on the "boundary" of Dehn surgery space: the tetrahedron shapes z and w are real and their volume has decreased to zero. The shapes along the top edge give the triangulation a fixed transverse taut structure: one of the two exotic structures from [17, Proposition 6.8]. The other exotic structure corresponds to the bottom edge of the hourglass. Again, see Figure 3.10.




FIGURE 3.10. The Dehn surgery space of the figure-eight knot complement. We call the white region the "hourglass". The complement of the hourglass is the component of the positive volume locus which contains the shapes giving the complete, finite volume, hyperbolic structure. The origin (0,0) is at the centre, the point (0,1) is the midpoint of the top of the hourglass, and the point (4,1) is the top right corner of the hourglass. For a discussion of the colour scheme and more see [25]. Also see [57, page 4.21] and [64, page 70].

Let $\mathcal{I} \subset \mathcal{S}_{\infty}$ be the set of (pairs of) shapes corresponding to the top edge of the hourglass. So, for each $\mu \in (-4, 4)$ we have shapes $\rho_{\mu} = (z_{\mu}, w_{\mu}) \in \mathcal{I}$ and a map $\operatorname{dev}_{\mu} : \Delta_{\mathcal{T}} \to \partial \mathbb{H}^2$. We adapt the conventions that $\partial \mathbb{H}^2 = \mathbb{R} \cup \infty$ and that $\operatorname{dev}_{\mu}(c_{\infty}) = \infty$.

20 STEVEN FRANKEL, SAUL SCHLEIMER, AND HENRY SEGERMAN

Figure 3.11 is a cartoon of the image of the developing map for the shapes $(\mu, \lambda) = (-1, 1)$. The vertical positions of features are purely combinatorial; all of the cusps of the original lattice $\mathbb{Z} \oplus \mathbb{Z}e^{\pi i/3}$ map into a single horizontal line. For some μ (for example, those at the rational points) dev_{μ} is not one-to-one and we do not get a circular order. However, by Lemma 3.6, a pair of cusps collide at only a finite number of points of \mathcal{I} . The collection of pairs of distinct cusps is countable; thus the set of $\rho_{\mu} \in \mathcal{I}$ having some collision is only countable. The uncountable remainder give circular orders; these are denoted by \mathcal{O}_{μ} . The definition of dev_{μ} implies that \mathcal{O}_{μ} is compatible with \mathcal{T} . The deck group $\pi_1(M)$ acts on cusps $\Delta_{\mathcal{T}}$ directly and acts on $\partial \mathbb{H}^2 = \mathbb{R} \cup \{\infty\}$ via the holonomy representation to PSL(2, \mathbb{R}). The circular orders \mathcal{O}_{μ} are obtained by pulling back from $\partial \mathbb{H}^2$ and so are invariant.

Finally, we show that all of the circular orders \mathcal{O}_{μ} are distinct. We begin with an example. Figure 3.12 shows the tetrahedron shapes at Dehn surgery coordinates $(\mu, \lambda) = (-1.1, 1)$. Since these are not integral, unlike Figure 3.7 the associated developing map now does not factor through a tiling. Instead, we have a cut along the negative real axis where the ends of the longitude and meridian do not line up. The cusps associated to the end of the longitude have slid to the left relative to the cusps associated to the end of the meridian. However, if we go eleven times backwards along the meridian and ten times forwards along the longitude, the corresponding holonomy is again the identity, and again the cusps line up.

In general, if $\mu = p/q$ is rational (and in lowest terms) then the holonomy of m^{plq} is trivial. We deduce that $\operatorname{dev}_{\mu}(c_{p,q}) = \operatorname{dev}_{\mu}(c_{0,0})$. If $\mu < p/q$ then $\operatorname{dev}_{\mu}(c_{p,q})$ is to the left of $\operatorname{dev}_{\mu}(c_{0,0})$ in our picture. If $\mu > p/q$ then $\operatorname{dev}_{\mu}(c_{p,q})$ is to the right of $\operatorname{dev}_{\mu}(c_{0,0})$ in our picture.

Therefore, if $\rho_{\mu} \in \mathcal{I}$ has no collisions, then the circular order \mathcal{O}_{μ} satisfies

$$\mathcal{O}_{\mu}(\operatorname{dev}_{\mu}(c_{\infty}),\operatorname{dev}_{\mu}(c_{0,0}),\operatorname{dev}_{\mu}(c_{p,q})) = \pm 1$$

as $\mu < p/q$ or $p/q < \mu$, respectively. Now, for any two circular orders \mathcal{O}_{μ} and $\mathcal{O}_{\mu'}$, there is a rational number p/q between μ and μ' ; therefore \mathcal{O}_{μ} and $\mathcal{O}_{\mu'}$ are distinct. This completes the proof of Theorem 3.9.

Question 3.13. As discussed in Example 3.2 the transverse taut structures coming from layered triangulations of surface bundles have unique compatible circular orders. As we shall show in Theorem 5.3, veering triangulations also have unique compatible circular orders.

On the one hand, most layered triangulations have no veering structure. On the other hand, Hodgson, Rubinstein, Tillmann, and the third

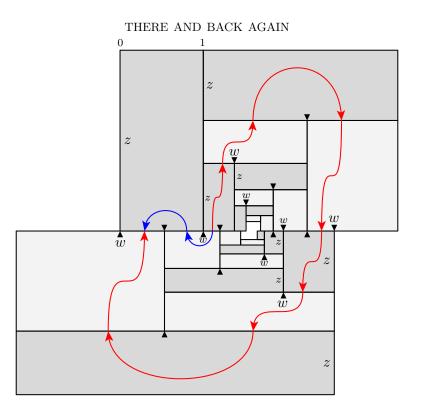


FIGURE 3.11. A cartoon of the image of the developing map, as applied to the triangulation of the universal cover of the boundary torus of the figure-eight knot complement. Here the tetrahedron shapes are $z \approx 1.8731617275018602$ and $w \approx -0.428119859615$ (calculated by SnapPy [12]). These correspond to the surgery coefficients $(\mu, \lambda) = (-1, 1)$. Since the shapes are real, the tetrahedra are flat. Thus the cusp triangles degenerate to intervals. The vertical scale in this figure has no geometric significance; we draw the triangles as rectangles instead of as intervals in order to see their gluings. The vertical sides of each rectangle give the vertices (of the cusp triangle) with dihedral angle zero; the small black arrow in each rectangle points at the vertex with dihedral angle π .

author [28, Section 4] give a veering triangulation for the SnapPy manifold s227; they also show that s227 is not fibred. Thus Theorem 5.3 gives examples of circular orders that do not come from fibrations. We give many more non-fibred manifolds with veering triangulations in [21, veering_census_with_data.txt]. We also use *veering Dehn surgery* to give an infinite family of such manifolds [52].

However, from Theorem 3.9 we have that the exotic transverse taut structures (of [17, Proposition 6.8]) each have uncountably many compatible circular orders. This raises several questions: Suppose that we are given a three-manifold equipped with a transverse taut ideal triangulation. What are necessary and sufficient conditions on the taut

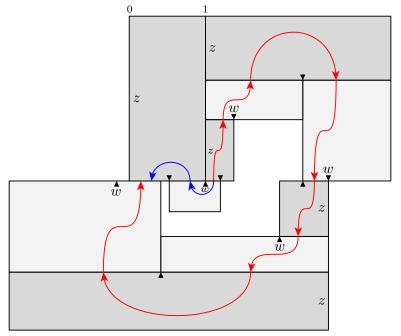


FIGURE 3.12. Another cartoon, as in Figure 3.11. Here the tetrahedron shapes are $z \approx 1.90447711038$ and $w \approx -0.411335649452$ (calculated by SnapPy [12]). These correspond to the surgery coefficients $(\mu, \lambda) = (-1.1, 1)$.

structure to ensure there is a unique compatible circular order? Is this property decidable? Is there a transverse taut ideal triangulation that admits no compatible circular orders? \diamond

4. Geography of taut triangulations

In this section, after reviewing material on *train tracks*, we introduce the new concepts of *landscapes*, *continents*, and *continental exhaustions*.

4.1. **Train tracks.** Here we will closely follow the drawing style, and thus the imposed definitions, introduced in [1, Figure 11]. A *pre-track* τ in a surface F is a locally finite, properly embedded, smooth graph. The vertices of τ are called *switches* while the edges of τ are called *branches*. Every switch of τ is equipped with a tangent line. We call τ a *train track* if

- every switch in the interior of F has at least one branch entering on each of its two sides and
- every switch in ∂F has its tangent perpendicular to ∂F and has valence at least one.

This is a variant of the usual definition of train tracks (see, for example, [57, Definition 8.9.1]); we are omitting the Euler characteristic condition on the components of $F - \tau$.

Suppose that $s \in \tau$ is a switch in the interior of F. We say s is *large* if s has exactly two branches entering on each side. We say s is *small* if s has exactly one branch entering on each side. We say s is *mixed* if one branch enters on one side of s and two enter on the other. See Figure 4.2.

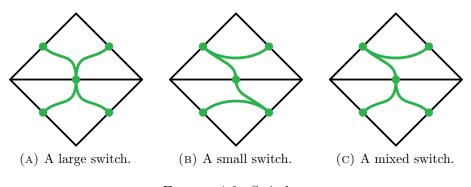


FIGURE 4.2. Switches.

We may *split* (either to the right or to the left) the track τ along a large switch to obtain a new track $\tau' \subset F$. See Figure 4.3. After a split the components of $F - \tau'$ are homeomorphic to those of $F - \tau'$. The reverse of a split is called a *fold*.

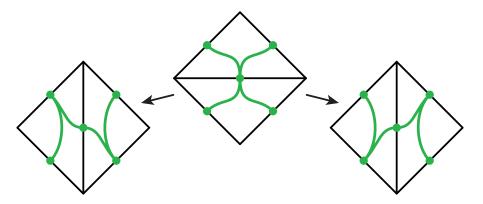


FIGURE 4.3. A large switch can split either to the left or to the right.

A train route in a train track τ is a smooth embedding of [0, 1], of S^1 , of $\mathbb{R}_{\geq 0}$, or of \mathbb{R} into τ . Such a route is called, respectively, a train interval, a train loop, a train ray, or a train line.

4.4. Landscapes and rivers. For the next several sections, we fix M a three-manifold equipped with a transverse taut ideal triangulation \mathcal{T} . Let $B = B(\mathcal{T})$ be the associated taut branched surface, made from the faces of \mathcal{T} . Let \widetilde{B} be the preimage of B in the universal cover \widetilde{M} .

Definition 4.5. A *landscape* $L \subset \widetilde{B}$ is a connected embedded carried surface, which is a union of triangles of \widetilde{B} .

A landscape L inherits an ideal triangulation and a co-orientation from B. Boundary components of L (if any) are necessarily carried by edges of $\tilde{\mathcal{T}}$. We call these *coastal edges* of L. We now restate [53, Corollary 1.1] and Corollary B.8 in terms of landscapes.

Lemma 4.6. The interior of a landscape L is an open disk. Any pair of vertices of a landscape are distinct cusps of $\Delta_{\mathcal{T}}$.

Thus any landscape L induces a circular order \mathcal{O}_L on the cusps of $\Delta_L \subset \Delta_{\mathcal{T}}$; furthermore this circular order is compatible with \mathcal{T} in the sense of Definition 2.19.

Simple examples of landscapes include: any single face of $\tilde{\mathcal{T}}$, the upper or lower boundary of any single tetrahedron of $\tilde{\mathcal{T}}$, or any elevation of any surface carried by B.

Definition 4.7. Suppose that f is a face of $\tilde{\mathcal{T}}$. Suppose that t is the tetrahedron attached to f, above f. Let e be the lower π -edge of t; let e' and e'' be the remaining edges of f. We define τ^f , the *upper track* for f as follows. The track τ^f has three switches; we place these at the midpoints of the three edges. The track τ^f has two branches, running from e' to e and from e'' to e. See Figure 4.10.

The lower track τ_f is defined similarly; we use the tetrahedron attached to, and immediately below, f.

In this section, it sometimes is convenient to think of water flowing along the branches of τ^{f} ; in the notation of the previous definition, the water flows away from e' and e'' and flows towards e.

Definition 4.8. We define the *track-cusp* of τ^f by taking the switch of τ^f and adding a small neighbourhood of it in the region of $f - \tau^f$ between the two branches. See Figure 4.10. We define the track-cusp of τ_f similarly.

Definition 4.9. Suppose that L is a landscape carried by \tilde{B} . We define the *upper track* τ^L to be the union of τ^f as f runs over the ideal triangles of L. We define τ_L similarly. See Figure 4.2 for simple examples.

Suppose e is an interior edge for a landscape L. Drawing on the water analogy above, we call e a sink for τ^L if $e \cap \tau^L$ is a large switch

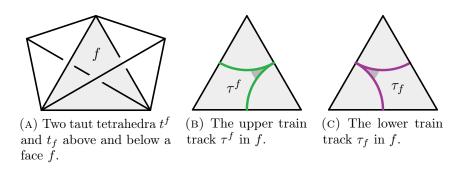


FIGURE 4.10. The upper track τ^f points at the bottom π -edge of t^f while the lower track τ_f points at the top π -edge of t_f . The track-cusps in t^f and t_f are shaded darker grey.

(that is, the flows in the two adjacent triangles flow into e). We call e a fall for τ^L if $e \cap \tau^L$ is a mixed switch (that is, the flows cross e). We call e a watershed for τ^L if $e \cap \tau^L$ is a small switch (that is, the flows both flow out of e). Again, see Figure 4.2.

Suppose e is a coastal edge for a landscape L. We call e a coastal sink for τ^L if e meets a track cusp of τ^L .

Remark 4.11. Note that if e is a (coastal) sink for τ^L then there is a tetrahedron, immediately above L, which shares (one) two faces with L and whose lower π -edge is equal to e. There is a similar statement for τ_L .

We end this section with a special kind of landscape.

Definition 4.12. A landscape R is an *upper river* if

- every triangle of R meets at most two others and
- every interior edge of R is a fall for τ^R .

For an example, see Figure 5.21(0). Note that the flows equip τ^R with a consistent orientation. We call the first triangle of R the *source* of the river. We call the final edge of R the *mouth* of the river. The number of triangles in R is its *length* and is denoted $\ell(R)$.

Lower rivers are defined using τ_L .

 \diamond

Lemma 4.13. Let R be a maximal upper river in a landscape L. Then the mouth of R is a (coastal) sink for τ^L . There is a similar statement for lower rivers.

4.14. **Continents.** Let M be an connected oriented three-manifold equipped with a transverse taut ideal triangulation \mathcal{T} . Recall that \widetilde{B} is the preimage, in \widetilde{M} , of the co-oriented branched surface $B(\mathcal{T})$.

26 STEVEN FRANKEL, SAUL SCHLEIMER, AND HENRY SEGERMAN

Suppose that $C \subset \widetilde{\mathcal{T}}$ is a collection of model tetrahedra. We say that C is *face connected* if any pair of its tetrahedra are connected by a path in C (transverse to the two-skeleton of C).

Definition 4.15. Suppose that $C \subset \widetilde{\mathcal{T}}$ is a finite collection of model tetrahedra. We say that C is a *continent* if it is face connected and it admits a layering.

As a simple example, any single tetrahedron of $\tilde{\mathcal{T}}$ is a continent. See Figure 4.16 for a cartoon of a more complicated continent; we justify this cartoon in Lemma 4.20.

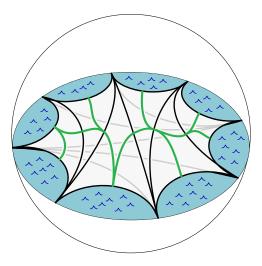


FIGURE 4.16. A continent.

Suppose that C is a continent. We say that a face f of $\widetilde{\mathcal{T}}$ is a *lower* face of C if

- f lies in ∂C and
- the co-orientation on f points into C.

We define upper faces of C similarly.

Lemma 4.17. Suppose that $C \subset \widetilde{\mathcal{T}}$ is a continent. Suppose that $(L_i)_{i=0}^n$ is a layering of C. Then the layer L_0 is carried by the union of the lower faces of C; the layer L_n is carried by the union of the upper faces.

Proof. By Lemma 4.6, each layer L_i is an embedded triangulated disk with distinct vertices meeting distinct cusps of $\Delta_{\mathcal{T}}$. Let \mathcal{O}_i be the induced cyclic ordering on the cusps Δ_i of L_i . Since (L_i) is a layering, we deduce that $\Delta_i = \Delta_{i+1}$ and $\mathcal{O}_i = \mathcal{O}_{i+1}$ for all *i*. To fix ideas, we choose an order preserving map from Δ_0 to $\partial \mathbb{H}^2$, the boundary of the hyperbolic plane. The convex hull of Δ_0 is then an ideal polygon, and the edges of L_i give this polygon an ideal triangulation.

Suppose that R is a finite sided convex polygon in \mathbb{H}^2 , perhaps with ideal vertices. The *index* of R is one, minus a quarter for each material corner of R, minus a half for each ideal corner of R. By convention, the index of the empty polygon is zero; the same holds for line segments. For any two ideal triangles in \mathbb{H}^2 , the index of their intersection is non-positive; this is proven by examining the number of sides of the intersection. We say that two ideal triangles in \mathbb{H}^2 link if their intersection has negative index. See Figure 4.18.

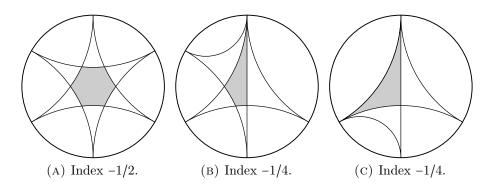


FIGURE 4.18. Two ideal triangles can link in four ways; the three shown in this figure, and where the triangles coincide (index -1/2).

Suppose for contradiction that L_0 and L_n are both carried by a common face f. We define a sequence of faces $(f_i)_{i=0}^n$ so that f_i carries a face of L_i and so that f_i links f for all i.

For the base case, we take $f_0 = f$. For the induction step, suppose we have f_k . If f_k carries a face of L_{k+1} then set $f_{k+1} = f_k$. Otherwise there is a tetrahedron t between L_k and L_{k+1} having f_k as a lower face. Let g_k be the other lower face of t. Let h and h' be the upper faces of t. Note that $f \cap (f_k \cup g_k) = f \cap (h \cup h')$. By the additivity of index [43, page 57], this polygon has negative index. Thus one of the upper faces, say h, links f. Set $f_{k+1} = h$.

By assumption, f is a face of the triangulated disk L_n . Thus $f_n = f$. If, in the construction, we never flipped through a tetrahedron then neither the tetrahedron above f nor the tetrahedron below f lie in C, a contradiction. The sequence (f_i) now gives a vertical loop (transverse to B(C)) from f to itself. This contradicts [53, Theorem 3.2].

With this in hand, consider any face f of L_0 . This must have a tetrahedron above it and not below. Hence f is a lower face of C. Similarly, any face f of L_n is an upper face of C. On the other hand,

suppose that f is a lower face of C. Since (L_i) is a layering, f appears in some layer, hence in L_0 . Similarly, all upper faces appear in L_n . \Box

A single continent may admit many different layerings; these always differ by "commuting" flips. However, by Lemma 4.17, the union of the lower faces L' is always the first layer, and the union of the upper faces L is always the last layer. Thus we call L' and L the *lower* and *upper* landscapes of C respectively. The coastal edges of L' and L are the same; we call these the *coastal* edges of C. We use Δ_C to denote the set of cusps of Δ_T meeting C.

Corollary 4.19. Suppose that C is a continent in $\widetilde{\mathcal{T}}$. Then there is a unique circular order \mathcal{O}_C on Δ_C that is compatible with \mathcal{T} .

Lemma 4.20. Suppose that C is a continent in $\widetilde{\mathcal{T}}$. Let L' and L be the lower and upper landscapes of C respectively. Then $L' \cap L = \partial L' = \partial L$.

Proof. By Lemma 4.17, we deduce that L' and L cannot meet along a common face.

Suppose, for a contradiction, that e is an edge of $\tilde{\mathcal{T}}$ that lies in the interior of L and also lies in L'. By Corollary 4.19, we deduce that e lies in the interior of L'.

Let a and b be the cusps of Δ_C meeting e. Let f and g be the faces of L adjacent to e. Let f' and g' be the faces of L' adjacent to e. Let c and c' be the vertices of f and f' (respectively) other than a and b. We arrange matters so that $\mathcal{O}_C(a, b, c) = \mathcal{O}_C(a, b, c')$.

Suppose that $(L' = L_0, L_1, ..., L_n = L)$ is a layering of C. We now find a sequence of faces $(f_i)_{i=0}^n$ with f_i carrying a face of L_i . We will require of each face f_k that either

- a and b are cusps of f_k and its third cusp c_k has $\mathcal{O}_C(a, b, c_k) = \mathcal{O}_C(a, b, c)$ or
- a is a cusp of f_k and the remaining cusps of f_k link (a, b) in the circular order \mathcal{O}_C .

For the base case we take $f_0 = f'$. For the induction step, given f_k , if f_k carries a face of L_{k+1} then we set $f_{k+1} = f_k$. Otherwise, we have that f_k carries a face of L_k but no face of L_{k+1} . Thus there is a tetrahedron t_k above L_k , below L_{k+1} , and containing f_k as a lower face. We deduce that exactly one of the two upper faces of t_k has the desired property; we take this face to be f_{k+1} . See Figure 4.21.

It follows from the inductive hypothesis that $f_n = f$. We claim that there are two indices p < q so that

- $f_i = f'$ for all $i \le p$,
- $f_i = f$ for all $q \leq i$, and

THERE AND BACK AGAIN

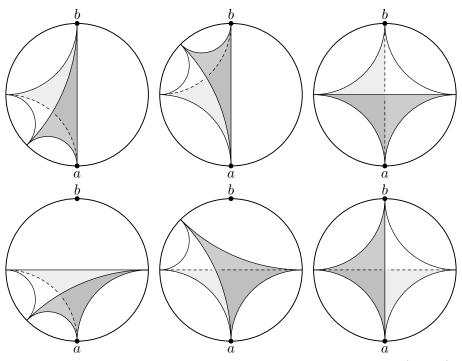


FIGURE 4.21. The six ways, up to symmetry, to pass from f_k (below) to f_{k+1} (above).

• f_i is an interior face of C for all p < i < q.

To prove this, we argue by contradiction. Suppose that all of the faces f_k meet e. Thus all of the layers L_k meet e. Since e is an interior edge of L and L', and since no face supports both L and L', we deduce that e separates C. Thus C is not face connected, a contradiction.

Thus there is some largest k so that f_k does not meet the cusp b. Thus f_{k+1} is an upper face of the tetrahedron below e. We now consider the collection of faces meeting e and on the same side of e as f_{k+1} . The transverse orientation of \widetilde{B} gives these faces an order with f_{k+1} being first. All of the faces f_i , with $k + 1 \leq i < q$, are interior faces of C so not equal to f'. Thus f is below f' in the ordering of faces meeting e (on that side).

The sequence of faces (f_i) gives a vertical path γ (transverse to B(C)) from f' to f. We combine γ with the path of faces around e from f up to f' to obtain a vertical loop. This contradicts [53, Theorem 3.2]. \Box

Corollary 4.22. Suppose that C is a continent in $\tilde{\mathcal{T}}$. Then C is a closed three-ball, minus finitely many points on its boundary corresponding to the cusps of Δ_C . Furthermore, the dihedral angle for any edge e in ∂C is either zero or π as e is or is not coastal.

30 STEVEN FRANKEL, SAUL SCHLEIMER, AND HENRY SEGERMAN

We now discuss how to obtain new continents from old.

Lemma 4.23. Suppose that C is a continent in $\tilde{\mathcal{T}}$. Let L and L' be the upper and lower landscapes of C, respectively. Suppose that e' is a (coastal) sink of τ^L . Suppose that t is a tetrahedron of $\tilde{\mathcal{T}}$ having e' as its lower edge. Then t is not in C, and $C \cup t$ is a continent. A similar statement holds, replacing lower with upper and τ^L with $\tau_{L'}$.

Proof. Let $(L_i)_{i=0}^n$ be the given layering of C. Note that $L = L_n$ and $L' = L_0$. Let f and g be the upper faces of t; let f' and g' be the lower faces of t. If e' is a sink of L then L meets both of f' and g'. If e' is a coastal sink of L, then L meets only one, say f'. Since $f' \subset \partial C$, we deduce that t is not contained in C.

Let $D = C \cup t$; note that D is face connected.

There are now two cases, as e' is a sink or a coastal sink.

Case I. Suppose that e' is a coastal sink. Then e' is a coastal edge of each layer L_i . Note that f' and g' are on opposite sides of e'. However, f' carries L_n and g' does not. Thus $K_i = L_i \cup g'$ is a landscape for $i \leq n$. We also define $K_{n+1} = (L_n - f') \cup f \cup g$. Note that K_{n+1} is obtained from K_n by flipping across t. Thus K_{n+1} is a landscape and (K_i) is a layering of D.

Case II. Suppose that e' is a sink. Define $K_i = L_i$ for $i \leq n$. We also define $K_{n+1} = (L_n - (f' \cup g')) \cup f \cup g$. Then (K_i) is a layering of D. \Box

4.24. Continental exhaustions.

Definition 4.25. A continental exhaustion of $\widetilde{\mathcal{T}}$ is a sequence of continents $(C_n)_{n\in\mathbb{N}}$ so that

• $C_n \subset C_{n+1}$ and

•
$$\mathcal{T} = \bigcup C_n$$
.

 \diamond

Remark 4.26. Any continental exhaustion can be refined so that C_{n+1} is obtained from C_n by adding exactly one tetrahedron. To see this suppose that $C \not\subseteq C'$ are continents. Let L be the upper landscape of C. Suppose there is a tetrahedron t of C' - C attached to C along a face f of L. Let R be the maximal upper river in L starting at f. By Lemma 4.13, we find a (coastal) sink for τ^L . By induction on the length of R we find a tetrahedron t' of C' - C, attached to C and satisfying the hypotheses of Lemma 4.23. Thus $C \cup t'$ is again a continent.

Applying a result of Brown [6] we have the following.

Lemma 4.27. Suppose that \mathcal{T} is a taut ideal triangulation. Suppose that $\widetilde{\mathcal{T}}$ admits a continental exhaustion. Then the realisation $|\widetilde{\mathcal{T}}|$ is homeomorphic to \mathbb{R}^3 .

Proposition 4.28. Suppose that \mathcal{T} is a transverse taut ideal triangulation. Suppose that $\widetilde{\mathcal{T}}$ admits a continental exhaustion. Then $\widetilde{\mathcal{T}}$ is layered.

Proof of Proposition 4.28. Suppose that $\widetilde{\mathcal{T}}$ has a continental exhaustion $(C_n)_{n \in \mathbb{N}}$. By Remark 4.26 we may assume that C_n is a union of exactly n tetrahedra.

The continents C_n are layered by definition. However, these layerings need not be compatible with each other. We re-choose the layerings as follows.

Our induction hypothesis is that C_n is layered by $\mathcal{K}_n = (K_i^n)_{i=p(n)}^{q(n)}$, a sequence of n + 1 spanning landscapes. That is,

- $K_{p(n)}^n$ is the lower landscape for C_n ,
- $K_{q(n)}^{n}$ is the upper landscape for C_n , and
- $K_i^{q(n)}$ and K_{i+1}^n cobound a single tetrahedron of C_n .

Thus q(n) - p(n) = n. We further assume that for any m < n and for any *i* between p(m) and q(m) we have

• $K_i^m \subset K_i^n$.

Suppose now that C_{n+1} is obtained from C_n by attaching the tetrahedron t. There are two cases: either C_{n+1} has the same cusps as C_n or C_{n+1} has one more cusp than C_n .

Suppose that C_{n+1} and C_n have the same cusps. Thus t is attached above or below C_n . If above, then we set p(n+1) = p(n) and q(n+1) =q(n) + 1, we set $K_{q(n+1)}^{n+1}$ to be the upper landscape of C_{n+1} , and we set $K_i^{n+1} = K_i^n$ for all i between p(n) and q(n). If t is below C_n then the argument is similar.

Suppose that C_{n+1} has one more cusp than C_n . Then there is a face f, say on the bottom of t, which meets the new cusp. Note that f is not contained in C_n and meets exactly one coastal edge of C_n . For i between p(n) and q(n) we take $K_i^{n+1} = K_i^n \cup f$ and note that K_i^{n+1} spans C_{n+1} . Note that t is layered onto $K_{q(n)}^{n+1}$. So set p(n+1) = p(n), set q(n+1) = q(n) + 1, and define $K_{q(n+1)}^{n+1}$ to be the upper landscape for C_{n+1} .

Thus $\mathcal{K}_{n+1} = (K_i^{n+1})_{i=p(n+1)}^{q(n+1)}$ is the desired collection of landscapes spanning C_{n+1} . Note that, in both cases, we have $K_i^n \subset K_i^{n+1}$.

Finally, for any $i \in \mathbb{Z}$ we define $K_i = \bigcup_{n \in \mathbb{N}} K_i^n$. Note that K_i has no boundary edges and that K_{i+1} is obtained from K_i by a single in-fill. Thus $(K_i)_{i \in \mathbb{Z}}$ is the desired layering of $\widetilde{\mathcal{T}}$. Remark 4.29. The converse of Proposition 4.28 also holds; the proof is similar to, but more difficult than, that of Lemma 2.17. The converse is not needed for Theorem 5.3 so we omit it. \diamond

Remark 4.30. Note that Theorem 3.9 and Lemma 2.20 imply that the (universal covers of the) exotic triangulations of [17, Proposition 6.8] do not have layerings. Thus by Proposition 4.28 they do not have continental exhaustions. \diamond

5. VEERING TRIANGULATIONS

We now give the definition of *veering*, following [1, 28]. Recall that the three-manifold M is equipped with an orientation.

Definition 5.1. A veering triangulation \mathcal{V} is a taut ideal triangulation \mathcal{T} equipped with an edge colouring. Each edge is coloured red or blue as follows. Suppose that t is a model taut tetrahedron and $f \subset t$ is a face. Suppose e, e', and e'' are the edges of f, ordered anticlockwise as viewed from the outside of t, with e having dihedral angle π inside of t. Then e' is red and e'' is blue. See Figure 5.2 for a model veering tetrahedron. \diamond

If \mathcal{V} is a veering triangulation whose taut angle structure is transverse then we will say that \mathcal{V} is a *transverse veering structure*.

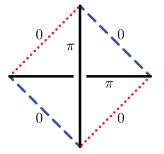


FIGURE 5.2. A model veering tetrahedron. The dotted edges are red; the dashed edges are blue. The two edges with angle π may have either colour. See Figure 5.9A for the four possible veering tetrahedra.

We can now state the main result of this section.

Theorem 5.3. Suppose that M is an oriented three-manifold equipped with a transverse veering triangulation \mathcal{V} . Then there is a unique compatible circular order $\mathcal{O}_{\mathcal{V}}$ on the cusps of \widetilde{M} . Furthermore, $\mathcal{O}_{\mathcal{V}}$ is dense and $\pi_1(M)$ -invariant.

Given the work we have already done, to prove Theorem 5.3 it suffices to prove the following. **Proposition 5.4.** Suppose that M is a three-manifold equipped with a transverse veering triangulation \mathcal{V} . Then $\widetilde{\mathcal{V}}$ admits a continental exhaustion.

Proposition 5.4 and Proposition 4.28 give the following.

Corollary 5.5. Suppose that M is a three-manifold equipped with a transverse veering triangulation \mathcal{V} . Then $\widetilde{\mathcal{V}}$ admits a layering.

Proof of Theorem 5.3. Corollary 5.5 tells us that $\widetilde{\mathcal{V}}$ admits a layering. Lemma 2.20 now gives the desired unique, compatible, dense, $\pi_1(M)$ -invariant circular order.

5.6. Combinatorics of veering triangulations. We begin by setting down some of the combinatorics of veering triangulations. Suppose that M is a three-manifold equipped with a transverse veering triangulation \mathcal{V} . Suppose that f is a face of $\widetilde{\mathcal{V}}$. So f has at least one blue edge and at least one red edge. Ordering the cusps of f as in Section 2.18 – that is, looking from above, in anticlockwise order – there is a unique cusp u(f)of f where the colours switch from blue to red. Consulting Figure 5.2 we see that the branches of the upper track τ^f flow away from u(f). (Swapping colours gives a corresponding statement for τ_f .) This implies that, in the presence of a veering structure, our upper track is the same as the train track used by Agol [1, Main Construction] to define veering triangulations of mapping tori. See Figure 5.7.

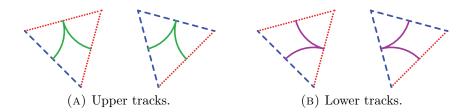


FIGURE 5.7. The two possible faces in a veering triangulation, as viewed from above. We draw the upper track in green, and the lower track in purple. Our colour scheme is chosen so that the following holds. Suppose that L is a landscape. In L we walk anticlockwise about a cusp (as viewed from above). As we do so we pass, cyclically, a sequence of red edges, then an upper track cusp (green), then a sequence of blue edges, and then a lower track cusp (purple). This follows the standard colour wheel ordering.

Definition 5.8. Suppose that t is a model veering tetrahedron.

• If t has three red and three blue edges then we call t a toggle tetrahedron.

34 STEVEN FRANKEL, SAUL SCHLEIMER, AND HENRY SEGERMAN

• If t has more red than blue edges (more blue than red edges) then we call t a red (blue) fan tetrahedron. \diamond

The four possible model veering tetrahedra are shown in Figure 5.9; we also show all face gluings that respect the veering structure. In Figure 5.10 we show one possibility for the tetrahedra on the two sides of an edge.

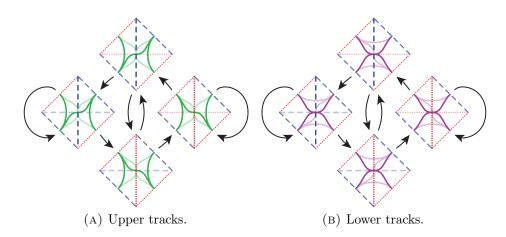


FIGURE 5.9. In each diagram: moving anticlockwise from the top we have a toggle tetrahedron (blue on top), a blue fan tetrahedron, the other toggle tetrahedron (red on top), and a red fan tetrahedron. An arrow points from one tetrahedron to another if the second tetrahedron can be glued on top of the first. In Figure 5.9A (Figure 5.9B) we draw in each face the corresponding upper (lower) track; the tracks on the lower faces are more faintly drawn.

Remark 5.11. In other literature the toggle tetrahedra are called *hinge* tetrahedra; see [22, page 1247] or [17, page 211]. \diamond

We record, in Figure 5.12, the upper tracks in all possible two-triangle veering landscapes. Note that watersheds and sinks fit together to give the boundaries of veering tetrahedra.

Definition 5.13. Suppose that R is an upper river in $\widetilde{\mathcal{V}}$. The *riverbank* edges of R are the boundary edges of R, other than the mouth.

From Figures 5.12C and 5.12D we deduce that the edges on the left riverbank of R are blue, while those on the right are red.

Veering triangulations are far more rigid that taut ideal triangulations. Lemma 5.14 is the first piece of evidence of that; the proofs follow from the veering hypothesis. See Figure 5.10.

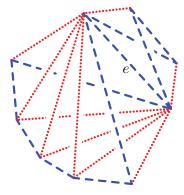


FIGURE 5.10. One possible neighbourhood of a blue edge, e. To the upper right of e there is a single blue fan tetrahedron. To its lower left there are two toggle tetrahedra, one of each type, and a stack of two red fan tetrahedra. We have not drawn the tetrahedron above e (in front of the page) or the one below e (behind the page). See also [1, Figure 12].

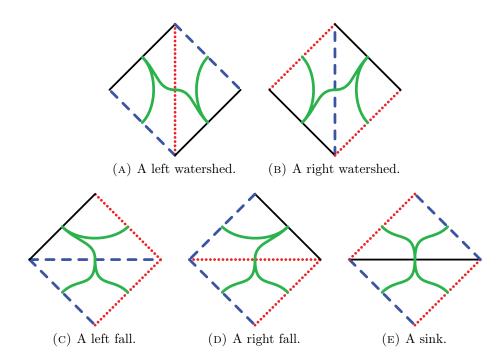


FIGURE 5.12. Upper tracks on all possible two-triangle veering landscapes. Black edges can be either red or blue.

Lemma 5.14. Suppose that M is a three-manifold equipped with a transverse veering triangulation \mathcal{V} . Suppose that e is an oriented blue edge in $\widetilde{\mathcal{V}}$. Then the following hold.

36 STEVEN FRANKEL, SAUL SCHLEIMER, AND HENRY SEGERMAN

- (1) There is exactly one tetrahedron above, and exactly one below, e.
- (2) There is at least one tetrahedron to the right of e, and similarly to its left.
- (3) If there is exactly one tetrahedron to the right of e, then it is a blue fan tetrahedron. The same holds to the left of e.
- (4) If there are at least two tetrahedra to the right of e, then the resulting stack of tetrahedra contains, from bottom to top, a redon-top toggle, some number of red fans, and finally a blue-on-top toggle. The same holds to the left of e.
- (5) There are exactly four faces meeting e that have more blue edges than red.

Similar statements hold when e is red instead of blue.

5.15. Convex continents. Here we give two simple ways to enlarge a given continent.

Lemma 5.16. Suppose that M is a three-manifold equipped with a transverse veering triangulation \mathcal{V} . Suppose that $C \subset \widetilde{\mathcal{V}}$ is a continent. Suppose that the lower track on the bottom of C has no sinks. Then this again holds after a single coastal landfill on top of C. The corresponding statement holds after switching upper and lower as well as top and bottom.

Proof. Suppose that t is the given coastal landfill tetrahedron above C. Suppose e is the lower π -edge of t. Let f be the free lower face of t. Suppose that t' is the tetrahedron having e as its upper π -edge. From Lemma 5.14(2) we deduce that t' cannot be glued to t along f. Thus the lower track in the lower boundary of $C \cup t$ again has no sinks. \Box

Definition 5.17. Suppose that $C \subset \widetilde{\mathcal{V}}$ is a continent with upper and lower landscapes L and L'. We say that C is *convex* if neither τ^L nor $\tau_{L'}$ have sinks.

For example, a continent containing only one tetrahedron is convex.

Lemma 5.18. Suppose that M is a three-manifold equipped with a transverse veering triangulation \mathcal{V} . Suppose that $C \subset \widetilde{\mathcal{V}}$ is a continent. Then after a finite number of in-fills above and below C we obtain a convex continent C' having the same cusps as C.

Proof. Let L and L' be the upper and lower landscapes of C. Note that an in-fill above C leaves L' unchanged. Thus we can argue separately for the top and bottom of C.

Set $C_0 = C$. Now suppose that we have built from C_0 a continent C_k via a finite sequence of in-fills. Let L_k be the upper landscape of C_k ; let

 τ^k be the upper track for L_k . If τ^k has no sinks we are done; otherwise we build C_{k+1} from C_k by a single in-fill above.

Suppose that $t_k = t$ is the given in-fill tetrahedron above L_k . By Lemma 4.6, the landscape L_k is a triangulated disk. Let τ^k be the upper track for L_k ; thus τ^k is a tree, with all leaves on coastal edges. The track τ^{k+1} is obtained from τ^k by doing a single split. See Figure 5.9A. This gives a one-to-one correspondence between the track-cusps of τ^k and those of τ^{k+1} .

A track-cusp s of τ^k meets some edge e of L_k ; the flows behind s give e a co-orientation in L_k . The orientation divides the coastal edges into two collections: those in front of e and those behind. When we attach t_k , the track-cusp s moves forward to a new track-cusp s' and a new edge e', both in L_{k+1} . Again, see Figure 5.9A. Recall that L_{k+1} and L_k have the same coastal edges. Now, at least one coastal edge goes from being in front of e to being behind e', and none move forward. Any such sequence s, s', s'', \ldots of track-cusps eventually reaches the coast or otherwise halts.

Let $n = |L_0|$ be the number of triangles in L_0 , and thus in L_k . Thus any sequence of track-cusps s, s', s'', \ldots as above has length at most n-1. Also, the number of track-cusps of τ^0 equals n. Thus after adding at most n(n-1)/2 in-fill tetrahedra we arrive at an upper track τ^k without sinks.

5.19. Complexity and channelisation. Our aim is to build a continental exhaustion for the universal cover of a veering triangulation. Given a continent C and a tetrahedron t, we must enlarge C to include t. For this we wish to use Lemma 4.23. However this only permits us to add tetrahedra in certain locations; by Lemma 4.13 these are found by following rivers downstream to (coastal) sinks. Note that Theorem 3.9 shows that in the absence of the veering hypothesis, this procedure may never arrive at t.

To show that the veering hypothesis suffices, we require two more subtle definitions to control the rivers that appear in the argument.

Suppose that R is an upper river. We orient R in the direction of the flows. Let e_i be the i^{th} fall, counting from the source. We define h_i to be the *height* of the fall e_i ; that is, h_i is the degree of e_i in $\tilde{\mathcal{V}}$ minus the degree of e_i below the river R. Recall that $\ell(R)$, the length of R, is the number of triangles in R.

Definition 5.20. The *complexity* of a river R is the list

$$c(R) = (\ell(R), h_1, h_2, \dots, h_{\ell-1})$$

We order complexities lexicographically.

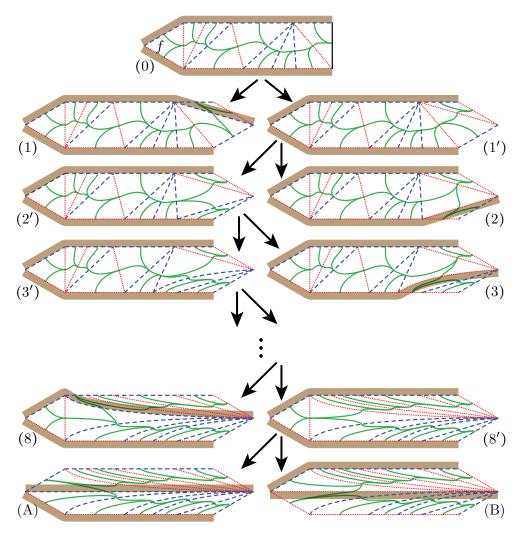


FIGURE 5.21. Some possible steps in a channelisation process. The figures $(0), (1), \ldots, (8), (A)$, and (B) all show rivers: (0) is the initial river and the others arise from landfilling. The figures $(1'), (2'), \ldots, (8')$ are forked rivers. The primed indices count the total number of triangles in the two distributaries after the sink. The riverbanks are shaded brown. We place a subfigure on the left or right according to the colour of the upper edge of the most recently added tetrahedron.

Definition 5.22. Suppose C is a convex continent; thus all rivers in ∂C flow to the coast. Suppose that f is a face of the upper landscape of C. Let R be the maximal river with f as its source. Let f' be the last triangle of R and let e' be the mouth of R. See Figure 5.21(0) for one possible example. Let t' be the tetrahedron above f'. Note that e' is the lower edge of t'.

We now landfill t' onto C. By Lemma 5.16, the union $C \cup t'$ is again a continent, with no new sinks in its lower boundary. We now appeal to Lemma 5.18: after in-filling the top of $C \cup t'$ a finite number of times we obtain a convex continent C'. We say that C' is the *channelisation* of (C, f). We make similar definitions below C.

In general, a single channelisation process will not cover the face f. The heart of the proof of Proposition 5.4 is in showing that a finite number of channelisations suffices to cover f.

Proof of Proposition 5.4. We must build a continental exhaustion. We begin by choosing an enumeration $(t_m)_{m\in\mathbb{N}}$ of the tetrahedra of $\widetilde{\mathcal{V}}$. Our first continent is $C_0 = t_0$; note that C_0 is convex. Now suppose that we have obtained a convex continent C_n . Let $t_{m(n)}$ be the smallest tetrahedron in our enumeration which is not contained in C_n and which meets C_n along a face f. It will suffice to find a convex continent C_{n+1} containing C_n and $t_{m(n)}$. (For suppose that t' is any tetrahedron. Let $(t_{p(k)})_{k=0}^K$ be a sequence of tetrahedra so that $t_{p(0)} = t_0$, so that $t_{p(K)} = t'$, and the tetrahedra $t_{p(k)}$ and $t_{p(k+1)}$ share a face. Induction proves that $t_{p(k)}$ belongs to $C_{p(k)}$.)

Breaking the symmetry of the situation, we assume that $t_{m(n)}$ is above C_n . Thus f is a face of the upper landscape of C_n . Set $C_n^0 = C_n$. Suppose that we have constructed C_n^k , convex. If $t_{m(n)}$ is contained in C_n^k then we set $C_{n+1} = C_n^k$ and we are done. If not, then f is still a face of the upper landscape of C_n^k . Then we define C_n^{k+1} to be the result of channelising the pair (C_n^k, f) . Note that C_n^{k+1} is again convex. Let R^k be the maximal river in the upper landscape of C_n^k with f as its source.

Lemma 5.23. Suppose that f is a face of the upper landscapes of both C_n^k and C_n^{k+1} . Then $c(R^{k+1})$ is strictly smaller than $c(R^k)$.

Note that Lemma 5.23 completes the proof of Proposition 5.4; since complexities are well-ordered, eventually f is not a face of some upper landscape. At that stage $t_{m(n)}$ is contained in the continent, as desired.

Before giving the proof of Lemma 5.23 we require an expanded notion of a river. We give this in the next definition. We also give an extended example to illustrate how the proof works.

Definition 5.24. Suppose that C is a continent with upper landscape L. Let f be a face of L. We define the *forked river* R(C, f) as follows.

Let R^f be the maximal upper river in L with source f. If R^f ends at the coast then we take $R(C, f) = R^f$; in this case the forked river is simply a river. Suppose instead that R^f ends at a sink e for τ^L . Let f_0 be the triangle in $L - R^f$ adjacent to e. Let e_0 and e_1 be the edges of $f_0 - e$. Let R^{e_0} and R^{e_1} be the maximal rivers starting at e_0 and e_1 , respectively, and flowing away from f_0 . These are the *distributaries* flowing from f_0 ; they may contain zero triangles. Finally, the desired forked river is the landscape

$$R(C, f) = R^f \cup f_0 \cup R^{e_0} \cup R^{e_1}$$

If R^{e_i} contains no triangles then we take the mouth of R^{e_i} to be e_i .

Suppose that R is a forked river. The *length* of R, denoted $\ell(R)$, is the number of triangles it contains. If R contains a sink, then we say that the *mouths* of R are the mouths of its distributaries. The *riverbank* edges of R are the boundary edges of R other than the mouth(s).

For examples of forked rivers, with distributaries of various sizes (including zero), see subfigures (1'), (2'), (3'), and (8') of Figure 5.21.

Example 5.25. We now discuss channelisation, illustrated in Figure 5.21, in more detail. Subfigure 5.21(0) shows a possible river R^k , with source face f. Suppose that t' is the coastal landfill tetrahedron. Note that attaching t' fills the mouth of R^k and adds one new cusp and two new coastal edges. After the landfill there are two possibilities according to the colour, blue or red, of the top edge of t'. These are shown immediately below (0) on the left and right in subfigures (1) and (1'), respectively.

In (1) we see a river \mathbb{R}^{k+1} . This is isomorphic (as a landscape) to \mathbb{R}^k ; however the last fall of \mathbb{R}^{k+1} is less high. Thus, following Definition 5.20, we have $c(\mathbb{R}^{k+1}) < c(\mathbb{R}^k)$. In the remainder of the $(k+1)^{\text{st}}$ channelisation procedure we in-fill all sinks on the top of $\mathbb{C}_n^k \cup t'$. There are none in \mathbb{R}^{k+1} . There are none outside of the subfigure (1) because \mathbb{C}_n^k was convex. Thus the only possible in-fill is at the track-cusp pointing out of the top of the subfigure (1). This may lead to further sinks, which we in-fill in their turn. However, these in-fills do not alter \mathbb{R}^{k+1} because the only place to fill \mathbb{R}^{k+1} is at the coast.

In (1') we have a forked river R_1^k as in Definition 5.24. Note that R_1^k has one more coastal edge than the original river R^k but has the same riverbanks. Thus the only in-fill on the top (or bottom) of the current continent is the unique sink in R_1^k . In (1') the distributary on the left riverbank has length one while the distributary to the right has length zero.

When we in-fill the sink of R_1^k , there are two possibilities, shown in (2') and (2), as the top edge of the landfill tetrahedron is blue or red. In example (2) we obtain a river R^{k+1} which has been routed along the distributary (to the left) in R_1^k . Again we claim that $c(R^{k+1}) < c(R^k)$. Firstly, in-fills disjoint from R^{k+1} do not alter it. Also, while R^k and R^{k+1} have the same length, the height of the second-to-last fall of R^{k+1} is smaller than that of R^k . Since we do not control the change in height of the last fall, our complexity is necessarily lexicographic.

In example (2') we obtain a forked river R_2^k . Note that the sink is further upstream while the total length of the distributaries has increased by one. Again the only in-fill on the boundary of the continent is the sink of R_2^k . At that point we will either obtain (3), a river with lower complexity, or (3'), a forked river where the sink has moved upstream and one of the distributaries is one triangle larger.

Continuing in this way, if we do not make a river, then eventually the two distributaries contain all of the riverbank edges. This is shown in the forked river of subfigure (8'). Here the sink has reached the source and again there is a unique in-fill. Depending on the colour of the upper edge of this in-fill, we arrive at one of the two rivers shown in subfigures (A) or (B). In this case our continent now contains t. The channelisation process may continue beyond (A) or (B), but by Lemma 5.18 it eventually terminates and gives a convex continent. \diamond

We now consider the general case.

Proof of Lemma 5.23. Recall that f is the upper face of $C_n^0 = C_n$ which we must layer onto. Recall that C_n^{k+1} is the result of channelisation of the pair (C_n^k, f) . By hypothesis, the face f is contained in the upper landscapes of both C_n^k and C_n^{k+1} . Thus R^k and R^{k+1} are both defined.

Set $C_{n,0}^k = C_n^k$ and let $C_{n,i}^k$ be the continent obtained after attaching the first *i* landfills of this $(k+1)^{\text{st}}$ channelisation. Only the first landfill is coastal; the rest are in-fill. We define R_i^k to be the forked river for the pair $(C_{n,i}^k, f)$.

Claim 5.26.

- (1) The mouth(s) of R_i^k are coastal edges.
- (2) Suppose that R_i^k contains a sink. Then $\ell(R_i^k) = \ell(R^k) + 1$. Also, the riverbanks of R_i^k are the same as those of R^k . Also, $R^k \cap R_i^k$ is the sub-river of R^k with source f that ends at the sink of R_i^k .
- (3) Suppose i > 0 and R_i^k does not contain a sink. Then $\ell(R_i^k) \leq \ell(R^k)$.

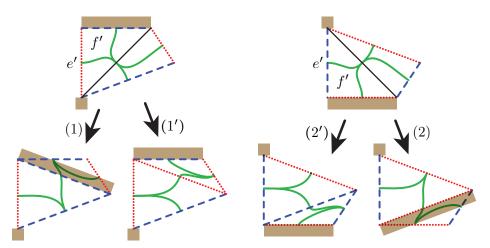
Claim 5.26 proves Lemma 5.23, as follows. By (3) the length of \mathbb{R}^{k+1} is no greater than that of \mathbb{R}^k . If it is shorter we are done; if it is the same length then by (2) the in-fill giving \mathbb{R}^{k+1} has reduced the height of one fall without altering the heights further upstream.

42 STEVEN FRANKEL, SAUL SCHLEIMER, AND HENRY SEGERMAN

Proof of Claim 5.26. If i = 0 then we only need check (1) for $R_0^k = R^k$. This holds because C_n^k is convex. We now induct on i, starting with the base case of i = 1.

So suppose that i = 1. Let f' be the coastal triangle of R_0^k . Let t' be the tetrahedron immediately above f'. Thus $C_{n,1}^k = C_{n,0}^k \cup t'$. If f' = f then f is not a face of the upper landscape of C_n^{k+1} , contrary to hypothesis. Thus $f' \neq f$. Thus there is an edge e' of f' that is neither on the riverbank nor on the coast. There are four cases to check as the riverbank edge of f' is either blue or red and as the upper edge of t' is either blue or red. These are very similar to the general case discussed immediately below, so we omit them. (See Figure 5.27, but delete the triangle attached to f' in the first row of figures.)

Suppose now that i > 1. If R_i^k contains no sink then $R^{k+1} = R_{i+1}^k = R_i^k$ and there is nothing to prove. Suppose instead that R_i^k contains a sink. We define f' to be the triangle of R_i^k immediately before the sink. Let t' be the tetrahedron immediately above f'. As before, if f' = f then fdoes not appear in the upper landscape of the next continent, contrary to hypothesis. So $f' \neq f$. Let e' be the edge of f' that is neither on the riverbank nor equal to the sink. There are again four possibilities according to the colours of the riverbank edge of f' and the upper edge of t'. See Figure 5.27.



(A) Landfilling along the blue river bank. (B) Landfilling along the red river bank.

FIGURE 5.27. The two possible results of attaching t' to f', depending on the colour of its uppermost edge. The river bank is shown shaded in brown. The sink, covered by the landfill tetrahedron, can be of either colour. Since the results are the same in each case, we here colour that edge black. Suppose that f' has an edge on the blue riverbank and the upper edge of t' is blue. Then, as shown in Figure 5.27A(1), after attaching t' we have that R_{i+1}^k is a river. We deduce that the mouth of R_{i+1}^k is the mouth of the distributary meeting the red riverbank of R_i^k , which is coastal by induction. This proves (1) in this case. Since R_{i+1}^k is a river, (2) holds vacuously. Note that exactly one of the two upper faces of t' are contained in R_{i+1}^k . Thus R_{i+1}^k is one triangle smaller than R_i^k . Applying (2) to R_i^k we deduce that $\ell(R_{i+1}^k) \leq \ell(R^k)$. This proves (3) in this case.

Suppose that f' has an edge on the blue riverbank and the upper edge of t' is red. Then, as shown in Figure 5.27A(1), after attaching t' we have that R_{i+1}^k is again a forked river. Both lower faces of t'belonged to R_i^k and both upper faces of t' belong to R_{i+1}^k . Thus these forked rivers have the same number of triangles. Likewise they have the same boundaries, and so have the same riverbanks and mouths. The distributary meeting the blue riverbank has grown by one triangle and the sink of R_{i+1}^k is one triangle further upstream. This proves the induction hypotheses in this case.

The remaining two cases (where f' has a red riverbank edge) are the same, switching sides and colours correctly.

This completes the proof of Claim 5.26.]

This completes the proof of Lemma 5.23.	
This completes the proof of Proposition 5.4.	

5.28. No parallel edges. With Corollary 5.5 in hand we may now give a few global constraints on the combinatorics of veering triangulations.

Lemma 5.29. Suppose that M is a three-manifold equipped with a veering triangulation \mathcal{V} . Then any pair of cusps of $\widetilde{\mathcal{V}}$ are connected by at most one edge.

Unlike Theorem 2.14, the assumption of tautness alone does not suffice to prove Lemma 5.29.

Proof of Lemma 5.29. Fix cusps c and d of $\Delta_{\mathcal{V}}$. Suppose that e is an edge of $\widetilde{\mathcal{V}}$ connecting them. Corollary 5.5 gives a layering $\mathcal{K} = (K_i)$ of $\widetilde{\mathcal{V}}$. Let τ^i and τ_i be the upper and lower tracks, respectively, of K_i . For all i we define $P_i \subset K_i$ as follows. If there is an edge e_i in K_i connecting c to d then $P_i = e_i$. If there is no such edge we apply Lemma 4.6 and let P_i be the strip of triangles connecting c and d.

Let t be the tetrahedron immediately below e. Let K_p be the lowest layer of \mathcal{K} containing the upper faces of t. We deduce that τ^p has a small switch at e. Recall that, as shown in Figure 5.9A, the track τ^{i-1} is obtained from τ^i by folding at exactly one small switch. Inducting downwards, we have that for all i < p

- P_i is a strip of at least two triangles,
- the track-cusps of τ^{P_i} , in the first and last triangles of P_i , point away from c and d, respectively, and
- these track-cusps are connected by a train interval in τ^{P_i} .

Thus there is no edge connecting c and d below K_p .

Now suppose that t' is the tetrahedron immediately above e. Let K_q be the highest layer of \mathcal{K} containing the lower faces of t'. We now repeat the previous argument replacing K_p by K_q and upper train tracks with lower.

We deduce that, for i < p and for i > q, the layer K_i does not have an edge connecting c and d. Thus $p \le q$. From Lemma 5.14 we deduce that p is in fact strictly less than q. Finally note that e lies in K_j if $p \le j \le q$. This is because e can only be removed from K_j by flipping across t or t'. Since K_j is a copy of the Farey tessellation (Lemma 4.6) it contains no bigons. That is, e is the only edge in K_j connecting c to d.

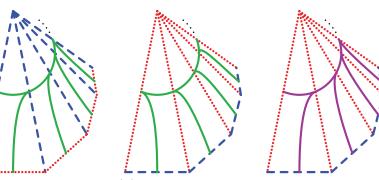
Remark 5.30. When the triangulation \mathcal{V} is finite there is an alternative argument using strict angle structures [28, 17] and combinatorial area [29, Theorem 6.1].

5.31. Train routes wiggle. We next control the train rays of the upper and lower tracks, in the presence of a veering triangulation.

Definition 5.32. Suppose that K is a layer of a layering. Fix an orientation on \widetilde{M} and a transverse orientation on \widetilde{B} . This induces an orientation on K. A train ray in τ^{K} travels through the triangles of K, entering through one edge of each triangle and exiting through the edge either to the left or the right. We refer to the former as a *left turn* and the latter as a *right turn*.

Lemma 5.33. Suppose that K is a layer of a layering and ρ is a train ray in the upper track τ^{K} on K. Then ρ turns both left and right infinitely often. The same is true for a train ray in the lower track τ_{K} .

Proof. Suppose, for a contradiction, that ρ is a train ray carried by τ^K that turns left forever. Consulting Figure 5.7, we see that ρ can cross a face of K and travel from a blue edge to a blue edge, from a blue edge to a red edge, or from a red edge to a red edge, but that it can never travel from a red edge to a blue edge. Replacing ρ by a sub-ray, we may assume that either ρ crosses only blue edges or ρ crosses only red edges. Let $P \subset K$ be the union of triangles that ρ passes through. The two possibilities are shown in Figure 5.34.



(A) An upper train track that carries a left-turning ray that crosses only blue edges.

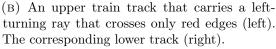


FIGURE 5.34

Suppose that we are in the first case, shown in Figure 5.34A. There are no sinks of τ^P in K meeting any edge (interior or boundary) of P. Thus it is impossible to layer a tetrahedron onto any triangle of P. Therefore K is not a layer of a layering, a contradiction.

Suppose that we are in the second case, shown in Figure 5.34B. Here we instead consider the lower train track τ_P . We conclude that it is impossible to layer a tetrahedron onto the bottom of P, and again we reach a contradiction.

Similar arguments apply to train rays in τ^K that turn right forever, and train rays in τ_K that turn in either direction forever.

6. BRANCHED SURFACES AND BRANCH LINES

Here, following ideas of Agol, given M, an oriented three-manifold equipped with a transverse veering triangulation \mathcal{V} , we construct the upper and lower branched surfaces $B^{\mathcal{V}}$ and $B_{\mathcal{V}}$. Their branch loci play an important role in Section 8.

6.1. Branched surfaces. Again, see [7, Section 6.3] for a reference on branched surfaces.

We construct the upper branched surface $B^{\mathcal{V}}$ in two stages. First, fix a tetrahedron t in $\widetilde{\mathcal{V}}$. Let L be the two-triangle landscape above t and L' the two-triangle landscape below. Note that τ^L , the upper track for L, is obtained from the upper track for L' by doing a single split. If we perform this split continuously then it sweeps out a two-complex B^t , shown in Figure 6.2A.

46 STEVEN FRANKEL, SAUL SCHLEIMER, AND HENRY SEGERMAN

The two-complex B^t is not quite a branched surface; at the unique vertex the two one-cells are tangent rather than transverse. We abuse terminology and nonetheless call B^t the *upper* branched surface, in t, in *normal position*. We use this terminology because the sectors of B^t are three *normal disks*: two triangles and a quadrilateral. The track-cusps sweep along the two branch components of B^t ; each branch interval is a normal arc in a lower face of t. The three sectors and two branch intervals meet at the midpoint of the bottom edge of t; this is the unique vertex of B^t . Again, see Figure 6.2A.

We now remedy the failure of B^t to be a branched surface. We fold B^t in a small regular neighbourhood of its branch intervals. We call the result the *dual position* of B^t because, after folding, B^t is isotopic to the dual two-skeleton for t. See Figure 6.2B; note how the branch locus is no longer contained in the lower faces of t.

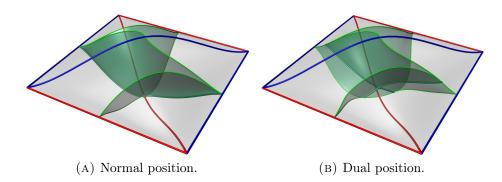


FIGURE 6.2. Two positions of the upper branched surface in a tetrahedron.

We now push B^t down to M. We define $B^{\mathcal{V}} \subset M$, the *upper branched* surface in normal position or in dual position, to be the union $\bigcup_{t \in \mathcal{V}} B^t$ where the latter are also in normal or dual position.

Remark 6.3. We justify giving a single name, B^{ν} , to the two positions with the following claim: the normal and dual positions of B^{ν} are isotopic in M. To see this, start with B^{ν} in normal position. Now isotope B^{ν} slightly upwards. This makes the branch locus transverse to $B(\nu)$. We may then isotope a bit further, to make the branch locus self-transverse. The result is B^{ν} in dual position. Again, see Figure 6.2B. \diamond

We will almost always draw B^{ν} in normal position. We define B_{ν} similarly, in both its normal and dual position, by using the lower tracks τ_L and $\tau_{L'}$ to build B_t , and so on.

Remark 6.4. The branched surfaces B^{ν} and B_{ν} (in dual position) are both isotopic to the dual two-skeleton of \mathcal{V} . It follows that B^{ν} is isotopic to B_{ν} . Again, see Figure 6.2B.

6.5. **Branch lines.** The branched surface $B^{\mathcal{V}} \subset M$ cuts M into a disjoint union of upper cusp neighbourhoods. Each of these is homeomorphic to a torus (or annulus, or plane) crossed with a ray. Suppose that \check{c} is a cusp of \mathcal{V} and \check{N} is the corresponding upper cusp neighbourhood. We will abuse notation slightly and identify \check{N} with its closure in the induced path metric; this makes \check{N} homeomorphic to a torus (or annulus, or plane) cross an interval. The inner boundary of \check{N} receives a piecewise smooth structure from $B^{\mathcal{V}}$. The locus of non-smooth points in $\partial \check{N}$ is the union of upper branch loops (or lines) for \check{N} . We orient the upper branch loops (or lines) so that, with $B^{\mathcal{V}}$ in dual position, the orientation on an upper branch loop (or line) agrees with the transverse orientation on $B(\mathcal{V})$.

Suppose that \check{S} is an upper branch loop (or line) in \check{N} . Let c be an elevation of \check{c} to $\widetilde{\mathcal{V}}$. Let N^c be the corresponding elevation of \check{N} . Let $S \subset N^c$ be an elevation of \check{S} . We call S an upper branch line.

Lemma 6.6. Branch lines are in fact lines – not intervals, rays, or loops.

Proof. With notation as immediately above: \check{S} cannot be an interval or a ray as it has no boundary. Thus \check{S} is either a loop or a line. Consulting Figure 6.2A we find that we may orient \check{S} to everywhere agree with the given co-orientation.

There are now two cases as \check{S} is a loop or a line. If it is a line then S is as well and we are done. If it is a loop then it is *vertical* in sense of [53, Definition 2.2]. Applying [53, Theorem 3.2] we find that \check{S} is essential in $\pi_1(M)$.

Definition 6.7. We say two upper branch lines S and T in N^c are *adjacent* if they are not separated by a third branch line in N^c .

We now show that Figures 6.8 and 6.9 give an accurate depiction of an upper cusp neighbourhood.

Lemma 6.10. Suppose that c is a cusp of $\widetilde{\mathcal{V}}$. Let (S_i) be the branch lines on the boundary of $N = N^c$. Fix K a layer of some layering \mathcal{K} of $\widetilde{\mathcal{V}}$.

- (1) For each i, there is a unique track-cusp s_i of S_i meeting K.
- (2) The upper branch lines in N, equipped with the adjacency relation, are indexed by \mathbb{Z} .




FIGURE 6.8. The boundary of an upper cusp neighbourhood N^c : the component of $\widetilde{M} - \widetilde{B}^{\mathcal{V}}$ containing the cusp c. The black lines represent the branch lines in N^c .

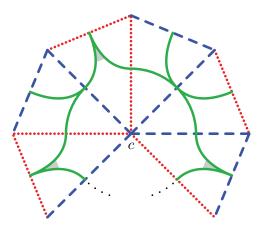


FIGURE 6.9. The strip of triangles K(c) in the layer K meeting the cusp c. The complementary component of the train track $\tau^{K(c)}$ meeting c is the intersection of N^c and K. The track-cusps in the interior of N^c are shaded grey.

- (3) The intersection $N \cap K$ is contained in the faces of K incident to c. The track-cusp s_i points away from c, in the face that contains s_i and meets c.
- (4) The strip in ∂N cobounded by S_i and S_{i+1} meets K in a train interval running from s_i to s_{i+1} .
- (5) The cusp neighbourhood N is homeomorphic to $(N \cap K) \times \mathbb{R}$.

Proof. Let s and s' be adjacent track-cusps of S_i , with s' below s. Let f and f' be the faces of \tilde{B} that contain s and s' respectively.

Let L be the lowest layer of \mathcal{K} containing f; let L' be the highest layer that contains f'. Thus L and L' are consecutive layers and there is a single tetrahedron, t, between them. Consulting Figure 6.2A, we see that f is an upper face of t while f' is a lower face. Suppose for a contradiction that f and f' are contained in a single layer L''. Let P'' be the strip of triangles in L'' starting at f and ending at f'. Thus P'' meets all four cusps of t. The circular order $\mathcal{O}_{\mathcal{V}}$ is compatible (Definition 2.19). Thus P'' must be either the upper landscape of t or the lower. In either case we reach a contradiction.

Thus s is not contained in L' and s' is not contained in L. A similar argument, below f, proves that any layer containing f meets S_i exactly at s. Thus (1) now follows by induction on the number of layers between L and K.

By (1), every branch line S_i in the boundary of N meets K in a track-cusp s_i . Let K(c) be the strip of triangles in the layer K meeting the cusp c. Thus $N \cap K$ is contained in K(c). Thus all of the s_i lie in K(c). By Lemma 5.33, the s_i exit both ends of K(c), giving (2) and (3).

The strip in ∂N cobounded by S_i and S_{i+1} meets K transversely within τ^K . The endpoints are the switches contained in s_i and s_{i+1} , giving (4). See Figure 6.9.

Suppose that K' is the layer of \mathcal{K} immediately above K. Move K and K' slightly apart, keeping both carried by the branched surface \tilde{B} . Let t be the tetrahedron between K and K'. If $t \cap N$ is empty then K and K' cobound a product region $P \cong (N \cap K) \times [0, 1]$. The product P is in turn carried by \tilde{B} . Suppose instead that $t \cap N$ is non-empty. Away from t the layers again cobound a product region P_0 . Let Q_t be a small closed neighbourhood of t. Inside of $Q_t \cap N$ the layers K and K' cobound a small neighbourhood P_t of $t \cap N$. Consulting Figure 6.2A we see that P_t is again a product region. We form $P = P_0 \cup P_t$. Again $P \cong (N \cap K) \times [0, 1]$ and we have proven (5). See Figure 6.8.

Remark 6.11. Lemma 6.10(2) is a version of [17, Observation 2.3] in our context. When M is compact, the branch loops in M equip every component of ∂M with a branch slope. Similar slopes are called the *ladderpole slopes* in [17, Observation 2.4]. We give more details in Section A.2.

More generally, the branch loops are similar to the *parabolic locus* of *pared manifolds* [41, Definition 4.8], the *degeneracy slopes* of [20, page 62], and the *maw loops* of [42, page 27]. \diamond

Corollary 6.12. Suppose that S is an upper branch line of $\widetilde{B}^{\mathcal{V}}$ in $\widetilde{\mathcal{V}}$. Then every subray of S meets the lower faces of some toggle tetrahedron. In particular every subray of S meets both red and blue edges. A similar statement holds for the lower branch lines of $\widetilde{B}_{\mathcal{V}}$.

Proof. Let $R \subset S$ be an ascending subray. Lemma 6.10(1) tells us that R passes through an infinite sequence $(s_i)_{i \in \mathbb{N}}$ of track-cusps. Let f_i be the face containing s_i . Let t_i be the tetrahedron immediately above f_i . Suppose, for a contradiction, that t_i is always a fan tetrahedron. It follows that all of the t_i are same colour and attached to a single edge of the opposite colour. See Figure 5.9. But this contradicts the finiteness of edge degrees.

A similar argument applies when R is a descending ray, or is contained in a lower branch line.

6.13. Sectors. We now consider the various ways the normal quadrilaterals and triangles of B^{ν} can meet. See Figure 5.9A. Recall that ν endows the faces and edges of $B(\nu)$ with a co-orientation.

Remark 6.14. Suppose that D is a sector of $B^{\mathcal{V}}$ (in normal position). Then D is a disk which

- contains exactly one normal quadrilateral,
- contains two (possibly empty) collections of normal triangles above the normal quadrilateral (to its left and right),
- has exactly one *upper (lower) vertex* where the co-orientation points out of (into) *D*, at the top (bottom) of the normal quadrilateral,
- has two cusp vertices where ∂D has a cusp with respect to the co-orientation, and
- has one under-side vertex where the co-orientation points into D, at the bottom of each normal triangle.

See Figure 6.16 for a fairly generic example of a sector of B^{ν} .

We refer to [7, Definitions 6.9 and 6.14, page 215] for the definitions of *surface laminations* in three-manifolds, their *leaves*, *essential laminations*, and how branched surfaces *carry* laminations.

Remark 6.15. When \mathcal{V} is a finite veering triangulation, the upper and lower branched surfaces are *laminar* in the sense of Tao Li [38, Definition 1.4]. Thus they carry essential laminations. However more is true. Since \mathcal{V} is veering, there is a canonical pair of laminations $\Sigma^{\mathcal{V}}$ and $\Sigma_{\mathcal{V}}$ carried by $B^{\mathcal{V}}$ and $B_{\mathcal{V}}$ respectively. Furthermore, $\Sigma^{\mathcal{V}}$ and $\Sigma_{\mathcal{V}}$ are the *only* laminations carried by $B^{\mathcal{V}}$ and $B_{\mathcal{V}}$, up to Denjoy operations. See Sections 8.25 and 8.28. When \mathcal{V} is not finite, we still have canonical laminations $\Sigma^{\mathcal{V}}$ and $\Sigma_{\mathcal{V}}$. These are needed in order to complete our programme of classifying pseudo-Anosov flows (without perfect fits).

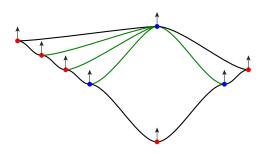


FIGURE 6.16. Any sector of $B^{\mathcal{V}}$ (in normal position) contains exactly one normal quadrilateral and some (perhaps zero) normal triangles. The boundary of the sector is drawn in black, while internal boundaries between normal disks are drawn in green.

Any leaf of any lamination carried by B^{ν} inherits a decomposition into sectors. We have drawn a small portion of one such leaf in Figure 6.17. It is carried by the upper branched surface for the veering triangulation of the figure-eight knot complement, given in Figure 3.3.

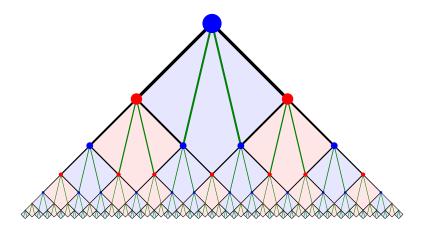


FIGURE 6.17. The decomposition of a leaf into sectors, and then into normal disks. Here we draw the normal disks in a polygonal style, without the smoothing coming from $B(\mathcal{V})$. This leaf is carried by the upper branched surface for the veering triangulation of the figure-eight knot complement given in Figure 3.3. There are two kinds of sector, here coloured light blue and light red according to the colour of the dual edge, as in Remark 6.4.

7. The veering circle

In this section we build the *veering circle* $S^1(\mathcal{V})$. Here is the desired statement.

Theorem 7.1. Suppose that M is an oriented three-manifold equipped with a transverse veering triangulation \mathcal{V} . Then the order completion of $(\Delta_{\mathcal{V}}, \mathcal{O}_{\mathcal{V}})$ is a circle $S^1(\mathcal{V})$ with the following properties.

- (1) The action of $\pi_1(M)$ on $\Delta_{\mathcal{V}}$ extends to give a continuous, faithful, orientation-preserving action on $S^1(\mathcal{V})$.
- (2) If \mathcal{V} is finite then all orbits are dense.

7.2. Arcs at infinity. We introduce several pieces of notation.

Definition 7.3. Suppose that M is a three-manifold equipped with a transverse veering triangulation \mathcal{V} . Suppose that a and b are cusps in $\Delta_{\mathcal{V}}$. Define

$$[a,b]^{\mathfrak{I}}_{\Delta} = \{c \in \Delta_{\mathcal{V}} \mid \mathcal{O}_{\mathcal{V}}(a,c,b) \ge 0\}$$

This is the arc in $\Delta_{\mathcal{V}}$ that is anticlockwise of a and clockwise of b.

Now fix an edge e of $\tilde{\mathcal{V}}$. Orient e by ordering the cusps c and c' at the ends of e. This, together with the transverse taut structure on $\tilde{\mathcal{V}}$ determines a co-orientation of e using the right-hand rule. We set $\Delta(e) = [c', c]_{\Delta}^{5}$. Note that e and $\Delta(e)$ have the same endpoints. The co-orientation on e points towards the arc $\Delta(e)$. See Figure 7.4.

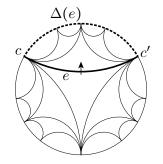


FIGURE 7.4. The arc $\Delta(e)$ (drawn dashed) in $\Delta_{\mathcal{V}}$ corresponding to a cooriented edge *e*. In Section 7.8, we take the order completion of $\Delta_{\mathcal{V}}$ to obtain $S^1(\mathcal{V})$. The closure of $\Delta(e)$ is the arc $A(e) \subset S^1(\mathcal{V})$.

Suppose that K is a layer of a layering of $\tilde{\mathcal{V}}$. The edges in K make it into a copy of the Farey tessellation (Lemma 4.6). The dual graph is an infinite trivalent tree T.

Lemma 7.5. Suppose that ρ is a ray in T. Let (e_n) be the edges crossed by ρ . Then ρ turns left and right infinitely often if and only if the nested intersection $\cap \Delta(e_n)$ is empty.

Proof. Suppose that ρ turns left and right infinitely often. Suppose that c is a cusp of $\widetilde{\mathcal{V}}$. Let H be the line in T adjacent to c. Thus no sub-ray of ρ is contained in H.

Let $e_m \in (e_n)$ be the edge which has, among all edges of (e_n) closest to H, the largest index. Thus, either e_m is the last edge (that ρ crosses) that meets c, or e_m is the second edge (that ρ crosses) of a Farey triangle, the third edge of which separates ρ from c. In either case, c is not in the arc $\Delta(e_{m+1})$.

On the other hand, suppose that ρ turns right only finitely many times. Thus there is a cusp c so that infinitely many of the e_n meet c. Note that ρ turns left through all such e_n . Appealing to the combinatorics of the Farey tessellation, we deduce that $\bigcap \Delta(e_n) = \{c\}$. \Box

Suppose that ρ is a train ray in the upper track τ^{K} . Let $(e_{n})_{n \in \mathbb{N}}$ be the sequence of co-oriented edges crossed by ρ ; here the co-orientation of e_{n} agrees with the orientation of ρ . Note that the arc $\Delta(e_{n+1})$ is contained in, and shares exactly one endpoint with, the arc $\Delta(e_{n})$.

Corollary 7.6. Let (e_n) be the edges crossed by the train ray ρ . Then the nested intersection $\bigcap \Delta(e_n)$ is empty.

Proof. This follows from Lemmas 5.33 and 7.5. \Box

Suppose that S is an upper branch line. Let $(s_n)_{n\in\mathbb{Z}}$ be the trackcusps of S, where s_{n+1} is the track-cusp immediately above s_n . Let e_n be the edge meeting s_n . We co-orient e_n away from s_n . Note that $\Delta(e_{n+1})$ is contained in, and shares exactly one endpoint with, $\Delta(e_n)$. See Figure 5.9A for examples.

Lemma 7.7. Let (e_n) be the edges crossed by the branch line S. Then the nested intersection $\cap \Delta(e_n)$ is empty.

The proof of Lemma 7.7 is more difficult than that of Corollary 7.6. This is because a branch line, unlike a train ray, is never contained in a single layer of a layering, by Lemma 6.10(1).

Proof of Lemma 7.7. Fix a cusp c of $\tilde{\mathcal{V}}$. By Proposition 5.4 there is a continent C which meets both S and c. By Lemma 5.18 we can assume that C is convex. We define a sequence of convex continents (C_n) as follows.

Let $C_0 = C$. Let L_n be the upper landscape of C_n , let s_n be the track-cusp of L_n meeting S, and let $f_n \subset L_n$ be the face containing s_n . Note that the edge of f_n meeting s_n is one of the edges associated to S. Choosing indices correctly, we arrange that e_n (the edge crossed by S, defined above) lies in f_n . Note that e_n is co-oriented away from f_n .

54 STEVEN FRANKEL, SAUL SCHLEIMER, AND HENRY SEGERMAN

Let τ^n be the upper track for L_n and let $R_n \,\subset L_n$ be the maximal river with f_n as its source. Since C_n is convex, the mouth, e'_n say, of R_n is coastal. We co-orient e'_n away from C_n . Let c_n and d_n be the cusps at the endpoints of e'_n meeting the left and right riverbanks of R_n , respectively. To obtain C_{n+1} we channelise repeatedly until the face f_n is covered; by Lemma 5.23 this process terminates.

The proof of the following claim is omitted; it is similar to the analysis of forked rivers in Lemma 5.23. See Figure 5.21.

Claim. For all n, the interval $\Delta(e'_{n+1})$ is strictly contained in $\Delta(e'_n)$. For all n > 0, the interval $\Delta(e_n)$ shares an endpoint with $\Delta(e'_n)$. This shared endpoint is c_n or d_n as the edge e_n is blue or red.

By Corollary 6.12, both colours appear amongst the edges (e_n) . Thus, repeated channelisation eventually removes the original cusp c from $\bigcap \Delta(e_n)$.

7.8. Completing the cusps. Suppose that Δ is a countable set and \mathcal{O} is a dense circular order in the sense of Definition 2.4. The *order completion* of the pair (Δ, \mathcal{O}) is homeomorphic to S^1 . See [59, Proposition 2.1.7] or [7, Theorem 2.47].

Definition 7.9. Suppose that M is a three-manifold equipped with a transverse veering triangulation \mathcal{V} . Note that $\Delta_{\mathcal{V}}$, the set of cusps of \widetilde{M} , is countable. Let $\mathcal{O}_{\mathcal{V}}$ be the dense circular order given by Theorem 5.3. Thus the order completion of $(\Delta_M, \mathcal{O}_{\mathcal{V}})$ is a circle $S^1(\mathcal{V})$; we call this the *veering circle*.

Definition 7.10. For $x, y \in S^1(\mathcal{V})$ we define $[x, y]^{\mathsf{T}}$ to be the arc of $S^1(\mathcal{V})$ anticlockwise of x and clockwise of y.

Note that if x and y are cusps then this arc is the closure of $[x, y]^{\flat}_{\Delta}$. Similarly, we define $A(e) \subset S^1(\mathcal{V})$ to be the closure of $\Delta(e)$. See Figure 7.4.

We have the following consequence of Corollary 7.6 and Lemma 7.7.

Corollary 7.11. Suppose that (e_n) is the sequence of edges of $\widetilde{\mathcal{V}}$ crossed by either an (upper or lower) train ray ρ or an (upper or lower) branch line S. Then the intersection $\cap A(e_n)$ is a single non-cusp point of $S^1(\mathcal{V})$.

We call this point the *endpoint at infinity* and it is denoted by $\partial \rho$ or ∂S , respectively. An oriented train line σ has two endpoints at infinity, denoted $\partial_{\pm}\sigma$.

Remark 7.12. Suppose that K is a layer of a layering of $\tilde{\mathcal{V}}$. Applying Lemma 4.6, the triangulation of K is a copy of the Farey tessellation.

Fix $x \in S^1(\mathcal{V})$. We now find a closed neighbourhood basis, about x, in $S^1(\mathcal{V})$.

- Suppose that x is not a cusp. Transversely orient all edges e, of K, towards x. By Lemma 7.5, the resulting arcs $\{A(e)\}$ give the desired basis.
- Suppose that x is a cusp. Suppose that e and e' are edges of K meeting x that are co-oriented away from each other. Now the unions $\{A(e) \cup A(e')\}$ give the desired basis.

Proof of Theorem 7.1(1). Fix $\gamma \in \pi_1(M)$. Suppose that $a, b \in \Delta_{\mathcal{V}}$ are distinct cusps. Since γ preserves the circular order on $\Delta_{\mathcal{V}}$ (by Theorem 5.3) the image of $[a, b]^{\varsigma} \cap \Delta_{\mathcal{V}}$ is $[\gamma a, \gamma b]^{\varsigma} \cap \Delta_{\mathcal{V}}$. This implies that γ is well-defined on the non-cusp points of $S^1(\mathcal{V})$. and thus sends arcs to arcs. Thus γ is continuous and orientation preserving, and so is γ^{-1} . Thus γ is a homeomorphism. Finally, the action is faithful because $S^1(\mathcal{V})$ contains $\Delta_{\mathcal{V}}$.

7.13. **Parabolics.** In this section, we assume that \mathcal{V} is finite. For the proof of Theorem 7.1(2), we must analyse the action of cusp stabilisers in $\pi_1(M)$. Suppose that \check{c} is a cusp of \mathcal{T} . Let $\check{N} \subset M$ be the upper cusp neighbourhood of \check{c} . Fix a basepoint $\check{p} \in \check{N}$. We lift to obtain a cusp $c \in \Delta_{\mathcal{V}}$ and a basepoint $p \in N = N^c$. This gives an isomorphism between $\pi_1(M)$ and the deck group of \widetilde{M} , and thus an isomorphism between the Stab(c) and $\pi_1(\check{N}) \cong \mathbb{Z}^2$. We suppress this from our notation.

Definition 7.14. Let $\beta \in \text{Stab}(c)$ be the based homotopy class whose free homotopy class contains any (thus all) oriented branch loops \check{S} in $\partial \check{N}$. In an abuse of notation we again call β the *branch slope*.

By Lemma 6.10(2) we may index the branch lines of $N = N^c$, say $(S_i)_{i \in \mathbb{Z}}$, so that S_i and S_{i+1} are adjacent on ∂N . We choose the indexing so that the S_i march anticlockwise around N as viewed from above. We have the following.

Lemma 7.15.

- (1) $S^1(\mathcal{V}) \{c\} = \bigcup_i [\partial S_i, \partial S_{i+1}]^{\mathfrak{I}}$
- (2) Suppose that $\gamma \in \text{Stab}(c)$ is not a power of the branch slope β . Then there is a non-zero integer k so that, for all i, we have $\gamma(\partial S_i) = \partial S_{i+k}$. Also, if x is any point of $S^1(\mathcal{V})$ then $\gamma^n(x)$ converges to c as n tends to infinity.

Proof. Suppose that K is a layer of a layering of $\tilde{\mathcal{V}}$. By Lemma 6.10(1) there is a unique track-cusp s_i of S_i contained in K. By Lemma 6.10(3), the track-cusp s_i meets an edge $e_i \subset K$ which we co-orient away from c.

See Figure 6.9. By Corollary 7.11 we deduce that $\partial S_i \in A(e_i)$. From Remark 7.12 and Lemma 6.10(4) we deduce that the points ∂S_i tend to c as i tends to infinity. See Figure 7.16. This proves (1).

Since γ is not a power of β , it crosses β . Suppose that there are n branch loops in $\partial \check{N}$. Let m be the algebraic intersection number between γ and β . Set k = mn. We now deduce (2) from (1).

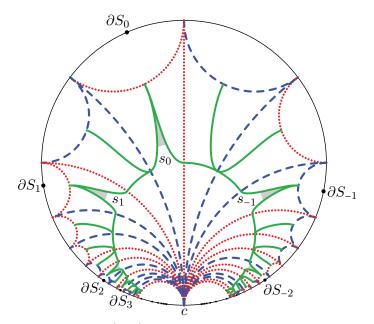


FIGURE 7.16. The points (∂S_i) converge to c as i tends to infinity. Compare with Figure 6.9.

Proof of Theorem 7.1(2). Fix any point $x \in S^1(\mathcal{V})$. Also, fix a cusp $c \in \Delta_{\mathcal{V}}$. Suppose that $\gamma \in \text{Stab}(c)$ is not a power of the branch slope. By Lemma 7.15(2) the sequence $\gamma^n(x)$ converges to c. Thus the orbit of x accumulates on $\Delta_{\mathcal{V}}$; the latter is dense in $S^1(\mathcal{V})$ by construction. \Box

8. LAMINATIONS

In this section we build the upper lamination $\Lambda^{\mathcal{V}}$ in $S^1(\mathcal{V})$. The lower lamination $\Lambda_{\mathcal{V}}$ is constructed similarly.

Theorem 8.1. Suppose that M is a three-manifold equipped with a transverse veering triangulation \mathcal{V} . Then there is a lamination $\Lambda^{\mathcal{V}}$ in $S^1(\mathcal{V})$ with the following properties.

(1) The lamination $\Lambda^{\mathcal{V}}$ is $\pi_1(M)$ -invariant.

- (2) The lamination $\Lambda^{\mathcal{V}}$ suspends to give a $\pi_1(M)$ -invariant lamination $\widetilde{\Sigma}^{\mathcal{V}}$ in \widetilde{M} ; this descends to M to give a lamination $\Sigma^{\mathcal{V}}$ which
 - (a) is carried by the upper branched surface $B^{\mathcal{V}}$,
 - (b) has only plane, annulus, and Möbius band leaves, and
 - (c) is essential.
- (3) Suppose that Σ is a lamination fully carried by $B^{\mathcal{V}}$. Then, after collapsing parallel leaves, Σ is tie-isotopic to $\Sigma^{\mathcal{V}}$.

There is also a lamination $\Lambda_{\mathcal{V}}$ with the corresponding properties with respect to $B_{\mathcal{V}}$.

We prove this in parts, giving the necessary definitions as we proceed.

8.2. Laminations in the circle. Following Thurston [57, page 187], we define \mathcal{M} to be the *Möbius band past infinity*: that is, $S^1 \times S^1$, minus the diagonal, and quotiented by the symmetry that interchanges the two factors. A *leaf at infinity* $\lambda = \lambda(a, b)$ is the point of \mathcal{M} with *endpoints* a and b.

Suppose that $\mu = \lambda(c, d)$ is another leaf. We say that λ and μ are *asymptotic* if they share an endpoint. We say that λ and μ are *linked* if

- the points a, b, c, and d are all distinct and
- the points c and d lie in different components of $S^1 \{a, b\}$.

We say that λ and μ are *unlinked* if they are not linked.

Definition 8.3. A *lamination at infinity* Λ in S^1 is a closed subset of \mathcal{M} where no pair of leaves $\lambda, \mu \in \Lambda$ are linked.

To explain the terminology, recall that S^1 is the Gromov boundary of the hyperbolic plane \mathbb{H}^2 and that \mathcal{M} parametrises the space of unoriented bi-infinite geodesics in \mathbb{H}^2 .

8.4. From cusps to train lines. Fix c a cusp, set $N = N^c$, and let S be an upper branch line of N. Suppose that s is a track-cusp of S. Suppose that f is the face of $\widetilde{\mathcal{V}}$ containing s. Note that c is a vertex of f. We define a *connecting arc* $\ell^f(c, s) \subset f$ to be

- a smooth arc in f,
- connecting c to the switch in s, and
- meeting τ^f only at that switch.

We take $\ell^f(s,c) = \ell^f(c,s)$. If K is a layer containing f, then we set $\ell^K(c,s) = \ell^f(c,s)$. See Figure 8.5.

Definition 8.6. Suppose that K is a layer of a layering. Lemma 6.10(1) implies that the upper branch line S meets K in a track-cusp, say s.

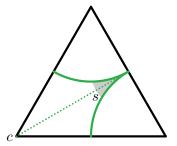


FIGURE 8.5. The connecting arc (dotted) from the cusp c to the track-cusp s.

We define $\ell^K(s, S) \subset K$, the *cusp train ray* from s to ∂S , to be a train ray carried by τ^K starting at s and with endpoint at infinity ∂S .

We define $\ell^{K}(c, S) \subset K$, the *cusp line* from *c* to ∂S , to be the union $\ell^{K}(c, S) = \ell^{K}(c, s) \cup \ell^{K}(s, S)$.

Lemma 8.7. Suppose that $c \in \Delta_{\mathcal{V}}$ is a cusp. Suppose that K is a layer of a layering K. Suppose that S is an upper branch line in the boundary of N^c. Then a cusp line $\ell^{K}(c, S)$ exists. It is properly embedded in K and is uniquely determined (up to isotopy of the connecting arc) by c and S.

Proof. Choose indices in $\mathcal{K} = (K_i)$ so that $K_0 = K$. We define τ^i to be the upper track for K_i . Also, applying Lemma 6.10(1), we choose the indexing of the track-cusps of S so that s_i is the track-cusp of S in K_i . Note that here we allow $s_{i+1} = s_i$.

Let $\Phi^i: \tau^{i+1} \to \tau^i$ be the *carrying map*; it is the identity everywhere except at one watershed which is folded by Φ^i to produce a sink. See Figure 6.2. Note that Φ^i sends switches to switches. We extend Φ^i to obtain a map from K_{i+1} to K_i . It is a homeomorphism on all components of $K_{i+1} - \tau^{i+1}$ except for two. In those two it crushes two track-cusps which are then carried by τ^i . In particular, if $s_{i+1} \neq s_i$ then $\Phi^i(s_{i+1}) \neq s_i$. Again, see Figure 6.2.

Fix i < j and define $\Phi^{i,j}: \tau^j \to \tau^i$ by composing carrying maps. When i = j we take $\Phi^{i,i}$ to be the identity map.

For each *i*, fix a connecting arc $\ell^i = \ell^i(c, s_i) \subset K_i$. We arrange matters so that $\Phi^{i,i+1}(\ell^{i+1})$ contains ℓ^i . Set $\ell^{i,j} = \Phi^{i,j}(\ell^j)$. Thus, for any $i \leq j \leq k$ we have $\ell^{i,j} \subset \ell^{i,k}$. Furthermore, the containment is proper whenever $s_k \neq s_j$.

Set

$$\ell^{i}(c,S) = \bigcup_{i \leq j} \ell^{i,j}$$
 and $\ell^{i}(s_{i},S) = \ell^{i}(c,S) - \ell^{i}(c,s_{i})$

Claim. For all *i*, the union $\ell^i(c, S)$ is a cusp line. Also $\ell^i(s_i, S)$ is a cusp train ray.

This, and setting $\ell^{K}(c, S) = \ell^{0}(c, S)$, proves the lemma.

We now prove the claim. Since $\ell^i(s_i, S)$ is carried by τ^i it is a onemanifold. The non-compact end of $\ell^i(s_i, S)$ is properly embedded ray in K_i ; this is because it is an ascending union that does not stabilise and because τ^i is properly embedded in K_i . Since $\ell^i(c, S)$ contains $\ell^i(c, s_i)$ the former is a properly embedded line in K_i .

All that is left is to show that the endpoint at infinity for $\ell^i(s_i, S)$ is ∂S . Note that $\Phi^{i,j}(\ell^j(c,S)) = \ell^i(c,S)$. Thus $\ell^i(c,S)$ and $\ell^j(c,S)$ are identical in $\widetilde{\mathcal{V}}$ away from at most j - i tetrahedra (those between K_j and K_i). We deduce that $\partial \ell^i(c,S) = \partial \ell^j(c,S)$ for all i and j.

Take $e_j \,\subset K_j$ to be the edge pointed at by the track-cusp s_j . Recall that by Corollary 7.11, the unique point of $\bigcap_{i \leq j} A(e_j)$ is ∂S . Since the cusp train ray $\ell^j(s_j, S)$ crosses e_j , we deduce that $\partial \ell^j(s_j, S)$ lies in $A(e_j)$. We deduce that $\partial \ell^i(s_i, S) = \partial S$. This proves the claim and thus the lemma.

With notation as above, we define $\lambda(c, \partial S)$ to be an *(upper) cusp leaf* associated to S. We will abuse notation and write $\lambda(c, S)$ for $\lambda(c, \partial S)$.

Lemma 8.8. Any pair of upper cusp leaves $\lambda(c, S)$ and $\lambda(d, T)$ are unlinked.

Proof. If c = d then $\lambda(c, S)$ and $\lambda(c, T)$ are asymptotic and thus unlinked.

Now assume that $c \neq d$. Fix a layer K of a layering. Let $\ell^{K}(c, s)$ and $\ell^{K}(d, t)$ be the associated connecting arcs. These are disjoint. This also holds for all layers above K; applying the carrying maps we deduce that $\ell^{K}(c, S)$ does not cross $\ell^{K}(d, T)$.

Lemma 8.9. Suppose that S and T are upper branch lines. If $\partial S = \partial T$ then S = T.

Proof. Let (K_i) be a layering of \mathcal{V} . Let τ^i be the upper track for K_i . Again, applying Lemma 6.10(1), we index the track-cusps of S so that s_i lies in K_i ; we define t_i similarly.

Let $\ell^0(s_0, S)$ and $\ell^0(t_0, T)$ be the cusp train rays given by Lemma 8.7. Since $\partial S = \partial T$, the cusp train rays eventually cross the same collection of edges in K_0 .

If neither of $\ell^0(s_0, S)$ and $\ell^0(t_0, T)$ is contained in the other, then their union is a sub-tree $Y \subset \tau^0$. Note that Y has a single trivalent vertex, smoothed according to τ^0 . There is a track-cusp, say u_0 , at this vertex. Let U be the branch line running through u_0 . Let a, b and c be the cusps associated to S, T, and U. Appealing to Lemma 8.8, we find that the cusp leaf $\lambda(c, U)$ does not link either $\lambda(a, S)$ or $\lambda(b, T)$. Thus $\partial S = \partial U = \partial T$ and so $\ell^0(u_0, U) \subset \ell^0(t_0, T)$.

60 STEVEN FRANKEL, SAUL SCHLEIMER, AND HENRY SEGERMAN

Relabelling if necessary, we thus restrict to the case where $\ell^0(s_0, S) \subset \ell^0(t_0, T)$. If they are equal, we are done. For a contradiction, suppose that they are not equal. Consulting Figure 5.9A, we deduce that $\ell^i(s_i, S) \subset \ell^i(t_i, T)$ for all *i*. Thus, the track-cusps t_i follow behind the track-cusps s_i forever. Let $\ell^i(t_i, s_i) = \ell^i(t_i, T) - \ell^i(s_i, S)$ be the train interval in τ^i connecting t_i to s_i .

For each train track τ^i , we measure the *trailing distance* d_i , as follows. This is the number of track-cusps incident to $\ell^i(t_i, s_i)$ (including s_i but excluding t_i) that point in the same direction as s_i . Figure 8.10 shows an example where d_i equals four.



FIGURE 8.10. Counting the distance between track-cusps t_i and s_i .

We claim that $d_{i+1} \leq d_i$. To see this, note that as we move up through the layers, track-cusps move by splitting past each other. Thus, trackcusps pointing in the same direction as s_i may leave $\ell^i(t_i, s_i)$ but no such track-cusps may enter.

Thus, above some layer, say K_j , the trailing distance d_i becomes constant. So for i > j all of the track-cusps in $\ell^i(t_i, s_i)$ follow s_i forever. We now consider the branch line V with track-cusps v_i that follow immediately behind s_i in $\ell^i(t_i, s_i)$; that is, at trailing distance one.

Let P_i be the minimal strip of triangles containing $\ell^i(v_i, s_i)$. Breaking symmetry, we assume that $\ell^j(v_j, s_j)$ enters the face containing s_j through a red edge. Figure 8.11A shows an example of what P_j could look like.

For $i \ge j$, as we move from layer K_i to K_{i+1} there are three possibilities; the tetrahedron t between them either:

- misses P_i ,
- is layered on the edge that s_i points at, or
- is layered on the edge that v_i points at.

The tetrahedron t cannot meet any other edges of P_i as they are not sinks.

If we layer onto the edge meeting s_i , as shown in Figure 8.11B, then there are two possibilities, depending on the colour of the upper edge of t. These are shown in Figures 8.11C and 8.11D. Either the length of P_{i+1} equals that of P_i or goes up by one, with the new triangle being a majority red triangle. In this case, P_{i+1} has one more internal red edge than P_i .

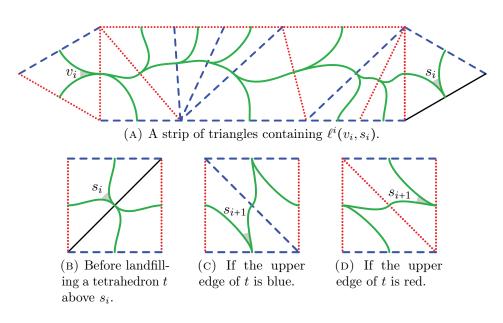


FIGURE 8.11

If we layer onto the edge meeting v_i , then the track-cusp v_i splits past the first track-cusp pointing backwards along P_i . Thus P_{i+1} is one triangle shorter than P_i . Note then, that there is no way for P_{i+1} to have more internal blue edges than P_i has. Thus the branch line V visits only a finite number of blue edges. This contradicts Corollary 6.12. \Box

8.12. Building the laminations. Suppose that S and T are adjacent upper branch lines lying in $N = N^c$. Fix a layer K of a layering; let s and t be the upper track-cusps in K meeting S and T respectively (Lemma 6.10(1)). Since S and T are adjacent, there is a train interval $\ell^K(s,t) \subset \tau^K \cap \partial N$ connecting s to t (Lemma 6.10(4)). See Figure 6.9.

Definition 8.13. We define the *boundary train line* in K between S and T to be

$$\ell^{K}(S,T) = \ell^{K}(S,s) \cup \ell^{K}(s,t) \cup \ell^{K}(t,T)$$

We define the *(upper)* boundary leaf to be $\lambda(S,T) = \lambda(\partial S, \partial T)$. Suppose now that R is the other branch line in N adjacent to S. Then we say that $\lambda(R,S)$ is adjacent to $\lambda(S,T)$.

Definition 8.14. Let $\mathcal{M}(\mathcal{V})$ be the Möbius band past infinity for $S^1(\mathcal{V})$, as defined in Section 8.2. We define $\Lambda^{\mathcal{V}} \subset \mathcal{M}(\mathcal{V})$, the *upper lamination* for \mathcal{V} , to be the closure of the union of upper boundary leaves:

$$\Lambda^{\mathcal{V}} = \overline{\cup \lambda(S,T)}$$

Here the pairs (S, T) range over all adjacent upper branch lines. We equip $\Lambda^{\mathcal{V}} \subset \mathcal{M}(\mathcal{V})$ with the subspace topology. Non-boundary leaves of $\Lambda^{\mathcal{V}}$ are called *interior leaves*. Similarly, we define $\Lambda_{\mathcal{V}}$ using the lower boundary leaves.

Remark 8.15. We justify the names boundary and interior, for leaves of the laminations Λ^{ν} and Λ_{ν} , in Lemma 8.19.

Definition 8.16. Any leaf $\lambda \in \Lambda^{\mathcal{V}}$ separates $S^1(\mathcal{V})$ into two components, which we call the two *sides* of λ .

Here we gather together the basic properties of $\Lambda^{\mathcal{V}}$.

Lemma 8.17. The upper lamination $\Lambda^{\mathcal{V}}$ has the following properties.

- (1) It is a lamination.
- (2) It is $\pi_1(M)$ -invariant.
- (3) For any leaf $\lambda \in \Lambda^{\mathcal{V}}$ and for any layer K of any layering, there is a train line ℓ carried by τ^{K} with the same endpoints as λ .
- (4) No endpoint of any leaf is a cusp.
- (5) A pair of distinct leaves $\lambda, \lambda' \in \Lambda^{\mathcal{V}}$ share an endpoint if and only if they are adjacent boundary leaves.

Replacing upper by lower, we obtain the same properties for $\Lambda_{\mathcal{V}}$.

Proof.

- (1) Being linked is an open property for pairs of leaves in $\mathcal{M}(\mathcal{V})$. So it suffices to prove that any pair of upper boundary leaves $\lambda(S,T)$ and $\lambda(U,V)$ are unlinked. We fix a layer K and argue that the associated boundary train lines $\ell^K(S,T)$ and $\ell^K(U,V)$ are unlinked. Suppose that $S, T \subset N^c$ and $U, V \subset N^d$. We consider the unions $\ell^K(S,c) \cup \ell^K(c,T)$ and $\ell^K(U,d) \cup \ell^K(d,V)$. If c = d then we are done by the definition of adjacency and by Lemma 6.10(2). If $c \neq d$ then, by Lemma 8.8, the set $\{\partial U, d, \partial V\}$ is contained in exactly one of the components of $S^1(\mathcal{V}) - \{\partial S, c, \partial T\}$.
- (2) Suppose that $\gamma \in \pi_1(M)$ is a deck transformation. Suppose that S and T are upper branch lines. Then S and T are adjacent if and only if $\gamma(S)$ and $\gamma(T)$ are adjacent. Thus the collection of upper boundary leaves is $\pi_1(M)$ -invariant and hence so is its closure.
- (3) If $\lambda = \lambda(S, T)$ is a boundary leaf, then we take $\ell = \ell^K(S, T)$ to be the associated boundary train line.

Suppose instead that λ is an interior leaf. Let x and x' be the endpoints of λ and orient λ from x to x'. Fix a sequence (λ_n) of oriented upper boundary leaves converging to λ . If either of x or x' is a cusp then we pass to subsequences, as needed, of the

 λ_n to force their endpoints to converge monotonically that x'monotonically and from one side. Applying (1), we deduce that the negative endpoints of the λ_n converge to x monotonically and from the same side. Let $\ell_n \subset \tau^K$ be the boundary train line associated to λ_n .

We now apply Remark 7.12: pick nested neighbourhood bases of x and x' respectively. If either is a cusp then its bases require a pair of edges; we only keep those edges on the same side as the λ_n . This gives us two collections of nested edges (e_i) and (e'_j) . We pass to subsequences repeatedly (both of the λ_n and of the e_i) to arrange that λ_j links both e_j and e'_j . Recall that τ^K is a tree. Thus the boundary train line ℓ_j crosses e_j and e'_j ; let L_j be the resulting unique train interval L_j running from e_j to e'_j . Note that L_j is a subinterval of all ℓ_k for $k \ge j$. Also, since the two collections of edges are each nested, we have $L_j \subset L_{j+1}$. Thus $\ell = \bigcup_j L_j$ is the desired train line.

- (4) This follows from property (3) and Corollary 7.11.
- (5) The backwards direction follows from the definition of adjacency given in Definition 8.13.

For the forward direction, suppose that λ and λ' are distinct leaves of $\Lambda^{\mathcal{V}}$ that share a single common endpoint, x. Let y and y' be the other endpoints of λ and λ' , respectively.

Suppose that both λ and λ' are boundary leaves. Lemma 8.9 implies that there is a branch line S so that $x = \partial S$. Thus λ and λ' are adjacent.

Suppose instead that λ is an interior leaf. Let K be a layer of a layering of $\widetilde{\mathcal{V}}$. By (3), there are train lines ℓ and ℓ' carried by τ^{K} with the same endpoints as λ and λ' respectively. Thus the union of ℓ and ℓ' forms a sub-tree $Y \subset \tau^{K}$ with a single trivalent vertex, smoothed according to τ^{K} . See Figure 8.18.

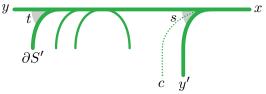


FIGURE 8.18. One possible picture for an asymptotic pair of train lines.

There is a track-cusp s at the vertex of Y. Let S be the branch line containing s and let c be its associated cusp. The points y and y' are on opposite sides of $\ell^K(c, S)$. Let S' be the branch line adjacent to S on the side containing y. Then $\ell^K(S, S')$ is a boundary train line. By (1), it does not link either ℓ or ℓ' .

64 STEVEN FRANKEL, SAUL SCHLEIMER, AND HENRY SEGERMAN

Thus $\ell^{K}(S, S')$ has one endpoint at $x = \partial S$ and the other at $\partial S'$. Since λ is not a boundary leaf, we have that $\ell \neq \ell^{K}(S, S')$. Thus, the $\partial S'$ is not equal to y. We deduce that in $S^{1}(\mathcal{V})$, the point $\partial S'$ is separated from x by $\{y, y'\}$.

As in the above argument, the union of ℓ and $\ell^{K}(S, S')$ forms a sub-tree giving a new track-cusp, t. Let T be the branch line passing through t. Again, $x = \partial T$. This implies that $\partial S = \partial T$. However, $s \neq t$ so Lemma 6.10(1) implies that $S \neq T$. This contradicts Lemma 8.9.

Proof of Theorem 8.1(1). Parts (1) and (2) of Lemma 8.17 give the desired statement. \Box

We now justify the names of boundary and interior leaves of $\Lambda^{\mathcal{V}}$. The following lemma proves that $\Lambda^{\mathcal{V}}$ is *perfect*: closed and without isolated leaves.

Lemma 8.19. For either side of an interior leaf $\lambda \in \Lambda^{\mathcal{V}}$, there is a sequence of boundary leaves λ_k that converge to λ from that side. A boundary leaf $\lambda \in \Lambda^{\mathcal{V}}$ is also a limit of boundary leaves λ_k , but only on the side not containing its cusp. Similar properties hold for $\Lambda_{\mathcal{V}}$.

Proof. Let K be a layer of a layering. Let ℓ be the oriented train line carried by τ^{K} with the same endpoints as λ , as given by Lemma 8.17(3). Suppose that s_0 is a track-cusp on the side of ℓ from which we wish to approach. This exists by Lemma 5.33. See Figure 8.20.



FIGURE 8.20. Approaching a leaf by a sequence of boundary leaves.

The track-cusp s_0 is part of a branch line S_0 . As in the proof of Lemma 8.17(5), the track-cusp s_0 gives us a pair of asymptotic boundary train lines both ending at ∂S_0 . Let ℓ_0 be the one of these that separates s_0 from ℓ . Note that ℓ_0 is not equal to ℓ , either because λ is not a boundary leaf or because λ is a boundary leaf whose cusp is on the other side from s_0 . Since the train lines ℓ and ℓ_0 both run past s_0 , their intersection is non-empty. By Lemma 8.17(5) the intersection is a train interval. Let s_1 be the track-cusp at the end $\ell \cap \ell_0$ pointing in the opposite direction to s_0 .

Suppose that k > 0. By induction, we have the following:

• a track-cusp s_k (in a branch line S_k) meeting ℓ on the desired side and

 \bullet a boundary train line ℓ_{k-1} that passes through the switch of s_k such that

- if k is even, s_k points in the same direction as s_0 ; if k is odd, s_k points in the opposite direction,
- the boundary train line ℓ_{k-1} does not separate s_k from ℓ , and
- the boundary train line ℓ_{k-1} is not asymptotic to ∂S_k .

For the induction step, let ℓ_k be the boundary train line that ends at ∂S_k and that separates s_k from ℓ . By Lemma 8.17(1), the new boundary train line separates ℓ_{k-1} from ℓ . Thus we have $\ell \cap \ell_{k-1} \subset \ell \cap \ell_k$, and the latter is at least one branch of τ^K longer than the former, near s_k . Let s_{k+1} be the track-cusp at the end of the train interval $\ell \cap \ell_k$ pointing in the opposite direction to s_k . This completes the construction of s_{k+1} and ℓ_k .

Since s_{k+1} points in the opposite direction to s_k , the first inductive property holds. The second property holds by construction. The third property holds by Lemma 8.17(5).

Let λ_k be the leaf with the same endpoints as ℓ_k . Since the train intervals $\ell \cap \ell_k$ grow in both directions, and end on the midpoints of edges of the Farey triangulation of K, by Remark 7.12 the leaves λ_k converge to λ .

We finally claim that a boundary leaf $\lambda(S, T)$ cannot be approached from the side containing its cusp c. This is because, by Lemma 8.8, any other boundary leaf λ' is contained in one of the three components of $S^1(\mathcal{V}) - \{\partial S, c, \partial T\}$.

8.21. Cantor cross-section. We now discuss the transverse structure of the upper lamination; similar properties hold for the lower.

Definition 8.22. Fix distinct cusps $c \neq d$. Let $\Lambda^{(c,d)}$ be the leaves of Λ^{ν} that separate c from d. We equip $\Lambda^{(c,d)}$ with the subspace topology. We define a total order on $\Lambda^{(c,d)}$ by taking $\lambda <^{(c,d)} \lambda'$ if the endpoints of λ separate c from some endpoint of λ' . See Figure 8.23. Thus λ' separates some endpoint of λ from d.

Recall that $[x, y]^{5}$ is the closed arc in $S^{1}(\mathcal{V})$ anticlockwise of x and clockwise of y. Let $\mathcal{C} \subset [0, 1]$ be the middle-thirds Cantor set equipped with its usual topology and total order.

Lemma 8.24. The subspace $\Lambda^{(c,d)}$ is order isomorphic (and thus homeomorphic) to the Cantor set C. Thus interior leaves are dense in $\Lambda^{\mathcal{V}}$.

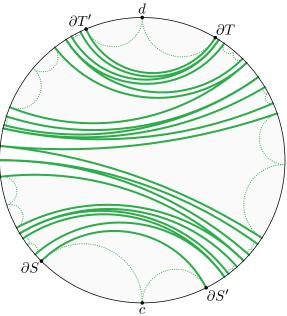


FIGURE 8.23. Some of the boundary leaves (solid) in $\Lambda^{(c,d)}$. The corresponding cusp leaves are dotted.

Proof. By Lemma 7.15(1) there is exactly one boundary leaf $\lambda(S, S')$ associated to c that lies in $\Lambda^{(c,d)}$. Similarly, there is exactly one boundary leaf $\lambda(T,T')$ associated to d that lies in $\Lambda^{(c,d)}$. These then are the minimum and maximum points of the order $\langle^{(c,d)}$. Breaking the symmetry of the situation we assume that the order of these points in $S^1(\mathcal{V})$ is

$$c, \partial S', \partial T, d, \partial T', \partial S$$

See Figure 8.23.

We deduce that any leaf of $\Lambda^{(c,d)}$ has one endpoint in $[\partial S', \partial T]^{5}$ and the other in $[\partial T', \partial S]^{5}$. Thus $\Lambda^{(c,d)}$ is closed. Also, $\Lambda^{(c,d)}$ is contained in the quotient of $[\partial S', \partial T]^{5} \times [\partial T', \partial S]^{5}$ lying in the Möbius band $\mathcal{M}(\mathcal{V})$. Thus $\Lambda^{(c,d)}$ is compact.

We now recursively construct ternary codes for the leaves of $\Lambda^{(c,d)}$. By Lemma 8.19 there is a pair of asymptotic upper boundary leaves λ and λ' in $\Lambda^{(c,d)}$. Break symmetry and assume that $\lambda <^{(c,d)} \lambda'$. Define

$$I_0 = \{ \mu \in \Lambda^{(c,d)} \mid \mu \leq^{(c,d)} \lambda \} \quad \text{and} \quad I_2 = \{ \mu \in \Lambda^{(c,d)} \mid \lambda' \leq^{(c,d)} \mu \}$$

In general, suppose ω is a finite ternary string, without ones, and $I_{\omega} \subset \Lambda^{(c,d)}$ has been defined and is clopen. Apply Lemma 8.19 again to obtain a pair of asymptotic upper boundary leaves in I_{ω} , say $\lambda_{\omega} <^{(c,d)} \lambda'_{\omega}$. For the ternary strings $\omega 0$ and $\omega 2$ we define

$$I_{\omega 0} = \left\{ \mu \in \Lambda^{(c,d)} \mid \mu \leq^{(c,d)} \lambda_{\omega} \right\} \quad \text{and} \quad I_{\omega 2} = \left\{ \mu \in \Lambda^{(c,d)} \mid \lambda_{\omega}' \leq^{(c,d)} \mu \right\}$$

Each of these is closed, so each is clopen and compact.

Now, for any leaf $\lambda \in \Lambda^{(c,d)}$ we send it to the real number whose ternary expansion agrees with the subscripts of the nested sets I_{ω} containing it. Note that $\lambda(S, S')$ and $\lambda(T', T)$ are sent to $\overline{0}$ and $\overline{2}$ – zero repeating and two repeating – respectively. Similarly, the asymptotic pair of boundary leaves splitting I_{ω} receive the codes $\omega \overline{0}$ and $\omega \overline{2}$. Conversely, for any ternary expansion ω let $\omega[:n]$ be the prefix of length n. Then the nested intersection $\bigcap_n I_{\omega[:n]}$ is a singleton by Lemma 8.19. Thus the coding is a continuous order preserving injection, homeomorphic onto its image.

Since interior points are dense in the Cantor set \mathcal{C} we deduce that interior leaves are dense in $\Lambda^{(c,d)}$. We deduce interior leaves are dense in $\Lambda^{\mathcal{V}}$ from this and Lemma 8.19.

8.25. Suspending and descending. Suppose that e is an edge of \mathcal{V} . Suppose that c and d are the cusps meeting e. Following Definition 8.22, we define $\Lambda^e = \Lambda^{(c,d)}$ to be the leaves of $\Lambda^{\mathcal{V}}$ that link e. By Lemma 8.24, the subspace Λ^e is homeomorphic to a Cantor set.

Now, for every edge e of $\tilde{\mathcal{V}}$, we place a copy \mathcal{C}^e of Λ^e along e. We arrange matters so that if $\gamma \in \pi_1(M)$ then $\gamma(\mathcal{C}^e) = \mathcal{C}^{\gamma(e)}$. Suppose that f is a face of $\tilde{\mathcal{V}}$ with edges e_0 , e_1 , and e_2 . Breaking symmetry, suppose that $\Lambda^{e_0} = \Lambda^{e_1} \cup \Lambda^{e_2}$. We connect corresponding points of \mathcal{C}^{e_0} to corresponding points of \mathcal{C}^{e_1} or \mathcal{C}^{e_2} using disjoint normal arcs \mathcal{C}^f in f. We again arrange matters so that the arcs of \mathcal{C}^f are sent to the arcs of $\mathcal{C}^{\gamma(f)}$ by an element γ of $\pi_1(M)$. Finally, inside of every tetrahedron $t \in \tilde{\mathcal{V}}$, we choose a collection of normal disks \mathcal{C}^t spanning the normal curves on the boundary of t. To prove that only normal disks are needed to span the curves in ∂t , we fix a layering, consider the layers K and K' immediately below and above t, and apply Lemma 8.17(3). See Figure 6.2A. Again we do this equivariantly. Let $\tilde{\Sigma}^{\mathcal{V}}$ be the union $\bigcup_t \mathcal{C}^t$.

Proof of Theorem 8.1(2). The lamination $\widetilde{\Sigma}^{\mathcal{V}}$ consists of planes. Also, $\widetilde{\Sigma}^{\mathcal{V}}$ is $\pi_1(M)$ -invariant. Thus it descends to give a π_1 -injective lamination $\Sigma^{\mathcal{V}}$ in M, carried by $B^{\mathcal{V}}$. This proves Theorem 8.1(2a).

Suppose that σ is leaf of Σ^{ν} . By Remark 6.14, the leaf is a union of sectors; see Figure 6.16. Suppose that σ is closed. By the above σ has Euler characteristic zero, so it is a torus or Klein bottle. We must now derive a contradiction.

We construct a smooth upwards loop in σ ; that is, a loop γ which exits each sector s it meets through the upper vertex of s. By [53, Theorem 3.2], the upwards loop γ is essential. Thus $\sigma - \gamma$ is an annulus or Möbius band. Let $(P_i)_{i \in \mathbb{Z}}$ be the set of elevations of $\sigma - \gamma$ to $\tilde{\sigma}$. Each of these is homeomorphic to $(0, 1) \times \mathbb{R}$; the two boundary components

68 STEVEN FRANKEL, SAUL SCHLEIMER, AND HENRY SEGERMAN

are distinct elevations of γ . Let $\mathcal{K} = (K_j)$ be a layering of $\tilde{\mathcal{V}}$. For all iand j, define $\alpha(i, j) = P_i \cap K_j$. Note that $\alpha(i, j)$ is a properly embedded arc in P_i . Also $\alpha(i, j)$ and $\alpha(i, j + 1)$ cobound a rectangle in P_i . Each $\alpha(i, j)$ is carried by a smooth subarc of the one-skeleton of σ . Thus each $\alpha(i, j)$ receives a normal length $\ell(i, j)$. From Figure 6.16 we observe that $\ell(i, j + 1) \leq \ell(i, j)$, with equality if and only if there are no normal triangles between $\alpha(i, j)$ and $\alpha(i, j+1)$. Since the fundamental group of σ acts cocompactly on $\tilde{\sigma}$, we deduce that $\ell(i, j+1) = \ell(i, j)$ for all i and j. Thus there are no normal triangles in $\tilde{\sigma}$. We now reach a contradiction as in Corollary 6.12; let Q be a diagonal strip of quadrilaterals in $\tilde{\sigma}$. All quadrilaterals of Q are contained in tetrahedra meeting a single edge of $\tilde{\mathcal{V}}$. This contradicts the finiteness of edge degrees. We deduce that $\Sigma^{\mathcal{V}}$ has no closed leaves.

Remark 8.26. When \mathcal{V} is finite, it admits a strict angle structure by [28, Theorem 1.5] or by [17, Theorem 1.4]. So, in the finite case, this gives an alternate proof that there are no closed surfaces carried by $B^{\mathcal{V}}$.

We must now rule out σ having topology beyond that of a plane, annulus, or Möbius band.

Suppose that γ is an essential simple closed multicurve in the leaf σ . Isotope γ inside of σ to be transverse to the one-skeleton of σ . So γ meets every sector in a collection of maxima, minima, and ascenders. See Figure 8.27. The number of these is the sector length of γ . The depth of γ is the minimal possible ascending sector distance from a point of γ to any under-side vertex (as in Remark 6.14) of any normal triangle in σ . As above, there are triangles at the end of every diagonal strip of quadrilaterals in σ . Thus the depth is finite.

Claim. The multicurve $\gamma = (\gamma_i)$ can be isotoped to have no minima.

We sketch a proof.

Proof of Claim. We define a lexicographical complexity for a single γ_i of γ by

(sector length of γ_i , depth of γ_i)

We will perform a sequence of *bigon moves* on γ_0 to reduce its complexity. These are ambient isotopies of γ in σ moving a (perhaps long) subarc of γ_0 (including exactly one minimum) upwards. If there is a minimum β of γ_0 that does not separate the upper and lower vertices of its sector, then we simply push β across an edge of σ and reduce the sector length. After removing all such minima, if there are minima remaining then we are left with two cases: the depth either equals, or is greater than, zero.

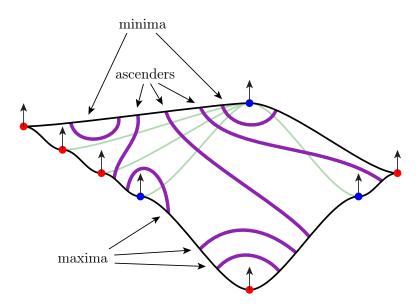


FIGURE 8.27. The various possible subarcs of γ meeting a fixed sector. Ascenders separate the cusp vertices of the sector; maxima and minima do not.

We find that there is either a bigon move that reduces the length (in the first case), or depth (in the second case), of γ_0 .

As long as γ_0 has minima there are bigon moves reducing its complexity. Once γ_0 has no minima we similarly reduce the complexities of the curves of $\gamma - \gamma_0$ without altering γ_0 .

Recall that σ is not closed. If σ is not a plane, annulus, or Möbius band then we may choose a multicurve γ which cuts out of σ a compact subsurface σ' of negative Euler characteristic. Applying the claim immediately above, we may assume that γ has no minima. Thus each component of σ' is a union of *cusped bigons*, *boundary trigons*, and *rectangles* (see [53]). Thus σ' has Euler characteristic zero. This is a contradiction. This proves Theorem 8.1(2b).

Finally, Lemma 6.10(5) implies all complementary regions to Σ^{ν} are torus (or annulus, or plane) crossed with a ray, with paring locus on the inner boundary. Thus Σ^{ν} is an *essential lamination*. (See [7, Definition 6.14].) This proves Theorem 8.1(2c).

8.28. Uniqueness. To simplify the combinatorics, here we relax the transversality assumption on our paths. That is, suppose that $\gamma \subset B^{\mathcal{V}}$ is an oriented path. In this section and the next we say that γ is an ascending path if

• γ enters every sector through a lower edge or a lower vertex and

• γ exits every sector through an upper edge or its upper vertex. An ascending path γ is an *upwards path* if γ exits every sector through its upper vertex.

Remark 8.29. Suppose that σ is a leaf carried by the upper branched surface $B^{\mathcal{V}}$. Suppose that γ is an ascending path that ends in σ . Then after a small isotopy, γ is completely contained in σ .

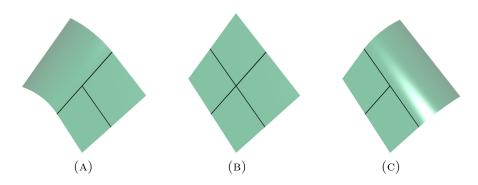


FIGURE 8.30. A leaf carried by the upper branched surface is patterned by the branch lines of the branched surface in one of these three ways in the vicinity of a vertex of the branched surface (compare with Figure 6.2B).

Definition 8.31. Fix M a three-manifold and $B \subset M$ a branched surface. Let N = N(B) be a tie-neighbourhood of B. A *tie-isotopy* is an ambient isotopy of M supported in N and which preserves the ties of N.

Suppose that Σ and Σ' are laminations carried by B. We say that leaves σ and σ' of Σ and Σ' are *parallel* if they are tie-isotopic.

Note that, by construction, $\Sigma^{\mathcal{V}}$ has no (distinct) parallel leaves.

Lemma 8.32. Suppose that Σ and Σ' are laminations fully carried by $B^{\mathcal{V}}$. Then for any leaf σ of Σ there is a leaf σ' of Σ' so that σ and σ' are parallel.

Proof. We first assume that $M \cong \mathbb{R}^3$. Fix K a layer of a layering of \mathcal{V} . Let $\ell = \sigma \cap K$. Fix a sector E of $B^{\mathcal{V}}$ which meets ℓ .

We have the following claim.

Claim. For every n>0 there is a leaf σ'_n of Σ' so that

- σ'_n crosses E and
- the train lines ℓ and $\ell'_n = \sigma'_n \cap K$ fellow travel for at least n triangles of K, to either side of $E \cap K$.

Proof of Claim. Let $\gamma_n \subset \sigma$ be the unique (up to isotopy) upwards path which begins in E and which crosses n sectors. See Figure 8.30. Let E_n be the final sector that γ_n meets.

Since Σ' is fully carried, there is a leaf σ'_n of Σ' crossing E_n . By Remark 8.29 applied to γ_n , the leaf σ'_n also crosses E.

By Lemma 6.10(1), all branch lines meet K. This includes the branch lines (S_i) that meet γ_n . Let s_i be the track-cusp of S_i contained in K. Since S_i is a branch line, the lower component of $S_i - \gamma_n$ is (after a small isotopy) contained in σ . Equally well (after a different small isotopy) $S_i - \gamma_n$ is contained in σ'_n . Since the lower component of $S_i - \gamma_n$ contains s_i we deduce that $\ell = \sigma \cap K$ and $\ell'_n = \sigma'_n \cap K$ both cross the edge of K meeting s_i . Since all of the s_i are distinct, and since there are n of them to each side of E, the claim follows. \Box

Since Σ' is a lamination, and since all of the σ'_n meet E, we pass to a convergent subsequence of the leaves σ'_n (in the Gromov-Hausdorff topology). Thus Σ' contains the limiting leaf σ' . Thus $\ell' = \sigma' \cap K$ has the same endpoints in $S^1(\mathcal{V})$ as ℓ . This holds for all layers of the layering. We deduce that σ and σ' are tie-isotopic in the tie-neighbourhood $N(B^{\mathcal{V}})$, as desired.

If M is not homeomorphic to \mathbb{R}^3 then we lift to \widetilde{M} and $\widetilde{\mathcal{V}}$. By Lemma 4.27 we have that \widetilde{M} is homeomorphic to \mathbb{R}^3 . The preimages of the laminations Σ and Σ' are again fully carried by the preimage of $B^{\mathcal{V}}$. So we apply the above argument and note that the tie-isotopy may be chosen to be equivariant, by inducting on the skeleta of $B^{\mathcal{V}}$. \Box

Definition 8.33. Fix M a three-manifold and $B \subset M$ a branched surface. Suppose that σ and σ' are distinct parallel leaves of a lamination Σ carried by B. Then we may delete all leaves between σ and σ' and tie-isotope σ' to σ . This tie-isotopy extends to give a new lamination Σ' . We say that Σ' is obtained by *collapsing* the given parallel leaves. \diamond

Proof of Theorem 8.1(3). Suppose that Σ is a lamination fully carried by $B^{\mathcal{V}}$. From Lemma 8.32 we deduce that every leaf of Σ is tie-isotopic to some leaf of $\Sigma^{\mathcal{V}}$. However distinct leaves of Σ may be parallel; if so, this correspondence will not be one-to-one. So we collapse maximal collections of parallel leaves in Σ . This done we tie-isotope Σ to $\Sigma^{\mathcal{V}}$. This completes the proof of Theorem 8.1(3).

8.34. An application. In the context of pseudo-Anosov homeomorphisms, Theorem 8.1(3) gives a strong uniqueness result. Before proving this, we require the following.

Lemma 8.35. Suppose that M is a three-manifold equipped with a finite transverse veering triangulation \mathcal{V} . Suppose that D and D' are sectors of $B^{\mathcal{V}}$. Then there is an ascending path $\gamma \subset B^{\mathcal{V}}$ that starts in D and ends in D'.

Proof. The branch locus of $B^{\mathcal{V}}$, in dual position, is a four-valent graph with a cyclically ordered edge-ends at the vertices. Since \mathcal{V} is finite, the branch locus of $B^{\mathcal{V}}$ decomposes as a union of smooth circles; each circle is an image of some branch line under the universal covering map.

By Remark 6.4, there is some oriented path γ in B^{ν} that starts and ends in the interiors of D and D' respectively. Homotope an initial segment of γ , staying in B^{ν} , so that it initially exits D through its uppermost vertex v. Similarly, we may make γ enter D' through its lowest vertex v'. Let β be the subpath of γ between v and v'. Since the branch locus is isotopic to the dual one-skeleton (again by Remark 6.4) we may homotope β , relative to its endpoints, into the branch locus. Tighten β so that it is locally an embedding.

Consider a maximal arc β' of β which is contained in a smooth circle C of the branch locus, and whose orientation disagrees with the given co-orientation. We call β' a *descending* arc. We replace β' by its (ascending) complement in C. We now alternate between tightening and replacing descending arcs with ascending arcs, until all arcs are ascending. This produces the desired ascending path from D to D'. \Box

Corollary 8.36. Suppose that M is a three-manifold equipped with a finite transverse veering triangulation \mathcal{V} . Suppose that Σ is a non-empty lamination carried by $B^{\mathcal{V}}$. Then Σ is fully carried.

Proof. Let σ be any leaf of Σ . Let D' be any sector crossed by σ . Let D be any other sector of $B^{\mathcal{V}}$. By Lemma 8.35 there is an ascending path γ in $B^{\mathcal{V}}$ connecting D to D'. From Remark 8.29 we deduce that σ crosses D. Thus Σ is fully carried.

Corollary 8.37. Suppose that S is a compact, connected, oriented surface. Suppose that $f: S \to S$ is a pseudo-Anosov homeomorphism. Let B^f be the stable branched surface in the mapping torus M_f . Let Σ^f be the suspension of the stable lamination for f. Then any non-empty lamination Σ carried by B^f is tie-isotopic to Σ^f , after collapsing parallel leaves.

Proof. We remove the boundary of M_f and drill out the singular orbits of the suspension flow Φ_f . By [1, Main Construction] the resulting manifold M admits a veering triangulation \mathcal{V} ; furthermore, B^f is isotopic to $B^{\mathcal{V}}$ and Σ^f is isotopic to $\Sigma^{\mathcal{V}}$. Suppose that Σ is a non-empty lamination carried by B^f . By Corollary 8.36 we have that Σ is fully carried. By Theorem 8.1(3) we have that, after collapsing parallel leaves, Σ is tie-isotopic to Σ^f .

9. INTERACTION BETWEEN THE UPPER AND LOWER LAMINATIONS

With the upper and lower laminations in hand we may explore their interactions.

9.1. No shared endpoints. As usual we fix M a three-manifold with a transverse veering triangulation \mathcal{V} . We take \widetilde{M} to be the universal cover; we take \widetilde{B} to be the preimage, in \widetilde{M} , of the horizontal branched surface $B(\mathcal{V})$. If $L \subset \widetilde{M}$ is a landscape carried by \widetilde{B} then we take τ^L and τ_L to be the induced upper and lower tracks. Finally we have $S^1(\mathcal{V})$ the veering circle and $\Lambda^{\mathcal{V}}$ and $\Lambda_{\mathcal{V}}$ the upper and lower laminations.

Lemma 9.2. No leaf of $\Lambda^{\mathcal{V}}$ is asymptotic to a leaf of $\Lambda_{\mathcal{V}}$.

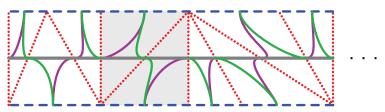
Proof. For a contradiction, suppose that $\lambda = \lambda(x, y)$ and $\mu = \lambda(y, z)$ are leaves of $\Lambda^{\mathcal{V}}$ and $\Lambda_{\mathcal{V}}$ respectively, which share a common endpoint $y \in S^1(\mathcal{V})$.

Fix K a layer of some layering. Let τ^K and τ_K be the upper and lower train tracks in K. Lemma 8.17(3) gives us train lines ℓ in τ^K and m in τ_K that have the same endpoints as λ and μ , respectively. We orient ℓ and m towards y. Since $\partial_+\ell = y = \partial_+m$, and applying Lemma 8.17(4), there are subrays of ℓ and m that cross an identical collection of edges in the triangulation of K. This collection of edges determines an infinite strip $P \subset K$ of triangles. There are only two kinds of veering triangle, both shown in Figure 5.7; from this we deduce that the internal edges (and the initial edge) of P are all the same colour. The boundary edges (other than the initial edge) are the opposite colour. Breaking symmetry, we assume that the interior edges of P are red. For an example, see Figure 9.3A.

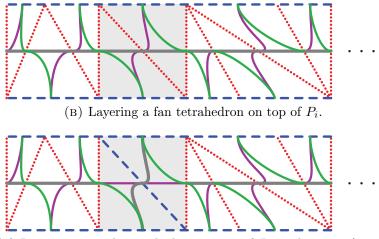
Claim. Any in-fill tetrahedron t attached above P, to an interior edge of P, is a fan tetrahedron.

Proof. Let K' be the landscape obtained from K by removing the bottom two triangles of t from K and replacing it with the top two triangles of t. Note that K' is again a layer of some layering. We define $P' \subset K'$ similarly. Applying Lemma 8.17(3), the leaf λ determines a train line ℓ' in the track $\tau^{K'}$.

Suppose that t is a toggle. Thus P' has an internal edge which is blue. Since ℓ' cannot cross this edge, we have reached the desired contradiction. See Figure 9.3C.



(A) A strip of triangles P_0 with blue boundary edges and red interior edges. This locally contains the fellow travelling upper and lower train lines.



(C) Layering a toggle tetrahedron on top of P_i sends upper (green) train routes out of the strip.

FIGURE 9.3. Layering a tetrahedron on top of a strip of triangles. The altered triangles are shaded in light grey. When the upper and lower tracks coincide we draw a thicker grey arc.

Suppose that t is an in-fill fan tetrahedron attached above P, to an interior edge of P. The resulting strip P' again has red interior edges. Also, $\tau^{P'}$ still carries ℓ' . See Figure 9.3B.

By Lemma 5.33 the rays $\ell \cap P$ and $m \cap P$ both turn right and left infinitely often. Thus there is an upper track-cusp *s* meeting an interior edge of *P* so that *s* points in the same direction as ℓ and *m*. By the claim above, the branch line *S* passing through *s* meets only fan tetrahedra. This contradicts Corollary 6.12.

9.4. Crowns.

Definition 9.5. We define $\Lambda^c \subset \Lambda^{\mathcal{V}}$, the *upper crown* of the cusp c, to be the union

$$\Lambda^c = \bigcup_{S,T} \lambda(S,T)$$

where S and T range over all adjacent upper branch lines in the upper cusp neighbourhood N^c . We define the *lower crown* Λ_c similarly. The endpoints of the boundary leaves of a crown are called its *tips*.

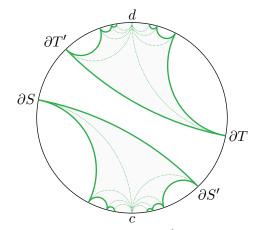


FIGURE 9.6. Two upper crowns Λ^c and Λ^d . The solid lines are boundary leaves and the dotted lines are cusp leaves. Compare with Figure 8.23.

By Lemma 6.10(2) the boundary leaves of an upper crown Λ^c are adjacent in pairs and ordered by \mathbb{Z} . By Lemma 7.15(1) the tips of Λ^c accumulate (only) on c. See Figure 9.6.

Definition 9.7. Suppose that Λ^c and Λ_d are upper and lower crowns.

- They are *unlinked* if no leaf of Λ^c links any leaf of Λ_d .
- They cross if there are leaves $\lambda(R, S)$ and $\lambda(S, T)$ in Λ^c and leaves $\lambda(U, V)$ and $\lambda(V, W)$ in Λ_d so that these leaves of the crowns link and no others do. See Figure 9.8A.
- They *interleave* if c = d and we may index the upper and lower branch lines S_i and V_i such that $\lambda(S_i, S_{i+1})$ links $\lambda(V_{i-1}, V_i)$ and $\lambda(V_i, V_{i+1})$. See Figure 9.8B.

Lemma 9.9. The upper and lower crowns Λ^c and Λ_c interleave.

The analysis here is similar to, but more delicate than that in the proof of Lemma 6.10(3).

Proof of Lemma 9.9. Fix K a layer of a layering. We walk in K anticlockwise about the cusp c. As we do so, we pass a sequence (e_i) of edges meeting c. Let f_i be the triangle meeting e_i and e_{i+1} . If e_i is red and e_{i+1} is blue then f_i contains an upper track-cusp pointing away from c. If the colours are interchanged then f_i contains an lower track-cusp pointing away from c. If e_i and e_{i+1} have the same colour then f_i does not contain a track-cusp pointing away from c. See Figure 5.7. Thus

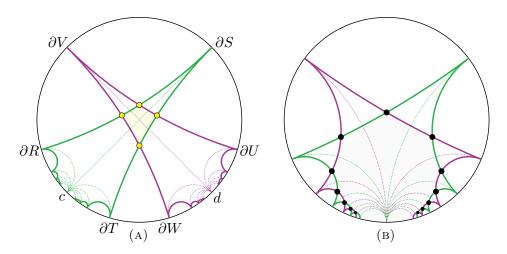


FIGURE 9.8. Crossing and interleaving crowns. We illustrate each leaf by drawing an arc through the unit disk joining the two points of the leaf. We indicate linking pairs of leaves with black or yellow dots as the pair comes from interleaving crowns or otherwise.

the connecting arcs emanating from c alternate in the correct fashion. By Lemma 4.6 the layer K is a copy of the Farey tessellation. Thus we deduce that the cusp lines emanating from c also alternate. Thus the upper and lower crowns interleave. See Figure 9.8B.

Before dealing with crossing crowns, we require the following.

Lemma 9.10. Suppose that c is a cusp and R and S are adjacent upper branch lines in N^c . Suppose that μ is a lower cusp leaf, a lower boundary leaf or a lower interior leaf. Then μ links at most one of the cusp leaves $\lambda(c, R)$ and $\lambda(c, S)$. The same statement holds swapping upper and lower.

Proof. Suppose for contradiction that μ links both $\lambda(c, R)$ and $\lambda(c, S)$. Thus μ is neither a cusp leaf based at c nor a boundary leaf of the crown Λ_c . By Lemma 9.9, there is a lower branch line U in N_c such that the cusp leaf $\lambda(c, U)$ links the boundary leaf $\lambda(R, S)$. We deduce that μ also links the cusp leaf $\lambda(c, U)$. If μ is a cusp leaf then we have a contradiction to Lemma 8.8. Thus by Lemma 7.15(1) the endpoints of μ lie in distinct components of $S^1(\mathcal{V})$ minus the tips of the crown Λ_c . Thus, μ links exactly two boundary leaves of Λ_c . This contradicts Lemma 8.17(1).

Lemma 9.12. Suppose that c and d are distinct cusps. Then Λ^c and Λ_d are either unlinked or cross.

THERE AND BACK AGAIN

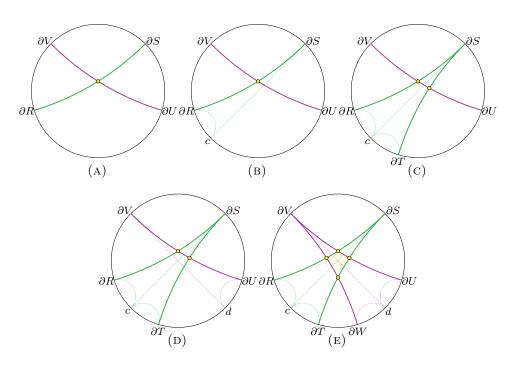


FIGURE 9.11. Crowns with distinct cusps that have linking boundary leaves must cross.

Recall that $[x, y]^{5}$ is the closed arc in $S^{1}(\mathcal{V})$ between x and y and anticlockwise of x.

Proof of Lemma 9.12. By Corollary 7.11, the cusps c and d are distinct from the tips of both crowns. Also, by Lemma 9.2, the tips of Λ^c are all distinct from the tips of Λ_d .

Suppose that there is a boundary leaf $\lambda(R, S)$ of Λ^c that links some boundary leaf $\lambda(U, V)$ of Λ_d . Breaking symmetry, we assume that the points $\partial R, \partial U, \partial S, \partial V$ lie on the circle in that anticlockwise order. See Figure 9.11A. The cusp c is distinct from these points. Breaking symmetry we will assume that c lies in $[\partial R, \partial U]^5$. See Figure 9.11B. Let T be the branch line of N^c that is adjacent to S and not equal to R. Note that ∂T is on the opposite side of $\lambda(c, S)$ from ∂R . Lemma 9.10 implies that ∂T cannot lie in $[\partial U, \partial S]^5$. So ∂T lies in $[c, \partial U]^5$. See Figure 9.11C.

We now consider the location of the cusp d. Again by Lemma 9.10 the cusp d cannot lie in $[\partial R, \partial T]^5$. Breaking symmetry, there are two cases. Either d lies in $[\partial T, \partial U]^5$ or $[\partial U, \partial S]^5$.

Suppose that d lies in $[\partial T, \partial U]^{5}$. See Figure 9.11D. Let W be the branch line of N_d that is adjacent to V and not equal to U. Note

that ∂W is on the opposite side of $\lambda(d, V)$ from ∂U . Lemma 9.10 implies that ∂W cannot lie in $[\partial V, \partial T]^{5}$. So ∂W lies in $[\partial T, d]^{5}$. See Figure 9.11E. Thus the crowns Λ^{c} and Λ_{d} cross, as desired.

The case where d instead lies in $[\partial U, \partial S]^{5}$ is easier; we omit it. \Box

10. The link space

We now give a direct construction of the *link space* $L(\mathcal{V})$. With this done, and after obtaining several important properties, we prove Theorem 10.51. That is, we show that link spaces are *loom spaces*, in the sense of [54].

Remark 10.1. Here is one way to think of the link space construction, at least in the layered case. The upper and lower laminations $\Lambda^{\mathcal{V}}$ and $\Lambda_{\mathcal{V}}$ collapse to give a pair of dendrites. The fundamental group of the fibre acts on their product. Removing $\Delta_{\mathcal{V}}^2$ and then taking the *Guirardel* core [24] gives (a quotient of) the link space.

However, in the non-layered case the upper and lower laminations need not admit (projective) measures compatible with the action of $\pi_1(M)$ or any obvious subgroup. Thus the geometric steps of the construction must be replaced. Also we do not have the same uniformity of the action. Furthermore, we will need quite delicate topological control over $L(\mathcal{V})$; in fact we will show it is a copy of the plane. Also, we will require an in-depth combinatorial understanding of the *rectangles* in $L(\mathcal{V})$ in order to complete our programme of classifying pseudo-Anosov flows (without perfect fits).

Definition 10.2. Suppose that M is a three-manifold which is not necessarily orientable or compact. Suppose that \mathcal{T} is a taut ideal triangulation of M. Let \widetilde{T} be the induced taut ideal triangulation on the universal cover \widetilde{M} . Fix an orientation on \widetilde{M} . We say that \mathcal{T} is *locally veering* if \widetilde{T} has a transverse veering structure.

As an example, there is a locally veering triangulation of the Gieseking manifold with a single tetrahedron. The double cover is the veering triangulation shown in Figure 3.3.

Remark 10.3. Suppose that \mathcal{V} is a locally veering triangulation of a three-manifold M. Since all of our constructions occur in the universal cover \widetilde{M} , we may fix an orientation of \widetilde{M} and a transverse veering structure on $\widetilde{\mathcal{V}}$. We define $\Lambda^{\mathcal{V}}$ and $\Lambda_{\mathcal{V}}$ with respect to these choices. Making different choices may switch the laminations and may swap colours. \diamond

Definition 10.4. We define the *pair space* to be

$$\mathsf{P}(\mathcal{V}) = \{(\lambda, \mu) \in \Lambda^{\mathcal{V}} \times \Lambda_{\mathcal{V}} \mid \lambda \text{ and } \mu \text{ are linked} \}$$

The topology on $\mathsf{P}(\mathcal{V})$ is that of a subspace of a product.

We define an equivalence relation on points of $\mathsf{P}(\mathcal{V})$ as follows. If λ and λ' are asymptotic upper leaves and if μ links both then $(\lambda, \mu) \sim (\lambda', \mu)$. We do the same for asymptotic lower leaves. Finally we take the transitive closure. Let $[(\lambda, \mu)]$ be the equivalence class of (λ, μ) .

Lemma 10.5. An equivalence class $[(\lambda, \mu)]$ in $\mathsf{P}(\mathcal{V})$ has either one, two, four or infinitely many representatives. These correspond exactly to the cases that:

- the leaves λ and μ are both interior,
- one is interior and the other is boundary,
- the leaves are boundary about different cusps, or
- the leaves are boundary about a single cusp.

Proof.

- Suppose that λ and μ are interior leaves. By Lemma 8.17(5), the leaf λ has no asymptotic partner in $\Lambda^{\mathcal{V}}$. The same holds for μ .
- Breaking symmetry, suppose that μ is an interior leaf and $\lambda = \lambda(R, S)$ is a boundary leaf. Let c be the cusp such that N^c contains R and S. Breaking symmetry again, the leaf μ also links $\lambda(c, S)$. Let T be the other branch line adjacent to S. Applying Lemma 9.10 we have

 $[(\lambda,\mu)] = \{(\lambda(R,S),\mu), (\lambda(S,T),\mu)\}$

- Suppose that both λ and μ are boundary leaves, adjacent to distinct cusps c and d. Thus by Lemma 9.12, the crowns Λ^c and Λ_d cross, and $[(\lambda, \mu)]$ consists of four pairs. See Figure 9.8A.
- Suppose that both λ and μ are boundary leaves, both adjacent to the cusp c. Thus by Lemma 9.9, the crowns Λ^c and Λ_c interleave, and $[(\lambda, \mu)]$ consists of a countable collection of pairs. See Figure 9.8B.

We call the last type of equivalence class a *cusp class*.

Definition 10.6. The *link space* $L(\mathcal{V})$ is the quotient of $P(\mathcal{V})$, minus the cusp classes. That is:

$$L(\mathcal{V}) = P(\mathcal{V})/\sim - {\text{cusp classes}}$$

We give $L(\mathcal{V})$ a topology by realising it as a subspace of a quotient. \diamond

 \diamond

Definition 10.7. We now define the *upper foliation* $F^{\mathcal{V}}$ of $\mathsf{L}(\mathcal{V})$. It consists of two kinds of leaves. Suppose that $\lambda \in \Lambda^{\mathcal{V}}$ is an interior leaf. Then we take

$$\ell^{\lambda} = \{ [(\lambda, \mu)] \in \mathsf{L}(\mathcal{V}) \text{ for some } \mu \in \Lambda_{\mathcal{V}} \}$$

This is a non-cusp leaf of $F^{\mathcal{V}}$.

Suppose instead that c is a cusp and S is an upper branch line in N^c . Let $\lambda(c, S)$ be the corresponding upper cusp leaf. By Lemma 6.10(2), there are exactly two upper branch lines S' and S'' (in the boundary of N^c) that are adjacent to S. Take λ to be one of $\lambda(S', S)$ or $\lambda(S, S'')$. Then we define

$$\ell^{S} = \left\{ \left[(\lambda, \mu) \right] \in \mathsf{L}(\mathcal{V}) \, | \, \mu \in \Lambda_{\mathcal{V}} \text{ links } \lambda(c, S) \right\}$$

This is a cusp leaf of $F^{\mathcal{V}}$. (Note that applying Lemma 9.10 twice shows that ℓ^S does not depend on whether we chose $\lambda(S', S)$ or $\lambda(S, S'')$ above.)

 \diamond

We define the lower foliation $F_{\mathcal{V}}$ similarly.

Theorem 10.8. Suppose that M is a three-manifold equipped with a locally veering triangulation \mathcal{V} . Then we have the following.

- (1) The link space $L(\mathcal{V})$ is homeomorphic to \mathbb{R}^2 .
- (2) $F^{\mathcal{V}}$ and $F_{\mathcal{V}}$ are transverse foliations of $L(\mathcal{V})$.
- (3) Non-cusp leaves are dense in each of $F^{\mathcal{V}}$ and $F_{\mathcal{V}}$.
- (4) The induced action of $\pi_1(M)$ on $L(\mathcal{V})$ is continuous and faithful.

Suppose additionally that M is orientable and \mathcal{V} is transverse veering. Then we have the following.

- (5) There is a canonical orientation on $L(\mathcal{V})$.
- (6) The induced action of $\pi_1(M)$ on $L(\mathcal{V})$ is orientation preserving.

Before proving the theorem, we develop some structure. If M is orientable, and \mathcal{V} is transverse veering, then there are induced orientations in the universal cover. If not, then we appeal to Remark 10.3 to obtain such orientations in the universal cover.

Definition 10.9. A rectangle R in $L(\mathcal{V})$ is an embedding of $(0,1)^2$ into $L(\mathcal{V})$ that sends line segments parallel to the *y*-axis (*x*-axis) to arcs of the upper (lower) foliations.

Definition 10.10. Suppose that R is a rectangle in $L(\mathcal{V})$. Suppose that (ℓ_i) is a monotonic sequence of leaves of $R \cap F^{\mathcal{V}}$ (or of $R \cap F_{\mathcal{V}}$), exiting R. Then the set of accumulation points of (ℓ_i) is one of the four sides of R.

Let \overline{R} denote the closure of R in $L(\mathcal{V})$. As usual, we set $\partial R = \overline{R} - \operatorname{interior}(R) = \overline{R} - R$. Note that the sides of a rectangle R lie in ∂R . Note also that a side need not be connected. Any point of ∂R lying in two sides is called a *material corner* of R.

Definition 10.11. Suppose that R is a rectangle in $L(\mathcal{V})$. Note that the closure of R, taken in $P(\mathcal{V})/\sim$, consists of \overline{R} , together with some number of cusp classes. We say that such a cusp class p is an *ideal point* of R. We say that p is in the *interior* of a side of R if it is accumulated by only that side. We say that p is an *ideal corner* of R if it is accumulated by exactly two, adjacent, sides of R.

10.12. Edge rectangles. We now take up the task of building rectangles in $L(\mathcal{V})$.

Definition 10.13. Fix an edge e of $\widetilde{\mathcal{V}}$. Fix $(\lambda, \mu) \in \mathsf{P}(\mathcal{V})$. We say that a pair $(\lambda, \mu) \in \mathsf{P}(\mathcal{V})$ links e if both λ and μ link e. The edge rectangle $\mathsf{R}(e)$ is defined to be

$$\mathsf{R}(e) = \{ p \in \mathsf{L}(\mathcal{V}) \mid \text{every representative } (\lambda, \mu) \text{ of } p \text{ links } e \} \qquad \diamondsuit$$

Lemma 10.14. Suppose that e is an edge of $\widetilde{\mathcal{V}}$ with endpoints at the cusps c and d.

- (1) The edge rectangle R(e) is a rectangle in the sense of Definition 10.9.
- (2) The boundary of $\mathsf{R}(e)$ is contained in the union of four cusp leaves that alternatingly lie in $F^{\mathcal{V}}$ and $F_{\mathcal{V}}$. The closure of each side in $\mathsf{P}(\mathcal{V})/\sim$ is a closed interval connecting an ideal corner to a material corner. The former are the cusp classes coming from c and d.

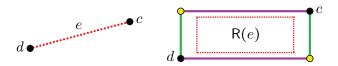


FIGURE 10.15. Left: a red edge e. Right: the edge rectangle R(e). The dotted, shrunken rectangle is intended to remind the reader that R(e) does not include its boundary. We have coloured the material corners yellow and the ideal corners black.

Proof. Breaking symmetry, we suppose that e is coloured red. We orient e from c to d. Lemma 9.9 tells us that the crowns Λ^c and Λ_c interleave, as do the crowns Λ^d and Λ_d .

Claim. There are boundary leaves

 $\lambda(S, S') \in \Lambda^c, \quad \lambda(U, U') \in \Lambda_c, \quad \lambda(T, T') \in \Lambda^d, \quad \lambda(V, V') \in \Lambda_d$

so that each links the next, cyclically.

Proof. Fix a layer K of a layering, chosen so that e lies in K. Let P be the maximal strip of majority red faces in K to the right of e. See Figure 10.16. When P is finite, we add a single majority blue face f' at the end of P. In this case, let b be the cusp of f' not meeting a red edge of P.

By construction, the boundary of P consists of one red edge, e, and the rest blue. Recall that τ^P and τ_P are the upper and lower tracks in $P \subset K$. Consider the blue edge $e' \subset \partial P$ adjacent to c. Since e and all interior edges of P are red, the face of P meeting e' contains a lower track-cusp u that points away from c. Again see Figure 10.16. Let Ube the branch line containing u. Similarly, let $e'' \subset \partial P$ be the blue edge adjacent to d. The face of P meeting e'' contains an upper track-cusp tthat points away from d. Let T be the branch line containing t.

Partition the blue edges of P into two sets: those connected either to c or to d by a sequence of blue edges (not passing through b in the case that P is finite). Call these the c-edges and the d-edges. Due to the colouring of the edges of P, the cusp line $\ell_K(c, U)$ cannot exit Pthrough a c-edge. Similarly, $\ell^K(d, T)$ cannot exit P through a d-edge. By Lemma 9.2, at least one must exit P, and hence the cusp leaves $\lambda(c, U)$ and $\lambda(d, T)$ link.

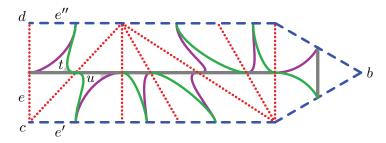


FIGURE 10.16. A possible (finite) strip of faces P starting at the edge e.

We make the same argument to the left of e. This produces branch lines S in N^c and V in N_d so that $\lambda(d, V)$ links $\lambda(c, S)$. Thus the points

$$c, \partial T, \partial U, d, \partial S, \partial V$$

appear in $S^1(\mathcal{V})$ in that anticlockwise order. Let T' be the branch line in N^d , adjacent to T, chosen so that c lies in $[\partial T', \partial T]^{\mathfrak{f}}$. We define S', U', and V' similarly. Applying Lemma 9.9 and Lemma 9.12 we deduce that the points

 $c, \partial S', \partial T, \partial U, \partial V', d, \partial T', \partial S, \partial V, \partial U'$

appear in $S^1(\mathcal{V})$ in that anticlockwise order. See Figure 10.17.

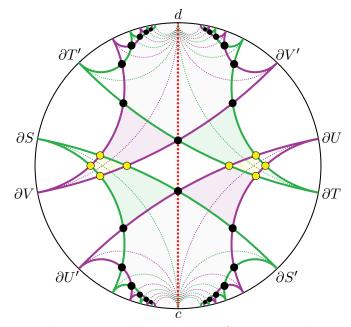


FIGURE 10.17. The upper and lower crowns for cusps at the two ends of an edge.

Recall that e meets the cusps c and d. Set $\Lambda^e = \Lambda^{(c,d)}$ as in Definition 8.22. Note that the leaves of Λ^e are exactly those of $\Lambda^{\mathcal{V}}$ that link e. We define Λ_e in similar fashion. By the claim immediately above, every λ in Λ^e links every μ in Λ_e . Thus $\Lambda^e \times \Lambda_e$ is a subset of $\mathsf{P}(\mathcal{V})$. By Lemma 8.24 this is a product of two copies of the Cantor set \mathcal{C} . Mapping this product to its quotient in $\mathsf{P}(\mathcal{V})/\sim$ is realised by the applying the Cantor function in each coordinate. That is, we replace ternary expansions by binary by replacing all twos by ones. Now, since $0.\overline{1} = 1.\overline{0}$ and applying Lemma 10.5, pairs and four-tuples of points are identified in the desired fashion. Thus the image in $\mathsf{P}(\mathcal{V})/\sim$ is homeomorphic to the closed square $[0, 1]^2$.

Note, however, that $\lambda(S, S')$ is smallest in $(\Lambda^e, \langle e \rangle)$. So, its adjacent boundary leaf in Λ^c , sharing the endpoint ∂S , does not link e. Thus any point $p \in \mathsf{L}(\mathcal{V})$, having a representative of the form $(\lambda(S, S'), \mu)$, is not in $\mathsf{R}(e)$. The same holds for $\lambda(U', U)$ as well as $\lambda(T', T)$ and $\lambda(V, V')$ in Λ_e . This proves that $\mathsf{R}(e)$ is homeomorphic to the open square $(0, 1)^2$. Fixing one coordinate and applying the Cantor function to the other produces the desired foliations, obtaining (1).

84 STEVEN FRANKEL, SAUL SCHLEIMER, AND HENRY SEGERMAN

We deduce that $\partial \mathsf{R}(e)$ lies in the union of the cusp leaves ℓ^S , ℓ_U , ℓ^T , and ℓ_V . Note that $\ell^S \cap \ell_V$ and $\ell^T \cap \ell_U$ give points of $\mathsf{L}(\mathcal{V})$. These are the material corners of $\mathsf{R}(e)$. On the other hand ℓ^S and ℓ_U have a common cusp class in $\mathsf{P}(\mathcal{V})/\sim$ coming from c. Similarly, ℓ^T and ℓ_V have a common cusp class coming from d. These are the ideal corners of $\mathsf{R}(e)$. This gives (2).

With Lemma 10.14 in hand (and recalling Remark 10.3), we make the following definition.

Definition 10.18. We now define the *induced orientation* on edge rectangles. Suppose that e is red. Then we orient the sides of $\mathsf{R}(e)$ as follows. The sides of $\mathsf{R}(e)$ contained in ℓ^S and ℓ^T are oriented towards the cusps c and d, respectively. The sides of $\mathsf{R}(e)$ contained in ℓ_U and ℓ_V are oriented away from the cusps c and d, respectively. This induces an orientation on $\mathsf{R}(e)$. Edge rectangles for blue edges are oriented using the opposite convention.

In the following, we will abuse notation and refer to a "cusp class coming from a cusp c" simply as c.

Remark 10.19. We have the following useful characterisation of points of $\partial \mathsf{R}(e)$: these are the classes where some (but not every) representative links e.

Lemma 10.20. Suppose that K is a layer of a layering. Then

$$\left\{\overline{\mathsf{R}(e)} \mid e \text{ is an edge of } K\right\}$$

is a closed cover of $L(\mathcal{V})$.

Proof. Fix any linking pair $(\lambda, \mu) \in \mathsf{P}(\mathcal{V})$. Let ℓ and m be the train lines in τ^K and τ_K given by Lemma 8.17(3). These cross. Consulting Figure 5.7 we deduce that ℓ and m are tangent to each other along some train interval, perhaps of length zero. Some edge or edges are transverse to this interval; any such edge e links both λ and μ . Thus $[(\lambda, \mu)]$ lies in $\overline{\mathsf{R}(e)}$.

10.21. Face rectangles.

Definition 10.22. Fix a face f in $\widetilde{\mathcal{V}}$. We say that a pair $(\lambda, \mu) \in \mathsf{P}(\mathcal{V})$ links f if the pair links at least one of edges of f. The face rectangle $\mathsf{R}(f)$ is defined to be

$$\mathsf{R}(f) = \{ p \in \mathsf{L}(\mathcal{V}) \mid \text{every representative } (\lambda, \mu) \text{ of } p \text{ links } f \} \qquad \diamondsuit$$

Suppose that e, e', and e'' are the edges of a face f. We choose the labels so that e' and e'' have the same colour, and the track-cusp of τ^f meets e''. Note that this implies that the track-cusp of τ_f meets e'. See Figure 5.7. From the definitions we deduce that the edge rectangles R(e), R(e'), and R(e'') are contained in R(f). However, R(f) is not the union of the edge rectangles. For example, there are points in $L(\mathcal{V})$ with one representative linking only e, and another representative linking only e', say. See the right side of Figure 10.23.

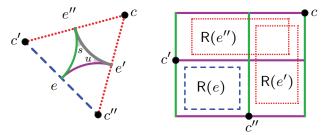


FIGURE 10.23. Left: a majority red triangle with upper and lower tracks shown. Right: the three edges e, e', e'' of a face f of $\tilde{\mathcal{V}}$ give three edge rectangles, all subrectangles of the face rectangle R(f).

Definition 10.24. Let Q and R be rectangles. We say that Q southnorth (west-east) spans R if $Q \cap R$ contains a leaf of $R \cap F^{\mathcal{V}}$ (of $R \cap F_{\mathcal{V}}$).

Lemma 10.25. Suppose that f is a face of $\widetilde{\mathcal{V}}$ with edges e, e', and e''. Suppose that e' and e'' have the same colour, and that the track cusp of τ^f meets e''. Suppose that c, c', and c'' are the cusps opposite e, e', and e'' respectively.

- (1) The face rectangle R(f) is a rectangle in the sense of Definition 10.9.
- (2) The boundary of R(f) is contained in a union of six cusp leaves. Two sides of R(f) are segments connecting the ideal corner c to distinct material corners. The two remaining sides meet two material corners and contain c' and c'' respectively.
- (3) The edge rectangles R(e') and R(e'') respectively south-north and west-east span the face rectangle R(f).

Proof. Breaking symmetry, suppose that e' and e'' are red and e is blue. Let s be the track-cusp of τ^f on e''; let u be the track-cusp of τ_f on e'. Let S be the upper branch line through s; let U be the lower branch line through u.

Claim. The intersection $\overline{\mathsf{R}(e)} \cap \overline{\mathsf{R}(e')}$ is equal to $\ell^S \cap \partial \mathsf{R}(e)$.

Proof. Suppose that p is a point of $L(\mathcal{V})$. Thus p is not a cusp class. We claim that the following are equivalent.

86 STEVEN FRANKEL, SAUL SCHLEIMER, AND HENRY SEGERMAN

- (a) The point p lies in $\mathsf{R}(e) \cap \mathsf{R}(e')$.
- (b) The point p has representatives (λ, μ) and (λ', μ') , where (λ, μ) links e, where (λ', μ') links e', where λ and λ' are distinct and asymptotic, and where μ and μ' are asymptotic.
- (c) The point p has representatives (λ, μ) and (λ', μ') , where (λ, μ) links e, where (λ', μ') links e', where λ and λ' are the distinct boundary leaves sharing the endpoint ∂S , and where μ and μ' are asymptotic.
- (d) The point p lies in $\ell^S \cap \partial \mathsf{R}(e)$.

Statement (a) implies the first half of statement (b) by definition. Consulting the left-hand side of Figure 10.23, we see that λ does not link e' and that λ' does not link e, so λ and λ' are distinct. The various leaves are asymptotic by Lemma 10.5. Statement (b) implies statement (a) by definition.

Statement (b), and Lemma 8.17(5), imply that λ and λ' are boundary leaves. They share an endpoint; examining the track τ^f this endpoint must be ∂S . Thus (b) implies (c); the converse direction follows from the definition of asymptotic.

The first part of statement (c) implies that p lies on ℓ^S . Since (λ, μ) links e, but (λ', μ') does not, Remark 10.19 tells us that the point p lies in $\partial \mathsf{R}(e)$. This gives (d). To see the converse, since p lies in ℓ^S , we may choose two representatives, (λ, μ) and (λ', μ) , so that λ and λ' are distinct asymptotic boundary leaves sharing the endpoint ∂S and λ links e while λ' links e'. If μ links e then it also links e' and we are done. If not, then as p lies in $\partial \mathsf{R}(e)$, we deduce that μ is asymptotic to some μ' which links e. Replacing μ with μ' proves the claim.

Similarly, the intersection $\overline{\mathsf{R}(e)} \cap \overline{\mathsf{R}(e'')}$ is equal to $\ell_U \cap \partial \mathsf{R}(e)$.

We adopt the following notation. Set $R_{00} = \mathsf{R}(e)$. From $\mathsf{R}(e')$ we remove the open interval $\ell_U \cap \mathsf{R}(e')$ to obtain a pair of open rectangles R_{10} and R_{11} . We choose these so that \overline{R}_{00} and \overline{R}_{10} intersect in an arc; thus $\overline{R}_{00} \cap \overline{R}_{10}$ is exactly $\ell^S \cap \partial \mathsf{R}(e)$. Appealing to Lemma 10.14(2) this interval is homeomorphically embedded in the boundaries of R_{00} and R_{10} . We cut $\mathsf{R}(e'')$ using the interior interval $\ell^S \cap \mathsf{R}(e'')$ into a pair of rectangles R_{01} and R'_{11} . Again R_{00} and R_{01} are nicely glued along $\ell_U \cap \partial \mathsf{R}(e)$. We claim that $R'_{11} = R_{11}$. To see this, note that if λ and μ link each other, link e', and neither link e, then necessarily both link e''.

We deduce that the closures of the four rectangles R_{00} , R_{10} , R_{11} , and R_{01} meet cyclically along subintervals of ℓ^S and ℓ_U . The only point contained in all four closures is their common material corner $\ell^S \cap \ell_U$. This proves (1). Conclusion (2) follows from (1) and Lemma 10.14(2).

The two parts of Conclusion (3) follow from the decomposition of $\mathsf{R}(f)$ given above.

Lemma 10.26. Suppose that K is a layer of a layering. Suppose that e is an edge of K. Suppose that s is a side of R(e). Then there is a face of K whose face rectangle contains the interior of s.

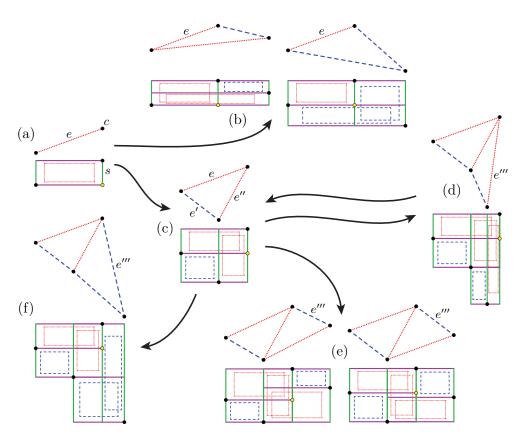


FIGURE 10.27. The logic of the proof of Lemma 10.26. The material point at the end of the side s is marked with a yellow dot.

Proof. Breaking symmetry, we suppose that e is red and s is the east side of R(e). Let c be the cusp corresponding to the northeastern ideal corner of R(e). See Figure 10.27(a). Let f be the face of K incident to e so that R(f) extends to the south or east of R(e).

Label the edges of f as e, e', and e'', ordered anticlockwise. Thus e'' is the other edge of f incident to c. There are now two cases as e'' is blue or red. If e'' is blue then the interior of s lies in $\mathsf{R}(f)$ and we are done. The two cases are shown in Figure 10.27(b).

Suppose instead that e'' is red. See Figure 10.27(c). Suppose that f' is the face that meets f along e''. Let e''' be the edge of f' that meets c. There are two cases as e''' is red or blue.

- If e''' is red then s again lies in $\partial \mathsf{R}(f')$. So, in this case, we replace f by f' and continue rotating about c in the anticlockwise direction. See Figure 10.27(d). By Lemma 5.33 we do not revisit this case forever, and must eventually find that e''' is blue.
- If e''' is blue then there are two cases, as the remaining edge of f' is red (Figure 10.27(e), two possible combinatorial configurations) or blue (Figure 10.27(f)). In all cases, the interior of s lies in $\mathsf{R}(f')$ and we are done.

Lemma 10.28. Suppose that K is a layer of a layering. Then

 $\{\mathsf{R}(f) \mid f \text{ is a face of } K\}$

is an open cover of $L(\mathcal{V})$. This cover has no finite subcover.

Proof. Fix a point p in $L(\mathcal{V})$. By Lemma 10.20 there is some edge e in K so that p lies in $\overline{\mathsf{R}(e)}$. Suppose that p lies in $\mathsf{R}(e)$. Then let f be either of the two faces in K incident to e. Thus $\mathsf{R}(e) \subset \mathsf{R}(f)$, proving the first statement. Suppose instead that p lies in $\partial \mathsf{R}(e)$. If p lies in the interior of a side of $\mathsf{R}(e)$ then we are done by Lemma 10.26. The final possibility is that p is a material corner of $\mathsf{R}(e)$. Let s be either of the sides of $\mathsf{R}(e)$ meeting p. By Lemma 10.26, we obtain a face f so that the interior of s lies in $\mathsf{R}(f)$. We deduce that p lies in the interior of a side s' of some edge rectangle in $\mathsf{R}(f)$. Applying Lemma 10.26 again proves the first statement.

Finally, note that any finite union of face rectangles is incident to only finitely many cusp classes. Thus the open cover by face rectangles has no finite subcover. $\hfill \Box$

Proof of Theorem 10.8. Fix K, a layer of a layering \mathcal{K} . We fix one edge e_0 of K; we order the faces (f_i) of K by their combinatorial distance from e_0 and break ties arbitrarily. Set $\mathcal{L}_k = \bigcup_{i=0}^k \mathsf{R}(f_i)$.

We claim that \mathcal{L}_k is homeomorphic to a closed disk with k + 3 points removed from its boundary. The base case of $\mathcal{L}_0 = \mathsf{R}(f_0)$ follows from Lemma 10.25(2). To pass from \mathcal{L}_k to \mathcal{L}_{k+1} we note that $\mathcal{L}_k \cap \mathsf{R}(f_{k+1})$ is an edge rectangle.

We now take $D_k \subset \mathcal{L}_k$ to be a compact disk, obtained from \mathcal{L}_k by removing small neighbourhoods of the k + 3 cusp classes. By appropriately shrinking these neighbourhoods we arrange that $D_k \subset D_{k+1}$. By Lemma 10.28, the link space $\mathsf{L}(\mathcal{V})$ is the increasing union of the closed disks D_k . Thus $\mathsf{L}(\mathcal{V})$ is a non-compact connected surface without boundary so that any compact subsurface is planar. By Kerékjártó's Hauptsatz der Flächentopologie für offen Flächen [63, page 170], we deduce that $L(\mathcal{V})$ is homeomorphic to the plane, as desired. (See also [48, Theorem 1].) This gives (1).

By Lemma 10.25(1), we have that $F^{\mathcal{V}}$ and $F_{\mathcal{V}}$ are foliations and are transverse inside of every face rectangle. By Lemma 10.28 these cover $L(\mathcal{V})$, and we obtain (2). From Lemma 8.24, we obtain (3).

The action of $\pi_1(M)$ on $S^1(\mathcal{V})$ preserves the laminations (perhaps swapping them), hence the induced action preserves the foliations (perhaps swapping them). The action of $\pi_1(M)$ on $\widetilde{\mathcal{V}}$ sends faces to faces so the action on $\mathsf{L}(\mathcal{V})$ sends face rectangles to face rectangles. Thus the action is continuous.

Note that $\pi_1(M)$ acts faithfully on the edges of $\widetilde{\mathcal{V}}$. So fix $\gamma \in \pi_1(M)$ as well as distinct edges e and e' with $\gamma(e) = e'$. If $\mathsf{R}(e) = \mathsf{R}(e')$ then the cusps at the ends of e and e' must agree, by Lemma 10.14(2). However, this contradicts Lemma 5.29. We deduce that the action on $\mathsf{L}(\mathcal{V})$ is faithful. Thus we obtain (4).

Suppose now that M is oriented and that \mathcal{V} is transverse veering. Suppose that f is a face of K, the given layer of \mathcal{K} . Let e, e', and e'' be the three edges of f, labelled as in Figure 10.23. The combinatorics of $\mathsf{R}(f)$ (see Lemma 10.25(2)) implies that the induced orientation on $\mathsf{R}(e')$ and $\mathsf{R}(e'')$ agrees on their intersection. Furthermore, the induced orientations on $\partial \mathsf{R}(e)$ and $\partial \mathsf{R}(e')$ disagree on their intersection. The same holds on the intersection of $\partial \mathsf{R}(e)$ and $\partial \mathsf{R}(e'')$. This induces an orientation on $\mathsf{R}(f)$. The same holds for any face of K. By Lemma 10.28, and since face rectangles (for faces in K) are either disjoint or intersect in an edge rectangle, this induces an orientation on K. Note that any other layer K' of \mathcal{K} shares infinitely many faces with K, and thus has the same orientation. Finally, any other layering is made up of the same faces as \mathcal{K} . Thus we obtain (5).

The action of $\pi_1(M)$ on \mathcal{V} preserves the red and blue edges and the transverse orientation. Also the action of $\pi_1(M)$ does not swap the laminations and thus does not swap the foliations. Thus it preserves the given orientation of face rectangles. Thus we obtain (6).

10.29. Cardinal directions. Applying Theorem 10.8(1) we deduce that F^{ν} and F_{ν} are orientable. Thus, in addition to the choices made in Remark 10.3, we fix an arbitrary orientation on F_{ν} ; we call this orientation *east*. This together with Theorem 10.8(5) determines an orientation on F^{ν} , which we will call *north*. As usual, the opposite of east is *west*, and the opposite of north is *south*.

90 STEVEN FRANKEL, SAUL SCHLEIMER, AND HENRY SEGERMAN

Suppose that p and q are points of $L(\mathcal{V})$. Suppose that $\rho = (\rho_i)$ is a *polygonal path* from p to q. That is, each ρ_i is an interval in some leaf, and for all i, the arcs ρ_i and ρ_{i+1} are in opposite foliations. If every ρ_i lying in $F_{\mathcal{V}}$ is oriented to the east, then we say that q is to the east of p. We make similar definitions for the other cardinal directions.

Lemma 10.30. The relation to the east of gives a partial order on $L(\mathcal{V})$. The same holds for the other three cardinal directions.

Proof. Transitivity follows by concatenating. Antisymmetry follows because leaves of $F^{\mathcal{V}}$ and $F_{\mathcal{V}}$ are properly embedded lines, which thus separate $L(\mathcal{V})$.

For the remainder of the paper we require all rectangles $R: (0,1)^2 \to \mathsf{L}(\mathcal{V})$ to send oriented segments in the positive *y*-direction (*x*-direction) to oriented segments of $F^{\mathcal{V}}(F_{\mathcal{V}})$.

Lemma 10.31. With the choice of orientations of $F^{\mathcal{V}}$ and $F_{\mathcal{V}}$ as above we have the following. An edge $e \in \widetilde{\mathcal{V}}$ is red if and only if the northeast and southwest corners of $\mathbb{R}(e)$ are ideal.

Proof. We refer to the proof of Lemma 10.14, where e was assumed to be red. With notation as in that lemma, we have that

$$c, \partial U, \partial V', d, \partial T', \partial S,$$

appear in $S^1(\mathcal{V})$ in that anticlockwise order. See Figure 10.17. Fix $[(\lambda, \mu)] \in \mathsf{R}(e)$ so that both λ and μ are interior leaves. Breaking symmetry, we may assume that $\partial_+\mu$ lies in $[\partial U, \partial V']^{\mathfrak{I}}$. Since $\mathsf{L}(\mathcal{V})$ is connected, we deduce that $\partial_+\lambda$ lies in $[\partial T', \partial S]^{\mathfrak{I}}$. Thus ℓ_U and ℓ^S both point away from c. Thus c lies in the southwest corner of $\mathsf{R}(e)$. \Box

In this paper, all figures showing parts of $L(\mathcal{V})$ are drawn using this choice of orientation on $F^{\mathcal{V}}$ and on $F_{\mathcal{V}}$.

10.32. Tetrahedron rectangles.

Definition 10.33. Fix a tetrahedron t in $\widetilde{\mathcal{V}}$. We say that a pair $(\lambda, \mu) \in \mathsf{P}(\mathcal{V})$ links t if the pair links at least one of the six edges of t. The *tetrahedron rectangle* $\mathsf{R}(t)$ is defined to be

$$\mathsf{R}(t) = \{ p \in \mathsf{L}(\mathcal{V}) \mid \text{every representative } (\lambda, \mu) \text{ of } p \text{ links } t \} \qquad \diamondsuit$$

Lemma 10.34. Suppose that t is a tetrahedron of $\widetilde{\mathcal{V}}$. Let f and g be the upper faces of t and also f' and g' be the lower faces.

(1) The tetrahedron rectangle R(t) is a rectangle in the sense of Definition 10.9.

THERE AND BACK AGAIN

- (2) The boundary of R(t) is contained in a union of eight cusp leaves. There are four material corners. Each of the four sides contains exactly one ideal point, corresponding to one of the four cusps of t.
- (3) The tetrahedron rectangle R(t) is equal to both $R(f) \cup R(g)$ and $R(f') \cup R(g')$. Moreover, R(f) and R(g) both south-north span R(t), while R(f') and R(g') both west-east span R(t).
- (4) No pair of ideal points in the boundary of R(t) share a common leaf.

Proof. It follows from the definitions that $\mathsf{R}(f) \cup \mathsf{R}(g) \subset \mathsf{R}(t)$ and, similarly, $\mathsf{R}(f') \cup \mathsf{R}(g') \subset \mathsf{R}(t)$.

Claim. $\mathsf{R}(t) \subset \mathsf{R}(f) \cup \mathsf{R}(g)$ and $\mathsf{R}(t) \subset \mathsf{R}(f') \cup \mathsf{R}(g')$.

Proof of Claim. Let $e = f \cap g$ and $e' = f' \cap g'$ be the upper and lower (respectively) edges of t. The remaining four edges of t are the equator of t.

Let $(\lambda, \mu) \in \mathsf{P}(\mathcal{V})$ be a representative of a point of $\mathsf{R}(t)$. Then there is some edge of t that links both λ and μ . If (λ, μ) links an equatorial edge then it lies in $\mathsf{R}(f) \cup \mathsf{R}(g)$ and this establishes the claim. Suppose not. We deduce that λ links a pair of opposite equatorial edges and μ links the remaining pair of opposite equatorial edges. Thus (λ, μ) links e. This proves the first half of the claim; the second half is similar. \Box

The claim proves the first statement of (3). By Lemma 10.25(3), the rectangle R(e) south-north spans both R(f) and R(g). Thus R(e) south-north spans R(t). Since R(f) contains R(e), we deduce that R(f) south-north spans R(t). The other three statements of (3) are proved similarly.

Breaking symmetry, suppose that the upper edge e is red. Note, by Lemma 10.25(3), that R(e) is a subrectangle of, and south-north spans, both R(f) and R(g). See Figure 10.27(e). Thus R(t) is a rectangle, and we obtain (1).

Note that R(f) and R(g) share precisely two cusp classes, namely those on the boundary of R(e). Thus there are four cusp classes in $\partial R(t)$. No two can be in a single side as that would give a cusp leaf meeting two cusp classes, contradicting Corollary 7.11. This gives (2).

Finally, suppose that a and c are cusps in the southern and northern sides of R(t) respectively. Again appealing to Corollary 7.11, we find that a and c cannot lie on a common leaf. This gives (4).

The next result is needed to relate the combinatorics of $\widetilde{\mathcal{V}}$ to the combinatorics of rectangles in $L(\mathcal{V})$.

Lemma 10.35. Suppose that f and t are, respectively, a face and a tetrahedron of $\tilde{\mathcal{V}}$. Then $f \subset t$ if and only if $\mathsf{R}(f) \subset \mathsf{R}(t)$.

Proof. The forwards direction follows from Lemma 10.34(3).

We prove the contrapositive of the backwards direction. Suppose that f is not a face of t. Fix a layering \mathcal{K} of \mathcal{V} . We break symmetry and suppose that f is contained in a layer K, of \mathcal{K} , that lies above t. Furthermore, we take K to be the lowest such layer in \mathcal{K} .

Suppose that the upper faces of t lie in K. Thus there is some edge, say e, of f that separates f (in K) from the upper faces of t. Thus the cusp of f not meeting e cannot lie in a side of R(t) and we are done. See Figures 10.23 and 10.27(e).

Suppose instead that the upper faces of t do not lie in K. In this case let e be the edge that is removed from K in order to obtain the immediately lower layer. We deduce that e is an edge of f. Let c and d be the endpoints of e. The faces of t are all strictly below K, hence e is not an edge of t. Therefore by Lemma 5.29, no edge of t connects c and d. Therefore at least one of c or d does not lie in any side of R(t). Therefore R(f) is not a subset of R(t) and we are done.

10.36. All rectangles. We now prove that the tetrahedron rectangles control all rectangles of $\widetilde{\mathcal{V}}$.

Theorem 10.37. Suppose that R is a rectangle in $L(\mathcal{V})$. Then there is a tetrahedron t of $\widetilde{\mathcal{V}}$ so that $R \subset R(t)$.

Before giving the proof we need several lemmas.

Lemma 10.38. Suppose that K is a layer of a layering and R is a rectangle. Then R is south-north spanned by at most finitely many edge rectangles R(e) for e in K. The same holds west-east.

Proof. We consider only the south-north case. Applying the second statement of Lemma 8.24, we choose distinct non-cusp leaves $m, m' \in F_{\mathcal{V}}$ which intersect R. For any edge e, if its rectangle $\mathsf{R}(e)$ south-north spans R, then m and m' both cross $\mathsf{R}(e)$.

Since m is non-cusp, by Definition 10.7, there is a unique leaf μ of $\Lambda_{\mathcal{V}}$ so that

 $m = \left\{ \left[(\lambda, \mu) \right] \in \mathsf{L}(\mathcal{V}) \text{ for some } \lambda \in \Lambda^{\mathcal{V}} \right\}$

Let μ' be the corresponding leaf for m'. Thus μ and μ' are distinct interior leaves. Lemma 8.17(3) provides train lines m_K and m'_K carried by the train track τ_K with the same endpoints as μ and μ' respectively. Note that for any edge e in K, if the leaf m crosses $\mathsf{R}(e)$ then the train line m_K links e. By Lemma 8.17(5), the train lines m_K and m'_K share no endpoints; thus they fellow travel for at most a finite collection of edges E of K. Thus, at most |E| edge rectangles south-north span the subrectangle of Rbetween m and m'. Therefore, at most |E| edge rectangles south-north span R.

Definition 10.39. Let f be a face with edges e, e', and e''. The median of $\mathsf{R}(f)$ is the intersection $\overline{\mathsf{R}(e)} \cap \overline{\mathsf{R}(e')} \cap \overline{\mathsf{R}(e'')}$.

In the right-hand side of Figure 10.23, the median is the central yellow dot.

Lemma 10.40. Suppose that f is a face with edges e, e', and e'', where e has the minority colour in f. If R is a rectangle that contains the median of R(f) then R is spanned by at least one of R(e') or R(e'').

Proof. Breaking symmetry, suppose that e is blue while e' and e'' are red. For example, see Figure 10.23. Since R contains the median, it cannot extend out of $\mathsf{R}(f)$ to the west or south; the cusp leaves running through the median end at ideal points in the sides of $\mathsf{R}(f)$. The rectangle R may extend out of $\mathsf{R}(f)$ to either the east or north, but not both. This is because of the northeastern ideal corner of $\mathsf{R}(f)$.

We apply Lemma 10.25(3). If R extends out of $\mathsf{R}(f)$ to the east then R is south-north spanned by $\mathsf{R}(e')$. If it extends out the north then it is west-east spanned by $\mathsf{R}(e'')$. If R is contained in $\mathsf{R}(f)$ then it is spanned by both edge rectangles.

Lemma 10.41. Suppose that K is a layer of a layering and R is a rectangle. Then there is an edge e in K so that R(e) either south-north or west-east spans R.

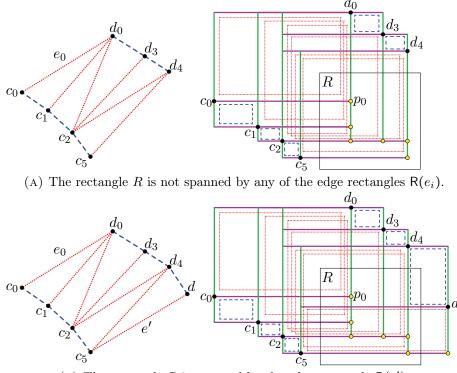
Proof. By Lemma 10.20, there is an edge e_0 in K so that $R \cap \mathsf{R}(e_0)$ is non-empty. Since R is open, we also have that $R \cap \mathsf{R}(e_0)$ is non-empty. Breaking symmetry, suppose that e_0 is red. If $\mathsf{R}(e_0)$ does not span Rin either direction, then R contains precisely one of the two material corners of $\mathsf{R}(e_0)$. Breaking symmetry again and applying Lemma 10.31, we assume that R contains p_0 , the southeastern corner of $\mathsf{R}(e_0)$.

Consider now the maximal strip $P \subset K$ of edges and triangles $(f_i, e_i)_{i \ge 1}$ so that

- (1) all edges e_i are red,
- (2) all triangles f_i are majority red,
- (3) e_0 is contained in f_1 ,
- (4) e_i is contained in f_i (and in f_{i+1} when f_i is not the last triangle in P),
- (5) R contains p_i , the southeastern material corner of $\mathsf{R}(e_i)$.

94 STEVEN FRANKEL, SAUL SCHLEIMER, AND HENRY SEGERMAN

Let c_0 and d_0 be the endpoints of e_0 . We label the other vertices of P as follows. Suppose that we have labelled the vertices of the edges e_0, \ldots, e_{k-1} . Two of the vertices of f_k are already labelled. The remaining vertex of f_k receives the label c_k if we turn left through f_k when travelling from e_{k-1} to e_k , or the label d_k if we turn right. For an example, see the left side of Figure 10.42.



(B) The rectangle R is spanned by the edge rectangle $\mathsf{R}(e')$.

FIGURE 10.42. A possible strip P and its corresponding edge rectangles. A possible rectangle R is drawn in black.

Claim. The closure of $\mathsf{R}(e_k)$ contains p_0 .

Proof. The base case of the induction is trivial. Suppose that the claim holds for e_k . Breaking symmetry, suppose that the southwest corner of $\mathsf{R}(f_{k+1})$ is ideal. See Figure 10.43C. By the inductive hypothesis, p_0 is in the closure of $\mathsf{R}(e_k)$: the western half of $\mathsf{R}(f_{k+1})$. Note that $\mathsf{R}(e_{k+1})$ is the southern half; thus $\mathsf{R}(e_k)$ and $\mathsf{R}(e_{k+1})$ intersect non-trivially, in a rectangle lying in the southwest of $\mathsf{R}(f_{k+1})$. Again see Figure 10.43C. Since R contains p_{k+1} , the north side of R is (perhaps non-strictly) south of d_{k+1} . Since R contains p_0 , this and Lemma 10.30 means that p_0 is strictly south of d_{k+1} . Thus p_0 is contained in the closure of $\mathsf{R}(e_{k+1})$. \Box

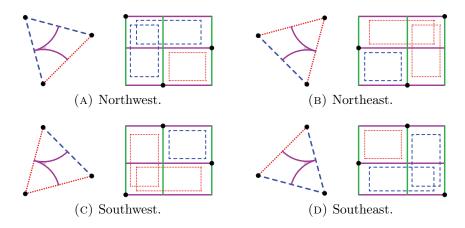


FIGURE 10.43. The four possible face rectangles, labelled by the intercardinal direction of the ideal corner.

Claim. Every $d_{k'}$ is northeast of every c_k .

Proof. The previous claim implies that the northeast (southwest) corner of $\mathsf{R}(e_k)$ is northeast (southwest) of p_0 . Thus all $d_{k'}$ are northeast of p_0 , and all c_k are southwest of p_0 . Now Lemma 10.30 gives the claim. \Box

Claim. The strip P is finite.

Proof. Suppose that P is infinite. We produce a sequence of strips (P_i) below $P = P_0$, where P_{i+1} is obtained from P_i by flipping down through the first pair of triangles in P_i that form the top of a tetrahedron. Such a pair must exist by Lemma 5.33. Note that the vertices and boundary edges of P_{i+1} are the same as those of P_i , and hence the same as those of $P_0 = P$. Let P_n be the first strip that contains an interior blue edge, e_{∇} say. Note that K exists by Corollary 6.12 (for lower branch lines). An example sequence of strips is shown in Figure 10.44.

The edge e_{∇} connects vertices on opposite sides of the strip P_n . Suppose that the endpoints of e_{∇} are c_k and $d_{k'}$. Applying Lemma 10.31, we find that one of c_k and $d_{k'}$ is southeast of the other. By Lemma 10.30 this contradicts the previous claim.

We finish the proof of Lemma 10.41 as follows. Let e_n be the last edge of P. Let f' be the face adjacent to e_n that is not in P. Either f'is majority blue (see Figure 10.43D) or majority red (see Figure 10.43B or Figure 10.43C). In the majority blue case, R contains the median of $\mathsf{R}(f')$, so by Lemma 10.40 we are done. In the majority red case, let e' be the other red edge of f'. Since P is a maximal strip, R does not contain the southeastern corner of $\mathsf{R}(e')$. Thus R is spanned by $\mathsf{R}(e')$ (south-north in the case of Figure 10.43B, and west-east in the case of Figure 10.43C) and we are done. $\hfill \Box$

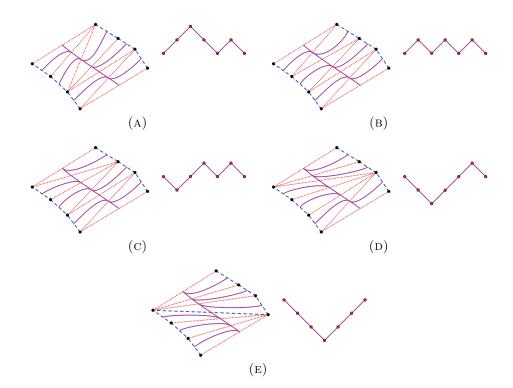


FIGURE 10.44. On the left in each subfigure we see a strip of triangles from above. On the right, we see a side view, showing the height of the mid-curve through the strip. In particular, the top edge of a tetrahedron appears as a local maximum of the curve.

Proof of Theorem 10.37. It suffices to consider the case when R is maximal. Fix K, a layer of a layering. By Lemma 10.41, there is an edge of K whose edge rectangle spans R. Breaking symmetry, we suppose that R is south-north spanned. By Lemma 10.38, the set E of edges in K, whose rectangles south-north span R, is finite. For $e, e' \in E$ we say that R(e) is to the west of R(e') if

- the west side of R(e) is to the west of the west side of R(e') or, in the case of a tie,
- the east side of R(e) is to the west of the east side of R(e').

Let e_{\triangleleft} be any edge whose rectangle $\mathsf{R}(e_{\triangleleft})$ is the furthest to the west. (The subscript indicates a cone pointing to the west.) Breaking symmetry, suppose that e_{\triangleleft} is red. Let f_{\triangleleft} be the face containing e_{\triangleleft} and so that the (material) southeastern corners of $\mathsf{R}(e_{\triangleleft})$ and $\mathsf{R}(f_{\triangleleft})$ coincide.

There are four possible face rectangles, depending on which corner is ideal. See Figure 10.43.

Claim. The rectangle $\mathsf{R}(f_{\triangleleft})$ has its ideal corner to its northeast.

Proof. We rule out three of the four cases.

- By assumption, the southeastern corner of $\mathsf{R}(f_{\triangleleft})$ is material.
- Suppose that the ideal corner of $\mathsf{R}(f_{\triangleleft})$ is in the southwest, as shown in Figure 10.43C. Let *e* be the other red edge of f_{\triangleleft} . Note that $\mathsf{R}(e)$ extends further to the north than $\mathsf{R}(e_{\triangleleft})$. Since *R* is maximal, it meets the west side of $\mathsf{R}(e_{\triangleleft})$. Thus $\mathsf{R}(e)$ also spans *R*; we deduce that $e \in E$. This contradicts our assumption that e_{\triangleleft} is the westmost edge in *E*.
- A similar argument rules out the ideal corner being in the northwest. See Figure 10.43A.

Since R is maximal, its west side contains the cusp class at the west side of $\mathsf{R}(f_{\triangleleft})$. We have a similar situation on the east of R, with an eastmost edge e_{\triangleright} and face f_{\triangleright} . See Figure 10.45.

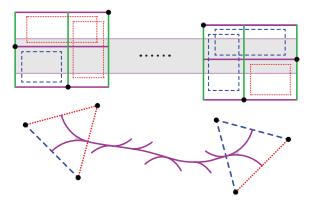


FIGURE 10.45. Above: An example of a maximal rectangle R (shaded). It has a westmost south-north spanning edge rectangle that is in the east of a face rectangle $R(f_{\triangleleft})$ as in Figure 10.43B. It also has an eastmost south-north spanning edge rectangle that is in the west of a face rectangle $R(f_{\triangleright})$ as in Figure 10.43A. Below: a sketch of the corresponding strip of triangles P in K, connecting f_{\triangleleft} with f_{\triangleright} .

Since K is a copy of the Farey triangulation (Lemma 4.6), there is a unique strip of triangles P connecting f_{\triangleleft} with f_{\triangleright} . By Theorem 10.8(3), we may take m to be a non-cusp leaf of $F_{\mathcal{V}}$ meeting R. By Lemma 8.17(3), there is a corresponding train line $m_K \subset \tau_K$. Note that $m_K \cap \tau_P$ contains a train interval which runs from the track-cusp in f_{\triangleleft} to the track-cusp in f_{\triangleright} . These track-cusps point towards each other, so there is at least one large switch of τ_P at an edge in the interior of P. The two faces incident to such an edge are the upper two faces of a tetrahedron. Moving P down through such a tetrahedron has the effect of performing a split on τ_P . After finitely many such moves, P consists of two faces only. These are thus the top two faces of a tetrahedron t. Thus R is contained in (and in fact equal to) $\mathsf{R}(t)$.

10.46. Loom spaces. We now recall the definition of a loom space from our previous paper [54, Definition 2.12].

Suppose that \mathcal{L} is a copy of \mathbb{R}^2 equipped with a pair of transverse foliations $F^{\mathcal{L}}$ and $F_{\mathcal{L}}$. We define rectangles in \mathcal{L} just as in Definition 10.9. We define the sides of rectangles just as in Definition 10.10. In both cases, we replace $\mathsf{L}(\mathcal{V})$, $F^{\mathcal{V}}$, and $F_{\mathcal{V}}$ with \mathcal{L} , $F^{\mathcal{L}}$, and $F_{\mathcal{L}}$.

Definition 10.47. Suppose that R is a rectangle in \mathcal{L} . Suppose that $f_R: (0,1)^2 \to R$ is an associated embedding. We say that R is a *southwest cusp rectangle* if there is a continuous extension of f_R to a homeomorphism

$$\overline{f}_R: [0,1]^2 - \{(0,0)\} \to \overline{R}$$

We call the southern and western sides of R its *cusp sides*. We orient these to the east and north respectively. We define the other three intercardinal cusp rectangles, and their cusp sides, similarly.

Definition 10.48. Suppose that R is a rectangle in \mathcal{L} . Suppose that $f_R: (0,1)^2 \to R$ is an associated embedding. We say that R is a *loom-tetrahedron rectangle* if there are $a, b, c, d \in (0,1)$ and a continuous extension of f_R to a homeomorphism

$$\overline{f}_R: [0,1]^2 - \{(a,0), (1,b), (c,1), (0,d)\} \to \overline{R} \qquad \qquad \diamondsuit$$

Definition 10.49. Suppose that \mathcal{L} is a copy of \mathbb{R}^2 equipped with a pair of a pair of transverse foliations $F^{\mathcal{L}}$ and $F_{\mathcal{L}}$. We say that \mathcal{L} is a *loom space* if it satisfies the following three axioms.

- (1) For every cusp side s of every cusp rectangle R, there is a rectangle Q containing an initial open interval of s.
- (2) For every rectangle R, there is a loom-tetrahedron rectangle Q containing R.
- (3) For every loom-tetrahedron rectangle Q, and for every parametrisation f_Q (as in Definition 10.48), we have that $a \neq c$ and $b \neq d$.

Definition 10.50. Suppose that \mathcal{L} and \mathcal{M} are loom spaces. Suppose that $f: \mathcal{L} \to \mathcal{M}$ is a homeomorphism. We say that f is a *loom isomorphism* if it sends leaves to leaves. \diamond

We now show that link spaces are loom spaces.

Theorem 10.51. Suppose that M is a three-manifold equipped with a locally veering triangulation \mathcal{V} .

- (1) The link space $L(\mathcal{V})$, equipped with the foliations $F^{\mathcal{L}}$ and $F_{\mathcal{L}}$ is a loom space.
- (2) Every loom-tetrahedron rectangle is a tetrahedron rectangle, and conversely.
- (3) The action of $\pi_1(M)$ is faithful and by loom automorphisms.

Proof. By Theorem 10.8(1) the link space $\mathsf{L}(\mathcal{V})$ is a copy of \mathbb{R}^2 . By Theorem 10.8(2), we have that $F^{\mathcal{V}}$ and $F_{\mathcal{V}}$ are foliations and are transverse.

Suppose that R is a cusp rectangle in $L(\mathcal{V})$. Suppose that s is a cusp side of R. By Theorem 10.37, there is a tetrahedron t of $\widetilde{\mathcal{V}}$ so that $R \subset R(t)$. We deduce that the cusp sides of R accumulate, in $P(\mathcal{V})$, at one of the four ideal points in $\partial R(t)$. Therefore we are justified in saying that the cusp rectangle R has exactly one ideal corner. Consulting Figure 10.27(e), we deduce that an initial segment of s is contained in a side of some edge rectangle. Applying Lemma 10.26, we obtain Definition 10.49(1).

By Theorem 10.37, each loom-tetrahedron rectangle is contained in some tetrahedron rectangle. By Lemma 10.34 (parts (1) and (2)) each tetrahedron rectangle is a loom-tetrahedron rectangle. Thus we have obtained (2).

Note that Definition 10.49(2) also follows from Theorem 10.37. Definition 10.49(3) follows from Lemma 10.34(4). Thus $L(\mathcal{V})$ satisfies all axioms of a loom space and we have obtained (1).

By construction, the action of $\pi_1(M)$ on $\mathsf{L}(\mathcal{V})$ sends tetrahedron rectangles to tetrahedron rectangles, thus is continuous. It also sends leaves to leaves. Since elements of $\pi_1(M)$ have inverses, we have obtained (3).

Remark 10.52. We are now equipped to discuss *perfect fits* [14, Definition 2.2]. Suppose that \mathcal{L} is a copy of \mathbb{R}^2 , equipped with a pair of transverse (and perhaps singular) foliations. A rectangle R in \mathcal{L} is a *perfect fit* if \overline{R} is homeomorphic to a closed rectangle, minus exactly one corner.

When the foliations have singularities, we will remove them, and take the universal cover; we denote this by \mathcal{L}° . Thus \mathcal{L}° will always have perfect fits. However, if \mathcal{L}° is a loom space, then the perfect fits are exactly the cusp rectangles (Definition 10.47). In our later work [51], we will show that if a (topological) pseudo-Anosov flow has no perfect fits, then \mathcal{L}° is in fact a loom space. \diamond

11. ... AND BACK AGAIN

Let $Loom(\mathbb{R}^2)$ be the category in which objects are loom spaces and arrows are loom isomorphisms. Let $Veer(\mathbb{R}^3)$ be the category in which objects are locally veering triangulations of \mathbb{R}^3 and arrows are *taut isomorphisms*: that is, isomorphisms of ideal triangulations that preserve tautness.

In our previous work [54, Section 5], following Guéritaud, we gave a functor

$$\mathsf{V}:\mathsf{Loom}(\mathbb{R}^2) \to \mathsf{Veer}(\mathbb{R}^3)$$

defined as follows. In a loom space \mathcal{L} , there are three kinds of *skeletal* rectangles. These are the loom-tetrahedron rectangles (Definition 10.48), the loom-face rectangles, and the loom-edge rectangles. These meet four, three, or two cusps respectively, with exactly one cusp in the closure of each side.

Definition 11.1. We define the *induced* locally veering triangulation $\mathcal{V} = \mathsf{V}(\mathcal{L})$ by taking one model cell $\mathsf{c}(R)$ for every skeletal rectangle $R \subset \mathcal{L}$. We glue two model cells $\mathsf{c}(R)$ and $\mathsf{c}(R')$ along another model cell $\mathsf{c}(S)$ if $R \cap R' = S$.

Our goal in Section 11 is to show that the link space construction

L: Veer
$$(\mathbb{R}^3) \rightarrow \text{Loom}(\mathbb{R}^2)$$

is a functor (Proposition 11.36) and is an "inverse" for V (Theorem 11.39).

11.2. **Partial orders.** Throughout this section we make parallel definitions for loom spaces and locally veering triangulations.

Suppose that \mathcal{L} is a loom space. We choose an orientation on \mathcal{L} . We also choose one of the foliations to be upper, that is $F^{\mathcal{L}}$, and the other to be lower, that is $F_{\mathcal{L}}$. The loom automorphisms of \mathcal{L} may not respect these choices. However, there is a subgroup of finite index which does.

Definition 11.3. Suppose that Q and R are loom-tetrahedron rectangles of \mathcal{L} so that Q west-east spans R. In this case, we write Q < R.

Note that $Q \prec R$ if and only if R south-north spans Q. Also, Definition 11.3 gives a partial order on loom-tetrahedron rectangles.

Suppose that \mathcal{V} is a locally veering triangulation of \mathbb{R}^3 . We choose an orientation of \mathbb{R}^3 and a transverse veering structure for \mathcal{V} . The taut automorphisms of \mathcal{V} may not respect these choices. However, there is a subgroup of finite index which does.

Definition 11.4. Suppose that *s* and *t* are tetrahedra of \mathcal{V} sharing a face *f*. If the transverse orientation on *f* points from *s* to *t* then we write s < t, and take the transitive closure.

Lemma 11.5.

- Suppose that Q and R are loom-tetrahedron rectangles of L. Then Q < R if and only if c(Q) < c(R).
- Suppose that s and t are tetrahedra of \mathcal{V} . Then s < t if and only if $\mathsf{R}(s) < \mathsf{R}(t)$.

Proof. Suppose that Q < R. By [54, Lemma 4.23] and by the construction given in [54, Section 5.8], we deduce that c(Q) < c(R).

Now suppose that $c(Q) \prec c(R)$. Let

$$(\mathsf{c}(Q) = \mathsf{c}(R_0), \mathsf{c}(R_1), \dots, \mathsf{c}(R_n) = \mathsf{c}(R))$$

be an alternating sequence of tetrahedra and faces with the following property.

• For all *i*, we have $c(R_{2i+1})$ is an upper face of $c(R_{2i})$ and is a lower face of $c(R_{2i+2})$.

By the construction given in [54, Section 5.8], we have that $R_{2i} < R_{2i+2}$. By transitivity, Q < R.

Suppose s < t. As above, there is an alternating sequence

$$(s=c_0,c_1,\ldots,c_n=t)$$

of tetrahedra and faces with the following property.

• For all *i*, we have c_{2i+1} is an upper face of c_{2i} and is a lower face of c_{2i+2} .

By Lemma 10.34(3), we have that $R(c_i)$ west-east spans $R(c_{i+1})$. We deduce that R(s) west-east spans R(t). Thus R(s) < R(t).

Finally, suppose that R(s) < R(t). By Theorem 10.51, we may apply [54, Lemma 4.23]. From Lemma 10.34(3) we deduce that s < t.

Remark 11.6. Lemma 11.5 implies that the relation given in Definition 11.4, on the tetrahedra of \mathcal{V} , is isomorphic to the relation given in Definition 11.3, on tetrahedron rectangles of $L(\mathcal{V})$. Since the latter is a partial order, so is the former. Thus it suffices to carry out constructions in the setting of loom spaces.

Lemma 11.7. Suppose that $R \prec S \prec T$ are loom-tetrahedron rectangles of \mathcal{L} . Then $R \cap T$ is nonempty and is contained in S.

Proof. Since \prec is transitive, $R \prec T$, and so $R \cap T$ is nonempty. Suppose that p is a point of $R \cap T$. Let ℓ and m be the leaves of $F^{\mathcal{V}}$ and $F_{\mathcal{V}}$, respectively, through p. Note that $p \in \ell \cap R \subset \ell \cap S$. Similarly, $p \in m \cap T \subset m \cap S$. Therefore $p \in S$ and we are done.

Definition 11.8. Suppose that R < S are loom-tetrahedron rectangles in \mathcal{L} . Then R is a *strict lower bound* for S if the south and north vertices of R are disjoint from the south and north vertices of S. In similar fashion S is an *strict upper bound* for R if the west and east vertices of S are disjoint from the west and east vertices of R.

Neither notion in Definition 11.8 implies the other. See Figure 11.9.

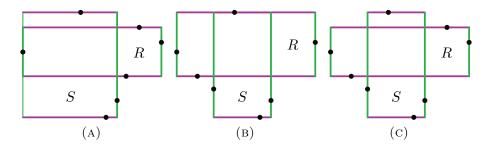


FIGURE 11.9. Loom-tetrahedron rectangles R < S. In Figure 11.9A we have that R is a strict lower bound for S, but S is not a strict upper bound for R. In Figure 11.9B we have that S is a strict upper bound for R, but R is not a strict lower bound for S. In Figure 11.9C we have that both bounds are strict.

We use the following to translate Definition 11.8 into the language of veering triangulations.

Definition 11.10. As in Section 2.10, for every tetrahedron t in \mathcal{V} , the transverse orientation chooses one of the two non-equatorial edges to be the upper edge of t. The other non-equatorial edge is the lower edge of t. We refer to the two vertices of t incident to the upper edge as its *upper vertices*. The remaining two vertices of t are its *lower vertices*.

Definition 11.11. Suppose that r < s are tetrahedra in \mathcal{V} . We say r is a *strict lower bound* for s if the upper vertices of r are disjoint from the upper vertices of s. In similar fashion s is an *strict upper bound* for r if the lower vertices of s are disjoint from the lower vertices of r. \diamond

We now give a slightly weakened version of the *astroid lemma* [54, Lemmas 4.10].

Lemma 11.12. Suppose that p is a point of \mathcal{L} . Suppose that S is a rectangle of \mathcal{L} containing p. Then there is a loom-tetrahedron rectangle R with the following properties.

- $p \in R$.
- R west-east spans S.
- S south-north spans R.

Similarly, there is a loom-tetrahedron rectangle T with the corresponding properties, swapping west-east and south-north.

Corollary 11.13. The loom-tetrahedron rectangles give a subbasis for the topology of the loom space. \Box

We also have the following finiteness property [54, Lemmas 4.16].

Lemma 11.14. Suppose that S is a rectangle of \mathcal{L} . Then there are only finitely many loom-tetrahedron rectangles containing S.

Lemma 11.15. Suppose that S and S' are loom-tetrahedron rectangles of \mathcal{L} . If $p \in S \cap S'$ then S and S' have strict common lower and upper bounds R and T, respectively, so that $p \in R \cap T$. Conversely, if S and S' have strict common lower and upper bounds then $S \cap S'$ is nonempty.

Proof. Suppose that $p \in S \cap S'$. Applying Lemma 11.12 to p contained in $S \cap S'$, we obtain loom-tetrahedron rectangles R and T with the desired properties.

Conversely, suppose that R and T are strict common lower and upper bounds, respectively, for S and S'. By Lemma 11.7, we deduce that Sintersects S'.

11.16. Axes and astroids.

Definition 11.17. Suppose that \mathcal{L} is a loom space. We say that a non-empty collection A of loom-tetrahedron rectangles is a *loom-axis* if

- (1) for all $S, S' \in A$ there are $R, T \in A$ giving a common strict lower and a common strict upper bound, respectively, for S and S' and
- (2) A is maximal with respect to the previous property. \diamond

Definition 11.18. Suppose that \mathcal{L} is a loom space. Suppose that p is a point of \mathcal{L} . The *astroid* Ast(p) is the set of loom-tetrahedron rectangles containing p.

Theorem 11.20. Suppose that \mathcal{L} is a loom space. Suppose that A is a set of loom-tetrahedron rectangles in \mathcal{L} . Then A is a loom-axis if and only if it is an astroid.

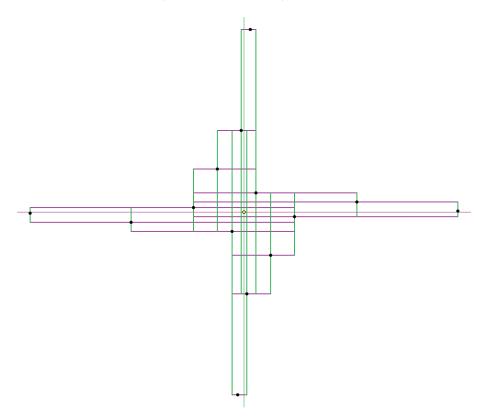


FIGURE 11.19. Some of the astroid about a Weierstrass point (centre) for the fibre of the monodromy of the figure eight knot complement.

Proof. Suppose that A is a loom-axis. By definition, A is nonempty. From [54, Corollary 4.25] we deduce that A is countable. We order the elements of $A = (S_i)$. By Definition 11.17(1) there is a sequence $(R_k) \subset A$ so that R_k is a common strict lower bound for the collection

$$\{S_0, S_1, \ldots, S_{k-1}\} \cup \{R_{k-1}\}$$

Similarly, there is a sequence $(T_k) \subset A$ of common strict upper bounds. By Lemma 11.7, the intersection $R_k \cap T_k$ is nonempty. Since R_{k+1} and T_{k+1} are strict bounds for R_k and T_k , respectively, the closure of $R_{k+1} \cap T_{k+1}$ is strictly contained in $R_k \cap T_k$. Lemma 11.14 implies that the nested intersection is a single point p of \mathcal{L} . Thus $A \subset \operatorname{Ast}(p)$. On the other hand, by Lemma 11.15, the astroid $\operatorname{Ast}(p)$ satisfies Definition 11.17(1). This, together with $A \subset \operatorname{Ast}(p)$ and Definition 11.17(2) for A proves that $A = \operatorname{Ast}(p)$.

For the opposite direction, fix p and consider the astroid Ast(p). Again, by Lemma 11.15, we have that Ast(p) satisfies Definition 11.17(1). Suppose that A is a set of loom-tetrahedron rectangles that also satisfies Definition 11.17(1) and contains Ast(p). Suppose, for a contradiction, that there is some loom-tetrahedron rectangle S so that $S \in A$ which does not contain p. There are two cases as p misses or lies in ∂S .

Suppose that p is not in ∂S . Breaking symmetry, suppose that m is the leaf of $F_{\mathcal{L}}$ which contains a side of S and separates S from p. By Lemma 11.12 there is a loom-tetrahedron rectangle S' that contains p and is disjoint from m, and thus is disjoint from S. Lemma 11.15 then implies that there are no common upper or lower bounds for the pair S and S', giving a contradiction.

Suppose instead that p lies in ∂S . Breaking symmetry, suppose that p lies in the north side of S. By Definition 11.17(1), there is a loom-tetrahedron rectangle R in A which is a strict lower bound for S. Thus R and S have disjoint north sides. Thus p does not lie in the closure of R. Taking R in place of S, we are now in the first case: since $R \in A$ and p misses \overline{R} we reach a contradiction.

Thus Ast(p) is maximal and so satisfies Definition 11.17(2). Therefore Ast(p) is a loom-axis, as desired.

11.21. **Bijections.** We transport Definition 11.17 to veering triangulations, as follows.

Definition 11.22. Suppose that \mathcal{V} is a transverse veering triangulation of \mathbb{R}^3 . We say that a non-empty collection $A \subset \mathcal{V}$ of tetrahedra is a *(coarse flow) axis* if

- (1) for all $s, s' \in A$ there are $r, t \in A$ giving, respectively, a common strict lower and a common strict upper bound for s and s' and
- (2) A is maximal with respect to the previous property. \diamond

Remark 11.23. Choosing the other transverse veering structure on \mathcal{V} swaps upper with lower, but does not change the set of flow-axes. \diamond

Note that, following Remark 11.6, we do not need to define "astroids" for veering triangulations. We now define two functions.

Definition 11.24. Suppose that p is a point of a loom space \mathcal{L} . Recall that if R is a loom-tetrahedron rectangle then c(R) is the corresponding tetrahedron of $V(\mathcal{L})$. We define A(p), the *flow-axis for* p, as follows.

$$\mathsf{A}(p) = \{ \mathsf{c}(R) \in \mathsf{V}(\mathcal{L}) \mid R \in \operatorname{Ast}(p) \}$$

By Theorem 11.20 and then Lemma 11.5, we have that A(p) is a flow-axis in $V(\mathcal{L})$. Thus A is a function from \mathcal{L} to the set of flow-axes in $V(\mathcal{L})$.

Definition 11.25. Suppose that A is a flow-axis of a veering triangulation \mathcal{V} . Recall that if t is a tetrahedron then $\mathsf{R}(t)$ is the corresponding rectangle of $\mathsf{L}(\mathcal{V})$. We define $\mathsf{p}(A)$, the *point for* A, as follows.

$$\mathsf{p}(A) = \cap \{\mathsf{R}(t) \mid t \in A\} \qquad \diamondsuit$$

By Lemma 11.5 and then Theorem 11.20, we have that p(A) is a singleton set in $L(\mathcal{V})$. Therefore, from now on we treat p(A) as being a point of $L(\mathcal{V})$. Thus **p** is a function from the set of flow-axes in \mathcal{V} to $L(\mathcal{V})$. Applying Lemma 11.5 and Theorem 11.20 again, we deduce the following.

Corollary 11.26. The functions A and p are bijections.

Definition 11.27. Suppose that \mathcal{V} is a veering triangulation. Suppose that t is a tetrahedron of \mathcal{V} . The quiver $\operatorname{Qui}(t)$ is the set of flow-axes in \mathcal{V} containing t.

Lemma 11.28. p(Qui(t)) = R(t).

Proof. Suppose that $p \in p(\text{Qui}(t))$. That is, there is a flow-axis $A \in \text{Qui}(t)$ with $p = p(A) = \bigcap_{s \in A} \mathsf{R}(s)$. Since $t \in A$ we have that $p \in \mathsf{R}(t)$.

Suppose that $p \in \mathsf{R}(t)$. Recall that $\operatorname{Ast}(p)$ is the set of loomtetrahedron rectangles that contain p. By Theorem 11.20 and then Lemma 11.5, the set $A = \mathsf{R}^{-1}(\operatorname{Ast}(p))$ is a flow-axis. Since $\mathsf{R}(t) \in \operatorname{Ast}(p)$, we have that $t \in A$. Therefore $A \in \operatorname{Qui}(t)$. Thus we have that $p = \mathsf{p}(A) \in \mathsf{p}(\operatorname{Qui}(t))$.

11.29. **Functoriality.** For the convenience of the reader, we recall the definition of the taut isomorphism induced by a loom isomorphism [54, Definition 5.10].

Definition 11.30. Suppose that \mathcal{L} and \mathcal{M} are loom spaces. Suppose that $\phi: \mathcal{L} \to \mathcal{M}$ is a loom isomorphism. We define $V(\phi) = V_{\phi}$, the *induced map* from $V(\mathcal{L})$ to $V(\mathcal{M})$, as follows.

$$\mathsf{V}_{\phi}(\mathsf{c}(R)) = \mathsf{c}(\phi(R)) \qquad \diamondsuit$$

Lemma 11.31. With hypotheses as in Definition 11.30, suppose that p is a point of \mathcal{L} . Then we have the following.

$$\mathsf{V}_{\phi}(\mathsf{A}(p)) = \mathsf{A}(\phi(p))$$

Proof. Recall from Definition 11.18 that Ast(p) is the set of loomtetrahedron rectangles containing p. Since ϕ is a loom isomorphism, we have that $R \in Ast(p)$ if and only if $\phi(R) \in Ast(\phi(p))$. This proves the following.

Claim 11.32.
$$\phi(\operatorname{Ast}(p)) = \operatorname{Ast}(\phi(p))$$

We now compute.

$V_{\phi}(A(p)) = V_{\phi}(c(\operatorname{Ast}(p)))$	Definition 11.24	
$= c(\phi(Ast(p)))$	Definition 11.30	
$= c(Ast(\phi(p)))$	Claim 11.32	
$= A(\phi(p))$	Definition 11.24	

We now set out the parallel definition and lemma in the context of veering triangulations.

Definition 11.33. Suppose that \mathcal{V} and \mathcal{W} are locally veering triangulations of \mathbb{R}^3 . Suppose that $f: \mathcal{V} \to \mathcal{W}$ is a taut isomorphism. We define $\mathsf{L}(f) = \mathsf{L}_f$, the *induced map* from $\mathsf{L}(\mathcal{V})$ to $\mathsf{L}(\mathcal{W})$, as follows.

$$\mathsf{L}_{f}(\mathsf{p}(A)) = \mathsf{p}(f(A)) \qquad \diamondsuit$$

Note that in making this definition, by Corollary 11.26 it suffices to consider points of $L(\mathcal{V})$ of the form p(A) where A is a flow-axis in \mathcal{V} .

Lemma 11.34. With hypotheses as in Definition 11.33, suppose that t is a tetrahedron of \mathcal{V} . Then we have the following.

$$\mathsf{L}_{f}(\mathsf{R}(t)) = \mathsf{R}(f(t))$$

Proof. Recall from Definition 11.27 that Qui(t) is the set of flow-axes containing t. Since f is a taut isomorphism, t lies in a flow-axis A if and only if $f(t) \in f(A)$. This proves the following.

Claim 11.35.
$$f(\operatorname{Qui}(t)) = \operatorname{Qui}(f(t))$$

We now compute.

$$L_{f}(\mathsf{R}(t)) = L_{f}(\mathsf{p}(\operatorname{Qui}(t))) \qquad \text{Lemma 11.28}$$
$$= \mathsf{p}(f(\operatorname{Qui}(t))) \qquad \text{Definition 11.33}$$
$$= \mathsf{p}(\operatorname{Qui}(f(t))) \qquad \text{Claim 11.35}$$
$$= \mathsf{R}(f(t)) \qquad \text{Lemma 11.28} \qquad \Box$$

We are now equipped to prove the following.

Proposition 11.36. The link space construction L is a functor.

Proof. Suppose that \mathcal{V} is a locally veering triangulation of \mathbb{R}^3 . By Theorem 10.51, the link space $\mathsf{L}(\mathcal{V})$ is a loom space.

Applying Definition 11.33 twice, we have

$$\mathsf{L}_{\mathsf{id}_{\mathcal{V}}}(\mathsf{p}(A)) = \mathsf{p}(\mathsf{id}_{\mathcal{V}}(A)) = \mathsf{p}(A) = \mathsf{id}_{\mathsf{L}(\mathcal{V})}(\mathsf{p}(A))$$

Thus $L(id_{\mathcal{V}}) = id_{L(\mathcal{V})}$.

108 STEVEN FRANKEL, SAUL SCHLEIMER, AND HENRY SEGERMAN

Suppose that \mathcal{U} and \mathcal{W} are also locally veering triangulations of \mathbb{R}^3 . Suppose that $f: \mathcal{U} \to \mathcal{V}$ and $g: \mathcal{V} \to \mathcal{W}$ are taut isomorphisms. Suppose that A is a flow-axis in \mathcal{U} . Applying Definition 11.33 three times we have the following.

$$\mathsf{L}_{g\circ f}(\mathsf{p}(A)) = \mathsf{p}(g \circ f(A)) = \mathsf{p}(g(f(A))) = \mathsf{L}_g(\mathsf{p}(f(A))) = \mathsf{L}_g \circ \mathsf{L}_f(\mathsf{p}(A))$$

Since f is a taut isomorphism, so is $f^{-1}: \mathcal{V} \to \mathcal{U}$. We now compute.

$$\mathsf{L}(f) \circ \mathsf{L}(f^{-1}) = \mathsf{L}(f \circ f^{-1}) = \mathsf{L}(\mathsf{id}_{\mathcal{V}}) = \mathsf{id}_{\mathsf{L}(\mathcal{V})}$$

Similarly, $L(f^{-1}) \circ L(f) = id_{L(\mathcal{U})}$.

By Lemma 11.34, we have that L(f) sends tetrahedron rectangles to tetrahedron rectangles. The same holds for $L(f^{-1})$. By Corollary 11.13, we deduce that L(f) and $L(f^{-1})$ are both continuous. Thus both are homeomorphisms.

Claim 11.37. Suppose that p and p' are points of a loom space \mathcal{L} . Then p and p' are on a common leaf of $F^{\mathcal{L}}(F_{\mathcal{L}})$ if and only if for any $S \in \operatorname{Ast}(p)$ and $S' \in \operatorname{Ast}(p')$ there is a common upper (lower) bound for S and S'.

Proof. Suppose that p and p' lie on ℓ , a leaf of $F^{\mathcal{L}}$. Fix $S \in \operatorname{Ast}(p)$ and $S' \in \operatorname{Ast}(p')$. Let ℓ' be an interval in ℓ , not containing any non-cusp end of ℓ but meeting both the north and south sides of both S and S'.

Since rectangles provide a basis for the topology of \mathcal{L} , and applying Definition 10.49(1) if needed, we may cover the interval ℓ' by a finite collection of rectangles. Thus ℓ' is contained in a single rectangle S''. We deduce that S'' south-north spans both S and S'. By Lemma 11.12, there is a loom-tetrahedron rectangle T which contains p and which south-north spans S''. In particular, T is the desired common upper bound for S and S'.

We now prove the converse. Suppose that for every $S \in Ast(p)$ and $S' \in Ast(p')$ there is a common upper bound for S and S'.

By Theorem 11.20, we have a sequence $(S_n) \subset \operatorname{Ast}(p)$ so that S_{n+1} is a strict upper bound for S_n . Let ℓ_p be the leaf of $F^{\mathcal{L}}$ containing p. It follows from Definition 10.49(1),(2) that $\limsup S_n$ contains ℓ_p . We deduce the reverse inclusion from Lemma 11.14.

Similarly, there is a sequence $(S'_n) \subset \operatorname{Ast}(p')$ so that $\limsup S'_n = \ell_{p'}$. Let T_n be the given common upper bound for S_n and S'_n . We deduce that $\limsup T_n$ is equal to both ℓ_p and $\ell_{p'}$. Thus $\ell_p = \ell_{p'}$, as desired. \Box

Claim 11.37 gives a combinatorial characterisation of leaves in terms of loom-axes. From Lemma 11.5 we deduce that L(f) sends leaves to leaves. Thus L(f) is a loom isomorphism.

11.38. Equivalence of categories. The goal of this section is to prove the following.

Theorem 11.39. The functors

$$L: Veer(\mathbb{R}^3) \to Loom(\mathbb{R}^2)$$
 and $V: Loom(\mathbb{R}^2) \to Veer(\mathbb{R}^3)$

give an equivalence of categories.

To prove the theorem, we produce two natural isomorphisms:

 $\eta: \mathrm{Id}_{\mathsf{Loom}} \to \mathsf{L} \circ \mathsf{V} \quad \text{and} \quad \zeta: \mathrm{Id}_{\mathsf{Veer}} \to \mathsf{V} \circ \mathsf{L}$

Definition 11.40. Suppose that \mathcal{L} is a loom space. We define a map $\eta_{\mathcal{L}}: \mathcal{L} \to \mathsf{L} \circ \mathsf{V}(\mathcal{L})$ by setting

$$\eta_{\mathcal{L}}(p) = \mathsf{p}(\mathsf{A}(p)) \qquad \diamondsuit$$

Proposition 11.41. η is a natural isomorphism.

Proof. We verify the defining properties as follows.

Claim 11.42. Suppose that \mathcal{L} is a loom space. Then the map $\eta_{\mathcal{L}}$ is a loom isomorphism.

Proof. By Corollary 11.26, the map $\eta_{\mathcal{L}}$ is a bijection.

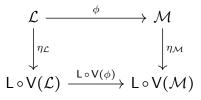
Let R be a loom-tetrahedron rectangle in \mathcal{L} . We now have the following.

$p \in R$ if and only if $R \in Ast(p)$	Definition 11.18
if and only if $c(R) \in A(p)$	Definition 11.24
if and only if $p(A(p)) \in R(c(R))$	Definition 11.25

Note that in the last line we may apply Definition 11.25 to A(p) by Theorem 11.20. We deduce that $\eta_{\mathcal{L}}(R) = R(c(R))$ is a loom-tetrahedron rectangle in $L \circ V(\mathcal{L})$. By Corollary 11.13, the map $\eta_{\mathcal{L}}$ is a homeomorphism.

By Claim 11.37, Lemma 11.5, and Theorem 11.20 the map $\eta_{\mathcal{L}}$ sends leaves to leaves.

Claim 11.43. Suppose that $\phi: \mathcal{L} \to \mathcal{M}$ is a loom isomorphism. Then the following diagram commutes.



110 STEVEN FRANKEL, SAUL SCHLEIMER, AND HENRY SEGERMAN

Proof. Suppose that $p \in \mathcal{L}$. We now compute.

$$\begin{aligned} (\mathsf{L} \circ \mathsf{V})_{\phi}(\eta_{\mathcal{L}}(p)) &= (\mathsf{L} \circ \mathsf{V})_{\phi}(\mathsf{p}(\mathsf{A}(p))) & \text{Definition 11.40} \\ &= \mathsf{L}_{\mathsf{V}(\phi)}(\mathsf{p}(\mathsf{A}(p))) & (\mathsf{L} \circ \mathsf{V})_{\phi} = \mathsf{L}(\mathsf{V}(\phi)) = \mathsf{L}_{\mathsf{V}(\phi)} \\ &= \mathsf{p}(\mathsf{V}_{\phi}(\mathsf{A}(p))) & \text{Lemma 11.31} \\ &= \mathsf{p}(\mathsf{A}(\phi(p))) & \text{Definition 11.30} \\ &= \eta_{\mathcal{M}}(\phi(p)) & \text{Definition 11.40} & \Box \end{aligned}$$

This completes the proof that η is a natural isomorphism.

Definition 11.44. Suppose that \mathcal{V} is a veering triangulation of \mathbb{R}^3 . We define a map $\zeta_{\mathcal{V}}: \mathcal{V} \to \mathsf{V} \circ \mathsf{L}(\mathcal{V})$ by setting

$$\zeta_{\mathcal{V}}(t) = \mathsf{c}(\mathsf{R}(t)) \qquad \diamondsuit$$

Proposition 11.45. ζ is a natural isomorphism.

Proof. We verify the defining properties as follows.

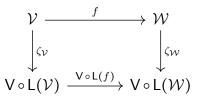
Claim 11.46. Suppose that \mathcal{V} is a veering triangulation of \mathbb{R}^3 . Then the map $\zeta_{\mathcal{V}}$ is a taut isomorphism.

Proof. By Corollary 11.26, the map $\zeta_{\mathcal{V}}$ is a bijection.

Suppose that f is a face of \mathcal{V} . Let t and t' be tetrahedra of \mathcal{V} . By Lemma 10.35, we have that t meets t' along f if and only if $\mathsf{R}(t) \cap$ $\mathsf{R}(t') = \mathsf{R}(f)$. By [54, Lemma 2.28 and Definition 5.9], we have that $\mathsf{R}(t) \cap \mathsf{R}(t') = \mathsf{R}(f)$ if and only if $\mathsf{c}(\mathsf{R}(t))$ meets $\mathsf{c}(\mathsf{R}(t'))$ along the face $\mathsf{c}(\mathsf{R}(f))$. Thus $\zeta_{\mathcal{V}}$ is an isomorphism of triangulations.

By Lemma 10.34, we have that e is an upper or lower edge of t if and only if R(e) is contained in and spans R(t) (either south-north or west-east). By [54, Definition 5.9] we have that R(e) is contained in and spans R(t) if and only if c(R(e)) is an upper or lower edge of c(R(t)). Thus $\zeta_{\mathcal{V}}$ sends the taut structure of \mathcal{V} to that of $V(L(\mathcal{V}))$.

Claim 11.47. Suppose that $f: \mathcal{V} \to \mathcal{W}$ is a taut isomorphism. Then the following diagram commutes.



Proof. Suppose that $t \in \mathcal{V}$ is a tetrahedron. We now compute.

$$(\mathsf{V} \circ \mathsf{L})_f(\zeta_{\mathcal{V}}(t)) = (\mathsf{V} \circ \mathsf{L})_f(\mathsf{c}(\mathsf{R}(t))) \qquad \text{Definition 11.44}$$
$$= \mathsf{V}_{\mathsf{L}(f)}(\mathsf{c}(\mathsf{R}(t))) \qquad (\mathsf{V} \circ \mathsf{L})_f = \mathsf{V}(\mathsf{L}(f)) = \mathsf{V}_{\mathsf{L}(f)}$$
$$= \mathsf{c}(\mathsf{L}_f(\mathsf{R}(t))) \qquad \text{Definition 11.30}$$
$$= \mathsf{c}(\mathsf{R}(f(t))) \qquad \text{Lemma 11.34}$$
$$= \zeta_{\mathcal{W}}(f(t)) \qquad \text{Definition 11.44} \qquad \Box$$

This completes the proof that ζ is a natural isomorphism.

Proof of Theorem 11.39. Propositions 11.41 and 11.45 prove that η and ζ are natural isomorphisms. Thus the categories $\text{Veer}(\mathbb{R}^3)$ and $\text{Loom}(\mathbb{R}^2)$ are equivalent.

With Theorem 11.39 in hand, we prove the following.

Corollary 11.48. Suppose that M is a connected three-manifold. Suppose that \mathcal{V} is a locally veering triangulation on M. Suppose that $\Gamma = \mathsf{V} \circ \mathsf{L}(\pi_1(M))$ is the induced subgroup of $\operatorname{Aut}(\mathsf{V} \circ \mathsf{L}(\widetilde{\mathcal{V}}))$. Then $\zeta_{\widetilde{\mathcal{V}}}$ descends to give an isomorphism from \mathcal{V} to $\mathsf{V} \circ \mathsf{L}(\widetilde{\mathcal{V}})/\Gamma$.

Proof. By Claim 11.46, the map $\zeta_{\mathcal{V}}$ is a taut isomorphism from $\widetilde{\mathcal{V}}$ to $\mathsf{V} \circ \mathsf{L}(\widetilde{\mathcal{V}})$. By Theorem 11.39, we have that ζ carries the $\pi_1(M)$ -action on $\widetilde{\mathcal{V}}$ to the Γ -action on $\mathsf{V} \circ \mathsf{L}(\widetilde{\mathcal{V}})$. In particular, $\zeta_{\widetilde{\mathcal{V}}}$ takes orbits of cells to orbits of cells. Thus, the quotient of $\zeta_{\widetilde{\mathcal{V}}}$ is the desired isomorphism between \mathcal{V} and $\mathsf{V} \circ \mathsf{L}(\widetilde{\mathcal{V}})/\Gamma$.

Appendix A. Towards Cannon–Thurston maps

Here we give results required for our work with Manning [39].

A.1. **Parabolics revisited.** Suppose that M is an oriented threemanifold equipped with a transverse veering triangulation \mathcal{V} . Here we suppose that \mathcal{V} contains finitely many tetrahedra. Thus M is a compact three-manifold with non-empty toroidal boundary. As in Section 2.10, we take $\Delta_{\mathcal{V}}$ to be the collection of vertices of $\widetilde{\mathcal{V}}$. Fixing a cusp $c \in \Delta_{\mathcal{V}}$, we call $\operatorname{Stab}(c) < \pi_1(M)$ a *(maximal) parabolic* subgroup.

We continue the analysis of the action of Stab(c) on the veering circle $S^1(\mathcal{V})$, as begun in Section 7.13. We begin with a review of the *ladder* decomposition of the cusp torus due to Futer-Guéritaud [17].

112 STEVEN FRANKEL, SAUL SCHLEIMER, AND HENRY SEGERMAN

A.2. Ladders. Let L(c) be a vertex link about c in \overline{M} . That is, if t is a tetrahedron incident to c then $t \cap L(c)$ is a small triangle close to c. We choose L(c) equivariantly, so it is stabilised by $\operatorname{Stab}(c) \cong \mathbb{Z}^2$. We also take L(c) sufficiently close to c to ensure that $L(c) \subset N^c \cap N_c$, the intersection of the upper and lower cusp neighbourhoods, as defined in Section 6.5.

As discussed in Section 2.12, the taut structure makes the twoskeleton of $\tilde{\mathcal{V}}$ into a branched surface, denoted \tilde{B} . Thus the intersection $\tau(c) = L(c) \cap \tilde{B}$ is a *bigon train track*. See Figure A.3 for an example of a fundamental domain of the Stab(c) action on $\tau(c) \subset L(c)$. The veering census [21] contains many more examples. Also see Figure 3 of [17], Figure 6 of [33], and Figure 6 of [35].

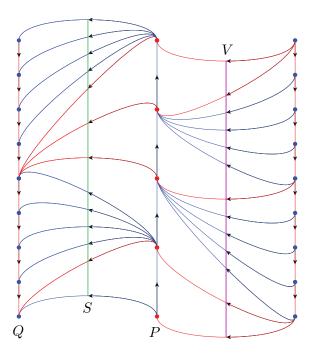


FIGURE A.3. The bigon track $\tau(c)$ in the vertex link $L(c) \subset N(c)$, for the SnapPy manifold s227 as determined by the veering triangulation gLLAQbecdfffhhnkqnc_120012 from the veering census [21]. Note that we only give a fundamental domain for the action of Stab(c). Here the action of Stab(c) is generated by two translations parallel to the x- and y-axes, respectively. The colours and orientations are discussed in the main text.

Every edge e in $\widetilde{\mathcal{V}}$ meeting c gives a switch v to the bigon track $\tau(c)$; we colour v in $\tau(c)$ with the veering colour of e. Every face f in $\widetilde{\mathcal{V}}$ meeting c gives a branch b to the bigon track $\tau(c)$; we colour b with the veering colour of the third edge of f (that is, by Theorem 2.14, the edge of f which does not meet c). Suppose that v and v' are the switches at the ends of b. If these are *different* colours we call b a *rung branch*. If these are the *same* colour we call b a *ladderpole branch*. Again, see Figure A.3 for an example.

Definition A.4. By Observation 2.4 of [17], the union of the ladderpole branches give the a collection of parallel loops in the torus $L(c)/\operatorname{Stab}(c)$; this is the *ladderpole slope*. Similarly, the union of the ladderpole branches in L(c) cut it into strips called *ladders*. See also Remark 6.11.

Following the above observation, we call the two sides of a ladder its *ladderpoles*. We give a ladderpole the colour of its switches. \diamond

The colouring convention for ladderpoles, in Definition A.4, is forced by the convention set out in Figure 5.7. Note that, as we scan along L(c) from right to left, we encounter, cyclically, a red ladderpole, then an upper (green) branch line, then a blue ladderpole, and then a lower (purple) branch line. This convention is the opposite of the one suggested by Lemma 6.5 and Figure 3 of [17].

A.5. Orienting the bigon track. Suppose that f is a face of \mathcal{V} meeting c; let b be the resulting branch of $\tau(c)$. Let e and e' be the edges of f meeting c; let v and v' be the resulting switches of $\tau(c)$. We also take d and d' to be the other cusps (not c) on e and e' respectively. Suppose that e' is immediately before e in the boundary of f (with orientation induced by the transverse taut structure). By Theorem 5.3 the circular order $\mathcal{O}_{\mathcal{V}}$ is compatible; so $\mathcal{O}_{\mathcal{V}}(c, d, d') = 1$. We record this in $\tau(c)$ by orienting b from v towards v'. Again, see Figure A.3 for an example. Note that, in the example, all rungs are oriented from right to left, all red ladderpoles are oriented upwards, and all blue ladderpoles are oriented downwards. This is generally true; see Figure 5.9A.

With notation as in the previous paragraph, we additionally assume that e is red and e' is blue. Let e'' be the third edge of the face f. In this case, the branch b'' running from v to v' is a rung. Consulting Figure 5.7A, we deduce that the upper track τ^f has a switch s, associated to c, at the midpoint of e''. The switch s lies on an upper branch line $S \subset \partial N^c$. If we reverse the colours of e and e' then instead a lower branch line T meets the midpoint of b''. In any case, if e and e' have the same colour then no branch line associated to c meets b''. From this and Figure 6.2A we deduce the following; see also [34, Lemma 2.7].

Lemma A.6. There is exactly one branch line running along the centre of every ladder; the branch line is upper (green) if and only if the right ladderpole is red. \Box

It follows that the ladderpole slope and the branch slope β are equal (up to sign) in Stab(c).

A.7. The action of the branch loop. Recall that $S^1(\mathcal{V})$ is the veering circle. Suppose that $c \in \Delta_{\mathcal{V}}$ is a cusp and $\beta \in \text{Stab}(c)$ is the branch slope, as defined in Definition 7.14. Recall that Λ^c and Λ_c are the crowns for c. We will denote the corresponding sets of points in $S^1(\mathcal{V})$ by $\partial \Lambda^c$ and $\partial \Lambda_c$.

Lemma A.8. Suppose that $\beta \in \text{Stab}(c)$ is the branch slope. Its set of fixed points, as it acts on $S^1(\mathcal{V})$, is

$$\{c\} \cup \partial \Lambda^c \cup \partial \Lambda_c$$

The points of $\partial \Lambda^c$ are attracting while the points of $\partial \Lambda_c$ are repelling.

Proof. Suppose that R and S are adjacent upper branch lines with $\mathcal{O}_{\mathcal{V}}(c,\partial R,\partial S) = 1$. By Lemma 7.15(1) it suffices to consider the action of β on the interval $[\partial R, \partial S]^{5}$. By Lemma 9.9 there is exactly one lower branch line V with ∂V in $[\partial R, \partial S]^{5}$.

By Lemma A.6 there are ladders L(S) and L(V) in L(c) containing S and V, respectively. By our choice of V, the ladders L(S) and L(V) share a ladderpole P. Breaking symmetry, we will assume that P is red. See Figure A.3 for such an example; there S is the green branch line, V is the purple branch line, and P is the ladderpole inbetween. Let $(d_i)_{i\in\mathbb{Z}} \subset \Delta_V$ be the cusps corresponding to the switches of P. We arrange matters so that d_i and d_{i+1} share a face with c and so that $\mathcal{O}_{\mathcal{V}}(c, d_i, d_{i+1}) = 1$. Again, see Figure A.3.

Let e_i be any rung meeting, and to the left of, d_i . Thus e_i crosses S. Note that the orientations on the ladderpoles show that the endpoints of $A(e_{i+1})$, and thus $A(e_{i+1})$ itself, are contained in $A(e_i)$. From Lemma 7.7 and Definition 7.9 we deduce that $\bigcap A(e_i) = \{\partial S\}$. Thus the cusps d_i converge to ∂S (in $S^1(\mathcal{V})$) as *i* tends to infinity. (Also, the cusps d_i converge to ∂V as *i* tends to negative infinity.) We can repeat this argument for the blue ladderpole Q on the other side of S.

Let k be the number of switches on the ladderloop P/β . We deduce that $\beta(d_i) = d_{i+k}$, for all i. A similar statement holds for Q. Thus ∂S is an attracting fixed point of β as it acts on $S^1(\mathcal{V})$. A similar argument shows that ∂T is a repelling fixed point. Finally, β sends $[d_{i-k}, d_i]^5$ to $[d_i, d_{i+k}]^5$; thus β has no fixed points in the interval $(\partial T, \partial S)^5$. \Box

A.9. Conical limit points. We will also need delicate control of neighbourhoods of singletons in $S^1(\mathcal{V})$ and leaves in $\mathcal{M}(\mathcal{V})$.

Definition A.10. A point $p \in S^1(\mathcal{V})$ is a singleton if

- it is not a cusp and
- it is not an endpoint of a leaf of $\Lambda^{\mathcal{V}}$ or of $\Lambda_{\mathcal{V}}$.

Suppose that e is a co-oriented edge of $\widetilde{\mathcal{V}}$. Recall that A(e) is the closed arc of $S^1(\mathcal{V})$ between the endpoints of e, which is pointed at by the co-orientation. See Figure 7.4.

Lemma A.11. Let $x \in S^1(\mathcal{V})$ be a singleton. Then there are two cooriented edges e and e' in $\widetilde{\mathcal{V}}$ and a sequence $(\gamma_i) \subset \pi_1(M)$ with the following properties.

(1) A(e') is contained in the interior of A(e), (2) $A(\gamma_{i+1}(e)) \subset A(\gamma_i(e'))$, for all *i*, and (3) $\cap A(\gamma_i(e)) = \{x\}$.

Proof. Let K be a layer of a layering. We co-orient every edge e of K so that the co-orientation points at x. Fix any edge e_0 of K. Let P be the strip of triangles in K so that every interior edge of P separates e_0 from x.

By Lemma 7.5, since x is not a cusp the strip P turns right and left infinitely often as it travels away from e_0 . As in Remark 7.12, the edges of P give a neighbourhood basis for x in $S^1(\mathcal{V})$.

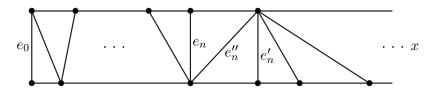


FIGURE A.12. The strip P turns right and then left immediately before and after, respectively, the edge e''_n .

Consider the (infinitely many) edges e''_n of P where P turns right in the triangle before e''_n and left in the triangle after e''_n . Let e_n and e'_n be the edges immediately before and after e''_n along P. Note that e_n and e'_n share no cusps. See Figure A.12. Note that, up to the action of $\pi_1(M)$, there are only finitely many orbits of such pairs of edges. Thus there is at least one such orbit which is represented infinitely often in P. Any such orbit gives us a subsequence of pairs of edges with the desired properties. \Box

We now turn our attention to leaves. Here we require neighbourhood bases in the Möbius band past infinity, $\mathcal{M}(\mathcal{V})$. See Definition 8.14.

Definition A.13. Suppose that e is a red edge of $\tilde{\mathcal{V}}$. Suppose that c and d are the cusps meeting e, with c being the southwest corner of

 \diamond

 $\mathsf{R}(e)$. Following the notation of Figure 10.17 we choose $\lambda(S, S')$ and $\lambda(T, T')$ to be the boundary leaves, in Definition 10.7, giving rise to the upper cusp leaves ℓ^S and ℓ^T . These, in turn, contain the west and east sides of $\mathsf{R}(e)$.

We define the upper product neighbourhood $P^{\nu}(e)$ to be the image of $[\partial S', \partial T]^{\flat} \times [\partial T', \partial S]^{\flat}$ inside of $\mathcal{M}(\mathcal{V})$. We note that this is a closed neighbourhood for any leaf of F^{ν} meeting the interior of $\mathsf{R}(e)$. We define the lower product neighbourhood $P_{\nu}(e)$ similarly, using F_{ν} .

We make similar definitions in the case that e is blue. \diamond

Lemma A.14. Suppose that λ is an interior leaf of $\Lambda^{\mathcal{V}}$. Let $\ell = \ell^{\lambda}$ be the corresponding non-cusp leaf of $F^{\mathcal{V}}$. Then there are two edges e and e' in $\widetilde{\mathcal{V}}$ and a sequence $(\gamma_i) \subset \pi_1(M)$ so that

- (1) e' and e have no cusps in common,
- (2) R(e') south-north spans R(e),
- (3) the products $P^{\mathcal{V}}(\gamma_i(e'))$ give a neighbourhood basis for λ in $\mathcal{M}(\mathcal{V})$, and
- (4) the leaf ℓ meets the rectangles $\mathsf{R}(\gamma_i(e'))$ and $\mathsf{R}(\gamma_i(e))$.

A similar statement holds for an interior leaf μ of $\Lambda_{\mathcal{V}}$ replacing λ .

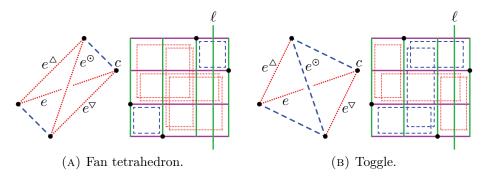


FIGURE A.15

Proof. Suppose that ℓ is the given non-cusp leaf of $F^{\mathcal{V}}$. In order to prove the lemma, we will need the following.

Claim A.16. Suppose that e'' is an edge of $\widetilde{\mathcal{V}}$ so that ℓ meets $\mathsf{R}(e'')$. Then there are edges e and e' such that

- (i) e' and e have no cusps in common,
- (ii) ℓ meets R(e'), which south-north spans R(e), which south-north spans R(e''), and
- (iii) There are faces f and f' (sharing an edge), such that e lies in f and e' lies in f'.

This implies the lemma as follows. Suppose that K is a layer of a layering. By Lemma 10.14(2) the boundary of any edge rectangle is contained in a union of cusp leaves. Thus, by Lemma 10.20 there is some edge e''_0 in K so that $\mathsf{R}(e''_0)$ meets ℓ . Claim A.16 now gives us e_0 and e'_0 . Given e_n and e'_n , we set $e''_{n+1} = e'_n$ and appeal to Claim A.16 to obtain e_{n+1} and e'_{n+1} .

With the sequence of pairs of edges (e_n, e'_n) now in hand, we proceed as follows. Conclusions (i) and (ii) of Claim A.16 imply that e_n and e'_n satisfy conclusions (1) and (2) of the lemma. Also, each product $P^{\mathcal{V}}(e'_n)$ is a neighbourhood of ℓ in $\mathcal{M}(\mathcal{V})$, and if m < n then $P^{\mathcal{V}}(e'_n)$ is contained in the interior of $P^{\mathcal{V}}(e'_m)$.

Suppose, for a contradiction, that the sequence $(P^{\nu}(e'_n))$ is not a neighbourhood basis of ℓ . We deduce that $\limsup \operatorname{R}(e'_n)$ contains ℓ as a proper subset. Let t_n be any tetrahedron that contains e'_n . Thus $\limsup \operatorname{R}(t_n)$ contains ℓ as a proper subset. Appealing to Theorem 10.51, we obtain a contradiction to Lemma 11.14. Thus the sequence $(P^{\nu}(e'_n))$ is a neighbourhood basis of ℓ .

By (iii), there are only finitely many orbits (under the action of $\pi_1(M)$) of such pairs of edges. We pass to an infinite subsequence consisting of a single orbit and reindex. This gives the sequence $(\gamma_i) \subset \pi_1(M)$. We set $\gamma_0 = 1$, and set $e = e_0$ and $e' = e'_0$. By the previous paragraph, the sequence $(P^{\mathcal{V}}(\gamma_i(e')))$ is a neighbourhood basis of ℓ , giving conclusion (3). Finally, (ii) gives (4).

Proof of Claim A.16. As in Section 10.29, we choose orientations on the foliations $F^{\mathcal{V}}$ and $F_{\mathcal{V}}$. We use the following notation. Suppose that e is any red edge of $\widetilde{\mathcal{V}}$. Let t be the tetrahedron immediately above e. See Figure A.15. We use e° to denote the upper edge of t. (The superscript indicates a cone pointing out of the page.) We use e^{∇} and e^{Δ} to denote the red equatorial edges of t which meet the southern and northern cusps of e, respectively. (The superscripts indicate a cone pointing south or north.)

Breaking symmetry, we suppose that the given edge e'' is red. Set $e_0 = e''$. If ℓ meets $\mathsf{R}(e_0^{\circ})$, then we take $e = e_0$, we take $e' = e_0^{\circ}$, and we are done.

Otherwise, let t_0 be the tetrahedron immediately above e_0 . Let e_0^{∇} and e_0^{Δ} be the red equatorial edges of t_0 . By Lemma 10.25(3), both $\mathsf{R}(e_0^{\nabla})$ and $\mathsf{R}(e_0^{\Delta})$ south-north span $\mathsf{R}(e_0)$. See Figure A.15. Since ℓ does not meet $\mathsf{R}(e_0^{\Theta})$, it must meet exactly one of $\mathsf{R}(e_0^{\nabla})$ or $\mathsf{R}(e_0^{\Delta})$. Breaking symmetry again, assume that ℓ meets $\mathsf{R}(e_0^{\nabla})$. Let c be the cusp shared by e_0 and e_0^{∇} . Again, see Figure A.15.

By induction, at stage k we now have the following.

 $(\mathbf{A}_k) \ e_k \text{ is red},$

(B_k) e_k and e_k^{∇} meet c,

- (C_k) ℓ meets $\mathsf{R}(e_k)$,
- (D_k) ℓ does not meet $\mathsf{R}(e_k^{\odot})$, and

(E_k) ℓ meets $\mathsf{R}(e_k^{\nabla})$.

We must now either produce e and e' fulfilling the conclusion of Claim A.16 or extend the induction to stage k + 1.

Let t_k be the tetrahedron immediately above e_k . By definition, e_k^{∇} is red. Set $e_{k+1} = e_k^{\nabla}$, and note that we have (A_{k+1}) . By definition, the edges e_{k+1} and e_{k+1}^{∇} have the same north-east cusp. By (B_k) , this is c, verifying (B_{k+1}) . By (E_k) , the leaf ℓ meets $\mathsf{R}(e_{k+1})$, giving (C_{k+1}) .

Let t_{k+1} be the tetrahedron immediately above e_{k+1} . If ℓ meets $\mathsf{R}(e_{k+1}^{\odot})$ then we take $e = e_{k+1}$, we take $e' = e_{k+1}^{\odot}$, and Claim A.16 holds. If not, then (D_{k+1}) holds.

There are two cases, as t_k (not t_{k+1}) is a fan tetrahedron or a toggle.

- Suppose that t_k is a fan tetrahedron. See Figure A.15A. Then the common face of t_k and t_{k+1} contains the edges $e_k^{\nabla} = e_{k+1}$ and $e_k^{\otimes} = e_{k+1}^{\triangle}$. By (D_k) we have that ℓ does not meet $\mathsf{R}(e_k^{\otimes}) = \mathsf{R}(e_{k+1}^{\triangle})$. Since ℓ does not meet $\mathsf{R}(e_{k+1}^{\otimes})$ (by (D_{k+1}) above) and it does not meet $\mathsf{R}(e_{k+1}^{\triangle})$, it must meet $\mathsf{R}(e_{k+1}^{\nabla})$, giving (E_{k+1}) .
- Suppose that t_k is a toggle. See Figure A.17. If ℓ meets $\mathsf{R}(e_{k+1}^{\Delta})$ then we take $e = e_k$, we take $e' = e_{k+1}^{\Delta}$, and Claim A.16 holds. Suppose instead that ℓ does not meet $\mathsf{R}(e_{k+1}^{\Delta})$. By (D_{k+1}) , the leaf ℓ does not meet $\mathsf{R}(e_{k+1}^{\odot})$ either. Thus it must meet $\mathsf{R}(e_{k+1}^{\nabla})$, giving (E_{k+1}) .

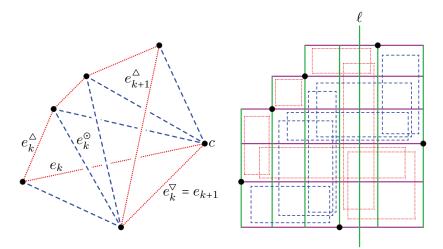


FIGURE A.17

Suppose that the induction never terminates. Then we have found an infinite sequence of distinct edges e_k , all meeting c, with ℓ meeting each $\mathsf{R}(e_k)$, which south-north spans $\mathsf{R}(e_0)$. Let q be the intersection of ℓ with the south side of $\mathsf{R}(e_0)$. Let R be the rectangle with south-west corner at q and north-east corner at c. Note that R is contained in $\mathsf{R}(e_k)$ for all k. Since every edge rectangle is contained in a tetrahedron rectangle, and each tetrahedron rectangle contains only six edge rectangles, this contradicts Lemma 11.14.

Thus the induction does terminate, giving Claim A.16. \Box

With Claim A.16 in hand, Lemma A.14 follows.

APPENDIX B. NORMAL PATHS ARE ESSENTIAL

Here we prove Theorem B.7, a version of [53, Theorem 5.1] that applies to proper paths instead of loops. Many of the definitions, statements, and proofs are unchanged; we indicate only the necessary changes. Let M be a connected three-manifold equipped with a taut ideal triangulation \mathcal{T} . Since we are dealing with properly immersed paths we use *truncated* models – that is, we have removed a small open neighbourhood of all model vertices. For a picture of a truncated tetrahedron, see Figure B.1. Note that truncated faces are hexagons with three sides in ∂M .

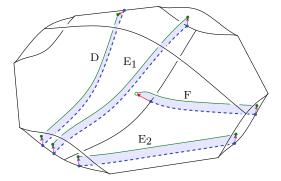


FIGURE B.1. A truncated taut tetrahedron containing the four additional types of raised arcs of δ coming from normal arcs. Compare with [53, Figure 3].

B.2. Normal paths. We adapt [53, Definition 2.2] to properly immersed paths.

Definition B.3. Suppose that γ is a smooth path properly immersed in the horizontal branched surface $B = B(\mathcal{T})$ and transverse to the edges of B. Suppose that for every truncated model face f of B and for every component J of $\gamma^{-1}(f)$ the arc $\gamma|J$ connects distinct, non-adjacent sides of (the hexagon) f. Then we say that the path γ is normal with respect to B.

For examples, see the dashed arcs of Figure B.1.

B.4. **Peripheral homotopies.** Let $D = D^2 \subset \mathbb{C}$ be the closed unit disk. We partition $\partial D = B \cup C$ with B lying in the left half-plane and C lying in the right. Suppose that $\gamma: C \to M$ is a proper path, transverse to B. We say that γ is *peripherally homotopic* if there is a map $H: D \to M$ so that $H|C = \gamma$ and $H(B) \subset \partial M$. If there is no such H we call γ essential.

Given a peripheral homotopy H, we may homotope it, keeping the image of B in ∂M and not altering H|C, to ensure that H is transverse to γ and to B. This done we set $\tau = H^{-1}(B)$. In Figure B.5 we give pictures of, and names to, the disk regions of $D - \tau$ with positive index which do not already appear in [53, Table 1].

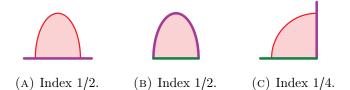


FIGURE B.5. Disk regions (which are not already listed in [53, Table 1]) with positive index arising from proper paths. From left to right these are a *peripheral bigon*, a *complete bigon*, and a *peripheral trigon*. We draw arcs of B in purple and arcs of C in green.

Suppose that $H: D \to M$ is a peripheral homotopy, as above. The sum of the indices of the regions of $D - \tau$ is 1/2; to see this, note that there are two corners at the intersection of B and C.

The proof of [53, Lemma 3.1] goes through without changes; now the possible regions of $D-\tau$ with positive index are a single complete bigon, or a non-empty collection of boundary bigons and peripheral trigons (shown in [53, Table 1] and Figure B.5).

B.6. New results. Here is the promised version of [53, Theorem 5.1] for normal paths.

Theorem B.7. Let M be a three-manifold equipped with a taut ideal triangulation \mathcal{T} . Let $B = B(\mathcal{T})$ be the resulting horizontal branched surface in M. Any path γ in M, which is normal with respect to B, is essential.

With M, \mathcal{T} , and B as above, let \widetilde{B} be the lift of B to \widetilde{M} . We then have the following.

Corollary B.8. Suppose that F is a connected surface (perhaps with boundary) carried by \tilde{B} and realised as a union of faces of \tilde{B} . Then distinct vertices of F are distinct vertices of \tilde{B} .

B.9. Minimal homotopies. We define minimal peripheral homotopies as before: that is, the number r(H) of regions of $D-\tau$ is minimised across all peripheral homotopies. We alter the statement of [53, Lemma 3.1], taking δ to be a proper path, and taking H to be a minimal peripheral homotopy. The conclusions are unchanged except for the final sentence. Now the allowed regions of positive index are boundary bigons, complete bigons, and peripheral trigons. The proof that peripheral bigons do not appear in minimal peripheral homotopies is very similar to that of [53, Lemma 3.1(2)]. That is, peripheral bigons give non-normal branches of $H(\tau)$ in some truncated face and these can be used to reduce r(H). We are now equipped to prove that normal paths are essential.

Proof of Theorem B.7. The model annulus A in the proof of [53, Theorem 5.1] is replaced with a model rectangle. The homotopy G is proper, so sends the vertical boundary of A into ∂M . There are now an additional four types of raised arc; see Figure B.1.

Suppose that $H: D \to M$ is a minimal peripheral homotopy of δ . Recall that D has index 1/2. Applying the modification of [53, Lemma 3.1] gives us that $D - \tau$ has either at least one boundary bigon, or at least two peripheral trigons. Using the transverse orientation, every region with positive index is either a max-bigon, max-trigon, min-bigon, or min-trigon. The discussion of [53, Section 5.2] applies to min-trigons just as it does to min-bigons; see Figure B.10.

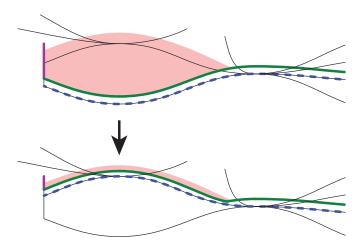


FIGURE B.10. Pushing over a min-peripheral trigon, necessarily of type D (see Figure B.1). Compare with [53, Figure 4].

122 STEVEN FRANKEL, SAUL SCHLEIMER, AND HENRY SEGERMAN

Now [53, Definition 5.6] becomes a definition of *properly transverse* homotopies: that is, these homotopies must also respect the cellulation of ∂M .

Furthermore [53, Section 5.3] applies to max-bigons of the peripheral homotopy as before, except that the region R_N may meet ∂M . Each max-trigon R_0 is either *left* or *right* depending on whether it contains the final, or initial, point of δ as equipped with the (tangential) orientation it receives from D. Let $d_0 = \partial R_0 - (s \cup \partial M)$. In the first conclusion of [53, Claim 5.4], the raised arc $H(d_0)$ has type C or F, as R_0 is a bigon or trigon respectively.

Given a left max-trigon R_0 , the argument of [53, Section 5.3] extends it to the right to obtain B_{\triangleright} . Similarly, if R_0 is a right max-trigon, the argument extends it to the left to obtain B_{\triangleleft} . Finally, $S(R_0)$ is either $B_{\triangleright} \cup Q_{\triangleright}$ or $B_{\triangleleft} \cup Q_{\triangleleft}$. Now [53, Claim 5.8] applies to any pair of regions of positive index.

The remainder of the argument is unchanged.

APPENDIX C. NOTATION

We list some of the notation used throughout the paper.

M	tame connected three-manifold with finitely generated π_1
$rac{\mathcal{T}}{\widetilde{M}}$	Section 2.10 – taut ideal triangulation of M
\widetilde{M}	universal cover
$\widetilde{\mathcal{T}}$	taut ideal triangulation of \widetilde{M}
e, f, t	edges, faces, tetrahedra of $\widetilde{\mathcal{T}}$
$\Delta_{\mathcal{T}}$	Section 2.10 – vertices/cusps of $\widetilde{\mathcal{T}}$
a,b,c,d	cusps of $\widetilde{\mathcal{T}}$
$egin{array}{l} B(\mathcal{T})\ \widetilde{B} \end{array}$	Section 2.12 – horizontal branched surface
\widetilde{B}	preimage of $B(\mathcal{T})$ in \widetilde{M}
$B^{(k)}$	k-skeleton
\mathcal{O}	Definition 2.2 – circular order
$\mathcal{K} = (K_i)$	Definition 2.16 – layering of $\widetilde{\mathcal{T}}$
$ ho, \sigma$	Section $4.1 - \text{train routes}$
s,t,u,v	Definition 4.8 – upper and lower track-cusps
$ au^L, au_L$	Definition 4.9 – upper and lower tracks of a landscape L
(C_i)	Definition 4.25 – continental exhaustion of $\widetilde{\mathcal{T}}$
\mathcal{V}	Definition 5.1 – veering triangulation
$B^{\mathcal{V}}, B_{\mathcal{V}}$ $\widetilde{B}^{\mathcal{V}}$	Section 6.1 – upper and lower branched surfaces
$\widetilde{B}^{\mathcal{V}}$	preimage of $B^{\mathcal{V}}$ in \widetilde{M}
S, T, U, V	Section 6.5 – upper or lower branch lines of $\widetilde{B}^{\mathcal{V}}$ and $\widetilde{B}_{\mathcal{V}}$
$\Delta(e)$	Definition 7.3 – arc in $\Delta_{\mathcal{V}}$

A(e)	Section 7.8 – arc in $S^1(\mathcal{V})$
$\partial \rho, \partial S$	Section 7.8 – endpoint at infinity
$[a,b]^{\mathfrak{I}}_{\Delta}$	Definition 7.3 – cusps between a and b , anticlockwise of a
$S^{1}(\mathcal{V})$	Definition 7.9 – veering circle
$[x,y]^{5}$	Definition 7.10 – arc between x and y , anticlockwise of x
$\lambda = \lambda(a, b)$	leaf in $S^1(\mathcal{V})$ (that is, a point of $\mathcal{M}(\mathcal{V})$)
$\Lambda^{\mathcal{V}}, \Lambda_{\mathcal{V}}$	Section 8 – upper and lower laminations in $S^1(\mathcal{V})$
λ, μ	upper and lower leaves of the laminations
$\mathcal{M}(\mathcal{V})$	Section 8.2 – Möbius band for $S^1(\mathcal{V})$
$\lambda(c,S)$	Section 8.2 – mostas stand for $S(r)$ Section 8.4 – cusp leaf
$\ell^{K}(c,S)$	Definition 8.6 – cusp (train) line
$\lambda(S,T)$	Definition 8.13 – boundary leaf
$\ell^{K}(S,T)$	Definition 8.13 – boundary (train) line
$\lambda(c,d)$ $\Lambda(c,d)$	Definition 8.15 – boundary (dram) inc Definition 8.22 – upper or lower leaves separating c and d
$ \Lambda^{(c,d)}, \Lambda_{(c,d)} <^{(c,d)}, <_{(c,d)} $	Definition 8.22 – upper of lower leaves separating e and u Definition 8.22 – linear orders
$\Sigma^{\mathcal{V}}, \Sigma_{\mathcal{V}}$	Section 8.25 – upper and lower laminations in M
Λ^c, Λ_c	Definition 9.5 – upper and lower crowns
$P(\mathcal{V})$	Definition 10.4 – pair space
(λ,μ)	element of the pair space
$L(\mathcal{V})$	Definition 10.6 – link space
$[(\lambda, \mu)]$	element of the link space
$F^{\mathcal{V}}, F_{\mathcal{V}}$	Definition 10.7 – upper and lower foliations
ℓ, m	upper and lower leaves of the foliations
ℓ^S, ℓ_U	upper and lower cusp leaves of the foliations
R(e)	Definition 10.13 – edge rectangle
R(f)	Definition $10.22 - \text{face rectangle}$
R(t)	Definition 10.33 – tetrahedron rectangle
L	Definition 10.49 – loom space
V	Definition 11.1 – veering triangulation functor
L	Section 11 – link space functor
c(R)	Definition 11.1 – model cell for the skeletal rectangle R
$Q \prec R$	Definition 11.3 – partial order on rectangles
$s \prec t$	Definition 11.4 – partial order on tetrahedra
$\operatorname{Ast}(p)$	Definition 11.18 – astroid for p
A(p)	Definition 11.24 – flow-axis for p
p(A)	Definition 11.25 – point for A
$\operatorname{Qui}(t)$	Definition 11.27 – quiver for t

References

[1] Ian Agol. Ideal triangulations of pseudo-Anosov mapping tori. In *Topology and geometry in dimension three*, volume 560 of *Contemp. Math.*, pages 1–17. Amer.

Math. Soc., Providence, RI, 2011. arXiv:1008.1606, doi:10.1090/conm/560/11087. [4, 5, 6, 22, 32, 33, 35, 72]

- [2] Ian Agol. Veering triangulations and pseudo-Anosov flows, 2015. http://www.ias. edu/math/events/princeton-university-mathematics-department-colloquium-4. [5]
- [3] Ian Agol and Chi Cheuk Tsang. Dynamics of veering triangulations: infinitesimal components of their flow graphs and applications, 2022. arXiv:2201.02706. [3, 4, 5]
- [4] Hyungryul Baik and KyeongRo Kim. Groups acting on veering pairs and loom spaces, 2022. arXiv:2206.10874. [5]
- [5] Mark C. Bell. *Recognising Mapping Classes*. PhD thesis, The University of Warwick, 2015. http://wrap.warwick.ac.uk/77123/. [5]
- [6] Morton Brown. The monotone union of open n-cells is an open n-cell. Proc. Amer. Math. Soc., 12:812–814, 1961. doi:10.2307/2034881. [30]
- [7] Danny Calegari. Foliations and the geometry of 3-manifolds. Oxford Mathematical Monographs. Oxford University Press, Oxford, 2007. http://math.uchicago. edu/~dannyc/books/foliations/foliations.html. [7, 9, 12, 45, 50, 54, 69]
- [8] Danny Calegari. Personal communication, 2021-01-13. [8]
- [9] Danny Calegari and Nathan M. Dunfield. Laminations and groups of homeomorphisms of the circle. *Invent. Math.*, 152(1):149-204, 2003. arXiv:math/0203192, doi:10.1007/s00222-002-0271-6. [7]
- [10] Andrew J. Casson and Steven A. Bleiler. Automorphisms of surfaces after Nielsen and Thurston, volume 9 of London Mathematical Society Student Texts. Cambridge University Press, Cambridge, 1988. doi:10.1017/CB09780511623912. [2, 8]
- [11] Joe Christy. Branched surfaces and attractors. I. Dynamic branched surfaces. Trans. Amer. Math. Soc., 336(2):759-784, 1993. doi:10.2307/2154374. [1, 2]
- [12] Marc Culler, Nathan Dunfield, and Jeffrey R. Weeks. SnapPy, a computer program for studying the geometry and topology of three-manifolds. http: //snappy.computop.org. [16, 21, 22]
- [13] Benson Farb, Christopher J. Leininger, and Dan Margalit. Small dilatation pseudo-Anosov homeomorphisms and 3-manifolds. Adv. Math., 228(3):1466– 1502, 2011. arXiv:0905.0219, doi:10.1016/j.aim.2011.06.020. [4]
- [14] Sérgio Fenley. Ideal boundaries of pseudo-Anosov flows and uniform convergence groups with connections and applications to large scale geometry. *Geom. Topol.*, 16(1):1–110, 2012. arXiv:math/0507153, doi:10.2140/gt.2012.16.1. [3, 4, 7, 99]
- [15] Ian Frankel. CAT(-1)-type properties for Teichmüller space, 2018. arXiv:1808.
 10022. [5]
- [16] Steven Frankel. Quasigeodesic flows from infinity. PhD thesis, University of Cambridge, May 2013. http://users.math.yale.edu/~sf472/thesis.pdf. [9]
- [17] David Futer and François Guéritaud. Explicit angle structures for veering triangulations. Algebr. Geom. Topol., 13(1):205-235, 2013. arXiv:1012.5134, doi:10.2140/agt.2013.13.205. [5, 17, 19, 21, 32, 34, 44, 49, 68, 111, 112, 113]
- [18] David Futer, Samuel J. Taylor, and William Worden. Random veering triangulations are not geometric. *Groups Geom. Dyn.*, 14(3):1077–1126, 2020. arXiv:1808.05586, doi:10.4171/ggd/575. [5]
- [19] David Gabai. Foliations and the topology of 3-manifolds. J. Differential Geom., 18(3):445-503, 1983. doi:10.4310/jdg/1214437784. [12]

- [20] David Gabai and Ulrich Oertel. Essential laminations in 3-manifolds. Ann. of Math. (2), 130(1):41-73, 1989. doi:10.2307/1971476. [49]
- [21] Andreas Giannopolous, Saul Schleimer, and Henry Segerman. A census of veering structures. https://math.okstate.edu/people/segerman/veering.html. [5, 16, 21, 112]
- [22] François Guéritaud. On canonical triangulations of once-punctured torus bundles and two-bridge link complements. *Geom. Topol.*, 10:1239–1284, 2006. With an appendix by David Futer. arXiv:0406242, doi:10.2140/gt.2006.10.1239. [34]
- [23] François Guéritaud. Veering triangulations and Cannon-Thurston maps. J. Topol., 9(3):957-983, 2016. arXiv:1506.03387, doi:10.1112/jtopol/jtw016. [5]
- [24] Vincent Guirardel. Cœur et nombre d'intersection pour les actions de groupes sur les arbres. Ann. Sci. École Norm. Sup. (4), 38(6):847–888, 2005. arXiv:0407206, doi:10.1016/j.ansens.2005.11.001. [78]
- [25] Tracy Hall, Saul Schleimer, and Henry Segerman. Dehn surgery images. https: //math.okstate.edu/people/segerman/dehn_surgery_images.html. [19]
- [26] Ursula Hamenstädt. Geometry of the mapping class groups. I. Boundary amenability. Invent. Math., 175(3):545–609, 2009. arXiv:0510116, doi:10.1007/ s00222-008-0158-2. [4]
- [27] Craig D. Hodgson, Ahmad Issa, and Henry Segerman. Non-geometric veering triangulations. *Exp. Math.*, 25(1):17–45, 2016. arXiv:1406.6439, doi:10.1080/ 10586458.2015.1005256. [5]
- [28] Craig D. Hodgson, J. Hyam Rubinstein, Henry Segerman, and Stephan Tillmann. Veering triangulations admit strict angle structures. *Geom. Topol.*, 15(4):2073–2089, 2011. arXiv:1011.3695, doi:10.2140/gt.2011.15.2073. [5, 12, 21, 32, 44, 68]
- [29] Craig D. Hodgson, J. Hyam Rubinstein, Henry Segerman, and Stephan Tillmann. Triangulations of 3-manifolds with essential edges. Ann. Fac. Sci. Toulouse Math. (6), 24(5):1103-1145, 2015. arXiv:1412.0401, doi:10.5802/afst.1477. [44]
- [30] Michael Kapovich. Hyperbolic manifolds and discrete groups. Modern Birkhäuser Classics. Birkhäuser Boston, Inc., Boston, MA, 2009. Reprint of the 2001 edition. doi:10.1007/978-0-8176-4913-5. [8]
- [31] Kenji Kozai. Singular hyperbolic structures on pseudo-Anosov mapping tori. PhD thesis, Stanford University, June 2013. http://math.berkeley.edu/~kozai/ research/thesis-june2013.pdf. [5]
- [32] Marc Lackenby. Taut ideal triangulations of 3-manifolds. *Geom. Topol.*, 4:369–395, 2000. arXiv:math/0003132, doi:10.2140/gt.2000.4.369. [12, 13]
- [33] Michael P. Landry. Taut branched surfaces from veering triangulations. Algebr. Geom. Topol., 18(2):1089-1114, 2018. arXiv:1703.00336, doi:10.2140/agt.2018.18.
 1089. [5, 112]
- [34] Michael P. Landry. Stable loops and almost transverse surfaces, 2019. To appear in Groups, geometry, and dynamics. arXiv:1903.08709. [5, 113]
- [35] Michael P. Landry. Veering triangulations and the Thurston norm: Homology to isotopy. Advances in Mathematics, 396:108102, 2022. arXiv:2006.16328, doi: https://doi.org/10.1016/j.aim.2021.108102. [5, 112]
- [36] Michael P. Landry, Yair N. Minsky, and Samuel J. Taylor. A polynomial invariant for veering triangulations, 2020. arXiv:2008.04836. [3, 5]
- [37] Michael P. Landry, Yair N. Minsky, and Samuel J. Taylor. Flows, growth rates, and the veering polynomial, 2021. arXiv:2107.04066. [5]

- [38] Tao Li. Laminar branched surfaces in 3-manifolds. Geom. Topol., 6:153–194, 2002. arXiv:0204012, doi:10.2140/gt.2002.6.153. [12, 50]
- [39] Jason Manning, Saul Schleimer, and Henry Segerman. From veering triangulations to convergence actions and back again. In preparation. [4, 111]
- [40] Yair N. Minsky and Samuel J. Taylor. Fibered faces, veering triangulations, and the arc complex. *Geom. Funct. Anal.*, 27(6):1450–1496, 2017. arXiv:1605.08943, doi:10.1007/s00039-017-0430-y. [5]
- [41] John W. Morgan. On Thurston's uniformization theorem for three-dimensional manifolds. In *The Smith conjecture (New York, 1979)*, volume 112 of *Pure Appl. Math.*, pages 37–125. Academic Press, Orlando, FL, 1984. doi:10.1016/ S0079-8169(08)61637-2. [49]
- [42] Lee Mosher. Laminations and flows transverse to finite depth foliations. Preprint, 1996. https://web.archive.org/web/20190829013413/http://andromeda.rutgers.edu/ ~mosher/. [2, 3, 12, 14, 49]
- [43] Lee Mosher. Train track expansions of measured foliations. Preprint, 2003. https://web.archive.org/web/20190829013413/http://andromeda.rutgers.edu/ ~mosher/. [27]
- [44] Walter D. Neumann and Don Zagier. Volumes of hyperbolic three-manifolds. *Topology*, 24(3):307–332, 1985. doi:10.1016/0040-9383(85)90004-7. [17]
- [45] Barbara Nimershiem. Geometric triangulations of a family of hyperbolic 3braids, 2021. arXiv:2108.09349. [5]
- [46] Anna Parlak. Computation of the taut, the veering and the Teichmüller polynomials. Experimental Mathematics, 2021. arXiv:2009.13558, doi:10.1080/10586458. 2021.1985656. [5]
- [47] Anna Parlak. The taut polynomial and the Alexander polynomial, 2021. arXiv: 2101.12162. [5]
- [48] Ian Richards. On the classification of noncompact surfaces. Trans. Amer. Math. Soc., 106:259–269, 1963. doi:10.2307/1993768. [89]
- [49] Naoki Sakata. Veering structures of the canonical decompositions of hyperbolic fibered two-bridge link complements. J. Knot Theory Ramifications, 25(4):1650015, 34, 2016. doi:10.1142/S0218216516500152. [5]
- [50] Saul Schleimer and Henry Segerman. From veering triangulations to dynamic pairs. In preparation. [2]
- [51] Saul Schleimer and Henry Segerman. From veering triangulations to pseudo-Anosov flows and back again. In preparation. [3, 100]
- [52] Saul Schleimer and Henry Segerman. Veering Dehn surgery. In preparation. [21]
- [53] Saul Schleimer and Henry Segerman. Essential loops in taut ideal triangulations. Algebr. Geom. Topol., 20(1):487–501, 2020. arXiv:1902.03206, doi:10.2140/agt. 2020.20.487. [1, 8, 13, 14, 15, 24, 27, 29, 47, 67, 69, 119, 120, 121, 122]
- [54] Saul Schleimer and Henry Segerman. From loom spaces to veering triangulations, 2021. arXiv:2108.10264. [1, 2, 4, 6, 8, 78, 98, 100, 101, 102, 103, 104, 106, 110]
- [55] Stephen J. Smale. Differentiable dynamical systems. Bull. Amer. Math. Soc., 73:747-817, 1967. doi:10.1090/S0002-9904-1967-11798-1. [1]
- [56] Balázs Strenner. Fibrations of 3-manifolds and asymptotic translation length in the arc complex, 2020. arXiv:1810.07236. [5]
- [57] William P. Thurston. Geometry and topology of three-manifolds. Lecture notes, 1978. http://msri.org/publications/books/gt3m/. [11, 16, 18, 19, 23, 57]

- [58] William P. Thurston. Three-manifolds, foliations and circles, I, 1997. arXiv: math/9712268. [4]
- [59] William P. Thurston. Three-manifolds, foliations and circles II: the transverse asymptotic geometry of foliations. Preprint, 1998. [9, 54]
- [60] Stephan Tillmann. Degenerations of ideal hyperbolic triangulations. Math. Z., 272(3-4):793-823, 2012. arXiv:math/0508295v4, doi:10.1007/s00209-011-0958-8.
 [16, 17]
- [61] Chi Cheuk Tsang. Constructing Birkhoff sections for pseudo-Anosov flows with controlled complexity, 2022. arXiv:2206.09586. [5]
- [62] Chi Cheuk Tsang. Veering branched surfaces, surgeries, and geodesic flows, 2022. arXiv:2203.02874. [5]
- [63] Bela von Kerékjártó. Vorlesungen über Topologie. I.: Flächentopologie. Mit 80 Textfiguren., volume 8. Springer, Berlin, 1923. http://www.springer.com/de/book/ 9783642505157. [89]
- [64] Jeffrey Renwick Weeks. Hyperbolic structures on three-manifolds. ProQuest LLC, Ann Arbor, MI, 1985. Thesis (Ph.D.)-Princeton University. http://homepages. warwick.ac.uk/~masgar/weeks.html. [19]
- [65] Robert F. Williams. Expanding attractors. Inst. Hautes Études Sci. Publ. Math., 43:169-203, 1974. http://www.numdam.org/item?id=PMIHES_1974_43_169_0, doi:10.1007/BF02684369. [1]
- [66] William Worden. Experimental statistics of veering triangulations. Experimental Mathematics, 29(1):101-122, Mar 2018. arXiv:1710.01198, doi:10.1080/10586458.
 2018.1437850. [5]
- [67] Aslı Yaman. A topological characterisation of relatively hyperbolic groups. J. Reine Angew. Math., 566:41-89, 2004. doi:10.1515/crll.2004.007. [4]