Missing Not at Random in Matrix Completion: The Effectiveness of Estimating Missingness Probabilities Under a Low Nuclear Norm Assumption

Wei Ma* George H. Chen*
Carnegie Mellon University
Pittsburgh, PA 15213
{weima,georgechen}@cmu.edu

Abstract

Matrix completion is often applied to data with entries missing not at random (MNAR). For example, consider a recommendation system where users tend to only reveal ratings for items they like. In this case, a matrix completion method that relies on entries being revealed at uniformly sampled row and column indices can yield overly optimistic predictions of unseen user ratings. Recently, various papers have shown that we can reduce this bias in MNAR matrix completion if we know the probabilities of different matrix entries being missing. These probabilities are typically modeled using logistic regression or naive Bayes, which make strong assumptions and lack guarantees on the accuracy of the estimated probabilities. In this paper, we suggest a simple approach to estimating these probabilities that avoids these shortcomings. Our approach follows from the observation that missingness patterns in real data often exhibit low nuclear norm structure. We can then estimate the missingness probabilities by feeding the (always fully-observed) binary matrix specifying which entries are revealed or missing to an existing nuclear-norm-constrained matrix completion algorithm by Davenport et al. [2014]. Thus, we tackle MNAR matrix completion by solving a different matrix completion problem first that recovers missingness probabilities. We establish finite-sample error bounds for how accurate these probability estimates are and how well these estimates debias standard matrix completion losses for the original matrix to be completed. Our experiments show that the proposed debiasing strategy can improve a variety of existing matrix completion algorithms, and achieves downstream matrix completion accuracy at least as good as logistic regression and naive Bayes debiasing baselines that require additional auxiliary information.

1 Introduction

Many modern applications involve partially observed matrices where entries are missing not at random (MNAR). For example, in restaurant recommendation, consider a ratings matrix $X \in (\mathbb{R} \cup \{\star\})^{m \times n}$ where rows index users and columns index restaurants, and the entries of the matrix correspond to user-supplied restaurant ratings or " \star " to indicate "missing". A user who is never in London is unlikely to go to and subsequently rate London restaurants, and a user who is vegan is unlikely to go to and rate restaurants that focus exclusively on meat. In particular, the entries in the ratings matrix are not revealed uniformly at random. As another example, in a health care context, the partially observed matrix X could instead have rows index patients and columns index medically relevant

Code available at https://github.com/georgehc/mnar_mc

^{*}Equal contribution




Figure 1: Missingness mask matrices (with rows indexing users and columns indexing items) exhibit low-rank block structure for the (a) Coat and (b) MovieLens-100k datasets. Black indicates an entry being revealed. For each dataset, we show the missingness mask matrix on the left and the corresponding block structure identified using spectral biclustering [Kluger et al., 2003] on the right; rows and columns have been rearranged based on the biclustering result.

measurements such as latest readings from lab tests. Which measurements are taken is not uniform at random and involve, for instance, what diseases the patients have. Matrix completion can be used in both examples: predicting missing entries in the recommendation context, or imputing missing features before possibly using the imputed feature vectors in a downstream prediction task.

The vast majority of existing theory on matrix completion assume that entries are revealed with the same probability independently (e.g., Candès and Recht [2009], Cai et al. [2010], Keshavan et al. [2010a,b], Recht [2011], Chatterjee [2015], Song et al. [2016]). Recent approaches to handling entries being revealed with nonuniform probabilities have shown that estimating what these entry revelation probabilities can substantially improve matrix completion accuracy in recommendation data [Liang et al., 2016, Schnabel et al., 2016, Wang et al., 2018a,b, 2019]. Specifically, these methods all involve estimating the matrix $P \in [0,1]^{m \times n}$, where $P_{u,i}$ is the probability of entry (u,i) being revealed for the partially observed matrix X. We refer to this matrix P as the *propensity score matrix*. By knowing (or having a good estimate of) P, we can debias a variety of existing matrix completion methods that do not account for MNAR entries [Schnabel et al., 2016].

In this paper, we focus on the problem of estimating propensity score matrix P and examine how error in estimating P impacts downstream matrix completion accuracy. Existing work [Liang et al., 2016, Schnabel et al., 2016, Wang et al., 2018b, 2019] typically models entries of P as outputs of a simple predictor such as logistic regression or naive Bayes. In the generative modeling work by Liang et al. [2016] and Wang et al. [2018b], P is estimated as part of a larger Bayesian model, whereas in the work by Schnabel et al. [2016] and Wang et al. [2019] that debias matrix completion via inverse probability weighting (e.g., Imbens and Rubin [2015]), P is estimated as a pre-processing step.

Rather than specifying parametric models for P, we instead hypothesize that in real data, P often has a particular low nuclear norm structure (precise details are given in Assumptions A1 and A2 in Section 3; special cases include P being low rank or having clustering structure in rows/columns). Thus, with enough rows and columns in the partially observed matrix X, we should be able to recover P from the missingness mask matrix $M \in \{0,1\}^{m \times n}$, where $M_{u,i} = \mathbbm{1}\{X_{u,i} \neq \star\}$. For example, for two real datasets Coat [Schnabel et al., 2016] and MovieLens-100k [Harper and Konstan, 2016], their missingness mask matrices M (note that these are always fully-observed) have block structure, as shown in Figure 1, suggesting that they are well-modeled as being generated from a low rank P; with values of P bounded away from 0, such a low rank P is a special case of the general low nuclear norm structure we consider. In fact, the low rank missingness patterns of Coat and MovieLens-100k can be explained by topic modeling, as we illustrate in Appendix A.

We can recover propensity score matrix P from missingness matrix M using the existing 1-bit matrix completion algorithm by Davenport et al. [2014]. This algorithm, which we refer to as 1BITMC, solves a convex program that amounts to nuclear-norm-constrained maximum likelihood estimation. We remark that Davenport et al. developed their algorithm for matrix completion where entries are missing independently with the same probability and the revealed ratings are binary. We intentionally apply their algorithm instead to the matrix M of binary values for which there are no missing entries. Thus, rather than completing a matrix, we use 1BITMC to come up with a propensity score matrix estimate \hat{P} given M. Then we use \hat{P} to help debias the actual matrix completion problem that we care about: completing the original partially observed matrix X.

Our contributions are as follows:

- We establish finite-sample bounds on the mean-squared error (MSE) for estimating propensity score matrix *P* using 1BITMC and also on its debiasing effect for standard MSE or mean absolute error (MAE) matrix completion losses (the debiasing is via weighting entries inversely by their estimated propensity scores).
- We empirically examine the effectiveness of using 1BITMC to estimate propensity score matrix P compared to logistic regression or naive Bayes baselines. In particular, we use the estimated propensity scores from these three methods to debias a variety of matrix completion algorithms, where we find that 1BITMC typically yields downstream matrix completion accuracy as good as or better than the other two methods. The 1BITMC-debiased variants of matrix completion algorithms often do better than their original unmodified counterparts and can outperform some existing matrix completion algorithms that handle nonuniformly sampled data.

2 Model and Algorithms

Model. Consider a signal matrix $S \in \mathbb{R}^{m \times n}$, a noise matrix $W \in \mathbb{R}^{m \times n}$, and a propensity score matrix $P \in [0,1]^{m \times n}$. All three of these matrices are unknown. We observe the matrix $X \in (\mathbb{R} \cup \{\star\})^{m \times n}$, where $X_{u,i} = S_{u,i} + W_{u,i}$ with probability $P_{u,i}$, independent of everything else; otherwise $X_{u,i} = \star$, indicating that the entry is missing. We denote Ω to be the set of entries that are revealed (i.e., $\Omega = \{(u,i) : u \in [m], i \in [n] \text{ s.t. } X_{u,i} \neq \star\}$), and we denote $X^* := S + W$ to be the noise-corrupted data if we had observed all the entries. Matrix completion aims to estimate S given X, exploiting some structural assumption on S (e.g., low nuclear norm, low rank, a latent variable model).

Debiasing matrix completion with inverse propensity scoring. Suppose we want to estimate S with low mean squared error (MSE). If no entries are missing so that we directly observe X^* , then the MSE of an estimate \hat{S} of S is

$$L_{\text{full MSE}}(\widehat{S}) := \frac{1}{mn} \sum_{u=1}^{m} \sum_{i=1}^{n} (\widehat{S}_{u,i} - X_{u,i}^*)^2.$$

However, we actually observe X which in general has missing entries. The standard approach is to instead use the observed MSE:

$$L_{\text{MSE}}(\widehat{S}) := \frac{1}{|\Omega|} \sum_{(u,i) \in \Omega} (\widehat{S}_{u,i} - X_{u,i})^2.$$

If the probability of every entry in X being revealed is the same (i.e., the matrix P consists of only one unique nonzero value), then the loss $L_{\text{MSE}}(\widehat{S})$ is an unbiased estimate of the loss $L_{\text{full MSE}}(\widehat{S})$. However, this is no longer guaranteed to hold when entries are missing with different probabilities. To handle this more general setting, we can debias the loss L_{MSE} by weighting each observation inversely by its propensity score, a technique referred to as inverse propensity scoring (IPS) or inverse probability weighting in causal inference [Thompson, 2012, Imbens and Rubin, 2015, Little and Rubin, 2019, Schnabel et al., 2016]:

$$L_{\text{IPS-MSE}}(\widehat{S}|P) := \frac{1}{mn} \sum_{(u,i) \in \Omega} \frac{(\widehat{S}_{u,i} - X_{u,i})^2}{P_{u,i}}.$$
 (1)

Assuming P is known, the IPS loss $L_{\text{IPS-MSE}}(\widehat{S}|P)$ is an unbiased estimate for $L_{\text{full MSE}}(\widehat{S})$.

Any matrix completion method that uses the naive MSE loss $L_{\rm MSE}$ can then be modified to instead use the unbiased loss $L_{\rm IPS-MSE}$. For example, the standard approach of minimizing $L_{\rm MSE}$ with nuclear norm regularization can be modified where we instead solve the following convex program:

$$\widehat{S} = \underset{\Gamma \in \mathbb{R}^{m \times n}}{\min} L_{\text{IPS-MSE}}(\Gamma|P) + \lambda \|\Gamma\|_*, \tag{2}$$

where $\lambda > 0$ is a user-specified parameter, and $\|\cdot\|_*$ denotes the nuclear norm. Importantly, using the loss $L_{\text{IPS-MSE}}$ requires either knowing or having an estimate for the propensity score matrix P.

Instead of squared error, we could look at other kinds of error such as absolute error, in which case we would consider MAE instead of MSE. Also, instead of nuclear norm, other regularizers could be used in optimization problem (2). Lastly, we remark that the inverse-propensity-scoring loss $L_{\text{IPS-MSE}}$ is not the only way to use propensity scores to weight. Another example is the Self-Normalized Inverse Propensity Scoring (SNIPS) estimator [Trotter and Tukey, 1956, Swaminathan and Joachims, 2015], which replaces the denominator term mn in equation (1) by $\sum_{(u,i)\in\Omega} \frac{1}{P_{u,i}}$. This estimator tends to have lower variance than the IPS estimator but incurs a small bias [Hesterberg, 1995].

For ease of analysis, our theory focuses on debiasing with IPS. Algorithmically, for a given P, whether one uses IPS or SNIPS for estimating S in optimization problem (2) does not matter since they differ by a multiplicative constant; tuning regularization parameter λ would account for such constants. In experiments, for reporting test set errors, we use SNIPS since IPS can be quite sensitive to how many revealed entries are taken into consideration.

Estimating the propensity score matrix. We can estimate P based on the missingness mask matrix $M \in \{0,1\}^{m \times n}$, where $M_{u,i} = \mathbb{1}\{X_{u,i} \neq \star\}$. Specifically, we use the nuclear-norm-constrained maximum likelihood estimator proposed by Davenport et al. [2014] for 1-bit matrix completion, which we refer to as 1BITMC. The basic idea of 1BITMC is to model P as the result of applying a user-specified link function $\sigma : \mathbb{R} \to [0,1]$ to each entry of a parameter matrix $A \in \mathbb{R}^{m \times n}$ so that $P_{u,i} = \sigma(A_{u,i})$; σ can for instance be taken to be the standard logistic function $\sigma(x) = 1/(1 + e^{-x})$. Then we estimate A assuming that it satisfies nuclear norm and entry-wise max norm constraints, namely that

$$A \in \mathcal{F}_{\tau,\gamma} := \left\{ \Gamma \in \mathbb{R}^{m \times n} : \|\Gamma\|_* \le \tau \sqrt{mn}, \ \|\Gamma\|_{\max} \le \gamma \right\},\,$$

where $\tau > 0$ and $\gamma > 0$ are user-specified parameters. Then 1BITMC is given as follows:

1. Solve the constrained Bernoulli maximum likelihood problem:

$$\widehat{A} = \underset{\Gamma \in \mathcal{F}_{\tau,\gamma}}{\text{arg max}} \sum_{u=1}^{m} \sum_{i=1}^{n} [M_{u,i} \log \sigma(\Gamma_{u,i}) + (1 - M_{u,i}) \log(1 - \sigma(\Gamma_{u,i}))].$$
 (3)

For specific choices of σ such as the standard logistic function, this optimization problem is convex and can, for instance, be solved via projected gradient descent.

2. Construct the matrix $\widehat{P} \in [0,1]^{m \times n}$, where $\widehat{P}_{u,i} := \sigma(\widehat{A}_{u,i})$.

3 Theoretical Guarantee

For \widehat{P} computed via 1BITMC, our theory bounds how close \widehat{P} is to P and also how close the IPS loss $L_{\text{IPS-MSE}}(\widehat{S}|\widehat{P})$ is to the fully-observed MSE $L_{\text{full MSE}}(\widehat{S})$. We first state our assumptions on the propensity score matrix P and the partially observed matrix X. As introduced previously, 1BITMC models P via parameter matrix $A \in \mathbb{R}^{m \times n}$ and link function $\sigma : \mathbb{R} \to [0,1]$ such that $P_{u,i} = \sigma(A_{u,i})$. For ease of exposition, throughout this section, we take σ to be the standard logistic function: $\sigma(x) = 1/(1 + e^{-x})$. Following Davenport et al. [2014], we assume that:

- **A1.** A has bounded nuclear norm: there exists a constant $\theta \in (0, \infty)$ such that $||A||_* < \theta \sqrt{mn}$.
- **A2.** Entries of A are bounded in absolute value: there exists a constant $\alpha \in (0, \infty)$ such that $\|A\|_{\max} := \max_{u \in [m], i \in [n]} |A_{u,i}| \le \alpha$. In other words, $P_{u,i} \in [\sigma(-\alpha), \sigma(\alpha)]$ for all $u \in [m]$ and $i \in [n]$, where σ is the standard logistic function.

As stated, Assumption A2 requires probabilities in P to be bounded away from both 0 and 1. With small changes to 1BITMC and our theoretical analysis, it is possible to allow for entries in P to be 1, i.e., propensity scores should be bounded from 0 but not necessarily from 1. We defer discussing this setting to Appendix C as the changes are somewhat technical; the resulting theoretical guarantee is qualitatively similar to our guarantee for 1BITMC below.

Assumptions A1 and A2 together are more general than assuming that A has low rank and has entries bounded in absolute value. In particular, when Assumption A2 holds and A has rank $r \in (0, \min\{m, n\}]$, then Assumption A1 holds with $\theta = \alpha \sqrt{r}$ (since $\|A\|_* \le \sqrt{r} \|A\|_F \le \sqrt{rmn} \|A\|_{\max} \le \alpha \sqrt{rmn}$, where $\|\cdot\|_F$ denotes the Frobenius norm). Note that a special case of A being low rank is A having clustering structure in rows, columns, or both. Thus, our theory also covers the case in which P has row/column clustering with entries bounded away from O.

As for the partially observed matrix X, we assume that its values are bounded, regardless of which entries are revealed (so our assumption will be on X^* , the version of X that is fully-observed):

A3. There exists a constant $\phi \in (0, \infty)$ such that $||X^*||_{\max} \leq \phi$.

For example, in a recommendation systems context where X is the ratings matrix, Assumption A3 holds if the ratings fall within a closed range of values (such as like/dislike where $X_{u,i} \in \{+1, -1\}$ and $\phi = 1$, or a rating out of five stars where $X_{u,i} \in [1, 5]$ and $\phi = 5$).

For simplicity, we do not place assumptions on signal matrix S or noise matrix W aside from their sum X^* having bounded entries. Different assumptions on S and W lead to different matrix completion algorithms. Many of these algorithms can be debiased using estimated propensity scores. We focus our theoretical analysis on this debiasing step and experimentally apply the debiasing to a variety of matrix completion algorithms. We remark that there are existing papers that discuss how to handle MNAR data when S is low rank and W consists of i.i.d. zero-mean sub-Gaussian noise, a setup related to principal component analysis (e.g., Dray and Josse [2015], Sportisse et al. [2018, 2019], Zhu et al. [2019]).

Our main result is as follows. We defer the proof to Appendix B.

Theorem 1. Under Assumptions A1–A3, suppose that we run algorithm 1BITMC with user-specified parameters satisfying $\tau \geq \theta$ and $\gamma \geq \alpha$ to obtain the estimate \widehat{P} of propensity score matrix P. Let $\widehat{S} \in \mathbb{R}^{m \times n}$ be any matrix satisfying $\|\widehat{S}\|_{\max} \leq \psi$ for some $\psi \geq \phi$. Let $\delta \in (0,1)$. Then there exists a universal constant C > 0 such that provided that $m + n \geq C$, with probability at least $1 - \frac{C}{m+n} - \delta$ over randomness in which entries are revealed in X, we simultaneously have

$$\frac{1}{mn} \sum_{u=1}^{m} \sum_{i=1}^{n} (\widehat{P}_{u,i} - P_{u,i})^2 \le 4e\tau \left(\frac{1}{\sqrt{m}} + \frac{1}{\sqrt{n}}\right),\tag{4}$$

$$|L_{IPS\text{-}MSE}(\widehat{S}|\widehat{P}) - L_{full\ MSE}(\widehat{S})| \le \frac{8\psi^2\sqrt{e\tau}}{\sigma(-\gamma)\sigma(-\alpha)} \left(\frac{1}{m^{1/4}} + \frac{1}{n^{1/4}}\right) + \frac{4\psi^2}{\sigma(-\alpha)} \sqrt{\frac{1}{2mn}\log\frac{2}{\delta}}. \quad (5)$$

This theorem implies that under Assumptions A1–A3, with the number of rows and columns going to infinity, the IPS loss $L_{\text{IPS-MSE}}(\widehat{S}|\widehat{P})$ with \widehat{P} computed using the 1BITMC algorithm is a consistent estimator for the fully-observed MSE loss $L_{\text{full MSE}}(\widehat{S})$.

We remark that our result easily extends to using MAE instead of MSE. If we define

$$L_{\text{full MAE}}(\widehat{S}) := \frac{1}{mn} \sum_{u=1}^{m} \sum_{i=1}^{n} |\widehat{S}_{u,i} - X_{u,i}^*|, \quad L_{\text{IPS-MAE}}(\widehat{S}|P) := \frac{1}{mn} \sum_{(u,i) \in \Omega} \frac{|\widehat{S}_{u,i} - X_{u,i}|}{P_{u,i}},$$

then the MAE version of Theorem 1 would replace (5) with

$$|L_{\text{IPS-MAE}}(\widehat{S}|\widehat{P}) - L_{\text{full MAE}}(\widehat{S})| \leq \frac{4\psi\sqrt{e\tau}}{\sigma(-\gamma)\sigma(-\alpha)} \left(\frac{1}{m^{1/4}} + \frac{1}{n^{1/4}}\right) + \frac{2\psi}{\sigma(-\alpha)} \sqrt{\frac{1}{2mn}\log\frac{2}{\delta}}.$$

Equations (2) and (3) both correspond to convex programs that can be efficiently solved via proximal gradient methods [Parikh and Boyd, 2014]. Hence we can find a \widehat{S} that minimizes $L_{\text{IPS-MSE}}(\widehat{S}|\widehat{P})$, and it is straightforward to show that when $m,n\to\infty$, this \widehat{S} also minimizes $L_{\text{full MSE}}(\widehat{S})$ since $|L_{\text{IPS-MSE}}(\widehat{S}|\widehat{P})-L_{\text{full MSE}}(\widehat{S})|\to 0$.

4 Experiments

We now assess how well 1BITMC debiases matrix completion algorithms on synthetic and real data.

4.1 Synthetic Data

Data. We create two synthetic datasets that are intentionally catered toward propensity scores being well-explained by naive Bayes and logistic regression. 1) MovieLoverData: the dataset comes from the Movie-Lovers toy example (Figure 1 in Schnabel et al. [2016], which is based on Table 1 of Steck [2010]), where we set parameter p=0.5; 2) UserItemData: for the second dataset, the "true" rating matrix and propensity score matrix are generated by the following steps. We generate $U_1 \in [0,1]^{m\times 20}$, $V_1 \in [0,1]^{n\times 20}$ by sampling entries i.i.d. from Uniform[0,1], and then form the form $\widetilde{S} = U_1 V_1^{\top}$. We scale the values of \widetilde{S} to be from 1 to 5 and round to the nearest integer to produce the true ratings matrix S. Next, we generate row and column feature

vectors $U_2 \in \mathbb{R}^{m \times 20}$, $V_2 \in \mathbb{R}^{n \times 20}$ by sampling entries i.i.d. from a normal distribution $\mathcal{N}(0,1/64)$. We further generate $w_1 \in [0,1]^{20 \times 1}$, $w_2 \in [0,1]^{20 \times 1}$ by sampling entries i.i.d. from Uniform[0,1]. Then we form the propensity score matrix $P \in [0,1]^{m \times n}$ by setting $P_{u,i} = \sigma(U_2[u]w_1 + V_2[i]w_2)$, where σ is the standard logistic function, and $U_2[u]$ denotes the u-th row of U_2 . For both datasets, we set m=200, n=300. We also assume that i.i.d noise $\mathcal{N}(0,1)$ is added to each matrix entry of signal matrix S in producing the partially revealed matrix S. All the ratings are clipped to S0, and rounded. By sampling based on S1, we generate S2, the training set indices. The true ratings matrix S3 is used for testing. We briefly explain why Assumptions A1-A3 hold for these two datasets in Appendix D.

Algorithms comparison. We compare two types of algorithms for matrix completion. The first type does not account for entries being MNAR. This type of algorithm includes Probabilistic Matrix Factorization (PMF) [Mnih and Salakhutdinov, 2008], Funk's SVD [Funk, 2006], SVD++ [Koren, 2008], and SOFTIMPUTE [Mazumder et al., 2010]. The second type accounts for MNAR entries and includes max-norm-constrained matrix completion (MAXNORM) [Cai and Zhou, 2016], EXPOMF [Liang et al., 2016], and weighted-trace-norm-regularized matrix completion (WTN) [Srebro and Salakhutdinov, 2010]. For all the algorithms above (except for EXPOMF), the ratings in the squared error loss can be debiased by the propensity scores (as shown in equation (1)), and the propensity scores can be estimated from logistic regression (LR) (which requires extra user or item feature data), naive Bayes (NB) (specifically equation (18) of Schnabel et al. [2016], which requires a small set of missing at random (MAR) ratings), and 1BITMC [Davenport et al., 2014]. Hence we have a series of weighted-variants of the existing algorithms. For example, 1BITMC-PMF means the PMF method is used and the inverse propensity scores estimated from 1BITMC is used as weights for debiasing.

Metrics. We use MSE and MAE to measure the estimation quality of the propensity scores. Similarly, we also use MSE and MAE to compare the estimated full rating matrix with the true rating matrix S (denoted as full-MSE or full-MAE). We also report SNIPS-MSE (SNIPS-MAE); these are evaluated on test set entries (i.e., all matrix entries in these synthetic datasets) using the true P.

Experiment setup. For all algorithms, we tune hyperparameters through 5-fold cross-validation using grid search. For the debiased methods (LR- \star , NB- \star , 1BITMC- \star), we first estimate the propensity score matrix and then optimize the debiased loss. We note that MovieLoverData does not contain user/item features. Thus, naive Bayes can be used to estimate P for MovieLoverData and UserItemData, while logistic regression is only applicable for UserItemData. In using logistic regression to estimate propensity scores, we can use all user/item features, only user features, or only item features (denoted as LR, LR-U, LR-I, respectively). Per dataset, we generate P and S once before generating 10 samples of noisy revealed ratings X based on P and S. We apply all the algorithms stated above to these 10 experimental repeats.

Results. Before looking at the performance of matrix completion methods, we first inspect the accuracy of the estimated propensity scores. Since we know the true propensity score for the synthetic datasets, we can compare the true P with the estimated \hat{P} directly, as presented in Table 1. In how we constructed the synthetic datasets, unsurprisingly estimating propensity scores using naive Bayes on MovieLoverData and logistic regression on UserItemData achieve the best performance. In both cases, 1BITMC still achieves reasonably low errors in estimating the propensity score matrices. For logistic regression, when only the user features are used or only the item features are used, the estimation error increases significantly. We suspect that bad choices of features in real-world data can similarly have detrimental effects on accurately estimating the propensity scores.

Algorithm	MovieLoverData		UserItemData	
111801111111	MSE	MAE	MSE	MAE
Naive Bayes	0.0346 ± 0.0002	0.1665 ± 0.0007	0.0150 ± 0.0001	0.0990 ± 0.0005
LR	N/A	N/A	$\textbf{0.0002} \pm \textbf{0.0001}$	$\pmb{0.0105 \pm 0.0017}$
LR-U	N/A	N/A	0.0070 ± 0.0000	0.0667 ± 0.0002
LR-I	N/A	N/A	0.0065 ± 0.0000	0.0639 ± 0.0001
1BITMC	0.0520 ± 0.0003	0.1724 ± 0.0006	0.0119 ± 0.0000	0.0881 ± 0.0002

Table 1: Estimation accuracy of propensity score matrix (average \pm standard deviation across 10 experimental repeats).

Algorithm	MovieLo	verData	UserItemData	
7 ingominin	MSE	SNIPS-MSE	MSE	SNIPS-MSE
PMF 1BITMC-PMF NB-PMF LR-PMF	0.326 ± 0.042 0.299 ± 0.014 0.363 ± 0.013 N/A	0.325 ± 0.041 0.299 ± 0.013 0.363 ± 0.012 N/A	$\begin{array}{c} 0.161 \pm 0.002 \\ 0.146 \pm 0.002 \\ 0.144 \pm 0.002 \\ 0.159 \pm 0.002 \end{array}$	0.160 ± 0.002 0.146 ± 0.002 0.145 ± 0.002 0.164 ± 0.003
SVD 1BITMC-SVD NB-SVD LR-SVD	$\begin{array}{c} 1.359 \pm 0.033 \\ 0.861 \pm 0.028 \\ 0.866 \pm 0.028 \\ \text{N/A} \end{array}$	$\begin{array}{c} 1.360 \pm 0.034 \\ 0.862 \pm 0.028 \\ 0.866 \pm 0.027 \\ \text{N/A} \end{array}$	$egin{array}{l} \textbf{0.139} \pm \textbf{0.001} \\ \textbf{0.139} \pm \textbf{0.001} \\ 0.147 \pm 0.001 \\ 0.147 \pm 0.001 \end{array}$	$egin{array}{l} \textbf{0.139} \pm \textbf{0.001} \\ \textbf{0.139} \pm \textbf{0.001} \\ 0.147 \pm 0.002 \\ 0.152 \pm 0.002 \end{array}$
SVD++ 1BITMC-SVD++ NB-SVD++ LR-SVD++	$\begin{array}{c} 0.343 \pm 0.023 \\ 0.345 \pm 0.023 \\ 0.968 \pm 0.02 \\ \text{N/A} \end{array}$	0.343 ± 0.021 0.345 ± 0.021 0.987 ± 0.02 N/A	$\begin{array}{c} 0.140 \pm 0.001 \\ 0.140 \pm 0.001 \\ 0.152 \pm 0.002 \\ 0.154 \pm 0.001 \end{array}$	$\begin{array}{c} 0.140 \pm 0.001 \\ 0.140 \pm 0.001 \\ 0.153 \pm 0.002 \\ 0.160 \pm 0.002 \end{array}$
SOFTIMPUTE 1BITMC-SOFTIMPUTE NB-SOFTIMPUTE LR-SOFTIMPUTE	0.374 ± 0.009 0.412 ± 0.011 0.495 ± 0.01 N/A	0.374 ± 0.008 0.412 ± 0.010 0.495 ± 0.009 N/A	0.579 ± 0.002 0.588 ± 0.002 0.599 ± 0.004 0.602 ± 0.003	0.556 ± 0.003 0.564 ± 0.003 0.588 ± 0.004 0.581 ± 0.004
MAXNORM 1BITMC-MAXNORM NB-MAXNORM LR-MAXNORM	0.674 ± 0.052 0.396 ± 0.036 0.371 ± 0.05 N/A	0.674 ± 0.053 0.395 ± 0.035 0.371 ± 0.049 N/A	$\begin{array}{c} 0.531 \pm 0.002 \\ 0.542 \pm 0.003 \\ 0.541 \pm 0.006 \\ 0.544 \pm 0.004 \end{array}$	$\begin{array}{c} 0.507 \pm 0.002 \\ 0.519 \pm 0.004 \\ 0.520 \pm 0.007 \\ 0.521 \pm 0.005 \end{array}$
WTN 1BITMC-WTN NB-WTN LR-WTN	3.791 ± 0.032 3.788 ± 0.039 3.262 ± 0.093 N/A	3.790 ± 0.035 3.787 ± 0.042 3.262 ± 0.094 N/A	0.551 ± 0.002 0.551 ± 0.002 0.557 ± 0.002 0.553 ± 0.002	0.528 ± 0.002 0.528 ± 0.002 0.535 ± 0.002 0.532 ± 0.002
EXPOMF	0.820 ± 0.005	0.822 ± 0.005	1.170 ± 0.008	1.218 ± 0.009

Table 2: MSE-based measures of matrix completion method on synthetic datasets (average \pm standard deviation across 10 experimental repeats).

Now we compare the matrix completion methods directly and report the performance of different methods in Table 2. Note that we only show the MSE-based results; the MAE-based results are presented in Appendix D. The debiased variants generally perform as well as or better than their original unmodified counterparts. 1BITMC-PMF achieves the best accuracy on MovieLoverData, and both SVD and 1BITMC-SVD perform the best on UserItemData. The debiasing using 1BITMC can improve the performance of PMF, SVD, MAXNORM and WTN on MovieLoverData, and PMF is improved on UserItemData. In general, debiasing using 1BITMC leads to higher matrix completion accuracy than debiasing using LR and NB.

4.2 Real-World Data

Data. We consider two real-world datasets. 1) Coat: the dataset contains ratings from 290 users on 300 items [Schnabel et al., 2016]. The dataset contains both MNAR ratings as well as MAR ratings. Both user and item features are available for the dataset. 2) MovieLens-100k: the dataset contains 100k ratings from 943 users on 1,682 movies, and it does not contain any MAR ratings [Harper and Konstan, 2016].

Experiments setup. Since the Coat dataset contains both MAR and MNAR data, we are able to train the algorithms on the MNAR data and test on the MAR data. In this way, the MSE (MAE) on the testing set directly reflect the matrix completion accuracy. For MovieLens-100k, we split the data into 90/10 train/test sets 10 times. For both datasets, we use 5-fold cross-validation to tune the hyperparameters through grid search. The SNIPS related measures are computed on test data based on the propensities estimated from 1BITMC-PMF using training data.

PMF	MSE 1.000 0.999 1.034 1.025	SNIPS-MSE 1.051 1.052 1.117	MSE 0.896 ± 0.013 0.845 ± 0.012	$\begin{array}{c} \text{SNIPS-MSE} \\ 0.902 \pm 0.013 \end{array}$
1BITMC-PMF NB-PMF	0.999 1.034	1.052		0.902 ± 0.013
LIC I WII	1.023	1.107	N/A N/A	0.853 ± 0.011 N/A N/A
SVD	1.203	1.270	0.862 ± 0.013	0.872 ± 0.012
1BITMC-SVD	1.202	1.272	0.821 ± 0.011	0.832 ± 0.011
NB-SVD	1.246	1.346	N/A	N/A
LR-SVD	1.234	1.334	N/A	N/A
SVD++	1.208	1.248	0.838 ± 0.013	0.849 ± 0.012
1BITMC-SVD++	1.248	1.274	0.833 ± 0.012	0.843 ± 0.011
NB-SVD++	1.488	1.608	N/A	N/A
LR-SVD++	1.418	1.532	N/A	N/A
SOFTIMPUTE 1BITMC-SOFTIMPUTE NB-SOFTIMPUTE LR-SOFTIMPUTE	1.064	1.150	0.929 ± 0.015	0.950 ± 0.015
	0.998	1.078	0.933 ± 0.014	0.953 ± 0.014
	1.052	1.138	N/A	N/A
	1.069	1.156	N/A	N/A
MAXNORM	1.168	1.263	0.911 ± 0.011	0.925 ± 0.011
1BITMC-MAXNORM	1.471	1.590	0.977 ± 0.017	0.992 ± 0.019
NB-MAXNORM	1.460	1.578	N/A	N/A
LR-MAXNORM	1.537	1.662	N/A	N/A
WTN 1BITMC-WTN NB-WTN LR-WTN EXPOMF	1.396	1.509	0.939 ± 0.013	0.952 ± 0.013
	1.396	1.509	0.934 ± 0.013	0.946 ± 0.013
	1.329	1.437	N/A	N/A
	1.340	1.448	N/A	N/A
	2.602	2.813	2.461 ± 0.077	2.558 ± 0.083

Table 3: Performance of matrix completion method on Coat and MovieLens-100k (results for MovieLens-100k are the averages \pm standard deviations across 10 experimental repeats).

Results. The performance of each algorithm is presented in Table 3. We report the MSE-related results; MAE results are in Appendix D. Algorithms 1BITMC-SOFTIMPUTE and 1BITMC-PMF perform the best on Coat based on MSE, and 1BITMC-SVD outperforms the rest on MovieLens-100k. The debiasing approach does not improve the accuracy for MAXNORM and WTN.

5 Conclusions

In this paper, we examined the effectiveness of debiasing matrix completion algorithms using missingness probabilities (propensity scores) estimated from solving a second matrix completion problem (1BITMC by Davenport et al. [2014], which relies on low nuclear norm structure, and which we apply to a fully-revealed missingness mask matrix). Our numerical experiments indicate that debiasing using 1BITMC can achieve downstream matrix completion accuracy at least as good as debiasing using logistic regression and naive Bayes baselines, despite 1BITMC not using auxiliary information such as row/column feature vectors. Moreover, debiasing matrix completion algorithms with 1BITMC can boost accuracy, in some cases achieving the best or nearly the best performance across all algorithms we tested. These experimental findings suggest that a low nuclear norm assumption on missingness patterns is reasonable.

In terms of theoretical analysis, we have not addressed the full generality of MNAR data in matrix completion. For example, we still assume that each entry is revealed independent of other entries. In reality, one matrix entry being revealed could increase (or decrease) the chance of another entry being revealed. As another loose end, our theory breaks down when a missingness probability is exactly 0. For example, consider when the matrix to be completed corresponds to feature vectors collected from patients. A clinical measurement that only makes sense for women will have 0 probability of being revealed for men. In such scenarios, imputing such a missing value does not actually make sense. These are two open problems among many for robustly handling MNAR data with guarantees.

References

- Stéphane Boucheron, Gábor Lugosi, and Pascal Massart. *Concentration inequalities: A nonasymptotic theory of independence*. Oxford university press, 2013.
- Jian-Feng Cai, Emmanuel J. Candès, and Zuowei Shen. A singular value thresholding algorithm for matrix completion. SIAM Journal on Optimization, 20(4):1956–1982, 2010.
- T. Tony Cai and Wen-Xin Zhou. Matrix completion via max-norm constrained optimization. *Electronic Journal of Statistics*, 10(1):1493–1525, 2016.
- Emmanuel J. Candès and Benjamin Recht. Exact matrix completion via convex optimization. *Foundations of Computational mathematics*, 9(6):717, 2009.
- Sourav Chatterjee. Matrix estimation by universal singular value thresholding. *The Annals of Statistics*, 43(1):177–214, 2015.
- Mark A. Davenport, Yaniv Plan, Ewout Van Den Berg, and Mary Wootters. 1-bit matrix completion. *Information and Inference*, 3(3):189–223, 2014.
- Stéphane Dray and Julie Josse. Principal component analysis with missing values: a comparative survey of methods. *Plant Ecology*, 216(5):657–667, 2015.
- Simon Funk. Netflix update: Try this at home, 2006.
- F. Maxwell Harper and Joseph A. Konstan. The MovieLens datasets: History and context. *ACM Transactions on Interactive Intelligent Systems (TiiS)*, 5(4):19, 2016.
- Tim Hesterberg. Weighted average importance sampling and defensive mixture distributions. *Technometrics*, 37(2):185–194, 1995.
- Guido W. Imbens and Donald B. Rubin. Causal Inference for Statistics, Social, and Biomedical Sciences. Cambridge University Press, 2015.
- Raghunandan H Keshavan, Andrea Montanari, and Sewoong Oh. Matrix completion from a few entries. *IEEE transactions on information theory*, 56(6):2980–2998, 2010a.
- Raghunandan H. Keshavan, Andrea Montanari, and Sewoong Oh. Matrix completion from noisy entries. *Journal of Machine Learning Research*, 11(Jul):2057–2078, 2010b.
- Yuval Kluger, Ronen Basri, Joseph T Chang, and Mark Gerstein. Spectral biclustering of microarray data: Coclustering genes and conditions. *Genome Research*, 13(4):703–716, 2003.
- Yehuda Koren. Factorization meets the neighborhood: a multifaceted collaborative filtering model. In *Proceedings of the 14th ACM SIGKDD International Conference on Knowledge Discovery and Data Mining*, pages 426–434. ACM, 2008.
- Dawen Liang, Laurent Charlin, James McInerney, and David M. Blei. Modeling user exposure in recommendation. In *Proceedings of the 25th International Conference on World Wide Web*, pages 951–961. International World Wide Web Conferences Steering Committee, 2016.
- Roderick J. A. Little and Donald B. Rubin. *Statistical Analysis with Missing Data*. Wiley, 3rd edition, 2019.
- Rahul Mazumder, Trevor Hastie, and Robert Tibshirani. Spectral regularization algorithms for learning large incomplete matrices. *Journal of Machine Learning Research*, 11(Aug):2287–2322, 2010.
- Andriy Mnih and Ruslan R Salakhutdinov. Probabilistic matrix factorization. In *Advances in Neural Information Processing Systems*, pages 1257–1264, 2008.
- Neal Parikh and Stephen Boyd. Proximal algorithms. *Foundations and Trends*® *in Optimization*, 1 (3):127–239, 2014.
- Benjamin Recht. A simpler approach to matrix completion. *Journal of Machine Learning Research*, 12(Dec):3413–3430, 2011.

- Tobias Schnabel, Adith Swaminathan, Ashudeep Singh, Navin Chandak, and Thorsten Joachims. Recommendations as treatments: Debiasing learning and evaluation. In *International Conference on Machine Learning*, pages 1670–1679, 2016.
- Yoav Seginer. The expected norm of random matrices. *Combinatorics, Probability and Computing*, 9 (2):149–166, 2000.
- Dogyoon Song, Christina E. Lee, Yihua Li, and Devavrat Shah. Blind regression: Nonparametric regression for latent variable models via collaborative filtering. In *Advances in Neural Information Processing Systems*, pages 2155–2163, 2016.
- Aude Sportisse, Claire Boyer, and Julie Josse. Imputation and low-rank estimation with missing non at random data. *arXiv* preprint arXiv:1812.11409, 2018.
- Aude Sportisse, Claire Boyer, and Julie Josse. Estimation and imputation in probabilistic principal component analysis with missing not at random data. 2019.
- Nathan Srebro and Ruslan R. Salakhutdinov. Collaborative filtering in a non-uniform world: Learning with the weighted trace norm. In *Advances in Neural Information Processing Systems*, pages 2056–2064, 2010.
- Harald Steck. Training and testing of recommender systems on data missing not at random. In *Proceedings of the 16th ACM SIGKDD International Conference on Knowledge Discovery and Data Mining*, pages 713–722. ACM, 2010.
- Adith Swaminathan and Thorsten Joachims. The self-normalized estimator for counterfactual learning. In *Advances in Neural Information Processing Systems*, pages 3231–3239, 2015.
- Steven K. Thompson. Sampling. Wiley, 3rd edition, 2012.
- Hale F. Trotter and John W. Tukey. Conditional Monte Carlo for normal samples. In Symposium on Monte Carlo Methods, pages 64–79, 1956.
- Menghan Wang, Mingming Gong, Xiaolin Zheng, and Kun Zhang. Modeling dynamic missingness of implicit feedback for recommendation. In *Advances in Neural Information Processing Systems*, pages 6669–6678, 2018a.
- Menghan Wang, Xiaolin Zheng, Yang Yang, and Kun Zhang. Collaborative filtering with social exposure: A modular approach to social recommendation. In *AAAI Conference on Artificial Intelligence*, 2018b.
- Xiaojie Wang, Rui Zhang, Yu Sun, and Jianzhong Qi. Doubly robust joint learning for recommendation on data missing not at random. In *International Conference on Machine Learning*, 2019.
- Ziwei Zhu, Tengyao Wang, and Richard J Samworth. High-dimensional principal component analysis with heterogeneous missingness. *arXiv preprint arXiv:1906.12125*, 2019.

Supplemental Material

A Topic Modeling Structure

Not only do the Coat and MovieLens-100k datasets have block structure, they can also be explained using topic modeling structure, which is again a low rank model for the propensity score matrix P (and is thus a special case of the general low nuclear norm structure we assume provided that P be bounded away from 0). We build on our biclustering data exploration example from Figure 1. Specifically, in the MovieLens-100k dataset, each user can be thought of as a distribution over movie "topics", and each movie topic corresponds to a distribution over movie genres, as shown in Figure 2. Meanwhile, in the Coat dataset, each item can be represented as a distribution over user topics, and each user topic can be thought of as a distribution over user features, as shown in Figure 3.

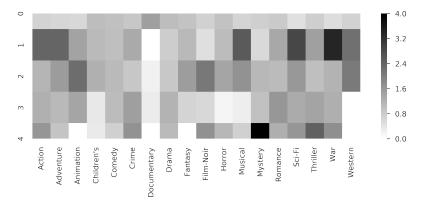


Figure 2: Average item features for each movie topic in MovieLens-100k.




Figure 3: Average user features for each user topic in Coat.

Topic models reveal co-occurrence information. For example, movie topic 1 in Figure 2 corresponds to users who tend to reveal ratings for action, adventure, musical, sci-fi, and war movies, but not documentaries. Movie topic 4 corresponds to users who tend to reveal ratings for mysteries and thrillers. Users can be associated with multiple topics to varying degrees. Ratings for documentaries tend to mostly be revealed by users associated with movie topic 0. We can also find such patterns in the Coat dataset, where we look at topics over rows instead of columns as an illustration. We can see what sorts of user features tend to be co-occur. For example, user topic 2 consists of men uninterested in fashion. Coats can be associated with different user topics to varying degrees.

Note that the biclustering uses only the missingness information. We are interpreting the biclustering results here with the help of user/item features to identify co-occurrence relationships.

B Proof of Theorem 1

Denote the objective function (which is a log likelihood) of optimization problem (3) as

$$L_M(\Gamma) := \sum_{u=1}^{m} \sum_{i=1}^{n} [M_{u,i} \log \sigma(\Gamma_{u,i}) + (1 - M_{u,i}) \log(1 - \sigma(\Gamma_{u,i}))].$$

We specialize Theorem 2 of Davenport et al. [2014] to the setting in which all entries of the matrix are observed. Their proof makes use of an offset version of the log likelihood function:

$$\overline{L}_M(\Gamma) := L_M(\Gamma) - L_M(\mathbf{0}) = \sum_{u=1}^m \sum_{i=1}^n \left[M_{u,i} \log \frac{\sigma(\Gamma_{u,i})}{\sigma(0)} + (1 - M_{u,i}) \log \frac{1 - \sigma(\Gamma_{u,i})}{1 - \sigma(0)} \right].$$

We let $\mathcal{F}_{\tau,\gamma}$ denote the feasible set of optimization problem (3), i.e.,

$$\mathcal{F}_{\tau,\gamma} := \left\{ \Gamma \in \mathbb{R}^{m \times n} : \|\Gamma\|_* \le \tau \sqrt{mn}, \|\Gamma\|_{\max} \le \gamma \right\}.$$

Moreover, we actually let the function σ be a bit more general: σ must be differentiable, and the following quantity must exist and be finite:

$$L_{\gamma} := \sup_{x \in [-\gamma, \gamma]} \frac{|\sigma'(x)|}{\sigma(x)(1 - \sigma(x))}.$$
 (6)

We prove the following more general theorem.

Theorem 2. Under Assumptions A1–A3, suppose that we run algorithm 1BITMC with user-specified parameters satisfying $\tau \geq \theta$ and $\gamma \geq \alpha$ to obtain the estimate \widehat{P} of propensity score matrix P. Let $\widehat{S} \in \mathbb{R}^{m \times n}$ be any matrix satisfying $\|\widehat{S}\|_{\max} \leq \psi$ for some $\psi \geq \phi$. Let $\delta \in (0,1)$. Then there exists a universal constant C > 0 such that provided that $m + n \geq C$, with probability at least $1 - \frac{C}{m+n} - \delta$ over randomness in which entries are revealed in X, we simultaneously have

$$\frac{1}{mn} \sum_{u=1}^{m} \sum_{i=1}^{n} (\hat{P}_{u,i} - P_{u,i})^2 \le 4eL_{\gamma} \tau \left(\frac{1}{\sqrt{m}} + \frac{1}{\sqrt{n}}\right),\tag{7}$$

$$|L_{IPS\text{-}MSE}(\widehat{S}|\widehat{P}) - L_{full\ MSE}(\widehat{S})| \le \frac{8\psi^2 \sqrt{eL_{\gamma}\tau}}{\sigma(-\gamma)\sigma(-\alpha)} \left(\frac{1}{m^{1/4}} + \frac{1}{n^{1/4}}\right) + \frac{4\psi^2}{\sigma(-\alpha)} \sqrt{\frac{1}{2mn}\log\frac{2}{\delta}}. \tag{8}$$

We recover Theorem 1 by noting that for σ chosen to be the standard logistic function, we have $L_{\gamma} = 1$ for all $\gamma > 0$.

Proof of Theorem 2

Under Assumption A1 and since $\tau \geq \theta$, note that $A \in \mathcal{F}_{\tau,\gamma}$. By optimality of \widehat{A} for optimization problem (3), we have $L_M(\widehat{A}) \geq L_M(A)$, which can written as

$$0 \leq L_{M}(\widehat{A}) - L_{M}(A)$$

$$= \overline{L}_{M}(\widehat{A}) - \overline{L}_{M}(A)$$

$$= (\overline{L}_{M}(\widehat{A}) - \mathbb{E}_{M}[\overline{L}_{M}(\widehat{A})]) - (\overline{L}_{M}(A) - \mathbb{E}_{M}[\overline{L}_{M}(A)]) + \mathbb{E}_{M}[\overline{L}_{M}(\widehat{A}) - \overline{L}_{M}(A)].$$

Since matrices \widehat{A} and A are both in the set $\mathcal{F}_{\tau,\gamma}$, the first two terms on the right-hand side can each be upper-bounded by $\sup_{\Gamma \in \mathcal{F}_{\tau,\gamma}} |\overline{L}_M(\Gamma) - \mathbb{E}_M[\overline{L}_M(\Gamma)]|$. Meanwhile, the third term on the right-hand

side can be rewritten as

$$\begin{split} \mathbb{E}_{M}[\overline{L}_{M}(\widehat{A}) - \overline{L}_{M}(A)] &= \sum_{u=1}^{m} \sum_{i=1}^{n} \mathbb{E}_{M_{u,i}} \Big[M_{u,i} \log \frac{\sigma(\widehat{A}_{u,i})}{\sigma(A_{u,i})} + (1 - M_{u,i}) \log \frac{1 - \sigma(\widehat{A}_{u,i})}{1 - \sigma(A_{u,i})} \Big] \\ &= \sum_{u=1}^{m} \sum_{i=1}^{n} \Big[P_{u,i} \log \frac{\sigma(\widehat{A}_{u,i})}{\sigma(A_{u,i})} + (1 - P_{u,i}) \log \frac{1 - \sigma(\widehat{A}_{u,i})}{1 - \sigma(A_{u,i})} \Big] \\ &= \sum_{u=1}^{m} \sum_{i=1}^{n} \Big[P_{u,i} \log \frac{\widehat{P}_{u,i}}{P_{u,i}} + (1 - P_{u,i}) \log \frac{1 - \widehat{P}_{u,i}}{1 - P_{u,i}} \Big] \\ &= -\sum_{u=1}^{m} \sum_{i=1}^{n} \Big[P_{u,i} \log \frac{P_{u,i}}{\widehat{P}_{u,i}} + (1 - P_{u,i}) \log \frac{1 - P_{u,i}}{1 - \widehat{P}_{u,i}} \Big] \\ &= -\sum_{u=1}^{m} \sum_{i=1}^{n} D \Big(\text{Ber}(P_{u,i}) || \text{Ber}(\widehat{P}_{u,i}) \Big). \end{split}$$

Putting together the pieces, we have

$$0 \leq (\overline{L}_{M}(\widehat{A}) - \mathbb{E}_{M}[\overline{L}_{M}(\widehat{A})]) - (\overline{L}_{M}(A) - \mathbb{E}_{M}[\overline{L}_{M}(A)]) + \mathbb{E}_{M}[\overline{L}_{M}(\widehat{A}) - \overline{L}_{M}(A)]$$

$$\leq 2 \sup_{\Gamma \in \mathcal{F}_{\tau,\gamma}} |\overline{L}_{M}(\Gamma) - \mathbb{E}_{M}[\overline{L}_{M}(\Gamma)]| + \mathbb{E}_{M}[\overline{L}_{M}(\widehat{A}) - \overline{L}_{M}(A)]$$

$$= 2 \sup_{\Gamma \in \mathcal{F}_{\tau,\gamma}} |\overline{L}_{M}(\Gamma) - \mathbb{E}_{M}[\overline{L}_{M}(\Gamma)]| - \sum_{u=1}^{m} \sum_{i=1}^{n} D(\operatorname{Ber}(P_{u,i}) \| \operatorname{Ber}(\widehat{P}_{u,i})). \tag{9}$$

By Pinsker's inequality,

$$\begin{split} D\big(\mathrm{Ber}(P_{u,i})\|\mathrm{Ber}(\widehat{P}_{u,i})\big) &\geq 2\|\mathrm{Ber}(P_{u,i}) - \mathrm{Ber}(\widehat{P}_{u,i})\|_{\mathrm{TV}}^2 \\ &= 2\Big[\frac{1}{2}(|P_{u,i} - \widehat{P}_{u,i}| + |(1 - P_{u,i}) - (1 - \widehat{P}_{u,i})|)\Big]^2 \\ &= 2(\widehat{P}_{u,i} - P_{u,i})^2. \end{split}$$

Therefore,

$$\sum_{u=1}^{m} \sum_{i=1}^{n} D(\operatorname{Ber}(P_{u,i}) || \operatorname{Ber}(\widehat{P}_{u,i})) \ge 2 \sum_{u=1}^{m} \sum_{i=1}^{n} (\widehat{P}_{u,i} - P_{u,i})^{2}.$$
 (10)

Combining inequalities (9) and (10), we get

$$\sum_{u=1}^{m} \sum_{i=1}^{n} (\widehat{P}_{u,i} - P_{u,i})^{2} \le \sup_{\Gamma \in \mathcal{F}_{\tau,\gamma}} |\overline{L}_{M}(\Gamma) - \mathbb{E}_{M}[\overline{L}_{M}(\Gamma)]|.$$

The next lemma upper-bounds $\sup_{\Gamma \in \mathcal{F}_{\tau,\gamma}} |\overline{L}_M(\Gamma) - \mathbb{E}_M[\overline{L}_M(\Gamma)]|$.

Lemma 3. For the above setup, if $m+n \geq 3$, then there exists a universal constant C>0 such that

$$\mathbb{P}\Big(\sup_{\Gamma \in \mathcal{F}_{\tau,\gamma}} |\overline{L}_M(\Gamma) - \mathbb{E}_M[\overline{L}_M(\Gamma)]| \ge 4eL_{\gamma}\tau\sqrt{mn}(\sqrt{m} + \sqrt{n})\Big) \le \frac{C}{m+n}.$$
 (11)

Once this lemma is established, the theorem's first main inequality (7) readily follows since with probability at least $1 - \frac{C}{m+n}$ (for which we clearly want $m+n \geq C$),

$$\frac{1}{mn} \sum_{u=1}^{m} \sum_{i=1}^{n} (\widehat{P}_{u,i} - P_{u,i})^2 \le \frac{1}{mn} [4eL_{\gamma}\tau\sqrt{mn}(\sqrt{m} + \sqrt{n})] = 4eL_{\gamma}\tau \left(\frac{1}{\sqrt{m}} + \frac{1}{\sqrt{n}}\right),$$

which establishes inequality (4). Note that Lemma 3 asks that $m+n \geq 3$. Since $C=8\cdot 2^{1/4}\cdot e^2=70.2969\ldots$, asking that $m+n \geq C$ implies that $m+n \geq 3$.

We now derive the theorem's second main inequality (8), which is a consequence of the first main inequality (7). By the triangle inequality,

$$|L_{\text{IPS-MSE}}(\widehat{S}|\widehat{P}) - L_{\text{full MSE}}(\widehat{S})|$$

$$\leq |L_{\text{IPS-MSE}}(\widehat{S}|\widehat{P}) - L_{\text{IPS-MSE}}(\widehat{S}|P)| + |L_{\text{IPS-MSE}}(\widehat{S}|P) - L_{\text{full MSE}}(\widehat{S})|. \tag{12}$$

We can readily bound the first RHS term as follows:

$$\begin{split} |L_{\text{IPS-MSE}}(\widehat{S}|\widehat{P}) - L_{\text{IPS-MSE}}(\widehat{S}|P)| &= \left| \frac{1}{mn} \sum_{(u,i) \in \Omega} \left[\frac{(\widehat{S}_{u,i} - X_{u,i})^2}{\widehat{P}_{u,i}} - \frac{(\widehat{S}_{u,i} - X_{u,i})^2}{P_{u,i}} \right] \right| \\ &= \left| \frac{1}{mn} \sum_{(u,i) \in \Omega} \frac{P_{u,i} - \widehat{P}_{u,i}}{\widehat{P}_{u,i} P_{u,i}} (\widehat{S}_{u,i} - X_{u,i})^2 \right| \\ &\text{worst case error } |\widehat{S}_{u,i} - X_{u,i}| \leq 2\psi \quad \leq \frac{4\psi^2}{mn} \sum_{(u,i) \in \Omega} \frac{|P_{u,i} - \widehat{P}_{u,i}|}{\widehat{P}_{u,i} P_{u,i}} \\ &\text{note that } \widehat{P}_{u,i} \geq \sigma(-\gamma) \text{ and } P_{u,i} \geq \sigma(-\alpha) \quad \leq \frac{4\psi^2}{\sigma(-\gamma)\sigma(-\alpha)mn} \sum_{(u,i) \in \Omega} |P_{u,i} - \widehat{P}_{u,i}| \\ &\text{basic inequality relating } \ell_1 \text{ and } \ell_2 \text{ norms} \quad \leq \frac{4\psi^2}{\sigma(-\gamma)\sigma(-\alpha)mn} \sqrt{|\Omega|} \sqrt{\sum_{(u,i) \in \Omega} (\widehat{P}_{u,i} - P_{u,i})^2} \\ &= \frac{4\psi^2}{\sigma(-\gamma)\sigma(-\alpha)} \sqrt{\frac{|\Omega|}{mn}} \sqrt{\frac{1}{mn} \sum_{(u,i) \in \Omega} (\widehat{P}_{u,i} - P_{u,i})^2} \\ &\text{the theorem's main inequality } (7) \quad \leq \frac{4\psi^2}{\sigma(-\gamma)\sigma(-\alpha)} \sqrt{\frac{|\Omega|}{mn}} \sqrt{4eL_{\gamma}\tau\left(\frac{1}{\sqrt{m}} + \frac{1}{\sqrt{n}}\right)} \\ &\text{fraction of observed entries } \frac{|\Omega|}{mn} \text{ is at most } 1 \quad \leq \frac{4\psi^2}{\sigma(-\gamma)\sigma(-\alpha)} \sqrt{\frac{4eL_{\gamma}\tau\left(\frac{1}{\sqrt{m}} + \frac{1}{\sqrt{n}}\right)}} \\ &= \frac{8\psi^2\sqrt{eL_{\gamma}\tau}}{\sigma(-\gamma)\sigma(-\alpha)} \left(\frac{1}{\sqrt{m}} + \frac{1}{\sqrt{n}}\right), \end{aligned}$$

where the last step uses the fact that $(a+b)^p \le a^p + b^p$ for all $p \in [0,1]$ and $a,b \in \mathbb{R}_+$.

The second RHS term in inequality (12) can be bounded with Hoeffding's inequality. First, recall that

$$L_{\text{IPS-MSE}}(\widehat{S}|P) = \frac{1}{mn} \sum_{u=1}^{m} \sum_{i=1}^{n} \mathbb{1}\{(u,i) \in \Omega\} \frac{(\widehat{S}_{u,i} - X_{u,i}^*)^2}{P_{u,i}},$$

which is an average of mn random variables (here, the only randomness we are considering is in which entries are revealed Ω). One can check that $\mathbb{E}_{\Omega}[L_{\text{IPS-MSE}}(\widehat{S}|P)] = L_{\text{full MSE}}(\widehat{S})$. Note that $\frac{(\widehat{S}_{u,i}-X_{u,i}^*)^2}{P_{u,i}} \leq \frac{(2\psi)^2}{\sigma(-\alpha)} = \frac{4\psi^2}{\sigma(-\alpha)}$. Thus, each of the terms in the double summation above is bounded in the interval $[0,\frac{4\psi^2}{\sigma(-\alpha)}]$, so by Hoeffding's inequality,

$$\mathbb{P}\bigg(\left|L_{\text{IPS-MSE}}(\widehat{S}|P) - L_{\text{full MSE}}(\widehat{S})\right| \ge \frac{4\psi^2}{\sigma(-\alpha)}\sqrt{\frac{1}{2mn}\log\frac{2}{\delta}}\bigg) \le \delta. \tag{13}$$

When this bad event does not happen, then the second RHS term of triangle inequality (12) is at most $\frac{4\psi^2}{\sigma(-\alpha)}\sqrt{\frac{1}{2mn}\log\frac{2}{\delta}}$, so putting together the pieces, we get the theorem's second main inequality (8). By a union bound, the bad events corresponding to bounds (11) and (13) both don't happen with probability at least $1-\frac{C}{m+n}-\delta$.

Proof of Lemma 3. By Markov's inequality, for any h > 0 and z > 0, we have

$$\mathbb{P}\left(\sup_{\Gamma\in\mathcal{F}_{\tau,\gamma}}|\overline{L}_{M}(\Gamma) - \mathbb{E}_{M}[\overline{L}_{M}(\Gamma)]| \geq z\right) = \mathbb{P}\left(\sup_{\Gamma\in\mathcal{F}_{\tau,\gamma}}|\overline{L}_{M}(\Gamma) - \mathbb{E}_{M}[\overline{L}_{M}(\Gamma)]|^{h} \geq z^{h}\right) \\
\leq \frac{\mathbb{E}_{M}\left[\sup_{\Gamma\in\mathcal{F}_{\tau,\gamma}}|\overline{L}_{M}(\Gamma) - \mathbb{E}_{M}[\overline{L}_{M}(\Gamma)]|^{h}\right]}{z^{h}}. (14)$$

We will be setting $h = \log(m+n)$ (which is greater than 1 under the assumption that $m+n \ge 3$) and $z = 4eL_{\gamma}\tau\sqrt{mn}(\sqrt{m}+\sqrt{n})$.

We next upper-bound the numerator term $\mathbb{E}_M \left[\sup_{\Gamma \in \mathcal{F}_{\tau,\gamma}} |\overline{L}_M(\Gamma) - \mathbb{E}_M[\overline{L}_M(\Gamma)]|^h \right]$. To do this, we apply a standard symmetrization argument. Let matrix $M' \in \mathbb{R}^{m \times n}$ be independently sampled such that M' and M have the same distribution. Then using Jensen's inequality,

$$\mathbb{E}_{M} \left[\sup_{\Gamma \in \mathcal{F}_{\tau,\gamma}} |\overline{L}_{M}(\Gamma) - \mathbb{E}_{M}[\overline{L}_{M}(\Gamma)]|^{h} \right] = \mathbb{E}_{M} \left[\sup_{\Gamma \in \mathcal{F}_{\tau,\gamma}} |\overline{L}_{M}(\Gamma) - \mathbb{E}_{M}[\overline{L}_{M}(\Gamma)]|^{h} \right] \\
= \mathbb{E}_{M} \left[\sup_{\Gamma \in \mathcal{F}_{\tau,\gamma}} |\overline{L}_{M}(\Gamma) - \mathbb{E}_{M'}[\overline{L}_{M'}(\Gamma)]|^{h} \right] \\
= \mathbb{E}_{M} \left[\sup_{\Gamma \in \mathcal{F}_{\tau,\gamma}} |\mathbb{E}_{M'}[\overline{L}_{M}(\Gamma) - \overline{L}_{M'}(\Gamma)]|^{h} \right] \\
\leq \mathbb{E}_{M} \left[\mathbb{E}_{M'} \left[\sup_{\Gamma \in \mathcal{F}_{\tau,\gamma}} |\overline{L}_{M}(\Gamma) - \overline{L}_{M'}(\Gamma)|^{h} \right] \right] \\
= \mathbb{E}_{M,M'} \left[\sup_{\Gamma \in \mathcal{F}_{\tau,\gamma}} |\overline{L}_{M}(\Gamma) - \overline{L}_{M'}(\Gamma)|^{h} \right]. \tag{15}$$

In applying Jensen's inequality, we are using the fact that as a function of M', the function $\sup_{\Gamma \in \mathcal{F}_{\tau,\gamma}} |\overline{L}_M(\Gamma) - \overline{L}_{M'}(\Gamma)|^h$ (for $h \geq 1$) is the pointwise supremum of convex functions, so it is still convex.

Next, we examine the random variable $\overline{L}_M(\Gamma) - \overline{L}_{M'}(\Gamma)$. We shall be introducing independently sampled Rademacher random variables $\xi_{u,i} \in \{\pm 1\}$ for $u \in [m]$ and $i \in [n]$. Note that

$$\overline{L}_{M}(\Gamma) - \overline{L}_{M'}(\Gamma) = \sum_{u=1}^{m} \sum_{i=1}^{n} \left[M_{u,i} \log \frac{\sigma(\Gamma_{u,i})}{\sigma(0)} + (1 - M_{u,i}) \log \frac{1 - \sigma(\Gamma_{u,i})}{1 - \sigma(0)} \right]
- \sum_{u=1}^{m} \sum_{i=1}^{n} \left[M'_{u,i} \log \frac{\sigma(\Gamma_{u,i})}{\sigma(0)} + (1 - M'_{u,i}) \log \frac{1 - \sigma(\Gamma_{u,i})}{1 - \sigma(0)} \right]
= \sum_{u=1}^{m} \sum_{i=1}^{n} \left[M_{u,i} \log \frac{\sigma(\Gamma_{u,i})}{\sigma(0)} + (1 - M_{u,i}) \log \frac{1 - \sigma(\Gamma_{u,i})}{1 - \sigma(0)} \right]
- M'_{u,i} \log \frac{\sigma(\Gamma_{u,i})}{\sigma(0)} - (1 - M'_{u,i}) \log \frac{1 - \sigma(\Gamma_{u,i})}{1 - \sigma(0)} \right]$$

has the same distribution as the random variable

$$\overline{L}_{M}(\Gamma) - \overline{L}_{M'}(\Gamma) = \sum_{u=1}^{m} \sum_{i=1}^{n} \xi_{u,i} \left[M_{u,i} \log \frac{\sigma(\Gamma_{u,i})}{\sigma(0)} + (1 - M_{u,i}) \log \frac{1 - \sigma(\Gamma_{u,i})}{1 - \sigma(0)} - M'_{u,i} \log \frac{\sigma(\Gamma_{u,i})}{\sigma(0)} - (1 - M'_{u,i}) \log \frac{1 - \sigma(\Gamma_{u,i})}{1 - \sigma(0)} \right].$$

Then, using the fact that $|a+b|^p \le 2^{p-1}(|a|^p + |b|^p)$ for $p \ge 1$ and $a, b \in \mathbb{R}$,

$$\mathbb{E}_{M,M'} \left[\sup_{\Gamma \in \mathcal{F}_{\tau,\gamma}} |\overline{L}_{M}(\Gamma) - \overline{L}_{M'}(\Gamma)|^{h} \right]$$

$$= \mathbb{E}_{M,M'} \left[\sup_{\Gamma \in \mathcal{F}_{\tau,\gamma}} \left| \sum_{u=1}^{m} \sum_{i=1}^{n} \xi_{u,i} \left[M_{u,i} \log \frac{\sigma(\Gamma_{u,i})}{\sigma(0)} + (1 - M_{u,i}) \log \frac{1 - \sigma(\Gamma_{u,i})}{1 - \sigma(0)} \right] \right|^{h} \right]$$

$$- M'_{u,i} \log \frac{\sigma(\Gamma_{u,i})}{\sigma(0)} - (1 - M'_{u,i}) \log \frac{1 - \sigma(\Gamma_{u,i})}{1 - \sigma(0)} \right] \Big|^{h}$$

$$\leq 2^{h-1} \mathbb{E}_{M,M'} \left[\sup_{\Gamma \in \mathcal{F}_{\tau,\gamma}} \left(\left| \sum_{u=1}^{m} \sum_{i=1}^{n} \xi_{u,i} \left[M_{u,i} \log \frac{\sigma(\Gamma_{u,i})}{\sigma(0)} + (1 - M_{u,i}) \log \frac{1 - \sigma(\Gamma_{u,i})}{1 - \sigma(0)} \right] \right|^{h} \right]$$

$$+ \left| \sum_{u=1}^{m} \sum_{i=1}^{n} \xi_{u,i} \left[M'_{u,i} \log \frac{\sigma(\Gamma_{u,i})}{\sigma(0)} + (1 - M'_{u,i}) \log \frac{1 - \sigma(\Gamma_{u,i})}{1 - \sigma(0)} \right] \right|^{h} \right]$$

$$\leq 2^{h-1} \left(\mathbb{E}_{M,M'} \left[\sup_{\Gamma \in \mathcal{F}_{\tau,\gamma}} \left| \sum_{u=1}^{m} \sum_{i=1}^{n} \xi_{u,i} \left[M_{u,i} \log \frac{\sigma(\Gamma_{u,i})}{\sigma(0)} + (1 - M_{u,i}) \log \frac{1 - \sigma(\Gamma_{u,i})}{1 - \sigma(0)} \right] \right|^{h} \right]$$

$$+ \mathbb{E}_{M,M'} \left[\sup_{\Gamma \in \mathcal{F}_{\tau,\gamma}} \left| \sum_{u=1}^{m} \sum_{i=1}^{n} \xi_{u,i} \left[M'_{u,i} \log \frac{\sigma(\Gamma_{u,i})}{\sigma(0)} + (1 - M'_{u,i}) \log \frac{1 - \sigma(\Gamma_{u,i})}{1 - \sigma(0)} \right] \right|^{h} \right] \right)$$

$$= 2^{h} \mathbb{E}_{M} \left[\sup_{\Gamma \in \mathcal{F}_{\tau,\gamma}} \left| \sum_{u=1}^{m} \sum_{i=1}^{n} \xi_{u,i} \left[M_{u,i} \log \frac{\sigma(\Gamma_{u,i})}{\sigma(0)} + (1 - M_{u,i}) \log \frac{1 - \sigma(\Gamma_{u,i})}{1 - \sigma(0)} \right] \right|^{h} \right].$$

$$(16)$$

At this point, we use a contraction argument. As a reminder,

$$L_{\gamma} := \sup_{x \in [-\gamma, \gamma]} \frac{|\sigma'(x)|}{\sigma(x)(1 - \sigma(x))}$$

Thus, for any $x \in [-\gamma, \gamma]$,

$$\left| \frac{d}{dx} \log \frac{\sigma(x)}{\sigma(0)} \right| = \left| \frac{d}{dx} \log \sigma(x) \right| = \left| \frac{1}{\sigma(x)} \sigma'(x) \right| \le \left| \frac{\sigma'(x)}{\sigma(x)(1 - \sigma(x))} \right| \le L_{\gamma},$$

i.e., $x\mapsto \log\frac{\sigma(x)}{\sigma(0)}$ is L_γ -Lipschitz. A similar argument can be used to justify that $x\mapsto \log\frac{1-\sigma(x)}{1-\sigma(0)}$ is L_γ -Lipschitz over $[-\gamma,\gamma]$. Hence, $x\mapsto \frac{1}{L_\gamma}\log\frac{\sigma(x)}{\sigma(0)}$ and $x\mapsto \frac{1}{L_\gamma}\log\frac{1-\sigma(x)}{1-\sigma(0)}$ are both contractions (i.e., 1-Lipschitz). Applying the second inequality of Theorem 11.6 by Boucheron et al. [2013] (with $\Psi(x):=x^h$) and defining $\overline{M}_{u,i}=2M_{u,i}-1\in\{\pm 1\}$,

$$\mathbb{E}_{M} \left[\sup_{\Gamma \in \mathcal{F}_{\tau,\gamma}} \left| \sum_{u=1}^{m} \sum_{i=1}^{n} \xi_{u,i} \left[M_{u,i} \log \frac{\sigma(\Gamma_{u,i})}{\sigma(0)} + (1 - M_{u,i}) \log \frac{1 - \sigma(\Gamma_{u,i})}{1 - \sigma(0)} \right] \right|^{h} \right]$$

$$= \mathbb{E}_{M} \left[\Psi \left(\sup_{\Gamma \in \mathcal{F}_{\tau,\gamma}} \left| \sum_{u=1}^{m} \sum_{i=1}^{n} \xi_{u,i} \left[M_{u,i} \log \frac{\sigma(\Gamma_{u,i})}{\sigma(0)} + (1 - M_{u,i}) \log \frac{1 - \sigma(\Gamma_{u,i})}{1 - \sigma(0)} \right] \right| \right) \right]$$

$$= (2L_{\gamma})^{h} \mathbb{E}_{M} \left[\Psi \left(\frac{1}{2L_{\gamma}} \sup_{\Gamma \in \mathcal{F}_{\tau,\gamma}} \left| \sum_{u=1}^{m} \sum_{i=1}^{n} \xi_{u,i} \left[M_{u,i} \log \frac{\sigma(\Gamma_{u,i})}{\sigma(0)} + (1 - M_{u,i}) \log \frac{1 - \sigma(\Gamma_{u,i})}{1 - \sigma(0)} \right] \right| \right) \right]$$

$$\leq (2L_{\gamma})^{h} \mathbb{E}_{M} \left[\Psi \left(\sup_{\Gamma \in \mathcal{F}_{\tau,\gamma}} \left| \sum_{u=1}^{m} \sum_{i=1}^{n} \xi_{u,i} \overline{M}_{u,i} \Gamma_{u,i} - (1 - M_{u,i}) \Gamma_{u,i} \right| \right) \right]$$

$$= (2L_{\gamma})^{h} \mathbb{E}_{M} \left[\Psi \left(\sup_{\Gamma \in \mathcal{F}_{\tau,\gamma}} \left| \sum_{u=1}^{m} \sum_{i=1}^{n} \xi_{u,i} \overline{M}_{u,i} \Gamma_{u,i} \right| \right) \right]$$

$$= (2L_{\gamma})^{h} \mathbb{E}_{M} \left[\sup_{\Gamma \in \mathcal{F}_{\tau,\gamma}} \left| \sum_{u=1}^{m} \sum_{i=1}^{n} \xi_{u,i} \overline{M}_{u,i} \Gamma_{u,i} \right| \right]$$

$$= (2L_{\gamma})^{h} \mathbb{E}_{M} \left[\sup_{\Gamma \in \mathcal{F}_{\tau,\gamma}} |\langle \Xi \circ \overline{M}, \Gamma \rangle|^{h} \right], \tag{17}$$

where $\Xi \in \{\pm 1\}^{m \times n}$ has its (u, i)-th entry given by $\xi_{u, i}$, " \circ " denotes the Hadamard product, and $\langle \cdot, \cdot \rangle$ denotes the trace inner product.

Next, we use the result that $|\langle A, B \rangle| \le ||A||_2 ||B||_*$, so

$$\mathbb{E}_{M} \left[\sup_{\Gamma \in \mathcal{F}_{\tau,\gamma}} |\langle \Xi \circ \overline{M}, \Gamma \rangle|^{h} \right] \leq \mathbb{E}_{M} \left[\sup_{\Gamma \in \mathcal{F}_{\tau,\gamma}} \|\Xi \circ \overline{M}\|_{2}^{h} \|\Gamma\|_{*}^{h} \right] \\
\leq \mathbb{E}_{M} \left[\sup_{\Gamma \in \mathcal{F}_{\tau,\gamma}} \|\Xi \circ \overline{M}\|_{2}^{h} (\alpha \sqrt{rmn})^{h} \right] \\
= (\tau \sqrt{mn})^{h} \mathbb{E}_{M} [\|\Xi \circ \overline{M}\|_{2}^{h}]. \tag{18}$$

Finally, applying Theorem 1.1 of Seginer [2000], there exists a universal constant C > 0 such that

$$\mathbb{E}_M[\|\Xi \circ \overline{M}\|_2^h] \le C(m^{h/2} + n^{h/2}). \tag{19}$$

In fact, $C = 8 \cdot 2^{1/4} \cdot e^2 = 70.2969...$

At this point, stringing together inequalities (15), (16), (17), (18), and (19), we get

$$\begin{split} &\mathbb{E}_{M}\bigg[\sup_{\Gamma\in\mathcal{F}_{\tau,\gamma}}|\overline{L}_{M}(\Gamma)-\mathbb{E}_{M}[\overline{L}_{M}(\Gamma)]|^{h}\bigg]\\ &\leq \mathbb{E}_{M,M'}\bigg[\sup_{\Gamma\in\mathcal{F}_{\tau,\gamma}}|\overline{L}_{M}(\Gamma)-\overline{L}_{M'}(\Gamma)|^{h}\bigg]\\ &\leq 2^{h}\mathbb{E}_{M}\bigg[\sup_{\Gamma\in\mathcal{F}_{\tau,\gamma}}\bigg|\sum_{u=1}^{m}\sum_{i=1}^{n}\xi_{u,i}\bigg[M_{u,i}\log\frac{\sigma(\Gamma_{u,i})}{\sigma(0)}+(1-M_{u,i})\log\frac{1-\sigma(\Gamma_{u,i})}{1-\sigma(0)}\bigg]\bigg|^{h}\bigg]\\ &\leq 2^{h}(2L_{\gamma})^{h}\mathbb{E}_{M}\bigg[\sup_{\Gamma\in\mathcal{F}_{\tau,\gamma}}|\langle\Xi\circ\overline{M},\Gamma\rangle|^{h}\bigg]\\ &\leq 2^{h}(2L_{\gamma})^{h}(\tau\sqrt{mn})^{h}\mathbb{E}_{M}[\|\Xi\circ\overline{M}\|_{2}^{h}]\\ &\leq 2^{h}(2L_{\gamma})^{h}(\tau\sqrt{mn})^{h}C(m^{h/2}+n^{h/2})\\ &= C(4L_{\gamma}\tau\sqrt{mn})^{h}(m^{h/2}+n^{h/2}). \end{split}$$

Lastly, using the fact that $(a+b)^p \le a^p + b^p$ for $p \in [0,1]$ and $a,b \in \mathbb{R}_+$

$$\left(\mathbb{E}_{M}\left[\sup_{\Gamma\in\mathcal{F}_{\tau,\gamma}}|\overline{L}_{M}(\Gamma)-\mathbb{E}_{M}[\overline{L}_{M}(\Gamma)]|^{h}\right]\right)^{1/h} \leq \left[C(4L_{\gamma}\tau\sqrt{mn})^{h}(m^{h/2}+n^{h/2})\right]^{1/h} \\
\leq C^{1/h}4L_{\gamma}\tau\sqrt{mn}(\sqrt{m}+\sqrt{n}).$$

Finally, by choosing $h = \log(m+n)$ and $z = 4eL_{\gamma}\tau\sqrt{mn}(\sqrt{m}+\sqrt{n})$ in inequality (14),

$$\mathbb{P}\Big(\sup_{\Gamma \in \mathcal{F}_{\tau,\gamma}} |\overline{L}_{M}(\Gamma) - \mathbb{E}_{M}[\overline{L}_{M}(\Gamma)]| \geq z\Big) \leq \frac{\mathbb{E}_{M}\Big[\sup_{\Gamma \in \mathcal{F}_{\tau,\gamma}} |\overline{L}_{M}(\Gamma) - \mathbb{E}_{M}[\overline{L}_{M}(\Gamma)]|^{h}\Big]}{z^{h}}.$$

$$\leq \frac{[C^{1/\log(m+n)}4L_{\gamma}\tau\sqrt{mn}(\sqrt{m} + \sqrt{n})]^{\log(m+n)}}{[4eL_{\gamma}\tau\sqrt{mn}(\sqrt{m} + \sqrt{n})]^{\log(m+n)}}$$

$$= \frac{C}{m+n}.$$

C Modifying 1BITMC to Allow for Propensity Scores of 1

We now discuss how to modify 1BITMC along with its theoretical analysis to allow for entries in the propensity score matrix P to be 1. It suffices to make a single change to the algorithm: we replace the feasible set $\mathcal{F}_{\tau,\gamma}$ in optimization problem (3) by

$$\mathcal{F}_{\tau,\gamma,\varphi} := \left\{ \Gamma \in \mathbb{R}^{m \times n} : \|\Gamma\|_* \le \tau \sqrt{mn}, \right.$$

$$\Gamma_{u,i} \ge -\gamma \text{ for all } u, i,$$

$$\Gamma_{u,i} \le \varphi \text{ for all } u, i \text{ s.t. } M_{u,i} = 0 \right\}, \tag{20}$$

where we have introduced a new user-specified parameter $\varphi \in (-\gamma, \gamma)$. The resulting modified optimization problem is still convex if the original optimization program was convex (which depends on the choice of σ). The key idea for the modification is that we allow $\Gamma_{u,i}$ to be as large as possible for entries where $M_{u,i}=1$ (to allow for $\sigma(\Gamma_{u,i})=1$, assuming that σ monotonically increases to 1). However, when $M_{u,i}=0$, we enforce that $\Gamma_{u,i}$ cannot be too large. For example, if the j-th column is always observed ($M_{u,j}=1$ for all u), then there would be no upper bound constraint on any element in the j-th column of Γ .

For completeness, we present this modified version of 1BITMC in Algorithm 1, which we call 1BITMC-MODIFIED; note that we now intentionally use Σ rather than σ to denote the link function to avoid confusion as we will take σ to be the standard logistic function and Σ to a be different function in our theoretical analysis.

Algorithm 1: 1BITMC-MODIFIED

Data: Binary matrix $M \in \{0,1\}^{m \times n}$, nuclear norm constraint parameter $\tau > 0$, lower bound parameter $\gamma > 0$, upper bound parameter $\varphi > -\gamma$, function $\Sigma : \mathbb{R} \to [0,1]$ (maps real number to probability)

Result: Estimate \hat{P} of P

1 Solve optimization problem (3) with feasible set $\mathcal{F}_{\tau,\gamma}$ replaced by $\mathcal{F}_{\tau,\gamma,\varphi}$ as given in equation (20).

2 Set $\widehat{P}_{u,i} := \sigma(\widehat{A}_{u,i})$ for all $u \in [m], i \in [n]$.

Theoretical Analysis

How the theory changes is more involved. A key theoretical consequence of using feasible set $\mathcal{F}_{\tau,\gamma,\varphi}$ is that we will only be able to accurate estimate entries of P that are in the set $[\Sigma(-\gamma),\Sigma(\varphi)]\cup\{1\}$. We tolerate error in estimating entries of P that are in the "critical" interval $(\Sigma(\varphi),1)$ (with φ chosen to be sufficiently large, this interval length could be made arbitrarily small). We denote the fraction of entries in P that are in the critical interval as

$$f_{\text{critical}}(m,n) := \frac{1}{mn} \sum_{u=1}^{m} \sum_{i=1}^{n} \mathbb{1}\{P_{u,i} \in (\Sigma(\varphi), 1)\}.$$

We no longer assume that the true propensity score matrix P is linked to parameter matrix A via the standard logistic function σ . Instead, we reparameterize P via $P_{u,i} = \Sigma(A_{u,i})$, where

$$\Sigma(x) := \begin{cases} \sigma(x) & \text{for } x < -\gamma, \\ \sigma(x) + \frac{1}{2} \left(1 + \frac{x}{\gamma} \right) (1 - \sigma(\gamma)) & \text{for } x \in [-\gamma, \gamma], \\ & \text{linear correction term that is} \\ 1 & \text{for } x > \gamma. \end{cases}$$

$$(21)$$

The above choice of Σ depends on algorithm parameter γ . Observe that $A_{u,i} \geq \gamma$ implies that $P_{u,i} = 1$ (previously when linking with the standard logistic function, we could not achieve $P_{u,i} = 1$ for a finite $A_{u,i}$ value). Our theoretical guarantee for 1BITMC-MODIFIED depends on the following quantity that summarizes Lipschitz smoothness information involving $\log \Sigma$ and $\log(1 - \Sigma)$:

$$\Upsilon_{\gamma,\varphi} := \max\left\{1 + \frac{1}{2\gamma}, \frac{1}{1 - \Sigma(\varphi)} \left(\frac{1}{4} + \frac{1}{2\gamma}\right)\right\}.$$

Next, we replace Assumption A2 with the following much more general assumption:

A2'. There exists some $p_{\min} > 0$ such that $P_{u,i} \ge p_{\min}$ for all $u \in [m]$ and $i \in [n]$.

We are now ready to state our theoretical guarantee for 1BITMC-MODIFIED.

Theorem 4. Under Assumptions A1, A2', and A3, suppose that we run algorithm 1BITMC-MODIFIED with Σ as given in equation (21), $\tau \geq \theta$, $\Sigma(-\gamma) \leq p_{\min}$, and $\varphi \in (-\gamma, \gamma)$ to obtain the estimate \widehat{P} of propensity score matrix P. Let $\widehat{S} \in \mathbb{R}^{m \times n}$ be any matrix satisfying $\|\widehat{S}\|_{\max} \leq \psi$ for some $\psi \geq \phi$.

Let $\delta \in (0,1)$. Then there exists a universal constant C>0 such that provided that $m+n\geq C$, with probability at least $1-\frac{C}{m+n}-\delta$ over randomness in which entries are revealed in X, we simultaneously have

$$\frac{1}{mn} \sum_{u=1}^{m} \sum_{i=1}^{n} (\widehat{P}_{u,i} - P_{u,i})^{2} \leq 8e \Upsilon_{\gamma,\varphi} \tau \left(\frac{1}{\sqrt{m}} + \frac{1}{\sqrt{n}}\right) + \frac{(1 - \Sigma(\varphi))^{2}}{2} f_{critical}(m,n), \quad (22)$$

$$|L_{IPS-MSE}(\widehat{S}|\widehat{P}) - L_{full MSE}(\widehat{S})| \leq \frac{4\psi^{2}}{\Sigma(-\gamma)p_{\min}} \left[\sqrt{8e\Upsilon_{\gamma,\varphi}\tau} \left(\frac{1}{m^{1/4}} + \frac{1}{n^{1/4}}\right) + (1 - \Sigma(\varphi))\sqrt{\frac{f_{critical}(m,n)}{2}}\right] + \frac{4\psi^{2}}{p_{\min}} \sqrt{\frac{1}{2mn} \log \frac{2}{\delta}}.$$

$$(23)$$

Ignoring terms involving $f_{\text{critical}}(m,n)$, the two bounds (22) and (23) are qualitatively similar to their counterparts in Theorem 1 (our main result for 1BITMC). The $f_{\text{critical}}(m,n)$ terms are approximation errors in choosing algorithm parameter φ poorly. If there exists some constant $p_{\text{critical}} \in (p_{\min},1)$ such that $P_{u,i} \in [p_{\min}, p_{\text{critical}}] \cup \{1\}$ for all $u \in [m], i \in [n]$, and $\varphi \in (-\gamma, \gamma)$ is chosen so that $\Sigma(\varphi) \geq p_{\text{critical}}$, then observe that $f_{\text{critical}}(m,n) = 0$. In general, if $f_{\text{critical}}(m,n)$ is nonzero, then we can still have the two error bounds go to 0 provided as $m, n \to \infty$, we have $f_{\text{critical}}(m,n) \to 0$.

Proof of Theorem 4

The theorem is a consequence of the following lemma, which we sketch a proof for at the end of this section.

Lemma 5. Under the same assumptions as in Theorem 4, further assume that there exists $p_{critical} \in (p_{min}, 1)$ such that $P_{u,i} \in [p_{min}, p_{critical}] \cup \{1\}$ for all $u \in [m], i \in [n]$, and $\varphi \in (-\gamma, \gamma)$ is chosen so that $\Sigma(\varphi) \geq p_{critical}$. Then there exists a universal constant C > 0 such that provided that $m+n \geq C$, with probability at least $1 - \frac{C}{m+n}$ over randomness in which entries are revealed in X, we have

$$\frac{1}{mn} \sum_{u=1}^{m} \sum_{i=1}^{n} (\hat{P}_{u,i} - P_{u,i})^2 \le 4e \Upsilon_{\gamma,\varphi} \tau \left(\frac{1}{\sqrt{m}} + \frac{1}{\sqrt{n}}\right). \tag{24}$$

In general, P might not satisfy the additional assumption in Lemma 5. What we do is consider the projection of P onto matrices that do satisfy the additional assumption. Namely, let the projection $P^{\dagger} \in [0,1]^{m \times n}$ be defined as

$$P_{u,i}^{\dagger} = \begin{cases} P_{u,i} & \text{if } P_{u,i} \in [p_{\min}, \Sigma(\varphi)] \cup 1, \\ \Sigma(\varphi) & \text{if } P_{u,i} \in \left(\Sigma(\varphi), \frac{\Sigma(\varphi) + 1}{2}\right], \\ 1 & \text{if } P_{u,i} \in \left(\frac{\Sigma(\varphi) + 1}{2}, 1\right]. \end{cases}$$

Matrix P^{\dagger} is guaranteed to satisfy the conditions on the propensity score matrix in Lemma 5 with $p_{\text{critical}} = \Sigma(\varphi)$.

Next, we have

$$\frac{1}{mn} \|\widehat{P} - P\|_F^2 \le \frac{1}{mn} (\|\widehat{P} - P^{\dagger}\|_F + \|P^{\dagger} - P\|_F)^2
\le \frac{2}{mn} \|\widehat{P} - P^{\dagger}\|_F^2 + \frac{2}{mn} \|P^{\dagger} - P\|_F^2.$$
(25)

We can bound the first RHS term using Lemma 5:

$$\frac{2}{mn}\|\widehat{P} - P^{\dagger}\|_F^2 \le 8e\Upsilon_{\gamma,\varphi}\tau\Big(\frac{1}{\sqrt{m}} + \frac{1}{\sqrt{n}}\Big). \tag{26}$$

The second RHS term in inequality (25) can be upper-bounded by noticing that the worst-case absolute entry-wise error of $\frac{1-\Sigma(\varphi)}{2}$ occurs only for $u\in[m], i\in[n]$ such that $P_{u,i}\in(\Sigma(\varphi),1)$.

Thus,

$$\frac{2}{mn} \|P^{\dagger} - P\|_{F}^{2} \leq \frac{2}{mn} \left(\frac{1 - \Sigma(\varphi)}{2}\right)^{2} \sum_{u=1}^{m} \sum_{i=1}^{n} \mathbf{1} \{P_{u,i} \in (\Sigma(\varphi), 1)\}
= \frac{(1 - \Sigma(\varphi))^{2}}{2} f_{\text{critical}}(m, n).$$
(27)

Combining inequalities (25), (26), and (27) yields the theorem's first main bound (22). The theorem's second main bound (23) can then be established using the same proof ideas as in establishing bound (8) for Theorem 2.

Proof Sketch for Lemma 5

We highlight the main change to the proof of bound (7) in Theorem 2. Specifically, we do not assume the condition given by equation (6) that defines the variable L_{γ} (in fact, as we explain shortly, we replace L_{γ} with $\Upsilon_{\gamma,\varphi}$). This affects the contraction argument made in inequality (17). At the start of inequality (17) (for which we replace σ with Σ), each term of the summation has a factor

$$M_{u,i} \log \frac{\Sigma(\Gamma_{u,i})}{\Sigma(0)} + (1 - M_{u,i}) \log \frac{1 - \Sigma(\Gamma_{u,i})}{1 - \Sigma(0)}.$$
 (28)

Exactly one of the two terms can be nonzero since $M_{u,i} \in \{0,1\}$. Previously, we showed that $x \mapsto \log \frac{\sigma(x)}{\sigma(0)}$ and $x \mapsto \log \frac{1-\sigma(x)}{1-\sigma(0)}$ were each L_{γ} -Lipschitz for $x \in [-\gamma, \gamma]$ (i.e., $x \mapsto \frac{1}{L_{\gamma}} \log \frac{\sigma(x)}{\sigma(0)}$ and $x \mapsto \frac{1}{L_{\gamma}} \log \frac{1-\sigma(x)}{1-\sigma(0)}$ are contractions). Now we show the analogous result using Σ instead of σ and with the new feasible set $\mathcal{F}_{\tau,\gamma,\varphi}$. There are two cases to consider:

Case 1 $(M_{u,i} = 1)$. The only possibly nonzero term in expression (28) is $\log \frac{\Sigma(\Gamma_{u,i})}{\Sigma(0)}$, where $\Gamma_{u,i} \in [-\gamma, \gamma]$. We show that the function $x \mapsto \frac{1}{\Upsilon_{\gamma,\varphi}} \log \frac{\Sigma(x)}{\Sigma(0)}$ (for $x \in [-\gamma, \gamma]$) is a contraction by showing that $|\frac{d}{dx} \log \frac{\Sigma(x)}{\Sigma(0)}| \leq \Upsilon_{\gamma,\varphi}$. Recall that the standard logistic function σ has $\frac{|\sigma'(x)|}{\sigma(x)(1-x)} = 1$. Also, by construction, $\Sigma(x) \geq \sigma(x)$. We have, for $x \in [-\gamma, \gamma]$,

$$\left| \frac{d}{dx} \log \frac{\Sigma(x)}{\Sigma(0)} \right| = \left| \frac{d}{dx} \log \Sigma(x) \right|$$

$$= \frac{1}{\Sigma(x)} \cdot \left[\sigma'(x) + \frac{1 - \sigma(\gamma)}{2\gamma} \right]$$

$$\leq \frac{1}{\sigma(x)} \cdot \left[\sigma'(x) + \frac{1 - \sigma(\gamma)}{2\gamma} \right]$$

$$\leq \frac{\sigma'(x)}{\sigma(x)(1 - \sigma(x))} + \frac{1}{\sigma(x)} \cdot \frac{1 - \sigma(\gamma)}{2\gamma}$$

$$= 1 + \frac{1}{\sigma(x)} \cdot \frac{1 - \sigma(\gamma)}{2\gamma}$$

$$\leq 1 + \frac{1}{\sigma(-\gamma)} \cdot \frac{1 - \sigma(\gamma)}{2\gamma}$$

$$= 1 + \frac{1}{2\gamma}$$

$$\leq \Upsilon_{\gamma,\omega}.$$

Case 2 $(M_{u,i}=0)$. The only possibly nonzero term in expression (28) is $\log \frac{1-\Sigma(\Gamma_{u,i})}{1-\Sigma(0)}$, where $\Gamma_{u,i} \in [-\gamma, \varphi]$. We show that the function $x \mapsto \frac{1}{\Upsilon_{\gamma,\varphi}} \log \frac{1-\Sigma(x)}{1-\Sigma(0)}$ (for $x \in [-\gamma, \varphi]$) is a contraction by showing that $|\frac{d}{dx} \log \frac{1-\Sigma(x)}{1-\Sigma(0)}| \leq \Upsilon_{\gamma,\varphi}$. Note that $\sigma'(x) \leq 1/4$ for all $x \in \mathbb{R}$. We have, for $x \in [-\gamma, \varphi]$,

$$\left| \frac{d}{dx} \log \frac{1 - \Sigma(x)}{1 - \Sigma(0)} \right| = \left| \frac{d}{dx} \log(1 - \Sigma(x)) \right|$$

$$\begin{split} &= \left| \frac{1}{1 - \Sigma(x)} \cdot \frac{d}{dx} (1 - \Sigma(x)) \right| \\ &= \frac{1}{1 - \Sigma(x)} \cdot \left[\sigma'(x) + \frac{1 - \sigma(\gamma)}{2\gamma} \right] \\ &\leq \frac{1}{1 - \Sigma(\varphi)} \cdot \left[\sigma'(x) + \frac{1 - \sigma(\gamma)}{2\gamma} \right] \\ &\leq \frac{1}{1 - \Sigma(\varphi)} \cdot \left[\frac{1}{4} + \frac{1}{2\gamma} \right] \\ &\leq \Upsilon_{\gamma, \varphi}. \end{split}$$

D More Details on Experiments

In this section, we explain why Assumptions A1–A3 hold for the two synthetic datasets (with high probability in the case of UserItemData), and we also present MAE-related results for the numerical experiments on both synthetic and real-world datasets.

D.1 Sythetic Data

We verify that Assumptions A1-A3 hold for the synthetic datasets. Assumption A3 holds as both synthetic datasets have partially observed matrix X consist of ratings in a bounded interval. For MovieLoverData, the propensity score matrix P is a block matrix, so it is low-rank, and moreover it has three unique values that are all nonzero and less than 1; thus Assumptions A1 and A2 are both met. For UserItemData, the propensity score is $P_{u,i} = \sigma(A_{u,i})$ where $A_{u,i} = U_2[u]w_1 + V_2[i]w_2$ where σ is the standard logistic function. Hence, parameter matrix A (in Assumptions A1 and A2) has low rank, and in practice after we generate A we can find what its maximum absolute value entry is to satisfy Assumption A2. Alternatively, to obtain a bound that holds with high probability, standard concentration inequality results for the maxima of a finite collection of sub-Gaussian random variables can be used to bound $\|A\|_{\max}$. In summary, the synthetic datasets we consider satisfy the assumptions of our theoretical analysis.

The MAE-related measures for different algorithms on MovieLoverData and UserItemData are presented in Table 4.

D.2 Real-World Data

The MAE-related measures for different algorithms on Coat and MovieLens-100k are presented in Table 5.

Algorithm	MovieLo	verData	UserItemData	
go	MAE	SNIPS-MAE	MAE	SNIPS-MAE
PMF 1BITMC-PMF NB-PMF LR-PMF	$\begin{array}{c} \textbf{0.421} \pm \textbf{0.013} \\ 0.464 \pm 0.010 \\ 0.490 \pm 0.009 \\ \text{N/A} \end{array}$	$\begin{array}{c} \textbf{0.421} \pm \textbf{0.012} \\ 0.464 \pm 0.010 \\ 0.490 \pm 0.008 \\ \text{N/A} \end{array}$	0.324 ± 0.001 0.308 ± 0.002 0.308 ± 0.002 0.321 ± 0.002	0.323 ± 0.001 0.309 ± 0.002 0.308 ± 0.002 0.325 ± 0.002
SVD 1BITMC-SVD NB-SVD LR-SVD	0.871 ± 0.008 0.727 ± 0.009 0.722 ± 0.010 N/A	0.871 ± 0.008 0.727 ± 0.009 0.722 ± 0.010 N/A	$\begin{array}{c} 0.310 \pm 0.001 \\ 0.310 \pm 0.001 \\ 0.313 \pm 0.001 \\ 0.312 \pm 0.001 \end{array}$	$\begin{array}{c} 0.310 \pm 0.001 \\ 0.310 \pm 0.001 \\ 0.314 \pm 0.002 \\ 0.316 \pm 0.002 \end{array}$
SVD++ 1BITMC-SVD++ NB-SVD++ LR-SVD++	$0.457 \pm 0.011 \\ 0.459 \pm 0.011 \\ 0.784 \pm 0.009 \\ \text{N/A}$	0.457 ± 0.010 0.459 ± 0.010 0.793 ± 0.009 N/A	$\begin{array}{c} 0.311 \pm 0.001 \\ 0.310 \pm 0.001 \\ 0.318 \pm 0.002 \\ 0.319 \pm 0.001 \end{array}$	$\begin{array}{c} 0.311 \pm 0.001 \\ 0.310 \pm 0.001 \\ 0.318 \pm 0.002 \\ 0.323 \pm 0.001 \end{array}$
SOFTIMPUTE 1BITMC-SOFTIMPUTE NB-SOFTIMPUTE LR-SOFTIMPUTE	0.455 ± 0.007 0.493 ± 0.007 0.528 ± 0.006 N/A	0.455 ± 0.007 0.493 ± 0.006 0.527 ± 0.006 N/A	$\begin{array}{c} 0.550 \pm 0.002 \\ 0.557 \pm 0.002 \\ 0.569 \pm 0.002 \\ 0.571 \pm 0.002 \end{array}$	$\begin{array}{c} 0.538 \pm 0.002 \\ 0.545 \pm 0.002 \\ 0.567 \pm 0.003 \\ 0.562 \pm 0.002 \end{array}$
MAXNORM 1BITMC-MAXNORM NB-MAXNORM LR-MAXNORM	$0.571 \pm 0.024 \\ 0.465 \pm 0.042 \\ 0.415 \pm 0.043 \\ \text{N/A}$	$\begin{array}{c} 0.571 \pm 0.024 \\ 0.465 \pm 0.042 \\ 0.415 \pm 0.042 \\ \text{N/A} \end{array}$	$\begin{array}{c} 0.508 \pm 0.002 \\ 0.518 \pm 0.003 \\ 0.517 \pm 0.006 \\ 0.520 \pm 0.004 \end{array}$	0.496 ± 0.002 0.507 ± 0.003 0.507 ± 0.007 0.508 ± 0.005
WTN 1BITMC-WTN NB-WTN LR-WTN	$\begin{array}{c} 1.350 \pm 0.005 \\ 1.350 \pm 0.005 \\ 1.306 \pm 0.019 \\ \text{N/A} \end{array}$	$\begin{array}{c} 1.349 \pm 0.005 \\ 1.349 \pm 0.005 \\ 1.305 \pm 0.018 \\ \text{N/A} \end{array}$	$\begin{array}{c} 0.527 \pm 0.002 \\ 0.527 \pm 0.002 \\ 0.532 \pm 0.002 \\ 0.529 \pm 0.002 \end{array}$	$\begin{array}{c} 0.516 \pm 0.002 \\ 0.516 \pm 0.002 \\ 0.522 \pm 0.002 \\ 0.519 \pm 0.002 \end{array}$
EXPOMF	0.547 ± 0.003	0.548 ± 0.004	0.864 ± 0.005	0.889 ± 0.005

Table 4: MAE-based measures of matrix completion method on synthetic datasets (average \pm standard deviation across 10 experimental repeats).

Algorithm	Coat		MovieLens-100k	
rugorumi	MAE	SNIPS-MAE	MAE	SNIPS-MAE
PMF	0.760	0.783	0.736 ± 0.005	0.741 ± 0.005
1BITMC-PMF	0.759	0.783	0.729 ± 0.005	0.733 ± 0.005
NB-PMF	0.740	0.797	N/A	N/A
LR-PMF	0.743	0.798	N/A	N/A
SVD	0.903	0.936	0.738 ± 0.006	0.742 ± 0.006
1BITMC-SVD	0.901	0.936	$\textbf{0.716} \pm \textbf{0.005}$	$\textbf{0.720} \pm \textbf{0.005}$
NB-SVD	0.879	0.947	N/A	N/A
LR-SVD	0.881	0.945	N/A	N/A
SVD++	0.896	0.913	0.717 ± 0.006	0.721 ± 0.006
1BITMC-SVD++	0.895	0.915	0.718 ± 0.004	0.722 ± 0.004
NB-SVD++	0.927	0.999	N/A	N/A
LR-SVD++	0.916	0.984	N/A	N/A
SOFTIMPUTE	0.759	0.821	0.756 ± 0.006	0.765 ± 0.006
1BITMC-SOFTIMPUTE	0.733	0.792	0.756 ± 0.005	0.764 ± 0.006
NB-SOFTIMPUTE	0.751	0.811	N/A	N/A
LR-SOFTIMPUTE	0.760	0.821	N/A	N/A
MAXNORM	0.819	0.886	0.749 ± 0.005	0.754 ± 0.005
1BITMC-MAXNORM	0.801	0.865	0.757 ± 0.007	0.764 ± 0.007
NB-MAXNORM	0.780	0.843	N/A	N/A
LR-MAXNORM	0.829	0.896	N/A	N/A
WTN	0.894	0.967	0.765 ± 0.005	0.770 ± 0.005
1BITMC-WTN	0.894	0.967	0.763 ± 0.005	0.768 ± 0.005
NB-WTN	0.900	0.972	N/A	N/A
LR-WTN	0.891	0.963	N/A	N/A
ExpoMF	1.071	1.158	1.195 ± 0.023	1.223 ± 0.023

Table 5: MAE-related measures of matrix completion method on Coat and MovieLens-100k (results for MovieLens-100k are the averages \pm standard deviations across 10 experimental repeats).