Chemistry on rotating grain surfaces: ro-thermal hopping and segregation of molecules in ice mantles

THIEM HOANG,^{1,2}

¹Korea Astronomy and Space Science Institute, Daejeon 34055, Republic of Korea ²University of Science and Technology, Korea, (UST), 217 Gajeong-ro Yuseong-gu, Daejeon 34113, Republic of Korea

ABSTRACT

Grain surfaces play a central role in the formation and desorption of molecules in space. To form molecules on a grain surface, adsorbed species trapped in binding sites must be mobile and migrate to adjacent sites. Thermal hopping is a popular mechanism for the migration of adsorbed species when the grain surface is warmed up by stellar radiation. However, previous studies disregarded the fact that grains can be spun-up to suprathermal rotation by radiative torques (RATs) during grain heating process. To achieve an accurate model of surface astrochemistry, in this paper, we study the effect of grain suprathermal rotation by RATs on thermal hopping of adsorbed species on icy grain mantles. We find that centrifugal force due to grain suprathermal rotation can increase the mobility of radicals on/in the ice mantle compared to the prediction by thermal hopping, and we term this mechanism rothermal hopping. The rate of ro-thermal hopping depends both on the local radiation energy density (i.e., grain temperature) and gas density, whereas thermal hopping only depends on grain temperature. We calculate the decrease in grain temperature required by ro-thermal hopping to produce the same hopping rate as thermal hopping and find that it increases with increasing the diffusion energy and decreasing the gas density. We finally study the effect of grain suprathermal rotation on the segregation of ice mixtures and find that ro-thermal segregation of CO_2 from H_2O-CO_2 ices can occur at much lower temperatures than thermal segregation reported by experiments. Our results indicate that grain suprathermal rotation can enhance mobility, formation, desorption, and segregation of molecules in icy grain mantles.

Keywords: Astrochemistry, Interstellar dust extinction, Interstellar molecules, Young stellar objects, Protoplanetary disks

1. INTRODUCTION

Water is essential for life, and complex organic molecules (COMs, having more than six atoms) are considered the building block of life. To date, more than 200 different molecules, including water and COMs, were detected in the gas phase of outer space, including the interstellar medium (ISM), star-forming regions, and protoplanetary disks. The remaining question is where and how COMs form and return into the gas (see e.g., Caselli & Ceccarelli 2012, Tielens 2013; Cuppen et al. 2017; van Dishoeck 2017 for reviews).

Grain surfaces and ice mantles are believed to play a crucial role in the formation of molecules, including H_2 , H_2O , and COMs (see e.g., Herbst & van Dishoeck 2009). Grain surface chemistry in general involves four main physical processes: (1) accretion of gas atoms/molecules to the grain surface, (2) mobility of adsorbed species on or in the ice mantle, (3) probability to form molecules upon collisions, and (4) desorption of newly formed

molecules from the grain surface (see van Dishoeck 2017).

The rate of surface chemical reactions depends on the mobility of adsorbed species on the grain surface (Watson & Salpeter 1972; Hasegawa et al. 1992). Because species physically adsorbed to the grain surface are trapped in a potential minimum, they cannot freely migrate over the grain surface. Thus, to enable chemical reaction, adsorbed species must receive some kinetic energy to overcome the diffusion potential barrier (E_{diff}) such that they can migrate from one binding site to adjacent ones. Thermal hopping due to heating of ice mantles by stellar radiation is a popular mechanism to increase the mobility of adsorbed simple species (hereafter primary radicals) and trigger surface chemical reactions (e.g., Hasegawa et al. 1992). Primary radicals have low $E_{\rm diff}$ such that the first stage of chemical reaction on the grain surface is expected to occur during the warming up phase by star formation when the grain temperature is increased from 10 K to $T_d > 20$ K, forming secondary radicals (see Herbst & van Dishoeck 2009 and van Dishoeck (2017) for recent reviews). Subsequently, when the ice mantle is heated to higher temperatures, secondary radicals can react with primary radicals to form more complex molecules, including COMs. For low temperatures of $T_d < 15$ K, the diffusion due to the tunneling quantum effect is more important than thermal hopping (Watson & Salpeter 1972).

Star-forming regions and photodissociation regions (PDRs) are also known to contain rich chemistry (see Hollenbach & Tielens 1997). Most of COMs e.g. are observed toward hot cores/corinos around young stars. The popular scenario to form COMs in hot cores/corinos involves three phases, cold, warm, and hot phases (Herbst & van Dishoeck 2009). During the initial cold phase, COMs may first be formed in the cold molecular core (Jimenez-Serra et al. 2016) but are frozen in the icy grain mantle during the cloud collapse process (zeroth-generation species). During the warm phase upon star formation, the ice mantle is warmed up from ~ 10 K to ~ 100 K by protostellar radiation, which increases the mobility of simple molecules frozen in the ice mantle and finally form COMs (first-generation species; see e.g., Garrod et al. 2008). During the hot phase where icy grain mantles are heated to $T_d \sim 100 - 300$ K, thermal sublimation of ice mantles (Blake et al. 1987; Brown et al. 1988; Bisschop et al. 2007) can release radicals (CH₃OH, NH₃), which trigger gas-phase chemistry at high temperatures and form in-situ COMs (secondgeneration species; see Charnley et al. 1992). Therefore, the warm phase plays a key role for formation of COMs.

Previous studies on mobility, formation, and desorption of molecules assumed that grain surfaces are at rest, which is contrary to the fact that grains are rapidly rotating due to collisions with gas atoms and interstellar photons (Draine & Lazarian 1998; Hoang et al. 2010). In particular, interstellar dust grains are known to be rotating suprathermally (i.e., grain angular velocities well above their thermal values, Purcell 1979). Suprathermal rotation is indeed required for efficient alignment of grains with magnetic fields (Hoang & Lazarian 2016) in order to explain starlight polarization and far-IR/submm polarized dust emission (see Andersson et al. 2015 and Lazarian et al. 2015 for reviews). Modern understanding of dust astrophysics reveals that dust grains of irregular shapes can be spun-up to suprathermal rotation (with angular velocities larger than thermal velocity) by radiative torques induced by the illumination of an anisotropic radiation field (Draine & Weingartner 1996; Lazarian & Hoang 2007a; Hoang & Lazarian 2008; Hoang & Lazarian 2009; Herranen et al. 2019). Subject to intense radiation of protostars, dust

grains are simultaneously heated to high temperatures and spun-up to extremely fast rotation. Although the grain heating effect is well-known to be important for mobility and desorption of molecules on the grain surface (see e.g., Watson & Salpeter 1972; Tielens & Hagen 1982), the effect of grain suprathermal rotation is neglected. Moreover, grains can also rotate suprathermally as a result of mechanical torques induced by an anisotropic gas flow (Lazarian & Hoang 2007b; Hoang et al. 2018).

Hoang & Tram (2019) first studied the effect of suprathermal rotation on the desorption of icy grain mantles and introduced a mechanism called rotational desorption. The proposed mechanism can disrupt the ice mantle into tiny fragments, subsequently molecules rapidly evaporate from the tiny ice fragments. Later, Hoang & Tung (2019) considered the effect of suprathermal rotation on thermal sublimation of molecules from intact ice mantles. The authors find that centrifugal potential energy can lower the potential barrier for desorption defined by binding energy E_b such that molecules can desorb from the ice mantle at temperatures much below their sublimation threshold.

Since adsorbed species are trapped in a potential well with an energy barrier of $E_{\text{diff}} \ll E_b$, the centrifugal potential energy due to rotation can reduce the diffusion barrier and assist thermal diffusion/hopping of species over the grain surface. As a result, the mobility of species is enhanced and the reaction rate is increased accordingly. Within our effort to investigate the effect of grain rotation on surface chemistry, in this paper, we study the effect of suprathermal rotation on thermal hopping of adsorbed species on/in the ice mantle.

The structure of the paper is as follows. In Section 2 we consider the effect of grain rotation on thermal hopping of adsorbed atoms/molecules and introduce rotational-thermal hopping on the rotating grain surface. In Section 3 we apply our ro-thermal hopping mechanism for the case of grain suprathermal rotation spun-up by radiative torques. In Section 4 we discuss the effect of grain suprathermal rotation on the segregation of ice mixtures and environments where ro-thermal hopping and segregation are important. The main findings are summarized in Section 5.

2. RO-THERMAL HOPPING ON ROTATING GRAIN SURFACES

We first introduce the physical model of ro-thermal hopping of adsorbed molecules on rotating grain surfaces.

2.1. Icy grain model

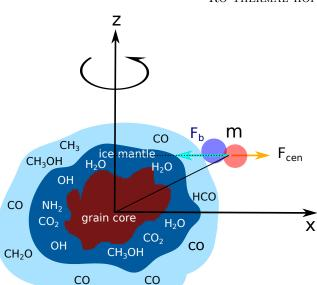


Figure 1. A schematic illustration of a core-mantle grain of irregular shape spinning around the z-axis. The silicate core is assumed to be compact, which is covered with a H₂O-dominated and CO-dominated ice mantles. A molecule of mass m on the ice surface experiences the binding force F_b and centrifugal force F_{cen} which are in opposite directions.

We consider a grain model consisting of a silicate core covered with an ice mantle. This grain model is expected for grains in star-forming regions because the ice mantle forms on the grain surface during the cold phase where the gas temperature is as low as 10 K (Whittet et al. 1983). Spectral absorption features of H₂O and CO ice are highly polarized (Chrysostomou et al. 1996; Whittet et al. 2008), which requires the icy grain mantles to have non-spherical shape and be aligned with magnetic fields (see Lazarian et al. 2015 for a review). Nevertheless, we can assume that the grain shape can be described by an equivalent sphere of the same volume with effective radius *a*. Figure 1 shows the illustration of the icy grain mantle surrounding a grain core.

2.2. Accretion of gas species to grain surfaces

The accretion rate of gas species onto a grain surface is given by

$$k_{\rm acc} = s \langle v \rangle 4\pi a^2, \tag{1}$$

where a is the grain radius, s is the sticking coefficient, and $\langle v \rangle$ is the mean thermal velocity of the species.

The time interval between two successive landings of a molecule on the grain surface is $t_{\rm acc}^{-1} = k_{\rm acc}n(A)$ where n(A) is the gas density of species A (see, e.g., Caselli et al. 1998).

When a gas species arrives on the grain surface, it can be weakly attached to the surface due to van der

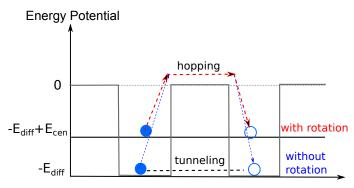


Figure 2. Schematic illustration for the diffusion of adsorbed species from one catalytic site to adjacent site on the grain surface by thermal hopping and tunneling effect with and without grain rotation. Centrifugal force due to grain rotation reduces the diffusion barrier and enhances the diffusion of adsorbed species.

Waals force. This is called physiochemical sites, and the binding energy is low about 0.01 eV. When the distance to the surface is reduced, the chemical bonding starts to act and the binding energy is larger up to 1 eV. For grains in star-forming regions, only physiochemical sites exist on the icy grain mantle.

Let $N_s = 4\pi a^2 \sigma_s$ be the total number of catalytic sites on the grain surface of radius a, where σ_s is the surface density of active sites. Experimental value gives $\sigma_s \sim 2 \times 10^{14} \,\mathrm{cm}^{-2}$, which yields $N_s = 10^5$ for $a = 0.1 \,\mu\mathrm{m}$.

2.3. Ro-thermal hopping

Adsorbed species on the grain surface can migrate on the grain surface through hopping and tunneling (see e.g., Tielens & Hagen 1982). Figure 2 describes the diffusion of adsorbed species from a potential well (surface site) to an adjacent one due to thermal hoping and tunneling. The tunneling effect is important when the surface temperature is low (i.e., $T_d < 10$ K), and thermal hopping dominates when the grain is heated to higher temperatures of $T_d > 10$ K (Tielens 2007).

Previous studies disregarded the effect of grain rotation on thermal hopping of adsorbed species on the surface. Thereby, the timescale of thermal hopping is described by (Watson & Salpeter 1972):

$$t_{hop,0} = \nu_0^{-1} \exp\left(\frac{E_{\text{diff}}}{kT_d}\right),\tag{2}$$

where E_{diff} is the potential energy barrier between adjacent surface potential energy wells of accreted species. Typically, the potential energy barrier $E_{\text{diff}} \approx 0.05 - 0.5E_b$ where E_b is the binding energy of the molecule to the grain surface (Hasegawa et al. 1992). Here, the characteristic frequency is given by

$$\nu_0 = \left(\frac{2\sigma_s E_b}{\pi^2 m}\right)^2,\tag{3}$$

 Table 1. Binding energies of selected radicals on an ice surface.

Molecules	$E_b/k~({ m K})^a$	Molecules	$E_b/{\rm k}~({\rm K})^a$
CO	1150	CH_3CO	2325
CH_3	1175	COCHO	2750
CH_4	1300	HNCO	2850
NH	2380	CH_3NH	3554
$\rm CH_3O$	2500	CH_3OCO	3600
OH	2850	HNCHO	3978
NH_2	3960	N_2H_2	4756
$\rm CH_2OH$	5080	CH_3ONH	4828
H_2O	5700	$\rm NH_2CO$	4506
$\rm CO_2$	2575	COOH	5120

^a See Tables 1 and 2 in Garrod et al. (2008)

where m is the mass of adsorbed species (Tielens & Hagen 1982). Thus, one has $\nu_0 \sim 10^{12} - 10^{13} \,\mathrm{s}^{-1}$.

Taking into account the effect of grain suprathermal rotation, the diffusion barrier potential is reduced. Thus, the timescale of *ro-thermal hopping* is reduced to

$$t_{hop,rot} = \nu_0^{-1} \exp\left(\frac{E_{\text{diff}} - m\langle\phi_{\text{cen}}\rangle}{kT_d}\right)$$
$$= t_{hop,0} \exp\left(-\frac{m\langle\phi_{\text{cen}}\rangle}{kT_d}\right), \tag{4}$$

where $\langle \phi_{cen} \rangle$ is the centrifugal potential as averaged over the grain surface (Hoang & Tung 2019):

$$\langle \phi_{\rm cen} \rangle = \frac{\omega^2 a^2}{3}.$$
 (5)

The rate of thermal hopping and ro-thermal hopping is given by $k_{hop,i} = 1/t_{hop,i}$ for i = 0 and *rot* for nonrotating and rotating grains. Therefore, Equation (4) can be rewritten as

$$k_{hop,rot} = k_{hop,0} \exp\left(\frac{m\langle\phi_{\rm cen}\rangle}{kT_d}\right). \tag{6}$$

Equation (6) reveals that the hopping rate increases with increasing the mass of the adsorbed species. Therefore, heavier species are more mobile than light species if the centrifugal potential ϕ_{cen} is comparable to the diffusion barrier potential. This is contrary to the case of non-rotating surfaces where light species are more mobile than heavy ones due to their lower E_{diff} .

Table 1 shows the binding energy of primary and secondary radicals where $E_b = 2E_{\text{diff}}$ using the data of E_{diff} from Table 1 and 2 from Garrod et al. (2008).

2.4. Temperatures of ro-thermal hopping

Let $T_{\text{hop},0}$ be the hopping temperature of adsorbed species on the grain at rest, i.e., $\omega = 0$. The hopping temperature on a rotating grain is denoted by $T_{\text{hop,rot}}$.

To quantify the effect of grain rotation on thermal hopping, we compare the grain temperature that is required to produce the same hopping rate from a nonrotating grain which corresponds to $t_{\text{hop},0}(T_{\text{hop},0}) =$ $t_{\text{hop,rot}}(T_{\text{hop,rot}})$. Thus, one obtains

$$T_{\rm hop,rot} = \left(1 - \frac{m\langle\phi_{\rm cen}\rangle}{E_{\rm diff}}\right) T_{\rm hop,0}.$$
 (7)

The effect of grain rotation reduces the sublimation temperature as given by

$$\frac{T_{\text{hop},0} - T_{\text{hop,rot}}}{T_{\text{hop},0}} = \left(\frac{m\langle\phi_{\text{cen}}\rangle}{E_{\text{diff}}}\right) = \left(\frac{ma^2\omega^2}{3E_{\text{diff}}}\right) \tag{8}$$

$$\simeq 0.15a_{-5}^2 \left(\frac{\omega}{10^9 \,\text{s}^{-1}}\right)^2 \left(\frac{m}{m(\text{CO}_2)}\right) \left(\frac{1000 \,\text{K}}{(E_{\text{diff}}/k)}\right),$$

where $a_{-5} = a/(10^{-5} \text{ cm})$.

2.5. Surface chemical reaction

Let N(A) and N(B) be the number of A and B species on the grain surface. Both species move on the grain surface and react upon encounters, which is known as the Langmuir-Hinshelwood mechanism. The reaction rate for species A is given by (see e.g., Herbst et al. 2005; Cuppen et al. 2017)

$$\frac{dN(A)}{dt} = -\kappa k_{AB} N(A) N(B), \qquad (9)$$

where k_{AB} is the reaction rate coefficient between A and B species as given by

$$k_{AB} = \frac{k_{hop}^A + k_{hop}^B}{N_s},\tag{10}$$

and κ is the probability of reactions upon encounters. Here the rate at which species scan the entire surface is $k_{\rm scan} = k_{\rm hop}/N_s$, i.e., the timescale to scan the entire surface of N_s sites is equal to $t_{\rm scan} = N_s t_{\rm hop}$ where $t_{\rm hop}$ is the hopping time from one site to an adjacent site.

Including both the accretion and desorption of species into Equation (9), one obtains the net reaction rate:

$$\frac{dN(A)}{dt} = k_{\text{acc}}^A n(A) - \kappa k_{AB} N(A) N(B) - k_{\text{des}}^A N(A) (1)$$

where n(A) is the number density of species A in the gas phase, k_{des} is the desorption rate of species A.

Following Hoang & Tung (2019), the rate of rothermal desorption in the presence of grain rotation is given by

$$k_{\rm des,rot} = k_{\rm des,0} \exp\left(\frac{m\langle\phi_{\rm cen}\rangle}{kT_d}\right),$$
 (12)

where $k_{\text{des},0}$ is the thermal sublimation rate without grain rotation as given by

$$k_{\rm des,0} = \nu_0 \exp\left(-\frac{E_b}{kT_d}\right). \tag{13}$$

3. RO-THERMAL HOPPING BY RADIATIVE TORQUES

Now we apply our theory in the previous section for the case in which grains are spun-up to suprathermal rotation by radiative torques.

3.1. Centrifugal potential due to radiative torques

Consider dust grains of irregular shape illuminated by a radiation field of anisotropy degree γ , mean wavelength $\overline{\lambda}$, and radiation energy density $u_{\rm rad}$. Such irregular grains experience radiative torques (RATs) due to differential scattering and absorption by anisotropic radiation, which can spin-up the grains to suprathermal rotation (Draine & Weingartner 1996; Hoang & Lazarian 2008; Hoang & Lazarian 2016). The grain rotation is damped due to collisions with gas species and emission of infrared photons (see e.g., Hoang et al. 2019). As a result, the maximum rotation rate spun-up by RATs for an irregular grain of effective size a is given by (Hoang 2019):

$$\omega_{\text{RAT}} \simeq 9.6 \times 10^9 \gamma a_{-5}^{0.7} \bar{\lambda}_{0.5}^{-1.7} \\ \times \left(\frac{U}{n_{\text{H}} T_2^{1/2}}\right) \left(\frac{1}{1 + F_{\text{IR}}}\right) \text{rad s}^{-1} \qquad (14)$$

for grains with $a \leq a_{\text{trans}} = \bar{\lambda}/1.8$, and

$$\omega_{\rm RAT} \simeq 1.8 \times 10^{11} \gamma a_{-5}^{-2} \lambda_{0.5} \\ \times \left(\frac{U}{n_{\rm H} T_2^{1/2}}\right) \left(\frac{1}{1 + F_{\rm IR}}\right) \, \rm rad \, \rm s^{-1} \qquad (15)$$

for grains with $a > a_{\rm trans}$ where $a_{\rm trans}$ denotes the grain size at which the RAT efficiency changes between the power law and flat stages (see Lazarian & Hoang 2007a; Herranen et al. 2019). Here, $\bar{\lambda}_{0.5} = \bar{\lambda}/(0.5\,\mu{\rm m})$, $n_{\rm H}$ is the hydrogen density, $T_{\rm gas}$ is the gas temperature with $T_2 = T_{\rm gas}/100\,{\rm K}$, $F_{\rm IR}$ is the dimensionless parameter describing the grain rotational damping by infrared emission (Draine & Lazarian 1998; Hoang et al. 2010), and $U = u_{\rm rad}/u_{\rm ISRF}$ with $u_{\rm ISRF} = 8.64 \times 10^{-13} \,{\rm erg} \,{\rm cm}^{-3}$ being the radiation energy density of the standard interstellar radiation field (ISRF) in the solar neighborhood (Mathis et al. 1983; Hoang et al. 2019).

Equations (14) and (15) reveal that the grain rotation rate depends on the physical term $U/n_{\rm H}T_{\rm gas}^{1/2}$ and $F_{\rm IR}$, which reflects the balance between spin-up by RATs and damping by gas collisions and IR emission. Plugging ω_{RAT} into Equation (5), one obtains the centrifugal potential due to grain rotation as follows:

$$\begin{split} n\langle\phi_{\rm cen}\rangle &\simeq 0.02\gamma^2 a_{-5}^{3.4} \bar{\lambda}_{0.5}^{-3.4} \left(\frac{m}{m_{\rm CO}}\right) \\ &\times \left(\frac{U}{n_{\rm H} T_2^{1/2}}\right)^2 \left(\frac{1}{1+F_{\rm IR}}\right)^2 \,\,{\rm eV} \qquad (16) \end{split}$$

for $a \lesssim a_{\text{trans}}$ and

1

$$m\langle\phi_{\rm cen}\rangle \simeq 6.0\gamma^2 a_{-5}^{-2} \bar{\lambda}_{0.5}^2 \left(\frac{m}{m_{\rm CO}}\right) \\ \times \left(\frac{U}{n_{\rm H} T_2^{1/2}}\right)^2 \left(\frac{1}{1+F_{\rm IR}}\right)^2 \text{eV} \qquad (17)$$

for $a > a_{\text{trans}}$.

The centrifugal potential increases rapidly with the grain size as $a^{3.4}$ until $a = a_{\text{trans}}$ (Eq.16) and with the radiation strength as U^2 . Thus, the centrifugal potential is important for strong radiation fields.

Using the centrifugal potentials (Eqs. 16 and 17) one can calculate the rate of ro-thermal hopping (Eq. 6) and the temperature threshold for ro-thermal hopping (Eq. 7).

Note that individual molecules can be directly ejected by centrifugal forces when the rotational rate is sufficiently high. Following Hoang & Tung (2019), the critical radiation strength for the direct ejection is given by

$$U_{\rm ej} \simeq 0.8 n_{\rm H} T_2^{1/2} (1 + F_{\rm IR}) \frac{\lambda_{0.5}^{1.7}}{\gamma a_{-5}^{1.7}} \left(\frac{(E_b/k)}{1300 \,\rm K} \frac{m_{\rm CO}}{m} \right)^{1/2} (18)$$

for $a \leq a_{\text{trans}}$, and

$$U_{\rm ej} \simeq 0.04 n_{\rm H} T_2^{1/2} (1 + F_{\rm IR}) \frac{\lambda_{0.5}^{1.7} a_{-5}}{\gamma} \left(\frac{(E_b/k)}{1300 \,\rm K} \frac{m_{\rm CO}}{m} \right)^{1/2} (19)$$

for $a > a_{\text{trans}}$.

3.2. Numerical Results

3.2.1. Ro-thermal hopping versus thermal hopping

For numerical results, we will consider a wide range of parameter space with gas density $n_{\rm H} \sim 10^2 - 10^6 \,{\rm cm}^{-3}$ and the radiation strength $U \sim 10^2 - 10^6$, which reflects various astrophysical environments from PDRs, to circumstellar disks, to hot cores/corinos of star-forming regions. The corresponding grain temperature is estimated by $T_d \simeq 16.4a_{-5}^{-1/15}U^{1/6}$ for silicate grains (Draine 2011), which is appropriate for silicate coreice mantle grains considered in this paper. Assuming a thermal equilibrium between gas and dust, so that $T_{\rm gas} = T_d$.

We consider both simple molecules (primary radicals) frozen onto the ice mantle and products resulting from the reaction of primary radicals on the grain surface (hereafter secondary radicals, see Table 1). We assume $E_{\text{diff}} = 0.5E_b$ for our calculations.

Figure 3 shows the rate of ro-thermal hopping of primary radicals as a function of the incident radiation strength U for the different molecules from simple radical to more complex molecules for the different gas densities $n_{\rm H}$. The grain temperature is shown in the upper horizontal axis for convenience. The rate of thermal hopping (without rotation) is also shown for comparison. We can see that the ro-thermal hopping depends closely on the local gas density, whereas thermal hopping depends only on the local radiation strength (grain temperature). Ro-thermal hopping is always dominates over thermal hopping, and the effect increases with decreasing the gas density. Even at a high density of $n_{\rm H} = 10^6 \,{\rm cm}^{-3}$, the ro-thermal hopping is still dominant over thermal hopping for $U > 3 \times 10^4 (T_d > 100 \,{\rm K})$.

Figure 4 shows the rate of ro-thermal hopping as a function of the radiation strength for secondary radicals. The similar trend is observed where the ro-thermal hopping rate is much larger than that of thermal hopping.

We are interested in popular molecules detected in hot cores, including formic acid (HCOOH), methylformate (CH₃COOH), ethanol (C₂H₅OH), dymethyl ether (CH₃OCH₃), acetone (CH₃COCH₃), ethyleneglycol (CH₂OH)₂, and glycoaldehyde (CH₂OHCHO). These complex molecules may be formed via the following chemical reactions (see Garrod & Herbst 2006):

$$OH + H_2O \rightarrow HCOOH,$$
 (20)

$$OH + CH_3CO \rightarrow CH_3COOH,$$
 (21)

$$CH_3 + CH_2OH \rightarrow C_2H_5OH,$$
 (22)

$$CH_3 + CH_3O \rightarrow CH_3COCH_3,$$
 (23)

$$OH + CH_2OH \rightarrow (CH_2OH)_2,$$
 (24)

$$HCO + CH_3CO \rightarrow CH_2OHCHO,$$
 (25)

Figure 5 shows the reaction rate of selective radicals given by Equations (20)-(25. As we see, at the same temperature of $T_d \sim 50$ K, the reaction rate of rotating grains is much larger than that of grains at rest if the local gas density is $n_{\rm H} < 10^5 \,{\rm cm}^{-3}$. Only in dense regions but low radiation field (i.e., $n_{\rm H} \ge 10^5, T_d < 50 \,{\rm K}$), the effect of ro-thermal hopping is negligible.

3.2.2. Temperature thresholds of ro-thermal hopping

We first calculate the temperature threshold of thermal hopping $T_{hop,0} = E_{\rm diff}/20$ for which by the hopping rate $t_{hop,0}^{-1} \sim 10^4 \, {\rm s}^{-1}$ for $\nu \sim 5 \times 10^{12} \, {\rm s}^{-1}$. These rates are chosen such that adsorbed species can scan the entire grain surface during a time of 10^4 yr, which is comparable to the evolution stage of star-forming regions. The temperature threshold of ro-thermal hopping which is required to achieve these rates is given by Equation (8).

Figure 6 shows $\Delta T = |T_{\text{hop,rot}} - T_{\text{hop,0}}|$ as a function of the diffusion energy (E_{diff}) for the different molecules, assuming the different gas densities. The effect of rothermal hopping is more important for lower gas densities. Ro-thermal hopping is also more efficient for adsorbed molecules with higher binding energy where rothermal hopping can occur at more than 100 K lower than the thermal hopping. The efficiency of ro-thermal hoping is more efficient for stellar photons of $\bar{\lambda} = 0.5 \,\mu\text{m}$ but less efficient for reddened photons with $\bar{\lambda} = 1.2 \,\mu\text{m}$ because the grain rotation rate from RATs decreases with the wavelength (see Eq. 14). Even at high gas densities of $n_{\text{H}} = 10^5 \,\text{cm}^{-3}$, ro-thermal hopping can still occur at temperatures lower than thermal hopping.

4. DISCUSSION

4.1. Importance of grain suprathermal rotation for surface astrochemistry

Grain surfaces play a key role for the formation and desorption of complex molecules (e.g., COMs) in astrophysical environments. To form molecules, adsorbed species must migrate between binding sites on the grain surface. Subsequently, resulting new molecules must be desorbed from the ice mantle to the gas phase. Thermal hopping is widely thought to be an important mechanism for the mobility of molecules on the ice mantle in star-forming regions where grains are warmed up by stellar radiation.

In this paper, we showed that, subject to strong stellar radiation, grains can be spun-up to suprathermal rotation, such that the energy diffusion barrier of adsorbed species is reduced due to the contribution of centrifugal energy. As a result, the rate of thermal hopping on suprathermally rotating grain surfaces is much higher than that on grain surfaces at rest. We term this mechanism *ro-thermal hopping*. Combining the increased rothermal hopping with ro-thermal desorption (Hoang & Tung 2019) due to grain suprathermal rotation, the rate of formation of molecules on rotating surfaces is found to be much higher than predicted by thermal hopping on non-rotating grains.

We note that, in the current paradigm of surface astrochemistry, the temperature of grain surfaces heated by local radiation fields controls the mobility of absorbed species, formation, and desorption of molecules. Here we found that the gas density $n_{\rm H}$ is a crucially important physical parameter because it determines the ultimate

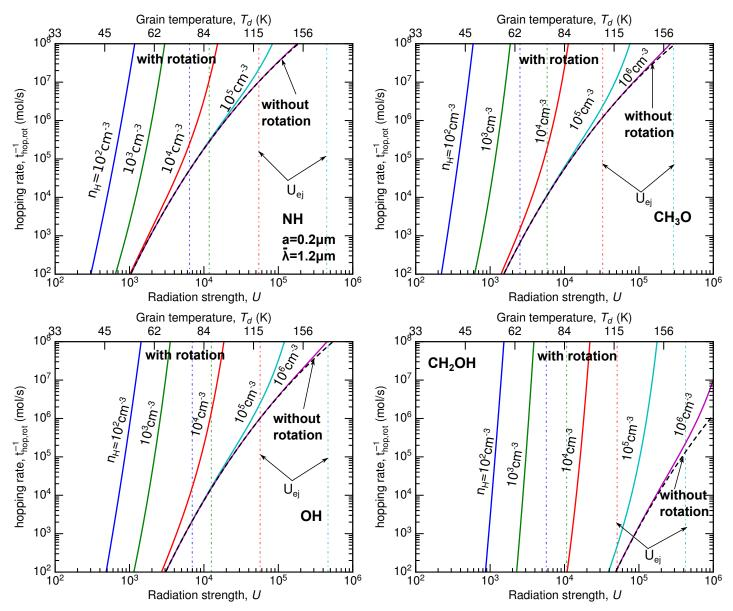


Figure 3. Rate of ro-thermal hopping of primary radicals as a function of the radiation intensity for different molecules, assuming the gas density $n_{\rm H} = 10^2 - 10^6 \,{\rm cm}^{-3}$, $a = 0.2 \,\mu{\rm m}$ and $\bar{\lambda} = 1.2 \,\mu{\rm m}$. Ro-thermal hopping is faster than thermal hopping due to grain suprathermal rotation. The vertical lines show the threshold of the radiation strength at which the direct ejection of molecules by centrifugal force occurs.

energy barrier that adsorbed species must overcome as due to the effect of centrifugal energy induced by RATs.

4.2. Implication for segregation of ice mixtures

Infrared observations toward cold pre-stellar cores show that most CO_2 ice is mixed with H_2O ice, and CO_2 and CO ice are the two separate layers. Therefore, CO_2 and H_2O ice are thought to form simultanouesly and exist in the mixture of CO_2 -H₂O ices (see Fayolle et al. 2011). Yet, observations show the segregation of CO_2 from H_2O ices toward protostellar regions (Pontoppidan et al. 2008). The authors suggested that the segregation of CO₂-H₂O ices arises from radiative heating of the ice mantle to above 50 K by protostars that causes the diffusion of CO₂ molecules in the ice mantle. Experiments in Hodyss et al. (2008) observed the onset of the segregation in H₂O:CO₂ ice mixtures at temperatures of $T_d \sim 60$ K. Experiments by Öberg et al. (2009) observed ice segregation at $T_d \sim 40 - 60$ K, which is explained by means of thermal diffusion.

Thermal processing is thought to play a key role in segregation and crystallization of ices (see Boogert et al. 2015 for a review). The rate ro-thermal diffusion (i.e., segregation) of molecules in the ice mantle is described THIEM HOANG

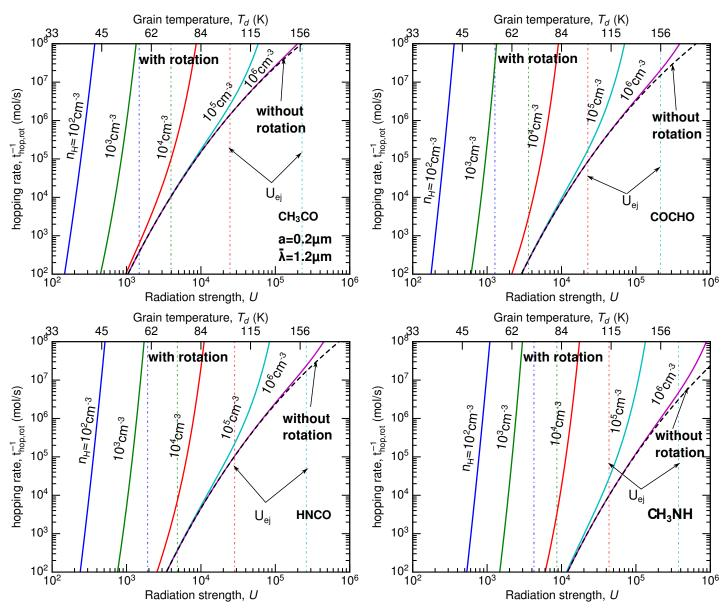


Figure 4. Same as Figure 3 but for secondary radicals. Ro-thermal hopping is faster than thermal hopping due to grain suprathermal rotation.

by the same diffusion equation where E_{diff} is replaced with the segregation energy E_{seg} :

$$k_{\text{seg,rot}} = k_{\text{seg,0}} \exp\left(\frac{m\langle\phi_{\text{cen}}\rangle}{kT_d}\right),$$
 (26)

where

$$k_{\rm seg,0} = \nu_0 \exp\left(\frac{E_{\rm seg}}{kT_d}\right). \tag{27}$$

The energy barrier for the segregation is uncertain, but it is expected to be higher than the diffusion barrier. Here one adopts $E_{seg} = 0.7E_b$ as in Garrod (2013).

In Figure 7, we show the rate of ro-thermal segregation for H_2O and CO_2 in the icy grain mantle of size $a = 0.2 \,\mu\text{m}$, assuming the radiation spectrum of $\bar{\lambda} = 0.5 \,\mu\text{m}$ (left panel) and $\bar{\lambda} = 1.2 \,\mu\text{m}$ (right panel). First, for a given grain temperature, the diffusion rate of CO₂ is much larger than that of H₂O, which implies the segregation of these two species over time. Second, thermal diffusion of CO₂ is negligible ($k_{seg,0} < 1$) when the grain temperature is $T_d < 80 \,\text{K}$, but the rate of rothermal segregation can be efficient even at low temperatures of $T_d < 50 \,\text{K}$ for $n_{\rm H} < 10^4 \,\text{cm}^{-3}$. Moreover, since $m({\rm CO}_2) \approx 2.45 m({\rm H}_2{\rm O})$, the rate of rothermal segregation of CO₂ is larger than that of H₂O due to the increase of centrifugal energy with the molecule mass.

The ro-thermal segregation can induce the crystallization of CO_2 and H_2O ice at lower temperatures than ob-

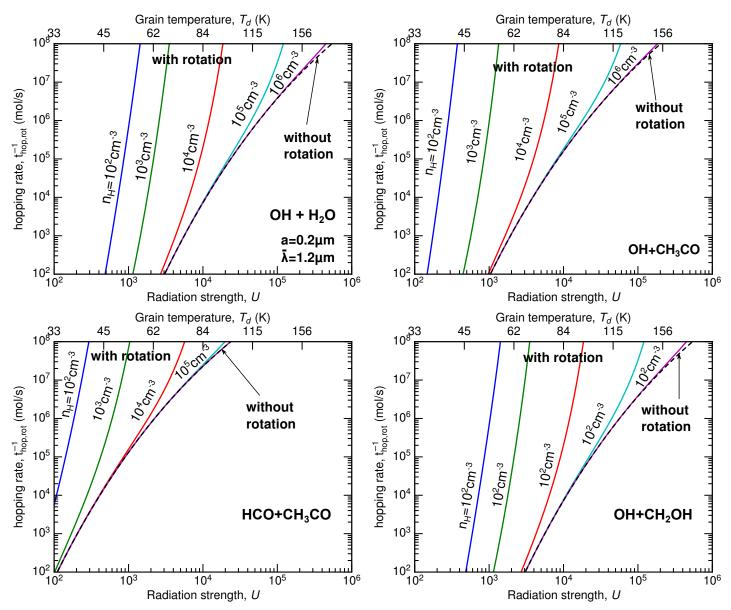


Figure 5. Rate of chemical reaction due to ro-thermal hopping between primary radical (A) and secondary radical (B), $t_{hop,rot}^{-1} = t_{hop,rot}^{-1}(A) + t_{hop,rot}^{-1}(B)$, as a function of the radiation intensity for the different molecules, assuming the different local gas densities. Ro-thermal hopping is faster than thermal hopping due to grain suprathermal rotation.

tained by experiments (Hodyss et al. 2008; Fayolle et al. 2011).

Future high resolution observations by James Webb Space Telescope (JWST) would be useful to quantify the location of ice segregation and understand the underlying physics (Boogert et al. 2015).

4.3. Expected environments for ro-thermal hopping

From Figure 3 it shows that the ro-thermal hopping is most important in regions where $U/n_{\rm H} > 0.1$. Therefore, in PDRs where $G_0/n_{\rm H} \sim 0.1 - 1$ (see e.g., Tielens 2007; Hollenbach & Tielens 1997; Esplugues et al. 2016), ro-thermal hopping appears to be important. Similarly, the ro-thermal hopping effect is expected to be important in regions with strong radiation fields such as hot cores around massive protostars (see Hoang & Tram 2019), surface and intermediate layers of protoplanetary disks. Moreover, the structure of astrophysical environments is unlikely homogeneous and tends to have clumpy structures with the different densities. As a result, ro-thermal diffusion and segregation can then occur at lower temperature if the local density is low.

In the classical grain surface chemistry, the formation of COMs is controlled by the time of warming-up phase. If the time is short, it is not sufficient for molecules to form COMs via slow thermal hopping process. Our

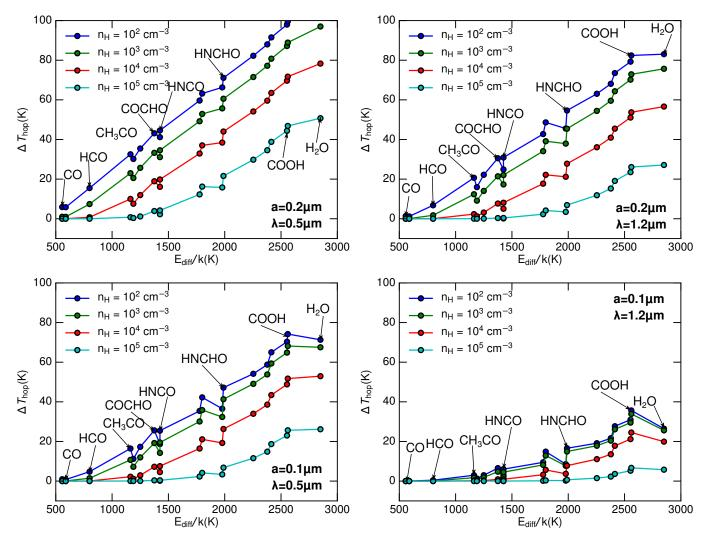


Figure 6. Difference in the temperature threshold of ro-thermal hopping and that of thermal hopping, $\Delta T = |T_{\text{hop,rot}} - T_{\text{hop,0}},$ as a function of molecule binding energy for $a = 0.1 \,\mu\text{m}$ and $a = 0.2 \,\mu\text{m}$ assuming the radiation spectrum of $\bar{\lambda} = 0.5, 1.2 \,\mu\text{m}$. The difference increases with increasing E_{diff} and with decreasing the gas density.

ro-thermal hopping and ro-thermal desorption can form COMs faster, which requires shorter warming-up phase. Therefore, the accurate physics of molecule formation is unique to constrain the rate of cloud collapse and star formation.

The effect of ro-thermal desorption (Hoang & Tung 2019) and rotational desorption (Hoang & Tram 2019) can release saturated species such as H_2O , CH_3OH , NH_3 , at temperatures below their sublimation limits. Those evaporating species can trigger rich gas-phase chemistry in warming-up phase (see e.g., Tielens 2013).

Finally, we note that the ro-thermal hopping and segregation depend crucially on the grain angular velocity because $\phi_{\rm cen} \propto \omega^2/T_d$. Therefore, the effect can be efficient whenever grains can be spun-up to suprathermal rotation, such as by mechanical torques due to gas flows and irregular grains (Lazarian & Hoang 2007b; Hoang et al. 2018) and pinwheel torques (Purcell 1979). In this regime, the grain suprathermal rotation dominates the mobility of adsorbed species, formation, segregation, and desorption of newly formed molecules even when the ice mantle is cold. A detailed study of this regime will be presented elsewhere.

5. SUMMARY

In the present paper, we have studied the effect of grain suprathermal rotation by radiative torques on hopping and segregation of molecules in the ice mantles. Our principal results are summarized as below:

1. We studied the effect of grain suprathermal rotation on the thermal hopping of adsorbed species on the grain surface. The thermal hopping in the presence of rotation is called ro-thermal hopping.

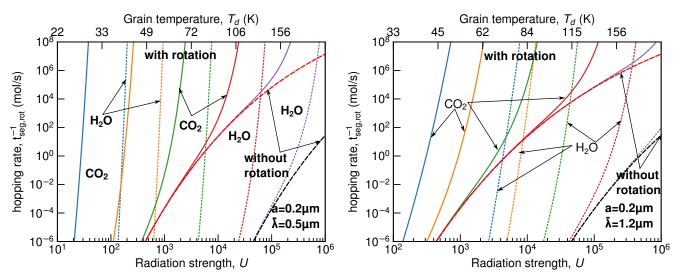


Figure 7. Rate of ro-thermal segregation vs. thermal segregation of CO_2 (solid lines) and H_2O (dotted lines) for the different gas densities.

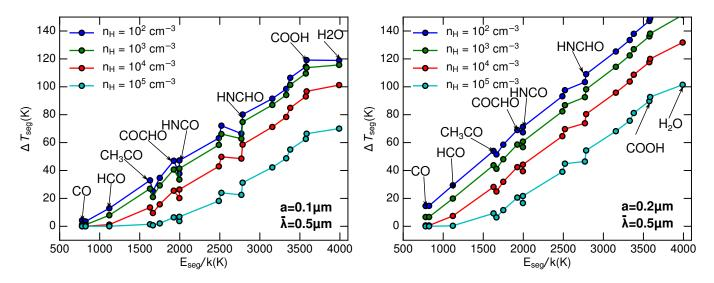


Figure 8. Difference in the temperature threshold of ro-thermal segregation and that of thermal segregation, $\Delta T = |T_{\text{seg,rot}} - T_{\text{seg,0}}|$, as a function of molecule binding energy for $a = 0.1 \,\mu\text{m}$ and $a = 0.2 \,\mu\text{m}$ for $\bar{\lambda} = 0.5 \,\mu\text{m}$. The difference increases with increasing $E_{\text{seg}} = 0.7 E_{\text{D}}$ and with decreasing the gas density.

- 2. Using the rotation rate of grains driven by RATs due to anisotropic radiation, we found that the rate of ro-thermal hopping is much larger than that of thermal hopping. Thus, the effect of grain suprathermal rotation plays a vital role in the formation and desorption of more complex molecules in star-forming regions.
- 3. We found that the mobility, formation, and desorption of molecules from ice mantles do not only depend on the grain temperature, but also on the local gas density because the grain suprathermal rotation is determined by the radiation intensity and rotational damping by gas collisions. There-

fore, to achieve an accurate understanding on the physical and chemical properties using molecular tracers, one needs to look for detailed modeling of grain rotational dynamics and surface chemistry combined with observational data.

4. We studied the effect of grain suprathermal rotation on ice segregation and found that the segregation of CO_2 from H_2O ice mixtures can occur at lower temperatures than predicted by classical thermal diffusion, depending on the local gas density. We expect that grain suprathermal rotation also plays an important role in the crystallization of ice.

ACKNOWLEDGMENTS

I thank Professor Takashi Onaka for drawing my attention to the problem of ice segregation. This work was supported by the National Research Foundation of Korea (NRF) grants funded by the Korea government (MSIT) through the Basic Science Research Program (2017R1D1A1B03035359) and Mid-career Research Program (2019R1A2C1087045).

REFERENCES

- Andersson, B.-G., Lazarian, A., & Vaillancourt, J. E. 2015, ARA&A, 53, 501
- Bisschop, S. E., Jørgensen, J. K., van Dishoeck, E. F., & de Wachter, E. B. M. 2007, A&A, 465, 913
- Blake, G. A., Sutton, E. C., Masson, C. R., & Phillips, T. G. 1987, ApJ, 315, 621
- Boogert, A. C. A., Gerakines, P. A., & Whittet, D. C. B. 2015, ARA&A, 53, 541
- Brown, P. D., Charnley, S. B., & Millar, T. J. 1988, MNRAS, 231, 409
- Caselli, P., & Ceccarelli, C. 2012, The Astronomy and Astrophysics Review, 20, 151
- Caselli, P., Hasegawa, T. I., & Herbst, E. 1998, ApJ, 495, 309
- Charnley, S. B., Tielens, A. G. G. M., & Millar, T. J. 1992, ApJ, 399, L71
- Chrysostomou, A., Hough, J. H., Whittet, D. C. B., et al. 1996, ApJL, 465, L61
- Cuppen, H. M., Walsh, C., Lamberts, T., et al. 2017, Space Science Reviews, 212, 1
- Draine, B. T. 2011, Physics of the Interstellar and Intergalactic Medium (Princeton, NJ: Princeton Univ. Press)
- Draine, B. T., & Lazarian, A. 1998, ApJ, 508, 157
- Draine, B. T., & Weingartner, J. C. 1996, ApJ, 470, 551
- Esplugues, G. B., Cazaux, S., Meijerink, R., Spaans, M., & Caselli, P. 2016, Astronomy and Astrophysics, 591, A52
- Fayolle, E. C., Öberg, K. I., Cuppen, H. M., Visser, R., & Linnartz, H. 2011, A&A, 529, A74
- Garrod, R. T. 2013, ApJ, 765, 60
- Garrod, R. T., & Herbst, E. 2006, A&A, 457, 927
- Garrod, R. T., Widicus Weaver, S. L., & Herbst, E. 2008, ApJ, 682, 283
- Hasegawa, T. I., Herbst, E., & Leung, C. M. 1992, Astrophysical Journal Supplement Series (ISSN 0067-0049), 82, 167
- Herbst, E., Chang, Q., & Cuppen, H. M. 2005, Journal of Physics: Conference Series, 6, 18

- Herbst, E., & van Dishoeck, E. F. 2009, ARA&A, 47, 427
- Herranen, J., Lazarian, A., & Hoang, T. 2019, ApJ, 878, 0 Hoang, T. 2019, ApJ, 876, 13
- Hoang, T., Cho, J., & Lazarian, A. 2018, ApJ, 852, 129
- Hoang, T., Draine, B. T., & Lazarian, A. 2010, ApJ, 715, 1462
- Hoang, T., & Lazarian, A. 2008, MNRAS, 388, 117
- Hoang, T., & Lazarian, A. 2009, ApJ, 695, 1457
- Hoang, T., & Lazarian, A. 2016, ApJ, 831, 159
- Hoang, T., & Tram, L. N. 2019, arXiv:1902.06438, submitted to ApJ
- Hoang, T., Tram, L. N., Lee, H., & Ahn, S.-H. 2019, Nature Astronomy, 3, 766
- Hoang, T., & Tung, N. D. 2019, arXiv: 1906.11386, ApJ in press
- Hodyss, R., Johnson, P. V., Orzechowska, G. E., Goguen, J. D., & Kanik, I. 2008, Icarus, 194, 836
- Hollenbach, D. J., & Tielens, A. G. G. M. 1997, ARA&A, 35, 179
- Jimenez-Serra, I., Vasyunin, A. I., Caselli, P., et al. 2016, ApJL, 830, L6

Lazarian, A., Andersson, B.-G., & Hoang, T. 2015, in Polarimetry of stars and planetary systems, ed.
L. Kolokolova, J. Hough, & A.-C. Levasseur-Regourd ((New York: Cambridge Univ. Press)), 81

- Lazarian, A., & Hoang, T. 2007a, MNRAS, 378, 910
- Lazarian, A., & Hoang, T. 2007b, ApJ, 669, L77
- Mathis, J. S., Mezger, P. G., & Panagia, N. 1983, A&A, 128, 212
- Öberg, K. I., Fayolle, E. C., Cuppen, H. M., van Dishoeck, E. F., & Linnartz, H. 2009, A&A, 505, 183
- Pontoppidan, K. M., Boogert, A. C. A., Fraser, H. J., et al. 2008, ApJ, 678, 1005
- Purcell, E. M. 1979, ApJ, 231, 404
- Tielens, A. G. G. M. 2007, The Physics and Chemistry of Interstellar Medium (Cambridge University Press: San Diego, CA), 1–510
- Tielens, A. G. G. M. 2013, Reviews of Modern Physics, 85, 1021

- Tielens, A. G. G. M., & Hagen, W. 1982, A&A, 114, 245 van Dishoeck, E. F. 2017, arXiv:1710.05940, 3
- Watson, W. D., & Salpeter, E. E. 1972, ApJ, 174, 321
- Whittet, D. C. B., Bode, M. F., Longmore, A. J., Baines,
- D. W. T., & Evans, A. 1983, Nature, 303, 218
- Whittet, D. C. B., Hough, J. H., Lazarian, A., & Hoang, T.2008, ApJ, 674, 304