Reanalysis of the binary neutron star mergers GW170817 and GW190425 using numerical-relativity calibrated waveform models

Tatsuya Narikawa^{1,2},* Nami Uchikata^{3,2},† Kyohei Kawaguchi^{2,4},† Kenta Kiuchi^{4,5},§ Koutarou Kyutoku $^{1,6,7,5},\P$ Masaru Shibata $^{4,5},^{**}$ and Hideyuki Tagoshi 2†† 1 Department of Physics, Kyoto University, Kyoto 606-8502, Japan ²Institute for Cosmic Ray Research, The University of Tokyo, Chiba 277-8582, Japan ³ Graduate School of Science and Technology. Niigata University, Niigata 950-2181, Japan ⁴Max Planck Institute for Gravitational Physics (Albert Einstein Institute), Am Mühlenberg 1, Potsdam-Golm 14476, Germany ⁵ Center for Gravitational Physics, Yukawa Institute for Theoretical Physics, Kyoto University, Kyoto 606-8502, Japan ⁶ Theory Center, Institute of Particle and Nuclear Studies, KEK, Tsukuba 305-0801, Japan ⁷ Interdisciplinary Theoretical and Mathematical Science (iTHEMS) Research Group, RIKEN, Wako, Saitama 351-0198, Japan

(Dated: October 9, 2020)

We reanalyze gravitational waves from binary-neutron-star mergers GW170817 and GW190425 using a numerical-relativity (NR) calibrated waveform model, the TF2+_KyotoTidal model, which includes nonlinear tidal terms. For GW170817, by imposing a uniform prior on the binary tidal deformability $\tilde{\Lambda}$, the symmetric 90% credible interval of $\tilde{\Lambda}$ is estimated to be 481^{+436}_{-359} and 402^{+465}_{-279} for the case of $f_{\rm max}=1000$ and 2048 Hz, respectively, where $f_{\rm max}$ is the maximum frequency in the analysis. We also reanalyze the event with other waveform models: two post-Newtonian waveform models (TF2_PNTidal and TF2+_PNTidal), the TF2+_NRTidal model that is another NR calibrated waveform model, and its upgrade, the TF2+_NRTidalv2 model. While estimates of parameters other than $\tilde{\Lambda}$ are broadly consistent among various waveform models, our results indicate that estimates of $\tilde{\Lambda}$ depend on waveform models. However, the difference is smaller than the statistical error. For GW190425, we can only obtain little information on the binary tidal deformability. The systematic difference among the NR calibrated waveform models will become significant to measure $\tilde{\Lambda}$ as the number of detectors and events increase and sensitivities of detectors are improved.

I. INTRODUCTION

Binary-neutron-star (BNS) mergers are valuable laboratories for nuclear astrophysics. Matter effects influence the orbital evolution and gravitational radiation through the tidal interaction between the neutron stars (NSs) in the late inspiral phase. Additionally, the presence of material gives rise to electromagnetic emission primarily after the gravitational radiation. Because these signals depend on the properties of nuclear matter, their observations allow us to study nuclear-matter properties such as the equation of state (EOS) for NS matter.

GW170817 [1] and associated electromagnetic counterparts are used to derive various constraints on NS

properties and the underlying EOS. The existence of a blue component in the kilonova/macronova AT 2017gfo [2] might suggest that the merger remnant did not collapse promptly to a black hole. Thus, the maximum mass of the NS should not be as small as $\sim 2 M_{\odot}$ [3] and also the radii of high-mass NS may not be very small, e.g., the radius of the maximum-mass configuration is likely to be larger than 9.60 km [4] (but see also Ref. [5]). At the same time, the short gamma-ray burst GRB 170817A [6] and the absence of magnetar-powered emission in AT 2017gfo suggest that the remnant NS collapsed early in the postmerger phase (but see also Refs. [7–10]). Accordingly, a maximum mass of $\gtrsim 2.3 M_{\odot}$ is also unlikely [3, 11–14].

Tidal deformability extracted via cross-correlating gravitational-wave (GW) data of GW170817 with theoretical waveforms gives us more concrete information about the NS than electromagnetic counterparts. The LIGO-Virgo collaborations (LVC) initially put an upper limit on the binary tidal deformability $\tilde{\Lambda}$ of the binary as $\tilde{\Lambda} \lesssim 800$ with the prior on the dimensionless NS spin being chosen to be $|\chi| \leq 0.05$ [1]. This limit is later corrected to be $\tilde{\Lambda} \lesssim 900$ in Ref. [15], where the result of

^{*} narikawa@icrr.u-tokyo.ac.jp

[†] uchikata@icrr.u-tokyo.ac.jp

 $^{^{\}ddagger}$ kkawa@icrr.u-tokyo.ac.jp

[§] kenta.kiuchi@aei.mpg.de

 $[\]P$ kyutoku@tap.scphys.kyoto-u.ac.jp

^{**} mshibata@yukawa.kyoto-u.ac.jp

^{††} tagoshi@icrr.u-tokyo.ac.jp

updated analysis is also reported as, e.g., $\tilde{\Lambda}=300^{+420}_{-230}$ for a particular set of assumptions. The constraint can be further improved by assuming the EOS to be common for both NS [16, 17] (but see also Ref. [18]) as is also done in an independent analysis [19, 20]. These constraints are used to investigate the NS EOS [21–23] as well as those for quark and hybrid stars [24–26]. While it has been claimed based on a limited number of numerical-relativity (NR) simulations that $\tilde{\Lambda} \gtrsim 400$ is necessary to account for the ejecta mass of $\approx 0.05 M_{\odot}$ required to explain AT 2017gfo [27] (see Ref. [28] for an updated analyses stating the bound on the tidal deformability in $323 \leq \tilde{\Lambda} \leq 776$ and Ref. [29], stating the similar bound to be in $302 \leq \tilde{\Lambda} \leq 860$), later systematic investigations reveal that this argument is premature [5].

Recently, the discovery of the second BNS merger event, GW190425, was reported [30]. This binary system is massive and it is intrinsically difficult to measure the tidal effect. LVC have reported that GW190425 constrains $\tilde{\Lambda}$ to be below 650 for the low-spin prior ($|\chi| \leq 0.05$), after reweighting the posterior to derive approximately the result corresponding to a flat prior in $\tilde{\Lambda}$ [30]. While GW190425 does not carry novel information on the NS properties, multi-messenger constraints on the NS EOS have been studied [31, 32].

An accurate theoretical waveform template is crucial to extract accurately the tidal deformability of NSs from the observed GW data. For the early stage of the inspiral, the waveforms including the linear-order tidal effects derived by post-Newtonian (PN) calculation are useful [33, 34]. However, the PN expansion becomes invalid as the orbit becomes relativistic, and thus, the error of the waveform becomes large in the late stage [35–38]. Such errors would cause the systematic bias in the parameter estimation, and it would be in particular problematic for estimating the tidal deformability because the tidal effects on the waveform become most significant just before the merger [39, 40]. The effective-one-body (EOB) formalism can solve this problem by incorporating the higher-order PN correction by re-summation techniques and calibrating them to NR waveforms [39, 41–45]. Hence, employing waveform models with the higher-order PN correction calibrated to NR waveforms, such as the EOB formalism, is crucial for the data analysis.

Another approach to solve the problem is to adopt phenomenological models calibrated also to NR waveforms. Dietrich et al. have derived a gravitational waveform model, NRTidal, for BNSs based on high-precision NR simulations [46]. Improved reanalyses of GW170817 with more sophisticated waveform models calibrated to NR simulation of BNS merger have been performed employing such a model [15]. Indeed, it is pointed out that the value of the tidal deformability tends to be overestimated if the PN models are employed for the parameter estimation [1]. Recently, its upgrade, the NRTidalv2 model, which is calibrated to more precise NR waveforms, has been derived [47]. Kawaguchi et al. have also developed a model (hereafter the KyotoTidal model) for

frequency-domain gravitational waveforms of inspiraling BNSs [48]. In particular, this model is derived independently from the NRTidal model employing different NR waveforms. Since the NRTidal model is to date the only NR calibrated waveform model that is used for parameter estimation of GWs from BNS mergers, the analysis comparing these three NR calibrated waveform models would help us to understand the systematic differences in resulting constraints on tidal deformability.

In this paper, we reanalyze the data around GW170817 and GW190425 against a NR calibrated waveform model, the TF2+_KyotoTidal model and present constraints on the binary tidal deformability. We also reanalyze the events with other waveform models: two PN (TF2_PNTidal and TF2+_PNTidal), TF2+_NRTidal, and TF2+_NRTidalv2 models. Here, TF2 is the abbreviation of TaylorF2, which is the PN waveform model for a point-particle part [49, 50] and TF2+ [48] is a phenomenologically extended model of TF2.

The remainder of this paper is organized as follows. In Sec. II, we explain the methods for parameter estimation including waveform models used to reanalyze GW170817 and GW190425. In Sec. III, we present results of our analysis of GW170817 and a comparison of our analysis with the LVC analysis. In sec. IV, we present results of GW190425 and discuss constraints on NS EOS by combining information obtained from GW170817 and GW190425. Section V is devoted to a summary. In Appendix, we present an in-depth study of our results for GW170817 by separate analysis for the LIGO twin detectors to interpret the origin of the complex structure at the high- Λ region for the posterior probability density function (PDF) of Λ (see also Ref. [51]). Unless otherwise stated, we employ the units c = G = 1, where c and G are the speed of light and the gravitational constant, respectively.

II. PARAMETER ESTIMATION METHODS

A. Data and Bayesian inference

We use Bayesian inference to reanalyze GW170817 and GW190425 with various waveform models that incorporate tidal effects in a different manner. Our analysis follows the one performed in our recent work [51], and uses the public data by LVC¹. We calculate the posterior PDF, $p(\vec{\theta}|\vec{s}(t), H)$, for the binary parameters $\vec{\theta}$ for the gravitational waveform model, H, given the LIGO Hanford, LIGO Livingston, and Virgo data s(t) via

$$p(\vec{\theta}|\vec{s}(t), H) \propto p(\vec{\theta}|H)p(\vec{s}(t)|\vec{\theta}, H).$$
 (1)

https://www.gw-openscience.org/catalog/ GWTC-1-confident/single/GW170817/ for Hanford and Virgo for GW170817, https://dcc.ligo.org/LIGO-T1700406/public for Livingston for GW170817, and https://dcc.ligo.org/ LIGO-T1900685/public for GW190425

 $p(\vec{\theta}|H)$ is the prior for the binary parameters. The likelihood $p(\vec{s}(t)|\vec{\theta},H)$ is evaluated by assuming stationarity and Gaussianity for the detector noise using the noise power spectrum density derived with BayesLine². We compute PDFs by using stochastic sampling engine based on nested sampling [52, 53]. Specifically, we use the parameter estimation software, LALInference [54, 55], which is one of the software of LIGO Algorithm Library (LAL) software suite. We take the frequency range from 23 Hz for GW170817 and 19.4 Hz for GW190425 to $f_{\rm max}$. Here, the maximum frequency $f_{\rm max}$ is chosen from two

values, 1000 Hz or $\min[f_{\rm ISCO}, f_s/2]$, where $f_{\rm ISCO}$ is twice the orbital frequency at the innermost stable circular orbit of a Schwarzschild black hole with total mass of the binary, and f_s is the sampling rate of data. We set $f_s=4096$ Hz. The former choice is made because the TF2+_KyotoTidal model is calibrated in the frequency range of 10–1000 Hz. The latter choice corresponds to the assumption that the inspiral stage is terminated at the smaller of $f_{\rm ISCO}$ and $f_s/2$. In this work, we represent the latter choice by $f_{\rm max}=2048$ Hz for simplicity.

Model name	Point-particle part		Tidal part	
	Amplitude	Phase	Amplitude	Phase
TF2_PNTidal	3PN	3.5PN	5+1PN	5+2.5PN
TF2+_PNTidal	6PN	6PN	5+1PN	5 + 2.5 PN
TF2+_KyotoTidal	6PN	6PN	Polynomial	Nonlinear
TF2+_NRTidal	6PN	6PN	-	Padé approximation
TF2+_NRTidalv2	6PN	6PN	Padé approximation	Padé approximation

TABLE I. Waveform models used to reanalyze GW170817 and GW190425. Our reference model, the TF2+_KyotoTidal model incorporates TF2+, as the point-particle and spin parts, and NR calibrated tidal effects. The TF2 approximant employs the 3.5PN- and 3PN-order formulas for the phase and amplitude, respectively as the point-particle part, and treats aligned spins and incorporates 3.5PN-order formula in spin-orbit interactions, 2PN-order formula in spin-spin, and self-spin interactions. TF2+ is the TF2 approximant supplemented with phenomenological higher-order PN terms calibrated to SE0BNRv2 for the point-particle part. The TF2+_NRTidal model is another model whose tidal effects are calibrated to NR. The TF2+_NRTidalv2 model is the upgrade of the TF2+_NRTidal model. The TF2-_PNTidal and TF2+_PNTidal models employ the PN tidal-part phase formula.

B. Waveform models for inspiraling BNSs

We use various analytic frequency-domain waveform models for the inspiral phase, all of which are constructed based on the PN formulas. The features of each waveform model are summarized in Table I. The Fourier transform of the gravitational waveform can be written as

$$\tilde{h}(f) = A(f)e^{i\Psi(f)}, \qquad (2)$$

where the amplitude A(f) and the phase $\Psi(f)$ can be decomposed into the point-particle evolution, the spin effects, and the tidal effects as

$$A(f) = A_{\rm point-particle}(f) + A_{\rm spin}(f) + A_{\rm tidal}(f), \ (3)$$

and

$$\Psi(f) = \Psi_{\rm point-particle}(f) + \Psi_{\rm spin}(f) + \Psi_{\rm tidal}(f). \eqno(4)$$

We use TF2 [49, 50] and phenomenologically extended model of TF2, called TF2+ (see Ref. [48] and below) as BBH baseline, which consists of point-particle and spin parts. Here, the 3.5PN-order formula for the phase and

3PN-order formula for the amplitude are employed as the point-paticle part of TF2 [56]. For TF2+, both the phase and amplitude of the point-particle part are extended to the 6PN-order by fitting the SEOBNRv2 model [57, 58].

All waveform models used in our parameter estimation analyses assume that the spins of component stars are aligned with the orbital angular momentum, and incorporate 3.5PN-order formula in couplings between the orbital angular momentum and the component spins [59], 2PN-order formula in point-mass spin-spin, and self-spin interactions [60, 61].

During the BNS inspiral, at the leading order, the induced quadrupole moment tensor Q_{ij} is proportional to the external tidal field tensor \mathcal{E}_{ij} as $Q_{ij} = -\lambda \mathcal{E}_{ij}$. The information about the NS EOS can be quantified by the tidal deformability parameter λ [33, 62]. The leading order tidal contribution to the GW phase evolution (relative 5PN-order) is governed by the symmetric contribution of NS tidal deformation, characterized by the binary tidal deformability [33]

$$\tilde{\Lambda} = \frac{16}{13} \frac{(m_1 + 12m_2)m_1^4 \Lambda_1 + (m_2 + 12m_1)m_2^4 \Lambda_2}{(m_1 + m_2)^5}, (5)$$

which is a mass-weighted linear combination of the tidal deformability of the both components, where $m_{1,2}$ is the component mass and $\Lambda_{1,2}$ is the dimensionless tidal de-

https://dcc.ligo.org/LIGO-P1900011/public

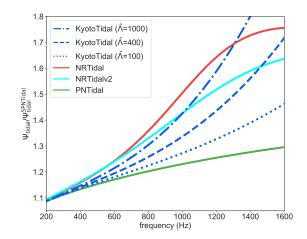


FIG. 1. Tidal phase in the frequency domain normalized by the leading, Newtonian (relative 5PN-order) tidal phase formula. Here, we use $(m_1, m_2) = (1.35 M_{\odot}, 1.35 M_{\odot})$. We show $\tilde{\Lambda} = 1000$ (dot-dashed, blue), 400 (dashed, blue), and 100 (dotted, blue) for the KyotoTidal model. The NRTidal model (solid, red), the NRTidalv2 model (solid, cyan), and the 5+2.5PN-order tidal-part phase formula, PNTidal (solid, green), are also presented, which are independent of $\tilde{\Lambda}$ when normalized by the leading tidal phase.

formability parameter of each star $\Lambda_{1,2} = \lambda_{1,2}/m_{1,2}^5$. The antisymmetric contribution $\delta\tilde{\Lambda}$ terms introduced in Refs. [35, 38] are always subdominant on the tidal effects to the GW phase and the symmetric contribution $\tilde{\Lambda}$ terms dominate [35, 38]. In this paper, we ignore the $\delta\tilde{\Lambda}$ contribution.

The TF2_PNTidal and TF2+_PNTidal models denote the waveform models employing TF2 and TF2+ as the BBH baseline, respectively. Both the TF2_PNTidal and the TF2+_PNTidal models employ the 2.5PN-order (relative 5+2.5PN-order) tidal-part phase formula [39]

$$\begin{split} &\Psi_{\text{tidal}}^{\text{PNTidal}} = \frac{3}{128\eta} \left[-\frac{39}{2} \tilde{\Lambda} \ x^{5/2} \right. \\ &\times \left(1 + \frac{3115}{1248} x - \pi x^{3/2} + \frac{28024205}{3302208} x^2 - \frac{4283}{1092} \pi x^{5/2} \right) \right], \end{split} \tag{6}$$

where $x=[\pi M_{\rm tot}(1+z)f]^{2/3}$ is the dimensionless PN parameter, $M_{\rm tot}=m_1+m_2$ is the total mass, $\eta=m_1m_2/(m_1+m_2)^2$ is the symmetric mass ratio, and z is the source redshift. The tidal-part amplitude for both TF2_PNTidal and TF2+_PNTidal models employ the 5+1PN-order amplitude formula given by [39]

$$A_{\rm tidal}^{\rm PNTidal} = \sqrt{\frac{5\pi\eta}{24}} \frac{M_{\rm tot}^2 (1+z)^2}{d_L} \tilde{\Lambda} x^{-7/4} \times \left(-\frac{27}{16} x^5 - \frac{449}{64} x^6\right), \tag{7}$$

where d_L is the luminosity distance to the source.

The TF2+_KyotoTidal model is a NR calibrated waveform model for the inspiral phase of BNS mergers [48, 63]. The TF2+_KyotoTidal model employs TF2+ as the BBH baseline and extends the 2.5PN-order (relative 5+2.5PN-order) tidal-part phase formula [39] by multiplying $\tilde{\Lambda}$ by a nonlinear correction to model the tidal part of the GW phase. The functional forms of the tidal-part phase is

$$\begin{split} &\Psi_{\text{tidal}}^{\text{KyotoTidal}} = \frac{3}{128\eta} \left[-\frac{39}{2} \tilde{\Lambda} \left(1 + a \tilde{\Lambda}^{2/3} x^p \right) \right] x^{5/2} \\ &\times \left(1 + \frac{3115}{1248} x - \pi x^{3/2} + \frac{28024205}{3302208} x^2 - \frac{4283}{1092} \pi x^{5/2} \right), \end{split} \tag{8}$$

where a=12.55 and p=4.240. The tidal-part amplitude is extended by adding the higher-order PN tidal effects to Eq. (7) as

$$A_{\text{tidal}}^{\text{KyotoTidal}} = \sqrt{\frac{5\pi\eta}{24}} \frac{M_{\text{tot}}^2 (1+z)^2}{d_L} \tilde{\Lambda} x^{-7/4} \times \left(-\frac{27}{16} x^5 - \frac{449}{64} x^6 - b x^r\right), \qquad (9)$$

where b=4251 and r=7.890. In the KyotoTidal model, the hybrid waveforms constructed from high-precision NR waveforms and the SEOBNRv2T waveforms [45, 57, 58, 64, 65] are used for model calibration in the frequency range of 10–1000 Hz. The phase difference between the TF2+_KyotoTidal model and the hybrid waveforms is smaller than 0.1 rad up to 1000 Hz for $300 \lesssim \tilde{\Lambda} \lesssim 1900$ and for the mass ratio $q=m_2/m_1 \leq 1$ between 0.73 and 1 [48]. In Ref. [48], it is shown that the mismatch between the TF2+_KyotoTidal model and the hybrid waveforms is always smaller than 1.1×10^{-5} in the frequency range of 10–1000 Hz.

The NRTidal model is another approach to describe tidal effects calibrated to NR waveforms [46]. The TF2+_NRTidal model employs TF2+ as the BBH baseline. For the tidal effects, this model extends the linear-order effects by effectively adding the higher-order PN terms of the tidal contribution to the GW phase. As shown in Ref. [46], the expression of the tidal phase is given by the form of a rational function:

$$\Psi_{\text{tidal}}^{\text{NRTidal}} = \frac{3}{128\eta} \left[-\frac{39}{2} \tilde{\Lambda} x^{5/2} \right] \times \frac{1 + \tilde{n}_{1}x + \tilde{n}_{3/2}x^{3/2} + \tilde{n}_{2}x^{2} + \tilde{n}_{5/2}x^{5/2}}{1 + \tilde{d}_{1}x + \tilde{d}_{3/2}x^{3/2}} ,$$
(10)

where $\tilde{d}_1 = \tilde{n}_1 - 3115/1248$, the other parameters are $(\tilde{n}_1, \ \tilde{n}_{3/2}, \ \tilde{n}_2, \ \tilde{n}_{5/2}) = (-17.428, \ 31.867, \ -26.414, \ 62.362)$ and $\tilde{d}_{3/2} = 36.089$. We do not consider the tidal-part amplitude for this model following the original form [46].

The TF2+_NRTidalv2 model is an upgrade of the TF2+_NRTidal model [47]. Specifically, they derive a new

expression for the tidal phase which is calibrated to more accurate NR waveforms as

$$\Psi_{\text{tidal}}^{\text{NRTidalv2}} = \frac{3}{128\eta} \left[-\frac{39}{2} \tilde{\Lambda} x^{5/2} \right] \times \frac{1 + \tilde{n}_{1}' x + \tilde{n}_{3/2}' x^{3/2} + \tilde{n}_{2}' x^{2} + \tilde{n}_{5/2}' x^{5/2} + \tilde{n}_{3}' x^{3}}{1 + \tilde{d}_{1}' x + \tilde{d}_{3/2}' x^{3/2} + \tilde{d}_{2}' x^{2}} \right], \tag{11}$$

with $\tilde{n}'_1=\tilde{c}'_1+\tilde{d}'_1,\,\tilde{n}'_{3/2}=(\tilde{c}'_1\tilde{c}'_{3/2}-\tilde{c}'_{5/2}-\tilde{c}'_{3/2}\tilde{d}'_1+\tilde{n}'_{5/2})/\tilde{c}'_1,\,$ $\tilde{n}'_2=\tilde{c}'_2+\tilde{c}'_1\tilde{d}'_1+\tilde{d}'_2,\,\tilde{d}'_{3/2}=-(\tilde{c}'_{5/2}+\tilde{c}'_{3/2}\tilde{d}'_1-\tilde{n}'_{5/2})/\tilde{c}'_1,\,$ where the known coefficients are $\tilde{c}'_1=3115/1248,\,\tilde{c}'_{3/2}=-\pi,\,\,\tilde{c}'_2=28024205/3302208,\,\,\tilde{c}'_{5/2}=-4283\pi/1092,\,$ and the fitting coefficients are $\tilde{n}'_{5/2}=90.550822,\,\,\tilde{n}'_3=-60.253578,\,\,\tilde{d}'_1=-15.111208,\,\,\tilde{d}'_2=8.0641096.\,\,$ They also introduce the tidal amplitude,

$$\begin{split} A_{\rm tidal}^{\rm NRTidalv2} &= \sqrt{\frac{5\pi\eta}{24}} \frac{M_{\rm tot}^2 (1+z)^2}{d_L} \tilde{\Lambda} x^{-7/4} \\ &\times \left(-\frac{27}{16} x^5\right) \frac{1 + \frac{449}{108} x + \frac{22672}{9} x^{2.89}}{1 + d x^4}, \, (12) \end{split}$$

where d = 13477.8. Although the new phase model, NRTidalv2, introduced in Ref. [47] includes higher order spin-squared and spin-cubed terms with their associated spin-induced moments, we do not add them in this work.

In Fig. 1, we show differences in the phase evolution of tidal part among the KyotoTidal, NRTidal, NRTidalv2, and PNTidal models. A difference in the treatment of the tidal effects makes different Λ -dependence. The tidal phase normalized by the leading (relative 5PN-order) tidal phase formula for the KyotoTidal model depends on the binary tidal deformability $\tilde{\Lambda}$ due to the nonlinear correction. Since the NRTidal, NRTidalv2, and PNTidal models employ the linear-order effects of the tidal deformability, they are independent of $\hat{\Lambda}$ when normalized by the leading tidal effect. Figure 1 shows good agreement between the TF2+_KyotoTidal model and the TF2+_NRTidalv2 model for $\Lambda \simeq 1000$ below 1000 Hz as suggested in Ref. [47]. The NRTidal model gives the largest phase shift, the second is the NRTidalv2 model, the third is the KyotoTidal model, and the PNTidal model gives the smallest, for $\tilde{\Lambda} \leq 1000$, up to ~ 1000 Hz. The TF2+_KyotoTidal model is calibrated only up to 1000 Hz and overestimates tidal effects at frequencies above 1000 Hz. The KyotoTidal model gives the largest phase shift at frequency above 1200 Hz for $\Lambda = 1000$, and larger phase shift than the one for the NRTidalv2 model at frequency above about 1000 and 1400 Hz for $\Lambda = 1000$ and 400, respectively.

C. Source parameters

The source parameters and their prior probability distributions are chosen to follow those adopted in our recent work [51], and we mention specific choices made in this work.

For GW170817, we fix the sky location to the position of AT 2017gfo, which is an electromagnetic counterpart of GW170817 [66], and estimates of the remaining source parameters. Specifically, we estimate the luminosity distance to the source d_L , the binary inclination $\theta_{\rm JN}$, which is the angle between the total angular momentum and the line of sight, the polarization angle ψ , the coalescence time t_c , the phase at the coalescence time ϕ_c , component masses $m_{1,2}$, where we assume $m_1 \geq m_2$, the orbit-aligned dimensionless spin components of the stars $\chi_{1,2}$ where $\chi_{1,2} = cS_{1,2}/(Gm_{1,2}^2)$ is the orbit-aligned dimensionless spin components of the stars with $S_{1,2}$ are the magnitudes of the spin angular momenta of the components, and the binary tidal deformability $\tilde{\Lambda}$.

For GW170817, we assume a uniform distribution as the detector-frame component mass prior $m_{1,2} \sim$ $U[0.83, 7.7]M_{\odot}$ with an additional constraint on the detector-frame chirp mass $\mathcal{M}^{\text{det}} := \mathcal{M}(1+z) \sim$ $U[1.184, 2.168]M_{\odot}$, where the chirp mass is the best estimated mass parameter defined by $\mathcal{M} = (m_1 m_2)^{3/5} (m_1 +$ $m_2)^{-1/5}$. The prior range for \mathcal{M}^{det} is the same as that used for LVC analysis [15]. The impact of wider prior range for $\mathcal{M}^{\mathrm{det}}$ on parameter estimation is negligible. We assume a uniform prior on the spin magnitudes and we enforce $\chi_{1,2} \sim U[-0.05, 0.05]$. This prior range of spin is consistent with the observed population of known BNSs that will merge within the Hubble time [67, 68], and is referred to as the low-spin prior for the LVC analysis [15]. We assume a uniform prior on the binary tidal deformability, with $\Lambda \sim U[0, 3000]$.

For GW190425, we also estimate the sky location of the source with an isotropic prior. We assume the detector-frame component mass prior $m_{1,2} \sim U[1.0,\ 5.0] M_{\odot}$ and the spin and the binary tidal deformability priors are the same as the ones for GW170817.

III. RESULTS OF GW170817

A. Source properties other than the tidal deformability

In this subsection, we show validity of our analysis as a sanity check by comparison with the LVC results. Figure 2 shows the marginalized posterior PDFs of parameters other than the tidal deformability for various waveform models for $f_{\text{max}} = 1000$ Hz. Table II presents the 90% credible intervals of the luminosity distance d_L , the binary inclination θ_{JN} , mass parameters (the component masses $m_{1,2}$, the detector-frame chirp mass \mathcal{M}^{det} , the source-frame chirp mass \mathcal{M} , the total mass M_{tot} , and the mass ratio q), and the effective spin parameter $\chi_{\text{eff}} = (m_1 \chi_1 + m_2 \chi_2)/M_{\text{tot}}$, which is the most measurable combination of spin components, estimated using various waveform models [69, 70]. The source-frame chirp mass is derived by assuming a value of the Hubble con-

stant $H_0 = 69 \text{ km s}^{-1} \text{ Mpc}^{-1}$ (a default value in LAL adopted from Planck 2013 results [71]).

For comparison of our analysis with the results of the previous LVC analysis [15, 72], we also analyze GW170817 by using the restricted TF2 approximant as the waveform model with 5+1PN-order tidal-part phase formula. This model has the BBH baseline whose amplitude is constructed only from the Newtonian-order point-particle evolution [49, 50, 59–61] and is implemented in LALINFERENCE. We checked that estimates of parameters other than the tidal deformability we obtained by using the restricted TF2 model are broadly consistent with the LVC results presented in Refs. [15, 72].

The estimates of parameters other than the tidal de-

formability presented in Fig. 2 and Table II show the absence of significant systematic difference associated with a difference among waveform models for both BBH baseline and tidal parts. The posterior PDFs of these parameters for $f_{\rm max}=2048$ Hz agree approximately with the ones for $f_{\rm max}=1000$ Hz as illustrated for the TF2_PNTidal model in Fig. 2. This is due to the fact that the parameters other than the tidal deformability are mainly measured from information at low frequency region [39] and terms up to 3.5PN-order of the point-particle part for the phase are the same among different waveforms. On the other hand, the tidal deformability is measured primarily from information at high frequency region as discussed in the next section³.

	TF2_PNTidal	TF2+_PNTidal	TF2+_KyotoTidal	TF2+_NRTidal	TF2+_NRTidalv2
Luminosity distance d_L [Mpc]	$40.0^{+7.3}_{-14.4}$	$39.8^{+7.5}_{-14.7}$	$39.9^{+7.3}_{-14.6}$	$39.9^{+7.4}_{-14.5}$	$39.6^{+7.7}_{-14.6}$
Binary inclination $\theta_{\rm JN}$ [degree]	147^{+24}_{-32}	146^{+24}_{-27}	147^{+24}_{-28}	147^{+24}_{-27}	146^{+25}_{-27}
Detector-frame chirp mass \mathcal{M}^{det} $[M_{\odot}]$	$1.1975^{+0.0001}_{-0.0001}$	$1.1975^{+0.0001}_{-0.0001}$	$1.1975^{+0.0001}_{-0.0001}$	$1.1975^{+0.0001}_{-0.0001}$	$1.1975^{+0.0001}_{-0.0001}$
Source-frame chirp mass $\mathcal{M}\left[M_{\odot}\right]$	$1.187^{+0.004}_{-0.002}$	$1.187^{+0.004}_{-0.002}$	$1.187^{+0.004}_{-0.002}$	$1.187^{+0.004}_{-0.002}$	$1.187^{+0.004}_{-0.002}$
Primary mass $m_1 [M_{\odot}]$	(1.36, 1.59)	(1.36, 1.58)	(1.36, 1.58)	(1.36, 1.59)	(1.36, 1.58)
Secondary mass m_2 $[M_{\odot}]$	(1.18, 1.37)	(1.18, 1.37)	(1.18, 1.37)	(1.18, 1.37)	(1.18, 1.37)
Total mass $M_{\text{tot}} := m_1 + m_2 [M_{\odot}]$	$2.74^{+0.04}_{-0.01}$	$2.74^{+0.04}_{-0.01}$	$2.74^{+0.04}_{-0.01}$	$2.74^{+0.04}_{-0.01}$	$2.74^{+0.04}_{-0.01}$
Mass ratio $q := m_2/m_1$	(0.74, 1.00)	(0.74, 1.00)	(0.75, 1.00)	(0.75, 1.00)	(0.75, 1)
Effective spin $\chi_{\rm eff}$	$0.002^{+0.015}_{-0.009}$	$0.003^{+0.015}_{-0.009}$	$0.003^{+0.014}_{-0.008}$	$0.002^{+0.015}_{-0.008}$	$0.003^{+0.014}_{-0.008}$

TABLE II. 90% credible interval of the luminosity distance d_L , the binary inclination $\theta_{\rm JN}$, mass parameters, and the effective spin parameter $\chi_{\rm eff}$ for GW170817 estimated using various waveform models. We show 10%–100% regions of the mass ratio with the upper limit q=1 imposed by definition, and those of m_1 and m_2 are given accordingly. We give symmetric 90% credible intervals, i.e., 5%–95%, for the other parameters with the median as a representative value.

Model		$f_{\text{max}} = 1000 \text{ Hz}$		$f_{\text{max}} = 2048 \text{ Hz}$
	Symmetric	HPD	Symmetric	HPD
TF2_PNTidal	548^{+500}_{-415}	548^{+433}_{-463}	376^{+584}_{-284}	376^{+442}_{-353}
TF2+_PNTidal	569^{+496}_{-431}	569^{+441}_{-470}	428^{+540}_{-280}	428^{+414}_{-353}
TF2+_KyotoTidal	481^{+436}_{-359}	481^{+379}_{-402}	402^{+465}_{-279}	402^{+419}_{-316}
TF2+_NRTidal	403^{+378}_{-299}	403^{+328}_{-337}	267^{+491}_{-180}	267^{+409}_{-228}
TF2+_NRTidalv2	445^{+412}_{-330}	445^{+357}_{-370}	312^{+498}_{-208}	312^{+407}_{-263}

TABLE III. 90% credible interval of the binary tidal deformability, $\tilde{\Lambda}$, for GW170817 for various waveform models. We report both the symmetric 90% credible interval (Symmetric) and the 90% highest-posterior-density (HPD) intervals, for both $f_{\text{max}} = 1000 \text{ Hz}$ (left side) and 2048 Hz (right side), where the median is shown as a representative value.

³ We note that the spin-induced quadrupole moments can affect largely estimates of the component spins and mass ratio for large NSs' spins, and combination of the effects of the spin-induced quadrupole moments and the tidal deformability is important to

investigate NS EOS as shown in Ref. [73].

B. Posterior of binary tidal deformability

Before presenting our results obtained with various waveform models, we first compare our results obtained by using the restricted TF2 model that incorporates the 5+1PN-order tidal-part phase with those from the LVC analysis [15] as a sanity check. The restricted TF2 model version used by LVC analysis includes no amplitude corrections and has a uniform prior on the component tidal

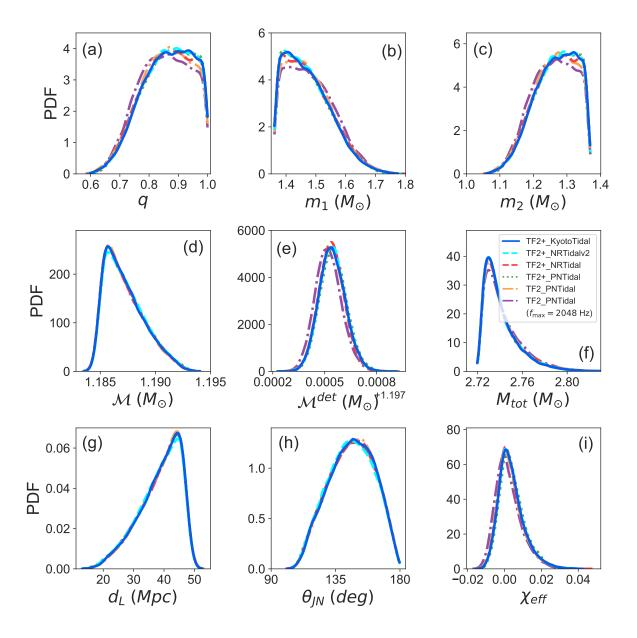


FIG. 2. Marginalized posterior PDFs of various parameters for GW170817 derived by various waveform models. The blue, cyan, red, green, and orange curves correspond to the TF2+KyotoTidal, TF2+NRTidalv2, TF2+NRTidal, TF2+PNTidal, and TF2-PNTidal models, respectively. The top-left, top-middle, top-right, middle-left, center, middle-right, bottom-middle, and bottom-right panels show (a) the mass ratio q, (b) the primary mass m_1 , (c) the secondary mass m_2 , (d) the source-frame chirp mass \mathcal{M} , (e) the detector-frame chirp mass \mathcal{M}^{det} , (f) the total mass M_{tot} , (g) the luminosity distance to the source d_L , (h) the inclination angle θ_{JN} , and (i) the effective spin parameter χ_{eff} , respectively. Here, we show the distribution for $f_{\text{max}} = 1000$ Hz, except for the TF2-PNTidal model, for which the intervals for both $f_{\text{max}} = 1000$ and 2048 Hz are given.

deformability, with $\Lambda_{1,2} \sim U[0, 5000]$. While our result of 90% credible symmetric and highest posterior density (HPD) intervals on $\tilde{\Lambda}$ are 347^{+564}_{-243} and 347^{+453}_{-295} , respectively, for restricted TF2 with 5+1PN-order tidal-part phase, low-spin prior ($|\chi_{1,2}| \leq 0.05$), and $f_{\rm max} = 2048$ Hz, the LVC report $\tilde{\Lambda} = 340^{+580}_{-240}$ and 340^{+490}_{-290} , respectively, in [15]. Here, uniform priors in Λ_1 and Λ_2 are adopted in both analyses, and the posterior of $\tilde{\Lambda}$ is

divided by its prior determined by those of other parameters following [15] to derive approximate results for the case of a uniform prior on $\tilde{\Lambda}$. The closeness of the inferred credible ranges indicates that our analysis successfully reproduces the results derived by the LVC. If we assume a uniform prior on $\tilde{\Lambda}$ from the beginning, 90% credible symmetric and HPD intervals on $\tilde{\Lambda}$ are 316^{+504}_{-224} and 316^{+367}_{-291} , respectively, for restricted TF2 with 5+1PN-order tidal-

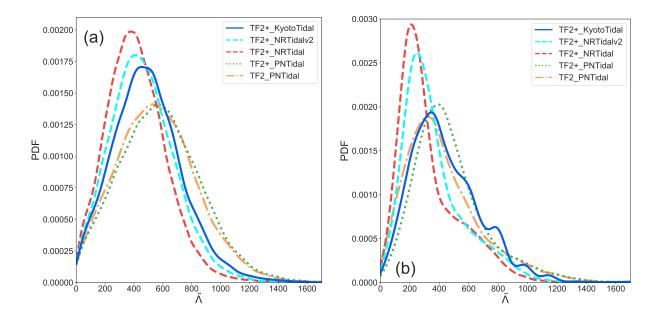


FIG. 3. Marginalized posterior PDFs of binary tidal deformability, $\tilde{\Lambda}$, for GW170817, estimated by various waveform models, for (a) $f_{\rm max} = 1000$ Hz and (b) 2048 Hz. The blue, cyan, red, green, and orange curves correspond to the TF2+_KyotoTidal, TF2+_NRTidalv2, TF2+_NRTidal, TF2+_PNTidal, and TF2_PNTidal models, respectively. The corresponding 90% credible intervals are presented in Table III.

part phase.

Figure 3 shows the marginalized posterior PDFs for the binary tidal deformability $\tilde{\Lambda}$ for various waveform models with both (a) $f_{\rm max}=1000$ Hz and (b) 2048 Hz. The corresponding 90% credible intervals are presented in Table III. We caution that the TF2+_KyotoTidal model is calibrated only up to 1000 Hz and can overestimate tidal effects at frequencies above 1000 Hz. Thus, the results for $f_{\rm max}=2048$ Hz should be regarded as only a reference.

For $f_{\text{max}} = 1000 \text{ Hz}$ [see Fig. 3 (a)], the peak values of $\tilde{\Lambda}$ are located between 400 and 500 and the 90% credible intervals do not extend to \gtrsim 900 for NR calibrated waveform models: the TF2+_KyotoTidal, TF2+_NRTidalv2, and TF2+_NRTidal models. Our results show that the posterior of binary tidal deformability for GW170817 depends on waveform models. The TF2+_KyotoTidal, TF2+_NRTidal, TF2+_NRTidalv2, and TF2+_PNTidal models are constructed from the same BBH baseline, TF2+, but with different tidal descriptions. Therefore, a difference of estimates among these waveform models reflects directly their different tidal description. The TF2+_NRTidal model gives the smallest median value on $\hat{\Lambda}$ of 403, the second is the TF2+_NRTidalv2 model of 445, the third is the TF2+_KyotoTidal model of 481, and the TF2+_PNTidal model gives the largest one of 569. This order is derived from the order of the phase shift of different waveform models for a given value of $\Lambda = 400$, up to about 1400 Hz as shown in Fig. 1. The tendency to give smaller estimated values for NR calibrated waveform

models than for PN waveform models are consistent with previous results derived in Ref. [74] (see also Ref. [75] for the detailed study of systematic biases associated with spin effects). The TF2+_PNTidal and TF2_PNTidal models are constructed from the same tidal part and the different point-particle part. A difference in the posterior PDFs of estimated $\tilde{\Lambda}$ between these models is very small for $f_{\rm max}=1000$ Hz. This result shows that the higher-order point-particle terms do not significantly affect the estimate of the binary tidal deformability of GW170817 for $f_{\rm max}=1000$ Hz. (See Ref. [76] for systematic study on the binary tidal deformability by injection of signals with incomplete baselines)

For $f_{\text{max}} = 2048$ Hz [see Fig. 3 (b)], the peak values of $\hat{\Lambda}$ are located between 250 and 400 and the 90% credible intervals do not extend to $\gtrsim 850$ for NR calibrated waveform models. The widths of symmetric 90% credible intervals for $f_{\rm max}=2048$ Hz are narrower than those for $f_{\rm max}=1000$ Hz, by about 7% for the TF2+_KyotoTidal model, 4% for the TF2+_NRTidal model, 5% for the TF2+_NRTidalv2 model, 13% for the TF2+_PNTidal model, and about 5% for the TF2_PNTidal model, as shown in Table III. This decrease in the width of the interval is consistent with the fact that higher-frequency data are more informative to measure Λ [39]. The peak values of the posterior PDFs of $\tilde{\Lambda}$ tend to decrease as $f_{\rm max}$ increases for all waveform models as shown in Fig. 3. The order of peak values of Λ for the different waveform models that incorporate the same BBH baseline, TF2+, is not affected by varying f_{max}

as shown in Fig. 3. This is explained by the same reason as that for $f_{\rm max}=1000$ Hz. We note that 1400 Hz approximately corresponds to $f_{\rm ISCO}$ for estimated mass range. The TF2_PNTidal model gives a slightly smaller peak value than the TF2+_KyotoTidal model. This cannot be explained only by the feature of the tidal part as shown in Fig. 1. This might be due to the effects of the higher-order point-particle terms or the fact that the data at frequencies above 1000 Hz are dominated by the detector's noise. The difference in the posterior PDFs of estimated $\tilde{\Lambda}$ between the TF2+_PNTidal and TF2_PNTidal models for $f_{\rm max}=2048$ Hz is larger than that for $f_{\rm max}=1000$ Hz (see Fig. 3 and Table III). This is due to the effects of higher-order point-particle terms as discussed in Refs. [36, 76].

IV. RESULTS OF GW190425 AND NS EOS

We reanalyze data of the second BNS merger event, GW190425, using three waveform models; TF2+_KyotoTidal, TF2+_NRTidalv2, and TF2+_PNTidal models. We present marginalized posterior PDFs for source parameters of GW190425

in Fig. 4 and corresponding 90% credible interval in Table IV. The estimates of parameters other than $\tilde{\Lambda}$ presented in Fig. 4 and Table IV are broadly consistent with the LVC results presented in Ref. [30] and show the absence of significant systematic difference among different waveform models. The posterior PDFs of these parameters for $f_{\rm max}=2048$ Hz agree approximately with the ones for $f_{\rm max}=1000$ Hz as illustrated for the TF2+_PNTidal model in Fig. 4.

Figure 5 shows marginalized posterior PDFs of $\hat{\Lambda}$ for GW190425 with three waveform models. While this figure indicates that there is a small difference between PN and NR calibrated models, only a tiny difference is found between two NR calibrated models. The posterior PDF of $\hat{\Lambda}$ has a large value around $\hat{\Lambda} = 0$ and this fact implies that no significant tidal effect is detected as found in Ref. [30]. HPD upper limit on the binary tidal deformability is $\tilde{\Lambda} < 610$ for the TF2+_KyotoTidal model for $f_{\text{max}} = 1000 \text{ Hz}$. The posterior PDF of $\tilde{\Lambda}$ for the TF2+_KyotoTidal model with $f_{\rm max}=2048~{\rm Hz}$ is bimodal. Investigation of the secondary peak's origin remains as a future work, but it may result from the nonlinear tidal terms $\propto x^p$ of this model, which increase rapidly at $\gtrsim 1000$ Hz for which the calibration by the hybrid waveforms is not performed.

	TF2+_PNTidal	TF2+_KyotoTidal	TF2+_NRTidalv2
Luminosity distance d_L [Mpc]	159^{+67}_{-74}	159^{+67}_{-73}	158^{+67}_{-73}
Detector-frame chirp mass $\mathcal{M}^{\mathrm{det}}$ $[M_{\odot}]$	$1.4867^{+0.0003}_{-0.0003}$	$1.4867^{+0.0003}_{-0.0003}$	$1.4867^{+0.0003}_{-0.0003}$
Source-frame chirp mass $\mathcal{M}[M_{\odot}]$	$1.44^{+0.02}_{-0.02}$	$1.44^{+0.02}_{-0.02}$	$1.44^{+0.02}_{-0.02}$
Primary mass m_1 $[M_{\odot}]$	(1.62, 1.90)	(1.61, 1.90)	(1.61, 1.90)
Secondary mass $m_2 M_{\odot}$	(1.44, 1.69)	(1.44, 1.69)	(1.44, 1.69)
Total mass $M_{\text{tot}} := m_1 + m_2 [M_{\odot}]$	$3.3^{+0.1}_{-0.1}$	$3.3^{+0.1}_{-0.1}$	$3.3^{+0.1}_{-0.1}$
Mass ratio $q := m_2/m_1$	(0.8, 1.0)	(0.8, 1.0)	(0.8, 1.0)
Effective spin $\chi_{\rm eff}$	$0.010^{+0.015}_{-0.012}$	$0.009^{+0.015}_{-0.012}$	$0.009^{+0.015}_{-0.012}$
Binary tidal deformability $\tilde{\Lambda}$	≤ 700	≤ 610	≤ 546

TABLE IV. Source properties for GW190425 using TF2+_PNTidal, TF2+_KyotoTidal, and TF2+_NRTidalv2 models for $f_{\text{max}} = 1000 \text{ Hz}$ for the low-spin prior ($|\chi_{1,2}| \le 0.05$). For $\tilde{\Lambda}$, we show HPD upper limits.

In order to discuss constraints on NS EOS by combining information obtained from GW170817 and GW190425, we plot prediction of various NS EOS on posterior of the binary tidal deformability and binary's chirp radius, which is a conveniently scaled dimensionful radius-like parameter [38]. Figure 6 shows 50% and 90% credible regions in (a) the $\tilde{\Lambda}$ - \mathcal{M} plane and (b) the \mathcal{M} - \mathcal{R} plane, for GW170817 and GW190425, where $\mathcal{R}=2\mathcal{M}\tilde{\Lambda}^{1/5}$ is the binary's chirp radius. Five colored curves are posteriors predicted by various NS EOS models; MS1 [77], H4 [78], MPA1 [79], APR4 [80], and WFF1 [81]. For these plots, we use the masses uniformly distributed in the mass ratio range $0.7 \leq q \leq 1$, which include the 90% credible regions of mass poste-

riors for GW170817 and GW190425. Our results using TF2+_KyotoTidal model show that the allowed chirp radius range is 10 km $\lesssim \mathcal{R} \lesssim$ 14 km for the chirp mass $\mathcal{M} \simeq 1.2~M_{\odot}$. In particular, the MS1 and H4 models lie outside the 90% credible region for GW170817, while they are not disfavored from GW190425, which is consistent with the LVC results presented in Refs. [1, 15–17].

V. SUMMARY

We reanalyze GW170817 and GW190425 with a NR calibrated waveform model, the TF2+_KyotoTidal model, which has been developed independently from

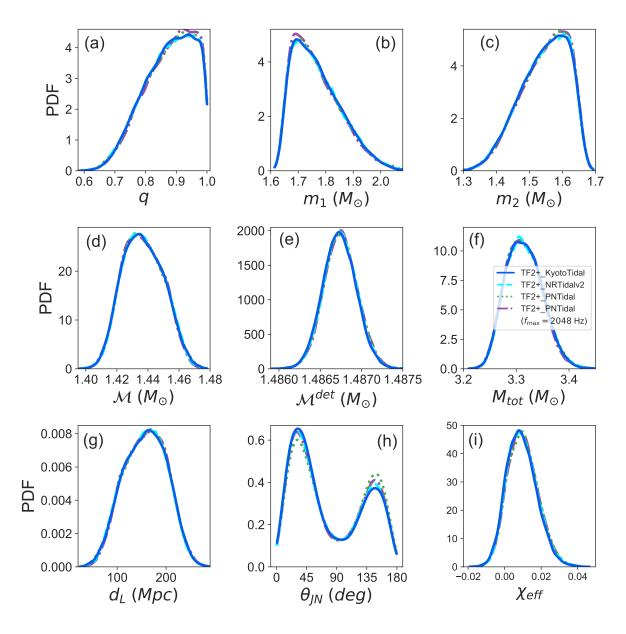


FIG. 4. Marginalized posterior PDFs of source parameters for GW190425 using TF2+_PNTidal, TF2+_KyotoTidal, and TF2+_NRTidalv2 models for the low-spin prior ($|\chi_{1,2}| \le 0.05$). Here, we show the distribution for $f_{\rm max} = 1000$ Hz, except for the TF2+_PNTidal model, for which the intervals for both $f_{\rm max} = 1000$ and 2048 Hz are given.

the one used in previous studies by LVC. The TF2+_KyotoTidal model is calibrated in the frequency range of 10–1000 Hz to hybrid waveforms composed of high-precision NR waveforms and the SEOBNRv2T waveforms, and reproduces the phase of the hybrid waveforms within 0.1 rad error up to 1000 Hz. In the TF2+_KyotoTidal model, the nonlinear effects of the tidal deformability are incorporated. We also reanalyze the events with other waveform models: two PN waveform models (TF2_PNTidal and TF2+_PNTidal), the TF2+_NRTidal model that is another NR calibrated waveform model, and its upgrade, the

TF2+_NRTidalv2 model.

We compare parameter estimation results with those by different tidal waveform models. For GW170817, we do not find any significant systematic differences for extraction of source parameters other than the binary tidal deformability using different waveform models. By contrast, we find the significant systematics in determining $\tilde{\Lambda}$. Specifically, we reconfirm that the PN model tends to overestimate $\tilde{\Lambda}$ compared to the NR calibrated waveform models as shown in Ref. [74], and in addition, the estimates of $\tilde{\Lambda}$ depend on NR calibrated waveform models for $f_{\rm max}=1000$ Hz although the difference is smaller

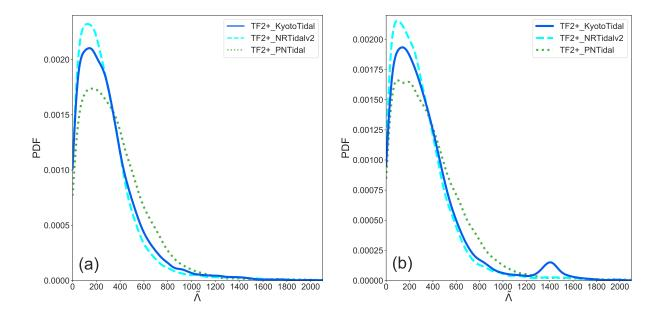


FIG. 5. Marginalized posterior PDFs of $\tilde{\Lambda}$ for GW190425 using TF2+_PNTidal, TF2+_KyotoTidal, and TF2+_NRTidalv2 models for the low-spin prior ($|\chi_{1,2}| \le 0.05$) for (a) $f_{\text{max}} = 1000$ and (b) 2048 Hz.

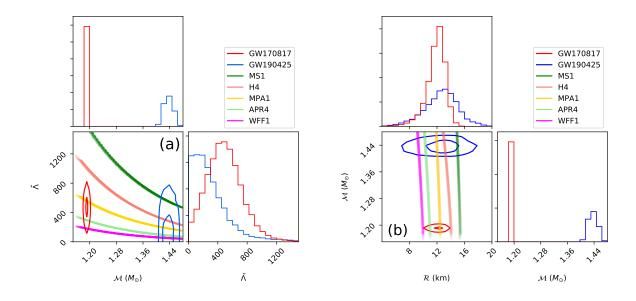


FIG. 6. 50% and 90% credible regions in (a) the $\tilde{\Lambda}$ - \mathcal{M} plane and (b) the \mathcal{M} - \mathcal{R} plane obtained from GW170817 (red) and GW190425 (blue) events using TF2+_KyotoTidal model for $f_{\rm max}=1000$ Hz for the low-spin prior ($|\chi_{1,2}|\leq 0.05$). Five colored curves are calculated in the mass ratio range $0.7\leq q\leq 1$ with various EOS models; MS1, H4, MPA1, APR4, and WFF1.

than the statistical uncertainties.

Our results for GW170817 indeed indicate that $\tilde{\Lambda}$ is constrained more tightly for $f_{\rm max}=2048$ Hz than for $f_{\rm max}=1000$ Hz. For the TF2+_KyotoTidal model, the 90% symmetric interval of $\tilde{\Lambda}$ for $f_{\rm max}=2048$ Hz is about 7% narrower than that for $f_{\rm max}=1000$ Hz. Although the credible interval of $\tilde{\Lambda}$ becomes narrower as the $f_{\rm max}$

increases, the TF2+_KyotoTidal model is calibrated only up to 1000 Hz. Since higher frequency data are more informative for $\tilde{\Lambda}$ [39], it is important to improve current waveform models at high-frequencies above 1000 Hz to accurately determine $\tilde{\Lambda}$ from the GW data, toward third generation detector era.

For the second BNS merger event, GW190425,

TABLE V. 90% credible interval of binary tidal deformability, for GW170817 $\tilde{\Lambda}$, with the TF2+_KyotoTidal (left side) and the TF2+_NRTidalv2 (right side) models, for different detector data and the maximum frequency, f_{max} . The upper group shows the symmetric intervals and the lower shows the HPD intervals, where the median is shown as a representative value for both groups.

	TF2+_Ky	yotoTidal	TF2+_NRTidalv2			
$f_{ m max}$	Hanford-only	Livingston-only	Hanford-only	Livingston-only		
		Symmetric				
$1000\mathrm{Hz}$	357^{+568}_{-311}	618^{+637}_{-447}	333^{+514}_{-291}	582^{+586}_{-413}		
$2048\mathrm{Hz}$	362^{+514}_{-295}	607^{+658}_{-482}	320^{+481}_{-253}	589^{+549}_{-487}		
	HPD					
$1000\mathrm{Hz}$	357^{+414}_{-357}	618^{+502}_{-523}	333^{+378}_{-333}	582^{+477}_{-484}		
$2048\mathrm{Hz}$	362^{+378}_{-352}	607^{+511}_{-557}	320^{+355}_{-305}	589^{+399}_{-555}		

we use three waveform models; TF2+_KyotoTidal, TF2+_NRTidalv2, and TF2+_PNTidal models. Similarly to GW170817, we do not find any significant systematic differences for extraction of source parameters other than the binary tidal deformability among different waveform models. This binary system is massive and it is intrinsically difficult to measure the tidal effect. While our results show that the 90% credible interval of $\tilde{\Lambda}$ for the PN waveform model is slightly wider than for NR models, we do not find essential difference in the constraints for $\tilde{\Lambda}$ obtained by the different waveform models.

We discuss constraints on NS EOS models by combining information obtained from GW170817 and GW190425. Our results using TF2+_KyotoTidal model show that the chirp radius \mathcal{R} is constrained between about 10 and 14 km for the chirp mass $\mathcal{M} \simeq 1.2~M_{\odot}$. By using an independent waveform model (TF2+_KyotoTidal model) and independent analysis, we obtain the results consistent with the LVC's one: a low SNR event from a massive BNS like GW190425 cannot contribute very much to constraining the NS EOS as shown in Ref. [30]. As the number of BNS merger events increases and sensitivities of detectors are improved, the systematic differences will become significant.

Appendix A: Separate analysis for the LIGO twin detectors for GW170817

There is a multimodal structure at the high- $\tilde{\Lambda}$ region in the posterior PDF of $\tilde{\Lambda}$ for GW170817 for the TF2+_KyotoTidal model and a bump structure for the

ACKNOWLEDGMENT

We thank John Veitch for very helpful explanation of LALInference and C. van den Broeck for useful discussions. This work is supported by Japanese Society for the Promotion of Science (JSPS) KAKENHI Grants No. JP15K05081, No. JP16H02183, No. JP16H06341, No. JP16H06342, No. JP17H01131, No. JP17H06133, No. JP17H06358, No. JP17H06361, No. JP17H06364, No. JP18H01213, No. JP18H04595, No. JP18H05236, and No. JP19K14720, and by a post-K project hp180179. This work is also supported by JSPS Core-to-Core Program A. Advanced Research Networks and by the joint research program of the Institute for Cosmic Ray Research, University of Tokyo, Computing Infrastructure Project of KISTI-GSDC in Korea, and Computing Infrastructure ORION in Osaka City University. T. Narikawa is supported in part by a Grant-in-Aid for JSPS Research Fellows, and he also thanks hospitality of van den Broeck's group during his stay at Nikhef. K. Kawaguchi was supported in part by JSPS overseas research fellowships. We are also grateful to the LIGO-Virgo collaborations for the public release of GW data of GW170817. This research has made use of data, software, and web tools obtained from the Gravitational Wave Open Science Center [82], a service of LIGO Laboratory, the LIGO Scientific Collaboration and the Virgo Collaboration. LIGO is funded by the U.S. National Science Foundation. Virgo is funded by the French Centre National de la Recherche Scientifique (CNRS), the Italian Istituto Nazionale di Fisica Nucleare (INFN), and the Dutch Nikhef, with contributions by Polish and Hungarian institutes.

TF2+_NRTidal and TF2+_NRTidalv2 models for $f_{\rm max}=2048$ Hz as shown in Fig. 3(b). In this appendix, we present an in-depth study to interpret these features by separate analysis for the LIGO twin detectors for GW170817. Figure 7 shows marginalized posterior of $\tilde{\Lambda}$ derived by separate analysis for the Hanford and Liv-

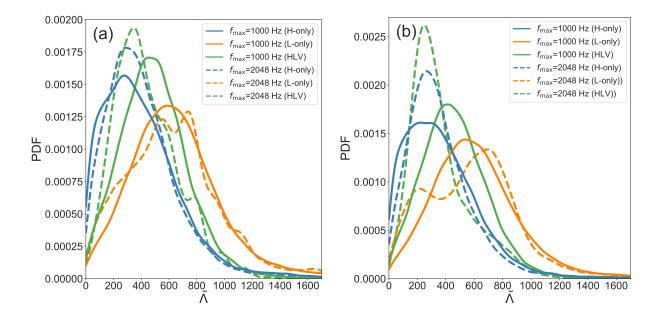


FIG. 7. Marginalized posterior PDFs of binary tidal deformability, $\tilde{\Lambda}$, for GW170817 derived by data of different detector combinations with both $f_{\rm max}=1000~{\rm Hz}$ (solid) and 2048 Hz (dashed) for (a) the TF2+_KyotoTidal and (b) the TF2+_NRTidalv2 models. The distribution derived by the Hanford-only data (blue), that by the Livingston-only data (orange), and that by combined data of Advanced LIGO twin detectors and Advanced Virgo (green, denoted by HLV) are presented. For $f_{\rm max}=2048~{\rm Hz}$, a multimodal (bump) structure at high- $\tilde{\Lambda}$ for the TF2+_KyotoTidal (TF2+_NRTidalv2) model appear due to Livingston data.

ingston detectors with both $f_{\rm max}=1000$ Hz and 2048 Hz for (a) the TF2+_KyotoTidal model and (b) the TF2+_NRTidalv2 model. Table V shows corresponding 90% credible intervals of $\tilde{\Lambda}$.

In the case of the TF2+_KyotoTidal model, Fig. 7(a) suggests that the origin of the bump at the high- $\tilde{\Lambda}$ region for $f_{\text{max}} = 2048 \text{ Hz}$ for the HLV combined data is as follows. On the one hand, for the Livingston data, the unimodal distribution for $f_{\text{max}} = 1000 \text{ Hz}$, whose peak is at about 600, is separated into a bimodal distribution for $f_{\text{max}} = 2048 \text{ Hz}$ that is constructed from twin peaks, a low- $\hat{\Lambda}$ bump, and a few high- $\hat{\Lambda}$ bumps. On the other hand, for the Hanford data, the unimodal distribution for $f_{\rm max} = 1000$ Hz, whose peak is at low- Λ region, shrinks for $f_{\text{max}} = 2048 \text{ Hz}$. As a result, for $f_{\text{max}} = 2048 \text{ Hz}$, the remaining high- Λ peak for the Livingston data produces the bump for the HLV combined data. Moreover, a few high- Λ bumps in the case of HLV combined data for $f_{\text{max}} = 2048 \text{ Hz}$ are inherited from the bumps of the Livingston-only data, which are associated with the highfrequency data. The location of the low- Λ bump derived by the Livingston-only data is close to the peak of Λ of about 250 derived by the Hanford-only data.

In the case of the TF2+_NRTidalv2 model, as shown in Fig. 7 (b), a bump at the high- $\tilde{\Lambda}$ region in the case of HLV combined data for $f_{\rm max}=2048$ Hz are inherited from the peak of the Livingston-only data, $\tilde{\Lambda}\sim750$.

While a bimodal distribution appears in the posterior PDF of $\tilde{\Lambda}$ with the SEOBNRv4_ROM_NRTidal model

in the case of LVC analysis as shown in Fig. 11 in [15], a small high- Λ bump at $\Lambda \sim 600$ appears in that with the TF2+_NRTidal model presented for $f_{\text{max}} = 2048 \text{ Hz}$ in Fig. 3 (b). Here, the SEOBNRv4_ROM_NRTidal model is constructed from the SEOBNRv4 model [83, 84] as the BBH baseline and the NRTidal model as the tidal part. Supplementary analysis with the TF2+_NRTidal model as shown in Fig. 8 demonstrates that the different priors in $\tilde{\Lambda}$ (one uniform and one non-uniform) make such different distribution between our analysis and the LVC analysis. The LVC used "Weighted" prior. In this prior, they assume uniform priors in Λ_1 and Λ_2 , and weight the posterior of $\hat{\Lambda}$ by dividing by its prior determined by those of other parameters [15]. "Weighted" prior approximately corresponds to imposing a uniform prior on $\hat{\Lambda}$. Figure 8 shows the dependence of the results on different priors in $\tilde{\Lambda}$, " $\Lambda_{1,2}$ flat", "weighted," and " $\tilde{\Lambda}$ flat" for the TF2+_NRTidal model with $f_{\rm max}=2048$ Hz. This figure demonstrates that the distribution for " $\Lambda_{1,2}$ flat" and "weighted" prior tends to be a bimodal rather than a high- $\tilde{\Lambda}$ bump.

In Ref. [51], it is found that there is a discrepancy in the estimates of binary tidal deformability of GW170817 between the Hanford and Livingston detectors of Advanced LIGO by using the restricted TaylorF2 waveform model. Figure 7 shows that the discrepancy is enhanced with sophisticated waveform models (the TF2+_KyotoTidal and TF2+_NRTidalv2 models). While the two distributions in the cases of the Hanford-only and Livingston-only data

seem to be consistent with each other and also consistent with what we would expect from noise realization (see e.g., Ref. [38]), the results that the width of the 90% credible interval for the Livingston-only data does not shrink as $f_{\rm max}$ increases indicate that the Livingston's high-frequency data are not very useful to determine the tidal deformability for GW170817.

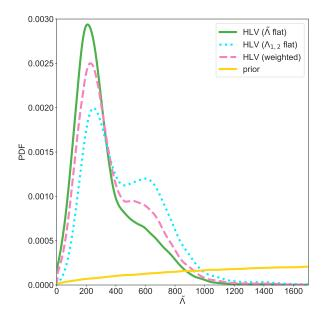


FIG. 8. Dependence of the marginalized posterior PDFs of $\tilde{\Lambda}$ on different priors in $\tilde{\Lambda}$ for GW170817 for the TF2+_NRTidal model with $f_{\rm max}=2048$ Hz. In addition to PDF of $\tilde{\Lambda}$ for uniform priors in Λ_1 and Λ_2 (dotted, cyan), we show the PDF for "Weighted"-prior (dashed, magenta), which is weighted by dividing the original prior (also shown by solid yellow curve) and the PDF for a uniform prior in $\tilde{\Lambda}$ (solid, green).

[1] B. P. Abbott, R. Abbott, T. D. Abbott, F. Acernese, K. Ackley, C. Adams, T. Adams, P. Addesso, R. X. Adhikari, V. B. Adya et al. (LIGO Scientific and Virgo Collaborations), "GW170817: Observation of Gravitational Waves from a Binary Neutron Star Inspiral", Phys. Rev. Lett. 119, 161101 (2017) [arXiv:1710.05832 [gr-qc]].

[2] B. P. Abbott, R. Abbott, T. D. Abbott, F. Acernese, K. Ackley, C. Adams, T. Adams, P. Addesso, R. X. Adhikari, V. B. Adya et al., (LIGO Scientific, Virgo, Fermi GBM, INTEGRAL, IceCube, AstroSat Cadmium Zinc Telluride Imager Team, IPN, Insight-Hxmt, ANTARES, Swift, AGILE Team, 1M2H Team, Dark Energy Camera GW-EM, DES, DLT40, GRAWITA, Fermi-LAT, ATCA, ASKAP, Las Cumbres Observatory Group, OzGrav, DWF (Deeper Wider Faster Program), AST3, CAAS-TRO, VINROUGE, MASTER, J-GEM, GROWTH, JAGWAR, CaltechNRAO, TTU-NRAO, NuSTAR, Pan-STARRS, MAXI Team, TZAC Consortium, KU, Nordic Optical Telescope, ePESSTO, GROND, Texas Tech University, SALT Group, TOROS, BOOTES, MWA, CALET, IKI-GW Follow-up, H.E.S.S., LOFAR, LWA, HAWC, Pierre Auger, ALMA, Euro VLBI Team, Pi of Sky, Chandra Team at McGill University, DFN, AT-LAS Telescopes, High Time Resolution Universe Survey, RIMAS, RATIR, and SKA South Africa/MeerKAT), "Multi-messenger Observations of a Binary Neutron

Star Merger," Astrophys. J. Lett. **848**, L12 (2017) [arXiv:1710.05833 [astro-ph.HE]].

- [4] A. Bauswein, O. Just, H. T. Janka and N. Stergioulas, "Neutron-star radius constraints from GW170817 and future detections," Astrophys. J. Lett. 850, L34 (2017) [arXiv:1710.06843 [astro-ph.HE]].
- [5] K. Kiuchi, K. Kyutoku, M. Shibata and K. Taniguchi, "Revisiting the lower bound on tidal deformability derived by AT 2017gfo," Astrophys. J. Lett. 876 (2019), L31 [arXiv:1903.01466 [astro-ph.HE]].
- [6] B. P. Abbott, R. Abbott, T. D. Abbott, F. Acernese, K. Ackley, C. Adams, T. Adams, P. Addesso, R. X. Adhikari, V. B. Adya et al., (LIGO Scientific, Virgo, Fermi-GBM, and INTEGRAL Collaborations), "Gravitational Waves and Gamma-rays from a Binary Neutron Star Merger: GW170817 and GRB 170817A," Astrophys. J. Lett. 848, L13 (2017) [arXiv:1710.05834 [astro-ph.HE]].
- [7] B. D. Metzger, T. A. Thompson and E. Quataert, "A magnetar origin for the kilonova ejecta in GW170817," Astrophys. J. 856, 101 (2018) [arXiv:1801.04286 [astro-ph.HE]].

^[3] M. Shibata, S. Fujibayashi, K. Hotokezaka, K. Kiuchi, K. Kyutoku, Y. Sekiguchi and M. Tanaka, "Modeling GW170817 based on numerical relativity and its implications," Phys. Rev. D 96, 123012 (2017) [arXiv:1710.07579 [astro-ph.HE]].

- [8] S. Ai, H. Gao, Z. G. Dai, X. F. Wu, A. Li, B. Zhang and M. Z. Li, "The allowed parameter space of a longlived neutron star as the merger remnant of GW170817," Astrophys. J. 860, 57 (2018) [arXiv:1802.00571 [astroph.HE]].
- [9] S. Z. Li, L. D. Liu, Y. W. Yu and B. Zhang, "What Powered the Optical Transient AT2017gfo Associated with GW170817?," Astrophys. J. Lett. 861, L12 (2018) [arXiv:1804.06597 [astro-ph.HE]].
- [10] Y. W. Yu, L. D. Liu and Z. G. Dai, "A long-lived remnant neutron star after GW170817 inferred from its associated kilonova," Astrophys. J. 861, 114 (2018) [arXiv:1711.01898 [astro-ph.HE]].
- [11] B. Margalit and B. D. Metzger, "Constraining the Maximum Mass of Neutron Stars From Multi-Messenger Observations of GW170817," Astrophys. J. Lett. 850, L19 (2017) [arXiv:1710.05938 [astro-ph.HE]].
- [12] L. Rezzolla, E. R. Most and L. R. Weih, "Using gravitational-wave observations and quasi-universal relations to constrain the maximum mass of neutron stars," Astrophys. J. Lett. 852, L25 (2018) [arXiv:1711.00314 [astro-ph.HE]].
- [13] M. Ruiz, S. L. Shapiro and A. Tsokaros, "GW170817, General Relativistic Magnetohydrodynamic Simulations, and the Neutron Star Maximum Mass," Phys. Rev. D 97, 021501(R) (2018) [arXiv:1711.00473 [astro-ph.HE]].
- [14] M. Shibata, E. Zhou, K. Kiuchi and S. Fujibayashi, "Constraint on the maximum mass of neutron stars using GW170817 event" Phys. Rev. D 100, 023015 (2019) [arXiv:1905.03656 [astro-ph.HE]].
- [15] B. P. Abbott, R. Abbott, T. D. Abbott, F. Acernese, K. Ackley, C. Adams, T. Adams, P. Addesso, R. X. Adhikari, V. B. Adya et al. (LIGO Scientific and Virgo Collaborations), "Properties of the binary neutron star merger GW170817," Phys. Rev. X 9, 011001 (2019) [arXiv:1805.11579 [gr-qc]].
- [16] B. P. Abbott, R. Abbott, T. D. Abbott, F. Acernese, K. Ackley, C. Adams, T. Adams, P. Addesso, R. X. Adhikari, V. B. Adya et al. (LIGO Scientific and Virgo Collaborations), "GW170817: Measurements of neutron star radii and equation of state", Phys. Rev. Lett. 121, 161101 (2018) arXiv:1805.11581 [gr-qc].
- [17] B. P. Abbott, R. Abbott, T. D. Abbott, F. Acernese, K. Ackley, C. Adams, T. Adams, P. Addesso, R. X. Adhikari, V. B. Adya et al. (LIGO Scientific and Virgo Collaborations), "Model comparison from LIGO-Virgo data on GW170817's binary components and consequences for the merger remnant," Class. Quant. Grav. 37, 045006 (2020) [arXiv:1908.01012 [gr-qc]].
- [18] W. Kastaun and F. Ohme, "Finite tidal effects in GW170817: observational evidence or model assumptions?," Phys. Rev. D 100, 103023 (2019) [arXiv:1909.12718 [gr-qc]].
- [19] S. De, D. Finstad, J. M. Lattimer, D. A. Brown, E. Berger and C. M. Biwer, "Tidal Deformabilities and Radii of Neutron Stars from the Observation of GW170817," Phys. Rev. Lett. 121, 091102 (2018) Erratum: [Phys. Rev. Lett. 121, 259902 (2018)] [arXiv:1804.08583 [astro-ph.HE]].
- [20] C. D. Capano, I. Tews, S. M. Brown, B. Margalit, S. De, S. Kumar, D. A. Brown, B. Krishnan and S. Reddy, "Stringent constraints on neutron-star radii from multimessenger observations and nuclear theory," Nature Astron. 4, 625-632 (2020) [arXiv:1908.10352 [astro-ph.HE]].

- [21] F. J. Fattoyev, J. Piekarewicz and C. J. Horowitz, "Neutron Skins and Neutron Stars in the Multimessenger Era," Phys. Rev. Lett. 120, 172702 (2018) [arXiv:1711.06615 [nucl-th]].
- [22] E. Annala, T. Gorda, A. Kurkela and A. Vuorinen, "Gravitational-wave constraints on the neutron-starmatter Equation of State," Phys. Rev. Lett. 120, 172703 (2018) [arXiv:1711.02644 [astro-ph.HE]].
- [23] C. Raithel, F. Özel and D. Psaltis, "Tidal deformability from GW170817 as a direct probe of the neutron star radius," Astrophys. J. Lett. 857, L23 (2018) [arXiv:1803.07687 [astro-ph.HE]].
- [24] E. P. Zhou, X. Zhou and A. Li, "Constraints on interquark interaction parameters with GW170817 in a binary strange star scenario," Phys. Rev. D 97, 083015 (2018) [arXiv:1711.04312 [astro-ph.HE]].
- [25] V. Paschalidis, K. Yagi, D. Alvarez-Castillo, D. B. Blaschke and A. Sedrakian, "Implications from GW170817 and I-Love-Q relations for relativistic hybrid stars," Phys. Rev. D 97, 084038 (2018) [arXiv:1712.00451 [astro-ph.HE]].
- [26] R. Nandi and P. Char, "Hybrid stars in the light of GW170817," Astrophys. J. 857, 12 (2018) [arXiv:1712.08094 [astro-ph.HE]].
- [27] D. Radice, A. Perego, F. Zappa and S. Bernuzzi, "GW170817: Joint Constraint on the Neutron Star Equation of State from Multimessenger Observations," Astrophys. J. Lett. 852, L29 (2018) [arXiv:1711.03647 [astro-ph.HE]].
- [28] D. Radice and L. Dai, "Multimessenger Parameter Estimation of GW170817," Eur. Phys. J. A 55, 50 (2019) [arXiv:1810.12917 [astro-ph.HE]].
- [29] M. W. Coughlin, T. Dietrich, B. Margalit and B. D. Metzger, "Multimessenger Bayesian parameter inference of a binary neutron star merger," Mon. Not. Roy. Astron. Soc. 489, L91 (2019) [arXiv:1812.04803 [astro-ph.HE]].
- [30] B. P. Abbott, R. Abbott, T. D. Abbott, F. Acernese, K. Ackley, C. Adams, T. Adams, P. Addesso, R. X. Adhikari, V. B. Adya *et al.* (LIGO Scientific and Virgo Collaborations), "GW190425: Observation of a Compact Binary Coalescence with Total Mass $\sim 3.4 M_{\odot}$," Astrophys. J. Lett. **892**, L3 (2020) [arXiv:2001.01761 [astro-ph.HE]].
- [31] T. Dietrich, M. W. Coughlin, P. T. Pang, M. Bulla, J. Heinzel, L. Issa, I. Tews and S. Antier, "New Constraints on the Supranuclear Equation of State and the Hubble Constant from Nuclear Physics -Multi-Messenger Astronomy," [arXiv:2002.11355 [astroph.HE]].
- [32] P. Landry, R. Essick and K. Chatziioannou, "Nonparametric constraints on neutron star matter with existing and upcoming gravitational wave and pulsar observations," [arXiv:2003.04880 [astro-ph.HE]].
- [33] E. E. Flanagan and T. Hinderer, "Constraining neutron star tidal Love numbers with gravitational wave detectors," Phys. Rev. D 77, 021502(R) (2008) [arXiv:0709.1915 [astro-ph]].
- [34] J. Vines, E. E. Flanagan and T. Hinderer, "Post-1-Newtonian tidal effects in the gravitational waveform from binary inspirals," Phys. Rev. D 83, 084051 (2011) [arXiv:1101.1673 [gr-qc]].
- [35] M. Favata, "Systematic parameter errors in inspiraling neutron star binaries," Phys. Rev. Lett. 112, 101101 (2014) [arXiv:1310.8288 [gr-qc]].

- [36] K. Yagi and N. Yunes, "Love can be Tough to Measure," Phys. Rev. D 89, 021303(R) (2014) [arXiv:1310.8358 [gr-qc]].
- [37] B. D. Lackey and L. Wade, "Reconstructing the neutronstar equation of state with gravitational-wave detectors from a realistic population of inspiralling binary neutron stars," Phys. Rev. D 91, 043002 (2015) [arXiv:1410.8866 [gr-qc]].
- [38] L. Wade, J. D. E. Creighton, E. Ochsner, B. D. Lackey, B. F. Farr, T. B. Littenberg and V. Raymond, "Systematic and statistical errors in a bayesian approach to the estimation of the neutron-star equation of state using advanced gravitational wave detectors", Phys. Rev. D 89, 103012 (2014) [arXiv:1402.5156 [gr-qc]].
- [39] T. Damour, A. Nagar and L. Villain, "Measurability of the tidal polarizability of neutron stars in late-inspiral gravitational-wave signals", Phys. Rev. D 85, 123007 (2012) [arXiv:1203.4352 [gr-qc]].
- [40] T. Hinderer, B. D. Lackey, R. N. Lang and J. S. Read, "Tidal deformability of neutron stars with realistic equations of state and their gravitational wave signatures in binary inspiral," Phys. Rev. D 81, 123016 (2010) [arXiv:0911.3535 [astro-ph.HE]].
- [41] T. Damour and A. Nagar, "Effective One Body description of tidal effects in inspiralling compact binaries," Phys. Rev. D 81, 084016 (2010) [arXiv:0911.5041 [gr-qc]].
- [42] D. Bini, T. Damour and G. Faye, "Effective action approach to higher-order relativistic tidal interactions in binary systems and their effective one body description," Phys. Rev. D 85, 124034 (2012) [arXiv:1202.3565 [gr-qc]].
- [43] D. Bini and T. Damour, "Gravitational self-force corrections to two-body tidal interactions and the effective one-body formalism," Phys. Rev. D 90, 124037 (2014) [arXiv:1409.6933 [gr-qc]].
- [44] S. Bernuzzi, A. Nagar, T. Dietrich and T. Damour, "Modeling the Dynamics of Tidally Interacting Binary Neutron Stars up to the Merger," Phys. Rev. Lett. 114, 161103 (2015) [arXiv:1412.4553 [gr-qc]].
- [45] T. Hinderer, A. Taracchini, F. Foucart, A. Buonanno, J. Steinhoff, M. Duez, L. E. Kidder, H. P. Pfeiffer, M. A. Scheel, B. Szilagyi et al., "Effects of neutronstar dynamic tides on gravitational waveforms within the effective-one-body approach," Phys. Rev. Lett. 116, 181101 (2016) [arXiv:1602.00599 [gr-qc]].
- [46] T. Dietrich, S. Bernuzzi and W. Tichy, "Closed-form tidal approximants for binary neutron star gravitational waveforms constructed from high-resolution numerical relativity simulations", Phys. Rev. D 96, 121501(R) (2017) [arXiv:1706.02969 [gr-qc]].
- [47] T. Dietrich, A. Samajdar, S. Khan, N. K. Johnson-McDaniel, R. Dudi and W. Tichy, "Improving the NR-Tidal model for binary neutron star systems," Phys. Rev. D 100, 044003 (2019) [arXiv:1905.06011 [gr-qc]].
- [48] K. Kawaguchi, K. Kiuchi, K. Kyutoku, Y. Sekiguchi, M. Shibata and K. Taniguchi, "Frequency-domain gravitational waveform models for inspiraling binary neutron stars", Phys. Rev. D 97, 044044 (2018) [arXiv:1802.06518 [gr-qc]].
- [49] A. Buonanno, B. R. Iyer, E. Ochsner, Y. Pan and B. S. Sathyaprakash, "Comparison of post-Newtonian templates for compact binary inspiral signals in gravitational-wave detectors", Phys. Rev. D 80, 084043 (2009) [arXiv:0907.0700 [gr-qc]].

- [50] L. Blanchet, Gravitational Radiation from Post-Newtonian Sources and Inspiralling Compact Binaries, Living Rev. Rel. 17, 2 (2014) [arXiv:1310.1528 [gr-qc]].
- [51] T. Narikawa, N. Uchikata, K. Kawaguchi, K. Kiuchi, K. Kyutoku, M. Shibata and H. Tagoshi, "Discrepancy in tidal deformability of GW170817 between the Advanced LIGO twin detectors," Phys. Rev. Research 1, 033055 (2019) [arXiv:1812.06100 [astro-ph.HE]].
- [52] J. Skilling, "Nested sampling for general Bayesian computation," Bayesian Analysis 1, 833 (2006).
- [53] J. Veitch and A. Vecchio, "Bayesian coherent analysis of in-spiral gravitational wave signals with a detector network", Phys. Rev. D 81, 062003 (2010) [arXiv:0911.3820 [astro-ph.CO]].
- [54] J. Veitch, V. Raymond, B. Farr, W. Farr, P. Graff, S. Vitale, B. Aylott, K. Blackburn, N. Christensen, M. Coughlin et al., "Parameter estimation for compact binaries with ground-based gravitational-wave observations using the LALInference software library", Phys. Rev. D 91, 042003 (2015) [arXiv:1409.7215 [gr-qc]].
- [55] LIGO Scientific Collaboration, "LIGO Algorithm Library—LALSuite", Free Software (GPL), 2018; https://doi.org/10.7935/GT1W-FZ16
- [56] S. Khan, S. Husa, M. Hannam, F. Ohme, M. Pürrer, X. J. Forteza and A. Bohé, "Frequency-domain gravitational waves from nonprecessing black-hole binaries. II. A phenomenological model for the advanced detector era", Phys. Rev. D 93, 044007 (2016) [arXiv:1508.07253 [grqc]].
- [57] A. Taracchini, A. Buonanno, Y. Pan, T. Hinderer, M. Boyle, D. A. Hemberger, L. E. Kidder, G. Lovelace, A. H. Mroue, H. P. Pfeiffer et al., "Effective-one-body model for black-hole binaries with generic mass ratios and spins," Phys. Rev. D 89, 061502(R) (2014) [arXiv:1311.2544 [gr-qc]].
- [58] M. Pürrer, "Frequency domain reduced order model of aligned-spin effective-one-body waveforms with generic mass-ratios and spins," Phys. Rev. D 93, 064041 (2016) [arXiv:1512.02248 [gr-qc]].
- [59] A. Bohé, S. Marsat and L. Blanchet, "Next-to-next-to-leading order spin-orbit effects in the gravitational wave flux and orbital phasing of compact binaries", Class. Quant. Grav. 30, 135009 (2013) [arXiv:1303.7412 [gr-qc]].
- [60] K. G. Arun, A. Buonanno, G. Faye and E. Ochsner, "Higher-order spin effects in the amplitude and phase of gravitational waveforms emitted by inspiraling compact binaries: Ready-to-use gravitational waveforms", Phys. Rev. D 79, 104023 (2009) Erratum: [Phys. Rev. D 84, 049901 (2011)] [arXiv:0810.5336 [gr-qc]].
- [61] B. Mikoczi, M. Vasuth and L. A. Gergely, "Self-interaction spin effects in inspiralling compact binaries", Phys. Rev. D 71, 124043 (2005) [astro-ph/0504538].
- [62] T. Hinderer, "Tidal Love numbers of neutron stars," Astrophys. J. 677, 1216 (2008) [arXiv:0711.2420 [astro-ph]].
- [63] K. Kiuchi, K. Kawaguchi, K. Kyutoku, Y. Sekiguchi, M. Shibata and K. Taniguchi, "Sub-radian-accuracy gravitational waveforms of coalescing binary neutron stars in numerical relativity", Phys. Rev. D 96, 084060 (2017) [arXiv:1708.08926 [astro-ph.HE]].
- [64] J. Steinhoff, T. Hinderer, A. Buonanno and A. Taracchini, "Dynamical Tides in General Relativity: Effective Action and Effective-One-Body Hamiltonian," Phys. Rev. D 94, 104028 (2016) [arXiv:1608.01907 [gr-qc]].

- [65] B. D. Lackey, M. Pürrer, A. Taracchini and S. Marsat, "Surrogate model for an aligned-spin effective one body waveform model of binary neutron star inspirals using Gaussian process regression," Phys. Rev. D 100, 024002 (2019) [arXiv:1812.08643 [gr-qc]].
- [66] DES and Dark Energy Camera GW-EM Collaborations: M. Soares-Santos, D. E. Holz, J. Annis, R. Chornock, K. Herner, E. Berger, D. Brout, H. Chen, R. Kessler, M. Sako et al., "The Electromagnetic Counterpart of the Binary Neutron Star Merger LIGO/Virgo GW170817. I. Discovery of the Optical Counterpart Using the Dark Energy Camera," Astrophys. J. Lett. 848, L16 (2017) [arXiv:1710.05459 [astro-ph.HE]].
- [67] M. Burgay, N. D'Amico, A. Possenti, R. N. Manchester, A. G. Lyne, B. C. Joshi, M. A. McLaughlin, M. Kramer, J. M. Sarkissian, F. Camilo et al., "An Increased estimate of the merger rate of double neutron stars from observations of a highly relativistic system," Nature 426, 531 (2003) [astro-ph/0312071].
- [68] K. Stovall, P. C. C. Freire, S. Chatterjee, P. B. Demorest, D. R. Lorimer, M. A. McLaughlin, N. Pol, J. van Leeuwen, R. S. Wharton, B. Allen et al., "PALFA Discovery of a Highly Relativistic Double Neutron Star Binary," Astrophys. J. Lett. 854, L22 (2018) [arXiv:1802.01707 [astro-ph.HE]].
- [69] P. Ajith, M. Hannam, S. Husa, Y. Chen, B. Brügmann, N. Dorband, D. Müller, F. Ohme, D. Pollney, C. Reisswig et al., "Inspiral-merger-ringdown waveforms for blackhole binaries with non-precessing spins," Phys. Rev. Lett. 106, 241101 (2011) [arXiv:0909.2867 [gr-qc]].
- [70] E. Racine, "Analysis of spin precession in binary black hole systems including quadrupole-monopole interaction," Phys. Rev. D 78, 044021 (2008) [arXiv:0803.1820 [gr-qc]].
- [71] Planck Collaboration: P. A. R. Ade, N. Aghanim, M. I. R. Alves, C. Armitage-Caplan, M. Arnaud, M. Ashdown, F. Atrio-Barandela, J. Aumont, H. Aussel, C. Baccigalupi et al., "Planck 2013 results. I. Overview of products and scientific results," Astron. Astrophys. 571, A1 (2014) [arXiv:1303.5062 [astro-ph.CO]].
- [72] B. P. Abbott, R. Abbott, T. D. Abbott, F. Acernese, K. Ackley, C. Adams, T. Adams, P. Addesso, R. X. Adhikari, V. B. Adya et al. (LIGO Scientific and Virgo Collaborations), "GWTC-1: A Gravitational-Wave Transient Catalog of Compact Binary Mergers Observed by LIGO and Virgo during the First and Second Observing Runs," Phys. Rev. X 9, no.3, 031040 (2019)

- [arXiv:1811.12907 [astro-ph.HE]].
- [73] I. Harry and T. Hinderer, "Observing and measuring the neutron-star equation-of-state in spinning binary neutron star systems," Class. Quant. Grav. 35, no. 14, 145010 (2018) [arXiv:1801.09972 [gr-qc]].
- [74] A. Samajdar and T. Dietrich, "Waveform systematics for binary neutron star gravitational wave signals: effects of the point-particle baseline and tidal descriptions," Phys. Rev. D 98, 124030 (2018) [arXiv:1810.03936 [gr-qc]].
- [75] A. Samajdar and T. Dietrich, "Waveform systematics for binary neutron star gravitational wave signals: Effects of spin, precession, and the observation of electromagnetic counterparts," Phys. Rev. D 100, 024046 (2019) [arXiv:1905.03118 [gr-qc]].
- [76] F. Messina, R. Dudi, A. Nagar and S. Bernuzzi, "Quasi-5.5PN TaylorF2 approximant for compact binaries: point-mass phasing and impact on the tidal polarizability inference," Phys. Rev. D 99, 124051 (2019) [arXiv:1904.09558 [gr-qc]].
- [77] H. Mueller and B. D. Serot, "Relativistic mean field theory and the high density nuclear equation of state," Nucl. Phys. A 606, 508-537 (1996) [arXiv:nucl-th/9603037 [nucl-th]].
- [78] B. D. Lackey, M. Nayyar and B. J. Owen, "Observational constraints on hyperons in neutron stars," Phys. Rev. D 73, 024021 (2006) [arXiv:astro-ph/0507312 [astro-ph]].
- [79] H. Müther, M. Prakash and T. Ainsworth, "The nuclear symmetry energy in relativistic Brueckner-Hartree-Fock calculations," Phys. Lett. B 199, 469-474 (1987)
- [80] A. Akmal, V. R. Pandharipande and D. G. Ravenhall, "The Equation of state of nucleon matter and neutron star structure," Phys. Rev. C 58, 1804-1828 (1998) [arXiv:nucl-th/9804027 [nucl-th]].
- [81] R. B. Wiringa, V. Fiks and A. Fabrocini, "Equation of state for dense nucleon matter," Phys. Rev. C 38, 1010-1037 (1988)
- [82] https://www.gw-openscience.org
- [83] A. Bohé, L. Shao, A. Taracchini, A. Buonanno, S. Babak, I. W. Harry, I. Hinder, S. Ossokine, M. Pürrer, V. Raymond et al., "Improved effective-one-body model of spinning, nonprecessing binary black holes for the era of gravitational-wave astrophysics with advanced detectors," Phys. Rev. D 95, 044028 (2017) [arXiv:1611.03703 [gr-qc]].
- [84] M. Pürrer, "Frequency domain reduced order models for gravitational waves from aligned-spin compact binaries," Class. Quant. Grav. 31, 195010 (2014) [arXiv:1402.4146 [gr-qc]].