Stripe-based and Attribute-aware Network: A Two-Branch Deep Model for Vehicle Re-identification

Jingjing Qian, Wei Jiang, Hao Luo, and Hongyan Yu

Abstract-Vehicle re-identification (Re-ID) has been attracting increasing interest in the field of computer vision due to the growing utilization of surveillance cameras in public security. However, vehicle Re-ID still suffers a similarity challenge despite the efforts made to solve this problem. This challenge involves distinguishing different instances with nearly identical appearances. In this paper, we propose a novel two-branch stripebased and attribute-aware deep convolutional neural network (SAN) to learn the efficient feature embedding for vehicle Re-ID task. The two-branch neural network, consisting of stripe-based branch and attribute-aware branches, can adaptively extract the discriminative features from the visual appearance of vehicles. A horizontal average pooling and dimension-reduced convolutional layers are inserted into the stripe-based branch to achieve partlevel features. Meanwhile, the attribute-aware branch extracts the global feature under the supervision of vehicle attribute labels to separate the similar vehicle identities with different attribute annotations. Finally, the part-level and global features are concatenated together to form the final descriptor of the input image for vehicle Re-ID. The final descriptor not only can separate vehicles with different attributes but also distinguish vehicle identities with the same attributes. The extensive experiments on both VehicleID and VeRi databases show that the proposed SAN method outperforms other state-of-the-art vehicle Re-ID approaches.

Index Terms—Deep learning, part feature learning, vehicle reidentification, feature embedding.

I. INTRODUCTION

T present, vehicle search and re-identification (Re-ID) are receiving increasing research interest in the field of computer vision due to their important applications in video surveillance. Specifically, vehicle Re-ID is the problem of identifying the same vehicle across different surveillance camera views. In practical scenarios, vehicle Re-ID is a very challenging computer vision problem, due to the inconspicuous divergences among different instances. Therefore, how to develop an effective vehicle Re-ID method has attracted more and more attention.

Despite serving as a unique ID of a vehicle, license plates are not always reliable because they can be easily faked. In

H. Yu is with the Beijing Electro-mechanical Engineering Institute, Beijing 100074, China (e-mail: yuhongyan09@163.com).




Fig. 1: (a) Three vehicle images come from different vehicle identities with similar appearance. Apparently, distinguishing them is difficult because all three vehicle identities come from the same vehicle model. (b) Discriminative vehicle parts of images in (a). (c) Three vehicle images come from different vehicle identities with similar appearance. Although they belong to different models, distinguishing them is difficult. (d) Discriminative vehicle logos of images in (c). (e) Three vehicle images of VeRi database come from different vehicle identities with similar appearance. Although they have different types, identifying them is difficult.

addition, plates are sometimes unrecognizable because of the low resolution of the license image. Therefore, appearancebased vehicle Re-ID plays an important role in real-world applications. To address the problem of appearance based vehicle Re-ID, two large benchmark databases, namely, VehicleID [1] and VeRi [2] were released. On the basis of these databases, several deep learning-based vehicle Re-ID methods [2]-[4] have been proposed to develop an efficient global feature representation for each vehicle, while researchers in [1], [5]–[7] used a distance metric to pull matched image pairs closer and mismatched ones farther. However, both of these two strategies are flawed in some aspects. First, although the deep learning-based networks have the ability to learn global semantic features from an entire vehicle image, these networks still fail to focus on some small but discriminative regions, such as inspection marks on windscreen and personalized decorations inside, as shown in Fig. 1. Such discriminative regions are important in identifying a vehicle when different vehicles share an extremely similar appearance. Moreover, the

J. Qian, W. Jiang, and H. Luo are with the College of Control Science and Engineering, Zhejiang University, Hangzhou 310007, China (e-mail: jingjingqian@zju.edu.cn; jiangwei_zju@zju.edu.cn; haoluocsc@zju.edu.cn).

Manuscript received October 12, 2019. This work was supported by the National Natural Science Foundation of China under Grant 61633019 and the Science Foundation of Chinese Aerospace Industry under Grant JCKY2018204B053. (*Corresponding author: Wei Jiang.*)

metric learning methods treat images in mismatched pairs equally and ignore the hierarchical multigrain relationships among vehicles.

In this paper, we explore the similarity phenomenon in vehicle Re-ID. As illustrated in Fig. 1 (a), different vehicles usually share similar geometric shapes and appearances which can be difficult to distinguish for deep models. However, variances are present in part-level features (e.g., stickers in windows), which are easily recognizable by human beings, see Fig. 1 (b). Moreover, different vehicles can be very similar despite belonging to different model, as shown in Fig. 1 (c). Therefore model annotations are obviously beneficial for vehicle Re-ID, see Fig. 1 (d). In our paper, two vehicle databases, namely, VehicleID and VeRi are utilized for the experiments. The train set of VehicleID database has the model labels, whereas the VeRi database not. Fortunately, the type information is annotated in VeRi database. As illustrated in Fig. 1 (e), the vehicle images in the VeRi database are extremely similar despite belonging under different types. As a result, type annotations are also helpful for vehicle Re-ID.

To handle the similarity phenomenon in vehicle Re-ID, we propose a two-branch stripe-based and attribute-aware deep convolutional neural network (SAN) for vehicle reidentification, which integrates the part-level features and attribute information into a unified architecture. The proposed SAN has two branches, namely, stripe-based branch and attribute-aware branch. The former is developed to achieve discriminative part-level features, which are important in distinguishing different vehicle identities. On the other hand, the latter utilizes attribute labels to separate the similar vehicle identities with different attribute annotations. Specifically, in the attribute-aware branch, the model and type labels of the VehicleID and VeRi databases are adopted, respectively.

In summary, the contribution of our work is three-folds:

- An effective representation learning framework is designed by jointly considering part-level and global representations.
- A novel two-branch SAN is proposed, in which part-level features and attribute information are combined to enhance the discriminative capability of the final descriptor for vehicle Re-ID.
- 3) State-of-the-art results are achieved in the two challenging datasets: Rank-1 accuracy of 79.7%, 78.4%, and 75.6% in the three test sets of VehicleID; and mean average precision (mAP) and Rank-1 accuracies of 72.5% and 93.3%, respectively, on the test set of VeRi.

The rest of this paper is organized as follows. Section II introduces the related works. Section III describes the proposed two-branch SAN for vehicle Re-ID. Section IV presents the experimental results that validate the superiority of the proposed method. Section V concludes this paper.

II. RELATED WORKS

A. Re-identification (Re-ID)

Re-identification (Re-ID) is widely studied in the field of computer vision. This task possesses various important applications. Most existing Re-ID methods focus on person Re-ID problems, which aim to determine the target persons in a large gallery set using probe images. Recently, CNN-based features have achieved great progress on person Re-ID. Authors in [8], [9] utilized local cues by extracting multiple patches from a loosely associated image of human body parts. In addition, some attempts [10], [11] have been made to improve person Re-ID performance using person attributes. Almazan et al. [12] introduced a list of good practices that can design and train an efficient image representation model for person Re-ID. The key practices include hard triplet mining, pretraining for identity classification, dataset augmentation with difficult examples, sufficiently large image resolution, and state-of-theart base architecture. Triplet mining and ID classification have been already adopted in vehicle Re-ID [13], [14]. Kumar et al. [14] demonstrated an extensive evaluation of contrastive and triplet losses during vehicle Re-ID.

B. Vehicle Re-ID

Recently, vehicle Re-ID has gained increasing attention from scholars in related fields. Liu et al. [1] proposed a new large-scale vehicle Re-ID dataset VehicleID, which contains 26,267 different vehicles with over 222,000 images collected from real surveillance cameras and labeled at the identity level. They also introduced a pipeline that uses deep relative distance learning (DRDL) to project vehicle images into an Euclidean space, where the distance can directly measure the similarity of two vehicle images. Liu et al. [2] also constructed another dataset called VeRi-776, which adopts visual features, license plates and spatial-temporal information, to explore the vehicle Re-ID task. Shen et al. [15] proposed a two-stage framework that incorporates complex spatial-temporal information of vehicles to effectively regularize Re-ID results. Yan et al. [6] presented two high-quality vehicle datasets, namely, VD1 and VD2, which contain diverse annotated attributes. They also implemented generalized pairwise and multigrain-based list rankings with multi-attribute classification in a multitask deep learning framework to handle vehicle Re-ID task. Zhou et al. [16] designed a viewpoint-aware attentive multi-view inference (VAMI) model that only requires visual information to solve multi-view vehicle Re-ID problems. While He et al. [17] proposed a simple yet efficient part-regularized discriminative feature-preserving method, which enhances the perceptive capability of subtle discrepancies, and reported promising improvement.

C. Discriminative part-level features

Many recent works [16]–[24] in vehicle Re-ID have used discriminative part-level features and reported encouraging improvement. After deep learning methods dominated the computer vision community, handcrafted part features for fine-grained recognition have declined. Therefore, extracting discriminative part-level features through deep learning methods is widely used by the computer vision community. Some works [18]–[20] in vehicle Re-ID have utilized vehicle key points to learn local region features. Wang *et al.* [18] proposed to exploit 20 key point locations to localize and extract discriminative part-level features. Zhou *et al.* [16] adopted a viewpoint-aware

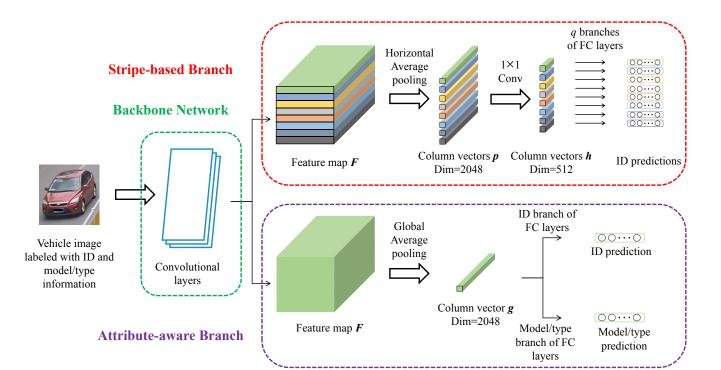


Fig. 2: Diagram of the proposed SAN. In this paper, ResNet-50 is used as the backbone network, which is split into two independent branches that use the same feature map F generated by stacked convolutional layers from the backbone network. In the stripe-based branch, 1×1 Conv refers to 1*1 convolutional layer for reducing the dimension of p. Each dimension-reduced column vector h is inputted into an ID classifier, whereas column vector g is fed into an ID and model/type classifiers. Each classifier in stripe-based and attribute-aware branches is implemented with a fully-connected (FC) layer and a sequential Softmax layer. During training, each classifier is supervised by cross-entropy loss and predicts the identity or model/type of the input vehicle image. During testing, q pieces of h and g are concatenated to form the final descriptor of the input vehicle image.

attention model to select the core regions at different viewpoints of vehicle images. They implemented an effective multiview feature inference by extracting the discriminative partlevel features of the selected core regions. Several recent works [17], [21]–[23] in vehicle Re-ID have stated that specific parts such as windscreen, lights and vehicle brand tend to have much discriminative information. Guo *et al.* [22] proposed a novel two-level attention network supervised by a multigrain ranking loss (TAMR) to learn an efficient feature from windscreen and car-head parts. In [24], different directional part features were utilized for spatial normalization and concatenation to serve as a directional deep learning feature for vehicle Re-ID.

D. Attribute-embedded Re-ID

Attributes have been extensively investigated as the midlevel semantic information to boost vehicle Re-ID task. Several works [16], [25], [26] in vehicle Re-ID have adopted vehicle attributes, such as model and color, to recognize vehicles as important traits. Li *et al.* [25] introduced the attribute recognition into a vehicle Re-ID framework, along with verification and triplet losses. Zheng *et al.* [27] proposed a novel deep network architecture guided by meaningful attributes, including camera views, vehicle types, and colors, for vehicle Re-ID. Zhao *et al.* [28] collected a new vehicle dataset with 21 classes of structural attributes and proposed a novel region of interest (ROIs)-based vehicle Re-ID and retrieval method, in which the deep features of ROIs were extracted on the basis of structural attributes. In addition, re-ranking with attribute information has been used by several scholars [29], [30]. Nguyen *et al.* [29] applied specialized attribute classifiers to narrow down vehicle retrieval results by focusing on specific attributes of a vehicle. Huang *et al.* [30] proposed a viewpoint-aware temporal attention model for vehicle Re-ID, which utilizes deep learning features and metadata attributes from the re-ranking phase for result refinement.

III. PROPOSED METHOD

A. SAN

In this paper, we propose a two-branch deep convolutional neural network to learn efficient feature embedding for vehicle Re-ID. The overall framework of the proposed method is shown in Fig. 2. Given as input a vehicle image, the stacked convolutional layers from the backbone network will automatically form a 3D feature map. A conventional pooling layer is inserted into the stripe-based branch instead of the original global pooling layer, to spatially down-sample the

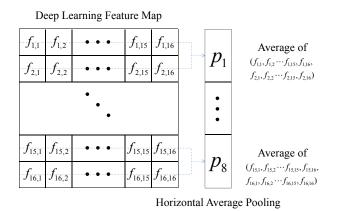


Fig. 3: Schematic diagram of horizontal average pooling operation.

feature map into pieces of column vectors. Then, the column vectors will be dimension-reduced and used to achieve partlevel features. Meanwhile the attribute-aware branch extracts the global feature from the feature map under the supervision of vehicle attribute labels. The details of these components are described below.

1) Backbone Network: Diverse backbone networks (e.g., VGG_CNN_M_1024 [31], Google Inception [32], and ResNet [33]) have been adopted in previous vehicle Re-ID models. In concept, SAN can take any deep convolutional neural network designed for image classification as the backbone network. In this paper, ResNet-50 is used due to its competitive performance and relatively concise architecture. Following the modification strategies in several state-of-the-art person Re-ID models [34], [35], the last spatial down-sampling operation in the backbone network is set to 1 to obtain a feature map with high spatial size. High spatial resolution always enriches the granularity of feature.

2) Stripe-based Branch: Height-wise partition is a common strategy in person Re-ID models, because the human body can be divided into several meaningful parts (e.g., head, thorax, legs, and feet). Similar to a human body, a car body can be roughly divided into several meaningful parts in the vertical axis (e.g., ceiling, windshield, header panel, and wheels). Therefore, a horizontal average pooling layer and a dimensionreduced convolutional layer in the stripe-based branch are designed to extract the part-level features of vehicle images in the vertical axis. The basic feature map of activations produced by the backbone network is assumed to be $F \in \mathbb{R}^{m \times m \times c}$, where m and c represent the height/width, and channel sizes, respectively. In addition, the vector of activations viewed along the channel axis is defined as a column vector. The horizontal average pooling and dimension-reduced convolutional layers can be described as follows.

i) Horizontal Average Pooling Layer: The horizontal average pooling layer partitions F into q horizontal stripes and averages all column vectors in a same stripe into a single part-level column vector p_i ($i = 1, 2, \dots, q$, the subscripts will be omitted unless necessary). Combine all part-level column vectors together to obtain the horizontal

average pooling feature map $P \in \mathbb{R}^{q \times 1 \times c}$, as shown in Fig. 3. For example, p_1 is equal to the average of $f_{1,1}, f_{1,2} \cdots f_{1,15}, f_{1,16}, f_{2,1}, f_{2,2} \cdots f_{2,15}, f_{2,16}$, that is, $p_1 = \frac{1}{32}(f_{1,1} + f_{1,2} + \cdots + f_{1,15} + f_{1,16} + f_{2,1} + f_{2,2} + \cdots + f_{2,15} + f_{2,16})$.

ii) **Dimension-reduced Convolutional Layer**: If each partlevel column vector p is directly inputted to a classifier, the vehicle Re-ID model will incur too high computational resources. Moreover, several state-of-the-art person Re-ID works [34], [36] have attempted to insert a convolutional layer before the classifier to reduce feature dimension and reported promising results. On the basis of such modification strategies, a dimension-reduced convolutional layer is used in the proposed network to reduce the dimension of p, and the dimension-reduced column vectors h are set to 512-dim.

Given that the horizontal average pooling layer uses an average pooling operation, the forward and backward propagations can be briefly introduced as follows. Assume that the input feature map of an average pooling layer is $F = [F_1, F_2, \dots, F_m]^T \in \mathbb{R}^{m \times m}$, the average pooling window size is $2 \times m$, and the output feature map is $P \in \mathbb{R}^{\frac{m}{2} \times 1} = [p_1, p_2, \dots, p_{\frac{m}{2}}]^T$. Then, the forward propagation of this average pooling layer can be calculated as follows:

$$p_i = \frac{1}{2m} \sum_{j=2i-1}^{2i} \sum_{k=1}^{m} F_{j,k},$$
(1)

where p_i is the *i*-th element of P, and $F_{j,k}$ is the *k*-th element of the *j*-th row vector of F. On the basis of the chain rule, the backward propagation of this average pooling layer can be calculated as follows:

1

$$\frac{\partial L}{\partial F_{2i-1,1}} = \frac{\partial L}{\partial p_i} \frac{\partial p_i}{\partial F_{2i-1,1}} = \frac{1}{2m} \frac{\partial L}{\partial p_i},$$
...
$$\frac{\partial L}{\partial F_{2i-1,m}} = \frac{\partial L}{\partial p_i} \frac{\partial p_i}{\partial F_{2i-1,m}} = \frac{1}{2m} \frac{\partial L}{\partial p_i},$$

$$\frac{\partial L}{\partial F_{2i,1}} = \frac{\partial L}{\partial p_i} \frac{\partial p_i}{\partial F_{2i,1}} = \frac{1}{2m} \frac{\partial L}{\partial p_i},$$

$$\frac{\partial L}{\partial F_{2i,m}} = \frac{\partial L}{\partial p_i} \frac{\partial p_i}{\partial F_{2i,m}} = \frac{1}{2m} \frac{\partial L}{\partial p_i},$$
(2)

and the matrix form can be formulated as follows:

$$\frac{\partial L}{\partial F_{2i-1}} = \frac{1}{2m} \left[\frac{\partial L}{\partial p_i}, \frac{\partial L}{\partial p_i}, \cdots, \frac{\partial L}{\partial p_i} \right],$$
$$\frac{\partial L}{\partial F_{2i}} = \frac{1}{2m} \left[\frac{\partial L}{\partial p_i}, \frac{\partial L}{\partial p_i}, \cdots, \frac{\partial L}{\partial p_i} \right], \tag{3}$$

where $F_{2i-1} = [F_{2i-1,1}, F_{2i-1,2}, \dots, F_{2i-1,m}]$ is the (2i-1)th row vector of F, and L is the loss function (i.e., Eq. (4)) of the overall learning framework, which will be discussed in the following subsection.

3) Attribute-aware Branch: Given that the vehicle's attributes (i.e., ID, model, and type) are not absolutely mutually exclusive, multi-attribute prediction essentially becomes a multi-label classification problem. In the attribute-aware branch, a global average pooling layer is used to obtain the

global features of the input vehicle images. After the global average pooling layer, the branch is divided into two parts. Each part contains a fully-connected layer, with K neuron units to predict K-classes, respectively.

The vehicle's attributes are utilized in the attribute-aware branch to extract the global feature. However, not all the images in the VehicleID dataset are labeled with the vehicle model attribute; only 90186 vehicle images in the training set are annotated with model information while the others are not. To solve the missing model label problem, DenseNet121 [37] is adopted to predict the model labels of the vehicle images without model annotations. During the training phase, the DenseNet121 model is trained by images with ID and model annotations and supervised by cross-entropy loss to predict the identity and model of the input vehicle image. During the testing phase, the DenseNet121 model predicts the soft-label of the vehicle image without model annotation. Here, the model label of vehicle image is predicted by the model instead of being manually labeled, hence, we name the predicted model label of the vehicle image as soft-label.

On the basis of the aforementioned backbone network, stripe-based branch and attribute-aware branch, the SAN is constructed, which consists of horizontal average pooling and dimension-reduced convolutional Layers, as shown in Fig. 2.

Last but not least, the effectiveness of the horizontal average pooling layer in suppressing the horizontal viewpoint variations can be explained as follows. In the proposed method, the backbone network transforms an input vehicle image I with size $256 \times 256 \times 3$ (i.e., height \times width \times channel) into a feature map F of $16 \times 16 \times 2048$. For the feature map F, the horizontal average pooling layer further obtains the average of every two rows of F to form the output feature map Pof $8 \times 1 \times 2048$. Each element of the output feature map P is a stable feature (i.e., the mean value of every two rows) calculated from a large horizontal stripe reception field (i.e., height \times width = 32 \times 256), which covers the entire input image in the horizontal direction. Consequently, the proposed horizontal average pooling layer becomes more robust to the appearance changes caused by horizontal viewpoint variations. Therefore, the proposed method can comprehensively describe an input image in the horizontal direction by using a horizontal average pooling layer.

B. Loss Function

Similar to [26] and [36], the Softmax function is utilized to predict the identity or model/type of the input vehicle image. Assuming that the input vehicle image is I, the vehicle image with model annotation is I_m , and the vehicle image with model soft-label is I_s . Here, the loss function of the proposed method can be expressed as follows:

$$L = \sum_{i=1}^{q} L_i + L_{ID} + L_{Model},$$
 (4)

where q is the number of stripes; L_i represents the crossentropy loss of the *i*-th stripe in the stripe-based branch; and L_{ID} and L_{Model} are the cross-entropy losses of the ID and model/type branches in the attribute-aware branch, respectively. In our experiments, L_i , L_{ID} and L_{Model} are formulated as follows:

$$L_{i} = -\sum_{k=1}^{K_{i}} log(p(k_{i}))q(k_{i}),$$
(5)

$$L_{ID} = -\sum_{c=1}^{C} log(p(c))q(c),$$
 (6)

$$L_{Model} = \begin{cases} -\sum_{m=1}^{M} log(p(m))q(m), I = I_m \\ -\sum_{m=1}^{M} log(p(m))s(m), I = I_s, \end{cases}$$
(7)

where K_i is the class number of *i*-th stripe; C and M are the class numbers of the ID and model/type branches in the attribute-aware branch, respectively; $p(k_i), p(c), p(m) \in$ [0,1] are the *i*-th stripe prediction probability of class k, the ID branch prediction probability of class c, and the model/type branch prediction probability of class m, respectively; $q(k_i), q(c)$ are the ground truth label distribution of the *i*-th stripe and ID branch; and q(m), s(m) are the ground truth label distribution and the ground truth soft-label distribution of the model/type branch, respectively. $q(k_i), q(m), s(m)$ can be formulated as follows (q(c) can be calculated by Eq. (8) as well):

$$q(k_i) = \begin{cases} 0, k_i \neq y_i \\ 1, k_i = y_i, \end{cases}$$
(8)

$$q(m) = \begin{cases} 0, m \neq y_m \\ 1, m = y_m, \end{cases}$$
(9)

$$s(m) = \begin{cases} 0, m \neq y_s \\ 1, m = y_s, \end{cases}$$
(10)

where y_i is the ground truth ID label, y_m is the ground truth model label, and y_s is the ground truth model soft-label. All terms, except the ground truth term, will not be considered in Eq. (5)(6)(7). Thus, cross-entropy losses L_i , L_{ID} , and L_{Model} can be simplified as:

$$L_i = -\log(p(y_i)), \tag{11}$$

$$L_{ID} = -log(p(y_i)), \tag{12}$$

$$L_{Model} = \begin{cases} -log(p(y_m)), I = I_m \\ -log(p(y_s)), I = I_s. \end{cases}$$
(13)

IV. EXPERIMENTS

In this section, we initially perform ablation studies on VehicleID [1] and VeRi [2] datasets to validate the benefit of each branch of SAN both quantitatively and qualitatively. Then, we list the comparisons with various state-of-the-art vehicle Re-ID methods to demonstrate the superiority of SAN. In our experiments, the Euclidean distance is used to measure the similarity of a vehicle pair described using part-level and global features.

TABLE I: Detailed results (%) of ablation study on VehicleID and VeRi. Components marked with " \checkmark " are used in each model. Here, L_{ID} stands for the attribute-aware branch only with ID cross-entropy loss, whereas L_{Model} stands for the attribute-aware branch only with model cross-entropy loss.

Settings	Striped-based Branch			attribute-aware Branch		VehicleID					VeRi			
	q=2	q=4 q	q=8	L _{ID}	L_{Model}	Test = 800		Test = 1600		Test = 2400		mAP	r=1	r=5
			q =0			r=1	r=5	r=1	r=5	r=1	r=5		1-1	1-5
ResNet-50				\checkmark		68.0	82.1	66.9	79.6	62.2	76.8	61.0	89.2	95.5
				\checkmark	\checkmark	76.1	90.9	73.7	88.0	70.9	85.4	66.7	90.3	95.8
	\checkmark					74.0	88.2	73.3	85.7	71.6	82.7	67.0	92.1	96.4
		\checkmark				74.6	90.2	74.1	87.0	72.6	83.2	67.4	92.1	96.4
			\checkmark			76.1	91.6	75.1	87.4	73.4	84.9	70.1	93.2	97.0
			\checkmark	\checkmark	\checkmark	79.7	94.3	78.4	91.3	75.6	88.3	72.5	93.3	97.1

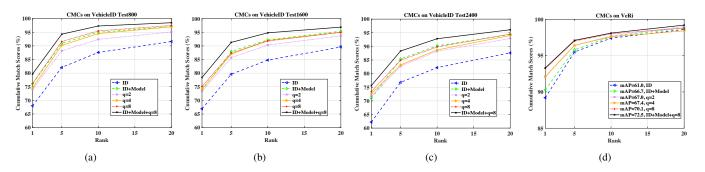


Fig. 4: Cumulative matching characteristic (CMC) curve of ablation study on (a) Test800, (b) Test1600, and (c) Test2400 of VehicleID and (d) VeRi.

A. Datasets and Evaluation Protocols

Datasets. We choose two of the most common vehicle datasets in our experiments, namely, VehicleID and VeRi:

VehicleID: This dataset contains 221,763 daytime images of 26,267 vehicles captured by multiple real-world surveillance cameras distributed in a small city of China. Each vehicle is captured from either the front or back viewpoint. All images are labelled with vehicle ID; however, not all the images are labelled with the vehicle model. A total of 250 models are annotated as attributes. The VehicleID dataset is divided into a training subset containing 110,178 images of 13,134 subjects and three testing subsets, namely, Test800, Test1600, and Test2400, to evaluate the performance in different data scales. Test800 contains 800 gallery and 6,532 probe images of 800 subjects. Test1600 comprises 1,600 gallery and 11,395 probe images of 1,600 subjects. Test2400 includes 2,400 gallery and 17,638 probe images of 2,400 subjects.

VeRi: This dataset contains over 50,000 images of 776 vehicles captured by 20 cameras in unconstrained traffic scenarios. Each vehicle is captured by 2-18 cameras under different viewpoints, illuminations, occlusions, and resolutions. The images are annotated with vehicle ID and type. Nine types are annotated as attributes. The VeRi dataset is divided into a training subset containing 37,781 images of 576 subjects and a testing subset with 13,257 images of 200 subjects. For the evaluation, one image of each vehicle captured from each camera is applied as a query. Then, a query set containing 1,678 images of 200 subjects and a gallery including 11,579 images of 200 subjects are finally obtained.

Evaluation Protocols. Following the general evaluation protocols in the Re-ID field, the Cumulative Matching Characteristic (CMC) curve and mean Average Precision (mAP) are adopted to obtain a fair comparison with the existing methods. CMC is an estimation of finding the correct match in the top K returned results. mAP is a comprehensive index which considers both the precision and recall of the results.

B. Ablation Studies

First, we conduct comparison experiments to validate the effectiveness of the attribute-aware branch. Then, we verify the benefits of the stripe-based branch. The detailed results of the ablation studies are illustrated in Table I. Moreover, we also plot the CMC curve in Fig. 4 to show the detailed match rate results from top 1 to top 20 in the three test sets of VehicleID and VeRi. The notations q = 2, q = 4, or q = 8 indicate that the number of branches in the stripe-based branch is set to 2, 4, or 8, respectively.

1) Effectiveness of the Attribute-aware Branch: To validate the effectiveness and superiority of the attribute-aware branch, we compare it with our baseline (i.e., ID cross-entropy loss based on ResNet-50), which is shown in the first row of Table I. As shown in Table I, although models with L_{ID} have already reached a considerably higher accuracy compared with the results reported in [16], [22], the proposed attributeaware branch, which includes L_{ID} and L_{Model} , demonstrate further improvement. In comparison with the baseline with only L_{ID} , the improvement of the attribute-aware branch under the three test sets of VehicleID in terms of Rank-1




Fig. 5: Visualization of the effectiveness of two-branch stripe-based and attribute-aware network. From left to right: input image, feature map of baseline only with L_{ID} , feature maps of attribute-aware and stripe-based branches, and feature map of the proposed SAN. In comparison with the baseline, the attribute-aware branch focuses more on the car-head part, which contains headlights, logo and license plate area. Local identity details, such as inspection marks on windscreen and use traces on car head, can be spotted only by the stripe-based branch. SAN, which consists of attribute-aware and stripe-based branches, further enhances these discriminative local details considerably.

accuracy is 8.1%, 6.8%, and 5.7%, respectively. On VeRi, the improvements in Rank-1 and mAP are 1.1% and 5.7%, respectively. The consistent performance improvement on both datasets confirms the superiority of the proposed attribute-aware branch. Thus, the correctness of adding discriminative vehicle attribute information to the Re-ID model for structured feature embedding learning is demonstrated.

Furthermore, we conduct qualitative visualization experiments on the two branches of SAN to determine how the proposed two-branch stripe-based and attribute-aware network works. The feature maps after the first max-pooling layer in the backbone network are visualized because the feature maps of the following layers become increasingly abstract as the layer deepens. For the feature maps of the baseline, stripebased branch, attribute-aware branch, and SAN, the most active channel in the feature map of SAN is selected, and the corresponding channel of baseline, stripe-based branch and attribute-aware branch are visualized. As shown in Fig. 5, the baseline model only focuses on the outline of the vehicle and ignores subtle details. Compared to the baseline model, the attribute-aware branch focuses more on the car-head region. In this branch, some subtle clues in the car-head region that can identify a vehicle (e.g., headlights, logo, and personalized decorations) are highly enhanced. Furthermore, this branch pays more attention on the global vehicle shape information, which is beneficial for vehicle model classification. The visualization results strongly prove the effectiveness of the proposed attribute-aware branch.

2) Effectiveness of the Stripe-based Branch: The next contribution needing to be investigated is the effectiveness of the stripe-based branch, which is realized by the horizontal average pooling and dimension-reduced convolutional layers. Thus, we conduct ablation experiments to evaluate the benefit of the stripe-based branch quantitatively by removing the attribute-aware branch from the SAN model. As shown in Fig. 2, q determines the granularity of the part-level features. Therefore, contrast experiments should be conducted to determine the number of q that will produce the most improvement. As shown in Table I, as q increases, the retrieval accuracy improves. When q = 8, the accuracy reaches the highest point; hence, this value actually promotes the discriminative ability of the part-level features most.

As shown in Table I, in comparison with the baseline with only L_{ID} , the stripe-based branch with q = 8 exhibits 8.1%, 8.2%, and 11.2% improvement in Rank-1 accuracy under the three test sets of VehicleID. On VeRi, the improvements in Rank-1 and mAP are 4.0% and 9.1%, respectively. The improvement in large and arduous test sets is larger than that in small and easy ones, which demonstrates the robustness and scalability of the stripe-based branch. This finding validates the effectiveness and essentiality of the stripe-based branch. Moreover, as Fig. 5 illustrates, compared with the baseline model, the stripe-based branch focuses more on the windshield region, which contains nearly all the subtle yet discriminative traces (e.g., personalized decorations, inspection marks, and damage traces) that play a major role in vehicle Re-ID. The visualization result strongly proves the effectiveness of the proposed striped-based branch, as well as reveals the causes of the considerable improvements.

Finally, we combine the attribute-aware branch and stripebased branch with q = 8 together to get the best performance and evaluate it on both VehicleID and VeRi datasets. On VehicleID, the final Rank-1 accuracies on three test sets are 79.7%, 78.4%, 75.6%, respectively; whereas on VeRi, the final

	Test :	= 800	Test =	= 1600	Test = 2400		
Methods	r=1	r=5	r=1	r=5	r=1	r=5	
BOW-CN [38]	13.14	22.69	12.94	21.09	10.20	17.89	
LOMO [39]	19.74	32.14	18.95	29.46	15.26	25.63	
GoogLeNet [40]	47.90	67.43	43.45	63.53	38.24	59.51	
NuFACT [41]	48.90	69.51	43.64	65.34	38.63	60.72	
FACT [3]	49.53	67.96	44.63	64.19	39.91	60.49	
DRDL [1]	49.0	73.5	42.8	66.8	38.2	61.6	
VAMI [16]	63.12	83.25	52.87	75.12	47.34	70.29	
TAMR [22]	66.02	79.71	62.90	76.80	59.69	73.87	
QD-DLF [24]	72.32	92.48	70.66	88.90	64.14	83.37	
PN [17]	78.4	92.3	75.0	88.3	74.2	86.4	
SAN (ours)	79.7	94.3	78.4	91.3	75.6	88.3	

TABLE II: Comparison (%) with State-of-the-art Methods onVehicleID

mAP and Rank-1 accuracy are 72.5% and 93.3%, respectively. As shown in Fig. 5, the car-head and windshield regions are both activated in SAN. Thus, subtle yet discriminative traces in both regions are spotted by the SAN model. In conclusion, the proposed SAN provides evident benefits for vehicle Re-ID tasks.

C. Comparison with State-of-the-art Methods

1) Comparison on VehicleID: The performance comparison of the proposed SAN and several state-of-art methods under the VehicleID database is shown in Table II. It can be observed that the proposed SAN acquires the highest Rank-1 identification rates (i.e., 79.7%, 78.4%, and 75.6% for Test800, Test1600, and Test2400, respectively) and Rank-5 identification rates (i.e., 94.3%, 91.3%, and 88.3%, for Test800, Test1600, and Test2400, respectively) among the compared methods. The details of the analysis results are discussed below.

Firstly, it can be found that deep learning-based methods (i.e., GoogLeNet [40], NuFACT [41], FACT [3], DRDL [1], VAMI [16], TAMR [22], QD-DLF [24], and PN [17]) are superior to traditional methods (i.e., BOW-CN [38] and LOMO [39]) in the VehicleID database.

Secondly, the proposed SAN method outperforms all deep learning-based methods under comparison, including GoogLeNet [40], NuFACT [41], FACT [3], DRDL [1], VAMI [16], TAMR [22], QD-DLF [24], and PN [17], on the three test sets under the VehicleID database. Specifically, PN [17], which is the top deep learning-based vehicle Re-ID method, has reached 78.4%, 75.0%, and 74.2% Rank-1 identification rates on Test800, Test1600, and Test2400, respectively, which are much higher than other deep learning-based vehicle Re-ID methods. However, these rates, as well as the Rank-5 identification rates, have been surpassed by the proposed SAN.

2) Comparison on VeRi: Table III shows the comparison results of the proposed SAN and the existing state-of-art methods under the VeRi database. It can be observed that the proposed SAN acquires the highest mAP (72.5%), Rank-1 identification rate (93.3%), and Rank-5 identification rate (97.1%) among all methods. The details of the analysis results are discussed below.

TABLE III: Comparison (%) with State-of-the-art Methods on VeRi

Methods	mAP	r=1	r=5
LOMO [39]	9.64	25.33	46.48
BOW-CN [38]	12.20	33.91	53.69
GoogLeNet [40]	17.89	52.32	72.17
FACT [3]	18.75	52.21	72.88
DenseNet121 [37]	45.06	80.27	91.12
NuFACT [41]	48.47	76.76	91.42
VAMI [16]	50.13	77.03	90.82
PROVID [41]	53.42	81.56	95.11
Siamese-CNN+Path-LSTM [15]	58.27	83.49	90.04
QD-DLF [24]	61.83	88.50	94.46
SAN (ours)	72.5	93.3	97.1

Firstly, in comparison with those handcrafted feature representation methods (i.e., LOMO [39] and BOW-CN [38]), the proposed SAN method consistently defeats LOMO [39] and BOW-CN [38] by higher mAP, Rank-1 identification rate and Rank-5 identification rate.

Secondly, compared with those single-modal deep learning based vehicle Re-ID methods (i.e., GoogLeNet [40], FACT [3], DenseNet121 [37], NuFACT [41], VAMI [16], and QD-DLF [24]), the proposed SAN method demonstrates a higher accuracy improvement. Specifically, QD-DLF [24], which is the top single-modal deep learning-based vehicle Re-ID method, only obtains an mAP of 61.82%, a Rank-1 ID rate of 88.50%, and a Rank-5 ID rate of 94.46%, which are considerably lower than those of the proposed SAN method. Moreover, it can be seen that VAMI [16] and QD-DLF [24] do not obviously exhibit the superiority on the VeRi database, although they specially consider the discriminative part-level features.

Thirdly, the proposed SAN method obviously defeats those multi-modal deep learning-based vehicle Re-ID methods (i.e., PROVID [41] and Siamese-CNN+Path-LSTM [15]) in terms of higher mAP, Rank-1 identification rate, and Rank-5 identification rate.

V. CONCLUSION

In this paper, we propose a two-branch SAN to learn efficient feature embedding for vehicle Re-ID. The SAN includes two branches, namely, stripe-based branch and attributeaware branch. On the one hand, horizontal average pooling and dimension-reduced convolutional layers are inserted into the stripe-based branch to achieve part-level features. The attribute-aware branch, on the other hand, extract global feature under the supervision of vehicle attribute labels. The partlevel and global features are then concatenated together to form the final descriptor of the input image for vehicle Re-ID. Using the deep learning feature learned by the proposed SAN, the adverse effect of the horizontal viewpoint variations is effectively resisted, and the vehicle Re-ID performance is greatly improved. Extensive component analysis and comparison experiments on VeRi and VehicleID databases demonstrate that the proposed method is superior to the existing state-ofthe-art vehicle Re-ID methods.

ACKNOWLEDGMENT

The authors would like to gratefully acknowledge the National Natural Science Foundation of China (Grant Nos. 61633019) and the Science Foundation of Chinese Aerospace Industry (Grant Nos. JCKY2018204B053).

REFERENCES

- H. Liu, Y. Tian, Y. Yang, L. Pang, and T. Huang, "Deep relative distance learning: Tell the difference between similar vehicles," in *Proceedings* of the IEEE Conference on Computer Vision and Pattern Recognition, 2016, pp. 2167–2175.
- [2] X. Liu, W. Liu, T. Mei, and H. Ma, "A deep learning-based approach to progressive vehicle re-identification for urban surveillance," in *European Conference on Computer Vision*. Springer, 2016, pp. 869–884.
- [3] X. Liu, W. Liu, H. Ma, and H. Fu, "Large-scale vehicle re-identification in urban surveillance videos," in 2016 IEEE International Conference on Multimedia and Expo (ICME). IEEE, 2016, pp. 1–6.
- [4] D. Zapletal and A. Herout, "Vehicle re-identification for automatic video traffic surveillance," in *Proceedings of the IEEE Conference on Computer Vision and Pattern Recognition Workshops*, 2016, pp. 25–31.
- [5] Y. Yuan, K. Yang, and C. Zhang, "Hard-aware deeply cascaded embedding," in *Proceedings of the IEEE international conference on computer* vision, 2017, pp. 814–823.
- [6] K. Yan, Y. Tian, Y. Wang, W. Zeng, and T. Huang, "Exploiting multi-grain ranking constraints for precisely searching visually-similar vehicles," in *Proceedings of the IEEE International Conference on Computer Vision*, 2017, pp. 562–570.
- [7] Q. Xu, K. Yan, and Y. Tian, "Learning a repression network for precise vehicle search," *arXiv preprint arXiv:1708.02386*, 2017.
- [8] D. Cheng, Y. Gong, S. Zhou, J. Wang, and N. Zheng, "Person reidentification by multi-channel parts-based cnn with improved triplet loss function," in *Proceedings of the iEEE conference on computer vision* and pattern recognition, 2016, pp. 1335–1344.
- [9] F. Zhu, X. Kong, L. Zheng, H. Fu, and Q. Tian, "Part-based deep hashing for large-scale person re-identification," *IEEE Transactions on Image Processing*, vol. 26, no. 10, pp. 4806–4817, 2017.
- [10] A. Schumann and R. Stiefelhagen, "Person re-identification by deep learning attribute-complementary information," in *Proceedings of the IEEE Conference on Computer Vision and Pattern Recognition Workshops*, 2017, pp. 20–28.
- [11] C. Su, F. Yang, S. Zhang, Q. Tian, L. S. Davis, and W. Gao, "Multitask learning with low rank attribute embedding for multi-camera person re-identification," *IEEE transactions on pattern analysis and machine intelligence*, vol. 40, no. 5, pp. 1167–1181, 2017.
- [12] J. Almazan, B. Gajic, N. Murray, and D. Larlus, "Re-id done right: towards good practices for person re-identification," *arXiv preprint arXiv:1801.05339*, 2018.
- [13] Y. Bai, Y. Lou, F. Gao, S. Wang, Y. Wu, and L.-Y. Duan, "Groupsensitive triplet embedding for vehicle reidentification," *IEEE Transactions on Multimedia*, vol. 20, no. 9, pp. 2385–2399, 2018.
- [14] R. Kumar, E. Weill, F. Aghdasi, and P. Sriram, "Vehicle reidentification: an efficient baseline using triplet embedding," arXiv preprint arXiv:1901.01015, 2019.
- [15] Y. Shen, T. Xiao, H. Li, S. Yi, and X. Wang, "Learning deep neural networks for vehicle re-id with visual-spatio-temporal path proposals," in *Proceedings of the IEEE International Conference on Computer Vision*, 2017, pp. 1900–1909.
- [16] Y. Zhou, L. Shao, and A. Dhabi, "Viewpoint-aware attentive multi-view inference for vehicle re-identification," in *Proc. IEEE Conf. Comp. Vis. Patt. Recogn*, vol. 2, 2018.
- [17] B. He, J. Li, Y. Zhao, and Y. Tian, "Part-regularized near-duplicate vehicle re-identification," in *Proceedings of the IEEE Conference on Computer Vision and Pattern Recognition*, 2019, pp. 3997–4005.
- [18] Z. Wang, L. Tang, X. Liu, Z. Yao, and X. Wang, "Orientation invariant feature embedding and spatial temporal regularization for vehicle reidentification," in *IEEE International Conference on Computer Vision*, 2017.
- [19] P. Khorramshahi, N. Peri, A. Kumar, A. Shah, and R. Chellappa, "Attention driven vehicle re-identification and unsupervised anomaly detection for traffic understanding," in *Proceedings of the IEEE Conference on Computer Vision and Pattern Recognition Workshops*, 2019, pp. 239– 246.

- [20] P. Khorramshahi, A. Kumar, N. Peri, S. S. Rambhatla, J.-C. Chen, and R. Chellappa, "A dual path modelwith adaptive attention for vehicle re-identification," *arXiv preprint arXiv:1905.03397*, 2019.
- [21] P. Wang, B. Jiao, L. Yang, Y. Yang, S. Zhang, W. Wei, and Y. Zhang, "Vehicle re-identification in aerial imagery: Dataset and approach," *arXiv* preprint arXiv:1904.01400, 2019.
- [22] H. Guo, K. Zhu, M. Tang, and J. Wang, "Two-level attention network with multi-grain ranking loss for vehicle re-identification," *IEEE Transactions on Image Processing*, 2019.
- [23] S. Teng, X. Liu, S. Zhang, and Q. Huang, "Scan: Spatial and channel attention network for vehicle re-identification," in *Pacific Rim Conference* on Multimedia. Springer, 2018, pp. 350–361.
- [24] J. Zhu, H. Zeng, J. Huang, S. Liao, Z. Lei, C. Cai, and L. Zheng, "Vehicle re-identification using quadruple directional deep learning features," *IEEE Transactions on Intelligent Transportation Systems*, 2019.
- [25] Y. Li, Y. Li, H. Yan, and J. Liu, "Deep joint discriminative learning for vehicle re-identification and retrieval," in 2017 IEEE International Conference on Image Processing (ICIP). IEEE, 2017, pp. 395–399.
- [26] J. Hou, H. Zeng, L. Cai, J. Zhu, J. Chen, and K.-K. Ma, "Multilabel learning with multi-label smoothing regularization for vehicle reidentification," *Neurocomputing*, vol. 345, pp. 15–22, 2019.
- [27] A. Zheng, X. Lin, C. Li, R. He, and J. Tang, "Attributes guided feature learning for vehicle re-identification," arXiv preprint arXiv:1905.08997, 2019.
- [28] Y. Zhao, C. Shen, H. Wang, and S. Chen, "Structural analysis of attributes for vehicle re-identification and retrieval," *IEEE Transactions* on *Intelligent Transportation Systems*, 2019.
- [29] K.-T. Nguyen, T.-H. Hoang, M.-T. Tran, T.-N. Le, N.-M. Bui, T.-L. Do, V.-K. Vo-Ho, Q.-A. Luong, M.-K. Tran, T.-A. Nguyen *et al.*, "Vehicle re-identification with learned representation and spatial verification and abnormality detection with multi-adaptive vehicle detectors for traffic video analysis," in *Proceedings of the IEEE Conference on Computer Vision and Pattern Recognition Workshops*, 2019, pp. 363–372.
- [30] T.-W. Huang, J. Cai, H. Yang, H.-M. Hsu, and J.-N. Hwang, "Multi-view vehicle re-identification using temporal attention model and metadata reranking," in AI City Challenge Workshop, IEEE/CVF Computer Vision and Pattern Recognition (CVPR) Conference, Long Beach, California, 2019.
- [31] K. Chatfield, K. Simonyan, A. Vedaldi, and A. Zisserman, "Return of the devil in the details: Delving deep into convolutional nets," *arXiv* preprint arXiv:1405.3531, 2014.
- [32] C. Szegedy, S. Ioffe, V. Vanhoucke, and A. A. Alemi, "Inception-v4, inception-resnet and the impact of residual connections on learning," in *Thirty-First AAAI Conference on Artificial Intelligence*, 2017.
- [33] K. He, X. Zhang, S. Ren, and J. Sun, "Deep residual learning for image recognition," in *Proceedings of the IEEE conference on computer vision* and pattern recognition, 2016, pp. 770–778.
- [34] Y. Sun, L. Zheng, Y. Yang, Q. Tian, and S. Wang, "Beyond part models: Person retrieval with refined part pooling (and a strong convolutional baseline)," in *Proceedings of the European Conference on Computer Vision (ECCV)*, 2018, pp. 480–496.
- [35] H. Luo, Y. Gu, X. Liao, S. Lai, and W. Jiang, "Bag of tricks and a strong baseline for deep person re-identification," in *Proceedings of the IEEE Conference on Computer Vision and Pattern Recognition Workshops*, 2019, pp. 0–0.
- [36] H. Chen, B. Lagadec, and F. Bremond, "Partition and reunion: A twobranch neural network for vehicle re-identification," in *Proceedings* of the IEEE Conference on Computer Vision and Pattern Recognition Workshops, 2019, pp. 184–192.
- [37] G. Huang, Z. Liu, L. Van Der Maaten, and K. Q. Weinberger, "Densely connected convolutional networks," in *Proceedings of the IEEE conference on computer vision and pattern recognition*, 2017, pp. 4700–4708.
- [38] L. Zheng, L. Shen, L. Tian, S. Wang, J. Wang, and Q. Tian, "Scalable person re-identification: A benchmark," in *Proceedings of the IEEE international conference on computer vision*, 2015, pp. 1116–1124.
- [39] S. Liao, Y. Hu, X. Zhu, and S. Z. Li, "Person re-identification by local maximal occurrence representation and metric learning," in *Proceedings* of the IEEE conference on computer vision and pattern recognition, 2015, pp. 2197–2206.
- [40] L. Yang, P. Luo, C. Change Loy, and X. Tang, "A large-scale car dataset for fine-grained categorization and verification," in *Proceedings of the IEEE Conference on Computer Vision and Pattern Recognition*, 2015, pp. 3973–3981.
- [41] X. Liu, W. Liu, T. Mei, and H. Ma, "Provid: Progressive and multimodal vehicle reidentification for large-scale urban surveillance," *IEEE Transactions on Multimedia*, vol. 20, no. 3, pp. 645–658, 2017.