Linking emotions to behaviors through deep transfer learning

Haoqi Li¹, Brian Baucom², and Panayiotis Georgiou¹

¹Department of Electrical and Computer Engineering, University of Southern California, Los Angeles, California, United States

²Department of Psychology, University of Utah, Salt Lake City, Utah, United States

Corresponding author: Haoqi Li¹

Email address: haoqili@usc.edu

ABSTRACT

Human behavior refers to the way humans act and interact. Understanding human behavior is a cornerstone of observational practice, especially in psychotherapy. An important cue of behavior analysis is the dynamical changes of emotions during the conversation. Domain experts integrate emotional information in a highly nonlinear manner, thus, it is challenging to explicitly quantify the relationship between emotions and behaviors. In this work, we employ deep transfer learning to analyze their inferential capacity and contextual importance. We first train a network to quantify emotions from acoustic signals and then use information from the emotion recognition network as features for behavior recognition. We treat this emotion-related information as behavioral primitives and further train higher level layers towards behavior quantification. Through our analysis, we find that emotion-related information is an important cue for behavior by constraining (or not) the neural networks' contextual view of the data. This demonstrates that the sequence of emotions is critical in behavior expression. To achieve these frameworks we employ hybrid architectures of convolutional networks and recurrent networks to extract emotion-related behavior primitives and facilitate automatic behavior recognition from speech.

INTRODUCTION

Human communication includes a range of cues from lexical, acoustic and prosodic, turn taking and emotions to complex behaviors. Behaviors encode many domain-specific aspects of the internal user state, from highly complex interaction dynamics to expressed emotions. These are encoded at multiple resolutions, time scales, and with different levels of complexity. For example, a short speech signal or a single uttered word can convey basic emotions (Ekman, 1992a,b). More complex behaviors require domain specific knowledge and longer observation windows for recognition. This is especially true in task specific behaviors of interest in observational treatment for psychotherapy such as in couples' therapy (Christensen et al., 2004) and suicide risk assessment (Cummins et al., 2015). Behaviors encompass a rich set of information that includes the dynamics of interlocutors and their emotional states, and can often be domain specific. The evaluation and identification of domain specific behaviors (e.g. blame, suicide ideation) can facilitate effective and specific treatments by psychologists. During the observational treatment, annotation of human behavior is a time consuming and complex task. Thus, there have been efforts on automatically recognizing human emotion and behavior states, which resulted in vibrant research topics such as affective computing (Tao and Tan, 2005; Picard, 2003; Sander and Scherer, 2014), social signal processing (Vinciarelli et al., 2009), and behavioral signal processing (BSP) (Narayanan and Georgiou, 2013; Georgiou et al., 2011b). In the task of speech emotion recognition (SER), researchers are combining machine learning techniques to build reliable and accurate affect recognition systems (Schuller, 2018). In the BSP domain, through domain-specific focus on areas such as human communication, mental health and psychology, research targets advances of understanding of higher complexity constructs and helps psychologists to observe and evaluate domain-specific behaviors.

However, despite these efforts on automatic emotion and behavior recognition (see 'Related Work'),

there has been less work on examining the relationship between these two. In fact, many domain specific annotation manuals and instruments (Heavey et al., 2002; Jones and Christensen, 1998; Heyman, 2004) have clear descriptions that state specific basic emotions can be indicators of certain behaviors. Such descriptions are also congruent with how humans process information. For example, when domain experts attempt to quantify complex behaviors, they often employ affective information within the context of the interaction at varying timescales to estimate behaviors of interest (Narayanan and Georgiou, 2013; Tseng et al., 2016).

Moreover, the relationship between behavior and emotion provides an opportunity for (i) transfer learning by employing emotion data, that is easier to obtain, annotate, and less subjective, as the initial modeling task; and (ii) employing emotional information as building blocks, or primitive features, that can describe behavior.

The purpose of this work is to explore the relationship between emotion and behavior through deep neural networks, and further the employ emotion-related information towards behavior quantification. There are many notions of what an "emotion" is. For the purpose of this paper and most research in the field (El Ayadi et al., 2011; Schuller, 2018), the focus is on *basic emotions*, which are defined as cross-culturally recognizable. One commonly used discrete categorization is by Ekman (1992a,b), in which six basic emotions are identified as anger, disgust, fear, happiness, sadness, and surprise. According to theories (Schacter et al., 2011; Scherer, 2005), emotions are states of feeling that result in physical and psychological changes that influence our behaviors.

Behavior, on the other hand, encodes many more layers of complexity: the dynamics of the interlocutors, their perception, appraisal, and expression of emotion, their thinking and problem-solving intents, skills and creativity, the context and knowledge of interlocutors, and their abilities towards emotion regulation (Baumeister et al., 2007, 2010). Behaviors are also domain dependent. In addiction (Baer et al., 2009), for example, a therapist will mostly be interested in the language which reflects changes of addictive habits. In suicide prevention (Cummins et al., 2015), reasons for living and emotional bond are more relevant. In doctor-patient interactions, empathy or bedside manners are more applicable.

In this paper, we will first address the task of basic emotion recognition from speech. Thus we will discuss literature on the notion of emotion (see 'Emotions:') and prior work on emotion recognition (see 'Emotion quantification from speech'). We will then, as our first scientific contribution, describe a system that can label emotional speech (see 'Emotion recognition').

The focus of this paper however is to address the more complex task of behavior analysis. Given behavior is very related to the dynamics, perception, and expression of emotions (Schacter et al., 2011), we believe a study is overdue in establishing the degree to which emotions can predict behavior. We will therefore introduce more analytically the notion of behavior (see 'Behavior:') and describe prior work in behavior recognition (see 'Behavior quantification from speech'), mainly from speech signals. The second task of this paper will be in establishing a model that can predict behaviors from basic emotions. We will investigate the emotion-to-behavior (see 'Context-dependent behavior recognition from emotion labels directly affect behavior (see 'Context-dependent behavior recognition from emotion labels'). We will further investigate if an embedding from the emotion system, representing behaviors but encompassing a wider range of information, can better encode behaviorally meaningful information (see. 'Context-dependent behavior s').

In addition, the notion that behavior is highly dependent on emotional expression also raises the question of how important the sequence of emotional content is in defining behavior. We will investigate this through progressively removing the context from the sequence of emotions in the emotion-to-behavior system (see. 'Reduced context-dependent behavior recognition from emotion-informed embeddings') and study how this affects the automatic behavior classification performance.

BACKGROUND

Emotions: There is no consensus in the literature on a specific definition of emotion. An "emotion" is often taken for granted in itself and, most often, is defined with reference to a list of descriptors such as anger, disgust, happiness, and sadness *etc.* (Cabanac, 2002). Oatley and Jenkins (1996) distinguish emotion from mood or preference by the duration of each kind of state. Two emotion representation models are commonly employed in practice (Schuller, 2018). One is based on the discrete emotion theory, where six basic emotions are isolated from each other, and researchers assume that any emotion can be represented as a mixture of the basic emotions (Cowie et al., 2001). The other model defines emotions via

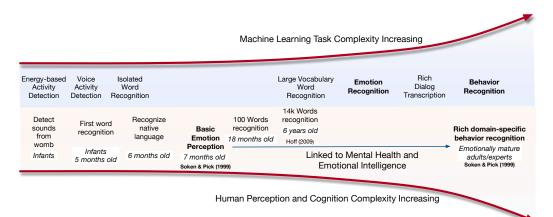
continuous values corresponding to different dimensions which assumes emotions change in a continuous manner and have strong internal connections but blurred boundaries between each other. The two most common dimensions are arousal and valence (Schlosberg, 1954).

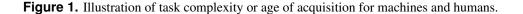
In our work, following related literature, we will refer to basic emotions as emotions that are expressed and perceived through a short observation window. Annotations of such emotions take place without context to ensure that time-scales, back-and-forth interaction dynamics, and domain-specificity is not captured.

Behavior: Behavior is the output of information and signals including but not limited to those: (i) manifested in both overt and covert multimodal cues ("expressions"); and (ii) processed and used by humans explicitly or implicitly ("experience" and "judgment") (Narayanan and Georgiou, 2013; Baumeister et al., 2010). Behaviors encompass significant degrees of emotional perception, facilitation, thinking, understanding and regulation, and are functions of dynamic interactions (Baumeister et al., 2007). Further, such complex behaviors are increasingly domain specific and subjective.

Link between emotions and behavior: Emotions can change frequently and quickly in a short time period (Ekman, 1992a; Mower and Narayanan, 2011). They are internal states that we perceive or express (*e.g.*, through voice or gesture) but are not interactive and actionable. Behaviors, on the other hand, include highly complex dynamics, information from explicit and implicit aspects, are exhibited over longer time scales, and are highly domain specific.

For instance, "happiness", as one of the emotional states, is brought about by generally positive feelings. While within couples therapy domain, behavior "positivity" is defined in (Heavey et al., 2002; Jones and Christensen, 1998) as "Overtly expresses warmth, support, acceptance, affection, positive negotiation".





Those differences apply to both human cognition and machine learning aspects of speech capture, emotion recognition and behavior understanding as shown in Figure 1 (Soken and Pick, 1999; Hoff, 2009). The increased complexity and contextualization of behavior can be seen both in humans as well as machines. For example, babies start to develop basic emotion perception at the age of seven months (Soken and Pick, 1999). However, it takes emotionally mature and emotionally intelligent humans and often trained domain experts to perceive domain-specific behaviors. In Figure 1, we illustrate the complexity for machine processing along with the age-of-acquisition for humans. We see a parallel in the increase in demands of identifying behavior in both cases.

Motivations and goals of this work: The relationship between emotion and behavior is usually implicit and highly nonlinear. Investigating explicit and quantitative associations between behavior and emotions is thus challenging.

In this work, based on the deep neural networks' (DNNs) underlying representative capability (Bengio et al., 2013; Bengio, 2012), we try to analyze and interpret the relationship between emotion and behavior information through data-driven methods. We investigate the possibility of using transfer learning by

employing emotion data as emotional related building blocks, or primitive features, that can describe behavior. Further, we design a deep learning framework that employs a hybrid network structure containing context dependent and reduced contextualization causality models to quantitatively analyze the relationship between basic emotions and complex behaviors.

RELATED WORK

Researchers are combining machine learning techniques to build reliable and accurate emotion and behavior recognition systems. Speech emotion recognition (SER) systems, of importance in humancomputer interactions, enable agents and dialogue systems to act in a more human-like manner as conversational partners (Schuller, 2018). On the other hand, in the domain of behavior signal processing (BSP), efforts have been made in quantitatively understanding and modeling typical, atypical, and distressed human behavior with a specific focus on verbal and non-verbal communicative, affective, and social behaviors (Narayanan and Georgiou, 2013). We will briefly review the related work in the following aspects.

Emotion guantification from speech A dominant modality for emotion expression is speech (Cowie and Cornelius, 2003). Significant efforts (El Ayadi et al., 2011; Beale and Peter, 2008; Schuller et al., 2011) have focused on automatic speech emotion recognition. Traditional emotion recognition systems usually rely on a two-stage approach, in which the feature extraction and classifier training are conducted separately. Recently, deep learning has demonstrated promise in emotion classification tasks (Han et al., 2014; Le and Provost, 2013). Convolutional neural networks (CNNs) have been shown to be particularly effective in learning affective representations directly from speech spectral features (Mao et al., 2014; Anand and Verma, 2015; Huang et al., 2017; Zheng et al., 2015; Aldeneh and Provost, 2017). Mao et al. (2014) proposed to learn CNN filters on spectrally whitened spectrograms by an auto-encoder through unsupervised manners. Aldeneh and Provost (2017) showed that CNNs can be directly applied to temporal low-level acoustic features to identify emotionally salient regions. Anand and Verma (2015) and Huang et al. (2017) compared multiple kinds of convolutional kernel operations, and showed that the full-spectrum temporal convolution is more favorable for speech emotion recognition tasks. In addition, models with hidden Markov model (HMM) (Schuller et al., 2003), recurrent neural networks (RNNs) (Wöllmer et al., 2010; Metallinou et al., 2012; Lee and Tashev, 2015) and the hybrid neural network combining CNNs and RNNs (Lim et al., 2016; Huang and Narayanan, 2017) have also been employed to model emotion affect.

Behavior quantification from speech Behavioral signal processing (BSP) (Narayanan and Georgiou, 2013; Georgiou et al., 2011b) can play a central role in informing human assessment and decision making, especially in assisting domain specialists to observe, evaluate and identify domain-specific human behaviors exhibited over longer time scales. For example, in couples therapy (Black et al., 2013; Nasir et al., 2017b), depression (Gupta et al., 2014; Nasir et al., 2016; Stasak et al., 2016; Tanaka et al., 2017) and suicide risk assessment (Cummins et al., 2015; Venek et al., 2017; Nasir et al., 2018, 2017a), behavior analysis systems help psychologists observe and evaluate domain-specific behaviors during interactions. Li et al. (2016) proposed sparsely connected and disjointly trained deep neural networks to deal with the low-resource data issue in behavior understanding. Unsupervised (Li et al., 2017) and out-of-domain transfer learning (Tseng et al., 2018) have also been employed on behavior understanding tasks. Despite these important and encouraging steps towards behavior quantification, obstacles still remain. Due to the end-to-end nature of recent efforts, low-resource data becomes a dominant limitation (Li et al., 2016; Collobert et al., 2011; Soltau et al., 2017; Heyman et al., 2001). This is exacerbated in BSP scenario by the difficulty of obtaining data due to privacy constraints (Lustgarten, 2015; Narayanan and Georgiou, 2013). Challenges with subjectivity and low interannotator agreement (Busso and Narayanan, 2008; Tseng et al., 2016), especially in micro and macro annotation complicate the learning task. Further, and importantly such end-to-end systems reduce interpretability generalizability and domain transfer (Sculley et al., 2015).

Linking emotion and behavior quantification As mentioned before, domain experts employ information within the context of the interaction at varying timescales to estimate the behaviors of interest (Narayanan and Georgiou, 2013; Tseng et al., 2016). Specific short-term affect, *e.g.*, certain basic emotions, can be indicators of some complex long-term behaviors during manual annotation process (Heavey

et al., 2002; Jones and Christensen, 1998; Heyman, 2004). These vary according to the behavior; for example, negativity is often associated with localized cues (Carney et al., 2007), demand and withdrawal require more context (Heavey et al., 1995), and coercion requires a much longer context beyond a single interaction (Feinberg et al., 2007). Chakravarthula et al. (2019) analyzed behaviors, such as "anger" and "satisfaction", and found that negative behaviors could be quantified using short observation length whereas positive and problem solving behaviors required much longer observation.

In addition, Baumeister et al. (2007, 2010) discussed two kinds of theories: the direct causality model and inner feedback model. Both models emphasize the existence of a relationship between basic emotion and complex behavior. Literature from psychology (Dunlop et al., 2008; Burum and Goldfried, 2007) and social science (Spector and Fox, 2002) also showed that emotion can have impacts and further shape certain complex human behaviors. To connect basic emotion with more complex affective states, Carrillo et al. (2016) identified a relationship between emotional intensity and mood through lexical modality. Khorram et al. (2018) verified the significant correlation between predicted emotion and mood state for individuals with bipolar disorder on acoustic modality. All these indicate that the aggregation and link between basic emotions and complex behaviors is of interest and should be examined.

PROPOSED WORK: BEHAVIORAL PRIMITIVES

Our work consists of three studies for estimation of behavior through emotion information as follows:

- 1. **Context-dependent behavior from emotion labels:** Basic emotion affect labels are directly used to predict long-term behavior labels through a recurrent neural network. This model is used to investigate whether the basic emotion states can be sufficient to infer behaviors.
- Context-dependent behavior from emotion-informed embeddings: Instead of directly using the basic emotion affect labels, we utilize emotion-informed embeddings towards the prediction of behaviors.
- 3. **Reduced context-dependent behavior from emotion-informed embeddings:** Similar to (2) above, we employ emotion-informed embeddings. In this case, however, we investigate the importance of context, by progressively reducing the context provided to the neural network in predicting behavior.

For all three methods, we utilize a hybrid model of convolution and recurrent neural networks that we will describe in more detail below.

Through our work, both emotion labels and emotionally informed embeddings will be regarded as a type of behavior primitive, that we call *Basic Affect Behavioral Primitive Information* (or *Behavioral Primitives* for short, BP).

An important step in obtaining the above BP is the underlying emotion recognition system. We thus first propose and train a robust *Multi-Emotion Regression Network* (ER) using convolutional neural network (CNN), which is described in detail in the following subsection.

Emotion recognition

In order to extract emotionally informed embeddings and labels, we propose a CNN based *Multi-Emotion Regression Network* (ER). The ER model has a similar architecture as (Aldeneh and Provost, 2017), except that we use one-dimensional (1D) CNN kernels and train the network through a regression task. The CNN kernel filter should include entire spectrum information per scan, and shift along the temporal axis, which performs better than other kernel structures according to Huang et al. (2017).

Our model has three components: (1) stacked 1D convolutional layers; (2) an adaptive max pooling layer; (3) stacked dense layers. The input acoustic features are first processed by multiple stacked 1D convolution layers. Filters with different weights are employed to extract different information from the same input sample. Then, one adaptive max pooling layer is employed to further propagate 1D CNN outputs with the largest value. This is further processed through dense layers to generate the emotional ratings at short-term segment level. The adaptive max pooling layer over time is one of the key components of this and all following models: First, it can cope with variable length signals and produce fixed size embeddings for subsequent dense layers; Second, it only returns the maximum feature within the sample to ensure only the more relevant emotionally salient information is propagated through training.

We train this model as one regression model which predicts the annotation ratings of all emotions jointly. Analogous to the continuous emotion representation model (Schlosberg, 1954), this multi-emotion joint training framework can utilize strong bonds but blurred boundaries within emotions to learn the embeddings. Through this joint training process, the model can integrate the relationship across different emotions, and hopefully obtain an affective-rich embedding.

In addition, to evaluate the performance of proposed ER, we also build multiple binary, single-emotion, classification models (*Single-Emotion Classification Network* (EC)). The EC model is modified based on pre-trained ER by replacing the last linear layer with new fully connected layers to classify each single emotion independently. During training, the back propagation only updates the newly added linear layers without changing the weights of pre-trained ER model. In this case, the loss from different emotions is not entangled and the weights will be optimized towards each emotion separately. More details of experiments and results comparison are described in 'Experiments and Results Discussion'.

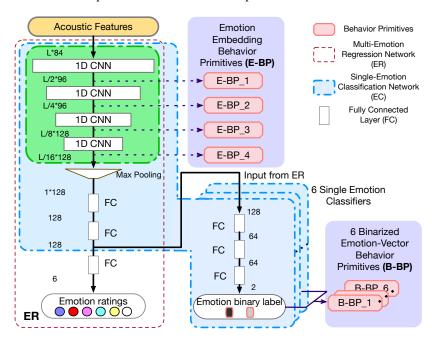


Figure 2. Models of ER, EC and two kinds of BPs. L is the input feature length.

As mentioned before, we employ *two kinds of behavioral primitives* in order to investigate the relationship between emotions and behaviors, and the selection of these two kinds of BP arises through the discrete, EC, and continuous, ER, emotion representation models. The two kinds of BP are: (1) The discrete vector representation of predicted emotion labels, denoted as B-BP_k, from the *Single-Emotion Classification Network* (EC), where *k* means k^{th} basic emotion; and (2) The output embeddings of the CNN layers, denoted as E-BP_*l*, from the *Multi-Emotion Regression Network* (ER) system, where *l* represents the output from l^{th} CNN layer. All these are illustrated in Figure 2.

Behavior recognition through emotion-based behavior primitives

We now describe three architectures for estimating behavior through *Basic Affect Behavioral Primitive Information* (or *Behavioral Primitives* for short, BP). The three methods employ full context of the emotion labels from the *Single-Emotion Classification Network* (EC), the full context from the embeddings of the *Multi-Emotion Regression Network* (ER) system, and increasingly reduced context from the *Multi-Emotion Regression Network* (ER) system.

Context-dependent behavior recognition from emotion labels

In this approach, the binarized predicted labels from the EC system are employed to predict long-term behaviors via sequential models in order to investigate relationships between emotions and behaviors. Such a design can inform the degree to which short-term emotion can influence behaviors. It can also provide some interpretability of the employed information for decision making, over end-to-end systems that generate predictions directly from the audio features.

We utilize the *Single-Emotion Classification Network* (EC) described in the previous section to obtain the predicted *Binarized Emotion-Vector Behavior Primitives* (B-BP) on shorter speech segment windows as behavioral primitives. These are extracted from the longer signals that describe the behavioral corpus and are utilized, preserving sequence, hence context, within a recurrent neural network for predicting the behavior labels. Figure 3 illustrates the network architecture and B-BP_* means the concatenation of all B-BP_k, where k ranges from 1 to 6.

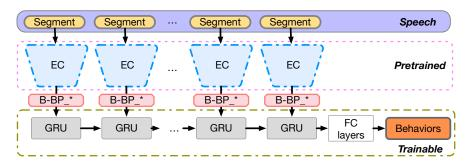
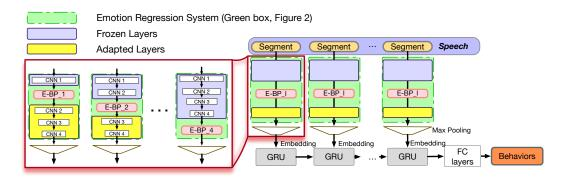


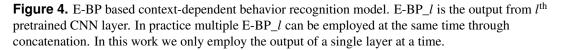
Figure 3. B-BP based context-dependent behavior recognition model

In short, the B-BP vectors are fed into a stack of gated recurrent units (GRUs), followed by a densely connected layer which maps the last hidden state of the top recurrent layer to behavior label outputs. GRUs were introduced in Chung et al. (2014) as one attempt to alleviate the issue of vanishing gradient in standard vanilla recurrent neural networks and to reduce the number of parameters over long short-term memory (LSTM) neurons. GRUs have a linear shortcut through timesteps which avoids the decay and thus promotes gradient flow. In this model, only the sequential GRU components and subsequent dense layers are trainable, while the EC networks remain fixed.

Context-dependent behavior recognition from emotion-embeddings

It is widely understood that information closer to the output layer is more tied to the output labels while closer to the input layer information is less constrained and contains more information about the input signals. In our ER network, the closer we are to the output, the more raw information included in the signal is removed and the more we are constrained to the basic emotions. Given that we are not directly interested in the emotion labels, but in employing such relevant information for behavior, it makes sense to employ layers below the last output layer to capture more behavior-relevant information closer to its raw form. Thus, instead of using the binary values representing the absence or existence of the basic emotions, we can instead employ *Emotion-Embedding Behavior Primitives* (*E-BP*) as the input representation.





The structure of the system is illustrated in Figure 4. After pretraining the ER, we keep some layers of that system fixed, and employ their embeddings as the *Emotion-Embedding Behavior Primitives* (*E-BP*).

We will discuss the number of fixed layers in the experiments section. This E-BP serves as the input of the subsequent, trainable, convolutional and recurrent networks.

The overall system is trained to predict the longer-term behavior states. By varying the number of layers that remain unchanged in the ER system and using different embeddings from different layers for the behavior recognition task we can identify the best embeddings under the same overall number of parameters and network architecture.

The motivation of the above is that the fixed ER encoding module is focusing on learning emotional affect information, which can be related but not directly linked with behaviors. By not using the final layer, we are employing a more raw form of the emotion-related information, without extreme information reduction, that allows for more flexibility in learning by the subsequent behavior recognition network. This allows for transfer learning (Torrey and Shavlik, 2010) from one domain (emotions) to another related domain (behaviors). Thus, this model investigates the possibility of using transfer learning by employing emotional information as "building blocks" to describe behavior.

Reduced context-dependent behavior recognition from emotion-informed embeddings

In the above work, we assume that the sequence of the behavior indicators (embeddings or emotions) is important. To verify the need for such an assumption, in this section, we propose varying the degree of employed context. Through quantification, we analyze the time-scales at which the amount of sequential context affects the estimation of the underlying behavioral states.

In this proposed model, we design a network that can only preserve local context. The overall order of the embeddings extracted from the different local segments is purposefully ignored so we can better identify the impact of de-contextualizing information as shown in Figure 5.

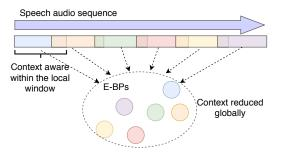


Figure 5. Illustration of local context awareness and global context reduction. In previous sections, the E-BPs (and E-BPs) are passed to a GRU that preserves their sequences. Here they are processed through pooling and context is removed.

In practice, this reduced-context model is built upon the existing CNN layers as in the E-BP case. We will create this reduced context system by employing only the E-BP embeddings. The E-BP embeddings are extracted from the same emotion system as before. In this case, however, instead of being fed to a recursive layer with full-session view, we eliminate the recursive layer and incorporate a variable number of CNN layers and local average pooling functions in between to adjust context view. Since the final max-pooling layer ignores the order of the input, the largest context is determined by the receptive field view of the last layer before this max-pooling. We can thus investigate the impact of context by varying the length of the CNN receptive field.

Figure 6 illustrates the model architecture. We extract the optimal E-BP based on the results of previous model, and then employ more CNN layers with different receptive field sizes to extract highdimensional representation embeddings, and finally input them to the adaptive max-pooling along the time axis to eliminate the sequential information. Within each CNN receptive field, shown as red triangles in the figure, the model still has access to the full receptive field context. The max pooling layer removes context across the different receptive windows.

Furthermore, the receptive field can be large enough to enable the model to capture behavioral information encoded over longer timescales. In contrast a very small receptive area, *e.g.*, at timescale of phoneme or word, sensing behaviors should be extremely difficult (Baumeister et al., 2010) and can even be challenging to detect emotions (Mower and Narayanan, 2011). The size of the receptive field is decided by the number of CNN layers, corresponding stride size, and the number of local average pooling

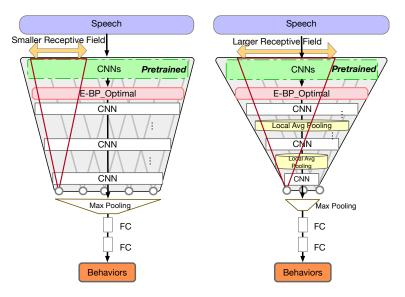


Figure 6. E-BP reduced context-dependent behavior recognition model

layers in between. In our model, we adjust the size of the receptive field by setting different number of local average pooling layers under which the overall number of network parameters is unchanged.

DATASETS

Emotion dataset: CMU-MOSEI Dataset

The CMU Multimodal Opinion Sentiment and Emotion Intensity (CMU-MOSEI) (Zadeh et al., 2018) contains video files carefully chosen from YouTube. Each sample is a monologue with verified quality video and transcript. This database includes 1000 distinct speakers with 1000 kinds of topics, and are gender balanced with an average length of 7.28 seconds. Speech segments are already filtered during the data collection process, thus all speech segments are monologues of verified audio quality.

For each speech segment, six emotions (Happiness, Sadness, Anger, Fear, Disgust, Surprise) are annotated on a [0,3] Likert scale for the presence of each emotion. (0: no evidence; 1: weak evidence; 2: evidence; and 3: high evidence of emotion). This, after averaging ratings from 3 annotators, results in a 6-dimensional emotional rating vector per speech segment. CMU-MOSEI ratings can also be binarized for each emotion: if a rating is greater than 0 it is considered that there is some presence of emotion, hence it is given a true presence label, while a zero results in a false presence of the emotion.

The original dataset has 23,453 speech segments and each speech segment may contain more than one emotion presence label. Through our experiments, we use the segments with available emotion annotations and standard speaker independent split from dataset SDK (Zadeh, 2019): Overall we have true presence in 12465 segments for happiness, 5998 for sadness, 4997 for anger, 2320 for surprise, 4097 for disgust and 1913 for fear. Due to the imbalance, accurate estimation of some emotions will be challenging. The training set consists of 16331 speech segments, while the validation set and test set consist of 1871 and 4662 sentences respectively.

Behavior dataset: Couples Therapy Corpus

The Couples Therapy dataset is employed to evaluate complex human behaviors. The corpus was collected by researchers from the University of California, Los Angeles and the University of Washington for the Couple Therapy Research Project (Christensen et al., 2004). It includes a longitudinal study of 2 years of 134 real distressed couples. Each couple has been recorded at multiple instances over the 2 years. At the beginning of each session, a relationship-related topic (e.g. "why can't you leave my stuff alone?") was selected and the couple interacted about this topic for 10 minutes. Each participant's behaviors were rated by multiple well-trained human annotators based on the Couples Interaction (Heavey et al., 2002) and Social Support Interaction (Jones and Christensen, 1998) Rating Systems. 31 behavioral codes were rated on a Likert scale of 1 to 9, where 1 refers absence of the given behavior and 9 indicates a strong

presence. Most of the sessions have 3 to 4 annotators, and annotator ratings were averaged to obtain the final 33-dimensional behavioral rating vector. The employed part of the dataset includes 569 coded sessions, totaling 95.8 hours of data across 117 unique couples.

AUDIO PROCESSING AND FEATURE EXTRACTION

Behavioral dataset pre-processing

For preprocessing the couples therapy corpus we employ the procedure described in (Black et al., 2013). The main steps are Speech Activity Detection (SAD) and diarization. Since we only focus on acoustic features extracted for speech regions, we extract the speech parts using the SAD system described in (Ghosh et al., 2011), and only keep sessions with an average SNR greater than 5 dB (72.9% of original dataset). Since labels of behavior are provided per-speaker, accurate diarization is important in this task. Thus, for diarization we employ the manually-transcribed sessions and a forced aligner in order to achieve high quality interlocutor-to-audio alignment. This is done using the recursive ASR-based procedure of alignment of the transcripts with audio by *SailAlign* (Katsamanis et al., 2011).

Speech segments from each session for the same speaker are then used to analyze behaviors. During testing phase, a leave-test-couples-out process is employed to ensure separation of speaker, dyad, and interaction topics. More details of the preprocessing steps can be found in (Black et al., 2013).

After the processing procedure above, the resulting corpus has a total of 48.5 hours of audio data across 103 unique couples and a total of 366 sessions.

Feature extraction

In this work, we focus only on the acoustic features of speech. We utilize Log-Mel filterbank energies (Log-MFBs) and MFCCs as spectrogram features. Further, we employ pitch and energy. These have been shown in past work to be the most important features in emotion and behavior related tasks. These features are extracted using Kaldi (Povey et al., 2011) toolkit with a 25 ms analysis window and a window shift of 10 ms. The number of Mel-frequency filterbanks and MFCCS are both set to 40. For pitch, we use the extraction method in (Ghahremani et al., 2014), in which 3 features, normalized cross correlation function (NCCF), pitch (f_0), the delta of pitch, are included for each frame.

After feature extraction, we obtain an 84-dimensional feature per frame (40 log-MFB's, 40 MFCC's, energy, f_0 , delta of f_0 , and NCFF).

EXPERIMENTS AND RESULTS DISCUSSION

General settings

For emotion-related tasks, we utilize the CMU-MOSEI dataset with the given standard train, validation, test data split from (Zadeh, 2019).

For the behavior related tasks, we employ the couple therapy corpus and use leave-4-couples-out cross-validation. Note that this results in 26 distinct neural-network training-evaluation cycles for each experiment. During each fold training, we randomly split 10 couples out as a validation dataset to guide the selection of the best trained model and prevent overfitting. All these settings ensure that the behavior model is speaker independent and will not be biased by speaker characteristics or recording and channel conditions.

Behavior	Description
Acceptance	Indicates understanding, acceptance, respect for partner's views, feelings and behaviors
Blame	Blames, accuses, criticizes partner and uses critical sarcasm and character assassinations
Positivity	Overtly expresses warmth, support, acceptance, affection, positive negotiation
Negativity	Overtly expresses rejection, defensiveness, blaming, and anger
Sadness	Cries, sighs, speaks in a soft or low tone, expresses unhappiness and disappointment

 Table 1. Description of behaviors

In our experiments, we employ five behavioral codes: *Acceptance, Blame, Positivity, Negativity* and *Sadness*, each describing a single interlocutor in each interaction of the couples therapy corpus. Table 1

lists a brief description¹ of these behaviors from the annotation manuals (Heavey et al., 2002; Jones and Christensen, 1998).

Following the same setting of (Black et al., 2010) to reduce effects of interannotator disagreement, we model the task as a binary classification task of low- and high- presence of each behavior. This also enables balancing for each behavior resulting in equal-sized classes. This is especially useful as some of the classes, *e.g.*, Sadness, have an extremely skewed distribution towards low ratings. More information on the distribution of the data and impact on classification can be found in (Georgiou et al., 2011a). Thus, for each behavior code and each gender, we filter out 70 sessions on one extreme of the code (e.g., high blame) and 70 sessions at the other extreme (e.g., low blame).

Since due to the data cleaning process, some sessions may be missing some of the behavior codes, we use a mask and train only for the available behaviors. Moreover, the models are trained to predict the binary behavior labels for all behaviors together. The loss is calculated by averaging 5 behavioral classification loss with masked labels. Thus, this loss is not optimizing for any specific behavior but it is focusing on the general, latent, link between emotions and behaviors.

ER and EC for Emotion Recognition

Both the *Multi-Emotion Regression Network* (ER) and the *Single-Emotion Classification Network* (EC) are trained using the CMU-MOSEI dataset.

The *Multi-Emotion Regression Network* (ER) system consists of 4 layers of 1D CNN layers, adaptive max-pooling layer and followed by 3 fully connected layers with ReLU activation function. During the training, we randomly choose a segment from each utterance and represent the label of the segment using the utterance label. In our work, we employ a segment length of 1 second.

The model is trained jointly with all six emotions by optimizing the mean square error (MSE) regression loss for all emotions ratings together using Adam optimizer (Kingma and Ba, 2014).

In a stand-alone emotion regression task, a separate network that can optimize per-emotion may be needed (through higher-level disconnected network branches), however in our work, as hypothesized above, this is not necessary. Our goal is to extract as much information as possible from the signal relating to any and all available emotions. We will, however, investigate optimizing per emotion in the EC case.

Further to the ER system, we can optimize per emotion through the *Single-Emotion Classification Network* (EC). This is trained for each emotion separately by replacing the pre-trained ER's last linear layer with three emotion-specific fully connected layers. We use the same binary labeling setting as described in (Zadeh et al., 2018): Within each emotion, for samples with original rating value larger than zero, we assign the label 1 by considering the presence of that emotion; for samples with rating 0, we assign label 0. During training, we randomly choose 1-second segments as before. During evaluation, we segment each utterance into one-second segments and the final utterance emotion label is obtained via majority voting. In addition, the CMU-MOSEI dataset has a significant data imbalance issue: the true label in each emotion is highly under-represented. To alleviate this, during training, we balance the two classes by subsampling the 0 label esence class in every batch.

In our experiments, in order to correctly classify most of the relevant samples, the model is optimized and selected based on average weighted accuracy (WA) as used in (Zadeh et al., 2018). WA is defined in (Tong et al., 2017): Weighted Accuracy = $(TP \times N/P + TN)/2N$, where TP (resp. TN) is true positive (resp. true negative) predictions, and P (resp. N) is the total number of positive (resp. negative) examples. As shown in Table 2, we present WA of each EC system and compare them with the state-of-art results from (Zadeh et al., 2018).

Emotions	Anger	Disgust	Fear	Нарру	Sad	Surprise
Methods in CMU-MOSEI						
(Zadeh et al., 2018)	56.4	60.9	62.7	61.5	62.0	54.3
Proposed EC	61.2	64.9	57.0	63.1	62.5	56.2

Table 2. Weighted classification accuracy (WA) in percentage for emotion recognition on the CMU-MOSEI dataset. Bold numbers represent the best performing system.

Compared with (Zadeh et al., 2018), our proposed 1D CNN based emotion recognition system

¹Full definitions are too long to insert in this manuscript and reader is encouraged to look into (Heavey et al., 2002; Jones and Christensen, 1998)

achieves comparable results and thus the predicted binary emotion labels can be considered satisfactory for further experiments. More importantly, our results indicate that the pre-trained ER embedding captures sufficient emotion related information and can thus be employed as a behavior primitive.

Context-dependent behavior recognition

The main purpose of the experiments in this subsection is to verify the relationship between emotionrelated primitives and behavioral constructs. We employ both B-BP and E-BP as described below. Before that, we first use examples to illustrate the importance of context information in behavior understanding.

Importance of context information in behavior understanding

Prior to presenting the behavior classification results, we use two sessions from couple therapy corpus to illustrate the importance of context information in behavior understanding. Once the *Single-Emotion Classification Network* (EC) systems are trained, a sequence of emotion label vectors can be generated by applying the EC systems on each speech session. We choose two sessions and plot those sequences of emotion presence vectors of the first 100 seconds as an example in Figure 7, in which each dot represents the emotion presence (*i.e.*, predicted label equals to 1) at the corresponding time. For each emotion, the percentage of emotion presence segments is calculated by dividing the number of emotion presence segments.

These two sessions are selected as an example since they have similar audio stream length and percentage of emotion presence segments but different behavior labels: the red represents one session with "strong presence of negativity" while blue represents another session with "absence of negativity". This example reveals the fact that, as we expected, the behaviors are determined not only by the percentage of affective constructs but also the contextual information. As shown in the left side of Figure 7, the emotion presence vectors exhibit different sequential patterns within two sessions, even though no significant distribution difference can be observed.

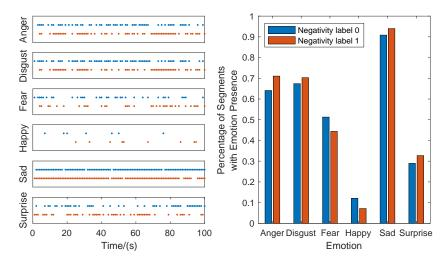


Figure 7. Sessions with similar percentage of emotions presence but different behavior label

B-BP based context-dependent behavior recognition

Binarized Emotion-Vector **Behavior Primitives** (B-BP) are generated by applying the **Single-Emotion Classification Network** (EC) systems on the couple therapy data: For each session, a sequence of emotion label vectors is generated as $E = [\mathbf{e_1}, \mathbf{e_2}, ..., \mathbf{e_T}]$, where each element $\mathbf{e_i}$ is the 6 dimensional B-BP binary label vector at time *i*. That means that e_{ij} represents the presence, through a binary label 0 or 1, of emotion *j* at time *i*. Such B-BP are the input of the context-dependent behavior recognition model that has two layers of GRUs followed by two linear layers as illustrated in Fig. 3.

As shown in Table 3, the average binary classification accuracy of these five behaviors is 60.43%. Considering that the classification accuracy can reach up to 50% by chance with balanced data, our results show that behavioral states can be weakly inferred from the emotion label vector sequences. Further, we perform the McNemar test, and the results above and throughout the paper are statistically significant

Average	Acceptance	Blame	Positivity	Negativity	Sadness
60.43	61.07	63.21	59.64	59.29	58.93

Table 3. Behavior binary classification accuracy in percentage for context-dependent behavior recognition model from emotion labels

with p < 0.01. Despite the low accuracy of the behavior positivity, these results suggest a relationship between emotions and behaviors that we investigate further below.

E-BP based context-dependent behavior recognition

The simple binary emotion vectors (as B-BP) indeed link emotions and behaviors. However, they also demonstrate that the binarized form of B-BP limits the provided information bandwidth to higher layers in the network, and as such limits the ability to predict the much more complex behaviors. These are reflected in the low accuracies in Table 3.

This further motivates the use of the *Emotion-Embedding Behavior Primitives* (*E-BP*). As described in Figure 4, we construct input of the E-BP context-dependent behavior recognition system using the pretrained *Multi-Emotion Regression Network* (ER). These E-BP embeddings capture more information than just the binary emotion labels. They potentially capture a higher abstraction of emotional content, richer paralinguistic information, conveyed through a non-binarized version that doesn't limit the information bandwidth, and may further capture other information such as speaker characteristics or even channel information.

We employ embeddings from different layers of the ER network. The layers before the employed embedding are in each case frozen and only the subsequent layers are trained as denoted in Figure 4. The trainable part of the network includes several CNN layers with max pooling and subsequent GRU networks. The GRU part of the network is identical to the ones used by the context-dependent behavior recognition from E-BP.

The use of different depth embeddings can help identify where information loss becomes too specific to the ER loss objective versus where there is too much unrelated information to the behavior task.

	Average	Acceptance	Blame	Positivity	Negativity	Sadness
None-E-BP model (Baseline)	58.86	62.86	62.50	57.86	60.00	51.07
E-BP_1 model	59.79	64.29	62.86	60.00	61.07	50.71
E-BP_2 model	60.79	61.79	63.93	62.86	63.57	51.79
E-BP_3 model	65.00	66.07	69.29	65.36	69.29	55.00
E-BP_4 model	69.00	72.50	71.79	65.36	76.07	59.29

Table 4. Behavior binary classification accuracy in percentage for context-dependent behavior recognition model from emotion-embeddings. Bold numbers represent the best performing system.

In Table 4, the none-E-BP model, as the baseline, means all parameters are trained from random initialization instead of using the pretrained E-BP input. While E-BP_*l* model means the first *l* layers of the pretrained ER network are fixed and their output is used as the embedding E-BP for the subsequent system. As seen in the second column of the table, all of E-BP based models perform significantly better than the B-BP based model, which achieves an improvement of 8.57% on average and up to 16.78% for Negativity.

These results, further support the use of basic emotions as constructs of behavior. In general, for all behaviors, the higher-level E-BP s, which are closer to the ER loss function, can capture affective information and obtain better performance in behavior quantification compared with lower-level embeddings. From the description in Table 1, some behaviors are closely related to emotions. For example, negativity is defined in part as "Overtly expresses rejection, defensiveness, blaming, and anger", and sadness² is defined in part as "expresses unhappiness and disappointment". This shows that these behaviors are very related to emotions such as anger and sad, thus it's expected that an embedding closer to the ER loss function will behave better. Note that these are not at all the same though: a negative behavior may

²Which isn't necessarily perfectly aligning with the basic emotion "sad" but follows the SSIRS manual

mean that somewhere within the 10 min interaction or through unlocalized gestalt information the expert annotators perceived negativity; in contrast a negative emotion has short-term information (on average 7s segment) that is negative.

An interesting experiment is what happens if we use a lower-ratio of emotion (out-of-domain) vs. behavior (couples-in-domain) data. To perform this experiment we use only half of the CMU-MOSEI data³ to train another ER system, and use this less robust ER system and corresponding E-BP representations to reproduce the behavior quantification as in Table 4. What we observe is that the reduced learning taking place on emotional data requires the in-domain system to have prefer embeddings closer to the feature. Specifically Negativity performs equally well with layers 3 or 4 at 71.43%. Positivity performs best with layer 3 at 64.64%, Blame and Acceptance perform best with layer 2 at 71.07% and 72.86% respectively while Sadness performs best through layer 1 at 56.07%.

In the reduced data case we observe that best performing layer is not consistently layer 4. Employing the full dataset as in Table 4 provides better performance than using less data and in that case layer 4 (E-BP_4) is always the best performing layer, thus showing that more emotion data provides better ability of transfer learning.

Reduced context-dependent behavior recognition

In the previous two sections we demonstrate that there is a benefit to transfer emotion-related knowledge to behavior tasks. We show that the wider bandwidth information transfer through an embedding E-BP is beneficial to a binarized B-BP representation. We also show that depending on the degree of relationship of the desired behavior to the signal or to the basic emotion, different layers that are closer to the input signal or closer to the output loss, may be more or less appropriate. However, in all the above cases we assume that the sequence and contextualization of the extracted emotion information was needed. That is captured and encoded through the recursive GRU layers.

We conduct an alternative investigation into how much contextual information is needed. As discussed in section 'Reduced context-dependent behavior recognition from emotion-informed embeddings' and shown on Figure 6 we can reduce context through changing the receptive field of our network prior to removing sequential information via max pooling.

In this section we select the best E-BP based on average results in Table 4, *i.e.*, E-BP-4, as the input of the reduced context-dependent behavior recognition model. Based on E-BP-4 embeddings, the reduced context-dependent model employs 4 more CNN layers with optional local average pooling layers in between, and is followed by an adaptive max pooling layer and three fully connected layers to predict the session level label directly without sequential modules.

Since the number of parameters of this model is largely increased, dropout (Srivastava et al., 2014) layers are also utilized to prevent overfitting. Local average pooling layers with kernel size 2 and stride 2 are optionally added between newly added CNN layers to adjust the final size of the receptive field: The more average pooling layers we use, the larger temporal receptive field can be obtained for the same number of network parameters. We endure that the overall number of trainable parameters is the same for the different receptive field settings, which provides a fair comparison of the resulting systems. The output of these CNN/local pooling layers is passed to an adaptive max pooling before the fully connected layers as in Figure 6.

	Average	Acceptance	Blame	Positivity	Negativity	Sadness
Receptive_field_ 4s	63.43	65.00	70.00	58.92	67.50	55.71
Receptive_field_ 8s	62.71	65.00	69.64	56.79	66.07	56.07
Receptive_field_ 16s	63.36	63.57	69.64	60.71	66.42	56.43
Receptive_field_ 32s	66.36	68.21	73.21	63.21	71.43	55.71
Receptive_field_ 64s	65.57	66.43	72.86	62.50	71.79	54.29

Table 5. Behavior binary classification accuracy in percentage for reduced context-dependent behavior recognition from emotion-informed embeddings. Bold numbers represent the best performing system.

In Table 5, each model has a different temporal receptive window ranging from 4 seconds to 1 minute. For most behaviors, we observe a better classification as the receptive field size increases, especially in

³11875 samples from commit:

https://github.com/A2Zadeh/CMU-MultimodalSDK/commit/f0159144f528380898df8093381c8d83fd7cc475

the range from 4 seconds to 32 seconds, demonstrating a need for longer observations for behaviors.

Furthermore, the results suggest different behaviors require different observation window length to be quantified, which is also observed by Chakravarthula et al. (2019) using lexical analysis. By comparing results with different receptive window sizes, we can indirectly obtain the appropriate behavior analysis window size for each behavior code. As shown in Table 5, sadness has a smaller optimal receptive field size than behaviors such as acceptance, positivity and blame. This is in good agreement with the behavior descriptions. For example, behaviors of acceptance, positivity and blame often require relatively longer observations since they relate to understanding and respect for partner's views, positive negotiation, and accusation respectively, which often require multiple turns in a dialog and context to be captured. On the other hand, sadness which can be expressed via emitting a long, deep, audible breath, and is also related to short-term expression of unhappy affect, can be captured with shorter windows.

Moreover, we find the classification of negativity reaches high accuracy when using a large receptive field. This might be contributed by the fact that the negative behavior in the couple therapy domain is complex, which is not only revealed by short term negative affect but also related to context based negotiation and hostility, and is captured through gestalt perception of the interaction.

In addition, the conclusion that most of the behaviors do not benefit much from longer than 30 seconds⁴ windows matched existing literature on thin slices (Ambady and Rosenthal, 1992), which refer to excerpts of an interaction that can be used to arrive at a similar judgment of behavior to as if the entire interaction had been used.

Analysis on behavior prediction uncertainty reduction

Besides the verification of the improvement from B-BP based model to E-BP based models, in this section, we further analyze the importance of context information for each behavior by comparing results between E-BP based context-dependent and reduced context-dependent models. This analysis calls into question that which behavior is more context involved and to what degree.

Classification accuracy is used as the evaluation criterion in previous experiments. More generally, this number can be regarded as a probability of correct classification when a new session comes to measure. Inspired by entropy from information theory, we define one metric named Prediction Uncertainty Reduction (PUR) and use it to indicate the relative behavior prediction and interpretation improvement among different models for each behavior.

Suppose $p_m(x) \in [0, 1]$ is the probability of correct classification for behavior *x* with model *m*. We define the uncertainty of behavior prediction as:

$$I_m(x) = -p_m(x)log_2(p_m(x)) - (1 - p_m(x))log_2(1 - p_m(x))$$

if $p_m(x)$ is equal to 1, $I_m(x) = 0$ there is no improvement possibility; if $p_m(x)$ is equal to 0.5, same as random prediction accuracy, the uncertainty is the largest. We further define the Prediction Uncertainty Reduction (PUR) value of behavior x from model m to model n as:

$$R_{m \to n}(x) = I_m(x) - I_n(x)$$

We use this value to indicate improvements between different models.

We use PUR to sense the relative improvement from E-BP based context-dependent and E-BP based reduced context-dependent models respectively, to the baseline B-BP based context-dependent model. The larger value of PUR suggests the clear improvement of behavior prediction. For each behavior, for each E-BP based model, we choose the best performance model (the bold number from Table 4 and Table 5) to calculate PUR value from baseline B-BP context-dependent model.

In Figure 8, as expected, for most behaviors the positive PUR values verify the improvement from using informative E-BP to simple binary B-BP. In addition, the results support the hypothesis that the sequential order of affective states is one non-negligible factor of behavior analysis since the PRU of context-dependent (blue color) model is better than that of reduced context one (red color) for most behaviors.

More interestingly, for each behavior, the difference between two bars (*i.e.*, PUR difference) can imply the necessity and importance of the sequential and contextual factor of quantifying that behavior. We notice that for "positive" or more "complex problem solving" related behaviors (*e.g.*, Acceptance,

⁴Note that this does not make any claims on interlocutor dynamics, talk time, turn-taking etc., but just single person acoustics

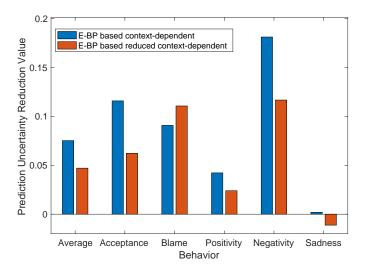


Figure 8. PUR optimal value of E-BP based context-dependent and reduced context-dependent models across behaviors

Positivity), the context based model can achieve better performance than the reduced context model. While the PUR differences from "negative" related behaviors (*e.g.*, Blame, Negativity) varies from different behaviors. For example, the behavior of acceptance, with a large PUR difference, it is more related to "understanding, respect for partner's views, feelings and behaviors", which could involve more turns in a dialog and context information. In addition, positivity requires the monitoring of consistent positive behavior, since a single negative instance within a long positive time interval would still reduce positivity to a very low rating.

In contrast, we see that although blame can still benefit from a larger contextual window, there is no benefit to employing the full context. This may infer that blame expression is more localized.

Furthermore, our findings are also congruent with many domain annotation processes: Some behaviors are potentially dominated by salient information with short range, and one short duration appearance can have a significant impact on the whole behavior rating, while some behaviors need longer context to analyze (Heavey et al., 2002; Jones and Christensen, 1998).

However, among all behaviors, "sadness" is always the hardest one to predict with high accuracy, and there is little improvement after introducing different BPs. This could be resulting from the extremely skewed distribution towards low ratings as mentioned in above and (Georgiou et al., 2011a; Black et al., 2013), which leads to a very blurred binary classification boundary compared to other behaviors.

CONCLUSION AND FUTURE WORK

In this work, we explored the relationship between emotion and behavior states, and further employed emotions as behavioral primitives in behavior classification. In our designed systems, we first verified the existing connection between basic emotions and behaviors, then further verified the effectiveness of utilizing emotions as behavior primitive embeddings for behavior quantification through transfer learning. Moreover, we designed a reduced context model to investigate the importance of context information in behavior quantification.

Through our models, we additionally investigated the empirical analysis window size for speech behavior understanding, and verified the hypothesis that the order of affective states is an important factor for behavior analysis. We provided experimental evidence and systematic analyses for behavior understanding via emotion information.

To summarized, we investigated three questions and we concluded:

1. Can the basic emotion states infer behaviors?

The answer is yes. Behavioral states can be weakly inferred from emotions states. However behavior requires richer information than just binary emotions.

2. Can emotion-informed embeddings be employed in the prediction of behaviors?

The answer is yes. The rich emotion involved embedding representation helps the prediction of behaviors. They also do so much better than the information-bottlenecked binary emotions.

3. Is the contextual (sequential) information important in defining behaviors? The answer is yes. We verify the importance of context of behavior indicators for all behaviors. Some behaviors benefit from incorporating the full interaction (10 minutes) length while others require as little as 16 seconds of information, but all perform best when given contextual information.

Moreover, the proposed neural network systems are not limited to the datasets and domains of this work, but potentially provides a path for investigating a range of problems, such as local versus global, sequential versus non-sequential comparisons in many related areas. In addition to the relationship of emotions to behaviors, a range of other cues can also be incorporated towards behavior quantification. Moreover, many other aspects of behavior, such as entrainment, turn-taking duration, pauses, non-verbal vocalizations, and influence between interlocutors, can be incorporated. Many such additional features can be similarly developed on different data and employed as primitives; for example entrainment measures can be trained through unlabeled data (Nasir et al., 2018).

Furthermore, we expect that the results of behavior classification accuracy maybe be further improved through improved architectures, parameter tuning, and data engineering for each behavior of interest. In addition, behavior primitives, *e.g.*, from emotions, can also be employed via the lexical and visual modalities.

REFERENCES

- Aldeneh, Z. and Provost, E. M. (2017). Using regional saliency for speech emotion recognition. In 2017 IEEE International Conference on Acoustics, Speech and Signal Processing (ICASSP), pages 2741–2745. IEEE.
- Ambady, N. and Rosenthal, R. (1992). Thin slices of expressive behavior as predictors of interpersonal consequences: A meta-analysis. *Psychological bulletin*, 111(2):256.
- Anand, N. and Verma, P. (2015). Convoluted feelings convolutional and recurrent nets for detecting emotion from audio data. In *Technical Report*. Stanford University.
- Baer, J. S., Wells, E. A., Rosengren, D. B., Hartzler, B., Beadnell, B., and Dunn, C. (2009). Agency context and tailored training in technology transfer: A pilot evaluation of motivational interviewing training for community counselors. *Journal of substance abuse treatment*, 37(2):191–202.
- Baumeister, R. F., DeWall, C. N., Vohs, K. D., and Alquist, J. L. (2010). Does emotion cause behavior (apart from making people do stupid, destructive things). *Then a miracle occurs: Focusing on behavior in social psychological theory and research*, pages 12–27.
- Baumeister, R. F., Vohs, K. D., Nathan DeWall, C., and Zhang, L. (2007). How emotion shapes behavior: Feedback, anticipation, and reflection, rather than direct causation. *Personality and social psychology review*, 11(2):167–203.
- Beale, R. and Peter, C. (2008). Affect and emotion in human-computer interaction. Springer.
- Bengio, Y. (2012). Deep learning of representations for unsupervised and transfer learning. In Proceedings of ICML Workshop on Unsupervised and Transfer Learning, pages 17–36.
- Bengio, Y., Courville, A., and Vincent, P. (2013). Representation learning: A review and new perspectives. IEEE transactions on pattern analysis and machine intelligence, 35(8):1798–1828.
- Black, M., Katsamanis, A., Lee, C.-C., Lammert, A. C., Baucom, B. R., Christensen, A., Georgiou, P. G., and Narayanan, S. S. (2010). Automatic classification of married couples' behavior using audio features. In *Eleventh Annual Conference of the International Speech Communication Association*.
- Black, M. P., Katsamanis, A., Baucom, B. R., Lee, C.-C., Lammert, A. C., Christensen, A., Georgiou, P. G., and Narayanan, S. S. (2013). Toward automating a human behavioral coding system for married couples' interactions using speech acoustic features. *Speech communication*, 55(1):1–21.
- Burum, B. A. and Goldfried, M. R. (2007). The centrality of emotion to psychological change. *Clinical Psychology: Science and Practice*, 14(4):407–413.
- Busso, C. and Narayanan, S. S. (2008). The expression and perception of emotions: Comparing assessments of self versus others. In *Ninth Annual Conference of the International Speech Communication Association*.
- Cabanac, M. (2002). What is emotion? *Behavioural processes*, 60(2):69–83.

- Carney, D. R., Colvin, C. R., and Hall, J. A. (2007). A thin slice perspective on the accuracy of first impressions. *Journal of Research in Personality*, 41(5):1054–1072.
- Carrillo, F., Mota, N., Copelli, M., Ribeiro, S., Sigman, M., Cecchi, G., and Slezak, D. F. (2016). Emotional intensity analysis in bipolar subjects. *arXiv preprint arXiv:1606.02231*.
- Chakravarthula, S. N., Baucom, B., Narayanan, S., and Georgiou, P. (2019). An analysis of conversational language observation requirements for automatic perception of human behaviors in dyadic interactions. *arXiv*.
- Christensen, A., Atkins, D. C., Berns, S., Wheeler, J., Baucom, D. H., and Simpson, L. E. (2004). Traditional versus integrative behavioral couple therapy for significantly and chronically distressed married couples. *Journal of consulting and clinical psychology*, 72(2):176.
- Chung, J., Gulcehre, C., Cho, K., and Bengio, Y. (2014). Empirical evaluation of gated recurrent neural networks on sequence modeling. In *NIPS 2014 Workshop on Deep Learning, December 2014*.
- Collobert, R., Weston, J., Bottou, L., Karlen, M., Kavukcuoglu, K., and Kuksa, P. (2011). Natural language processing (almost) from scratch. *Journal of machine learning research*, 12(Aug):2493–2537.
- Cowie, R. and Cornelius, R. R. (2003). Describing the emotional states that are expressed in speech. *Speech communication*, 40(1-2):5–32.
- Cowie, R., Douglas-Cowie, E., Tsapatsoulis, N., Votsis, G., Kollias, S., Fellenz, W., and Taylor, J. G. (2001). Emotion recognition in human-computer interaction. *IEEE Signal processing magazine*, 18(1):32–80.
- Cummins, N., Scherer, S., Krajewski, J., Schnieder, S., Epps, J., and Quatieri, T. F. (2015). A review of depression and suicide risk assessment using speech analysis. *Speech Communication*, 71:10–49.
- Dunlop, S., Wakefield, M., and Kashima, Y. (2008). Can you feel it? negative emotion, risk, and narrative in health communication. *Media Psychology*, 11(1):52–75.
- Ekman, P. (1992a). Are there basic emotions?
- Ekman, P. (1992b). An argument for basic emotions. Cognition & emotion, 6(3-4):169–200.
- El Ayadi, M., Kamel, M. S., and Karray, F. (2011). Survey on speech emotion recognition: Features, classification schemes, and databases. *Pattern Recognition*, 44(3):572–587.
- Feinberg, M. E., Kan, M. L., and Hetherington, E. M. (2007). The longitudinal influence of coparenting conflict on parental negativity and adolescent maladjustment. *Journal of Marriage and Family*, 69(3):687–702.
- Georgiou, P. G., Black, M. P., Lammert, A. C., Baucom, B. R., and Narayanan, S. S. (2011a). "that's aggravating, very aggravating": Is it possible to classify behaviors in couple interactions using automatically derived lexical features? In D'Mello, S., Graesser, A., Schuller, B., and Martin, J.-C., editors, *Affective Computing and Intelligent Interaction*, pages 87–96, Berlin, Heidelberg. Springer Berlin Heidelberg.
- Georgiou, P. G., Black, M. P., and Narayanan, S. S. (2011b). Behavioral signal processing for understanding (distressed) dyadic interactions: some recent developments. In *Proceedings of the 2011 joint ACM* workshop on Human gesture and behavior understanding, pages 7–12. ACM.
- Ghahremani, P., BabaAli, B., Povey, D., Riedhammer, K., Trmal, J., and Khudanpur, S. (2014). A pitch extraction algorithm tuned for automatic speech recognition. In Acoustics, Speech and Signal Processing (ICASSP), 2014 IEEE International Conference on, pages 2494–2498. IEEE.
- Ghosh, P. K., Tsiartas, A., and Narayanan, S. (2011). Robust voice activity detection using long-term signal variability. *IEEE Transactions on Audio, Speech, and Language Processing*, 19(3):600–613.
- Gupta, R., Malandrakis, N., Xiao, B., Guha, T., Van Segbroeck, M., Black, M., Potamianos, A., and Narayanan, S. (2014). Multimodal prediction of affective dimensions and depression in humancomputer interactions. In *Proceedings of the 4th International Workshop on Audio/Visual Emotion Challenge*, pages 33–40. ACM.
- Han, K., Yu, D., and Tashev, I. (2014). Speech emotion recognition using deep neural network and extreme learning machine. In *Fifteenth annual conference of the international speech communication association*.
- Heavey, C., Gill, D., and Christensen, A. (2002). Couples interaction rating system 2 (cirs2). University of California, Los Angeles, 7.
- Heavey, C. L., Christensen, A., and Malamuth, N. M. (1995). The longitudinal impact of demand and withdrawal during marital conflict. *Journal of consulting and clinical psychology*, 63(5):797.
- Heyman, R. E. (2004). Rapid marital interaction coding system (rmics). In Couple observational coding

systems, pages 81–108. Routledge.

- Heyman, R. E., Chaudhry, B. R., Treboux, D., Crowell, J., Lord, C., Vivian, D., and Waters, E. B. (2001). How much observational data is enough? an empirical test using marital interaction coding. *Behavior therapy*, 32(1):107–122.
- Hoff, E. (2009). Language development at an early age: Learning mechanisms and outcomes from birth to five years. *Encyclopedia on early childhood development*, pages 1–5.
- Huang, C.-W., Narayanan, S., et al. (2017). Characterizing types of convolution in deep convolutional recurrent neural networks for robust speech emotion recognition. *arXiv preprint arXiv:1706.02901*.
- Huang, C.-W. and Narayanan, S. S. (2017). Deep convolutional recurrent neural network with attention mechanism for robust speech emotion recognition. In *Multimedia and Expo (ICME)*, 2017 IEEE International Conference on, pages 583–588. IEEE.
- Jones, J. and Christensen, A. (1998). Couples interaction study: Social support interaction rating system. University of California, Los Angeles, 7.
- Katsamanis, A., Black, M., Georgiou, P. G., Goldstein, L., and Narayanan, S. (2011). Sailalign: Robust long speech-text alignment. In *Proc. of Workshop on New Tools and Methods for Very-Large Scale Phonetics Research*.
- Khorram, S., Jaiswal, M., Gideon, J., McInnis, M., and Provost, E.-M. (2018). The priori emotion dataset: Linking mood to emotion detected in-the-wild. *Proc. Interspeech 2018*, pages 1903–1907.
- Kingma, D. P. and Ba, J. (2014). Adam: A method for stochastic optimization. *arXiv preprint* arXiv:1412.6980.
- Le, D. and Provost, E. M. (2013). Emotion recognition from spontaneous speech using hidden markov models with deep belief networks. In *Automatic Speech Recognition and Understanding (ASRU)*, 2013 IEEE Workshop on, pages 216–221. IEEE.
- Lee, J. and Tashev, I. (2015). High-level feature representation using recurrent neural network for speech emotion recognition. In *Sixteenth Annual Conference of the International Speech Communication Association*.
- Li, H., Baucom, B., and Georgiou, P. (2016). Sparsely connected and disjointly trained deep neural networks for low resource behavioral annotation: Acoustic classification in couples' therapy. In *Proceedings of Interspeech*, San Francisco, CA.
- Li, H., Baucom, B., and Georgiou, P. (2017). Unsupervised latent behavior manifold learning from acoustic features: Audio2behavior. In 2017 IEEE International Conference on Acoustics, Speech and Signal Processing (ICASSP), pages 5620–5624. IEEE.
- Lim, W., Jang, D., and Lee, T. (2016). Speech emotion recognition using convolutional and recurrent neural networks. In Signal and information processing association annual summit and conference (APSIPA), 2016 Asia-Pacific, pages 1–4. IEEE.
- Lustgarten, S. D. (2015). Emerging ethical threats to client privacy in cloud communication and data storage. *Professional Psychology: Research and Practice*, 46(3):154.
- Mao, Q., Dong, M., Huang, Z., and Zhan, Y. (2014). Learning salient features for speech emotion recognition using convolutional neural networks. *IEEE Transactions on Multimedia*, 16(8):2203–2213.
- Metallinou, A., Wollmer, M., Katsamanis, A., Eyben, F., Schuller, B., and Narayanan, S. (2012). Contextsensitive learning for enhanced audiovisual emotion classification. *IEEE Transactions on Affective Computing*, 3(2):184–198.
- Mower, E. and Narayanan, S. (2011). A hierarchical static-dynamic framework for emotion classification. In *Acoustics, Speech and Signal Processing (ICASSP), 2011 IEEE International Conference on*, pages 2372–2375. IEEE.
- Narayanan, S. and Georgiou, P. G. (2013). Behavioral signal processing: Deriving human behavioral informatics from speech and language. *Proceedings of the IEEE*, 101(5):1203–1233.
- Nasir, M., Baucom, B., Narayanan, S., and Georgiou, P. (2018). Towards an unsupervised entrainment distance in conversational speech using deep neural networks. In *Interspeech / arXiv:1804.08782*.
- Nasir, M., Baucom, B. R., Bryan, C. J., Narayanan, S., and Georgiou, P. (2017a). Complexity in speech and its relation to emotional bond in therapist-patient interactions during suicide risk assessment interviews. In *Interspeech*, Stockholm, Sweden.
- Nasir, M., Baucom, B. R., Georgiou, P., and Narayanan, S. (2017b). Predicting couple therapy outcomes based on speech acoustic features. *PloS one*, 12(9):e0185123.

Nasir, M., Jati, A., Shivakumar, P. G., Nallan Chakravarthula, S., and Georgiou, P. (2016). Multimodal

and multiresolution depression detection from speech and facial landmark features. In *Proceedings of the 6th International Workshop on Audio/Visual Emotion Challenge*, pages 43–50. ACM.

- Oatley, K. and Jenkins, J. M. (1996). Understanding emotions. Blackwell publishing.
- Picard, R. W. (2003). Affective computing: challenges. *International Journal of Human-Computer Studies*, 59(1-2):55–64.
- Povey, D., Ghoshal, A., Boulianne, G., Burget, L., Glembek, O., Goel, N., Hannemann, M., Motlicek, P., Qian, Y., Schwarz, P., et al. (2011). The kaldi speech recognition toolkit. In *IEEE 2011 workshop* on automatic speech recognition and understanding, number EPFL-CONF-192584. IEEE Signal Processing Society.
- Sander, D. and Scherer, K. (2014). Oxford companion to emotion and the affective sciences. OUP Oxford.
- Schacter, D., Gilbert, D. T., and Wegner, D. M. (2011). Psychology (2nd Edition). Worth, New York.
- Scherer, K. R. (2005). What are emotions? and how can they be measured? *Social science information*, 44(4):695–729.
- Schlosberg, H. (1954). Three dimensions of emotion. *Psychological review*, 61(2):81.
- Schuller, B., Batliner, A., Steidl, S., and Seppi, D. (2011). Recognising realistic emotions and affect in speech: State of the art and lessons learnt from the first challenge. *Speech Communication*, 53(9-10):1062–1087.
- Schuller, B., Rigoll, G., and Lang, M. (2003). Hidden markov model-based speech emotion recognition. In Acoustics, Speech, and Signal Processing, 2003. Proceedings.(ICASSP'03). 2003 IEEE International Conference on, volume 2, pages II-1. IEEE.
- Schuller, B. W. (2018). Speech emotion recognition: two decades in a nutshell, benchmarks, and ongoing trends. *Communications of the ACM*, 61(5):90–99.
- Sculley, D., Holt, G., Golovin, D., Davydov, E., Phillips, T., Ebner, D., Chaudhary, V., Young, M., Crespo, J.-F., and Dennison, D. (2015). Hidden technical debt in machine learning systems. In Advances in neural information processing systems, pages 2503–2511.
- Soken, N. H. and Pick, A. D. (1999). Infants' perception of dynamic affective expressions: Do infants distinguish specific expressions? *Child development*, 70(6):1275–1282.
- Soltau, H., Liao, H., and Sak, H. (2017). Neural speech recognizer: Acoustic-to-word lstm model for large vocabulary speech recognition. *Proc. Interspeech* 2017, pages 3707–3711.
- Spector, P. E. and Fox, S. (2002). An emotion-centered model of voluntary work behavior: Some parallels between counterproductive work behavior and organizational citizenship behavior. *Human resource management review*, 12(2):269–292.
- Srivastava, N., Hinton, G., Krizhevsky, A., Sutskever, I., and Salakhutdinov, R. (2014). Dropout: a simple way to prevent neural networks from overfitting. *The Journal of Machine Learning Research*, 15(1):1929–1958.
- Stasak, B., Epps, J., Cummins, N., and Goecke, R. (2016). An investigation of emotional speech in depression classification. In *Interspeech*, pages 485–489.
- Tanaka, T., Yamamoto, T., and Haruno, M. (2017). Brain response patterns to economic inequity predict present and future depression indices. *Nature Human Behaviour*, 1(10):748.
- Tao, J. and Tan, T. (2005). Affective computing: A review. In International Conference on Affective computing and intelligent interaction, pages 981–995. Springer.
- Tong, E., Zadeh, A., Jones, C., and Morency, L.-P. (2017). Combating human trafficking with multimodal deep models. In *Proceedings of the 55th Annual Meeting of the Association for Computational Linguistics (Volume 1: Long Papers)*, volume 1, pages 1547–1556.
- Torrey, L. and Shavlik, J. (2010). Transfer learning. In *Handbook of Research on Machine Learning Applications and Trends: Algorithms, Methods, and Techniques*, pages 242–264. IGI Global.
- Tseng, S.-Y., Baucom, B., and Georgiou, P. (2018). Unsupervised online multitask learning of behavioral sentence embeddings. *arXiv preprint arXiv:1807.06792*.
- Tseng, S.-Y., Chakravarthula, S. N., Baucom, B., and Georgiou, P. (2016). Couples behavior modeling and annotation using low-resource LSTM language models. In *Proceedings of Interspeech*, San Francisco, CA.
- Venek, V., Scherer, S., Morency, L.-P., Pestian, J., et al. (2017). Adolescent suicidal risk assessment in clinician-patient interaction. *IEEE Transactions on Affective Computing*, 8(2):204–215.
- Vinciarelli, A., Pantic, M., and Bourlard, H. (2009). Social signal processing: Survey of an emerging domain. *Image and vision computing*, 27(12):1743–1759.

- Wöllmer, M., Metallinou, A., Eyben, F., Schuller, B., and Narayanan, S. (2010). Context-sensitive multimodal emotion recognition from speech and facial expression using bidirectional lstm modeling. In *Proc. INTERSPEECH 2010, Makuhari, Japan*, pages 2362–2365.
- Zadeh, A. B. (2019). Cmu-multimodalsdk. Available at https://github.com/A2Zadeh/CMU-MultimodalSDK (accessed March 2019).
- Zadeh, A. B., Liang, P. P., Poria, S., Cambria, E., and Morency, L.-P. (2018). Multimodal language analysis in the wild: Cmu-mosei dataset and interpretable dynamic fusion graph. In *Proceedings of* the 56th Annual Meeting of the Association for Computational Linguistics (Volume 1: Long Papers), volume 1, pages 2236–2246.
- Zheng, W., Yu, J., and Zou, Y. (2015). An experimental study of speech emotion recognition based on deep convolutional neural networks. In *Affective Computing and Intelligent Interaction (ACII)*, 2015 *International Conference on*, pages 827–831. IEEE.

A DETAILED NETWORK ARCHITECTURE AND TRAINING PARAMETERS

Multi-Emotion Regression Network (ER) framework (Input: 84 * 100 ; Output:6) Training details: Adam optimizer(lr = 1e-05), batch size 16, MSELoss Conv1d(in_ch=84, out_ch=96, kernel size=10, stride=2, padding=0) ReLU Conv1d(in_ch=96, out_ch=96, kernel size=5, stride=2, padding=0) ReLU Conv1d(in_ch=96, out_ch=96, kernel size=5, stride=2, padding=0) ReLU Conv1d(in_ch=96, out_ch=128, kernel size=3, stride=2, padding=0) ReLU Conv1d(in_ch=96, out_ch=128, kernel size=3, stride=2, padding=0) ReLU AdaptiveMaxPool1d(1) Linear(in =128, out =128) ReLU Linear(in =128, out =128) ReLU Linear(in =128, out =6)

Table 6. Network architecture of ER

Single-Emotion Classification Network (EC) framework (Input: 84 * 100 ; Output: 2)	
Training details: Adam optimizer(lr = 1e-05), CrossEntropyLoss, batch size: 32; 64; 128	
Conv1d(in_ch=84, out_ch=96, kernel size=10, stride=2, padding=0) ReLU	
Conv1d(in_ch=96, out_ch=96, kernel size=5, stride=2, padding=0) ReLU	
Conv1d(in_ch=96, out_ch=96, kernel size=5, stride=2, padding=0) ReLU	
Conv1d(in_ch=96, out_ch=128, kernel size=3, stride=2, padding=0) ReLU	Pretrained
AdaptiveMaxPool1d(1)	
Linear(in =128, out =128) ReLU	
Linear(in =128, out =128) ReLU	
Linear(in =128, out =64) PReLU	
Linear(in =64, out =64) PReLU	Trainable
Linear(in =64, out =2)	

Table 7. Network architecture of EC

B-BP based context-dependent behavior recognition model (Input: seq_len*6; Output: 5)	
Training details: Adam optimizer(lr = 1e-04) + Polynomial learning rate decay,	
Masked BCEWithLogitsLoss, batch size: 1	
Emotion recognition framework	Pretrained
GRU(in_size =6, hidden_size = 128, num_layers=2)	
Linear(in $=128$, out $=64$) ReLU	Trainable
Linear(in =64, out =5)	

 Table 8. B-BP based context-dependent behavior recognition model framework

E-BP based context-dependent behavior recognition model (Input: seq_len * 84 * 100; Output: 5)	
Training details: Adam optimizer($lr = 1e-05$) + Polynomial learning rate decay,	
Masked BCEWithLogitsLoss, batch size: 1, epochs=300	
Conv1d(in_ch=84, out_ch=96, kernel size=10, stride=2, padding=0) ReLU	
Conv1d(in_ch=96, out_ch=96, kernel size=5, stride=2, padding=0) ReLU	De efference de la contra
Conv1d(in_ch=96, out_ch=96, kernel size=5, stride=2, padding=0) ReLU	Partly pretrained
Conv1d(in_ch=96, out_ch=128, kernel size=3, stride=2, padding=0) ReLU	Partly trainable
AdaptiveMaxPool1d(1)	
GRU(in_size =128, hidden_size = 128, num_layers=2)	
Linear(in =128, out =64) ReLU	Trainable
Linear(in $=64$, out $=5$)	

Table 9. E-BP based context-dependent behavior recognition model framework

E-BP based reduced context-dependent behavior recognition model	
(Input: 84 * seq_len ; Output: 5)	
Training details: Adam optimizer(lr = 1e-04) + Polynomial learning rate decay,	
Masked BCEWithLogitsLoss, batch size: 48, epochs=350	
Conv1d(in_ch=84, out_ch=96, kernel size=10, stride=2, padding=0) ReLU	
Conv1d(in_ch=96, out_ch=96, kernel size=5, stride=2, padding=0) ReLU	Behavior primitive embedding
Conv1d(in_ch=96, out_ch=96, kernel size=5, stride=2, padding=0) ReLU	(Pretrained)
Conv1d(in_ch=96, out_ch=128, kernel size=3, stride=2, padding=0) ReLU	
Conv1d(in_ch=128, out_ch=96, kernel size=3, stride=2, padding=0)	
AvgPool1d(kernel size=2, stride=2) ReLU	
Dropout(prob=0.4)	
Conv1d(in_ch=96, out_ch=96, kernel size=3, stride=2, padding=0)	
AvgPool1d(kernel size=2, stride=2) ReLU	
Dropout(prob=0.4)	
Conv1d(in_ch=96, out_ch=96, kernel size=3, stride=1, padding=0)	
AvgPool1d(kernel size=2, stride=2) ReLU	The institute
Dropout(prob=0.4)	Trainable
Conv1d(in_ch=96, out_ch=128, kernel size=3, stride=1, padding=0)	
AvgPool1d(kernel size=2, stride=2) ReLU	
Dropout(prob=0.5)	
AdaptiveMaxPool1d(1)	
Linear(in =128, out =128) ReLU	
Linear(in =128, out =64) ReLU	
Linear(in =64, out =5)	

Table 10. E-BP based reduced context-dependent behavior recognition model framework. Those AvgPool1d layers are optional to adjust temporal receptive field size.