Discovery of a very young high-mass X-ray binary associated with the supernova remnant MCSNR J0513-6724 in the LMC

C. Maitra, ¹★ F. Haberl, ¹ M. D. Filipović, ² A. Udalski, ^{3,10} P. J. Kavanagh, ⁴ S. Carpano, ¹

- P. Maggi,⁵ M. Sasaki,⁶ R. P. Norris^{2,7} A. O'Brien^{2,7} A. Hotan⁷ E. Lenc⁷
- M.K. Szymański^{3,10} I. Soszyński^{3,10} R. Poleski^{3,8,10} K. Ulaczyk^{3,9,10}
- P. Pietrukowicz^{3,10} S. Kozłowski^{3,10} J. Skowron^{3,10} P. Mróz^{3,10} K. Rybicki^{3,10}
- P. Iwanek^{3,10} M. Wrona^{3,10}
- ¹Max-Planck-Institut für extraterrestrische Physik, Gießenbachstraße, 85748 Garching, Germany
- ² Western Sydney University, Locked Bag 1797, Penrith South DC, NSW 1797, Australia
- ³ Astronomical Observatory, University of Warsaw, Aleje Ujazdowskie 4, 00-478 Warsaw, Poland
- ⁴School of Cosmic Physics, Dublin Institute for Advanced Studies, 31 Fitzwillam Place, Dublin 2, Ireland
- ⁵ Université de Strasbourg, CNRS, Observatoire astronomique de Strasbourg, UMR 7550, F-67000 Strasbourg, France
- Remeis Observatory and ECAP, Universität Erlangen-Nürnberg, Sternwartstr. 7, 96049 Bamberg, Germany
- ⁷ CSIRO Astronomy and Space Science, PO Box 76, Epping, NSW 1710, Australia
- 8 Department of Astronomy, Ohio State University, 140 W. 18th Ave., Columbus, OH 43210, USA
- ⁹ Department of Physics, University of Warwick, Gibbet Hill Road, Coventry, CV4 7AL, UK
- 10 OGLE collaboration

Accepted XXX. Received YYY; in original form ZZZ

ABSTRACT

We report the discovery of a very young high-mass X-ray binary (HMXB) system associated with the supernova remnant (SNR) MCSNR J0513-6724 in the Large Magellanic Cloud (LMC), using XMM-Newton X-ray observations. The HMXB is located at the geometrical centre of extended soft X-ray emission, which we confirm as an SNR. The HMXB spectrum is consistent with an absorbed power law with spectral index ~ 1.6 and a luminosity of 7×10^{33} erg s⁻¹ (0.2–12 keV). Tentative X-ray pulsations are observed with a periodicity of 4.4s and the OGLE I-band light curve of the optical counterpart from more than 17.5 years reveals a period of 2.2324±0.0003 d, which we interpret as the orbital period of the binary system. The X-ray spectrum of the SNR is consistent with non-equilibrium shock models as expected for young/less evolved SNRs. From the derived ionisation time scale we estimate the age of the SNR to be <6 kyr. The association of the HMXB with the SNR makes it the youngest HMXB, in the earliest evolutionary stage known to date. A HMXB as young as this can switch on as an accreting pulsar only when the spin period has reached a critical value. Under this assumption, we obtain an upper limit to the magnetic field of $<5\times10^{11}\,\mathrm{G}$. This implies several interesting possibilities including magnetic field burial, possibly by an episode of post-supernova hyper-critical accretion. Since these fields are expected to diffuse out on a timescale of $10^3 - 10^4$ years, the discovery of a very young HMXB can provide us the unique opportunity to observe the evolution of the observable magnetic field for the first time in X-ray binaries.

Key words: ISM: individual objects: MCSNR J0513-6724 – ISM: supernova remnants – Radio continuum: ISM – Radiation mechanisms: general – Magellanic Clouds

1 INTRODUCTION

Young neutron stars (NSs) residing in X-ray binary (XRB) systems are extremely rare objects and can provide unique

2 C. Maitra et al.

insights on the birth properties and early evolution of NSs. In addition, these objects are ideal probes for the physics of accretion onto an NS at early evolutionary stages, and its implications on NS spins, magnetic fields, etc. Neutron stars are expected to be born rapidly spinning with periods around a few times 10 ms. The spin period is expected to slow down over time by magnetic dipole braking and if the object is part of a binary system, by propeller effects at the onset of the accretion of matter from the companion (Bhattacharya & van den Heuvel 1991).

Finding an NS XRB in its parent supernova remnant (SNR) implies a very young binary system, as the visibility time of SNR is only a few 10⁴ yr, much less than the lifetimes of high-mass XRBs. Associations of NS XRBs with SNRs were first proposed by Hughes & Smith (1994) from the ROSAT HRI data for two SNRs in the Small Magellanic Cloud. The first one, SNR IKT 21 (van der Heyden et al. 2004) for which pulsations at 345s were discovered by Israel et al. (2000), and a Be XRB candidate in the direction of IKT 25 that could not be confirmed by either XMM-Newton or Chandra. For both of the above sources however, the physical association of the HMXB with the SNR is not clearly established as they are not located near the centre of the remnant. Data from the XMM-Newton and Chandra observatories have been instrumental in the discovery of only a few more such systems, and therefore finding an NS XRB with an SNR association continues to remain a rare discovery. This is mostly attributed to the fact that the timescale for which the remnant is visible is typically three orders of magnitude smaller than typical binary evolution timescale. Some secure XRB-SNR associations known are SXP 1062 (Haberl et al. 2012; González-Galán et al. 2018), DEM L241 (Seward et al. 2012), SXP 1323 (Gyaramadze et al. 2019) in the Magellanic Clouds, and SS 433 and Circinus X-1 in our Galaxy (Geldzahler et al. 1980; Heinz et al. 2013). The youngest among them until now is Circinus X-1, with an estimated age <4600 years (Heinz et al. 2013). Finding the majority of these systems in the Magellanic Clouds (MCs) is not surprising given the ideal environment they have for hosting young stellar remnants, a high formation efficiency for high-mass X-ray binaries (HMXBs), as well as relatively small distance and low foreground absorption conducive for performing detailed studies.

We report here the discovery of a new HMXB at the geometrical centre of MCSNR J0513-6724 , which is confirmed as an SNR for the first time in this work. MCSNR J0513-6724 was previously a candidate SNR in the LMC (Bozzetto et al. 2017). It was first reported by Haberl & Pietsch (1999) recording an extent of 17.5" albeit a 'hard' hardness-ratio. Bozzetto et al. (2017) found the presence of a weak [S II] ring from Magellanic Cloud Emission Line Survey (MCELS) data and also the evidence for an unresolved radio source. The observations and their analysis are described in Sect. 2. Section 3 presents the results and Sect. 4 the discussions and conclusions.

2 OBSERVATIONS AND ANALYSIS

2.1 X-ray observations and analysis

MCSNR J0513-6724 was observed serendipitously with XMM-Newton in 2012. The observation details are given in

Table 1. EPIC (Strüder et al. 2001; Turner et al. 2001) observations were processed with the *XMM-Newton*, data analysis software SAS version 17.0.0¹. We searched for periods of high background flaring activity by extracting light curves in the energy range of 7.0–15.0 keV and removed the time intervals with background rates ≥ 8 and 2.5 cts ks⁻¹ arcmin⁻² for EPIC-PN and EPIC-MOS respectively (Sturm et al. 2013). Events were extracted using the SAS task evselect by applying the standard filtering criteria (#XMMEA_EP && PATTERN<=4 for EPIC-PN and #XMMEA_EM && PATTERN<=12 for EPIC-MOS).

3 RESULTS

3.1 Morphology of MCSNR J0513-6724

Figures 1 and 2 show a faint X-ray point source at the geometrical centre of MCSNR J0513-6724. The X-ray point source is most prominent in the hard X-rays above 1 keV. The SNR displays a shell like morphology with clear structures visible in the south, west and north-west regions. To estimate the size of the SNR, we employed the method described by Kavanagh et al. (2015), which fits an ellipse to the outer contours of the SNR (at 3σ above the surrounding background level in the 0.2-1 keV EPIC image). We derive the ellipse centre at R.A. = $05^{h}13^{m}43.0^{s}$ and Dec. $= -67^{\circ}24'10''0$ (J2000) with a positional error of 3". The semi-major and semi-minor axes correspond to a size of 14.5 $(\pm 1.0) \times 12.3 (\pm 1.0)$ pc at the distance of LMC (50 kpc) with the major axis rotated ~82° East of North. Figure 1 also displays the radio contours from the latest Australian Square Kilometre Array Pathfinder (ASKAP, Johnston et al. 2008) survey of the LMC at 888 MHz showing correlated emission in the radio and X-ray wavelengths from the south shell of the emission from MCSNR J0513-6724. Figure 2, right panel, further demonstrates that the brightest and hardest emission from the SNR (from the south shell) is spatially coincident with the brightest radio emission. This further testifies to its identity as an SNR.

3.2 X-ray position of the point-source and identification of the optical/infrared counterpart

In order to determine the X-ray position of the point source, we performed a maximum-likelihood source detection analysis on the *XMM-Newton/EPIC* images. This was done on fifteen images created from the three EPIC cameras in five energy bands as given: $1 \rightarrow (0.2-0.5 \text{ keV})$, $2 \rightarrow (0.5-1.0 \text{ keV})$, $3 \rightarrow (1.0-2.0 \text{ keV})$, $4 \rightarrow (2.0-4.5 \text{ keV})$, $5 \rightarrow (4.5-12.0 \text{ keV})$ (Watson et al. 2009; Sturm et al. 2013). Source detection was performed simultaneously on all the images using the SAS task edetect_chain. The best-determined position is R.A. = $05^{\rm h}13^{\rm m}42.59^{\rm s}$ and Dec. = $-67^{\circ}24'12''4$ (J2000) with a 1σ statistical uncertainty of 1.04". The positional error is usually dominated by systematic astrometric uncertainties. Therefore, we added a systematic error of 0.37" in quadrature (Rosen et al. 2016). The position of the point source is consistent within errors with the derived centre

¹ Science Analysis Software (SAS): http://xmm.esac.esa.int/sas/

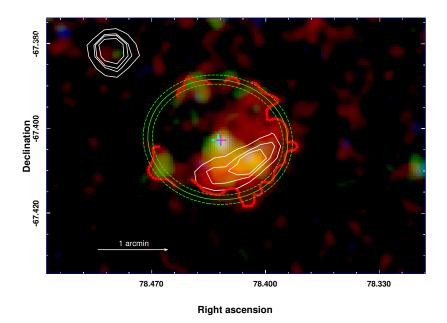


Figure 1. XMM-Newton EPIC RGB (R= 0.2–1 keV, G= 1–2 keV, B= 2–4.5 keV) image of MCSNR J0513-6724. Overlaid are white radio contours from the latest Australian Square Kilometre Array Pathfinder (ASKAP) survey of the LMC at 888 MHz (bandwidth is 288 MHz). The radio continuum contours correspond to 1, 2, and 3 mJy beam⁻¹ while the image beam size is 13.7"×11.8" and local rms is ~0.2 mJy beam⁻¹. The full details of the ASKAP LMC survey including the data reduction and analysis will be presented in an upcoming paper by Filipović et al. The red dotted points indicate the contour level corresponding to 3σ above the average background surface brightness. The green solid line shows the best-fit ellipse to the contour, with the dashed lines denoting the 1σ errors on the best-fit. The cyan cross indicates the best-fit centre of the ellipse, and the optical position of the HMXB is shown in magenta.

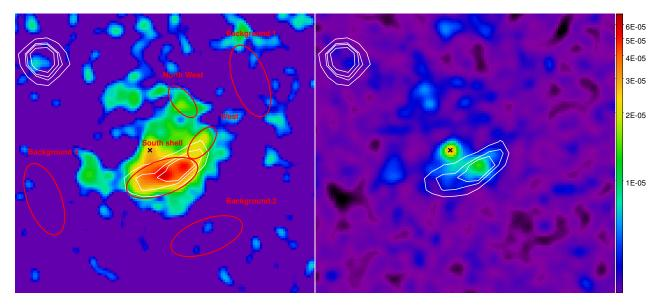


Figure 2. XMM-Newton EPIC energy-resolved images of MCSNR J0513-6724. The left panel shows the image in the energy range of 0.2–1 keV revealing the prominent contribution of the SNR emission, while on the right the image in the energy range of 1–12 keV is dominated by an unresolved source, suggested as HMXB. The optical position of the HMXB is marked with a black cross. The extraction regions for spectral analysis are shown in red and overlaid are white radio contours from the latest Australian Square Kilometre Array Pathfinder (ASKAP) survey of the LMC at 888 MHz (bandwidth is 288 MHz).

Table 1. XMM-Newton observations details of MCSNR J0513-6724 .

Date yyyy/mm/dd	ObsID	Exposure PN / MOS2 / MOS1 (ks)	Off-axis angle PN / MOS2 / MOS1	Telecope vignetting PN / MOS2 / MOS1
2012/02/04	0671090101	23.9 / 30.0 / 30.2	4.0'/ 3.1'/ 3.6'	0.86 / 0.88 / 0.86

of the SNR. As the source is most prominently seen in the harder X-ray bands, we repeated the source detection with the method described above, however using only the hard X-ray bands (1–2 keV, 2–4.5 keV and 4.5–12 keV). The best-obtained position is R.A. = 05^h13^m42.65^s and Dec. = -67°24′12″9 (J2000) with a slightly reduced 1 σ statistical uncertainty of 0.94″. In addition, the source detection likelihood (DET_{ML}) increased significantly from 13.1 in the entire energy range to 47 in the hard X-ray bands. It should be noted that the point-source was not detected by performing the source detection in the energy range of 0.2–1 keV indicating that the diffuse emission dominates in this energy range.

To first verify whether the source is an AGN in the background, we correlated the source position with the all-sky catalogue of 1.4 million AGNs of Secrest et al. (2015), the Half-Million Quasars catalogue (HMQ) and MILLIQUAS catalogue of Flesch (2015, 2017). An angular separation of

$$r \le 3.439 \times \sqrt{\sigma_{\rm X}^2 + \sigma_{\rm catalogue}^2} = 3.439\sigma$$
 (1)

was used. For a Rayleigh distribution this corresponds to a 3σ completeness, but no counterpart was found. We further investigated whether the source could have an infrared counterpart satisfying the mid-infrared color selection for an AGN (Mateos et al. 2012), but it has magnitudes too faint to be detected. As the X-ray and the infrared flux in AGN are expected to be correlated, as shown in Fig. 11 in Maitra et al. (2019), we estimated the expected magnitudes of the counterpart in the ALLWISE bands (W1, W2, W3) for the given X-ray flux of the source. An AGN counterpart, if it exists, is expected to have W1, W2 and W3 in the range of 14.6–17.5, 13.4–16.4 and 10.6–12.7 mag respectively, and should therefore be visible. The nearest ALLWISE counterpart is much brighter (see below) thereby making this possibility highly unlikely.

The Magellanic Clouds, especially the Small Magellanic Cloud, host a large population of HMXBs owing to the relatively recent star formation history (Antoniou et al. 2010; Haberl & Sturm 2016; van Jaarsveld et al. 2018). To investigate further a possible HMXB nature of the unresolved source, we searched the Magellanic Clouds Photometric Survey (MCPS) catalogue (Zaritsky et al. 2004) for a counterpart using the same correlation criterion as equation 1. In order to reduce the probability of a chance coincidence, we first filtered the MCPS catalogue in colour and magnitude space using the loci of the confirmed HMXBs in the LMC on the colour-magnitude and colour-colour diagram. The details of the criterion and a comprehensive list of HMXBs in the LMC will be presented in a forthcoming work. We found a unique optical counterpart within the 3σ completeness radius with $U = 12.07 \pm 0.03$, $V = 13.4 \pm 0.04$, and $I = 13.11 \pm 0.04$ mag, satisfying the colour and magnitude criteria of early-type stars in the LMC. We also found the corresponding infrared counterpart of the source (2MASS 05134260-6724100) with $J = 12.93 \pm 0.03$, $V = 12.84 \pm 0.04$, and $I = 12.69 \pm 0.04$ mag and (ALLWISE J051342.62–672410.0) $W1 = 12.40 \pm 0.02$, $W2 = 12.23 \pm 0.02$, and $W3 = 9.66 \pm 0.06$ mag. The optical counterpart was identified as the south-eastern star of a close pair by Rousseau et al. (1978) and shows variability in the OGLE-III I and V bands (Ulaczyk et al. 2013). Simbad lists the star as post-AGB star candidate (BSDL 923) with spectral type B2.5Ib inferred by Dachs (1972) from threecolour photometry. Since no higher-resolution spectroscopy exists from this star, we compared its broad-band spectrum based on UBVRIGJHK photometric measurements to those of wind-fed supergiant HMXBs (Vela X-1 and 4U 1700-37) and Be/X-ray binaries in the Magellanic Clouds. A much better agreement of BSDL 923 with the wind-fed supergiant systems is evident. We also created a colour-magnitude diagram from OGLE V-I vs. I data for the stars in the surrounding, which shows BSDL 923 as one of the brightest stars at the upper end of the main sequence and redder by about 0.5 mag. All this evidence suggests that the X-ray point source is identified with a supergiant HMXB in the LMC. Further, its positional coincidence with the geometrical centre of the SNR asserts that it is an HMXB associated with the SNR.

3.3 Optical light curve from OGLE

BSDL 923 was observed by the Optical Gravitational Lensing Experiment (OGLE), which started observations in 1992 (Udalski et al. 1992) and continues observing till today (OGLE-IV, Udalski et al. 2015). Observations are performed with the 1.3 m Warsaw telescope at Las Campanas Observatory, Chile. Images are taken in the V and I filter pass-bands and photometric magnitudes are calibrated to the standard VI system.

Figure 3 shows the OGLE I-band light curve of the optical counterpart obtained during observing phases III and IV. A nearly sinusoidal long-term change by more than ± 0.15 mag is visible over ~ 6930 d, which is superimposed by ~ 0.05 mag variations within the half-yearly visibility windows. To investigate the short-term variations we removed the longterm trend by subtracting a smoothed light curve (derived by applying a Savitzky-Golay Filter with a window length of 13 data points; Savitzky & Golay 1964) and computing periodograms using the Lomb-Scargle algorithm (Lomb 1976; Scargle 1982). Two highly significant peaks are found in the periodogram at 1.8025 d and 2.2324 d (Fig. 4), which are aliases of each other with the 1-day sampling period (which also appears in the periodogram when using wider smoothing windows). Given that the stronger peak is found at 2.2325±0.0003 d, we identify this period as the likely or-

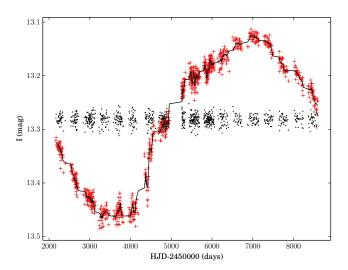


Figure 3. OGLE I-band light curve of BSDL 923 (red crosses). OGLE-III measurements were obtained up to HJD 2454951 (OGLE-ID lmc108.3.23), the later data are from OGLE-IV (lmc505.07.38). The smoothed light curve is indicated by the black line. The detrended light curve after subtraction of the smoothed data is plotted with black dots, shifted by the I-band average of 13.28 mag.

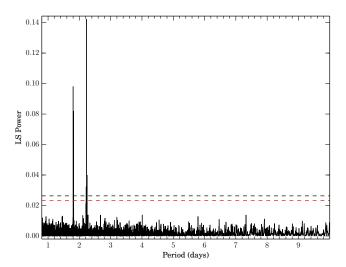


Figure 4. Lomb-Scargle periodogram of the detrended OGLE I-band light curve of BSDL 923. No further strong peaks are seen up to 60 d. The red and black dashed lines mark the 95% and 99% confidence levels, respectively.

bital period of the HMXB system. The detrended light curve folded with that period is presented in Fig. 5.

3.4 X-ray timing analysis

To look for a possible periodic signal in the X-ray light curve of the identified candidate HMXB, we extracted source events using a circular region with radius 10" centred on the best-fit position. A small extraction region was used in order to minimise the contribution of the diffuse emission from the SNR. At first, we searched for a periodic signal in the barycentre-corrected PN light curve in the energy range > 1 keV using a Lomb-Scargle periodogram analysis in the

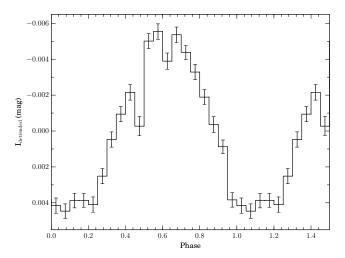


Figure 5. Detrended OGLE I-band light curve folded with a period of $2.2325\,\mathrm{d}$.

period range of 0.5-3000s (Lomb 1976; Scargle 1982). The highest peak in the periodogram at 4.399 s indicates the possible spin period of the neutron star in the HMXB (Fig. 6). The confidence intervals at 90% and 95% are derived using the block-bootstrap method and are marked in the figure, with the peak in the periodogram corresponding to a false alarm probability of 0.04. In order to determine the pulse period more precisely, we employed the Bayesian periodic signal detection method described by Gregory & Loredo (1996). The spin period and its associated 1σ error are determined to $4.39923\pm0.00006\,\mathrm{s}$. As the XMM-Newton EPIC data were obtained in full-frame CCD readout mode, only the PN data could be used for the purpose of timing analysis, as the MOS data do not have sufficient temporal resolution. The EPIC-PN light curve in the range of 1-10 keV, folded with the best-obtained period is shown in Fig. 7.

3.5 X-ray spectral analysis

For the spectral analysis, the SAS tasks rmfgen and arfgen were used to create the redistribution matrices and ancillary files. The spectra were binned to achieve a minimum of one count per spectral bin. The spectral analysis was performed using the XSPEC fitting package, version 12.9 (Arnaud 1996) using the C-statistic. Errors were estimated at 90 percent confidence intervals. For the spectral analysis of the SNR, appropriate source regions (corresponding to the south rim, the west rim and the north-west rim) were selected as shown in Fig. 2. The instrumental/detector background can have strong spatial variations, and therefore the background spectrum was extracted by averaging over several regions across the detector plane, at similar distances to the centre of the SNR (see Fig. 2). The same background was used for all the spectral analysis described in the paper. Two spectra were extracted per instrument (PN, MOS1, and MOS2) from each region (source and background). One of them was extracted from the event list of the science observation and the other spectrum was extracted from the Filter Wheel Closed (FWC) data (which contains the information of the instrumental background component). The FWC spectra were extracted at the same detector position as in the science ob-

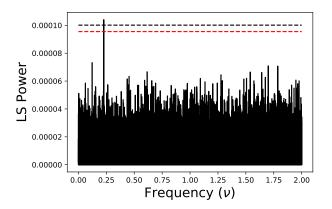


Figure 6. Lomb-Scargle periodogram of the EPIC-PN light curve in the energy band of $1{\text -}10\,\mathrm{keV}$ (ObsID 0671090101). The peak indicating the spin period of a neutron star. The red and black dashed lines mark the 90% and 95% confidence levels, respectively.

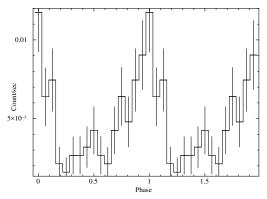


Figure 7. EPIC-PN light curve folded with $4.399 \, \mathrm{s}$, showing the pulse profile of the HMXB in the energy band of $1{\text -}10 \, \mathrm{keV}$.

servation because of the strong position dependency of the instrumental background. The corresponding spectra from the FWC data were subtracted from the science spectra of the source and background regions to subtract the quiescent particle background component.

For the spectral modelling of the SNR, the source spectra for each of the extracted regions of MCSNR J0513-6724 and the background spectrum (as shown in Fig. 2) from all the available instruments (PN, MOS1, and MOS2) were fitted to constrain the source component as well as the astrophysical background (AXB) component. To model the AXB we followed the same procedure as given in Kuntz & Snowden (2010). The first AXB component is an unabsorbed thermal component for the Local Hot Bubble (LHB, $kT \sim 0.1 \,\mathrm{keV}$) while the second component is an absorbed thermal component for the Galactic halo emission $(kT \sim 0.25 \,\mathrm{keV})$. Both of these components were fitted with the XSPEC model APEC with elemental abundances frozen to solar values. Lastly, the third component is an absorbed power law ($\Gamma = 1.46$) for the non-thermal unresolved extragalactic X-ray background. The normalisations of all three were set free. It was assumed that the temperature of the thermal components and the surface brightness of all the AXB components do not vary significantly between the source and background regions. Thus, the appropriate temperature and normalisation parameters were linked between the two. For the spectral analysis of the identified HMXB, the same region was used for spectral extraction as for the timing analysis. The foreground column density N_{HGal} at the location of MCSNR J0513-6724 was taken (and fixed) from the HI maps of Dickey & Lockman (1990). No additional absorption component denoting the absorption in the LMC or a local absorption could be added to the spectrum given its statistical quality, and therefore the inability to constrain several low energy components in the spectrum. The solar element abundances were taken from Wilms et al. (2000).

3.5.1 SNR

We fitted the X-ray spectra of the SNR with different thermal emission models, typical for shock-heated plasma in SNRs. We further checked that a simple power-law model did not provide an adequate description of the spectrum, which would be indicative of non-thermal X-ray emission from the SNR. Due to the relatively broad point spread function of the XMM-Newton telescopes, we estimated that $\sim 17\%$, 10% and 11% of the source counts from the point source will fall into the south, west and north-west regions of the SNR shown in Fig. 2. We therefore included an appropriately scaled model of the point source HMXB into the spectral model of the SNR.

An attempt to fit the spectra with an equilibrium ionization model like APEC (Smith et al. 2001) provided a statistically unacceptable fit. On the other hand, non-equilibrium shock models such as PSHOCK, SEDOV (Borkowski et al. 2001) provided good fits to the data as is expected from young/less evolved SNRs. Both the PSHOCK, SEDOV models have the same number of degrees of freedom and the latter one provides a marginally better fit $(\Delta \chi^2 = 7)$. The best-fit spectra along with their best-fit models and residuals are shown in Fig. 8 and the best-fit parameters are listed in Table 2. As the PN data of the south and west of the SNR fell in a CCD gap, only the MOS data were used. The best-fit temperature obtained from the highest signal-to-noise spectrum (west rim) of $2.2^{+1.2}_{-1.1}$ keV and ionization age of $5.9^{+5.5}_{-2.2} \times 10^{10}$ s cm⁻³ indicates a young/less evolved SNR (Vink 2016). Due to the poor statistical quality of the data, the abundances could not be set free in the spectral model, and were therefore fixed to the LMC ISM abundance (Russell & Dopita 1992). However, the SNR spectra in Fig. 8 clearly show the presence of O and Ne lines, indicating a core-collapse supernova explosion, if interpreted as of supernova ejecta origin. For the west and the northwest rim regions of the SNR, the temperature and ionization timescales could not be constrained due to limited counts in the spectra and were therefore frozen to the best-fit value from the south shell of the SNR. Only the normalisations were set free. The total observed luminosity of the system (SNR+HMXB) is $\sim 1.7 \times 10^{34} \text{ erg s}^{-1}$. A comparison with the X-ray luminosity function of the LMC SNRs show that MCSNR J0513-6724 lies in the faint end of the distribution with the luminosities of the LMC SNR population spanning from $\sim 7\times 10^{33}~{\rm erg\,s^{-1}}-3.2\times 10^{37}~{\rm erg\,s^{-1}(Maggi~et~al.~2016,}$ 2019).

As a radio source, MCSNR J0513-6724 is character-

Table 2. X-ray spectral parameters of MCSNR J0513-6724 for the best-fit SEDOV model

Region	South shell	West	North West
Net count rate (c/s) Shock/electron temperature (keV) Ionization timescale τ (10 ¹⁰ s cm ⁻³) Normalization (cm ⁻⁵)	0.01 (M1+M2) 2.2 ^{+1.2} 5.9 ^{+5.5} 3.7 ^{+1.5} ×10 ⁻⁶	0.002 (M1+M2) 2.2 (frozen) 5.9 (frozen) 0.50 ^{+0.30} _{-0.20} ×10 ⁻⁶	0.002 (PN+M1+M2) 2.2 (frozen) 5.9 (frozen) 0.20 ^{+0.2} _{-0.10} ×10 ⁻⁶
C-Statistic Degrees of Freedom	$270.71 \\ 383$	121.16 192	233.71 306

Notes: All quoted error bounds correspond to the 90% confidence levels. In the case of the APEC model, the normalization is defined as $(10^{-14}/4\pi d^2)\int n_e n_p dV$, where d is the distance to the SNR (in units of cm), n_e and n_p are the number densities of electrons and protons respectively (in units of cm⁻³), and $\int dV = V$ is the integral over the entire volume (in units of cm³).

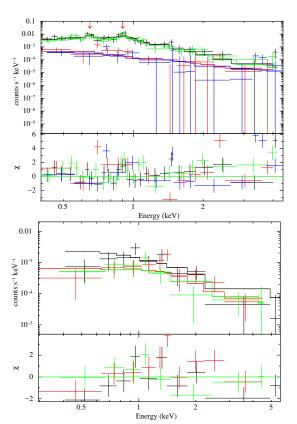


Figure 8. Top: EPIC-MOS spectra of the south shell of the MC-SNR J0513-6724 with best-fit VSEDOV model. The black and green data points represent the MOS1 and MOS2 spectra from the source region, the red and blue data points denote the AXB. The corresponding best-fit models are shown in the same colours. The presence of O and Ne lines are shown with arrows. Bottom: EPIC spectra of the HMXB candidate. Black, red and green denote PN, MOS1 and MOS2 data points and model (histogram), respectively. The spectra have been rebinned for visual clarity.

ized by a spectral index $\alpha=-0.68\pm0.04$, a flux density of $S_{888\,\mathrm{MHz}}=45\pm3$ mJy, a surface brightness $\Sigma=1.0\times10^{-21}\,\mathrm{W\,m^{-2}\,Hz^{-1}\,sr^{-1}}$, and a total radio luminosity (10 MHz – 100 GHz) of $1.58\times10^{28}\,\mathrm{W}$ (Filipović et al., in preparation). This would position MCSNR J0513-6724 among the least luminous LMC SNRs (Bozzetto et al. 2017).

Table 3. X-ray spectral parameters of the identified HMXB in MCSNR J0513-6724 for a power-law model.

Parameter	Value
Net count rate (c/s) Γ Absorption corrected X-ray luminosity ^a (erg s ⁻¹)	0.004 (PN+M1+M2) 1.63 ± 0.29 $7.3^{+2.6}_{-1.5} \times 10^{33}$
C-Statistic Degrees of Freedom	124.6 126

 $[^]a$ Assuming a distance of 50 kpc in the energy band of 0.2–12 keV . The absorption column density was fixed to the Galactic foreground value of $\rm N_{Hgal} = \, 6 \times 10^{20} \, cm^{-2}.$ Errors are quoted at 90% confidence.

3.5.2 HMXB

The X-ray spectrum from the point source contains a significant contribution from the underlying extended SNR as can be seen from Fig. 2. In order to model this contribution, we included a component for the SNR emission in the spectral fit with the normalization set free. The spectrum of the HMXB was modelled with a power-law. The spectra along with their best-fit model and residuals are shown in Fig. 8 and the best-fit parameters are listed in Table. 3. The source is faint with an absorption-corrected luminosity of $7.3^{+2.6}_{-1.5} \times 10^{33} \ {\rm erg \ s^{-1}} \ (0.2\text{-}12 \, {\rm keV}).$

4 DISCUSSIONS AND CONCLUSIONS

We report the discovery of a new HMXB system and its associated supernova remnant MCSNR J0513-6724. The HMXB is X-ray faint with a probable NS spin period of 4.4 s. As optical counterpart we identify BSDL 923, a supergiant with spectral type B2.5Ib which needs further confirmation with high-resolution optical spectroscopic observations. From the I-band light curve extending over more than 17.5 years, we find significant periodic variations with 2.2324 \pm 0.0003 d, which we interpret as the orbital period of the HMXB system. The temperature and ionization timescales of the SNR as obtained from the spectral analysis indicate a young/less evolved SNR with an age of <6 kyr. There are three other confirmed HMXBs detected in the Magellanic Clouds known to have SNR associations. The two systems located in the

Small Magellanic Cloud, a.k.a SXP 1062 and SXP 1323 are Be X-ray binaries (BeXRBs) which are a different class of HMXBs. BeXRBs have wider, more eccentric orbits, and the compact object accretes from the circumstellar disc of the Be star. These systems follow a different evolutionary path in comparison to supergiant HMXBs (see e.g. Chaty 2011). The age of SXP 1062 is estimated to be ${\sim}16\,\mathrm{kyr}$ (Haberl et al. 2012), and SXP 1323 is estimated to ~40 kyr (Gyaramadze et al. 2019) indicating older, middle aged SNRs. Furthermore, the NS in these systems have very long spin periods. in contrast to the HMXB in MCSNR J0513-6724. DEM L241 is a HMXB-SNR system located in the LMC with a probable NS as the compact object (van Soelen et al. 2019) and an Otype companion star. The age of the SNR is estimated to be > 50-70 kyr, i.e. also much larger than MCSNR J0513-6724 (Seward et al. 2012).

4.1 Nature of the compact object

The spatial association of the X-ray point source with a massive early-type star (probable supergiant), its hard X-ray spectrum and the detection of pulsations all point to an HMXB with an NS as compact object.

4.2 Nature of the SNR and its properties

The detection of the SNR at energies > 1 keV, and the ionization timescale both indicate shock heated plasma from a young/less evolved SNR that is in a non-equilibrium ionization state. The elemental abundances of the plasma could not be measured using the currently existing observations and a detailed investigation of the plasma properties solicits a deeper observation with XMM-Newton or Chandra. The radius of the SNR is measured to be 14.5 pc (considering the radius as the semi-major axis of the best-fit ellipse to the SNR contours). In order to estimate the age of the SNR we used the equation from Xu et al. (2005) using the Sedov relation (Sedov 1959). With the measured SNR radius and shock temperature we derive a dynamical age of $3700^{1900}_{-900}~{\rm yr}$ (<5600 yr). Following the method of Borkowski et al. (2001), Owen et al. (2011) and the normalization obtained from the VSEDOV model, we obtained a dynamical age of $3800^{+1900}_{-900}~{\rm yr}$ (<5700 yr). The dynamic age derived from two independent estimates are consistent and indicate a young/less evolved SNR with dynamical age <6 kyr. We note that the assumption of a Sedov phase is a conservative one, as the early expansion of the SNR is un-decelerated. This provides a lower limit of ~ 1 kyr if the expansion has been at a constant shock speed measured by the X-ray temperature (13500 km s⁻¹). Further, following the method of Borkowski et al. (2001), with the obtained normalization of the Sedov model, and assuming baryon number per hydrogen atom $(r_m \approx 1.4, \text{ assuming a helium/hydrogen ratio})$ of 0.1), we derived the ambient electron density (n_e) to be $\sim 0.02~{\rm cm}^{-3}$. This is consistent with the typical values in the LMC (Maggi et al. 2019).

4.3 The youngest known HMXB caught at the onset of accretion?

The youngest known XRB inside an SNR is Circinus X-1 with an estimated age of <4600 yr. This source has been commonly proposed to be a low mass X-ray binary as it exhibits type I X-ray bursts (Tennant et al. 1986; Linares et al. 2010). Type I X-ray bursts are produced by thermonuclear explosions on the surface of an accreting NS in a low-mass X-ray binary system (see e.g. Strohmayer & Bildsten (2006)). However, recent investigations indicate that a high mass companion for Circinus X-1 cannot be ruled out (Johnston et al. 2015; Schulz 2019). The point-source inside MCSNR J0513-6724 seems to be one of the youngest HMXB known to date.

The typical age of NSs (time since the supernova explosion) identified as HMXBs is expected to exceed $\sim 10^5$ years (Bhattacharya & van den Heuvel 1991). However, with the discovery of SXP 1062 (Haberl et al. 2012), and SXP 1323 (Gyaramadze et al. 2019), it is now known that the age of NSs in HMXBs can be significantly smaller. An NS formed in an HMXB spins down from its initial short spin period up to a critical value, only after which the accretion can commence onto its surface. A nascent neutron star is first believed to be in the ejector phase where the relativistic winds prevent the matter to penetrate the Bondi radius, and hence accrete onto the NS. As the NS spins down by magnetic dipole radiation, it next enters the propeller phase, where it now spins down due to the interaction between the magnetosphere and infalling matter from the evolving companion star. The system can switch on as an accreting pulsar only after the spin period has reached a critical value, where the magnetospheric radius equals the co-rotation radius of the NS. The magnetospheric radius is a function of the mass accretion rate and magnetic field strength, and the co-rotation period mainly depends on the spin period. Hence assuming the unabsorbed luminosity (0.2–12 keV) estimated from the HMXB-NS spectral fit as the limiting luminosity before the onset of the propeller regime, and the observed spin period of 4.4s as the critical value, the dipole magnetic field strength of the NS can be estimated to $\sim 3 \times 10^{11}$ G (Campana et al. 2002). Here we used $R_M = 0.5R_A$ (magnetic radius R_M and Alfvén radius R_A) as is widely accepted for most disc-magnetosphere models and has been recently supported by a broad set of observations by Campana et al. (2018). Assuming a correction factor of 2 for the bolometric luminosity, the upper-limit of the surface magnetic field strength is $<5\times10^{11}$ G. The estimated field strength is low for a newly born NS which is expected to be strongly magnetized.

The results obtained above can imply several interesting possibilities. Firstly, the NS can have a significant multipolar component of the magnetic field which is not sampled when estimating the magnetic field strength from the above method. Alternatively, the NS can be born with a low magnetic field strength and as a slow-rotator, due to which the magnetic fields cannot be sufficiently amplified (Thompson & Duncan 1993). However, later studies have showed that the magnetic field can be amplified even in the absence of fast rotation (Endeve et al. 2012). The third, and the most interesting possibility is that the NS is born as strongly magnetized, but its field is buried deep beneath the surface (Romani 1990), possibly by an episode of post-

Bhattacharya D., van den Heuvel E. P. J., 1991, Phys. Rep., 203,

Borkowski K. J., Lyerly W. J., Reynolds S. P., 2001, ApJ, 548,

820

supernova hyper-critical accretion (Chevalier 1989; Geppert et al. 1999; Shabaltas & Lai 2012). These fields then diffuse out on a timescale of $10^3 - 10^4$ years, and a much smaller value of surface magnetic field strength is therefore observed (Ho 2011). This phenomenon is typically observed in central compact objects (CCOs) - isolated NSs found inside SNRs -Gotthelf et al. (2010); Halpern & Gotthelf (2010, 2011) and also in some low-field magnetars (Turolla & Esposito 2013). The discovery of a very young HMXB of age $<10^4$ years can provide us the unique opportunity to observe the evolution of the observable magnetic field for the first time in XRBs. The observed X-ray luminosity of this system is also similar to that seen in CCOs, however with a different spectrum due to the effect of accretion from the companion star. In contrast, CCOs have a thermal spectrum originating from the surface of the NS (see e.g. De Luca 2017).

MCSNR J0513-6724 is also a potential gamma-ray binary candidate. Gamma-ray binaries, which are characterised by non-thermal emission peaking above 1 MeV, are compact objects in orbit with a massive companion. These systems are usually thought to be a short-lived phase in the evolution of HMXBs, preceding the phase when the accretion commences on to the compact object (Tauris & van den Heuvel 2006; Dubus et al. 2017). The only gamma-ray binary in the LMC known to date is DEM L241 (LMC P3, Corbet et al. 2016) which is also a XRB-SNR system as discussed earlier. The young HMXB in MCSNR J0513-6724 is in tune with the above scenario, and deserves future follow-up in gamma-rays.

ACKNOWLEDGEMENTS

This work is based on observations obtained with XMM-Newton, an ESA science mission with instruments and contributions directly funded by ESA Member States and NASA. The Australian SKA Pathfinder (ASKAP) is part of the Australian Telescope which is funded by the Commonwealth of Australia for operation as National Facility managed by CSIRO. We used the KARMA and MIRIAD software packages developed by the ATNF. Operation of ASKAP is funded by the Australian Government with support from the National Collaborative Research Infrastructure Strategy. ASKAP uses the resources of the Pawsey Supercomputing Centre. Establishment of ASKAP, the Murchison Radio-astronomy Observatory and the Pawsey Supercomputing Centre are initiatives of the Australian Government, with support from the Government of Western Australia and the Science and Industry Endowment Fund. We acknowledge the Wajarri Yamatji people as the traditional owners of the Observatory site. The OGLE project has received funding from the National Science Centre, Poland, grant MAESTRO 2014/14/A/ST9/00121 to AU. M. S. acknowledges support by the DFG trough the grant SA 2131/12-1

REFERENCES

Antoniou V., Zezas A., Hatzidimitriou D., Kalogera V., 2010, ApJ, 716, L140

Arnaud K. A., 1996, in Jacoby G. H., Barnes J., eds, Astronomical Society of the Pacific Conference Series Vol. 101, Astronomical Data Analysis Software and Systems V. p. 17

```
Bozzetto L. M., et al., 2017, The Astrophysical Journal Supple-
   ment Series, 230, 2
Campana S., Stella L., Israel G. L., Moretti A., Parmar A. N.,
   Orlandini M., 2002, ApJ, 580, 389
Campana S., Stella L., Mereghetti S., de Martino D., 2018, A&A,
   610. A46
Chaty S., 2011, in Schmidtobreick L., Schreiber M. R., Tap-
   pert C., eds, Astronomical Society of the Pacific Confer-
   ence Series Vol. 447, Evolution of Compact Binaries. p. 29
   (arXiv:1107.0231)
Chevalier R. A., 1989, ApJ, 346, 847
Corbet R. H. D., et al., 2016, ApJ, 829, 105
Dachs J., 1972, A&A, 18, 271
De Luca A., 2017, in Journal of Physics Conference
   Series. p. 012006 (arXiv:1711.07210), doi:10.1088/1742-
   6596/932/1/012006
Dickey J. M., Lockman F. J., 1990, ARA&A, 28, 215
Dubus G., Guillard N., Petrucci P.-O., Martin P., 2017, A&A,
   608, A59
Endeve E., Cardall C. Y., Budiardja R. D., Beck S. W., Bejnood
   A., Toedte R. J., Mezzacappa A., Blondin J. M., 2012, ApJ,
   751, 26
Flesch E. W., 2015, Publ. Astron. Soc. Australia, 32, e010
Flesch E. W., 2017, VizieR Online Data Catalog, 7277
Geldzahler B. J., Pauls T., Salter C. J., 1980, A&A, 84, 237
Geppert U., Page D., Zannias T., 1999, A&A, 345, 847
González-Galán A., Oskinova L. M., Popov S. B., Haberl F., Küh-
   nel M., Gallagher J., Schurch M. P. E., Guerrero M. A., 2018,
   MNRAS, 475, 2809
Gotthelf E. V., Perna R., Halpern J. P., 2010, ApJ, 724, 1316
Gregory P. C., Loredo T. J., 1996, ApJ, 473, 1059
Gvaramadze V. V., Kniazev A. Y., Oskinova L. M., 2019, MN-
   RAS, 485, L6
Haberl F., Pietsch W., 1999, A&AS, 139, 277
Haberl F., Sturm R., 2016, A&A, 586, A81
Haberl F., Sturm R., Filipović M. D., Pietsch W., Crawford E. J.,
   2012, A&A, 537, L1
Halpern J. P., Gotthelf E. V., 2010, ApJ, 709, 436
Halpern J. P., Gotthelf E. V., 2011, ApJ, 733, L28
Heinz S., et al., 2013, ApJ, 779, 171
Ho W. C. G., 2011, MNRAS, 414, 2567
Hughes J. P., Smith R. C., 1994, AJ, 107, 1363
Israel G. L., et al., 2000, ApJ, 531, L131
Johnston S., et al., 2008, Experimental Astronomy, 22, 151
Johnston H. M., Soria R., Gibson J., 2015, Monthly Notices of
   the Royal Astronomical Society, 456, 347
Kavanagh P. J., Sasaki M., Whelan E. T., Maggi P., Haberl F.,
   Bozzetto L. M., Filipović M. D., Crawford E. J., 2015, A&A,
   579, A63
Kuntz K. D., Snowden S. L., 2010, ApJS, 188, 46
Linares M., et al., 2010, ApJ, 719, L84
Lomb N. R., 1976, Ap&SS, 39, 447
Maggi P., et al., 2016, A&A, 585, A162
Maggi P., et al., 2019, arXiv e-prints,
Maitra C., Haberl F., Ivanov V. D., Cioni M.-R. L., van Loon
   J. T., 2019, A&A, 622, A29
Mateos S., et al., 2012, MNRAS, 426, 3271
Owen R. A., et al., 2011, A&A, 530, A132
Romani R. W., 1990, Nature, 347, 741
Rosen S. R., et al., 2016, A&A, 590, A1
Rousseau J., Martin N., Prévot L., Rebeirot E., Robin A., Brunet
   J. P., 1978, A&AS, 31, 243
Russell S. C., Dopita M. A., 1992, ApJ, 384, 508
Savitzky A., Golay M. J. E., 1964, Analytical Chemistry, 36, 1627
```

- Scargle J. D., 1982, ApJ, 263, 835
- Schulz N., 2019, in AAS/High Energy Astrophysics Division. p. 112.33
- Secrest N. J., Dudik R. P., Dorland B. N., Zacharias N., Makarov V., Fey A., Frouard J., Finch C., 2015, ApJS, 221, 12
- Sedov L. I., 1959, Similarity and Dimensional Methods in Mechanics
- Seward F. D., Charles P. A., Foster D. L., Dickel J. R., Romero P. S., Edwards Z. I., Perry M., Williams R. M., 2012, ApJ, 759, 123
- Shabaltas N., Lai D., 2012, ApJ, 748, 148
- Smith R. K., Brickhouse N. S., Liedahl D. A., Raymond J. C., 2001, ApJ, 556, L91
- Strohmayer T., Bildsten L., 2006, New views of thermonuclear bursts. pp 113-156
- Strüder L., et al., 2001, A&A, 365, L18
- Sturm R., et al., 2013, A&A, 558, A3
- Tauris T. M., van den Heuvel E. P. J., 2006, Formation and evolution of compact stellar X-ray sources. pp 623–665
- Tennant A. F., Fabian A. C., Shafer R. A., 1986, MNRAS, 219, 871
- Thompson C., Duncan R. C., 1993, ApJ, 408, 194
- Turner M. J. L., et al., 2001, A&A, 365, L27
- Turolla R., Esposito P., 2013, Int. J. Mod. Phys. D, 22, 1330024
 Udalski A., Szymanski M., Kaluzny J., Kubiak M., Mateo M., 1992, Acta Astron., 42, 253
- Udalski A., Szymański M. K., Szymański G., 2015, Acta Astron., 65, 1
- Ulaczyk K., et al., 2013, Acta Astron., 63, 159
- Vink J., 2016, X-Ray Emission Properties of Supernova Remnants. Springer International Publishing, Cham, pp 1–24, doi:10.1007/978-3-319-20794-0_92-1, https://doi.org/10.1007/978-3-319-20794-0_92-1
- Watson M. G., et al., 2009, A&A, 493, 339
- Wilms J., Allen A., McCray R., 2000, ApJ, 542, 914
- Xu J.-W., Zhang X.-Z., Han J.-L., 2005, Chinese J. Astron. Astrophys., 5, 165
- Zaritsky D., Harris J., Thompson I. B., Grebel E. K., 2004, AJ, 128, 1606
- van Jaarsveld N., Buckley D. A. H., McBride V. A., Haberl F., Vasilopoulos G., Maitra C., Udalski A., Miszalski B., 2018, MNRAS, 475, 3253
- van Soelen B., Komin N., Kniazev A., Väisänen P., 2019, MN-RAS, 484, 4347
- van der Heyden K. J., Bleeker J. A. M., Kaastra J. S., 2004, A&A, 421, 1031

This paper has been typeset from a $T_EX/I A T_EX$ file prepared by the author.