# Machine learning strategies for path-planning microswimmers in turbulent flows

Jaya Kumar Alageshan<sup>†</sup>, Akhilesh Kumar Verma<sup>†</sup>, Jérémie Bec<sup>‡</sup>, and Rahul Pandit<sup>†\*</sup>

<sup>†</sup>Centre for Condensed Matter Physics, Department of Physics,

Indian Institute of Science, Bangalore, India - 560012. and

<sup>‡</sup>MINES ParisTech, PSL Research University, CNRS, CEMEF, Sophia–Antipolis, France.

We develop an adversarial-reinforcement learning scheme for microswimmers in statistically homogeneous and isotropic turbulent fluid flows, in both two (2D) and three dimensions (3D). We show that this scheme allows microswimmers to find non-trivial paths, which enable them to reach a target on average in less time than a naïve microswimmer, which tries, at any instant of time and at a given position in space, to swim in the direction of the target. We use pseudospectral direct numerical simulations (DNSs) of the 2D and 3D (incompressible) Navier-Stokes equations to obtain the turbulent flows. We then introduce passive microswimmers that try to swim along a given direction in these flows; the microswimmers do not affect the flow, but they are advected by it. Two, non-dimensional, control parameters play important roles in our learning scheme: (a) the ratio  $\tilde{V}_s$  of the microswimmer's bare velocity  $V_s$  and the root-mean-square (rms) velocity  $u_{rms}$  of the turbulent fluid; and (b) the product  $\tilde{B}$  of the microswimmer-response time B and the rms vorticity  $\omega_{rms}$  of the fluid. We show that the average time required for the microswimmers to reach the target, by using our adversarial-learning scheme, eventually reduces below the average time taken by microswimmers that follow the naïve strategy.

### I. INTRODUCTION

Machine-learning techniques and advances in computational facilities have led to significant improvements in obtaining solutions to optimization problems, e.g., to problems in path planning and optimal transport, referred to in control systems as Zermelo's navigation problem [1]. With vast amounts of data available from experiments and simulations in fluid dynamics, machinelearning techniques are being used to extract information that is useful to control and optimize flows [2]. Recent studies include the use of reinforcement learning, in fluidflow settings, e.g., (a) to optimise the soaring of a glider in thermal currents [3] and (b) the development of an optimal scheme in two- (2D) and three-dimensional (3D) fluid flows that are time independent [4, 5]. Optimal locomotion, in response to stimuli, is also important in biological systems ranging from cells and micro-organisms [6–8] to birds, animals, and fish [9]; such locomotion is often termed taxis [10].

It behooves us, therefore, to explore machine-learning strategies for optimal path planning by microswimmers in turbulent fluid flows. We initiate such a study for microswimmers in 2D and 3D turbulent flows. In particular, we consider a dynamic-path-planning problem that seeks to minimize the average time taken by microswimmers to reach a given target, while moving in a turbulent fluid flow that is statistically homogeneous and isotropic. We develop a novel, multi-swimmer, adversarial-Q-learning algorithm to optimise the motion of such microswimmers that try to swim towards a specified target (or tar-

gets). Our adversarial-Q-learning approach ensures that the microswimmers perform at least as well as those that adopt the following naïve strategy: at any instant of time and at a given position in space, a naïve microswimmer tries to point in the direction of the target. We examine the efficacy of this approach as a function of the following two dimensionless control parameters: (a)  $V_s = V_s/u_{rms}$ , where the microswimmer's bare velocity is  $V_s$  and the the turbulent fluid has the root-mean-square velocity  $u_{rms}$ ; and (b)  $\tilde{B} = B \omega_{rms}$ , where B is the microswimmerresponse time and  $\omega_{rms}$  the rms vorticity of the fluid. We show, by extensive direct numerical simulations (DNSs), that the average time  $\langle T \rangle$ , required by a microswimmer to reach a target at a fixed distance, is lower, if it uses our adversarial-Q-learning scheme, than if it uses the naïve strategy.

# II. BACKGROUND FLOW AND MICROSWIMMER DYNAMICS

For the low-Mach-number flows we consider, the fluidflow velocity  $\mathbf{u}$  satisfies the incompressible Navier-Stokes (NS) equation. In two dimensions (2D), we write the NS equations in the conventional vorticity-stream-function form, which accounts for incompressibility in 2D [11]:

$$(\partial_t + \mathbf{u} \cdot \nabla) \,\omega = \nu \nabla^2 \omega - \alpha \,\omega + F_\omega; \tag{1}$$

here,  $\mathbf{u} \equiv (u_x, u_y)$  is the fluid velocity,  $\nu$  is the kinematic viscosity,  $\alpha$  is the coefficient of friction (present in 2D, e.g., because of air drag or bottom friction) and the vorticity  $\omega = (\nabla \times \mathbf{u})$ , which is normal to  $\mathbf{u}$  in 2D. The 3D incompressible NS equations are

$$(\partial_t + \mathbf{u} \cdot \nabla) \mathbf{u} = -\nabla p/\rho + \mathbf{f} + \nu \nabla^2 \mathbf{u};$$
  
$$\nabla \cdot \mathbf{u} = 0;$$
 (2)

<sup>\*</sup> also at Jawaharlal Nehru Centre for Advanced Scientific Research, Bangalore, India - 560064.; rahul@iisc.ac.in; †jayaka@iisc.ac.in; akhilesh@iisc.ac.in; †jeremie.bec@minesparistech.fr

p is the pressure and the density  $\rho$  of the incompressible fluid is taken to be 1; the large-scale forcing  $F_{\omega}$  (large-scale random forcing in 2D) or  $\mathbf{f}$  (constant energy injection in 3D) maintains the statistically steady, homogeneous, and isotropic turbulence, for which it is natural to use periodic boundary conditions.

We consider a collection of  $\mathcal{N}_p$  passive, non-interacting microswimmers in the turbulent flow;  $\mathbf{X}_i$  and  $\hat{\mathbf{p}}_i$  are the position and swimming direction of the microswimmer. Each microswimmer is assigned a target located at  $\mathbf{X}_i^T$ . We are interested in minimizing the time  $\mathcal{T}$  required by a microswimmer, which is released at a distance  $r_0 = |\mathbf{X}_i(0) - \mathbf{X}_i^T|$  from its target, to approach within a small distance  $r = |\mathbf{X}_i(\mathcal{T}) - \mathbf{X}_i^T| \ll r_0$  of this target. The microswimmer's position and swimming direction evolve as follows [12]:

$$\frac{d\mathbf{X}_i}{dt} = \mathbf{u}(\mathbf{X}_i, t) + V_s \,\,\hat{\mathbf{p}}_i \,\,; \tag{3}$$

$$\frac{d\hat{\mathbf{p}}_i}{dt} = \frac{1}{2B} \left[ \hat{\mathbf{o}}_i - (\hat{\mathbf{o}}_i \cdot \hat{\mathbf{p}}_i) \; \hat{\mathbf{p}}_i \right] + \frac{1}{2} \omega \times \hat{\mathbf{p}}_i \; ; \tag{4}$$

here, we use bi-linear (tri-linear) interpolation in 2D (3D) to determine the fluid velocity  $\mathbf{u}$  at the microswimmer's position  $\mathbf{X}_i$  from eq. 2;  $V_s\hat{\mathbf{p}}_i$  is the swimming velocity, B is the time-scale associated with the microswimmer to align with the flow, and  $\hat{\mathbf{o}}_i$  is the control direction. Equation 4 implies that  $\hat{\mathbf{p}}_i$  tries to align along  $\hat{\mathbf{o}}_i$ . We define the following non-dimensional control parameters:  $\tilde{V}_s = V_s/u_{rms}$ , where  $u_{rms} = \langle |\mathbf{u}|^2 \rangle^{1/2}$  is the root-mean-square (rms) fluid flow velocity, and  $\tilde{B} = B/\tau_{\Omega}$ , where  $\tau_{\Omega} = \omega_{rms}^{-1}$ ;  $\omega_{rms} = \langle |\omega|^2 \rangle^{1/2}$  denotes the root-mean-square vorticity.

# III. ADVERSARIAL Q-LEARNING FOR SMART MICROSWIMMERS

Designing a strategy consists in choosing appropriately the control direction  $\hat{\mathbf{o}}_i$ , as a function of the instantaneous state of the microswimmer, in order to minimize the mean arrival time  $\langle \mathcal{T} \rangle$ . To develop a tractable framework for Q-learning, we use a finite number of states by discretizing the fluid vorticity  $\omega$  at the microswimmer's location into 3 ranges of values labelled by  $\mathcal{S}_{\omega}$  and the angle  $\theta_i$ , between  $\hat{\mathbf{p}}_i$  and  $\tilde{\mathbf{T}}_i$ , into 4 ranges  $\mathcal{S}_{\theta}$ , as shown in fig 1. The choice of  $\hat{\mathbf{o}}_i$  is then reduced to a map from  $(S_{\omega}, S_{\theta})$  to an action set, A, which we also discretize into the following four possible actions:  $\mathcal{A} :=$  $\left\{\hat{\mathbf{T}}_i, -\hat{\mathbf{T}}_i, \hat{\mathbf{T}}_{i\perp}, -\hat{\mathbf{T}}_{i\perp}\right\}$ , where  $\hat{\mathbf{T}}_i = (\mathbf{X}_i^T - \mathbf{X}_i)/|\mathbf{X}_i^T - \mathbf{X}_i|$ is the unit vector pointing from the swimmer to its target and  $(\mathbf{T}_{i\perp} \cdot \mathbf{T}_i) = 0$ . Therefore, for the naïve strategy  $\hat{\mathbf{o}}_i(s_i) \equiv \hat{\mathbf{T}}_i, \ \forall \ s_i \in (\mathcal{S}_{\omega}, \mathcal{S}_{\theta}).$  This strategy is optimal if  $\tilde{V}_s \gg 1$ : Microswimmers have an almost ballistic dynamics and move swiftly to the target. For  $V_s \simeq 1$ , vortices affect the microswimmers substantially, so we have to develop a nontrivial Q-learning strategy, in which  $\hat{\mathbf{o}}_i$  is a function of  $\omega(\mathbf{X}_i, t)$  and  $\theta_i$ .

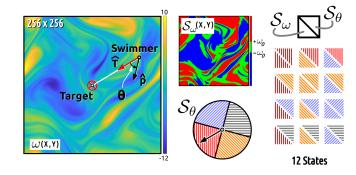


FIG. 1. Left panel: a pseudocolor plot of the vorticity field, with a microswimmer represented by a small white circle; the black arrow on the microswimmer indicates its swimming direction,  $\hat{\mathbf{p}}$ , the red arrow represents the direction towards the target,  $\hat{\mathbf{T}}$ , and  $\theta$  is the angle between  $\hat{\mathbf{p}}$  and  $\hat{\mathbf{T}}$ . Top-center panel shows the discretized vorticity states (red |||:  $\omega > \omega_0$ , green \\:  $-\omega_0 \le \omega \le \omega_0$ , blue ///:  $\omega < -\omega_0$ ). In our approach we use  $\omega_0 = \omega_{rms}$ . The bottom-center panel indicates the color code for the discretized  $\theta$ (red |||:  $-\pi/4 \le \theta < \pi/4$ ; orange \\:  $\pi/4 \le \theta < 3\pi/4$ ; blue ///:  $-3\pi/4 \le \theta < -\pi/4$ ; gray  $\equiv$ :  $3\pi/4 \le \theta < 5\pi/4$ ). The right panel lists all possible discrete states of the microswimmers, via colored squares where the lower half stands for the vorticity state,  $\mathcal{S}_{\omega}$ , and the upper half represents the direction state,  $\mathcal{S}_{\theta}$ .

In our  $\mathcal{Q}$ -learning scheme, we assign a quality value to each state-action binary relation of microswimmer i as follows:  $\mathcal{Q}_i:(s_i,a_i)\to\mathbb{R}$ , where  $s_i\in(\mathcal{S}_\omega,\mathcal{S}_\theta)$  and  $a_i\in\mathcal{A}$ ; and we use the  $\epsilon$ -greedy method [22] (with parameter  $\epsilon_g$ ), in which the control direction is chosen from the probability distribution  $\mathcal{P}\left[\hat{\mathbf{o}}_i(s_i)\right]=\epsilon_g/4+(1-\epsilon_g)~\delta\left(\hat{\mathbf{o}}_i(s_i)-\hat{\mathbf{o}}_{max}\right)$ , where  $\hat{\mathbf{o}}_{max}:=\arg\max_{a\in\mathcal{A}}\mathcal{Q}_i(s_i,a)$  and  $\delta(.)$  is the Dirac delta function. At each iteration,  $\hat{\mathbf{o}}_i$  is calculated as above and the microswimmer evolution is performed by using eqs. 3 and 4. In the canonical  $\mathcal{Q}$ -learning approach, during the learning process, each of the  $\mathcal{Q}_i$ 's are evolved by using the Bellman equation [13] below, whenever there is a state change, i.e.,  $s_i(t) \neq s_i(t+\delta t)$ :

$$Q_{i}\left(s_{i}(t), \hat{\mathbf{o}}_{i}(s_{i}(t))\right) \mapsto (1 - \lambda) Q_{i}\left(s_{i}(t), \hat{\mathbf{o}}_{i}(s_{i}(t))\right) + \lambda \left[\mathcal{R}_{i}(t) + \gamma \max_{a \in \mathcal{A}} Q_{i}(s_{i}(t + \delta t), a)\right], (5)$$

where  $\lambda$  and  $\gamma$  are learning parameters that are set to optimal values after some numerical exploration (see tab. I), and  $\mathcal{R}_i$  is the reward function. For the path-planning problem we define  $\mathcal{R}_i(t) = |\mathbf{X}_i(t-n\,\delta t) - \mathbf{X}_i^T| - |\mathbf{X}_i(t) - \mathbf{X}_i^T|$ , where  $n = \min_{l \in \mathbb{N}} \{s_i(t-l\,\delta t) \neq s_i(t)\}$ . According to eq. 5, any  $\hat{\mathbf{o}}_i$  for which  $\mathcal{R}_i$  is positive can be a solution, and there exist many such solutions that are sub-optimal compared to the naïve strategy.

To reduce the solution space, we propose an adversarial scheme: Each microswimmer, the master, is accompanied by a slave microswimmer, with position  $\mathbf{X}_i^{Sl}(t)$ , that shares the same target at  $\mathbf{X}_i^T$ , and follows the naïve strat-

$\gamma = 0.99$	$\lambda = 0.01$
$\epsilon_g = 0.001$	$\omega_0/\omega_{rms} = 1.0$

TABLE I. List of learning parameter values:  $\gamma$  is the earning discount,  $\lambda$  is the learning rate,  $\epsilon_g$  is the  $\epsilon$ -greedy algorithm parameter that represents the probability with which the non-optimal action is chosen,  $\omega_0$  is the cut-off used for defining  $S_{\omega}$ , and  $\omega_{rms}$  is the rms value of  $\omega$ .

egy, i.e.,  $\hat{\mathbf{o}}_i^{Sl}(t) \equiv \hat{\mathbf{T}}_i^{Sl} = (\mathbf{X}_i^{Sl} - \mathbf{X}_i^T)/|\mathbf{X}_i^{Sl} - \mathbf{X}_i^T|$ . Now, whenever the master undergoes a state change, the corresponding slave's position and direction are re-initialized to that of the master, i.e., if  $s_i(t) \neq s_i(t+\delta t)$ , then  $\mathbf{X}_i^{Sl}(t+\delta t) = \mathbf{X}_i(t+\delta t)$  and  $\hat{\mathbf{p}}_i^{Sl}(t+\delta t) = \hat{\mathbf{p}}_i(t+\delta t)$  (see fig. 2). Then the reward function for the master microswimmer is given by  $\mathcal{R}_i^{AD}(t) = |\mathbf{X}_i^{Sl}(t) - \mathbf{X}_i^T| - |\mathbf{X}_i(t) - \mathbf{X}_i^T|$ ; i.e., only those changes that improve on the naïve startegy are favored.

In the conventional  $\mathcal{Q}$ -learning approach [15, 22], the matrices  $\mathcal{Q}_i$  of each microswimmer evolve independently; this matrix is updated only after a state change, so a large number of iterations are required for the convergence of  $\mathcal{Q}_i$ . To speed-up this learning process, we use the following multi-swimmer, parallel-learning scheme: all the microswimmers share a common  $\mathcal{Q}$  matrix, i.e.,  $\mathcal{Q}_i = \mathcal{Q}, \forall i$ . At each iteration, we choose one microswimmer at random, from the set of microswimmers that have undergone a state change, to update the corresponding element of the  $\mathcal{Q}$  matrix (flow chart in Appendix A); this ensures that the  $\mathcal{Q}$  matrix is updated at almost every iteration and so it converges rapidly.

## IV. NUMERICAL SIMULATION

We use a pseudospectral DNS [17, 18], with the 2/3 dealiasing rule to solve eqs. 1 and 2. For time marching we use a third-order Runge-Kutta scheme in 2D and the exponential Adams-Bashforth time-integration scheme in 3D; the time step  $\delta t$  is chosen such that the Courant-Friedrichs-Lewy (CFL) condition is satisfied. Table II gives the parameters for our DNSs in 2D and 3D, such as the number N of collocation points and the Taylor-microscale Reynolds numbers  $R_{\lambda} = u_{rms} \lambda / \nu$ , where the Taylor microscale  $\lambda = \left[\sum_k k^2 E(k) / \sum_k E(k)\right]^{-1/2}$ .

#### A. Naïve microswimmers

The average time taken by the microswimmers to reach their targets is  $\langle \mathcal{T} \rangle$  (see fig. 3). If  $\hat{\mathbf{T}}_i = (\mathbf{X}_i - \mathbf{X}_i^T)/|\mathbf{X}_i - \mathbf{X}_i^T|$  is the unit vector pointing from the microswimmer to the target, then for  $\tilde{V}_s \gg 1$  we expect the naïve strategy, *i.e.*,  $\hat{\mathbf{o}}_i = \hat{\mathbf{T}}_i$ , to be the optimal one. For  $\tilde{V}_s \simeq 1$ , we observe that the naïve strategy leads

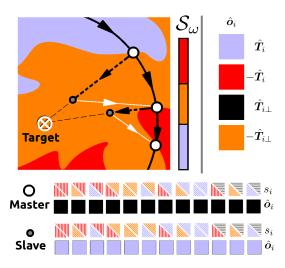


FIG. 2. Top-left panel: a schematic diagram illustrating the trajectories of master (black line) and slave (dashed black line) microswimmers superimposed on a pseudocolor plot of the two-dimensional (2D) discrete vorticity field  $\mathcal{S}_{\omega}$ ; the master undergoes a state change at the points shown by white filled circles; white arrows indicate the re-setting of the slave's trajectory. Top-right panel: color code for the control direction  $\hat{o}_i$ ; for the states  $s_i \in (\mathcal{S}_{\omega}, \mathcal{S}_{\theta})$  see Fig. 1. Bottom panel: control maps for the master and slave; for the purpose of illustration, we use  $\hat{\mathbf{o}}_i = \hat{\mathbf{T}}_{i\perp}$ , for the master; for  $\hat{V}_s \gg 1$  and  $\tilde{B} = 0$ , this leads to the circular path shown in our schematic diagram.

TABLE II. Parameters: N, the number of collocation points;  $\nu$  the kinematic viscosity;  $\alpha$  the coefficient of friction;  $\delta t$  the time step; and  $R_{\lambda}$  the Taylor-microscale Reynolds number.

	2D	3D
N	$256 \times 256$	$128\times128\times128$
$\nu$	0.002	0.002
$\alpha$	0.05	0.00
$\delta t$	$5 \times 10^{-4}$	$8 \times 10^{-3}$
$R_{\lambda}$	130	30

to the trapping of microswimmers (fig. 3(b)) and gives rise to exponential tails in the arrival-time ( $\mathcal{T}$ ) probability distribution function (PDF); in fig. 4 we plot the associated complementary cumulative distribution function (CCDF)  $P^{>}(\mathcal{T}) = \int_{T}^{\infty} \wp(\tau) \ d\tau$ , where  $\wp(\tau) \ d\tau$  is the probability of particle arrival in the time interval  $[\tau, \tau + d\tau]$  and  $\tau$  is the time since initialization of the microswimmer. As a consequence of trapping,  $\langle \mathcal{T} \rangle$  is dominated by the exponential tail of the distribution, as can be seen from fig. 4.

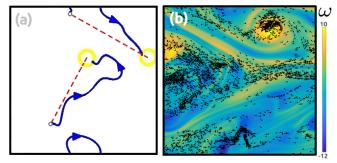


FIG. 3. (a) Illustrative (blue) paths for two microswimmers, with their corresponding (yellow) circular target regions (mapping in red dashed lines) where the microswimmer is eventually absorbed and re-initialized. We consider random positions of targets and initialize a microswimmer at a fixed distance from its corresponding target with randomized  $\hat{\mathbf{p}}$ ; (b) a snapshot of the microswimmer distribution, in a vorticity field  $(\omega)$ , for the naïve strategy, at time  $t=30\tau_{\Omega}$ , with  $\tilde{V}_s=1$ . Here, the initial distance of the microswimmers from their respective targets is L/3 and the target radius is L/50; we use a system size L with periodic boundary conditions in all directions.

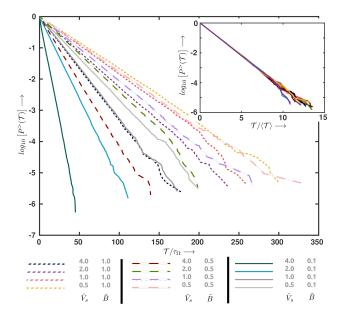


FIG. 4. Plots showing exponential tails in  $P^{>}(\mathcal{T})$  for the naïve strategy, with different values of  $\tilde{V}_s$  and  $\tilde{B}$ . The inset shows how these data collapse when,  $\mathcal{T}$  is normalized, for each curve, by the corresponding  $\langle \mathcal{T} \rangle$ , which implies  $P^{>}(\mathcal{T}) \sim \exp(-\mathcal{T}/\langle \mathcal{T} \rangle)$ .

### B. Smart microswimmers

In our approach, the random initial positions of the microswimmers ensures that they explore different states without reinitialization for each epoch. Hence, we present results with 10000 microswimmers, for a single epoch. In our single-epoch approach, the control map  $\hat{\mathbf{o}}_i$ 

reaches a steady state once the learning process is complete (fig. 5(b)). We would like to clarify here that, in our study, the training is performed in the fully turbulent time-dependent flow; even though this is more difficult than training in a temporally frozen flow, the gains, relative to the naïve strategy, justify this additional level of difficulty.

We use the adversarial  $\mathcal{Q}$ -learning approach outlined above (parameter values in tab. I) to arrive at the optimal scheme for path-planning in a 2D turbulent flow. To quantify the performance of the smart microswimmers, we introduce equal numbers of smart (master-slave pairs) and naïve microswimmers into the flow. The scheme presented here pits  $\mathcal{Q}$ -learning against the naïve strategy and enables the adversarial algorithm to find a strategy that can out-perform the naïve one. (Without the adversarial approach, the final strategy that is obtained may end up being sub-optimal.)

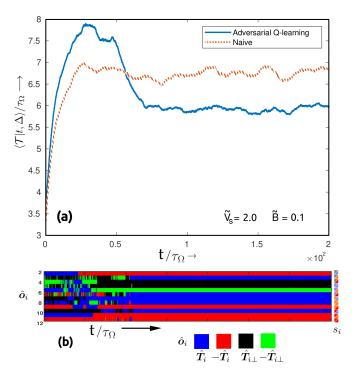


FIG. 5. Learning statistics: (a) Plot of  $\langle \mathcal{T} | t, \Delta \rangle$ , with  $\Delta = 10 \tau_{\Omega}$ , in 2D. Adversarial  $\mathcal{Q}$ -learning initially shows a transient behavior, before settling to a lower value of  $\langle \mathcal{T} \rangle$  than that in the naïve strategy. (b) The evolution of the control map,  $\hat{\mathbf{o}}_i$ , where the color codes represent the actions that are performed for each of the 12 states. Initially,  $\mathcal{Q}$ -learning explores different strategies and settles down to a  $\hat{\mathbf{o}}_i$  that shows, consistently, improved performance relative to the naïve strategy.

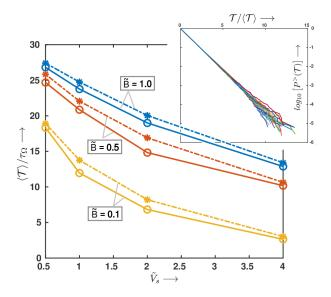


FIG. 6. The dependence of  $\langle T \rangle$  on  $\tilde{V}_s$ , for different values of  $\tilde{B}$ , shown for the naïve strategy (dotted line) and for adversarial  $\mathcal{Q}$ -learning (solid line), for our 2D turbulent flow. The plot shows that, in the parameter space that we have explored, our adversarial- $\mathcal{Q}$ -learning method yields a lower value  $\langle T \rangle$  than in the naïve strategy. The plot in the inset shows that the CPDF of T has an exponential tail.

#### V. RESULTS

The elements of  $\mathcal Q$  evolve during the initial-training stage, so  $P^>(\mathcal T)$  also evolves in time until the system reaches a statistically steady state (in which the elements of  $\mathcal Q$  do not change). Hence,  $\langle \mathcal T \rangle$  also changes during the initial-training stage; to capture this time dependence, we define  $\langle \mathcal T(t) \rangle := 1/N(t) \sum_{i=1}^{N(t)} \mathcal T_i$ , where  $\mathcal T_i$  is the time taken by the  $i^{th}$  microswimmer, since its intialization, to arrive at its target at the time instant t and N(t) is the number of microswimmers that reach their targets at time instant t. We find that  $\langle \mathcal T(t) \rangle$  shows large fluctuations; so we average it over a time window  $\Delta$  and define  $\langle \mathcal T|t,\Delta\rangle:=1/\Delta\int_t^{t+\Delta}\langle \mathcal T(\tau)\rangle\,d\tau$ . The initial growth in  $\langle \mathcal T|t,\Delta\rangle$  arises because  $\langle \mathcal T|t,\Delta\rangle\leq t$ . The plots in figs. 5(a) and 7 show the time evolution of  $\langle \mathcal T|t,\Delta\rangle$  for the smart and naïve microswimmers. Note that  $\hat{\mathbf o}_i$  becomes a constant, for large t, in fig. 5(b); this implies that the elements of  $\mathcal Q$  have settled down to their steady-state values.

Figures 5(a), and 5(b) show the evolution of  $\langle \mathcal{T} | t, \Delta \rangle$  and  $\hat{\mathbf{o}}$ , respectively, for the naïve strategy and our adversarial- $\mathcal{Q}$ -learning scheme. After the initial learning phase, the  $\mathcal{Q}$ -learning algorithm explores different  $\hat{\mathbf{o}}$ , before it settles down to a steady state. It is not obvious, a priori, if there exists a stable, non-trivial, optimal strategy, for microswimmers in turbulent flows, that could out-perform the naïve strategy. The plot in fig. 6 shows the improved performance of our adversarial- $\mathcal{Q}$ -learning scheme over the naïve strategy, for different values of  $\hat{V}_s$ 

and  $\tilde{B}$ ; in these plots we use  $\langle \mathcal{T} \rangle = \langle \mathcal{T} | t \to \infty, \Delta \rangle$ , so that the initial transient behavior in learning is excluded. The inset in fig. 6 shows that  $P^{>}(\mathcal{T})$  has an exponential tail, just like the naïve scheme in fig. 4, which implies the smart microswimmers also get trapped; but a lower value of  $\langle \mathcal{T} \rangle$  implies they are able to escape from the traps faster than microswimmers that employ the naïve strategy. Note that the presence of a possible noise in the measurement of the discrete vorticity  $\mathcal{S}_{\omega}$  should not change our findings because of the coarse discretization we use in defining the states.

In a 3D turbulent flow, we also obtain such an improvement, with our adversarial  $\mathcal{Q}$ -learning approach, over the naïve strategy. The details about the 3D flows, parameters, and the definitions of states and actions are given in Appendix B. In fig. 7 we show a representative plot, for the performance measure, which demonstrates this improvement in the 3D case (cf. fig. 5 for a 2D turbulent flow).

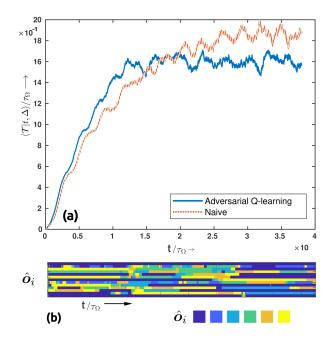


FIG. 7. Learning statistics in 3D: (a) The performance trend,  $\langle \mathcal{T}|t,\Delta\rangle/\tau_{\Omega}$ , with  $\Delta=10\tau_{\Omega}$  for adversarial  $\mathcal{Q}$ -learning (blue line) and naïve strategy (red broken-line) for microswimmers in a 3D homogeneous isotropic turbulent flow, for  $\tilde{V}_s=1.5$  and  $\tilde{B}=0.5$ . The trend shows a slow rise in performance, similar to that observed in 2D. In 3D the  $\mathcal{Q}$ -learning is performed by using 13 states and 6 actions defined in Appendix B; (b) The evolution of  $\hat{\mathbf{o}}_i$  in 3D shows that learning has not reached a steady state due to lower probability of swimmers reaching the target, compared to 2D case.

#### VI. CONCLUSIONS

We have shown that the generic Q-learning approach can be adopted to solve control problems arising in com-

plex dynamical systems. In [19], global information of the flows has been used for path-planning problems in autonomous-underwater-vehicles navigation to improve their efficiency, based on the Hamilton-Jacobi-Bellmann approach. In contrast, we present a scheme that uses only the local flow parameters for the path planning.

The flow parameters (tab. II) and the learning parameters (tab. I) have a significant impact on the performance of our adversarial-Q-learning method. Even the choice of observables that we use to define the states  $(S_{\omega}, S_{\theta})$  can be changed and experimented with. Furthermore, the discretization process can be eliminated by using deeplearning approaches, which can handle continuous inputs and outputs [20]. Our formulation of the optimal-path-planning problem for microswimmers in a turbulent flow is a natural starting point for detailed studies of control problems in turbulent flows.

#### VII. DISCUSSION

We were made aware of [21] during the writing of this manuscript, where they tackle the problem using an Actor-Critic reinforcement learning scheme.

We contrast, below, our reinforcement-learning approach with that of Ref. [21].

• Reference [21] uses 900 discrete states, which are defined based on the approximate location of the microswimmer. By contrast, our scheme uses only

- the local vorticity  $(S_{\omega})$ , at the position of the microswimmer, and the orientation  $(S_{\theta})$ ; after discretization, we retain only 12 states. In analogy with navigation parlance, Ref. [21] uses a GPS and our approach uses a light-house along with a local-vorticity measurement.
- In Ref. [21], the states are sensed periodically and the elements of Q are updated at every sensing instant. In constrast, we monitor the states continuously and update the elements of Q only when there is a state change. If the periodicity of sensing is smaller than the rate of change in states of the microswimmer, both schemes should show similar convergence behaviors.
- Reference [21] uses a conventional, episode-based training approach, which is sequential, whereas we use multiple microswimmers to perform parallel training.
- Reference [21] uses an actor-critic approach, whereas we use an adversarial-learning method.

#### ACKNOWLEDGMENTS

We thank DST, CSIR (India), BRNS, and the Indo-French Centre for Applied Mathematics (IFCAM) for support.

- [1] E. Zermelo Über das navigationsproblem bei ruhender oder veränderlicher windverteilung, ZAMM-Journal of Applied Mathematics and Mechanics/Zeitschrift für Angewandte Mathematik und Mechanik 11(2):114–124 (1931).
- [2] S. Brunton, B. Noack, P. Koumoutsakos, Machine Learning for Fluid Mechanics, arXiv e-prints p. arXiv:1905.11075.
- [3] G. Reddy, A. Celani, T. J. Sejnowski, M. Vergassola, Learning to soar in turbulent environments, *Proceedings of the National Academy of Sciences* 113(33):E4877–E4884 (2016).
- [4] S. Colabrese, K. Gustavsson, A. Celani, L. Biferale, Flow navigation by smart microswimmers via reinforcement learning, *Physical review letters* 118(15):158004 (2017).
- [5] K. Gustavsson, L. Biferale, A. Celani, S. Colabrese, Finding efficient swimming strategies in a three-dimensional chaotic flow by reinforcement learning, *The European Physical Journal E* 40(12):110 (2017)
- [6] D. Dusenbery, Living at Micro Scale: The Unexpected Physics of Being Small, (Harvard University Press) (2009).
- [7] W. M. Durham, et al., Turbulence drives microscale patches of motile phytoplankton, *Nature communications* 4:2148 (2013).
- [8] F. G. Michalec, S. Souissi, M. Holzner, Turbulence triggers vigorous swimming but hinders motion strategy in

- planktonic copepods, Journal of the Royal Society Interface 12(106):20150158 (2015).
- [9] S. Verma, G. Novati, P. Koumoutsakos, Efficient collective swimming by harnessing vortices through deep reinforcement learning, Proceedings of the National Academy of Sciences of the United States of America 115(23):5849—5854 (2018).
- [10] E. Barrows, Animal Behavior Desk Reference: A Dictionary of Animal Behavior, Ecology, and Evolution, Third Edition, (Taylor & Francis) (2011).
- [11] R. Pandit, et al., An overview of the statistical properties of two-dimensional turbulence in fluids with particles, conducting fluids, fluids with polymer additives, binary-fluid mixtures, and superfluids, *Physics of Fluids* 29(11):111112 (2017).
- [12] T. J. Pedley, J. O. Kessler, Hydrodynamic phenomena in suspensions of swimming microorganisms, Annual Review of Fluid Mechanics 24(1):313–358 (1992).
- [13] R. S. Sutton, A. G. Barto, Reinforcement learning: An introduction, (Cambridge, MA: MIT Press) (2011).
- [14] C. J. Watkins, P. Dayan, Technical note: Q-learning, Machine Learning 8(3):279–292 (1992).
- [15] L. P. Kaelbling, M. L. Littman, A. W. Moore, Reinforcement learning: A survey, *Journal of artificial intelligence* research 4:237–285 (1996).
- [16] See Supplementary material.
- [17] C. Canuto, M. Y. Hussaini, A. Quarteroni, T. A. Zang,

- Spectral methods, (Springer) (2006).
- [18] R. Pandit, P. Perlekar, S. S. Ray, Statistical properties of turbulence: an overview, *Pramana* 73(1):157 (2009).
- [19] D. Kularatne, S. Bhattacharya, M. A. Hsieh, Optimal path planning in time-varying flows using adaptive discretization, *IEEE Robotics and Automation Letters* 3(1):458–465 (2018).
- [20] T. P. Lillicrap, et al., Continuous control with deep reinforcement learning, arXiv preprint arXiv:1509.02971.
- [21] L. Biferale, et al., Zermelo's problem: Optimal point-topoint navigation in 2D turbulent flows using reinforcement learning, *Chaos* 29, 103138 (2019).
- [22] C. Watkins, Learning from Delayed Rewards, PhD thesis, University of Cambridge, Cambridge, England (1989).

### Appendix A: Flowchart

Figure 8 shows the sequence of processes involved in our adversarial- $\mathcal{Q}$ -learning scheme. Here it stands for the iteration number and s is the number of sessions. We use a greedy action in which the action corresponding to the maximum value in the  $\mathcal{Q}$  matrix, for the state of the microswimmer, is performed;  $\epsilon$ -greedy step ensures with probability  $\epsilon_g$  that the non-optimal action is chosen. Furthermore, we find that episodic updating of the values on the  $\mathcal{Q}$  matrix lead to a deterioration of performance; therefore, we use continuous updating of  $\mathcal{Q}$ .

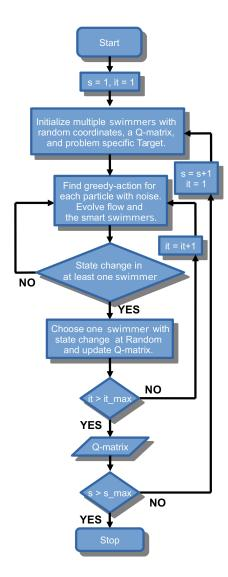


FIG. 8. This flow chart shows the sequence of processes involved in our adversarial Q-learning algorithm.

# Appendix B: State and action definitions for 3D turbulent flow

From our DNS of the 3D Navier-Stokes equation we obtain a statistically steady, homogeneous-isotropic turbulent flow in a 128 × 128 × 128 periodic domain. We introduce passive microswimmers into this flow. To define the states, we fix a coordinate triad, defined by  $\left\{\hat{\mathbf{T}}, (\hat{\mathbf{T}} \times \hat{\boldsymbol{\omega}}), \hat{\mathbf{T}}_{\perp}\right\}$  as shown in fig. 9; here,  $\hat{\mathbf{T}}$  is the unit vector pointing from the microswimmer to the target,  $\hat{\boldsymbol{\omega}}$  is the vorticity pseudo-vector, and  $\hat{\mathbf{T}}_{\perp}$  is defined by the conditions  $\hat{\mathbf{T}}_{\perp} \cdot \hat{\mathbf{T}} = 0$  and  $\hat{\mathbf{T}}_{\perp} \cdot (\hat{\mathbf{T}} \times \hat{\boldsymbol{\omega}}) = 0$ . This coordinate system is ill-defined if  $\vec{T}$  is parallel to  $\vec{\boldsymbol{\omega}}$ . To implement our  $\mathcal{Q}$ -learning in 3D, we define 13 states:  $\mathcal{S} = (\mathcal{S}_{|\boldsymbol{\omega}|}, \mathcal{S}_{\theta}, \mathcal{S}_{\phi})$  (see fig. 10); and 6 actions,  $\mathcal{A} = \left\{\hat{\mathbf{T}}, -\hat{\mathbf{T}}, (\hat{\mathbf{T}} \times \hat{\boldsymbol{\omega}}), -(\hat{\mathbf{T}} \times \hat{\boldsymbol{\omega}}), \hat{\mathbf{T}}_{\perp}, -\hat{\mathbf{T}}_{\perp}\right\}$ . Consequently, the  $\mathcal{Q}$  matrix is an array of size 13 × 6.

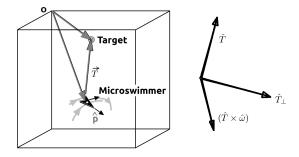


FIG. 9. We define a Cartesian coordinate system by using the ortho-normal triad  $\{\hat{\mathbf{T}}, (\hat{\mathbf{T}} \times \hat{\boldsymbol{\omega}}), \hat{\mathbf{T}}_{\perp}\}$ ; thus, all the vectorial quantities are represented in terms of this observer-independent coordinate system.

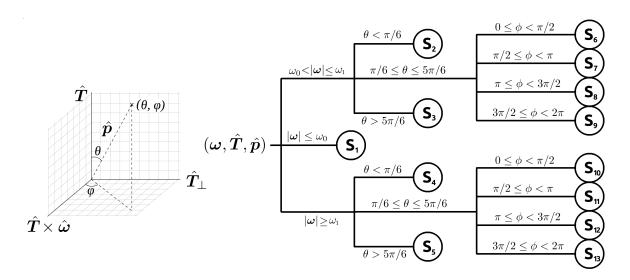


FIG. 10. Discretization of states in 3D: We define a spherical-polar coordinate system for each particle with the z axis pointing along the  $\hat{\mathbf{T}}$  direction and the x axis along  $\hat{\mathbf{T}}_{\perp}$ . We define the canonical angles  $\theta$  and  $\phi$ , and discretize the states into 13, based on the magnitude of  $\vec{\boldsymbol{\omega}}$ , where  $\omega_0$  and  $\omega_1$  are state-definition parameters (we use  $\omega_0 = \omega_{rms}/3$  and  $\omega_1 = \omega_{rms}$ ), and the direction of  $\hat{\boldsymbol{p}}$ , with respect to the triad, is defined in fig. 9.