Optimal Quantizer Scheduling and Controller Synthesis for Partially Observable Linear Systems^{*}

Dipankar Maity[†] Panagiotis Tsiotras[‡]

Abstract

In networked control systems, often the sensory signals are quantized before being transmitted to the controller. Consequently, performance is affected by the coarseness of this quantization process. Modern communication technologies allow users to obtain resolution-varying quantized measurements based on the prices paid. In this paper, we consider joint optimal controller synthesis and quantizer scheduling for a partially observed Quantized-Feedback Linear-Quadratic-Gaussian (QF-LQG) system, where the measurements are quantized before being sent to the controller. The system is presented with several choices of quantizers, along with the cost of using each quantizer. The objective is to jointly select the quantizers and synthesize the controller to strike an optimal balance between control performance and quantization cost. When the innovation signal is quantized instead of the measurement, the problem is decoupled into two optimization problems: one for optimal controller synthesis, and the other for optimal quantizer selection. The optimal controller is found by solving a Riccati equation and the optimal quantizer selection policy is found by solving a linear program (LP)- both of which can be solved offline.

Keywords: Quantized optimal control, communication constrained control.

1 Introduction

Networked control systems operating under finite data-rate constraints employ signal quantization to reduce the amount of data for communication. System-specific quantizers (encoders) and decoders are designed to compress signals with a finite number of bits and to incur minimal signal reconstruction errors, respectively. The available bit-rate to quantize the signals, as well as the choice of the quantizers and the decoders, determine the error in the reconstructed signals, and consequently, they affect the performance of the control system [19, 27]. The quantizers used for networked control systems with limited data-rates are designed to ensure that the least amount of information is lost due to the encoding process. To achieve this goal, often these quantizers must be time-varying and the dynamics of the time-varying quantizer parameters are tied to the dynamics of the networked control systems for optimal performance [27].

^{*}This work has been supported by ARL under DCIST CRA W911NF-17-2-0181 and by ONR award N00014-18-1-2375.

[†]Department of Electrical and Computer Engineering, University of North Carolina at Charlotte, Charlotte, NC, 28223, USA, (dmaity@uncc.edu).

[‡]Guggenheim School of Aerospace Engineering, Georgia Institute of Technology, Atlanta, GA, 30332, USA, (tsiotras@gatech.edu).

Time-varying quantizers provide the flexibility to send high resolution quantized signals when needed, and use a coarser resolution otherwise. Typically, design of dynamic quantizers requires solving a joint optimization problem for the quantizer and the controller [37] to obtain optimal performance. Such co-design the easily becomes intractable due to the nonlinear/saturation behavior of the quantization process. Even for the linear-quadratic optimal control problem – which is one of the simplest problems in optimal control for which an analytical closed-form solution exists - becomes intractable when quantized measurements are fed back to the controller. In [14], the authors show the lack of a separation principle for an LQG system with quantized feedback. In [37], the authors demonstrated that a separation principle exists when *predictive quantizers* are used. Furthermore, this work also demonstrated that the use of predictive quantizers can be made without loss of generality. The principle behind predictive quantizers is not to quantize the state X_t (which contains all the past control), but rather to quantize a signal that is obtained after removing all the past control history from X_t . While these works provide some characterization on the optimal quantizer, however, the exact solution of the optimal quantizer is not availabl. LQG control with quantization has been studied for a long time [5, 22, 31, 32, 33, 34] and many others. Owing to the intractability of the problem, these works do not readily provide the optimal quantizers. An exception is [3], where an iterative method is proposed to find a quantizer and a controller for LQG systems. In principle, the iterative method converges in the case of open-loop encoder systems. However, as mentioned in that work, the proposed iterative method does not necessarily converge for the general case with partial side information. For the special case of open-loop encoder systems, the process is likely to converge to a local optimum instead to the global one.

To circumvent the intractability associated with finding the optimal quantizers, we formulate a problem to find the optimal quantizer from a *given* finite collection of quantizers for an LQG system. In this way, our formulation becomes a quantizer scheduling/selection problem where the best quantizer at each time instance is selected from a given finite set. We assume a partially observed linear system that can choose from a given set of quantizers to quantize its measurements and transmit the resulting quantized signal to the controller. The system can use different quantizers at different time instances to meet the need for time-varying quantizer resolution. We further assume that these quantizers are costly to use and different quantizers have possibly different costs of operation. The performance of the system is thus measured by an expected quadratic cost plus the total cost for using the quantizers. Quantizers with higher resolution are generally more costly than ones with lower resolution. Therefore, better control performance can be achieved at the expense of a higher quantization cost. This way, our framework provides a control-quantization trade-off.

Some of the earlier works on quantization and control can be traced backed to [28, 8, 26, 10]. These works do not necessarily focus on finding the optimal quantizer, but rather investigate the effects of a given quantizer in the system performance. While optimality (which is measured by a weighted sum of a control and quantization costs) is the focus in the current paper, the works in [11, 35, 36, 15, 20] consider stability of the system to be their focus. In [35] and [36], the authors explicitly considered the issues of quantization, coding and delay. The concept of *containability* was used to study stability of linear systems. A quantization scheme with time-varying quantization sensitivity was studied in [6] proving asymptotic stability of the system. In [21] the author derived a relationship between the norm of the transition matrix and the number of values taken by the encoder to ensure global asymptotic stability. Reference [27] addressed the problem of finding the smallest data-rate above which exponential stability can

be ensured.

In all abovementioned works, the role of quantization has been proven to be crucial. However, for a given control objective, how to schedule from a set of available quantizers, which have a cost associated with them, has not been addressed. To the best of our knowledge, [25] is the first work where a joint optimization framework is considered to synthesize an optimal controller and schedule the optimal quantizers from a given set of costly quantizers. This article extends the work of [25] by considering a partially observed system with noisy sensors, and, more importantly, it explicitly considers the nuisances of delay and out-of-order measurement availability.

Contributions The contributions of this work are as follows. We show that quantizing the "innovation signal" separates the controller synthesis problem from the quantizer selection problem. While the idea of innovation–quantization was originally proposed in [5] for a fully observed system with a deterministic initial state, in this work, we extend the innovation-quantization idea for partially observed systems with uncertain initial states. Furthermore, we explicitly consider delays in the arrival of the measurements at the controller. We study the optimal controller and show that the controller is of a certainty-equivalence type. The controller gains can be computed offline and they do not depend on the parameters of the quantizers. The analysis of the quantizer-selection problem reveals that the optimal strategy for the selection of the quantizers can also be computed offline by solving a simple linear programming problem.

The rest of the paper is organized as follows: in Section 2 we discuss some background on random variables; in Section 3 we formally define the problem addressed in this paper; Section 4 provides the structure for the optimal controller and the quantizer selection scheme. Finally, we conclude the paper in Section 7.

2 Preliminaries

In this section we provide some background on random variables, the Hilbert space of random variables, condition expectation, and the orthogonal projection of random variables defined on a Hilbert space.

Define the probability space $(\Omega, \mathsf{F}, \mathsf{P})$ where Ω is the sample space, F is the set of events, and the measure $\mathsf{P} : \mathsf{F} \to [0, 1]$ defines the probability of occurring an event. In this probability space, $X : \Omega \to \mathcal{X}$ is a random variable defined as a measurable function from the sample space Ω to a measurable space \mathcal{X} , such that for any measurable set $S \subseteq \mathcal{X}$, $X^{-1}(S) = \{\omega \in$ $\Omega : X(\omega) \in S\} \in \mathsf{F}$. $\mathsf{E}[X]$ denotes the expected value of X, with respect to P , defined as $\mathsf{E}[X] = \int_{\Omega} X(\omega) d\mathsf{P}(\omega)$.

Let us define the space \mathcal{H} of real-valued $(\mathcal{X} = \mathbb{R})$ random variables $X : \Omega \to \mathbb{R}$ such that

$$\mathcal{H} = \{ X | \mathsf{E}[X^2] < \infty \}.$$

For $X, Y \in \mathcal{H}, \alpha X + \beta Y \in \mathcal{H}$ for all $\alpha, \beta \in \mathbb{R}$. The inner product in \mathcal{H} is defined by

$$\langle X, Y \rangle = \mathsf{E}[XY].$$

Fact 1 [24, Section 4.2]: \mathcal{H} is a Hilbert space.

Let X_1, \ldots, X_ℓ be a collection of ℓ random variables belonging to \mathcal{H} . The σ -field generated by these random variables is denoted as $\sigma(X_1, \ldots, X_\ell)$, and the linear span of these random variables is denoted by $\sigma^L(X_1, \ldots, X_\ell) = \{Y | Y = \sum_{i=1}^{\ell} c_i X_i, c_i \in \mathbb{R}\}$. Clearly, we have that $\sigma^L(X_1, \ldots, X_\ell) \subseteq \sigma(X_1, \ldots, X_\ell)$. The function $g(X_1, \ldots, X_\ell) : \mathbb{R}^\ell \to \mathbb{R}$ is a measurable function of the random variables X_1, \ldots, X_ℓ if $g^{-1}(S) \in \sigma(X_1, \ldots, X_\ell)$ for all $S \subseteq \mathbb{R}$. Let \mathcal{G} denote the set of all measurable functions $g(X_1, \ldots, X_\ell)$ of ℓ random variables X_1, \ldots, X_ℓ . The conditional expectation of a random variable Y conditioned on the random variables X_1, \ldots, X_ℓ , denoted as $\mathsf{E}[Y | X_1, \ldots, X_\ell] \in \mathcal{G}$, is defined as [4, Section 34]

$$\int_{S} \mathsf{E}[Y|X_{1},\ldots,X_{\ell}] \,\mathrm{d}\mathsf{P} = \int_{S} Y \,\mathrm{d}\mathsf{P}, \qquad \forall S \in \sigma(X_{1},\ldots,X_{\ell}).$$

The following Lemma is adapted from [29, Theorem 3.6].

Lemma 1 For any random variable Y, the solution to the optimization problem

$$\inf_{g\in\mathcal{G}} \mathsf{E}[(Y-g)^2]$$

is $g^*(X_1, ..., X_\ell) = \mathsf{E}[Y|X_1, ..., X_\ell].$

That is, $\mathsf{E}[Y|X_1,\ldots,X_\ell]$ is the projection of the random variable Y onto the span of the σ -field \mathcal{G} generated by X_1,\ldots,X_ℓ . The projection error $Y - \mathsf{E}[Y|X_1,\ldots,X_\ell]$ is orthogonal to any measurable function $g(X_1,\ldots,X_\ell) \in \mathcal{G}$ (i.e., the error is orthogonal to the σ -field $\sigma(X_1,\ldots,X_\ell)$),

$$\langle Y - \mathsf{E}[Y|X_1, \dots, X_\ell], g \rangle = 0, \quad \forall g \in \mathcal{G}.$$

The following Lemma, presented without proof, states that in the case of Gaussian random variables the conditional expectation can be represented as an affine combination of X_1, \ldots, X_{ℓ} .

Lemma 2 [9, Chapter 11] Let Y, X_1, \ldots, X_ℓ be jointly Gaussian random variables. Then, there exists $c_0, \ldots, c_\ell \in \mathbb{R}$ such that

$$\mathsf{E}[Y|X_1, \dots, X_{\ell}] = c_0 + \sum_{i=1}^{\ell} c_i X_i \in \sigma^L(1, X_1, \dots, X_{\ell}).$$

The study in [1] provides necessary and sufficient conditions for the conditional expectation $\mathsf{E}[Y|X_1,\ldots,X_\ell]$ to be a linear function of X_1,\ldots,X_ℓ when the variables are not jointly Gaussian.

The previous definitions and lemmas can be extended to multi-dimensional random variables [24, 4, 29, 9].

3 Problem Formulation

Let us consider a linear discrete-time stochastic system

$$X_{t+1} = A_t X_t + B_t U_t + W_t, (1)$$

$$Y_t = C_t X_t + \nu_t, \tag{2}$$

where, for all $t \in \mathbb{N}_0$ (= $\mathbb{N} \cup \{0\}$), $X_t \in \mathbb{R}^n$, $U_t \in \mathbb{R}^m$ and $Y_t \in \mathbb{R}^p$, A_t , B_t and C_t are matrices of compatible dimensions, $\{W_t\}_{t\in\mathbb{N}_0}$ and $\{\nu_t\}_{t\in\mathbb{N}_0}$ are two i.i.d noise sequences in \mathbb{R}^n and \mathbb{R}^p with statistics $W_0 \sim \mathcal{N}(0, \mathcal{W})$ and $\nu_0 \sim \mathcal{N}(0, \mathcal{V})$, respectively, and W_k , ν_j are independent for all $j, k \in \mathbb{N}_0$. The initial state, X_0 , is also a Gaussian random variable distributed according to $\mathcal{N}(\mu_0, \Sigma_x)$, and independent of the noises W_t and ν_t for all $t \in \mathbb{N}_0$. For notational convenience, we will write $X_0 = \mu_0 + W_{-1}$ where $W_{-1} \sim \mathcal{N}(0, \Sigma_x)$. Thus, X_0, W_k, W_ℓ, ν_i and ν_j are independent random variables for all $k, \ell, i, j = 0, 1, \ldots$, such that $k \neq \ell$, and $i \neq j$. In what follows, we will consider A_t, B_t and C_t to be time invariant in order to maintain notational brevity. However, the extension of the results presented in the subsequent sections to time varying A_t, B_t and C_t is straightforward and does not require any further assumptions.

In this work, we address the quantized output feedback LQG (QO-LQG) optimal control problem defined as follows. Referring to Figure 1, we assume that M quantizers are provided to quantize the measurement Y_t and transmit the quantized output to the controller. The range of the *i*-th quantizer is denoted by $\mathcal{Q}^i = \{q_1^i, q_2^i, \dots, q_{\ell_i}^i\}$. Thus, the *i*-th quantizer has ℓ_i quantization levels. Without any loss of generality, we assume that $\ell_1 \leq \ldots \leq \ell_M$. Associated with the *i*-th quantizer, let $\mathcal{P}^i = \{\mathcal{P}_1^i, \mathcal{P}_2^i, \dots, \mathcal{P}_{\ell_i}^i\}$ denote a partition of \mathbb{R}^p such that \mathcal{P}_j^i gets mapped to q_j^i for each $j \in \{1, 2, \dots, \ell_i\}$. Specifically, one may think of the *i*-th quantizer as a mapping $g_i : \mathbb{R}^p \to \mathcal{Q}^i$ such that $g_i(y) = q_j^i$ if and only if $y \in \mathcal{P}_j^i$.

The quantized measurements are transmitted through a communication channel that has a finite data-rate. Consequently, some quantized measurements may need more than one time step to complete the sensor-to-controller transmission and the decoding at the controller's site [2], and hence, the availability of that measurement to the controller will be delayed. Furthermore, quantized signals of different lengths may experience different amounts of delay, and hence, out-of-order measurement availability is inevitable [17]. In this work, we do not adhere to any particular model for characterizing this delay, rather we simply consider the case where a quantized signal with larger number of bits may experience a longer delay before it is available to the controller. That is, the delay d_i associated with the *i*-th quantizer is nondecreasing with i, i.e., $d_1 \leq d_2 \leq \ldots \leq d_M$. The number of quantization levels ℓ_i generally captures the resolution of the quantization, i.e., a higher ℓ_i typically means a better resolution and lesser quantization error, but, at the same time, it induces longer delay d_i . Therefore, this work will also reveal the trade-off between choosing a coarser but faster quantization service versus a finer but delayed service. In fact, we will see later on that, for a finite-horizon optimal control problem, different resolution-delay (finer-delayed vs. coarser-faster) characteristics are preferred at different time instances.

Associated with each quantizer there is an operating cost that must be paid in order to use this quantizer. Let $\lambda(\mathcal{Q}^i) = \lambda_i \in \mathbb{R}_+$ denote the cost associated with the *i*-th quantizer. For example, $\lambda_i \propto \log_2 \ell_i$ represents the case where the cost is proportional to the code-length used to encode the output of the quantizer. This cost is also related to the delay associated with the controller. In this work, we do not adhere to any specific structure for λ . We just assume that the values of λ_i 's are given to us a priori. If there is a cost for operating the communication channel, that cost can be also incorporated into λ_i .

Note that, in contrast to previous works [35, 13], we do not aim at designing a quantization scheme, rather a set of quantizers is already given by some service provider. Our objective is to optimally decide which quantizer is to be requested for use at what time instances. Also, we will assume that the costs λ_i are determined by the service provider and presented to us a priori. Designing such costs in order to regulate the use of the quantizers is an equally interesting

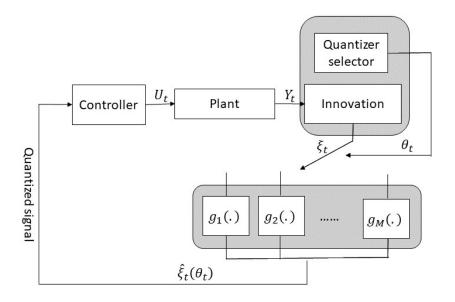


Figure 1: Schematic diagram of the system. The top-right gray block contains the quantizer selector that selects the optimal quantizer at each time, and the innovation block that produces the innovation signals from the measurements. The down-right gray block contains the set of M quantizers whose outputs are sent through the communication channel to the controller.

problem for the service provider that will be addressed elsewhere. We will further assume that the communication channel between each quantizer and the controller always transmits the quantized information without any distortion.

The objective is to minimize a performance index that takes into account the quantization cost. Contrary to the existing literature on quantization-based LQG [5, 31, 32, 33, 34, 22], in our case there are two decision makers instead of a single one: One decision-maker (the controller) decides the input $({U_t}_{t \in \mathbb{N}_0})$ to apply to the system, and the other decision-maker (the quantizer-selector) decides the quality and delay of the measurements (quantized state values) which are transmitted to the controller.

We introduce a new decision variable θ_t^i for the quantizer-selector in the following way:

$$\theta_t^i = \begin{cases} 1, & i \text{-th quantizer is used at time } t, \\ 0, & \text{otherwise.} \end{cases}$$

Let us denote the vector $\theta_t \triangleq [\theta_t^1, \theta_t^2, \dots, \theta_t^M]^{\mathsf{T}} \in \{0, 1\}^M$, that characterizes the decision of the quantizer-selector at time t. We enforce the quantizer-selector to select only one quantizer at any time instance, and hence for all $t \in \mathbb{N}_0$, we have

$$\sum_{i=1}^{M} \theta_t^i = 1. \tag{3}$$

The decoded measurement(s) available to the controller at time t is denoted as \hat{O}_t . Note that \hat{O}_t may contain delayed quantized measurements; also, several measurements may be made available simultaneously at the controller. For example, as shown in Figure 2, if there are two quantizers with $d_1 = 1$ and $d_2 = 3$, and if the second quantizer is selected at time 0 followed

by the selection of the first quantizer at times t = 1, 2, then no decoded measurements are available at times t = 0, 1, i.e., $\hat{O}_0 = \hat{O}_1 = \emptyset$. The decoded information about Y_1 , denoted as \hat{Y}_1 , is available at time t = 2, i.e., $\hat{O}_2 = {\hat{Y}_1}$, and the decoded information about Y_0 and Y_2 are available simultaneously at time t = 3, i.e., $\hat{O}_3 = {\hat{Y}_0, \hat{Y}_2}$. Thus, \hat{O}_t is a function of ${\theta_0, \ldots, \theta_t}$ (to be precise, \hat{O}_t is only a function of ${\theta_{t-d_i} : i = 1, \ldots, M, t - d_i \ge 0}$). A

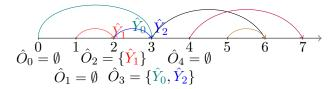


Figure 2: Out-of-order measurement availability at the controller when the second quantizer (with delay 3) is selected at times t = 0, 3, 4 and the first quantizer (with delay 1) is selected at other time instances. The new decoded measurements available at time t at the controller is \hat{O}_t , i.e., $\hat{O}_0 = \hat{O}_1 = \emptyset$, $\hat{O}_2 = {\hat{Y}_1}$, $\hat{O}_2 = {\hat{Y}_0, \hat{Y}_2}$, and so on. In this example, \hat{Y}_1 is available before \hat{Y}_0 and \hat{Y}_5 is available before \hat{Y}_4 .

detailed description of \hat{O}_t will be provided later on.

Let us introduce the sets $\mathcal{Y}_t \triangleq \{Y_0, Y_1, \cdots, Y_t\}, \hat{\mathcal{O}}_t \triangleq \{\hat{\mathcal{O}}_0, \hat{\mathcal{O}}_1, \cdots, \hat{\mathcal{O}}_t\} \mathcal{U}_t \triangleq \{U_0, U_1, \cdots, U_t\}$ and $\Theta_t \triangleq \{\theta_0, \theta_1, \cdots, \theta_t\}$ to be the measurement history, quantized measurement history at the controller, control history, and quantization-selection history, respectively. For convenience, we will use the notation \mathcal{U} for \mathcal{U}_{T-1} , and likewise, we will use Θ for Θ_{T-1} .

The information available to the controller at time t is $\mathfrak{I}_t^c = \{\hat{\mathcal{O}}_t, \mathcal{U}_{t-1}\} = \mathfrak{I}_{t-1}^c \cup \{\hat{\mathcal{O}}_t, \mathcal{U}_{t-1}\}$ where $\mathfrak{I}_0^c = \{\hat{\mathcal{O}}_0\}$. It should be noted that \mathfrak{I}_t^c depends on Θ_t through $\hat{\mathcal{O}}_t$. In classical optimal LQG control, the information available to the controller is not decided by any active decision maker, unlike the situation here. An admissible control strategy at time t is a measurable function from the Borel σ -field generated by \mathfrak{I}_t^c to \mathbb{R}^m . Let us denote such strategies by $\gamma_t^u(\cdot)$ and the space they belong to by Γ_t^u . On the other hand, the information available to the quantizer-selector at time t is $\mathfrak{I}_t^q = \{\mathcal{Y}_t, \hat{\mathcal{O}}_{t-1}, \mathcal{U}_{t-1}, \Theta_{t-1}\} = \mathfrak{I}_{t-1}^q \cup \{Y_t, \hat{\mathcal{O}}_{t-1}, \mathcal{U}_{t-1}, \theta_{t-1}\}$ where $\mathfrak{I}_0^q = \{Y_0\}$. The information \mathfrak{I}_t^q will be used to generate a signal $\xi_t = f(\mathfrak{I}_t^q)$ that will further be quantized before being transmitted to the controller. If $f(\mathfrak{I}_t^q) = Y_t$, then the output itself is quantizer to quantize ξ_t . Thus, the admissible strategies for the selection of the quantizers are measurable functions from the Borel σ -field generated by $\overline{\mathfrak{I}}_t^q$ to $\{0,1\}^M$. Let us denote such strategies by $\gamma_t^\theta(\cdot)$, and the space they belong to by Γ_t^θ . Thus, the entire quantization process is characterized by the following two equations:

$$\xi_t = f(\mathfrak{I}_t^q),\tag{4a}$$

$$\theta_t = \gamma_t^{\theta}(\bar{\mathfrak{I}}_t^q). \tag{4b}$$

For brevity, we will often use γ_t^u instead of $\gamma_t^u(\cdot)$ or $\gamma_t^u(\mathfrak{I}_t^c)$, and γ_t^θ in place of $\gamma_t^\theta(\cdot)$ or $\gamma_t^\theta(\overline{\mathfrak{I}}_t^q)$. Let γ^Θ denote the entire sequence $\{\gamma_0^\theta, \gamma_1^\theta, \cdots, \gamma_{T-1}^\theta\}$ and let Γ^Θ denote the space where γ^Θ belongs to. Likewise, $\gamma^{\mathcal{U}}$ and $\Gamma^{\mathcal{U}}$ are defined similarly. Let us also define $\mathfrak{I}^c = \{\mathfrak{I}_t^c\}_{t=0}^{T-1}$ and $\mathfrak{I}^q = \{\mathfrak{I}_t^q\}_{t=0}^{T-1}$. The sequence of decision making within one time instance is then as follows:

$$\mathfrak{I}_t^q \xrightarrow{f,\gamma_t^\theta} \{\xi_t, \theta_t\} \to \hat{O}_t \to \mathfrak{I}_t^c \xrightarrow{\gamma_t^u} U_t \to X_{t+1} \to Y_{t+1} \to \mathfrak{I}_{t+1}^q.$$

The cost function to be minimized cooperatively by the quantizer-selector and the controller is a finite horizon expected quadratic criterion, given as

$$J(\mathcal{U},\Theta) = \mathsf{E}\left[\sum_{t=0}^{T-1} (X_t^{\mathsf{T}} Q_1 X_t + U_t^{\mathsf{T}} R U_t + \theta_t^{\mathsf{T}} \Lambda) + X_T^{\mathsf{T}} Q_2 X_T\right],\tag{5}$$

where $\Lambda = [\lambda_1, \lambda_2, \dots, \lambda_M]^{\mathsf{T}}$ is the cost for quantization, $Q_1, Q_2 \succeq 0, R \succ 0, \mathcal{U} = \gamma^{\mathcal{U}}(\mathfrak{I}^c) = \{\gamma_0^u(\mathfrak{I}_0^c), \gamma_1^u(\mathfrak{I}_1^c), \dots, \gamma_{T-1}^u(\mathfrak{I}_{T-1}^c)\}$ and $\Theta = \gamma^{\Theta}(\bar{\mathfrak{I}}^q) = \{\gamma_0^\theta(\bar{\mathfrak{I}}_0^q), \gamma_1^\theta(\bar{\mathfrak{I}}_1^q), \dots, \gamma_{T-1}^\theta(\bar{\mathfrak{I}}_{T-1}^q)\}$. We seek to find the optimal strategies $\gamma^{\mathcal{U}*} = \{\gamma_0^{u*}, \gamma_1^{u*}, \dots, \gamma_{T-1}^{u*}\}$ and $\gamma^{\Theta*} = \{\gamma_0^{\theta*}, \gamma_1^{\theta*}, \dots, \gamma_{T-1}^{\theta*}\}$ that minimize (5). We will also rewrite (5) in terms of $\gamma^{\mathcal{U}}$ and γ^{Θ} as

$$J(\gamma^{\mathcal{U}}, \gamma^{\Theta}) = \mathsf{E}\Big[\sum_{t=0}^{T-1} (X_t^{\mathsf{T}} Q_1 X_t + U_t^{\mathsf{T}} R U_t + \theta_t^{\mathsf{T}} \Lambda) + X_T^{\mathsf{T}} Q_2 X_T | U_t = \gamma_t^u (\mathfrak{I}_t^c), \theta_t = \gamma_t^\theta (\bar{\mathfrak{I}}_t^q)\Big].$$
(6)

The cost function (6) is affected by the choice of the function $f(\mathfrak{I}_t^q)$. Solving an estimation problem is intractable even when $\xi_t = f(\mathfrak{I}_t^q) = Y_t$ and there is only one quantizer, let alone the control problem with multiple quantizers; for example, confer [12, 7, 18, 30] and the references therein. Although a linear quadratic Gaussian system is considered here, the non-linearity associated with the quantization process makes the problem challenging, since quantization results in a nonlinear stochastic optimal control problem. To keep our analysis tractable, in this paper, we will consider

$$\xi_t = f(\mathfrak{I}_t^q) = Y_t - \mathsf{E}[Y_t|Y_0, \dots, Y_{t-1}],$$

that is, the innovation signal. Quantizing the innovation signal not only makes the problem tractable, but also allows us to show that a separation principle between control and quantizerselection is retained. It is well known [16] that the information contained in the innovation signals $\{\xi_0, \ldots, \xi_t\}$ is the same as the information contained in the observations $\{Y_0, \ldots, Y_t\}$. Therefore, designing an output-feedback controller is equivalent to designing an innovationfeedback controller. However, after quantization, the information contained in the quantized innovations is not necessarily the same as the information contained in the quantized outputs. Therefore, in general, it cannot be claimed that the performance of the optimal outputquantized feedback controller will be the same as that of the optimal innovation-quantized feedback controller.

In the following, the information $\mathfrak{I}_t^q = \{\mathcal{Y}_t, \hat{\mathcal{O}}_{t-1}, \mathcal{U}_{t-1}, \Theta_{t-1}\}$ will be divided into two parts, namely, $\{\mathcal{Y}_t, \mathcal{U}_{t-1}\}$, which will be used for generating the innovation signals ξ_t , and $\tilde{\mathfrak{I}}_t^q = \{\hat{\mathcal{O}}_{t-1}, \Theta_{t-1}\}$, which will be used for selecting the quantizers. Therefore, (4) takes the form

$$\xi_t = Y_t - \mathsf{E}[Y_t | \mathcal{Y}_{t-1}, \mathcal{U}_{t-1}], \tag{7a}$$

$$\theta_t = \gamma_t^{\theta}(\tilde{\mathfrak{I}}_t^q) = \gamma_t^{\theta}(\{\hat{\mathcal{O}}_{t-1}, \Theta_{t-1}\}).$$
(7b)

At this point, one may notice that the presence of \mathcal{U}_{t-1} is redundant in (7a) since U_t is a function of \mathfrak{I}_t^c which can be written as some function (that depends on $\gamma_t^u, \gamma_t^{\theta}$, and f) of \mathcal{Y}_t .

4 Optimal Control and Quantization Selection

In this section we find the optimal $\gamma^{\mathcal{U}*}$ and $\gamma^{\Theta*}$ that minimize the cost function (6) amongst all admissible strategies, that is,

$$(\gamma^{\mathcal{U}*}, \gamma^{\Theta*}) = \underset{\gamma^{\mathcal{U}} \in \Gamma^{\mathcal{U}}, \gamma^{\Theta} \in \Gamma^{\Theta}}{\operatorname{arg\,min}} J(\gamma^{\mathcal{U}}, \gamma^{\Theta}).$$
(8)

Before proceeding further to solve (8), let us discuss, in some detail, the input for the quantization process since it will play a crucial role in the following analysis. Unlike other quantized feedback-based control approaches [34], [22], we will quantize an innovation signal ξ_t instead of Y_t at time t. The innovation signal ξ_t can be readily computed from the measurement history \mathcal{Y}_t as follows. Let \mathcal{H} be the Hilbert space of random variables in \mathbb{R}^p having finite covariances. The observations Y_0, Y_1, \ldots, Y_t belong to \mathcal{H} , and the σ -field generated by these random variables is denoted by $\sigma(\mathcal{Y}_t) = \sigma(Y_0, \ldots, Y_t)$. With a slight abuse of notation, we will use \mathcal{Y}_t to denote both the σ -field $\sigma(\mathcal{Y}_t)$ and the set of random variables $\{Y_0, Y_1, \ldots, Y_t\}$, whenever the context is not ambiguous. These random variables may not necessarily be orthogonal, i.e., $\mathsf{E}[Y_i Y_j^{\mathsf{T}}] \neq 0$. However, one can construct random variables $\xi_0, \xi_1, \ldots, \xi_t$ which are orthogonal and $\sigma(\xi_0, \ldots, \xi_t) = \sigma(\mathcal{Y}_t)$. It can be shown that the random variable ξ_i is of the form $\xi_i = Y_i - \mathsf{E}[Y_i | \mathcal{Y}_{i-1}]$; see [16]. In order to prove the orthogonality of ξ_i, ξ_j , let us consider i > j (hence $\mathcal{Y}_{i-1} \supseteq \mathcal{Y}_j$), and observe that

$$\begin{split} \mathsf{E}[\xi_i \xi_j^\mathsf{T}] &= \mathsf{E}\left[\mathsf{E}[\xi_i \xi_j^\mathsf{T} \mid \mathcal{Y}_j]\right] \\ &= \mathsf{E}\left[\left(\mathsf{E}[\xi_i \mid \mathcal{Y}_j]\right) \xi_j^\mathsf{T}\right] \\ &= \mathsf{E}\left[\left(\mathsf{E}[Y_i - \mathsf{E}[Y_i \mid \mathcal{Y}_{i-1}] \mid \mathcal{Y}_j]\right) \xi_j^\mathsf{T}\right] \\ &= \mathsf{E}[0\xi_j^\mathsf{T}] = 0. \end{split}$$

4.1 The Innovation Process

The control U_t is a function of the quantized innovations which are not Gaussian random variables. Therefore, the state X_t and the measurement Y_t are no-longer Gaussian random variables under quantized innovation feedback. Although the innovation signal is a Gaussian random variable for partially observed classical linear-quadratic-Gaussian systems without quantization, in our case, this may no longer be true since the control is a function of quantized signals (which are not Gaussian random variables). We therefore need to independently verify whether the distribution of the innovation signal is Gaussian or not.

It can be verified that the innovation ξ_t is not affected by the control strategy, although, Y_t is affected. Furthermore, the innovation ξ_t retains its Gaussian distribution and the parameters of this distribution can be computed offline. This observation is presented in the following proposition.

Proposition 4.1 For all t, ξ_t is a Gaussian random variable with zero mean and covariance M_t such that

$$M_{t+1} = C\Sigma_{t+1|t}C^{\mathsf{T}} + \mathcal{V}$$

$$\Sigma_{t+1|t} = A\Sigma_{t}A^{\mathsf{T}} + \mathcal{W}, \quad \Sigma_{0|-1} = \Sigma_{x}$$

$$\Sigma_{t+1} = \Sigma_{t+1|t} - \Sigma_{t+1|t}C^{\mathsf{T}}M_{t+1}^{-1}C\Sigma_{t+1|t}.$$

Moreover, the sequence of random variables $\{\xi_0, \ldots, \xi_t\}$ is uncorrelated for all t.

Proof: The proof is presented in Appendix A. Proposition 4.1 is equivalent of the following facts:

- 1. The innovation sequence $\{\xi_t\}_{t\in\mathbb{N}_0}$ does not depend on the control history \mathcal{U}_{t-1} .
- 2. The innovation sequence is a Gaussian uncorrelated noise sequence with zero mean and covariance M_t .
- 3. Since the sequence of random variables $\{\xi_t\}_{t\in\mathbb{N}_0}$ is uncorrelated and Gaussian, each ξ_t and ξ_k are independent for all $k \neq t$.

4.2 Implications of Delay

Let $g_i(\xi_t) \in \mathcal{Q}^i$ denote the quantized version of ξ_t if the *i*-th quantizer is selected. Therefore, the quantized information sent to the controller is

$$\hat{\xi}_t = \sum_{i=1}^M g_i(\xi_t) \theta_t^i,\tag{9}$$

and this information will be decoded and be available at the controller at time $t + \sum_{i=1}^{M} \theta_t^i d_i$. Notice that $g_i(\xi_t) \in \mathcal{Q}^i$ is a random variable, and hence $\hat{\xi}_t$ is a random variable taking values in the discrete set $\bigcup_{i=1}^{M} \mathcal{Q}^i$ with $\mathsf{P}(\hat{\xi}_t = q_j^i) = \mathsf{P}(\xi_t \in \mathcal{P}_j^i)$.

Since the delays may result in out-of-order availability of the decoded signal to the controller, it is important that every quantized signal is time-stamped, i.e., when the controller receives a decoded measurement \hat{q} at time t, it should be able to uniquely determine which of the signals $\{\xi_0, \ldots, \xi_t\}$ was quantized to produce this measurement along with the quantizer that was used. In order to uniquely decode which of the signals $\{\xi_0, \ldots, \xi_t\}$ produced the data \hat{q} , the pair $(\hat{\xi}_t, i)$ will be sent at each time t, where i is the index of the quantizer that was used to quantize ξ_t . Consequently, if the decoded pair (\hat{q}, i) is received by the controller at time t, then the controller can immediately infer that the *i*-th quantizer was used and that this signal is delayed by d_i units, and hence \hat{q} corresponds to ξ_{t-d_i} . Thus, (\hat{q}, i) reveals that $\theta_{t-d_i}^i = 1$, and $\hat{q} = g_i(\xi_{t-d_i})$. At any time t, there can be at most M (delayed) new simultaneously available decoded measurements. Let us define the set of indexes that are present in \hat{O}_t by

$$\operatorname{idx}_t = \{i : \exists q \in \mathbb{R}^p \text{ s.t. } (q, i) \in \hat{O}_t\} \subseteq \{1, \dots, M\}.$$

Therefore, $\theta_{t-d_i}^i = 1$ if $i \in idx_t$, otherwise $\theta_{t-d_i}^i = 0$. It follows that the new decoded measurements available to the controller at time t can be expressed as:

$$\{\theta_{t-d_1}^1,\ldots,\theta_{t-d_M}^M\}\cup\{\hat{\xi}_{t-d_i}:i\in\mathrm{idx}_t\}.$$

With a slight abuse of notation, the above set is equivalent to:

$$\{\theta_{t-d_1}^1,\ldots,\theta_{t-d_M}^M,\theta_{t-d_1}^1\hat{\xi}_{t-d_1},\cdots,\theta_{t-d_M}^M\hat{\xi}_{t-d_M}\}$$

Having characterized the effects of delays in the information available to the controller, in the next section, we discuss the optimal controller that minimizes the cost function (6).

4.3 Optimal Control Policy

Let us define the innovation history by $\Xi_t \triangleq \{\xi_0, \ldots, \xi_t\}$. With a slight abuse of notation, we also denote $\Xi_t = \sigma(\xi_0, \ldots, \xi_t)$ to be the σ -field that generated these innovation signals. Let us further define the state estimate by

$$\bar{X}_t \triangleq \mathsf{E}[X_t | \mathfrak{I}_t^c]. \tag{10}$$

The quantized information available to the controller at time t is $\hat{\mathcal{O}}_t = \{\vartheta_{0,t}\hat{\xi}_0, \vartheta_{1,t}\hat{\xi}_1, \cdots, \vartheta_{t,t}\hat{\xi}_t\} \cup_{k=0}^t \{\theta_{k-d_i}^i : i = 1, \ldots, M, k - d_i \ge 0\}$, where $\vartheta_{k,t}$ is an indicator of whether $\hat{\xi}_k$ is available at the controller by time t or not. Note that $\vartheta_{k,t}$ can be expressed as

$$\vartheta_{k,t} = \sum_{i=0}^{M} \theta_k^i \mathbb{1}_{d_i \le t-k}.$$
(11)

Clearly, if $t - k \ge d_M$ for some k, then the above expression for $\vartheta_{k,t}$ becomes $\vartheta_{k,t} = \sum_{i=0}^{M} \theta_k^i = 1$ ensuring that the quantized version of ξ_k is present at the controller.

Similarly to $\hat{\mathcal{O}}_t$, let us define the set $\mathcal{O}_t = \{\vartheta_{0,t}\xi_0, \vartheta_{1,t}\xi_1, \cdots, \vartheta_{t,t}\xi_t\} \cup_{k=0}^t \{\theta_{k-d_i}^i : i = 1, \ldots, M, k \geq d_i\}$, which contains the innovation signals that were quantized to produce $\hat{\mathcal{O}}_t$ along with the corresponding indexes of the quantizers that were used. Due to the construction of \mathcal{O}_t , $\hat{\mathcal{O}}_t$ does not contain any new information when \mathcal{O}_t is given¹. Therefore, we have

$$\bar{X}_t = \mathsf{E}[X_t | \mathfrak{I}_t^c] = \mathsf{E}[X_t | \hat{\mathcal{O}}_t, \mathcal{U}_{t-1}] = \mathsf{E}[\mathsf{E}[X_t | \mathcal{O}_t, \hat{\mathcal{O}}_t, \mathcal{U}_{t-1}] | \hat{\mathcal{O}}_t, \mathcal{U}_{t-1}]$$

$$= \mathsf{E}[\mathsf{E}[X_t | \mathcal{O}_t, \mathcal{U}_{t-1}] | \hat{\mathcal{O}}_t, \mathcal{U}_{t-1}]$$
(12)

In order to compute \bar{X}_t , we compute $\mathsf{E}[X_t|\mathcal{O}_t,\mathcal{U}_{t-1}]$ which is inside the outer expectation of the last equation.

Lemma 3 For any t,

$$\mathsf{E}[X_t|\mathcal{O}_t, \mathcal{U}_{t-1}] = A^t \mu_0 + \sum_{k=0}^t \Psi(t, k) \vartheta_{k,t} \xi_k + \sum_{k=0}^{t-1} A^{t-1-k} B U_k,$$
(13)

and, for all $t \geq k$, the matrices $\Psi(t,k)$ are given by

$$\Psi(t,k) = A^{t-k} \Sigma_{k|k-1} C^{\mathsf{T}} M_k^{-1}.$$
(14)

Proof: The proof is given in Appendix B.

Therefore, using Lemma 3 we obtain from (12) that

$$\bar{X}_{t} = \mathsf{E}[\mathsf{E}[X_{t}|\mathcal{O}_{t},\mathcal{U}_{t-1}]|\hat{\mathcal{O}}_{t},\mathcal{U}_{t-1}]$$

$$= A^{t}\mu_{0} + \sum_{k=0}^{t} \Psi(t,k)\vartheta_{k,t}\mathsf{E}[\xi_{k} \mid \hat{\mathcal{O}}_{t}] + \sum_{k=0}^{t-1} A^{t-1-k}BU_{k},$$
(15)

 $^{{}^{1}\}mathcal{O}_{t}$ contains the innovation signals that were quantized to produce $\hat{\mathcal{O}}_{t}$ as well as the corresponding indices of the quantizers that were used for quantization. Therefore, each $\hat{\xi}_{k} \in \hat{\mathcal{O}}_{t}$ can be computed from \mathcal{O}_{t} .

where, we have used the fact that U_t is a measurable function of $\mathfrak{I}_t^c = \{\hat{\mathcal{O}}_t, \mathcal{U}_{t-1}\}$ for all t, and hence, given $\hat{\mathcal{O}}_t$, the control history \mathcal{U}_{t-1} does not provide any new information about ξ_k , i.e., $\mathsf{E}[\xi_k \mid \hat{\mathcal{O}}_t, \mathcal{U}_{t-1}] = \mathsf{E}[\xi_k \mid \hat{\mathcal{O}}_t]$. Next, we focus on computing $\mathsf{E}[\xi_k \mid \hat{\mathcal{O}}_t]$. To that end, let us define $\bar{\xi}_t^i \triangleq \mathsf{E}[\xi_t \mid \hat{\xi}_t, \theta_t^i = 1]$. Based on (3) and (9), we may write

$$\bar{\xi}_{t}^{i} = \mathsf{E}[\xi_{t}|g_{i}(\xi_{t}), \theta_{t}^{i} = 1] \\
= \sum_{j=1}^{\ell_{i}} 1_{g_{i}(\xi_{t})=q_{j}^{i}} \mathsf{E}[\xi_{t}|g_{i}(\xi_{t}) = q_{j}^{i}, \theta_{t}^{i} = 1] \\
= \sum_{j=1}^{\ell_{i}} 1_{g_{i}(\xi_{t})=q_{j}^{i}} \mathsf{E}[\xi_{t}|\xi_{t} \in \mathcal{P}_{j}^{i}] \\
= \sum_{j=1}^{\ell_{i}} 1_{g_{i}(\xi_{t})=q_{j}^{i}} \int_{\mathcal{P}_{j}^{i}} \xi \mathsf{P}_{t}(\mathsf{d}\xi|\mathcal{P}_{j}^{i})$$
(16)

where $1_{a=b}$ is an indicator function that is equal to 1 if and only if a = b, otherwise it equals 0. Therefore, $\bar{\xi}_t^i$ is a random variable taking values in the set $\{\int_{\mathcal{P}_j^i} \xi \mathsf{P}_t(\mathrm{d}\xi | \mathcal{P}_j^i) : j = 1, \ldots, \ell_i\}$ and it depends on the realization of ξ_t through $1_{g_i(\xi_t)=q_j^i}$. From Proposition 4.1, one can easily compute the measure $\mathsf{P}_t(\mathrm{d}\xi | \mathcal{P}_j^i)$ as follows

$$\mathsf{P}_{t}(\mathrm{d}\xi|\mathcal{P}_{j}^{i}) = \begin{cases} \alpha_{t}e^{-\xi^{\mathsf{T}}M_{t}^{-1}\xi/2}\mathrm{d}\xi, & \xi \in \mathcal{P}_{j}^{i}, \\ 0, & \text{otherwise}, \end{cases}$$

$$(\alpha_{t})^{-1} = \sqrt{(2\pi)^{p}\det(M_{t})}\mathsf{P}(\xi_{t} \in \mathcal{P}_{j}^{i}), \\ = \int_{\mathcal{P}_{j}^{i}} e^{-\xi^{\mathsf{T}}M_{t}^{-1}\xi/2}\mathrm{d}\xi.$$

$$(17)$$

Furthermore, from Proposition 4.1, we have that $\xi_t \sim \mathcal{N}(0, M_t)$. Since M_t can be computed offline, the prior distribution of ξ_t is known to the controller. After receiving the quantized value $\hat{\xi}_t$, the controller updates the distribution of ξ_t . If the quantized value of ξ_t , after being quantized by the *i*-th quantizer, is $\hat{\xi}_t = q_j^i$, then the controller can infer that $\xi_t \in \mathcal{P}_j^i$. This is illustrated in Figure 3.

The entity $\bar{\xi}_t^i$ computes the expected value of ξ_t given that the *i*-th quantizer was used in the process of quantization, and the quantized value is $\hat{\xi}_t \in Q^i$. Now, let us further define

$$\bar{\xi}_t \triangleq \mathsf{E}[\xi_t | \hat{\xi}_t, \theta_t] = \sum_{i=1}^M \theta_t^i \bar{\xi}_t^i, \tag{19}$$

and

$$\tilde{\xi}_t \triangleq \xi_t - \bar{\xi}_t. \tag{20}$$

From this definition of $\bar{\xi}_t$, along with the constraint $\sum_{i=1}^M \theta_t^i = 1$, we have that $\bar{\xi}_t = \bar{\xi}_t^i$ if and only if the *i*-th quantizer was selected at time *t*. The conditional covariance $\mathcal{M}_t(\theta_t) \triangleq \mathsf{E}[\tilde{\xi}_t \tilde{\xi}_t^{\mathsf{T}} \mid \theta_t]$ turns out to be

$$\mathcal{M}_{t}(\theta_{t}) = \mathsf{E}\left[\xi_{t}\xi_{t}^{\mathsf{T}} - \xi_{t}\bar{\xi}_{t}^{\mathsf{T}} - \bar{\xi}_{t}\xi_{t}^{\mathsf{T}} + \bar{\xi}_{t}\bar{\xi}_{t}^{\mathsf{T}} \mid \theta_{t}\right] = \mathsf{E}[\xi_{t}\xi_{t}^{\mathsf{T}} \mid \theta_{t}] - \mathsf{E}[\bar{\xi}_{t}\bar{\xi}_{t}^{\mathsf{T}} \mid \theta_{t}] = \mathsf{E}[\xi_{t}\xi_{t}^{\mathsf{T}} \mid \theta_{t}] - \mathsf{E}[\bar{\xi}_{t}\bar{\xi}_{t}^{\mathsf{T}} \mid \theta_{t}],$$
(21)

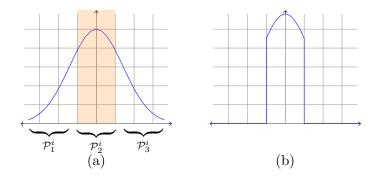


Figure 3: (a): The blue curve denotes the prior distribution $\mathsf{P}_t(\mathsf{d}\xi)$. The partitions \mathcal{P}_j^i for the *i*-th quantizer is shown as well where \mathcal{P}_2^i is highlighted with the orange block. (b) The posterior distribution $(\mathsf{P}_t(\mathsf{d}\xi|\mathcal{P}_2^i))$ of ξ_t is shown here for the case when the received quantized measurement $\hat{\xi}_t$ is q_2^i (or equivalently, $\xi_t \in \mathcal{P}_2^i$).

where we have used the fact that $\mathsf{E}[\xi_t \bar{\xi}_t^{\mathsf{T}} \mid \theta_t] = \mathsf{E}[\mathsf{E}[\xi_t \bar{\xi}_t^{\mathsf{T}} \mid \hat{\xi}_t, \theta_t] \mid \theta_t] = \mathsf{E}[\mathsf{E}[\xi_t | \hat{\xi}_t, \theta_t] \bar{\xi}_t^{\mathsf{T}} \mid \theta_t] = \mathsf{E}[\bar{\xi}_t \bar{\xi}_t^{\mathsf{T}} \mid \theta_t]$. By defining $F_t(\theta_t) \triangleq \mathsf{E}[\bar{\xi}_t \bar{\xi}_t^{\mathsf{T}} \mid \theta_t]$ and using the expression of $\bar{\xi}_t$ from (19), we obtain

$$F_t(\theta_t) = \mathsf{E}[\bar{\xi}_t \bar{\xi}_t^\mathsf{T} \mid \theta_t] = \sum_{i=1}^M \theta_t^i \mathsf{E}[\bar{\xi}_t^i \bar{\xi}_t^{i^\mathsf{T}}] = \sum_{i=1}^M \theta_t^i F_t^i,$$
(22)

where

$$F_t^i = \mathsf{E}[\bar{\xi}_t^i \bar{\xi}_t^{i^\mathsf{T}}] = \sum_{j=1}^{\ell_i} \mathsf{P}(\xi_t \in \mathcal{P}_j^i) \mathsf{E}[\xi_t | \xi_t \in \mathcal{P}_j^i] \mathsf{E}[\xi_t | \xi_t \in \mathcal{P}_j^i]^\mathsf{T}.$$
(23)

Therefore, using the definition of $F_t(\theta_t)$, we may rewrite (21) as $\mathcal{M}_t(\theta_t) = \mathsf{E}[\xi_t \xi_t^{\mathsf{T}} \mid \theta_t] - F_t(\theta_t)$, and furthermore, we also obtain $\mathsf{E}[\mathcal{M}_t(\theta_t)] = M_t - \mathsf{E}[F_t(\theta_t)]$. The linear dependence of $F_t(\theta_t)$ on θ_t will be useful in designing a linear-program for selecting the optimal quantizers, as shown later in the paper.

At this point, recall from Proposition 4.1 and the discussion thereafter that $\{\xi_t\}_{t\in\mathbb{N}_0}$ is a sequence of uncorrelated zero-mean Gaussian noises (hence ξ_k, ξ_ℓ are independent for $k \neq \ell$) and $\{\hat{\xi}_t\}_{t\in\mathbb{N}_0}$ is the corresponding sequence of the quantized version of $\{\xi_t\}_{t\in\mathbb{N}_0}$. Therefore, ξ_k and $\hat{\xi}_\ell$ are independent for all $k \neq \ell$. Hence,

$$\mathsf{E}[\xi_k | \hat{\mathcal{O}}_t] = \begin{cases} \mathsf{E}[\xi_k | \hat{\xi}_k, \theta_k], & \text{if } \hat{\xi}_k \in \hat{\mathcal{O}}_t, \\ E[\xi_k], & \text{otherwise.} \end{cases}$$

$$= \vartheta_{k,t} \bar{\xi}_k, \qquad (24)$$

where we have used the definitions of $\bar{\xi}_t$ and $\vartheta_{k,t}$ to compactly write $\mathsf{E}[\xi_k|\hat{\mathcal{O}}_t] = \vartheta_{k,t}\mathsf{E}[\xi_k|\hat{\xi}_k, \theta_k] = \vartheta_{k,t}\bar{\xi}_k$. From this observation, and using Lemma 3, the expression of \bar{X}_t is computed in the following lemma.

Lemma 4 For any t, $\bar{X}_t = \mathsf{E}[X_t | \mathfrak{I}_t^c]$ is given by,

$$\bar{X}_t = A^t \mu_0 + \sum_{k=0}^t \Psi(t,k) \vartheta_{k,t} \bar{\xi}_k + \sum_{k=0}^{t-1} A^{t-1-k} B U_k.$$
(25)

Proof: Notice that, from (15) we have

$$\mathsf{E}[X_t|\mathfrak{I}_t^c] = A^t \mu_0 + \sum_{k=0}^t \Psi(t,k) \vartheta_{k,t} \mathsf{E}[\xi_k|\hat{\mathcal{O}}_t] + \sum_{k=0}^{t-1} A^{t-1-k} B U_k.$$

The lemma follows immediately after we substitute the expression of $\mathsf{E}[\xi_k|\hat{\mathcal{O}}_t]$ from (24) into the last equation.

Define the error $e_t \triangleq X_t - \bar{X}_t$. It follows from (25) that

$$e_t = A^t X_0 + \sum_{k=0}^{t-1} A^{t-k-1} W_k - A^t \mu_0 - \sum_{k=0}^t \Psi(t,k) \vartheta_{k,t} \bar{\xi}_k.$$

Notice that e_t does not depend on the control strategy $\gamma^{\mathcal{U}}$. However, it does depend on the quantizer selection strategy γ^{Θ} through the last term in the above equation. Furthermore, for all t, $\mathsf{E}[e_t] = 0$ since $\mathsf{E}[\bar{X}_t] = \mathsf{E}[X_t]$ due to the law of total expectation.

At this point we are ready to return to the cost function (6) and find the optimal controller and the optimal quantizer selection policies.

Associated with the cost function (6), let us define the value function as follows:

$$V_{k}(\mathfrak{I}_{k}) = \min_{\{\gamma_{t}^{u}\}_{t=k}^{T-1}, \{\gamma_{t}^{\theta}\}_{t=k}^{T-1}} \mathsf{E}_{\gamma} \Big[\sum_{t=k}^{T-1} (X_{t}^{\mathsf{T}}Q_{1}X_{t} + U_{t}^{\mathsf{T}}RU_{t} + \theta_{t}^{\mathsf{T}}\Lambda) + X_{T}^{\mathsf{T}}Q_{2}X_{T} \Big],$$
(26a)

$$V_T(\mathfrak{I}_t) = \mathsf{E}_{\gamma}[X_T^{\mathsf{T}}Q_2X_T],\tag{26b}$$

where the information set $\mathfrak{I}_k = {\{\mathfrak{I}_k^c, \overline{\mathfrak{I}}_k^q\}}$ and $\mathsf{E}_{\gamma}[\cdot]$ denotes the expectation under the strategy pair $\gamma = (\gamma^{\mathcal{U}}, \gamma^{\Theta})$. Using the dynamic programming principle,

$$V_k(\mathfrak{I}_k) = \min_{\gamma_k^u \in \Gamma_k^u, \gamma_k^\theta \in \Gamma_k^\theta} \mathsf{E}_{\gamma} \Big[(X_k^{\mathsf{T}} Q_1 X_k + U_k^{\mathsf{T}} R U_k + \theta_k^{\mathsf{T}} \Lambda) + V_{k+1} \Big].$$
(27)

If γ_k^{u*} and $\gamma_k^{\theta*}$ minimize the right-hand-side of (27), then the optimal strategies are $U_k^* = \gamma_k^{u*}(\mathfrak{I}_k^c)$ and $\theta_k^* = \gamma_k^{\theta*}(\bar{\mathfrak{I}}_k^q)$. From (26), we also have that

$$\min_{\gamma^{\mathcal{U}}\in\Gamma^{\mathcal{U}},\gamma^{\Theta}\in\Gamma^{\Theta}}J(\gamma^{\mathcal{U}},\gamma^{\Theta}) = \mathsf{E}_{\gamma}[V_0].$$
⁽²⁸⁾

The following theorem characterizes the optimal policy $\gamma_k^{u*}(\cdot)$ for all $k = 0, 1, \ldots, T-1$.

Theorem 4.2 (Optimal Control Policy) Given the information \mathfrak{I}_k^c to the controller at time k, the optimal control policy $\gamma_k^{u^*} : \mathfrak{I}_k^c \to \mathbb{R}^m$ that minimizes the right-hand-side of (27) has the following structure

$$U_k^* = \gamma_k^{u*}(\mathfrak{I}_k^c) = -L_k \bar{X}_k, \tag{29}$$

where \bar{X}_k is computed in Lemma 4 for all k = 0, 1, ..., T - 1, and the matrices L_k and P_k are obtained by

1

$$L_k = (R + B^{\mathsf{T}} P_{k+1} B)^{-1} B^{\mathsf{T}} P_{k+1} A,$$
(30a)

$$P_{k} = Q_{1} + A^{\mathsf{T}} P_{k+1} A - L_{k}^{\mathsf{T}} (R + B^{\mathsf{T}} P_{k+1} B) L_{k},$$
(30b)

$$P_T = Q_2. \tag{30c}$$

Proof: The proof of this theorem is based on the dynamic programming principle. Specifically, if there exist value functions V_k for all k = 0, 1, ..., T that satisfy (27), then the optimal control U_k^* and the optimal quantizer selection θ_k^* are obtained by the policies γ_k^{u*} and $\gamma_k^{\theta*}$ that minimize (27).

Let us assume that the value function at time k = 0, 1, ..., T - 1 is of the form:

$$V_k(\mathfrak{I}_k) = \mathsf{E}_{\gamma}[X_k^{\mathsf{T}} P_k X_k] + C_k + r_k, \tag{31}$$

where P_k is as in (30b), and, for all $k = 0, 1, \ldots, T - 1$,

$$C_k = \min_{\{\gamma_t^\theta\}_{t=k}^{T-1}} \mathsf{E}_{\gamma^\theta} \left[\sum_{t=k}^{T-1} e_t^{\mathsf{T}} N_t e_t + \theta_t^{\mathsf{T}} \Lambda \right],$$
(32)

where $N_k \in \mathbb{R}^{n \times n}$ and $r_k \in \mathbb{R}$ are given by

$$N_k = L_k^{\mathsf{T}} (R + B^{\mathsf{T}} P_{k+1} B) L_k, \qquad (33a)$$

$$r_k = r_{k+1} + \operatorname{tr}(P_{k+1}\mathcal{W}), \tag{33b}$$

$$r_T = 0. \tag{33c}$$

Equation (32) can be re-written as

$$C_k = \min_{\gamma_k^{\theta}} \mathsf{E}_{\gamma^{\theta}} \left[e_k^{\mathsf{T}} N_k e_k + \theta_k^{\mathsf{T}} \Lambda + C_{k+1} \right].$$

We first verify that V_{T-1} is of the form (31).

$$V_{T-1} = \min_{\gamma_{T-1}^{u}, \gamma_{T-1}^{\theta}} \mathsf{E}_{\gamma} \Big[X_{T-1}^{\mathsf{T}} Q_1 X_{T-1} + U_{T-1}^{\mathsf{T}} R U_{T-1} + \theta_{T-1}^{\mathsf{T}} \Lambda + X_T^{\mathsf{T}} P_T X_T \Big].$$
(34)

Substituting the equation $X_T = AX_{T-1} + BU_{T-1} + W_{T-1}$, and after some simplifications, yields

$$V_{T-1} = \min_{\gamma_{T-1}^{u}, \gamma_{T-1}^{\theta}} \mathsf{E}_{\gamma} \Big[\|U_{T-1} + L_{T-1}X_{T-1}\|_{(R+B^{\mathsf{T}}P_{T}B)}^{2} + X_{T-1}^{\mathsf{T}}P_{T-1}X_{T-1} + \theta_{T-1}^{\mathsf{T}}\Lambda + \operatorname{tr}(P_{T}\mathcal{W}) \Big],$$

where $||L||_K^2 \triangleq L^{\mathsf{T}}KL$ for any two matrices L and K of compatible dimensions. In the previous expression, $||U_{T-1} + L_{T-1}X_{T-1}||_{(R+B^{\mathsf{T}}P_TB)}^2$ is the only term that depends on U_{T-1} . Therefore, we seek $\gamma_{T-1}^u : \mathfrak{I}_{T-1}^c \to \mathbb{R}^m$ that minimizes the mean-square error $\mathsf{E}\left[||U_{T-1} + L_{T-1}X_{T-1}||_{(R+B^{\mathsf{T}}P_TB)}^2\right]$. Thus, the optimal U_{T-1} is a minimum mean squared estimate of $-L_{T-1}X_{T-1}$ based on the σ -field generated by \mathfrak{I}_{T-1}^c . Hence, from Lemma 1,

$$U_{T-1}^* = \gamma_{T-1}^{u*}(\mathfrak{I}_{T-1}^c) = -L_{T-1}\mathsf{E}[X_{T-1}|\mathfrak{I}_{T-1}^c] = -L_{T-1}\bar{X}_{T-1}.$$
(35)

After substituting the optimal U_{T-1}^* in (34), we obtain

$$V_{T-1} = \min_{\gamma_{T-1}^{\theta}} \mathsf{E}_{\gamma} \Big[\|X_{T-1} - \bar{X}_{T-1}\|_{N_{T-1}}^2 + \theta_{T-1}^{\mathsf{T}} \Lambda + \operatorname{tr}(P_T \mathcal{W}) + X_{T-1}^{\mathsf{T}} P_{T-1} X_{T-1} \Big].$$

The above expression of V_{T-1} can be rewritten as follows

$$V_{T-1} = \min_{\gamma_{T-1}^{\theta}} \mathsf{E}_{\gamma^{\theta}} \left[e_{T-1}^{\mathsf{T}} N_{T-1} e_{T-1} + \theta_{T-1}^{\mathsf{T}} \Lambda \right] + \mathsf{E}[X_{T-1}^{\mathsf{T}} P_{T-1} X_{T-1}] + \operatorname{tr}(P_T \mathcal{W}).$$

Therefore, using the definitions of C_{T-1} and r_{T-1} from (32) and (33b), we obtain

$$V_{T-1} = \mathsf{E}[X_{T-1}^{\mathsf{T}} P_{T-1} X_{T-1}] + C_{T-1} + r_{T-1}.$$

Thus, V_{T-1} is of the form (31). Next, we prove the hypothesis (31) using mathematical induction. To that end, we now assume that (31) is true for some k + 1. Then,

$$\begin{split} V_k &= \min_{\gamma_k^u, \gamma_k^\theta} \mathsf{E}_{\gamma} \Big[(X_k^{\mathsf{T}} Q_1 X_k + U_k^{\mathsf{T}} R U_k + \theta_k^{\mathsf{T}} \Lambda) + V_{k+1} \Big] \\ &= \min_{\gamma_k^u, \gamma_k^\theta} \mathsf{E}_{\gamma} \Big[(X_k^{\mathsf{T}} Q_1 X_k + U_k^{\mathsf{T}} R U_k + \theta_k^{\mathsf{T}} \Lambda) + X_{k+1}^{\mathsf{T}} P_{k+1} X_{k+1} + r_{k+1} + C_{k+1} \Big]. \end{split}$$

Using (1), and after some simplifications, it follows that

$$V_{k} = \min_{\gamma_{k}^{u}, \gamma_{k}^{\theta}} \mathsf{E}_{\gamma} \Big[\|U_{k} + L_{k}X_{k}\|_{(R+B^{\mathsf{T}}P_{k+1}B)}^{2} + X_{k}^{\mathsf{T}}P_{k}X_{k} + \theta_{k}^{\mathsf{T}}\Lambda + \operatorname{tr}(P_{k+1}\mathcal{W}) + r_{k+1} + C_{k+1} \Big].$$
(36)

One may notice from the definition of e_k that it does not depend on the past control history \mathcal{U}_k , but rather, it depends on the quantizer selection history Θ_k . Thus, C_k does not depend on the control history \mathcal{U}_k . Furthermore, from (33a), (33b) and (30b), one notices that N_k , r_k and P_k do not depend on the past (or future) decisions on the control or quantizer-selection. Therefore, $||U_k + L_k X_k||^2_{(R+B^{\mathsf{T}}P_{k+1}B)}$ is the only term in the above expression of V_k that depends on U_k . Using Lemma 1, the optimal \mathfrak{I}_k^c -measurable control U_k^* that minimizes $\mathsf{E}\left[||U_k + L_k X_k||^2_{(R+B^{\mathsf{T}}P_{k+1}B)}\right]$ is given by

$$U_k^* = \gamma_k^{u*}(\mathfrak{I}_k^c) = -L_k \mathsf{E}\left[X_k | \mathfrak{I}_k^c\right] = -L_k \bar{X}_k.$$
(37)

After substituting the optimal control in (36), we obtain

$$\begin{split} V_k = & \mathsf{E}[X_k^{\mathsf{T}} P_k X_k] + \min_{\gamma_k^{\theta}} \mathsf{E}_{\gamma} \left[e_k^{\mathsf{T}} (L_k^{\mathsf{T}} (R + B^{\mathsf{T}} P_{k+1} B) L_k) e_k + \theta_k^{\mathsf{T}} \Lambda + C_{k+1} \right] \\ & + \operatorname{tr}(P_{k+1} \mathcal{W}) + r_{k+1} \\ = & \mathsf{E}[X_k^{\mathsf{T}} P_k X_k] + \min_{\gamma_k^{\theta}} \mathsf{E}_{\gamma^{\theta}} \left[e_k^{\mathsf{T}} N_k e_k + \theta_k^{\mathsf{T}} \Lambda + C_{k+1} \right] + r_k \\ = & \mathsf{E}[X_k^{\mathsf{T}} P_k X_k] + C_k + r_k. \end{split}$$

Thus, the value function is indeed of the form (31), and hence, the optimal control at time $k = 0, 1, \dots, T-1$ is given by (37). This completes the proof.

Remark 4.3 From Theorem 4.2, the optimal control is linear in \bar{X}_k . The optimal gain $-L_k$ can be computed offline without knowledge of $\gamma^{\Theta*}$. The effect of $\gamma^{\Theta*}$ on $\gamma^{\mathcal{U}*}$ is through the term \bar{X}_k , which can be computed online using (25).

Having computed the optimal controller, we now focus on solving for the optimal selection of the quantizers. To that end, from (31), we have

$$V_0 = \mathsf{E}[X_0^{\mathsf{T}} P_0 X_0] + C_0 + r_0,$$

and thus,

$$\min_{\gamma^{\mathcal{U}}\in\Gamma^{\mathcal{U}},\gamma^{\Theta}\in\Gamma^{\Theta}}J(\gamma^{\mathcal{U}},\gamma^{\Theta})=\mathsf{E}[V_0]=\mu_0^{\mathsf{T}}P_0\mu_0+\mathrm{tr}(P_0\Sigma_x)+r_0+C_0,$$

where, from (32), C_0 can be written as

$$C_0 = \min_{\{\gamma_t^\theta\}_{t=0}^{T-1}} \mathsf{E}_{\gamma^\theta} \left[\sum_{t=0}^{T-1} e_t^{\mathsf{T}} N_t e_t + \theta_t^{\mathsf{T}} \Lambda \right].$$
(38)

Notice that the effect of the quantizer-selection policy γ^{Θ} on the cost $J(\gamma^{\mathcal{U}}, \gamma^{\Theta})$ is reflected only through the term C_0 . The optimal quantizer selection policy can thus be found by performing the minimization associated with C_0 as represented in (38).

4.4 Optimal Quantizer Selection Policy

In this section, we study the optimal quantizer-selection policy $\gamma^{\Theta*}$, which can be found by solving (38). We may write $\mathsf{E}[e_t^{\mathsf{T}}N_te_t] = \mathrm{tr}(N_t\mathsf{E}[e_te_t^{\mathsf{T}}])$, and the following Lemma computes $\mathsf{E}[e_te_t^{\mathsf{T}}]$.

Lemma 5 For all $t \in \mathbb{N}_0$,

$$\mathsf{E}[e_t e_t^{\mathsf{T}}] = \Sigma_t + \sum_{k=0}^t \Psi(t,k) (M_k - \mathsf{E}[\vartheta_{k,t} F_k(\theta_k)]) \Psi(t,k)^{\mathsf{T}}$$

Proof: The proof is given in Appendix C.

Using Lemma 5, Therefore, the cost C_0 can be simplified as

$$C_0 = \sum_{t=0}^{T-1} \left(\operatorname{tr}(\Sigma_t N_t) + \sum_{k=0}^t \operatorname{tr}(\tilde{N}_{k,t} M_k) \right) + \min_{\{\gamma_t^\theta\}_{t=0}^{T-1}} \mathsf{E}_{\gamma^\theta} \left[\sum_{t=0}^{T-1} \operatorname{tr}\left(\Pi_t(\Theta) F_t(\theta_t)\right) + \theta_t^\mathsf{T} \lambda \right], \quad (39)$$

where

$$\tilde{N}_{k,t} = \Psi(t,k)^{\mathsf{T}} N_t \Psi(t,k), \tag{40a}$$

$$\Pi_t(\Theta) = -\sum_{\ell=t}^{T-1} \vartheta_{t,\ell} \tilde{N}_{t,\ell}.$$
(40b)

The optimal quantizer selection policy is found by solving the Mixed-Integer-Nonlinear Program (MINP) in (39).

At this point it may appear that the expression $\sum_{t=0}^{T-1} \operatorname{tr}(\Pi_t(\Theta)F_t(\theta_t))$ in (39) is a nonlinear function of Θ . However, we now show that after some simplifications, it can be written as a

linear function of Θ . By expressing (39) as a linear function of Θ , we can recast (39) as a Mixed-Integer-Linear-Program (MILP), which further can be solved efficiently using existing efficient solvers [23].

To express (39) as an MILP, we construct a matrix $\Phi \in \mathbb{R}^{T \times M}$ as follows: for all $i = 0, \ldots, T-1$ and $j = 1, \ldots, M$, let

$$[\Phi]_{ij} = \begin{cases} 1, & \text{if } i \ge d_j, \\ 0, & \text{otherwise,} \end{cases}$$
(41)

where $[\Phi]_{ij}$ is the *ij*-th component of Φ matrix. It directly follows from the definition of Φ that $1_{d_j \leq t-k} = [\Phi]_{t-k,j}$. Consequently, we can express (11) as

$$\vartheta_{k,t} = \sum_{i=1}^{M} \theta_k^i [\Phi]_{t-k,i}.$$

Thus, $\Pi_t(\Theta)$ in (40b) can be rewritten as $\Pi_t(\Theta) = -\sum_{\ell=t}^{T-1} \sum_{i=1}^M \theta_t^i [\Phi]_{\ell-t,i} \tilde{N}_{t,\ell}$. Also, from (22), we have that $F_t(\theta_t) = \sum_{i=1}^M \theta_t^i F_t^i$. Thus,

$$\operatorname{tr}(\Pi_{t}(\Theta)F_{t}(\theta_{t})) = -\operatorname{tr}\left(\sum_{i=1}^{M} (\theta_{t}^{i} \sum_{\ell=t}^{T-1} [\Phi]_{\ell-t,i} \tilde{N}_{t,\ell})F_{t}(\theta_{t})\right)$$
$$= -\operatorname{tr}\left(\left(\sum_{i=1}^{M} \left(\theta_{t}^{i} \sum_{\ell=t}^{T-1} [\Phi]_{\ell-t,i} \tilde{N}_{t,\ell}\right)\right) \left(\sum_{j=1}^{M} \theta_{t}^{j} F_{t}^{j}\right)\right)$$
$$\stackrel{(a)}{=} -\operatorname{tr}\left(\sum_{i=1}^{M} \theta_{t}^{i} \left(\sum_{\ell=t}^{T-1} [\Phi]_{\ell-t,i} \tilde{N}_{t,\ell}\right)F_{t}^{i}\right) = -\sum_{i=1}^{M} \theta_{t}^{i} \beta_{t}^{i},$$

where $\beta_t^i = \operatorname{tr}\left(\left(\sum_{\ell=t}^{T-1} [\Phi]_{\ell-t,i} \tilde{N}_{t,\ell}\right) F_t^i\right)$ and (a) follows from the fact $\theta_t^i \theta_t^j = 0$ if $i \neq j$. Note that the coefficients β_t^i can be computed offline.

From the previous derivation, C_0 in (39) becomes

$$C_0 = c + \min_{\{\gamma_t^\theta\}_{t=0}^{T-1}} \mathsf{E}_{\gamma^\theta} \left[\sum_{t=0}^{T-1} c_t^\mathsf{T} \theta_t \right],\tag{42}$$

where constant $c = \sum_{t=0}^{T-1} \left(\operatorname{tr}(\Sigma_t N_t) + \sum_{k=0}^t \operatorname{tr}(\tilde{N}_{k,t} M_k) \right)$ and $c_t = [c_t^1, \ldots, c_t^M]^{\mathsf{T}}$ with $c_t^i = \lambda_i - \beta_t^i$. Notice that, in (42), the cost function is linear in θ and the coefficients c_t^i are deterministic (and can be computed offline). Therefore, it is sufficient to look for a deterministic strategy to minimize the linear cost $\sum_{t=0}^{T-1} c_t^{\mathsf{T}} \theta_t$, as the class of deterministic strategies contains an optimal solution for $\min_{\{\gamma_t^\theta\}_{t=0}^{T-1}} \mathsf{E}_{\gamma^\theta} \left[\sum_{t=0}^{T-1} c_t^{\mathsf{T}} \theta_t \right]$. The following lemma presents an MILP formulation to obtain the optimal quantizer selection policy.

Lemma 6 The optimal quantizer selection strategy is found by solving the following Mixed-

Integer-Linear-Program

$$\min_{\Theta} \sum_{t=0}^{T-1} c_t^{\mathsf{T}} \theta_t, \tag{43a}$$

s.t.
$$\theta_t^i \in \{0, 1\}, \quad t = 0, \dots, T - 1, \quad i = 1, \dots, M,$$
 (43b)

$$\sum_{i=1}^{M} \theta_t^i = 1, \qquad t = 0, \dots, T - 1.$$
(43c)

Proof: The proof follows directly from the derivation of (42) and the subsequent discussion. Notice that in (43) there is no constraint coupling θ_k and θ_ℓ , and the cost function in (43) is also decoupled in θ_k and θ_ℓ for all $k \neq \ell \in \{0, \ldots, T-1\}$. Therefore, the optimal θ_t at time t can be found by minimizing $c_t^{\mathsf{T}}\theta_t$ subject to the constraints $\sum_{i=1}^M \theta_t^i = 1$, $\theta_t^i \in \{0, 1\}$. Thus, the optimal quantizer selection strategy for this problem turns out to be remarkably simple: if $i^* = \arg\min\{c_t^1, \ldots, c_t^M\}$, then the optimal strategy is to use the i^* -th quantizer² such that $i=1,\ldots,M$

$$\gamma_t^{\theta*} = \theta_t^* = [1_{i^*=1}, \dots, 1_{i^*=M}]^{\mathsf{T}}.$$

This result is summarized in the following theorem.

Theorem 4.4 (Optimal Quantizer Selection) At time t, the *j*-th quantizer is optimal if and only if

$$c_t^j = \min\{c_t^1, \dots, c_t^M\},\$$

where, for all $i = 1, \ldots, M$,

$$c_t^i = \lambda_i - \operatorname{tr}\left(\left(\sum_{\ell=t}^{T-1} [\Phi]_{\ell-t,i} \tilde{N}_{t,\ell}\right) F_t^i\right).$$

and $\tilde{N}_{t,\ell}$, $[\Phi]_{\ell-t,i}$ and F_t^i are defined in equation (40a), (41) and (23) respectively.

The following remark is immediate from Theorem 4.4.

Remark 4.5 The optimal strategy for selecting the quantizers can be computed offline. This requires an offline computation of $\tilde{N}_{t,\ell}$ and F_t^i , but it does not require knowledge of the optimal control strategy.

4.5 Discussion and Remarks

We delve into the cost $c_t^{\mathsf{T}} \theta_t$ in (43) to discuss how the three factors, namely, the cost of quantization, the quantization resolution, and the delay, affect the cost function. The coefficients c_t^i which determine the optimal quantizer selection strategy at time t have two components,

²In case there exists multiple minimizers for $\underset{i=1,...,M}{\operatorname{arg\,min}} \{c_t^1,\ldots,c_t^M\}$, one of these minimizers can be chosen randomly without affecting the optimality.

namely, λ_i , and β_i^i , where λ_i is the cost for using the *i*-th quantizer, and β_i^i captures the trade-off between quantization quality and the associated delays. Let us discuss each of these two terms in greater detail. First, c_t^i being proportional to the cost λ_i , reflects the fact that lower quantization cost is desirable. The quantity β_t^i is arguably more interesting. Note that β_t^i is of the form $tr(G_t^i F_t^i)$, where for all i, G_t^i is a positive (semi)-definite matrix whose expression can be easily identified from the expression of β_t^i . Moreover, since $1 \ge [\Phi]_{i,1} \ge [\Phi]_{i,2} \ge \ldots \ge [\Phi]_{i,M} \ge 0$ for all $i = 0, \ldots, T-1$, we have $G_t^1 \succeq G_t^2 \succeq \ldots \succeq G_t^M$. On the other hand, by using the *i*-th quantizer, the reduction in uncertainty covariance is F_t^i . By uncertainty covariance we mean the following: Before the arrival of any measurement (ξ_t) , ξ_t is a Gaussian distributed random variable with covariance M_t . Once a quantized version (ξ_t) of ξ_t arrives at the controller, the controller receives information on the realization of the random variable ξ_t . Specifically, at this point, the controller knows in which of the $\mathcal{P}_i^i \subset \mathbb{R}^p$ the random variable ξ_t belongs to. Therefore, the posterior distribution of ξ_t changes after receiving $\hat{\xi}_t$, and the difference between the covariance of this posterior distribution and the prior distribution is F_t^i if the *i*-th quantizer is used. Needless to say, had there been a quantizer which could ensure $\xi_t = \xi_t$, i.e., no loss during quantization for every realization of ξ_t , then the reduction in covariance is exactly M_t and the posterior distribution of ξ_t at the controller is a Dirac measure around $\ddot{\xi}_t$. Use of quantized measurements is similar as operating somewhere in between open-loop and closed-loop control. In open-loop, no measurement is sent, and in closed-loop, the exact measurement is sent without any distortion. By means of quantization, the controller receives *something* but not everything. Furthermore, since $\beta_t^i \geq 0$ and since it appears with a negative sign in the cost function, it is clearly desirable to choose a quantizer that would maximize β_t^i . The matrix F_t^i directly reflects how much reduction in covariance will occur if the *i*-th quantizer is used. The matrix G_{i}^{t} , on the other hand, incorporates the delay associated with the *i*-th quantizer. As i is increased from 1 to M, G_t^i decreases $tr(G_t^i F_t^i)$, reflecting the fact that smaller delay is preferable. However, as i is varied, F_t^i shows the variation in covariance reduction. For example, if reduction in covariance increases with the increase in ℓ_i , then F_t^i is attempting to increase tr $(G_t^i F_t^i)$ as i is varied from 1 to M. Thus, there is a dual behavior between F_t^i and G_t^i as *i* changes, and this duality is captured by the parameters of the channel and the quantizers, namely, \mathcal{P}^i , ℓ^i , and the delay d_i .

We conclude this section with a few more remarks.

Remark 4.6 The cost function in (43) resembles the component $\sum_{t=0}^{T-1} \Lambda^{\mathsf{T}} \theta_t$ in (6), except that all the state and control costs are absorbed in the coefficients c_t^i . Here c_t^i can be viewed as the adjusted cost for operating the *i*-th quantizer at time *t*, and the adjustment factor is β_t^i which can be computed offline.

Remark 4.7 This approach allows for the case when the set of available quantizers contains a quantizer Q^0 with only one quantization level, i.e., $\ell_0 = 1$, $\mathcal{P}^0 = \{\mathcal{P}^0_1 = \mathbb{R}^p\}$, and quantization cost $\lambda_0 = 0$. This quantizer produces the same quantized output for every input signal, hence providing the option to remain open-loop. For such a quantizer, it can be verified from (23) that $F_t^0 = 0$ for all t. Therefore, $c_t^0 = \lambda_0 - \beta_t^0 = 0$ for all t, and selection of this quantizer at any time t reflects the fact that it is optimal not to send any information to the controller at that time. If the quantization costs are very high $^3 \lambda_i \gg 1$, the optimal choice of the quantizers

³Or, the quantization cost is higher than the reward from using quantization, i.e. $\lambda_i > \beta_t^i$ for all t.

would be Q^0 , and hence, the controller will not be receiving any information, which in principle, is equivalent to open-loop control.

5 Special Cases

In this section we consider two special cases, namely: (i) constant-delay case, and (ii) full observation case.

5.1 Constant-Delay

In this section we consider the case where $d_1 = d_2 = \ldots = d_M = d$, i.e., the delay induced by each quantizer is the same. Intuitively, since the delay is not affected by the choice of the quantizer, then the quantizer selection problem should reduce to a trade-off between the quantization cost and the quality of quantization. To see this, let us first note that $[\Phi]_{i,1} = \ldots = [\Phi]_{i,M} = 1_{i>d}$ for all $i = 0, \ldots, T-1$. Therefore,

$$\begin{aligned} \beta_t^i = &\operatorname{tr}\left(\left(\sum_{\ell=t}^{T-1} [\Phi]_{\ell-t,i} \tilde{N}_{t,\ell}\right) F_t^i\right) \\ = &\operatorname{tr}\left(\left(\sum_{\ell=t}^{T-1} 1_{\ell-t \ge d} \tilde{N}_{t,\ell}\right) F_t^i\right) = \operatorname{tr}\left(\left(\sum_{\ell=t+d}^{T-1} \tilde{N}_{t,\ell}\right) F_t^i\right) \\ = &\operatorname{tr}\left(H(t,d) F_t^i\right), \end{aligned}$$

where $H(t, d) = \sum_{\ell=t+d}^{T-1} \tilde{N}_{t,\ell} \succeq 0$. Thus, for fixed t and d, whether the *i*-th quantizer is optimal at time t is entirely determined by F_t^i where recall that F_t^i represents the uncertainty covariance reductions.

Also notice that H(t,d) = 0 for all $t \ge T - d$, and hence $\beta_t^i = 0$. Therefore, the optimal selection for the quantizers for $t \ge T - d$ would be the one with the lowest λ_i . This is due to the fact that the quantized information $\xi_{T-d}, \xi_{T-d+1}, \ldots$ will not be available at the controller before time T-1, and hence these quantized measurements would be of no use to the controller. Therefore, the quality of the quantization for time T-d onward is immaterial to the controller, and hence, the lowest cost quantizer would be the optimal.

5.2 Full Observation

For the full observation case we substitute $\mathcal{V} = 0$ and C = I in the analysis presented above. As a direct consequence, one can verify that $\xi_t = W_{t-1}$ for all t. Therefore, $\{\xi_t \sim \mathcal{N}(0, \mathcal{W})\}_{t \in \mathbb{N}_0}$ are i.i.d signals, and consequently the matrices F_t^i given in (22) will be time invariant, i.e., $F_1^i = \ldots = F_T^i \triangleq F^i$.

For all $t \in \mathbb{N}_0$, $\Sigma_t = 0$, $\Sigma_{t+1|t} = M_{t+1} = \mathcal{W}$. This also implies that, for all $t \geq k$,

$$\Psi(t,k) = A^{t-k}$$
, and $\tilde{N}_{k,t} = A^{t-k} N_t A^{t-k}$.

Therefore, the state estimate can be written as

$$\tilde{X}_{t} = A^{t} \mu_{0} + \sum_{k=0}^{t} \Psi(t,k) \vartheta_{k,t} \bar{\xi}_{k} + \sum_{k=0}^{t-1} A^{t-1-k} B U_{k}$$

$$= A^{t} \mu_{0} + \sum_{k=0}^{t} A^{t-k} \vartheta_{k,t} \bar{\xi}_{k} + \sum_{k=0}^{t-1} A^{t-1-k} B U_{k}$$

$$= A \tilde{X}_{t-1} + B U_{t-1} + \vartheta_{t,t} \bar{\xi}_{t} + \sum_{k=0}^{t-1} A^{t-k} (\vartheta_{k,t} - \vartheta_{k,t-1}) \bar{\xi}_{k}.$$
(44)

The expression for β_t^i is now given by:

$$\beta_t^i = \operatorname{tr}\left(\left(\sum_{\ell=t}^{T-1} [\Phi]_{\ell-t,i} \tilde{N}_{t,\ell}\right) F_t^i\right)$$
$$= \operatorname{tr}\left(\left(\sum_{\ell=t+d_i}^{T-1} A^{\ell-t^{\mathsf{T}}} N_\ell A^{\ell-t}\right) F^i\right).$$

Let us define a symmetric matrix Υ_t as follows

$$\Upsilon_t = A^{\mathsf{T}} \Upsilon_{t+1} A + N_t,$$

$$\Upsilon_T = 0,$$

which allows us to rewrite $\beta_t^i = \operatorname{tr}(\Upsilon_{\min\{t+d_i,T\}}F^i)$. We conclude this section by discussing the constant delay case for fully observed systems.

Under the assumption of constant delay, i.e., $d_1 = \ldots = d_M = d$, we obtain $\beta_t^i = \operatorname{tr}(\Upsilon_{\min\{t+d,T\}}F^i)$. Furthermore, $\vartheta_{k,t} = 1$ if and only if $t-k \geq d$, otherwise $\vartheta_{k,t} = 0$. This implies from (44) that, for all $t \in \mathbb{N}_0$,

$$\bar{X}_{t} = \begin{cases} A\bar{X}_{t-1} + BU_{t-1} + A^{d}\bar{\xi}_{t-d}, & \text{if } t \ge d, \\ A\bar{X}_{t-1} + BU_{t-1}, & \text{otherwise.} \end{cases}$$
(45)

6 Numerical Examples

In this section, we illustrate our theory on the following system

$$X_{t+1} = \begin{bmatrix} 1.01 & 0.5\\ 0 & 1.1 \end{bmatrix} X_t + \begin{bmatrix} 0.1 & 0\\ 0 & 0.15 \end{bmatrix} U_t + W_t,$$
(46a)

$$Y_t = \begin{bmatrix} 1 & 0\\ 1 & 1 \end{bmatrix} X_t + \nu_t, \tag{46b}$$

where $X_0 \sim \mathcal{N}(0, I)$, $W_t \sim \mathcal{N}(0, \frac{1}{2}I)$, and $\nu_t \sim \mathcal{N}(0, \frac{1}{4}I)$. The control cost has parameters $Q = Q_f = R = \frac{1}{2}I$, and the time horizon was set to T = 50.

The simulation was performed with three quantizers $(\mathcal{Q}^1, \mathcal{Q}^2, \mathcal{Q}^3)$ where \mathcal{Q}^i has 2^i number of quantization levels. The partitions associated with the quantizers are $\mathcal{P}^1 = \{\mathbb{R}_+ \times \mathbb{R}, \mathbb{R}_{<0} \times \mathbb{R}\},\$

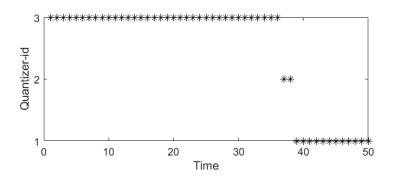


Figure 4: Optimal selection of the quantizers over time when $d_i = i$ for all i.

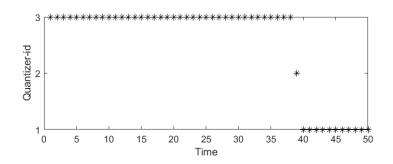


Figure 5: Optimal selection of the quantizers over time when $d_i = 1$ for all *i*.

 $\mathcal{P}^2 = \{\mathbb{R}_+ \times \mathbb{R}_+, \mathbb{R}_+ \times \mathbb{R}_{<0}, \mathbb{R}_{<0} \times \mathbb{R}_+, \mathbb{R}_{<0} \times \mathbb{R}_{<0}\} \text{ and } \mathcal{P}^3 = \{[0,1) \times \mathbb{R}_+, [1,\infty) \times \mathbb{R}_+, [0,1) \times \mathbb{R}_{<0}, [1,\infty) \times \mathbb{R}_{<0}, [-1,0) \times \mathbb{R}_+, (-\infty,-1) \times \mathbb{R}_+, [-1,0) \times \mathbb{R}_{<0}, (-\infty,-1) \times \mathbb{R}_{<0}\}.$ The costs associated with the quantizers are $\Lambda = [100, 200, 300]^{\mathsf{T}}$.

We consider two scenarios where in the first scenario the delays associated with the quantizers are $d_i = i$ for all *i*, and in the second scenario, $d_i = i$ for all *i*. Under these conditions the optimal selections for the quantizers are plotted in Figures 4 and 5 respectively. Although Figures 4 and 5 portray similar behavior, there are minor differences in the optimal selection of the quantizers due to the delays. For example, from Figures 4 and 5, one notices that at t = 37, Q^3 is optimal when $d_3 = 1$, whereas Q^2 is optimal when $d_3 = 3$. The reason behind this is the fact that the quantized output of both Q^3 and Q^2 will be available with same delay when $d_i = 1$ for all *i*, whereas the quantized output of Q^3 will reach later than that of Q^2 when $d_i = i$, although the quantized output of Q^3 will less distorted than that of Q^2 . At this particular instance, it turned out to have coarser measurement faster than finer measurement with more delayed. Thus, this simple example reflects the combined (dual) effect of the quantization resolution and the associated delays in the optimal choice of the quantizers.

The same example is considered when $\nu_t = 0$ for all t, i.e., a perfect state feedback scenario. The optimal selections for the quantizers are plotted in Figures 6 and 7 respectively. In this perfect observation case, the system is not as keen in using the finest resolution quantization as it was for the noisy observation case; nonetheless, we still observe the dual effect of the quantization resolution and the associated delays in the optimal choice of the quantizers.

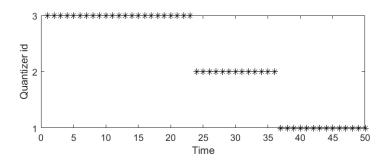


Figure 6: Optimal selection of the quantizers under perfect observation when $d_i = i$ for all i.

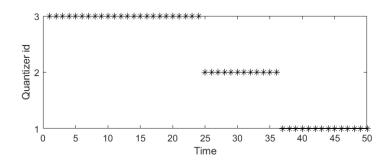


Figure 7: Optimal selection of the quantizers under perfect observation when $d_i = 1$ for all i.

7 Conclusions

In this work, we have considered a quantization-based partially observed LQG problem with a quantization cost. The problem is to choose an optimal quantizer among a set of available quantizers that minimizes the combined cost of quantization and control performance. The number of bits required to represent the quantized value increases as the quantization resolution gets better, and hence the delay transmitting the measurement also increases. We illustrate how the quality of quantization and delay together emerge in the cost function and we demonstrate their dual role in the optimal solution.

We have shown that the optimal controller exhibits a separation principle and it has a linear relationship with the estimate of the state. The optimal gains for the controller are found by solving the classical Riccati equation associated with the LQG problem. We have also shown that the optimal selection of the quantizers can be found by solving a linear program that can be solved offline independently. Furthermore, the special cases of full observation and constant delay are also discussed. The possibility of the system to remain open-loop at time t by not sending any quantized information, is discussed as well in Remark 4.7.

The analysis of this paper relies on the idea of quantization of the innovation signal. As a future work it would be interesting to extend the similar idea beyond LQG systems.

A Proof of Proposition 4.1

Let us consider a state-process X_t^{new} and an observation-process Y_t^{new} as follows

$$X_t^{\text{new}} = X_t - \sum_{k=0}^{t-1} A^{t-1-k} B U_k - A^t \mu_0, \qquad (47a)$$

$$Y_t^{\text{new}} = CX_t^{\text{new}} + V_t. \tag{47b}$$

It follows that

$$X_{t+1}^{\text{new}} = A X_t^{\text{new}} + W_t, \tag{48a}$$

$$Y_t^{\text{new}} = CX_t^{\text{new}} + V_t, \tag{48b}$$

$$X_0^{\text{new}} = X_0 - \mu_0 = W_{-1} \sim \mathcal{N}(0, \Sigma_x).$$
(48c)

Here X_t^{new} is the process associated with X_t , which is independent of the control strategy. Using this definition of X_t^{new} and Y_t^{new} , we have $X_t = X_t^{\text{new}} + \varphi(t, \mathcal{U}_{t-1})$ and $Y_t = Y_t^{\text{new}} + C\varphi(t, \mathcal{U}_{t-1})$ where $\varphi(t, \mathcal{U}_{t-1}) = \sum_{k=0}^{t-1} A^{t-1-k} B U_k + A^t \mu_0$. Therefore, the information sets $(\mathcal{Y}_{t-1}, \mathcal{U}_{t-1})$ and $(Y_0^{\text{new}}, \ldots, Y_{t-1}^{\text{new}}, \mathcal{U}_{t-1})$ are equivalent, i.e., one can be constructed from the other.

The innovation process associated with system (48) is given by

$$\xi_t^{\text{new}} = Y_t^{\text{new}} - \mathsf{E}[Y_t^{\text{new}} | Y_0^{\text{new}}, \dots, Y_{t-1}^{\text{new}}]$$

Since ξ_t is the innovation process associated with the system (1), it can be shown that $\xi_t^{\text{new}} = \xi_t$ for all t. In order to prove this statement, notice that

$$\begin{aligned} \xi_t = & Y_t - \mathsf{E}[Y_t | \mathcal{Y}_{t-1}, \mathcal{U}_{t-1}] \\ = & Y_t^{\text{new}} + C\varphi(t, \mathcal{U}_{t-1}) - \mathsf{E}[Y_t^{\text{new}} | \mathcal{Y}_{t-1}, \mathcal{U}_{t-1}] - \mathsf{E}[C\varphi(t, \mathcal{U}_{t-1}) | \mathcal{Y}_{t-1}, \mathcal{U}_{t-1}] \\ = & Y_t^{\text{new}} - \mathsf{E}[Y_t^{\text{new}} | Y_0^{\text{new}}, \dots, Y_{t-1}^{\text{new}}, \mathcal{U}_{t-1}] \\ = & Y_t^{\text{new}} - \mathsf{E}[Y_t^{\text{new}} | Y_0^{\text{new}}, \dots, Y_{t-1}^{\text{new}}] = \xi_t^{\text{new}}. \end{aligned}$$

Thus, ξ_t does not depend on the control history \mathcal{U}_{t-1} .

The standard results of Kalman filtering hold for the process X_t^{new} with observation Y_t^{new} . It follows that $\{\xi_t^{\text{new}}\}_{t\in\mathbb{N}_0}$ is a sequence of uncorrelated Gaussian noises. Thus, using standard Kalman filtering theory, we define

$$e_t^{\text{new}} = X_t^{\text{new}} - \mathsf{E}[X_t^{\text{new}} | Y_0^{\text{new}}, \dots, Y_{t-1}^{\text{new}}], \tag{49a}$$

$$\Delta_t^{\text{new}} = X_t^{\text{new}} - \mathsf{E}[X_t^{\text{new}} | Y_0^{\text{new}}, \dots, Y_t^{\text{new}}], \tag{49b}$$

$$\Sigma_{t|t-1} = \mathsf{E}[e_t^{\mathrm{new}} e_t^{\mathrm{new}\mathsf{T}}],\tag{49c}$$

$$\Sigma_t = \mathsf{E}[\Delta_t^{\mathrm{new}} \Delta_t^{\mathrm{new}}]. \tag{49d}$$

Moreover,

$$\mathsf{E}[X_t^{\text{new}}|Y_0^{\text{new}},\ldots,Y_t^{\text{new}}] = \mathsf{E}[X_t^{\text{new}}|Y_0^{\text{new}},\ldots,Y_{t-1}^{\text{new}}] + K_t \xi_t^{\text{new}},$$

where K_t is the Kalman gain at time t. Thus, $\Delta_t^{\text{new}} = e_t^{\text{new}} - K_t \xi_t^{\text{new}} = (I - K_t C) e_t^{\text{new}} - K_t V_t$. The initial conditions are $e_0^{\text{new}} = X_0^{\text{new}} \sim \mathcal{N}(0, \Sigma_x)$ and $\Sigma_{0|-1} = \Sigma_x$. Therefore, $\mathsf{E}[\xi_t^{\text{new}}] = 0$ and $M_t, \Sigma_{t|t-1}$ and Σ_t satisfy

$$\begin{split} M_t = \mathsf{E}[(Ce_t^{\text{new}} + V_t)(Ce_t^{\text{new}} + V_t)^{\mathsf{T}}] \\ = C\Sigma_{t|t-1}C^{\mathsf{T}} + \mathcal{V}, \\ \Sigma_{t|t-1} = \mathsf{E}[e_t^{\text{new}}e_t^{\text{new}\mathsf{T}}] \\ = \mathsf{E}[(A\Delta_{t-1}^{\text{new}} + W_{t-1})(A\Delta_{t-1}^{\text{new}} + W_{t-1})^{\mathsf{T}}] \\ = A\Sigma_{t-1}A^{\mathsf{T}} + \mathcal{W}, \\ \Sigma_t = \mathsf{E}[(I - K_tC)e_t^{\text{new}}e_t^{\text{new}\mathsf{T}}(I - K_tC)^{\mathsf{T}}] + K_tC\mathcal{V}C^{\mathsf{T}}K_t^{\mathsf{T}} \\ = (I - K_tC)\Sigma_{t|t-1}(I - K_tC)^{\mathsf{T}} + K_t\mathcal{V}K_t^{\mathsf{T}} \\ = \Sigma_{t|t-1} - \Sigma_{t|t-1}C^{\mathsf{T}}M_t^{-1}C\Sigma_{t|t-1}, \end{split}$$

where $K_t = \Sigma_{t|t-1} C^{\mathsf{T}} M_t^{-1}$ is the Kalman gain. This concludes the proof.

B Proof of Lemma 3

Note that the information contained in $(\mathcal{Y}_t, \mathcal{U}_{t-1})$ is the same as the information contained in $(\Xi_t, \mathcal{U}_{t-1})$, where $\Xi_t = \{\xi_0, \ldots, \xi_t\}$. Therefore,

$$\begin{split} \mathsf{E}[X_t | \mathcal{Y}_t, \mathcal{U}_{t-1}] = & \mathsf{E}[X_t | \Xi_t, \mathcal{U}_{t-1}] \\ = & \mathsf{E}[X_t^{\text{new}} | \Xi_t, \mathcal{U}_{t-1}] + \sum_{k=0}^{t-1} A^{t-1-k} B U_k + A^t \mu_0 \\ = & \mathsf{E}[X_t^{\text{new}} | \Xi_t^{\text{new}}] + \sum_{k=0}^{t-1} A^{t-1-k} B U_k + A^t \mu_0, \end{split}$$

where $\Xi_t^{\text{new}} = \{\xi_t^{\text{new}}\}_{t \in \mathbb{N}_0} = \{\xi_t\}_{t \in \mathbb{N}_0} = \Xi_t$. From the theory of Kalman filtering, it follows that

$$\begin{split} \mathsf{E}[X_t^{\mathrm{new}} | \Xi_t^{\mathrm{new}}] = & \mathsf{E}[X_t^{\mathrm{new}} | \Xi_{t-1}^{\mathrm{new}}] + K_t \xi_t^{\mathrm{new}} \\ = & A \mathsf{E}[X_{t-1}^{\mathrm{new}} | \Xi_{t-1}^{\mathrm{new}}] + K_t \xi_t^{\mathrm{new}}, \end{split}$$

since W_{t-1} is independent of Ξ_{t-1}^{new} . We need to show that

$$\mathsf{E}[X_t^{\text{new}}|\Xi_t^{\text{new}}] = \sum_{k=0}^t \Psi(t,k)\xi_k^{\text{new}},\tag{50}$$

for some $\Psi(t,k)$. We show this by induction. To this end, notice that (50) is true for t = 0with $\Psi(0,0) = \Sigma_x C^{\mathsf{T}} (C \Sigma_x C^{\mathsf{T}} + \mathcal{V})^{-1}$, where Σ_x is the covariance of the initial state X_0 . Next, if (50) is true for $t = \tau$, then we have that, for $t = \tau + 1$,

$$\begin{split} \mathsf{E}[X_{\tau+1}^{\mathrm{new}} | \Xi_{\tau+1}^{\mathrm{new}}] = & A \mathsf{E}[X_{\tau}^{\mathrm{new}} | \Xi_{\tau}^{\mathrm{new}}] + K_{\tau+1} \xi_{\tau+1}^{\mathrm{new}} \\ = & A \sum_{k=0}^{\tau} \Psi(\tau, k) \xi_k^{\mathrm{new}} + K_{\tau+1} \xi_{\tau+1}^{\mathrm{new}} \\ = & \sum_{k=0}^{\tau+1} \Psi(\tau+1, k) \xi_k^{\mathrm{new}}, \end{split}$$

where $K_{\tau+1}$ is the Kalman gain at time $\tau + 1$, $\Psi(\tau + 1, k) = A\Psi(\tau, k)$ for all $k = 0, \ldots, \tau$, and $\Psi(\tau + 1, \tau + 1) = K_{\tau+1}$. Therefore, for all $t \ge k$, $\Psi(t, k) = A^{t-k}K_k = A^{t-k}\Sigma_{k|k-1}C^{\tau}M_k^{-1}$, and

$$E[X_t|\mathcal{Y}_t, \mathcal{U}_{t-1}] = E[X_t^{\text{new}} | \Xi_t^{\text{new}}] + \sum_{k=0}^{t-1} A^{t-1-k} B U_k + A^t \mu_0$$

$$= \sum_{k=0}^t \Psi(t, k) \xi_k^{\text{new}} + \sum_{k=0}^{t-1} A^{t-1-k} B U_k + A^t \mu_0$$

$$= \sum_{k=0}^t \Psi(t, k) \xi_k + \sum_{k=0}^{t-1} A^{t-1-k} B U_k + A^t \mu_0.$$
 (51)

The set \mathcal{O}_t may not contain all the elements of Ξ_t due to delays. In fact, for $k \leq t$, we have that $\xi_k \in \mathcal{O}_t$ if and only if $\vartheta_{k,t} = 1$. Since ξ_k and ξ_t are independent for $t \neq k$, we have

$$\mathsf{E}[\xi_k | \mathcal{O}_t] = \begin{cases} \xi_k, & \text{if } \xi_k \in \mathcal{O}_t, \\ 0, & \text{otherwise.} \end{cases}$$

Therefore, we can write $\mathsf{E}[\xi_k | \mathcal{O}_t] = \vartheta_{k,t} \xi_k$. Thus,

$$\begin{split} \mathsf{E}[X_t | \mathcal{O}_t, \mathcal{U}_{t-1}] = & \mathsf{E}[\mathsf{E}[X_t | \Xi_t, \mathcal{U}_{t-1}] | \mathcal{O}_t, \mathcal{U}_{t-1}] \\ = & \mathsf{E}\left[\sum_{k=0}^t \Psi(t, k) \xi_k | \mathcal{O}_t, \mathcal{U}_{t-1}\right] + \sum_{k=0}^{t-1} A^{t-1-k} B U_k + A^t \mu_0 \\ & = \sum_{k=0}^t \Psi(t, k) \vartheta_{k,t} \xi_k + \sum_{k=0}^{t-1} A^{t-1-k} B U_k + A^t \mu_0. \end{split}$$

This completes the proof.

C Proof of Lemma 5

Let us define $\Delta_t = \mathsf{E}[e_t \mid \mathcal{Y}_t, \hat{\mathcal{O}}_t, \mathcal{U}_{t-1}]$, and notice that,

$$\mathsf{E}[e_t e_t^{\mathsf{T}} \mid \mathcal{Y}_t, \hat{\mathcal{O}}_t, \mathcal{U}_{t-1}] = \mathsf{E}[(e_t - \Delta_t)(e_t - \Delta_t)^{\mathsf{T}} \mid \mathcal{Y}_t, \hat{\mathcal{O}}_t, \mathcal{U}_{t-1}] + \mathsf{E}[\Delta_t \Delta_t^{\mathsf{T}} \mid \mathcal{Y}_t, \hat{\mathcal{O}}_t, \mathcal{U}_{t-1}],$$

since $\mathsf{E}[\Delta_t(e_t - \Delta)^{\mathsf{T}} | \mathcal{Y}_t, \hat{\mathcal{O}}_t, \mathcal{U}_{t-1}] = \Delta_t \mathsf{E}[(e_t - \Delta)^{\mathsf{T}} | \mathcal{Y}_t, \hat{\mathcal{O}}_t, \mathcal{U}_{t-1}] = 0$. Taking expectations on both sides of the last equation, we obtain

$$\mathsf{E}[e_t e_t^{\mathsf{T}}] = \mathsf{E}[(e_t - \Delta_t)(e_t - \Delta_t)^{\mathsf{T}}] + \mathsf{E}[\Delta_t \Delta_t^{\mathsf{T}}].$$
(52)

Substituting the expression of \bar{X}_t from (15) in $e_t = X_t - \bar{X}_t$, yields

$$e_t = X_t - \sum_{k=0}^{t-1} A^{t-1-k} B U_k - A^t \mu_0 - \sum_{k=0}^t \Psi(t,k) \vartheta_{k,t} \bar{\xi}_k.$$

Therefore,

$$\Delta_{t} = \mathsf{E}[e_{t} \mid \mathcal{Y}_{t}, \hat{\mathcal{O}}_{t}, \mathcal{U}_{t-1}]$$

$$= \mathsf{E}[X_{t} \mid \mathcal{Y}_{t}, \hat{\mathcal{O}}_{t}, \mathcal{U}_{t-1}] - \sum_{k=0}^{t-1} A^{t-1-k} B U_{k} - A^{t} \mu_{0} - \sum_{k=0}^{t} \Psi(t, k) \vartheta_{k,t} \bar{\xi}_{k}$$

$$= \sum_{k=0}^{t} \Psi(t, k) \xi_{k} - \sum_{k=0}^{t} \Psi(t, k) \vartheta_{k,t} \bar{\xi}_{k}$$

$$= \sum_{k=0}^{t} \Psi(t, k) (\xi_{k} - \mathsf{E}[\xi_{k} \mid \hat{\mathcal{O}}_{t}])$$
(53)

where we have used $\mathsf{E}[X_t | \mathcal{Y}_t, \hat{\mathcal{O}}_t, \mathcal{U}_{t-1}] = \mathsf{E}[X_t | \mathcal{Y}_t, \mathcal{U}_{t-1}]$ since $\hat{\mathcal{O}}_t$ is a \mathcal{Y}_t -measurable function and we have also used (24) to write $\vartheta_{k,t} \bar{\xi}_k$ as $\mathsf{E}[\xi_k | \hat{\mathcal{O}}_t]$. Using the expression of Δ_t from (53), we obtain

$$e_{t} - \Delta_{t} = X_{t} - \sum_{k=0}^{t-1} A^{t-1-k} B U_{k} - A^{t} \mu_{0} - \sum_{k=0}^{t} \Psi(t,k) \xi_{k}$$
$$= X_{t}^{\text{new}} - \mathsf{E}[X_{t}^{\text{new}} \mid \Xi_{t}^{\text{new}}] = \Delta_{t}^{\text{new}},$$

where X_t^{new} , $\mathsf{E}[X_t^{\text{new}} | \Xi_t^{\text{new}}]$, and Δ_t^{new} are defined in equations (47) and (50), and (49), respectively. Thus, we may rewrite (52) as follows

$$\begin{aligned} \mathsf{E}[e_t e_t^{\mathsf{T}}] &= \mathsf{E}[(e_t - \Delta_t)(e_t - \Delta_t)^{\mathsf{T}}] + \mathsf{E}[\Delta_t \Delta_t^{\mathsf{T}}] \\ &= \mathsf{E}[\Delta_t^{\mathrm{new}} \Delta_t^{\mathrm{new}}{}^{\mathsf{T}}] + \sum_{k=0}^t \sum_{\ell=0}^t \Psi(t, k) \mathsf{E}[(\xi_k - \mathsf{E}[\xi_k \mid \hat{\mathcal{O}}_t])(\xi_\ell - \mathsf{E}[\xi_\ell \mid \hat{\mathcal{O}}_t])^{\mathsf{T}}] \Psi(t, \ell)^{\mathsf{T}} \\ &= \Sigma_t + \sum_{k=0}^t \sum_{\ell=0}^t \Psi(t, k) \mathsf{E}[(\xi_k - \mathsf{E}[\xi_k \mid \hat{\mathcal{O}}_t])(\xi_\ell - \mathsf{E}[\xi_\ell \mid \hat{\mathcal{O}}_t])^{\mathsf{T}}] \Psi(t, \ell)^{\mathsf{T}} \end{aligned}$$
(54)

where we used the definition $\Sigma_t = \mathsf{E}[\Delta_t^{\text{new}} \Delta_t^{\text{new}^{\mathsf{T}}}]$ from (49).

To further simplify (54), we recall that ξ_k and ξ_ℓ are independent random variables when $k \neq \ell$ and therefore, we obtain

$$\begin{split} \mathsf{E}[(\xi_{k} - \mathsf{E}[\xi_{k} \mid \hat{\mathcal{O}}_{t}])(\xi_{\ell} - \mathsf{E}[\xi_{\ell} \mid \hat{\mathcal{O}}_{t}])^{\mathsf{T}}] = & \mathsf{E}\big[\mathsf{E}[(\xi_{k} - \mathsf{E}[\xi_{k} \mid \hat{\mathcal{O}}_{t}])(\xi_{\ell} - \mathsf{E}[\xi_{\ell} \mid \hat{\mathcal{O}}_{t}])^{\mathsf{T}} \mid \xi_{k}, \hat{\mathcal{O}}_{t}]\big] \\ = & \mathsf{E}\big[(\xi_{k} - \mathsf{E}[\xi_{k} \mid \hat{\mathcal{O}}_{t}])\mathsf{E}[(\xi_{\ell} - \mathsf{E}[\xi_{\ell} \mid \hat{\mathcal{O}}_{t}])^{\mathsf{T}} \mid \xi_{k}, \hat{\mathcal{O}}_{t}]\big] \\ = & \mathsf{E}[(\xi_{k} - \mathsf{E}[\xi_{k} \mid \hat{\mathcal{O}}_{t}])(\mathsf{E}[\xi_{\ell} \mid \xi_{k}, \hat{\mathcal{O}}_{t}] - \mathsf{E}[\xi_{\ell} \mid \hat{\mathcal{O}}_{t}])^{\mathsf{T}}] \\ = & \mathsf{E}[(\xi_{k} - \mathsf{E}[\xi_{k} \mid \hat{\mathcal{O}}_{t}])(\mathsf{E}[\xi_{\ell} \mid \hat{\mathcal{O}}_{t}] - \mathsf{E}[\xi_{\ell} \mid \hat{\mathcal{O}}_{t}])^{\mathsf{T}}] = 0 \end{split}$$

for all $k \neq \ell$. On the other hand, for $k = \ell$, we obtain

$$\begin{split} \mathsf{E}[(\xi_k - \mathsf{E}[\xi_k \mid \hat{\mathcal{O}}_t])(\xi_k - \mathsf{E}[\xi_k \mid \hat{\mathcal{O}}_t])^\mathsf{T}] =& \mathsf{E}[\xi_k \xi_k^\mathsf{T}] - \mathsf{E}[\mathsf{E}[\xi_k \mid \hat{\mathcal{O}}_t]\mathsf{E}[\xi_k \mid \hat{\mathcal{O}}_t]^\mathsf{T}] \\ \stackrel{(a)}{=} M_k - \mathsf{E}[\vartheta_{k,t}\bar{\xi}_k\bar{\xi}_k^\mathsf{T}] \\ =& M_k - \mathsf{E}[\mathsf{E}[\vartheta_{k,t}\bar{\xi}_k\bar{\xi}_k^\mathsf{T} \mid \theta_k]] \\ \stackrel{(b)}{=} M_k - \mathsf{E}[\vartheta_{k,t}\mathsf{E}[\bar{\xi}_k\bar{\xi}_k^\mathsf{T} \mid \theta_k]] \\ \stackrel{(c)}{=} M_k - \mathsf{E}[\vartheta_{k,t}F_k(\theta_k)] \end{split}$$

where (a) follows from (24) and the fact that $\vartheta_{k,t}^2 = \vartheta_{k,t}$ since $\vartheta_{k,t} \in \{0,1\}$, and (b) follows from the fact that $\vartheta_{k,t}$ is a deterministic function of θ_k due to (11), and finally, (c) follows from (22). Consequently, (54) reduces to the following equation

$$\mathsf{E}[e_t e_t^{\mathsf{T}}] = \Sigma_t + \sum_{k=0}^t \Psi(t,k) (M_k - \mathsf{E}[\vartheta_{k,t} F_k(\theta_k)]) \Psi(t,k)^{\mathsf{T}}.$$

References

- E. AKYOL, K. VISWANATHA, AND K. ROSE, On conditions for linearity of optimal estimation, IEEE Transactions on Information Theory, 58 (2012), pp. 3497–3508.
- [2] A. ARAFA, K. BANAWAN, K. G. SEDDIK, AND H. V. POOR, *Timely estimation using coded quantized samples*, in 2020 IEEE International Symposium on Information Theory (ISIT), IEEE, 2020, pp. 1812–1817.
- [3] L. BAO, M. SKOGLUND, AND K. H. JOHANSSON, Iterative encoder-controller design for feedback control over noisy channels, IEEE Transactions on Automatic Control, 56 (2010), pp. 265–278.
- [4] P. BILLINGSLEY, *Probability and Measure*, John Wiley & Sons, 2008.
- [5] V. S. BORKAR AND S. K. MITTER, LQG control with communication constraints, in Communications, Computation, Control, and Signal Processing, Springer, 1997, pp. 365– 373.
- [6] R. W. BROCKETT AND D. LIBERZON, Quantized feedback stabilization of linear systems, IEEE Transactions on Automatic Control, 45 (2000), pp. 1279–1289.
- [7] K. CLEMENTS AND R. HADDAD, Approximate estimation for systems with quantized data, IEEE Transactions on Automatic Control, 17 (1972), pp. 235–239.
- [8] R. E. CURRY, Estimation and Control with Quantized Measurements, MIT press Cambridge, MA, 1970.
- [9] W. B. DAVENPORT, W. L. ROOT, ET AL., An Introduction to the Theory of Random Signals and Noise, vol. 159, McGraw-Hill New York, 1958.
- [10] D. F. DELCHAMPS, Extracting state information from a quantized output record, Systems & Control Letters, 13 (1989), pp. 365–372.
- [11] D. F. DELCHAMPS, Stabilizing a linear system with quantized state feedback, IEEE Transactions on Automatic Control, 35 (1990), pp. 916–924.
- [12] Z. DUAN, V. P. JILKOV, AND X. R. LI, State estimation with quantized measurements: Approximate MMSE approach, in 2008 11th International Conference on Information Fusion, 2008, pp. 1–6, Cologne, Germany.
- [13] N. ELIA AND S. K. MITTER, Stabilization of linear systems with limited information, IEEE Transactions on Automatic Control, 46 (2001), pp. 1384–1400.

- [14] M. FU, Lack of separation principle for quantized linear quadratic Gaussian control, IEEE Transactions on Automatic Control, 57 (2012), pp. 2385–2390.
- [15] H. ISHII AND B. A. FRANCIS, Quadratic stabilization of sampled-data systems with quantization, Automatica, 39 (2003), pp. 1793–1800.
- [16] T. KAILATH, An innovations approach to least-squares estimation-part I: Linear filtering in additive white noise, IEEE Transactions on Automatic Control, 13 (1968), pp. 646–655.
- [17] C. KAM, S. KOMPELLA, AND A. EPHREMIDES, Age of information under random updates, in 2013 IEEE International Symposium on Information Theory, IEEE, 2013, pp. 66–70.
- [18] R. KARLSSON AND F. GUSTAFSSON, Filtering and Estimation for Quantized Sensor Information, Linköping University Electronic Press, 2005.
- [19] V. KOSTINA AND B. HASSIBI, Rate-cost tradeoffs in control, IEEE Transactions on Automatic Control, 64 (2019), pp. 4525–4540.
- [20] K. LI AND J. BAILLIEUL, Robust quantization for digital finite communication bandwidth (DFCB) control, IEEE Transactions on Automatic Control, 49 (2004), pp. 1573–1584.
- [21] D. LIBERZON, On stabilization of linear systems with limited information, IEEE Transactions on Automatic Control, 48 (2003), pp. 304–307.
- [22] K. LIU, R. E. SKELTON, AND K. GRIGORIADIS, Optimal controllers for finite wordlength implementation, IEEE Transactions on Automatic Control, 37 (1992), pp. 1294–1304.
- [23] J. LÖFBERG, YALMIP: A toolbox for modeling and optimization in MATLAB, in Proceedings of the CACSD Conference, vol. 3, Taipei, Taiwan, 2004.
- [24] D. G. LUENBERGER, Optimization by Vector Space Methods, John Wiley & Sons, 1969.
- [25] D. MAITY AND P. TSIOTRAS, Optimal controller synthesis and dynamic quantizer switching for linear-quadratic-Gaussian systems, to appear in IEEE Transactions on Automatic Control, (2021).
- [26] P. MORONEY, Issues in the Implementation of Digital Compensators, MIT Press, 1983.
- [27] G. N. NAIR AND R. J. EVANS, Exponential stabilisability of finite-dimensional linear systems with limited data rates, Automatica, 39 (2003), pp. 585–593.
- [28] F. SCHWEPPE, Recursive state estimation: Unknown but bounded errors and system inputs, IEEE Transactions on Automatic Control, 13 (1968), pp. 22–28.
- [29] J. L. SPEYER AND W. H. CHUNG, Stochastic Processes, Estimation, and Control, vol. 17, SIAM, 2008.
- [30] E. SVIESTINS AND T. WIGREN, Optimal recursive state estimation with quantized measurements, IEEE Transactions on Automatic Control, 45 (2000), pp. 762–767.
- [31] S. TATIKONDA, *Control under communication constraints*, PhD thesis, Massachusetts Institute of Technology, 2000.

- [32] S. TATIKONDA, A. SAHAI, AND S. MITTER, Control of LQG systems under communication constraints, in Proceedings of the 37th IEEE Conference on Decision and Control, 1998, pp. 1165–1170, Tampa, USA.
- [33] S. TATIKONDA, A. SAHAI, AND S. MITTER, Stochastic linear control over a communication channel, IEEE Transactions on Automatic Control, 49 (2004), pp. 1549–1561.
- [34] D. WILLIAMSON AND K. KADIMAN, *Optimal finite wordlength linear quadratic regulation*, IEEE Transactions on Automatic Control, 34 (1989), pp. 1218–1228.
- [35] W. S. WONG AND R. W. BROCKETT, Systems with finite communication bandwidth constraints. I. State estimation problems, IEEE Transactions on Automatic Control, 42 (1997), pp. 1294–1299.
- [36] W. S. WONG AND R. W. BROCKETT, Systems with finite communication bandwidth constraints. II. Stabilization with limited information feedback, IEEE Transactions on Automatic Control, 44 (1999), pp. 1049–1053.
- [37] S. YÜKSEL, Jointly optimal LQG quantization and control policies for multi-dimensional systems, IEEE Transactions on Automatic Control, 59 (2013), pp. 1612–1617.